RECEIVED COMMONWEALTH OF KENTUCKY BEFORE THE PUBLIC SERVICE COMMISSION FFR

		PUBLIC SERVICE
In the Matter of Adjustment of Rates)	COMMISSION
of Shelby Energy Cooperative, Inc.)	Case No. 2016-00434

APPLICATION

Shelby Energy Cooperative, Inc. (herein designated as "Shelby Energy") hereby makes application for an adjustment of rates, as follows:

- 1. Shelby Energy is a non-profit electric cooperative organized under KRS Chapter 279 and is engaged in the business of distributing retail electric power to member customers in the Kentucky counties of Anderson, Carroll, Franklin, Henry, Jefferson, Oldham, Owen, Shelby, Spencer, and Trimble.
- 2. The mailing and street address for Shelby Energy Cooperative. Inc., is 620 Old Finchville Road, Shelbyville, Kentucky, 40065. Shelby Energy's email address is psc@shelbyenergy.com.
- The current Articles of Incorporation for Shelby Energy were previously filed in Case No. 97-231. Shelby Energy was incorporated in the Commonwealth of Kentucky on June 14, 1937 and states that it is in good standing. [807 KAR 5:001, Section 14(2)]. Shelby Energy requests an adjustment of its existing rates that will result in additional annual revenues in the amount of \$1,997,640, pursuant to KRS 278.280 and 807 KAR 5:001, Section 16. This will be a 5.0% increase in base rate revenues and will result in a times interest earned ratio ("TIER") of approximately 1.88. Shelby Energy requires this adjustment of its rates to offset the increased costs in the cost of power, materials, equipment, labor and other fixed and variable costs. Shelby Energy last received a rate adjustment in August, 2010, and all of the aforementioned costs have increased since that time.

- 4. This application is supported by a twelve-month historical test period ending July 31, 2016 and includes adjustments for known and measurable changes [807 KAR 5:001, Section 16(1)(a)1].
- 5. The annual reports of Shelby Energy are on file with the Commission in accordance with 807 KAR 5:006, Section 4(1).
- 6. A Certificate of Good Standing is attached as Exhibit A. 807 KAR 5:001, Section 14(2).
- 7. A Certificate of Assumed Name is not necessary. [807 KAR 5:001, Section 16(1)(b)2].
- 8. Shelby Energy filed with the Commission a written Notice of Intent to file a rate application at least thirty (30) days prior to filing this application. Said Notice of Intent, stated that the rate application would be supported by a historical test period and was served upon the Office of the Attorney General, utility intervention and rate division, as shown on Exhibit E. 807 KAR 5:001, Sections 16(2), 16(2)(a), and 16(2)(c).
- 9. All affected member/customers will be notified of the filing of this application by providing notice as required under 807 KAR 5:001, Section 17. A copy of the notice is attached as Exhibit D. Affidavits from the publisher verifying that the notice has been published in Henry, Shelby and Trimble Counties and an Affidavit of a Shelby Energy employee verifying the notice was mailed to all members whose service is located in Anderson, Carroll, Franklin, Jefferson, Oldham, Owen and Spencer Counties will be filed with the Commission no later than forty-five (45) days of the filing date of this Application.
- 10. The Board of Directors of Shelby Energy has reviewed the current financial condition of the Cooperative and the need for a rate adjustment to maintain the financial stability and integrity of the Cooperative. The Board of Directors adopted a resolution directing the administrative staff and consultants to proceed with the necessary application and filings with the Public Service Commission to adjust the rates of the Cooperative. A copy of the resolution is attached hereto as Exhibit F.
- 11. Shelby Energy is neither a limited partnership nor a limited liability company [807 KAR 5:001, Section 14(3) and Section 14(4)].

- 12. The proposed tariff, in a form that complies with 807 KAR 5:001, is attached as Exhibit B. See 807 KAR 5:001, Section 16(1)(b)(3).
- 13. The proposed tariff changes, identified in compliance with 807 KAR 5:011, are shown by providing the present and proposed tariffs in comparative form on the same sheet, side by side, or on facing sheets, side by side, as Exhibit C. 807 KAR 5:001, Section 16(1)(b)4a.
- 14. A complete description and explanation for all proposed adjustments with proper support thereof for any proposed changes in price or activity levels, and any other factors which may affect the adjustment, including a Revenue Analysis is filed herewith as Exhibit J. 807 KAR 5:001, Section (16)(4)(a).
- 15. The prepared testimony of each witness supporting the application are attached as Exhibit H. 807 KAR 5:001, Section 16(4)(b).
- 16. A statement estimating the effect the new rates will have upon the revenues of Shelby Energy, including, at a minimum, the total amount of revenues resulting from the increase or decrease and the percentage of the increase or decrease is shown by Exhibit G. 807 KAR 5:001, Section 16(4)(d). The effect upon the average bill for each customer classification to which the proposed rate change will apply is shown by Exhibit I. 807 KAR 5:001, Section 16(4)(e).
- 17. An analysis of customers' bills in such detail that revenues from present and proposed rates can be readily determined for each customer class is shown by Exhibit J. 807 KAR 5:001, Section 16(4)(g).
- 18. A summary of Shelby Energy's determination of its revenue requirements based on return on net investment rate base, return on capitalization, interest coverage, debt service coverage or operating ratio, with supporting schedules is shown by Exhibit K. 807 KAR 5:001, Section 16(4)(h).

- 19. A reconciliation of the rate base and capital used to determine its revenue requirements is shown by Exhibit L. 807 KAR 5:001, Section 16(4)(i).
- 20. A current chart of accounts is shown by Exhibit M. 807 KAR 5:001, Section 16(4)(j).
- 21. The independent auditor's report is attached as Exhibit N. 807 KAR 5:001, Section 16(4)(k).
- 22. The Federal Energy Regulatory Commission or Federal Communications Commission have not audited Shelby Energy and no audit reports exist. 807 KAR 5:001, Section 16(4)(1).
- 23. No Federal Energy Regulatory Commission Form 1 exists for Shelby Energy. 807 KAR 5:001, Section 16(4)(m).
- 24. Shelby Energy had a depreciation study performed as of December 31, 2014 and has submitted it with this application as Exhibit 21. 807 KAR 5:001, Section 16(4)(n).
- 25. A list of commercially available or in-house developed computer software, programs, and models used in the development of the schedules and work papers associated with the filing of this application is attached as Exhibit O. 807 KAR 5:001, Section 16(4)(o).
- 26. No stock or bond offerings have been made by Shelby Energy. 807 KAR 5:001, Section 16(4)(p).
- 27. Annual Reports to members for 2015 and 2014 are attached as Exhibit P. 807 KAR 5:001, Section 16(4)(q).
- 28. The monthly managerial reports providing financial results of operations for the twelve (12) months in the test period are attached as Exhibit Q. 807 KAR 5:001, Section 16(4)(r).

- 29. No Securities and Exchange Commission Annual Reports exist as for Shelby Energy because it is not regulated by that agency. 807 KAR 5:001, Section 16(4)(s).
- 30. Shelby Energy had the amounts listed on Exhibit 22 allocated to it by its affiliate Shelby Energy Services, LLC. It did not pay monies to an affiliate or general or home office during the test period or during the previous three (3) calendar years. 807 KAR 5:001, Section 16(4)(t).
- 31. A cost of service study based on a methodology generally accepted within the electric industry and based on current and reliable data for the test period is attached as Exhibit R. 807 KAR 5:001, Section 16(4)(u).
- 32. Shelby Energy is not a Local Exchange Carrier or Company as set forth in 807 KAR 5:001, Section 16(4)(v).
- 33. A detailed income statement and balance sheet reflecting the impact of all proposed adjustments is attached as Exhibit S. 807 KAR 5:001, Section 16(5)(a).
- 34. No "proposed pro forma adjustments reflecting plant additions" exist or apply to Shelby Energy. 807 KAR 5:001, Section 16(5)(b) and Section 16(5)(c).
- 35. The operating budget for each month of the period encompassing the pro forma adjustments is attached as Exhibit T. 807 KAR 5:001, Section (16)(8)(d).
- 36. Additional financial exhibits required by 807 KAR 5:001, Section 16, financial information covering twelve (12) month historical test period ending July 31, 2016, and other information required to be filed are attached by exhibits, as follows:

Exhibit U By-Laws

- Exhibit V Detailed comparative income statement, statement of cash flows and balance sheet
- Exhibit W Schedule showing monthly comparison of balance sheet accounts from test year to preceding year.

Monthly comparison on income statement accounts from test year to Exhibit X proceeding year Exhibit Y Trial Balance at end of test year Exhibit Z Capital structure Adjustments for salaries and wages Exhibit 1 Adjustments for payroll taxes Exhibit 2 Exhibit 3 Adjustment for depreciation Exhibit 4 Adjustment for property taxes Adjustment for long term and short term interest Exhibit 5 Exhibit 6 Adjustment for contract right-of-way Exhibit 7 Adjustment for pension cost Adjustment for donations Exhibit 8 Exhibit 9 Adjustment for professional fees Exhibit 10 Adjustment for director expenses Exhibit 11 Adjustment for miscellaneous expenses Adjustment for rate case expenses Exhibit 12 Exhibit 13 Adjustment for G&T capital credits Exhibit 14 Adjustment for purchase power Adjustment for normalized revenue Exhibit 15 Adjustment for end of year customers Exhibit 16 **KAEC Statistical Comparison** Exhibit 17

Exhibit 18 Union contract

Exhibit 19 Capitalization policies

Exhibit 20 Equity Management Plan

Exhibit 21 Depreciation study

Exhibit 22 Affiliate transactions

- 37. Shelby Energy requests that the rate adjustments proposed herein be allowed to become effective on the date listed in the proposed tariff filed with this application.
- 38. Shelby Energy requests that a copy of any documents served in this matter be served upon each of the following persons:

Debra J. Martin, President & CEO 620 Old Finchville Road Shelbyville, KY 40065 psc@shelbyenergy.com

Donald T. Prather, Attorney 500 Main Street Shelbyville, KY 40065 donaldtprather@gmail.com WHEREFORE, Shelby Energy Cooperative, Inc. requests that the Public Service Commission of the Commonwealth of Kentucky issue an Order approving of the adjustment of rates as set forth in this application, authorizing the new rates to take effect at the earliest possible date, and granting any and all other proper relief to which Shelby Energy may be entitled.

Dated: 2/1/17

I, Debra J. Martin, President & CEO of Shelby Energy Cooperative, Inc., state that the statements contained in the foregoing application are true to the best of my information and belief.

Shelby Energy Cooperative, Inc.

Debra J. Martin President & CEO

STATE OF KENTUCKY COUNTY OF SHELBY

I, the undersigned, a Notary Public, do hereby certify that on this _____ day of February, 2017, personally appeared before me DEBRA J. MARTIN, who being by me first duly sworn, subscribed to and acknowledged that she is the President & CEO of Shelby Energy Cooperative, Inc., a Kentucky corporation, that she signed the foregoing document as President & CEO of the corporation, and that the statements therein contained are true.

Jauren Sutermuth
NOTARY PUBLIC, State of Kentucky, At Large

My commission expires <u>June</u> 24, 2020

COUNSEL:

I hereby certify that the foregoing and its attachments, exhibits, and testimony has been submitted to the Commission along with ten (10) copies with the paper originals hand-delivered and further that the Attorney General of Kentucky, Office of Rate Intervention, 1024 Capital Center Drive, Frankfort, Kentucky 40601 has been also submitted a copy this ______ day of February, 2017.

Donald T. Prather, Attorney for

Shelby Energy Cooperative, Inc.

500 Main Street, Suite 5

Shelbyville, KY 40065

(502) 633-5220

Exhibit A Page 1 of 1 Witness: Debra Martin Case No. 2016-00434

Commonwealth of Kentucky Alison Lundergan Grimes, Secretary of State

Alison Lundergan Grimes Secretary of State P. O. Box 718 Frankfort, KY 40602-0718 (502) 564-3490 http://www.sos.ky.gov

Certificate of Existence

Authentication number: 184980

Visit https://app.sos.ky.gov/ftshow/certvalidate.aspx.to-authenticate.this certificate.

I, Alison Lundergan Grimes, Secretary of State of the Commonwealth of Kentucky, do hereby certify that according to the records in the Office of the Secretary of State,

HELBY ENERGY COOPERATIVE, INC

is a corporation duly incorporated and existing under KRS Chapter 14A and KRS Chapter 273, whose date of incorporation is June 14, 1937 and whose period of duration is perpetual.

I further certify that all fees and penalties owed to the Secretary of State have been paid; that Articles of Dissolution have not been filed; and that the most recent annual report required by KRS 14A.6-010 has been delivered to the Secretary of State.

IN WITNESS WHEREOF, I have hereunto set my hand and affixed my Official Seal at Frankfort, Kentucky, this 13th day of January. 2017, in the 225th year of the Commonwealth.



Alison Lundergan Grimes

Secretary of State

Commonwealth of Kentucky

184980/0048230

	Page 1 of 9 FOR All Territory Served Community, Town or City	
	P.S.C. KY. NO9	
	1st Revised SHEET NO. 300	
Shelby Energy Cooperative, Inc.	CANCELLING P.S.C. KY. NO. 9	
(Name of Utility)	Original SHEET NO. 300	

LARGE POWER SERVICE - RATE 2

AVAILABILITY:

Available to all consumers whose kW demand shall be greater than 50 kW including residential and farm consumers who do not qualify under availability of service under Rate 12 or Rate 11 respectively, located on or near Seller's line for all types of usage, subject to the established Rules and Regulations of Seller.

TYPES OF SERVICE:

Three Phase, 60 Hertz, available at Seller's standard voltage.

MONTHLY RATE:

	Year 1	Year 2	Year 3	
Consumer Facility Charge per Month	\$58.06	\$64.12	\$70.00	(I) (T)
Demand Charge per kW of billing demand	\$5.46	\$5.76	\$6.05	(I)
Energy Charge per kWh for all kWh	\$.06419	\$.06402	\$.06385	(I)

DETERMINATION OF BILLING DEMAND:

The billing demand shall be the maximum kilowatt demand established by the consumer for any period of fifteen (15) consecutive minutes during the month for which the bill is rendered, as indicated or recorded by a demand meter and adjusted for power factor as provided below.

DATE OF ISSUE_	February 1, 2017
	Month / Date / Year
DATE EFFECTIVE	March 6, 2017
	Month / Date / Year
ISSUED BY	
	(Signature of Officer)
TITLE	President and CEO
BY ATTHORITY OF ORDER OF	THE PUBLIC SERVICE COMMISSION
BI ACTIONITI OF ORDER OF	THE PODIAC SERVICE COMMISSION
IN CASE NO. 2016-00434	DATED

	Page 2 of 9
FOR <u>All Territory Served</u>	
Community, Town o	r City
P.S.C. KY. NO	9
1st Revised SHEET NO.	301
CANCELLING P.S.C. KY. NO.	9
Original SHFFT NO	301

Shelby Energy Cooperative, Inc.
(Name of Utility)

OUTDOOR AND STREET LIGHTING - RATE 3

AVAILABILITY

Available to all consumers of the Cooperative, subject to the Rules and Regulations.

TYPES OF SERVICE:

Cooperative will furnish, install, and maintain at no extra expense to the consumer, a lighting unit, in accordance with the rate schedule and conditions of service below. Cooperative will make all necessary electrical connections and furnish electricity for same which shall be controlled by a photocell to energize the unit from dusk to dawn.

RATES:

Type of Fixtures:		••	**		
A. HPS (High Pressure Sodium)	100 Watt - Outdoor Light	<u>Year 1</u> \$9.86	<u>Year 2</u> \$10.03	<u>Year 3</u> \$10.17	(I)(T)
B. HPS (High Pressure Sodium)	100 Watt - Decorative Colonial Light	\$13.29	\$13,49	\$13.69	(I)(T) .
C. HPS (High Pressure Sodium)	400 Watt - Directional Flood Light	\$20.11	\$20.42	\$20.73	(I)(I)
D. HPS (High Pressure Sodium)	250 Watt - Directional Flood Light	\$14.55	\$14.77	\$14.99	(I)(T)
E. HPS (High Pressure Sodium) * All new lights will be LED. High	150 Watt - Decorative Acorn Light th Pressure Sodium will be phased out up	\$15.88 on failure	\$16.12 and replace	\$16.36 ed with LE	(I)(T) D. (T)
	F	-	· · · · · ·		
	ebruary 1, 2017 Ionth / Date / Year				
	farch 6, 2017 Ionth / Date / Year				
. ISSUED BY	Signature of Officer)				
TITLE Presiden					

BY AUTHORITY OF ORDER OF THE PUBLIC SERVICE COMMISSION

_DATED _

IN CASE NO. <u>2016-00434</u>

Witness: Debra Martin		FOR All Te	erritory Ser	Page rved	3 of 9	
	٠	P.S.C. KY, NO.	-	10wii 0i City 9		
			d_SHEET N	0. 322	<u> </u>	_
Shelby Energy Cooperative, Inc	<u>, </u>	CANCELLING				
(Name of Utility)	,	<u>Original</u>	_SHEET NO	0	322	_
LE	D Outdoor Lighting Fa	cilities – RATE	3L			=
AVAILABILITY						
Available to all consumers of the	e Cooperative, subject to	the Rules and R	egulations.			
TYPES OF SERVICE:	,					
Cooperative will furnish, instal diode (LED) lighting unit, in a lighting unit shall be controlled	ccordance with the rate	schedule and co	nditions of	f service		
RATES PER MONTH:			** 1	V. O	17. 0	
Standard	Approximate Lumens	4,800-6,800	<u>Year 1</u> \$10.50	<u>Year 2</u> \$10.66	<u>Year 3</u> \$10.82	(I)
Decorative Colonial	Approximate Lumens	4,800-6,800	\$13.06	\$13.26	\$13.46	(I)
Cobra Head	Approximate Lumens	7,200-10,000	\$14.28	\$14.50	\$14.72	(I)
Directional Flood Light	Approximate Lumens	15,000-18,000	\$19.53	\$19.83	\$20.13	(I)
Service for the above units shall electrical service furnished by the *All new lights will be LED. He with LED.	e Cooperative, at a rate i	n accordance wi	th the abov	e rate scl	nedule.	ed .
DATE OF ISSUE Fel	oruary 1, 2017 nth / Date / Year					_
DATE EFFECTIVE Ma	rch 6, 2017 nth / Date / Year					
ISSUED BY	gnature of Officer)	_ 				
TITLE D	attack & ODO					

BY AUTHORITY OF ORDER OF THE PUBLIC SERVICE COMMISSION

____DATED ___

IN CASE NO. 2016-00434

10:00 P.M. to 10:00 A.M.

12:00 Noon to 5:00 P.M. 10:00 P.M. to 7:00 A.M

(I)

Year 3

\$0.06281

May through September

October through April

Rates

President & CEO

BY AUTHORITY OF ORDER OF THE PUBLIC SERVICE COMMISSION

All kWh

IN CASE NO. <u>2016-00434</u>

DATE OF ISSUE_

DATE EFFECTIVE_

ISSUED BY

The energy rate for this program is as listed below:

Year 1

\$0.06216

February 1, 2017 Month / Date / Year March 6, 2017

Month / Date / Year

(Signature of Officer)

DATED

Year 2

\$0.06248

Witness: Debra Martin		i e			Exhibit B Page 5 of 9
]	FORAll Te	erritory Serve	<u> </u>
				Community, Tow	•
·]	P.S.C. KY, NO.		9
		-	1 st Revis	edSHE	ET NO. 304
Shelby Energy Cooperative, I (Name of Utility)	nc.	•	CANCELLING	P.S.C. KY. NO.	9 .
(Name of Offitty)		-	Original	SHE	ET NO. 304
	GENERAL S	SERVICE -	<u>RATE 11</u>		
AVAILABILITY:					,
Available for commercial, sm loads below 50 kW, subject to				r single phas	e and three phase
TYPE OF SERVICE:					
Single phase and three phase,	50 Hertz, at avails	able seconda	ry voltage.		
MONTHLY RATE:			•		
Consumer Facility Cha		Year 1	Year 2	Year 3	m)
Single Phase Se Three Phase Se		\$16.01 \$27.55	\$17.01 \$29.79	\$18.00	(I) (I)
Three Phase Se	TVICE	\$37.55	\$38.78	\$40.00	(-)
Energy Charge per	kWh	\$0.09193	\$0.09250	\$0.09308	(I)
MINIMUM MONTHLY CHA	RGE:				
The minimum monthly charge necessary to extend or reinfor adequate compensation for add	rce existing facil			~	_
TERMS OF PAYMENT:					
The above rates are net; the gr by the due date as shown on th		_		current month	lly bill is not paid
	February 1, 2017 Month / Date / Year				
DATE EFFECTIVE N	/arch 6, 2017				
1001700 D17	Month / Date / Year				
	Signature of Officer)				

President & CEO

____DATED _

BY AUTHORITY OF ORDER OF THE PUBLIC SERVICE COMMISSION

TITLE____

IN CASE NO. 2016-00434

Witness: Debra Martin	Page 6 of 9 FOR All Territory Served
	Community, Town or City
	P.S.C. KY. NO9
	1st Revised SHEET NO. 305
Shelby Energy Cooperative, Inc.	CANCELLING P.S.C. KY. NO. 9
(Name of Utility)	Original SHEET NO. 305
RESIDENT	ΓΙΑL SERVICE – RATE 12
AVAILABILITY:	
Available for residential homes for load Regulations.	ds below 50 kW, subject to the established Rules and
TYPE OF SERVICE:	
Single phase service for residential dwelling	gs.
MONTHLY RATE:	
Consumer Facility Charge Energy Charge per kWh	$ \frac{\text{Year 1}}{\$13.06} $ $ \frac{\text{Year 2}}{\$14.03} $ $ \frac{\text{Year 3}}{\$15.00} $ (I) $ \$0.08989 $ $ \$0.09039 $ $ \$0.09088 $ (I)
MINIMUM MONTHLY CHARGE:	
•	schedule shall be the consumer facility charge. Where it is facilities, the minimum charge may be increased to assure
TERMS OF PAYMENT:	
The above rates are net; the gross rates are by the due date as shown on the bill, the gro	10% higher. In the event the current monthly bill is not paid oss rate shall apply.
DATE OF ISSUE February 1, 2017 Month / Date / Year	 ·
DATE EFFECTIVE March 6, 2017 Month / Date / Year	
ISSUED BY President & CEO (Signature of Office	<u>r)</u>
TITLE	
BY AUTHORITY OF ORDER OF THE PUBLIC SERVI	CE COMMISSION

IN CASE NO. <u>2016-00434</u> DATED _____

Witness: Debra Martin				Exhibit B Page 7 of 9
		FOR All Terr		
•			Community, Town	
		P.S.C. KY. NO.		9
		1 st Revised S	SHEET NO	306
Shelby Energy Coopera		CANCELLING P.	S.C. KY. NO	9
(Name of Utility)		<u>Original</u> S	HEET NO	306
	PREPAY SER	VICE – RATE 15		
STANDARD RIDER:	<u></u>			
Shelby Energy Cooperative defined by the Cooperative	e's Prepay Service ("Prepay"	") is an optional rider to R	ate 12 – Resi	dential Service a
AVAILABILITY:				
	rvices, excluding accounts o			raft, Net Meterinș
MONTHLY RATE:				
Consumer Facility Charge: Energy Charge per kWh:	<u>Year 1</u> \$13.05 (\$0.435 per day) \$0.08989	<u>Year 2</u> \$14.04 (\$0.468 per day) \$0.09039	\$0.09088	500 per day) (I) (I)
Prepay Service Fee:	\$3.00 (\$0.10 per day)	\$3.00 (\$0.10 per day)	\$3.00 (\$0.1	0 per day)
TERMS & CONDITIONS:				
 in the Prepay service and ar Each member elect apply to members u Members should he texting services to p Any member choose The Agreement shad Agreement. Upon written can applicable tariff, v 	efined above in "Availability e subject to the following: ing Prepay service will be susing the residential tariff, with ave internet access or the participate in the voluntary Paing to enroll in Prepay serviall remain in effect until the cellation of the Agreement, without the Prepay rider. It is any require a security deposit	subject to all other applical ithout the Prepay rider. ability to receive electrostrepay service. ice shall sign a <i>Prepay Ser</i> member notifies Shelby E the member shall be su In accordance with Shelb	ble rules and nic communication of the second secon	regulations which cations, including the ("Agreement") ting, to cancel the conditions of the turrent Rules and
DATE OF ISSUE_	February 1, 2017 Month / Date / Year			. 1002
DATE EFFECTIVE	March 6, 2017 Month / Date / Year			
ISSUED BY				
	(Signature of Officer)			
TITLE	President & CEO			

BY AUTHORITY OF ORDER OF THE PUBLIC SERVICE COMMISSION IN CASE NO. <u>2016-00434</u> DATED

Exhibit B

.S.C. KY 1 st Rev ANCEL	Y. NO	Community	y, Town o	r City	
1 st Rev	ised_SF	EET NO	D .	9	
ANCEL		EET NO) .		
	LING P.			310	
Origina		S.C. KY	. NO	9	
Origina	alSI	HEET N	0	310	
SCHE	EDULE	<u>B1</u>			
with a	a montl	hly ene	rgy us	sage equ	al to or
Year 1			_		(T)
					(T) (I)
			•		(1)
	-		\$ \$0.0	9.98 05230	(I) (I)
			****		(-)
g the o	current at whi	month ch ener	excee	ds the cused dur	contract ring any
<u>I</u>	<u>Demano</u>	l Billin	<u>g – ES</u>	<u>T</u>	
				-	
1	10:00 A	.M. to	10:00	P.M.	
	* <u>*</u>				
	-				
		-			
t 5	year 1 614.28 6.51 9.31 .05232 t dema g the ge rate h and a	with a month Year 1 Y 614.28 \$6 6.51 \$ 9.31 \$.05232 \$0.0 t demand plus g the current ge rate at whi h and adjusted Hours A Demand 7:00 A.I 5:00 P.M	Year 1 Year 2 614.28 \$614.28 6.51 \$6.84 9.31 \$9.65 .05232 \$0.05231 t demand plus any exg the current month ge rate at which ener h and adjusted for po Hours Applicate Demand Billing 7:00 A.M. to 12 5:00 P.M. to 10	Year 1 Year 2 Year 2 Year 1 Section 14.28 \$614.28 \$6 14.28 \$6 6.51 \$6.84 \$9.31 \$9.65 \$0.05232 \$0.05231 \$0.00 \$1.00	Year 1 Year 2 Year 3 614.28 \$614.28 \$614.28 6.51 \$ 6.84 \$ 7.17 9.31 \$ 9.65 \$ 9.98 .05232 \$0.05231 \$0.05230 It demand plus any excess demand. If the current month exceeds the eage rate at which energy is used durch and adjusted for power factor as p

__DATED __

IN CASE NO. 2016-00434

			Page 9 of 9	
	FOR All	Territory Ser		
	P.S.C. KY. N	_	9	
	1st Revised	SHEET NO.	311	
Shelby Energy Cooperative, Inc.	CANCELLIN	G P.S.C. KY. 1	NO. <u>9</u>	
(Name of Utility)	Original	SHEET NO.	311	
				•
LARGE INDUSTRIAL RAT	E – SCHEDU	LE B2		
AVAILABILITY:				
Applicable to contracts with demands of 5,000 to 9,999 greater than 400 hours per KW of contract demand.	KW with a m	nonthly energ	gy usage equ	al to or
MONTHLY RATE:				
	Year 1	Year 2	Year 3	
Consumer Facility Charge	\$1,227.41	\$1,227.41		(T)
Demand Charge per KW of Contract Demand Demand Charge per KW for Billing Demand in	\$6.77	\$6.97	\$7.17	(I)
Excess of Contract Demand	\$9.58	\$9.78	\$9.98	(I)
Energy Charge per kWh	\$0.04625	\$0.04612	\$0.04600	(I)
BILLING DEMAND:				
The billing demand (kilowatt demand) shall be the con- demand occurs when the consumer's peak demand de- demand. The load center's peak demand is the highest a fifteen-minute interval in the below listed hours of each in herein:	uring the curre verage rate at	ent month e which energ	xceeds the o	ontracting any
	Hou	rs Applicable	e for	
<u>Months</u>	<u>Dem</u>	and Billing	<u>– EST</u>	
October through April		A.M. to 12: P.M. to 10:0		
May through September	10:0	0 A.M. to 10):00 P.M.	
			·- · - · ·	
DATE OF ISSUE February 1, 2017 Month / Date / Year		•		
DATE EFFECTIVE March 6, 2017 Month / Date / Year				
ISSUED BY(Signature of Officer)	.			
TITLE President & CEO				
BY AUTHORITY OF ORDER OF THE PUBLIC SERVICE COMMISSIO	N			

IN CASE NO. <u>2016-00434</u> DATED ____

Witness: Debra Martin				nibit C
	F	OR <u>All Territo</u>	Page ory Served	1019
		Com	munity, Town or City	
	P	.S.C. KY. NO	. 9	
	<u> </u>	Priginal 1st Revised	SHEET NO	300
Shelby Energy Cooperative, Inc.	C	ANCELLING P.S.C	C. KY. NO. <u>59</u>	
(Name of Utility)	<u>9</u>	Revised Original	SHEET NO 5	300
LARGE POWE	R SERVICE	- RATE 2		
AVAILABILITY:			· ·	
Available to all consumers whose kW demand sha consumers who do not qualify under availability of so near Seller's line for all types of usage, subject to the	ervice under	Rate 12 or Rate 1	1 respectively, l	
TYPES OF SERVICE:				
Three Phase, 60 Hertz, available at Seller's standard ve	oltage.			
MONTHLY RATE:				
Consumer Charge per Month Demand Charge per kW of billing demand Energy Charge per kWh for all kWh		\$	5 2.18 5.17 6435	
Consumer Facility Charge per Month Demand Charge per kW of billing demand Energy Charge per kWh for all kWh	<u>Year 1</u> \$58.06 \$5.46 \$.06419	<u>Year 2</u> \$64.12 \$5.76 \$.06402	Year 3 \$70.00 \$6.05 \$.06385	(I) (T) (I) (I)
DETERMINATION OF BILLING DEMAND:				
The billing demand shall be the maximum kilowatt de (15) consecutive minutes during the month for which meter and adjusted for power factor as provided below	the bill is re			
DATE OF ISSUE February 1, 2017 Month / Date / Year				· <u>.</u>
DATE EFFECTIVE March 6, 2017 Month / Date / Year				
ISSUED BY				

BY AUTHORITY OF ORDER OF THE PUBLIC SERVICE COMMISSION

TITLE President and CEO

IN CASE NO. <u>2016-00434</u> DATED ·

FOR All Territory	Page 2 of 9 / Served
	unity, Town or City
P.S.C. KY. NO	9
Original 1st Revised	_SHEET NO. 301
CANCELLING P.S.C.	KY. NO 5 9
10th Revised Original SI	

OUTDOOR AND STREET LIGHTING - RATE 3

AVAILABILITY

Shelby Energy Cooperative, Inc.
(Name of Utility)

Available to all consumers of the Cooperative, subject to the Rules and Regulations. TYPES OF SERVICE:

Cooperative will furnish, install, and maintain at no extra expense to the consumer, a lighting unit, in accordance with the rate schedule and conditions of service below. Cooperative will make all necessary electrical connections and furnish electricity for same which shall be controlled by a photocell to energize the unit from dusk to dawn.

RATES:

	Type of Fixtures:								
A.	HPS (High Pressure Sodium	ı)	-100 W	att Security Light		\$-	9.43	_	
₿.	HPS (High Pressure Sodium) —	100 W	att Decorative Cole	e nial I	ight \$	12.68		
C.	HPS (High Pressure Sodium	i) —	400 W	att Directional Floo	o d anc	ļ			
			Securi	ty and Street Light-		\$	19.19		
Đ.	HPS (High Pressure Sodium	ı)	-250-W	att Directional Floo	o d anc	Į			
		•	Securi	ty and Street Light		\$	13.88		
£.	HPS (High Pressure Sodium)—	150 W	att Decorative Aco	rn Li g	tht \$	15.15		
		•			_	Year 1	Year 2	Year 3	
Α.	HPS (High Pressure Sodium)	100	Watt - 6	Outdoor Light		\$9.86	\$10.03	\$10.17	(I)(T)
В. Л	HPS (High Pressure Sodium)	100	Watt - 1	Decorative Colonial I	Light	\$13.29	\$13.49	\$13.69	(I)(T)
C. 3	HPS (High Pressure Sodium)	400	- Watt]	Directional Flood Lig	tht	\$20.11	\$20.42	\$20.73	(I)(T)
D. I	HPS (High Pressure Sodium)	250	- Watt I	Directional Flood Lig	tht	\$14.55	\$14.77	\$14.99	(I)(T)
E. J	HPS (High Pressure Sodium)	150	- Watt I	Decorative Acorn Lig	tht	\$15.88	\$16.12	\$16.36	(T)(T)

DATE OF ISSUE	February 1, 2017
	Month / Date / Year
DATE EFFECTIVE	March 6, 2017
DATE EFFECTIVE_	
	Month / Date / Year
ISSUED BY	
	(Signature of Officer)
TITLE	President & CEO
BY AUTHORITY O	F ORDER OF THE PUBLIC SERVICE COMMISSION
IN CASE NO2	016-00434 DATED

Witness: Debra Martin				Exhil Page 3		
		FOR <u>All Te</u>	rritory Ser Community, 7	ved		_
•		P.S.C. KY. NO.	Community,	9		
						_
		Original 1*	Revised SI	HEET NO	322	-
Shelby Energy Cooperative, Inc. (Name of Utility)		CANCELLING :	P.S.C. KY. N	10	9 .	-
(Table of Calley)		Original	_SHEET NO)	322	_
				-		=
	Outdoor Lighting Fa	<u>cilities – RATE 3</u>	<u>3L</u>			
AVAILABILITY Available to all consumers of the	Coonerative subject to	the Rules and Re	aulations			
revariable to an consumors of the	Cooperative, subject to	the Rules and Re	guianons.			
TYPES OF SERVICE: Cooperative will furnish, install diode (LED) lighting unit, in ac lighting unit shall be controlled by	cordance with the rate	schedule and cor	nditions of	service b		_
RATES PER MONTH:	·					
<u>TYPE</u>	<u>LUMENS</u>		<u>R</u> .	<u>ATE</u>		
Standard	Approximate Lume			0.02		
Decorative Colonial Cobra Head	Approximate Lume Approximate Lume					
Directional-Flood-Light	- Approximate Lume	•		-8.6 4		
Chan Jan J	A	4 900 6 900		Year 2	Year 3	W)
Standard Decorative Colonial	Approximate Lumens Approximate Lumens	4,800-6,800 4,800-6,800	\$10.50 \$13.06	\$10.66 \$13.26	\$10.82 \$13.46	(I)
Cobra Head	Approximate Lumens	7,200-10,000	\$14.28	\$14.50	\$14.72	(I)
Directional Flood Light	Approximate Lumens	15,000-18,000	\$19.53	\$19.83	\$20.13	(I)
Service for the above units shall be electrical service furnished by the						
*All new lights will be LED. Higwith LED.	gh Pressure Sodium ligl	nts will be phased	l out upon	failure an	d replace	b
DATE OF ISSUE Fabr	7,007 I 2017					_

DATE OF ISSUE	Fahronz I 2017
DATE OF ISSUE	February 1, 2017 Month / Date / Year
NATE PERCENT	
DATE EFFECTIVE	March 6, 2017 Month / Date / Year
	Month / Date / Tear
ISSUED BY	
	(Signature of Officer)
TITE P	Desite 4 & CDO
TITLE	President & CEO
BY AUTHORITY OF (ORDER OF THE PUBLIC SERVICE COMMISSION
IN CASE NO. 201	6-00434 DATED

(I)

DATE OF ISSUE February 1, 2017 Month / Date / Year DATE EFFECTIVE_ March 6, 2017 Month / Date / Year ISSUED BY_ (Signature of Officer) President & CEO BY AUTHORITY OF ORDER OF THE PUBLIC SERVICE COMMISSION IN CASE NO. 2016-00434 _DATED _

DATE EFFECTIVE

ISSUED BY_______

March 6, 2017 Month / Date / Year

President & CEO

BY AUTHORITY OF ORDER OF THE PUBLIC SERVICE COMMISSION

IN CASE NO. _____2016-00434 _____ DATED ____

(Signature of Officer)

(Signature of Officer)

___DATED __

BY AUTHORITY OF ORDER OF THE PUBLIC SERVICE COMMISSION

IN CASE NO. 2016-00434

DATE OF ISSUE February 1, 2017 Month / Date / Year DATE EFFECTIVE March 6, 2017 Month / Date / Year ISSUED BY
DATE EFFECTIVE March 6, 2017 Month / Date / Year
Month / Date / Year
ISSUED BY
(Signature of Officer)
TITLE President & CEO
BY AUTHORITY OF ORDER OF THE PUBLIC SERVICE COMMISSION
IN CASE NO. <u>2016-00434</u> DATED

DATE OF ISSUE	February 1, 2017
	Month / Date / Year
DATE EFFECTIVE	March 6, 2017
	Month / Date / Year
ISSUED BY	
	(Signature of Officer)
TITLE	President & CEO
BY AUTHORITY OF ORDER	OF THE PUBLIC SERVICE COMMISSION
IN CASE NO. 2016-0043	4 DATED

ebra Martii

	FOR All Territory Served Community, Town or City	
	P.S.C. KY. NO. 9	
	Original 1st Revised SHEET NO. 311	
Shelby Energy Cooperative, Inc. (Name of Utility)	CANCELLING P.S.C. KY. NO. 5 9	
(Name of Ounty)	8th Revised Original SHEET NO. 20 311	

LARGE INDUSTRIAL RATE – SCHEDULE B2

AVAILABILITY:

Applicable to contracts with demands of 5,000 to 9,999 KW with a monthly energy usage equal to or greater than 400 hours per KW of contract demand.

MONTHLY RATE:

Consumer Charge		\$ 1,22	!7.41	
Demand-Charge per KW of Contract Demand			6.18	
Demand Charge per KW for Billing-Demand in				
Excess of Contract Demand		\$	8.98	
Energy Charge per kWh		\$ 0.0	4662 -	
	Year 1	Year 2	Year 3	(55)
Consumer Facility Charge	\$1,227.41	\$1,227.41	\$1,227.41	(T)
Demand Charge per KW of Contract Demand	\$6.77	\$6.97	\$7.17	(I)
Demand Charge per KW for Billing Demand in				
Excess of Contract Demand	\$9.58	\$9.78	\$9.98	(I)
Energy Charge per kWh	\$0.04625	\$0.04612	\$0.04600	(I)

BILLING DEMAND:

The billing demand (kilowatt demand) shall be the contract demand plus any excess demand. Excess demand occurs when the consumer's peak demand during the current month exceeds the contract demand. The load center's peak demand is the highest average rate at which energy is used during any fifteen-minute interval in the below listed hours of each month and adjusted for power factor as provided herein:

Months October through April

May through September

5:00 P.M. to 10:00 P.M. 10:00 A.M. to 10:00 P.M.

DATE OF ISSUE	February 1, 2017
	Month / Date / Year
DATE EFFECTI	VE March 6, 2017
	Month / Date / Year
ISSUED BY	
	(Signature of Officer)
TITLE	President & CEO
BY AUTHORIT	Y OF ORDER OF THE PUBLIC SERVICE COMMISSION
IN CASE NO.	2016-00434 DATED

Shelby Energy Cooperative, Inc., with its principal office at 620 Old Finchville Road Shelbyville, KY 40065 intends to file with the Kentucky Public Service Commission in Case No. 2016-00434 an application to adjust its retail rates and charges. This adjustment will result in a general rate increase to the member-consumers of Shelby Energy Cooperative, Inc. The proposed effective date of these rates is March 6, 2017 and these rates are to be filed with the Kentucky Public Service Commission on February 1,

Shelby Energy Cooperative, Inc. is proposing a three (3) step phase-in of this proposed increase. Phase 2 will begin one year after the effective date of Phase 1 and one year later Phase 3 will begin.

Shelby Energy Cooperative, Inc. is proposing to change the description of the monthly charge to Consumer Facility Charge

The present and proposed rates for each customer classification are provided below:

Rates									
Rate Class	Present		Proposed Phase 2	Proposed Phase 3					
Residential - Rate 12	***************************************	. Toposou i mass .		Tropodod Tridos Q					
Consumer facility charge	\$10.14	\$13.06	\$14.03	\$15.00					
Energy charge per kwh	\$0.08861	\$0.08989	\$0.09039	\$0.09088					
Off Peak Marketing Rate (ETS) - Rate 9	Ψ0.00001	30.00303	φυ.03033	φ0.03000					
Energy charge per kwh	\$0.06118	\$0.06216	\$0.06248	\$0.06281					
Prepay Service - Rate 15	Ψ0.00110	Q0.00210	ψ0.002.70	Ψ0.00201					
Consumer facility charge (per day)	\$0.3380	\$0.4350	\$0.4680	\$0.5000					
Energy charge per kwh	\$0.08861	\$0.08989	\$0.09039	\$0.09088					
Prepay service fee (per day)	\$0.1000	\$0.1000	\$0.1000	\$0.1000					
General Service - Rate 11	40.1000	4011000	ψ0.1000	ψ0.1000					
Consumer facility charge, single phase	\$13.03	\$16.01	\$17.01	\$18.00					
Consumer facility charge, three phase	\$33.88	\$37.55	\$38.78	\$40.00					
Energy charge per kwh	\$0.09020	\$0.09193	\$0.09250	\$0.09308					
Large Power Service - Rate 2	\$5.555 25	40100100	40.00200	Ψ0.00000					
Consumer facility charge	\$52.18	\$58.06	\$64.12	\$70.00					
Demand charge	\$5.17	\$5.46	\$5.76	\$6.05					
Energy charge per kwh	\$0.06435	\$0.06419	\$0.06402	\$0.06385					
Large Industrial Rate - Rate B1	•	*	V	*					
Consumer facility charge	\$614.28	\$614,28	\$614.28	\$614.28					
Demand charge, Contract	\$6.18	\$6.51	\$6.84	\$7.17					
Demand charge, Excess	\$8.98	\$9.31	\$9.65	\$9.98					
Energy charge per kwh	\$0.05236	\$0.05232	\$0.05231	\$0.05230					
Large Industrial Rate - Rate B2									
Consumer facility charge	\$1,227.41	\$1,227.41	\$1,227.41	\$1,227.41					
Demand charge, Contract	\$6.18	\$6.77	\$6.97	\$7.17					
Demand charge, Excess	\$8.98	\$9.58	\$9.78	\$9.98					
Energy charge per kwh	\$0.04662	\$0.04625	\$0.04612	\$0.04600					
Outdoor and Street Lighting - Rate 3 (HPS)									
100 Watt HPS Security Light	\$9.43	\$9.86	\$10.03	\$10.17					
100 Watt Decorative Colonial Light	\$12.68	\$13.29	\$13.49	`					
400 Watt Directional Flood Light	\$19 .19	\$20.11	\$20.42	\$20.73					
250 Watt Directional Flood Light	\$13.88	\$14.55	\$14.77	\$14.99					
150 Watt Decorative Acorn	\$15.15	\$15.88	\$16.12	\$16.36					
Outdoor and Street Lighting - Rate 3L (LED)									
Standard	\$10.02	\$10.50	\$10.66	\$10.82					
Decorative Colonial	\$12.46	\$13.06	\$13.26	\$13.46					
Cobra Head	\$13.63	\$14.28	\$14.50	\$14.72					
_ Directional Flood Light	\$18.64	\$19.53	\$19.83	\$20.13					
Envirowatts	00 00750	A 0.00==0	40.00===	40.00===					
Energy charge per kwh	\$0.02750	\$0.02750	\$0.02750	\$0.02750					

The amount of the change requested in dollar amounts and percentage for each customer classification is presented below:

	Increase	-Phase 1	Increase-	Phase 2	Increase-	Phase 3
Rate Class	Amount	Percent	Amount	Percent	Amount	Percent
Residential - 12	\$674,960	3.6%	\$238,810	1.2%	\$236,859	1.2%
Off Peak Marketing (ETS) - 9	\$248	1.6%	\$81	0.5%	\$84	0.5%
Prepay Service - 15	\$59,887	6.6%	\$11,830	1.2%	\$11,520	1.2%
General Service - 11	\$172,189	5.0%	\$57,443	1.6%	\$57,373	1.6%
Large Power Service - 2	\$40,301	1.0%	\$41,592	1.0%	\$39,924	0.9%
Large Industrial - B1	\$81,175	1.0%	\$85,349	1.0%	\$85,100	1.0%
Large Industrial - B2	\$36,041	1.0%	\$11,915	0.3%	\$12,551	0.3%
Outdoor/Street Light - 3/3L	\$24,833	4.6%	\$9,356	1.7%	\$8,125	1.4%
Envirowatts	\$0	0.0%	\$0	0.0%	\$0	0.0%
Total	\$1,089,635	2.7%	\$456,378	1.1%	\$451,536	1.1%

The amount of the average usage and the effect upon the average bill for each customer classification is provided below:

	Average Monthly	Increase F	Phase 1	Increase I	Phase 2	Increase P	hase 3
Rate Class	Usage (kWh)	Amount	%	Amount	%	Amount	%
Residential - 12	1,340	\$4.64	3.6%	\$1.64	1.2%	\$1.63	1.2%
Off Peak Marketing (ETS) - :	9 379	\$0.37	1.6%	\$0.12	0.5%	\$0.13	0.5%
Prepay Service - 15	1,322	\$8.36	6.6%	\$1.65	1.2%	\$1.61	1.2%
General Service - 11	822	\$4.80	5.0%	\$1.60	1.6%	\$1.60	1.6%
Large Power Service - 2	82,680	\$63.37	1.0%	\$65.40	1.0%	\$62.77	0.9%
Large Industrial - B1	779,196	\$486.08	1.0%	\$511.07	1.0%	\$509.58	1.0%
	5,296,678	\$3,003.43	1.0%	\$992.92	0.3%	\$1,045.88	0.3%
Outdoor/Street Light - 3/3L		\$0.48	4.6%	\$0.18	1.7%	\$0.16	1.4%
Envirowatts	100	\$0.00	0.0%	\$0.00	0.0%	\$0.00	0.0%

A person may examine this application at the offices of Shelby Energy. Cooperative, Inc. located at 620 Old Finchville Road, Shelbyville, KY, 40065. A person may examine the application at the Commission's office located at 211 Sower Boulevard, Frankfort, KY, Monday through Friday at 8:00 a.m. to 4:30 p.m., or through the Commission's Web site at http://psc.ky.gov.

Comments regarding this application may be submitted to the Kentucky Public Service Commission through its Web site or by mail to the Public Service Commission, Post Office Box 615, Frankfort, Kentucky 40602.

The rates contained in this notice are the rates proposed by Shelby Energy Cooperative, Inc. but, the Public Service Commission may order rates to be charged that differ from the proposed rates contained in this notice.

A person may submit a timely written request for intervention to the Public Service Commission, Post Office Box 615, Frankfort, Kentucky 40602, establishing the grounds for the request, including the status and interest of the party. If the Commission does not receive a written request for intervention within thirty (30) days of initial publication or mailing of the notice, the Commission may take final action on the application. sion may take final action on the application.

Exhibit E Page 1 of 3

Case No. 2016-00434



RECEIVED

DEC 14 2016

PUBLIC SERVICE COMMISSION

December 13, 2016

Ms. Talina Matthews, Executive Director Kentucky Public Service Commission 211 Sower Boulevard P.O. Box 615

Dear Ms. Matthews.

Frankfort, Kentucky 40602

This is to advise, in accordance with the Commission's Administrative Regulation 807 KAR 5:001, Section 16(2), that, after 30 days from December 13, 2016, Shelby Energy Cooperative, Inc. intends to file an application for an increase in its retail rates based on a historical test year ending July 31, 2016.

If there are any questions concerning this matter, please contact me at your convenience.

Respectfully submitted,

Debra J. Martin, President & CEO

Copy to:

Attorney General Utility Intervention and Rate Division 1024 Capital Center Drive Frankfort, Kentucky 40601 Matthew G. Bevin Governor

Charles G. Snavely Secretary Energy and Environment Cabinet



Commonwealth of Kentucky Public Service Commission

211 Sower Blvd.
P.O. Box 615
Frankfort Kentucky 40602-0615
Telephone: (502) 564-3940
Fax: (502) 564-3460
psc.kv.gov

December 14, 2016

Exhibit E
Page 2 of 3
Witness: Debra Martin

Michael J. Schmitt Chairman

> Robert Cicero Vice Chairman

Daniel E. Logsdon Jr.

PARTIES OF RECORD

RE: Case No. 2016-00434

Shelby Energy Cooperative, Inc. (General Rates)

This letter is to acknowledge receipt of notice of intent to file an application in the above case. The notice was date-stamped received December 14, 2016 and has been assigned Case No. 2016-00434. In all future correspondence or filings in connection with this case, please reference the above case number.

All documents submitted to the Commission in this proceeding must comply with the rules of procedure adopted by the Commission found in 807 KAR 5:001. Any deviation from these rules must be submitted in writing to the Commission for consideration as required by 807 KAR 5:001 (22). Additionally, confidential treatment of any material submitted must follow the requirements found in 807 KAR 5:001 (13).

Pursuant to the 2014 revisions to KRS 278.380, beginning on July 16, 2014, the Commission shall use electronic means to deliver orders. Please ensure a proper email address is included for each person to be included on the Commission's official service list.

Materials submitted to the Commission which do not comply with the rules of procedure, or that do not have an approved deviation, are subject to rejection by Commission pursuant to 807 KAR 5:001 (3). In order to insure cases are processed in a timely manner and accurate reliable records are created, please make sure that the rules of procedure are followed. Should you have any questions contact Renee Smith in the Filings Branch at 502-564-3940.

Sincerely,

Talina R. Mathews
Executive Director

TM/rs



a R. Mathews

*Debbie Martin Shelby Energy Cooperative, Inc. 620 Old Finchville Road Shelbyville, KY 40065

Exhibit E Page 3 of 3

Witness: Debra Martin

*Shelby Energy Cooperative, Inc. 620 Old Finchville Road Shelbyville, KY 40065

SHELBY ENERGY COOPERATIVE, INC.

Board Resolution

AUTHORIZATION TO THE PRESIDENT & CEO TO FILE FOR A RATE INCREASE WITH THE KENTUCKY PUBLIC SERVICE COMMISSION

WHEREAS, to provide its members with a reliable source of power it is the opinion of the Board of Directors of Shelby Energy Cooperative, Inc. that a rate increase is necessary to maintain Shelby Energy Cooperative, Inc. in a sound financial condition, and

WHEREAS, the Board of Directors of Shelby Energy Cooperative, Inc. hereby authorizes and directs its' President & CEO, Debra J. Martin, to file with the Kentucky Public Service Commission for a rate increase.

NOW, THEREFORE BE IT RESOLVED, that this resolution was properly authorized by the Board of Directors during a monthly Board of Directors meeting held on December 16, 2016.

I, Roger Taylor Secretary/Treasurer of the Shelby Energy Cooperative, Inc. hereby certify that the foregoing is a full, true, and correct copy of the Resolution duly passed by the Board of Directors of Shelby Energy Cooperative, Inc. at a meeting duly called and held in compliance with the By-Laws of the Cooperative on the 16th day of December, 2016, at which meeting a quorum was present, and that the Resolution as set out above appears in the minutes of that meeting in the Minutes Book of the Cooperative dated this 16th day of December, 2016.

ROGER TAYLOR, SECRETARY/TREASURER

3	
4	
5	
6	

3	
4	
5	
6	

5	
6	
7	
8 9	
10	
11	
12	

11	
12	
13	
14	
15	
16	

18
19
20 21

17



27

28

Shelby Energy Cooperative, Inc. Case No. 2016-00434 Revenue Analysis July 31, 2016

			Percent	Normalized	Percent	v	Percent			_ Incre	ase_		
Rate	Kwh	Test Year	of	Case No.	of	Proposed	of	<u>Phase</u>	e 1	Phas	<u>e 2</u>	Phase	e 3
<u>Schedule</u>	Useage	Revenue	<u>Total</u>	2010-00509	<u>Total</u>	Revenue	<u>Total</u>	<u>Amount</u>	<u>Percent</u>	<u>Amount</u>	<u>Percent</u>	<u>Amount</u>	Percent
Rate 12, Residential Service	195,123,986	\$18,776,920	47%	\$18,776,920	47%	\$19,451,880	47%	\$674,960	3.6%	\$238,810	1.3%	\$236,859	1,3%
Rate 9, Off Peak Marketing Rate (ETS)	253,124	15,486	0%	15,486	0%	15,734	0%	248	1.6%	81	0.5%	84	0.5%
Rate 15, Prepay Service	9,471,107	906,485	2%	906,485	2%	966,372	2%	59,887	6.6%	11,830	1.3%	11,520	1.3%
Rate 11, General Service	31,793,552	3,429,381	9%	3,429,381	9%	3,601,570	9%	172,189	5.0%	57,443	1.7%	57,373	1.7%
Rate 2, Large Power	52,584,285	4,178,722	10%	4,178,722	10%	4,219,024	10%	40,301	1.0%	41,592	1.0%	39,924	1.0%
Rate B1, Large Industrial Rate	126,170,360	8,511,553	21%	8,511,553	21%	8,592,728	21%	81,175	1.0%	85,349	1.0%	85,100	1.0%
Rate B2, Large Industrial Rate	63,560,133	3,610,886	9%	3,610,886	9%	3,646,927	9%	36,041	1.0%	11,915	0.3%	12,551	0.3%
Rate 5, Outdoor and Street Lighting	2,450,356	536,355	1%	536,355	1%	561,188	1%	24,833	4.6%	9,356	1.7%	8,125	1.5%
Envirowatts	131,500	3,715	0%	3,715	0%	· 3, 715	0%	0	0.0%	0	0.0%	0	0.0%
Rounding differences						0_		0		0		0	
Total from base rates	481,538,403	39,969,502	100%	\$39,969,502	100%	\$41,059,137	100%	\$1,089,635	2.7%	\$456,378	1.1%	\$451,536	1.1%
Fuel adjustment billed		(2,016,170)								•			
Environmental surcharge billed	_	4,779,689				•							
Revenue per General Ledger	_	\$42,733,022											
	•		Increase	<u>(\$0)</u>		\$1,089,635							
				0.00%		2.73%							

SHELBY ENERGY COOPERATIVE, INC. CASE NO. 2016-00434

DIRECT TESTIMONY OF DEBRA J. MARTIN

- Q1. State your name, job title, and business address.
- A1. I am Debra J. Martin, President and CEO of Shelby Energy Cooperative, Inc., ("Shelby"), 620 Old Finchville Road, Shelbyville, KY 40065-1714.
- Q2. How long have you been employed by Shelby?
- A2. I have been employed by Shelby since 1989, as President and CEO, since January, 2007, a period of approximately ten years.
- Q3. What was your employment experience prior to working for Shelby?
- A3. I worked in the banking industry for approximately fifteen years prior to employment with Shelby.
- Q4. What is your educational background?
- A4. I have a Bachelor of Science in Business Administration from McKendree College.
- Q5. What is the main reason behind Shelby's request for an increase in rates?
- A5. The primary reason for the request for an increase in rates is to continue to provide the necessary funds to properly maintain and operate the distribution system and provide safe and reliable service to our member-owners. Since our last rate adjustment approved by this Commission in the middle of 2010, costs

have risen and load growth has been small and erratic during the intervening years. The cooperative must also maintain financial stability and integrity in order to meet its loan covenants and requirements with the Rural Utilities Service ("RUS") and the National Rural Utilities Cooperative Finance Corporation ("CFC").

- Q6. You attributed the increase in expenses as the primary reason for this requested increase and a lack of load growth as a secondary reason.

 Please explain to us what expenses have increased and why, and the main reasons for a lack of load growth?
- A6. Some of the primary increases in costs have occurred in our vegetation management program, general labor costs, construction materials, system maintenance costs, property taxes, and depreciation. Cost drivers to most of these are driven primarily by year-to-year inflationary increases over the past seven years. Depreciation cost increases are due to growth in plant value as we have constructed new plant or replaced existing plant. Load growth has been low and inconsistent due to weather variation, increases in energy efficiency by members, and slow economic growth.
- Q7. What were Shelby's Times Interest Earned Ratio ("TIER") and Operating

 Times Interest Earned Ratio ("OTIER") for the test year in this Application.
- A7. Shelby's TIER and OTIER for the test year were 1.94 and 0.66 respectively. For the adjusted test year, these ratios were 0.59 for TIER and 0.53 for OTIER, Shelby is asking for a TIER of 1.88 in this Application and an OTIER of 1.83.

This would be the request if Shelby was asking the complete increase was granted at one time. Shelby is asking for a phase in of the requested increase in three increments.

- Q8. Why is Shelby seeking to phase in this requested increase?
- A8. A phase in of the proposed rate increase will lessen the burden on the memberconsumers served by Shelby.
- Q9. What steps has Shelby taken in regards to its current financial situation?
- A9. First and foremost, Shelby's management and Board of Directors are always focused on cost containment and improving efficiency and service. All program activities are scrutinized for a positive benefit and whether they remain pertinent to providing the member-owners with value. We are focused on continual improvement in our operations while eliminating or reducing costs, where possible. The majority of Shelby's costs are fixed and are primarily a function of distribution system investment that gives us very little latitude in reacting to decreases in sales and the resulting margins used for operations. In the past years, Shelby has pared back its right-of-way trimming to maintain margins and try to meet long-term financial requirements of lenders. This has been done for several previous years, recognizing that this was only a temporary stop-gap measure. Prior to the test year in this Application, Shelby had to increase its right-of-way maintenance expense in order to maintain reliable service to its members. As a result, Shelby has developed a comprehensive vegetation management plan that was recently implemented. The adjustment in the

Application for a large reduction in right-of-way maintenance reflects the way

Shelby anticipates the future for right-of-way maintenance expenses to trend as
trimming is performed on a consistent rotation plan.

Q10. What has Shelby done to lower or control costs?

A10. Shelby has refinanced existing RUS loans twice since our last rate case to lower the long-term interest expense. In addition, Shelby has utilized short-term maturities and associated lower variable interest rates for advances on the more recent construction work plan loans.

Shelby participated in the opportunity of a prepay option to fund obligations for the Retirement and Security ("R&S") defined benefit plan with the National Rural Electric Cooperative Association ("NRECA"). The prepay option provided a reduction in the billing rates and savings on future funding of the plan.

Shelby continues to be a member of the Kentucky Rural Electric Cooperative ("KREC") self-funded medical insurance group which has controlled the cost of medical insurance premiums for several years.

Q11. Does this conclude your testimony?

A11. Yes, it does.

Affiant, Debra J. Martin, states that the answers given by her in the foregoing questions are true and correct to the best of her knowledge and belief.

Debra J. Martin

Subscribed and sworn to before me by the affiant, Debra J. Martin, this 3/5+ of January, 2017

Notary Public, Kentucky State at Large

Yauren Sutermute

My Commission Expires June 24, 2020

Delira J. Martin



SHELBY ENERGY COOPERATIVE, INC. APPLICATION FOR AN INCREASE IN ELECTRIC UTILITY RATES CASE NO. 2016-00434

DIRECT TESTIMONY OF JAMES R. ADKINS

- Q1. State your name and business address.
- A1. My name is James R. Adkins and my address is 2189 Roswell Dr., Lexington, KY 40513.
- Q2. What is your past experience in cost of service studies and rate design for electric utilities?
- A2. I have been dealing with electric utility cost of service studies, rate design, revenue requirements and many different types of projects in the accounting and financial aspects of an electric utility for over thirty-five years.
- Q3. What is your experience in the electric utility industry?
- A3. I spent twenty-five years as the rate/pricing manager for East Kentucky Power Cooperative ("EKPC"). For the last fifteen years, I have provided similar consulting services to electric cooperatives.
- Q4. Have you ever appeared as a witness before this Commission?

Witness: James Adkins

A4. I have appeared as a witness before this Commission many times for East Kentucky Power Cooperative and for all the distribution cooperatives of EKPC and for two of the distribution cooperatives of Big Rivers Electric Corporation.

Q5. What is your education background?

A5. I have a Bachelor of Science Degree in Finance and a Master's Degree in Accounting. Both of my degrees are from the University of Kentucky.

Q6. What has been your role in the preparation of this Application?

A6. My role in this application has been to aid and support to Shelby Energy Cooperative, Inc. ("Shelby Energy") in the development of revenue requirements including the preparation of the test year adjustments, the determination of margin levels, the completion of the cost of service study, and the rate design proposed in this Application.

Q7. What is the basis for the proposed rates and increase amounts for each rate class in this Application?

A7. Guidance on the proposed rate design has been provided by the senior management and the board of directors of Shelby Energy. The general guidance in the proposed rates and increase amounts were the following ones:

- Use the results of the Cost of Service Study ("COSS") as a general guide in the development of the proposed rates and in the determination of the increase amounts for each rate class;
- Determine the increase amounts for each rate class matching the results of the COSS as much as possible;
- Increase the customer charge for all rate classes to better reflect the customer related costs for each rate class; and
- The increase amount for the residential rate class is to be kept at a reasonable amount.
- The increase is to be phased in over three periods with a one year period between the phases. The first phase has a target for approximately sixty percent of the increase with phase two and phase three have a target amount of increase of twenty percent each.
- Q8. The results of the COSS indicate that only a few rate classes are providing revenue that exceeds the costs to serve and many rate classes are providing revenues less than the costs to serve. Why are those rate classes with revenues more than the cost to service receiving an increase in their proposed rates?

A8. These classes are receiving some type of increased in the proposed rates primarily to keep the proposed increase for the residential rate class to the stated goal. See the table provided below which indicates the percentage the total increase proposed for each rate class.

PROPOSED INCREASE AMOUNT BY RATE CLASS										
]			Percent					
, , , , , , , , , , , , , , , , , , ,	Phase 1	Phase 2	Phase 3	Total	of Total					
Rate 12 - Residential	674,960	238,810	236,859	1,150,629	57.6%					
Rate 9 - Off-peak Mktg	248	81	84	413	0.0%					
Rate 15- Prepay	59,887	11,830	11,520	83,237	4.2%					
Rate 11 - General Serv	172,189	57,443	57,373	287,005	14.4%					
Rate 2 - Large Power	40,301	41,592	39,924	121,817	6.1%					
Rate B1 - Large Indust	81,175	85,349	85,100	251,624	12.6%					
Rate B2 - Large Indust	36,041	11,915	12,551	60,507	3.0%					
Rate 3/3:L Lighting	24,833	9,356	8,125	42,314	2.1%					
Envirowatts	and the second second	-	0	-						
TOTAL	1,089,634	456,376	451,536	1,997,546	100%					

Q9. What are the major proposals in rate design that are being proffered in this application?

A9. It is very apparent that over fifty percent of the requested increase is going to Rate 12 – Residential Service. A large amount of the proposed increase is being placed on the customer charge. Additionally, Shelby Energy is attempting to bring the demand rates for Rates B1 and B2 in line with the wholesale demand rates since these two rate classes are on special wholesale rates.

Exhibit H-2 Page <u>5</u> of <u>7</u>

Witness: James Adkins

Q10. What is the purpose for placing most of the proposed increase on the

customer charge?

A10. The rationale for placing most of the requested increase on the customer charge

is the following one.

• It better matches the customer/member related costs with the member cost

to serve charge rate but it is still very significantly less than full cost recovery

of the customer, related costs.

With energy conservation and energy efficiency being promoted by all

facets of society, increasing the customer charge raises the revenue floor

for Shelby Energy and better insures that members pay a larger amount

toward their total customer related costs.

It lessens somewhat but does not eliminate the revenue volatility for Shelby

Energy, that it now experiences especially during extreme weather seasons

summer and winter.

And, it is the better approach to take for the future rate and revenue stability

of the Cooperative.

Q11. Do the proposed rates and increase meet the needs of Shelby Energy?

A11. It meets the immediate needs of Shelby Energy based on the guidance laid out by

the senior management of the Cooperative and it has been approved by its Board

of Directors.

Witness: James Adkins

Q12. Are you responsible for the Cost of Service Study ("COSS")?

A12. I am responsible for the COSS. The COSS is used in two primary ways in this Application. One, it is used to assist in the determination of the amount of proposed increase for each rate class and the proposed rate design. The COSS is comprised of three (3) major components: functionalization of costs with functions being based on type of plant, classification of costs into a demand, energy on consumer component, and the allocation of costs to each rate class. The results of the COSS do indicate that some rate classes are providing revenue greater than the cost to serve while others are providing revenue less than the cost to serve.

Q13. Why is Shelby Energy not proposing a larger increase amount that would result in a TIER of 2.0X?

A13. Shelby Energy is not seeking a larger increase amount for a couple of reasons.

One, its Board of Directors did not wish to propose an increase amount greater than \$2,000,000. Two, a phase-in approach over three periods has been proposed so that the impact upon its members is not completely felt at one time.

Q14. Does this conclude your testimony?

A14. Yes, this concludes my testimony.

Affiant, James R. Adkins, states that the answers given by him in the foregoing questions are true and correct to the best of his knowledge and belief.

James R. Adkins

Subscribed and sworn to before me by the affiant, James R. Adkins, this 29⁻¹⁵ of December, 2016

Notary Public, Kentucky State at Large

My Commission Expires Tune 34, 2020



Proposed

3

Shelby Energy Cooperative, Inc.
Case No. 2016-00434

<u>Present</u>

Average Bill for Residential Rate Class Schedule I - Farm and Home

Proposed

9		FIESCIIL		rioposeu			rioposeu		rioposeu			
10	Consumer facility charge	\$10.14		\$13.06			\$14.03			\$15.00		
11	Energy charge	\$0.08861		\$0.08989			\$0.09039	•		\$0.09088		
12				Phase 1			Phase 2			Phase 3		
13	_	Present	Proposed	Incre	ase	Proposed	Incre	ase	Proposed	Incre	ase	
14	kwh Useage	Rate	Rate	Amount	Percent	Rate	Amount	Percent	<u>Rate</u>	Amount	Percent	
15				<u> </u>								
16	0	\$10.14	\$13.06	\$2.92	28.8%	\$14.03	\$0.97	7.4%	\$15.00	\$0.97	6.9%	
17	100	19.00	22.05	3.05	16.0%	\$23.07	\$1.02	4.6%	\$24.09	\$1.02	4.4%	
18	200	27.86	31.04	3.18	11.4%	\$32.11	\$1.07	3.4%	\$33.18	\$1.07	3.3%	
19	300	36.72	40.03	3.30	9.0%	\$41.15	\$1.12	2.8%	\$42.26	\$1.12	2.7%	
20	400	45.58	49.02	. 3.43	7.5%	\$50.19	\$1.17	2.4%	\$51.35	\$1,17	2.3%	
21	500	54.45	58.01	3.56	6.5%	\$59.23	\$1.22	2.1%	\$60.44	\$1,22	2.1%	
22	600	63.31	66.99	3.69	5.8%	\$68.26	\$1.27	1.9%	\$69.53	\$1.26	1.9%	
23	700	72.17	75.98	3.82	5.3%	\$77.30	\$1.32	1.7%	\$78.62	\$1.31	1.7%	
24	800	81.03	84.97	3.94	4.9%	\$86.34	\$1.37	1.6%	\$87.70	\$1.36	1.6%	
25	900	89.89	93.96	4.07	4.5%	\$95.38	\$1.42	1.5%	\$96.79	· \$1.41	1.5%	
26	1,000	98.75	102.95	4.20	4.3%	\$104.42	\$1.47	1.4%	\$105.88	\$1.46	1.4%	
27	1,100	107.61	111.94	4.33	4.0%	\$113.46	\$1.52	1.4%	\$114. 97	\$1.51	1.3%	
28	1,200	116,47	120,93	4.46	3.8%	\$122.50	\$1.57	1.3%	\$124.06	\$1.56	1.3%	
29	1,300	125.33	129.92	4.58	3.7%	\$131.54	\$1.62	1.2%	\$133.14	\$1.61	1.2%	
30	1,400	134.19	138.91	4.71	3.5%	\$140.58	\$1.67	1.2%	\$142.23	\$1.66	1.2%	
31	1,500	143.06	147.90	4.84	3.4%	\$149.62	\$1.72	1.2%	\$151.32	\$1.70	1.1%	
32	1,600	151.92	156.88	4.97	3.3%	\$158.65	\$1.77	1.1%	\$160.41	\$1.75	1.1%	
33	1,700	160.78	165.87	5.10	3.2%	\$167.69	\$1.82	1.1%	\$169.50	\$1.80	1.1%	
34	1,800	169.64	174.86	5.22	3.1%	\$176.73	\$1.87	1.1%	\$178.58	\$1.85	1.0%	
35	1,900	178.50	183.85	5.35	3.0%	\$185.77	\$1.92	1.0%	\$187.67	\$1.90	1.0%	
36	2,000	187.36	192.84	5.48	2.9%	\$194.81	\$1.97	1.0%	\$196.76	\$1.95	1.0%	
37	2,100	196.22	201.83	5.61	2.9%	\$203.85	\$2.02	1.0%	\$205.85	\$2.00	1.0%	
38	2,200	205.08	210.82	5.74	2.8%	\$212.89	\$2.07	1.0%	\$214.94	\$2.05	1.0%	
39	2,300	213.94	219.81	5.86	2.7%	\$221.93	\$2.12	1.0%	\$224.02	\$2.10	0.9%	
40	2,400	222.80	228.80	5.99	2.7%	\$230.97	\$2.17	0.9%	\$233.11	\$2.15	0.9%	
41	2,500	231.67	237.79	6.12	2.6%	\$240.01	\$2.22	0.9%	\$242.20	\$2.20	0.9%	
42	2,600	240.53	246.77	6.25	2.6%	\$249.04	\$2.27	0.9%	\$251.29	\$2.24	0.9%	
43	The average monthly useage	;										
44	1,340	128.88	133.51	4.64	3.6%	\$135.15	\$1.64	1,2%	\$136.78	\$1.63	1.2%	

<u>Proposed</u>

1

27 28 Exhibit J page 1 of 10 Witness: James Adkins

-														
6				Percent	Normalized	Percent		Percent			_Incres	ase_		
7	Rate	Kwh	Test Year	of	Case No.	of	Proposed	of	Phase	1	Phas	<u>e 2</u>	<u> </u>	<u>e_3</u>
8 9	<u>Schedule</u>	<u>Usage</u>	Revenue	<u>Total</u>	2016-00434	<u>Total</u>	<u>Revenue</u>	<u>Total</u>	Amount	<u>Percent</u>	<u>Amount</u>	<u>Percent</u>	<u>Amount</u>	<u>Percent</u>
10	Rate 12, Residential Service	195,123,986	\$18,776,920	47%	\$18,776,920	47%	\$19,451,880	47%	\$674,960	3.6%	\$238,810	1.3%	\$236,859	1.3%
11	Rate 9, Off Peak Marketing Rate (ETS)	253,124	15,486	0%	15,486	0%	15,734	0%	248	1.6%	81	0.5%	84	0.5%
12	Rate 15, Prepay Service	9,471,107	906,485	2%	906,485	2%	966,372	2%	59,887	6.6%	11,830	1.3%	11,520	1.3%
13	Rate 11, General Service	31,793,552	3,429,381	9%	3,429,381	9%	3,601,570	9%	.172,189	5.0%	57,443	1.7%	57,373	1.7%
14	Rate 2, Large Power	52,584,285	4,178,722	10%	4,178,722	10%	4,219,024	10%	40,301	1.0%	41,592	1.0%	39 ,92 4	1.0%
15	Rate B1, Large Industrial Rate	126,170,360	8,511,553	21%	8,511,553	21%	8,592,728	21%	81,175	1.0%	85,349	1.0%	85,100	1.0%
16	Rate B2, Large Industrial Rate	63,560,133	3,610,886	9%	3,610,886	9%	3,646,927	9%	36,041	1.0%	11,915	0.3%	12,551	0.3%
17	Rate 3/3L, Outdoor & Street Lighting	2,450,356	536 ,35 5	1%	536,355	1%	561,188	1%	24,833	4.6%	9,356	1.7%	8,125	1.5%
18	Envirowatts	131,500	3,715	0%	3,715	0%	3,715	0%	0	0.0%	0	0.0%	0	0.0%
19	Rounding differences						0		0		0		0	
20 21	Total from base rates	481,538,403	39,969,502	100%	\$39,969,502	100%	\$41,059,137	100%	\$1,089,635	2.7%	\$456,378	1.1%	\$451,536	1.1%
22	Fuel adjustment billed		(2,016,170)											
23	Environmental surcharge billed		4,779,689											
24	Revenue per General Ledger	:	\$42,733,022											
25				Increase	<u>(\$0)</u>		\$1,089,635							
26					0.00%		2.73%						•	

Exhibit J page 2 of 10 Witness:James Adkins

Residential Service - Rate 12

		Test	Normalized		Phase 1		Phase 2		Pŀ	nase 3
	Billing	Year	2016	-00434	Pro	posed	Pro	posed	Pro	pposed
<u>Description</u>	Determinants	Revenues	Rates	Revenues	Rates	Revenues	Rates	Revenues	Rates	Revenues
		,		•						
Consumer Facility Charge	145,617	\$1,476,556	\$10.14	\$1 <i>,</i> 476,556	\$13.06	\$1,901,758	\$14.03	\$2,043,007	\$15.00	\$2,184,255
Energy charge per kWh	195,123,986	17,289,936	\$0.08861	17,289,936	\$0.08989	17,539,695	\$0.09039	17,637,257	\$0.09088	17,732,868
Difference to partials	_	10,427		10,427	_	10,427	_	10,427	_	10,427
								•		
Total from base rates		18,776,920		\$18,776,920	-	\$19,451,880	-	\$19,690,691		\$19,927,550
			•		•		_	<u> </u>	•	
Fuel adjustment		(817,558)				•				
Environmental surcharge	_	2,328,108								
•										
Total revenues		\$20,287,470								
	•									
Amount				\$0		\$674,960		\$238,810		\$236,859
Percent				0.0%		3.6%		1.2%		1.2%
Average monthly bill	1,340	\$128.95		\$128.95		\$133.58		\$135.22		\$136.85
Amount				\$0.00		\$4.64		\$1.64		\$1.63
Percent				0.0%		3.6%		1.2%		1.2%

Exhibit J page 3 of 10 Witness:James Adkins.

Off-Peak Retail Marketing Rate (ETS)

	Dillin -	Test	Normalized 2016-00434		Phase 1 Proposed		Phase 2 Proposed			nase 3
<u>Description</u>	Billing Determinants	Year Revenues	Rates	Revenues	Rates	Revenues	Rates	Revenues	Rates	Pposed Revenues
Consumer Facility Charge	667				_	-				_
Energy charge per kWh	253,124	15,486	\$0.06118	15,486	\$0.06216	15,734	\$0.06248	15,815	\$0.06281	15,899
Total from base rates	•	15,486	:	\$15,486		\$15,734	=	\$15,815		\$15,899
Fuel adjustment		(936)								
Environmental surcharge	•	1,888								
Total revenues	=	\$16,438								
Amount				\$0		\$248		\$81		\$84
Percent				0,0%		1.6%		0.5%		0.5%
Average monthly bill	379	\$23.22		\$23.22		\$23.59		\$23.71		\$23.84
Amount Percent				\$0.00 0.0%		\$0.37 1.6%		\$0.12 0.5%		\$0.13 0.5%

Exhibit J page 4 of 10 Witness:James Adkins

Prepay Service - Rate 15

		Test	Norn	nalized	Ph	ase 1	Ph	ase 2	Pł	nase 3
	Billing	Year	2016	-00434	Pro	posed	Pro	posed	Pro	posed
<u>Description</u>	Determinants	Revenues	Rates	Revenues	Rates	Revenues	Rates	Revenues	Rates	Revenues
Consumer Facility Charge (per day) Energy charge per kWh Prepay Service Fee (per day)	7,166 9,471,107 7,166	\$51,896 839,235 15,354	\$0.338 \$0.08861 \$0.100	\$51,896 839,235 15,354	\$0.4350 \$0.08989 \$0.100	\$93,516 851,358 21,498	\$0.4680 \$0.09039 \$0.100	\$100,611 856,093 21,498	\$0.5000 \$0.09088 \$0.100	\$107,490 860,734 21,498
Total from base rates	·	906,485	=	\$906,485	=	\$966,372	Ħ	\$978,202	=	\$989,722
Fuel adjustment Environmental surcharge		(43,891) 113,313								
Total revenues	:	\$975,907								
Amount Percent				(\$0) 0.0%		\$59,887 6.6%		\$11,830 1.2%		\$11,520 1.2%
Average monthly bill Amount Percent	1,322	\$126.50		\$126.50 (\$0.00) 0.0%		\$134.86 \$8.36- 6.6%		\$136.51 \$1.65 1.2%		\$138.11 \$1.61 1.2%

Exhibit J page 5 of 10 Witness:James Adkins

General Service - Rate 11

		Test	Norn	nalized	Ph	ase 1	Ph	ase 2	Ph	ase 3
	Billing	Year	2016	-00434	P <u>r</u> o	posed	Pro_	posed	Pro	posed
<u>Description</u>	Determinants	Revenues	Rates	Revenues	Rates	Revenues	Rates	Revenues	Rates	Revenues
Canada Tarilita Chanca										
Consumer Facility Charge	. 35 006	\$467,855	\$13.03	\$467,855	\$16,01	\$574,8 5 5	\$17.01	\$610,761	\$18.00	\$646,308
Single phase	· 35,906		\$33.88	•	\$37.55		\$38.78	107,731	\$40.00	
Three phase	2,778	94,119		94,119 0		104,314	\$5.17	107,731	\$5.17	111,120 0
Demand charge (contract)	0	0	\$5.17	_	\$5.17	0	\$0.09250	-	\$0.09308	
Energy charge per kWh	31,793,552	2,867,778	\$0.09020	2,867,778	\$0.09193	2,922,781	\$0.09250	2,940,904	30.09508	2,959,344
Primary metering discount 5%	-	(371)	-	(371)	-	(380)	_	(382)	-	(385)
Total from base rates		\$3,429,381	=	\$3,429,381	=	\$3,601,570	=	\$3,659,013	=	\$3,716,387
Fuel adjustment Environmental surcharge	_	(135,228) 424,585								
Total revenues		\$3,718,738					-			•
Amount				\$0		\$172,189		\$57,443		\$57,373
Percent				0.0%		5.0%		1.6%		1.6%
Average monthly bill	822	\$95.51		\$95.51		\$100.31		\$101.91		\$103.50
Amount				\$0.00		\$4.80		\$1.60		\$1.60
Percent				0.0%		5.0%		1.6%		1.6%

Exhibit J page 6 of 10 Witness:James Adkins

Large Power Service - Rate 2

		Test	Norn	nalized	Ph	nase 1	Ph	nase 2	Ph	ase 3
	Billing	Year	2016	-00434	Pro	posed	Pro	posed	Pro	posed
<u>Description</u>	Determinants	Revenues	Rates	Revenues	Rates	Revenues	Rates	Revenues	Rates	Revenues
								_		
Consumer Facility Charge	636	\$33,186	\$52.18	33,186	\$58.06	\$36,926	\$64.12	\$40,780	\$70.00	\$44,520
Demand charge	157,131	812,367	\$5.17	812,367	\$5.46	857,9 3 5	\$5.76	905,075	\$6.05	950,643
Interruptible Credit \$4.90	0	0	(\$4.90)	0	(\$4.90)	0	(\$4.90)	0	(\$4.90)	0
Energy charge per kWh	52,584,285	3,383,799	\$0.06435	3,383,799	\$0.06419	3,375,385	\$0.06402	3,366,446	\$0.06385	3,357,507
Primary meter discount 5%	_	(50,630)	_	(50,630)	_	(51,223)	_	(51,685)		(52,129)
	•		-		_	<u> </u>	_		-	
Total from base rates		4,178,722		\$4,178,722	-	\$4,219,024	=	\$4,260,616	1	\$4,300,540
Fuel adjustment		(220,288)								
Environmental surcharge		495,351								
	•									
Total revenues	:	\$4,453,785								
Amount				\$0		\$40,301		Ć41 E03		¢20.034
Amount				0.0%		\$40,301 1.0%		\$41,592		\$39,924 0.9%
Percent				0.0%		1.0%		1.0%		0.9%
Average monthly bill	82,680	\$6,570.32		\$6,570.32		\$6,633.69		\$6,699.08		\$6,761.86
Amount				\$0.00		\$63.37		\$65.40		\$62.77
Percent				0.0%		1.0%		1.0%		0.9%

Exhibit J page 7 of 10 Witness:James Adkins

Large Industrial Rate - Schedule B1

		Test	Norn	nalized	Pi	nase 1	Phase 2		Phase 3 ·	
	Billing	Year	2016	-00434	Pro	posed	Pro	posed	Pro	posed
<u>Description</u>	Determinants	Revenues	Rates	Revenues	Rates	Revenues	Rates	Revenues	Rates	Revenues
Consumer Facility Charge	167	\$102,585	\$614.28	\$102,585	\$614.28	\$102,585	\$614.28	\$102,585	\$614.28	\$102,585
Demand Charge										
Contract Demand	240,100	1,483,818	\$6.18	1,483,818	\$6.51	1,563,05 1	\$6.84	1,642,284	\$7.17	1,721,517
Excess of contract Demand	25,252	226,763	\$8.98	226,763	\$9.31	235,096	\$9.65	243,682	\$9.98	252,015
Energy charge	126,170,360	6,606,280	\$0.05236	6,606,280	\$0.05232	6,601,233	\$0.05231	6,599,972	\$0.05230	6,598,710
Energy charge, contract minimum	3,955,428	207,106	\$0.05236	207,106	\$0.05232	206,948	\$0.05231	206,908	\$0.05230	206,869
Primary meter discount 5%	_	(114,999)		(114,999)	_	(116,185)	_	(117,353)		(118,518)
Total from base rates		8,511,553		\$8,511,553		\$8,592,728	<u>-</u>	\$8,678,078	_	\$8,763,177
					·				_	
Fuel adjustment	`	(534,455)								
Environmental surcharge	_	994,045								
Total revenues	_	\$8,971,143								
	•									
Amount				\$0		\$81,175		\$85,349		\$85,100
Percent				0.0%		1.0%		1.0%		1.0%
Average monthly bill	779,196	\$50,967.38		\$50,967.38		\$51,453.46		\$51,964.54		\$52,474.12
Amount				\$0.00		\$486.08		\$511.07		\$509.58
Percent				0.0%		1.0%		1.0%		1.0%

Exhibit J page 8 of 10 Witness:James Adkins

Large Industrial Rate - Schedule B2

		Test	Norr	nalized ,	PI	hase 1	Ph	nase 2	Pł	nase 3
	Billing	Year	2016	-00434	P <u>ro</u>	oposed	Pro	posed	Pro	posed
<u>Description</u>	Determinants	Revenues	Rates	Revenues	Rates	Revenues	Rates	Revenues	Rates	Revenues
				·		•				•
Consumer Facility Charge	12	\$14,729	\$1,227.41	\$14,729	\$1,227.41	\$14,729	\$1,227.41	\$14,729	\$1,227.41	\$14,729
Demand Charge						•				
Contract Demand -	97,500	602,550	\$6.18	602,550	\$6.77	660,075	\$6.97	679,575	\$7.17	699,075
Excess of contract Demand	3,389	30,433	\$8.98	30,433	\$9.58	32,467	\$9.78	33,144	\$9.98	33,822
Energy charge	63,560,133	2,963,173	\$0.04662	2,963,173	\$0.04625	2,939,656	\$0.04612	2,931,393	\$0.04600	2,923,766
	_						·		_	
Total from base rates		3,610,886		\$3,610,886	,	\$3,646,927		\$3,658,842	_	\$3,671,392
			•				•		•	
Fuel adjustment		(263,048)								
Environmental surcharge		417,184								
	-									
Total revenues		\$3,765,021								
	•									
Amount				\$0		\$36,041		\$11,91 5		\$12,551
Percent				0.0%		1.0%		0.3%		0.3%
•										
Average monthly bill	5,296,678	\$300,907.13		\$300,907.13		\$303,910.56		\$304,903.47		\$305,949.35
Amount	•			\$0.00		\$3,003.43		\$992.92		\$1,045.88
Percent				0.0%		1.0%		0.3%		0.3%
						_				

Exhibit J page 9 of 10 Witness:James Adkins

Shelby Energy Cooperative, Inc. Case No. 2016-00434 Billing Analysis July 31, 2016

Outdoor and Street Lighting Service - Rate 3 and 3L (LED)

		Test	Norn	nalized	Ph	ase 1	Phase 2		Phase 3	
	Billing	Year	2016	-00434	Pro	posed	Pro	posed	Pro	pposed
<u>Description</u>	Determinants	Revenues	Rates	Revenues	Rates	Revenues	Rates	Revenues	Rates	Revenues
Rate 3:										
100 Watt HPS Security Light	41,041	\$387,017	\$9.43	\$387,017	\$9.86	\$404,664	\$10.03	\$411,641	\$10.17	\$417,387
100 Watt Decorative Colonial Light	2,055	26,057	\$12.68	26,057	\$13.29	27,311	\$13.49	27,722	\$13.69	28,133
400 Watt Directional Flood Light	2,038	39,109	\$19.19	39,109	\$20.11	40,984	\$20.42	41,616	\$20.73	42,248
250 Watt Directional Flood Light	4,590	63,709	\$13.88	63,709	\$14.55	66,785	\$14.77	67,794	\$14.99	68,804
150 Watt Decorative Acorn	207	3,136	\$15.15	3,136	\$15.88	3,287	\$16.12	3,337	\$16.36	3,387
									•	
Rate 3L:										
Standard	1,224	12,264	\$10.02	12,264	\$10.50	12,852	\$10.66	13,048	\$10.82	13,244
Decorative Colonial	170	2,118	\$12.46	2,118	\$13.06	2,220	\$13.26	2,254	\$13.46	2,288
Cobra Head	4	55	\$13.63	55	\$14.28	57	\$14.50	58	\$14.72	59
Directional Flood Light	1 55	2,889	\$18.64	2,889	\$19.53	3,027	\$19.83	3,074	\$20.13	3,120
kWh	2,450,356									
			_	0	-	0	-	0	٠.	0
				4						
Total from base rates		536,355	=	\$536,355	=	\$561,188	=	\$570,544	:	\$578,669
Fuel adjustment		(766)								
Environmental surcharge		5,215								
-		6T40 004								
Total revenues	:	\$540,804								
				ćo		ćn 4 000		¢0.255		60.435
Amount				\$0 0.0%		\$24,833		\$9,356		\$8,125
Percent				0.0%		4.6%		1.7%		1.4%
Average monthly bill	48	\$10.42		\$10.42		\$10.90		\$11.08		\$11.24
Amount	40	Ų±0.42		\$0.00		\$0.48		\$0.18		\$0.16
Percent				0.0%		4.6%		1.7%		1.4%
1 CIUCIIC				5.070		-7.070		1.770		1,470

Exhibit J page 10 of 10 Witness:James Adkins

Envirowatts

,		Test	Norm	nalized	Phase 1		Phase 2		Phase 3	
	Billing	Year	2016-	-00434	Proposed		Pro	posed	Pro	posed
<u>Description</u>	Determinants	Revenues	Rates	Revenues	Rates	Revenues	Rates	Revenues	Rates	Revenues
Envirowatts kWh	131,500	3,715	\$0.02825	3,715	\$0.02825	3,715	\$0.02825	3,715	\$0.02825	3,715
Billing Correction adjustments	-		_		_		_	· 	-	
Total from base rates		3,715	=	\$3,715	=	\$3,715	=	\$3,715	=	\$3,715
Fuel adjustment Environmental surcharge	-									
Total revenues	:	\$3,715								
Amount				\$0		\$0		\$0		\$0
Percent				0.0%		0.0%		0.0%		0.0%

,

1	•						Exhibit K
2							Page 1 of 7
3					Witne	ess:	James Adkins
4		Shelby Ener	gy (Cooperative			
5		Case No.	201	16-00434			
6		Computation	of R	ate of Return			
7							
8		July 3	,-	-010			
9							
10				Actual			Adjusted
11				Test Year			Test Year
12							
13	Net margins		\$	1,387,711		\$	1,342,865
14		•					
15	G&T capital credits			(1,810,069)			-
16							
17	Interest on long-term debt			1,471,969			1,542,945
18	T-4-1		ф	1.040.611		Φ	0.005.010
19	Total			1,049,611		\$	2,885,810
20	NY-44- 1		ф	72 272 007		φ	71.055.405
21	Net rate base		<u></u>	72,272,097	:	\$	71,855,405
22	Rate of return			1 450/			4.0007
23	Rate of return			<u>1.45%</u>			<u>4.02%</u>
24 25	Equity Capitalization		\$	71,505,626	•	\$	71,660,858
26	Equity Capitalization			71,303,020	:	Ψ	71,000,030
25	Rate of return			<u>1.47%</u>			<u>4.03%</u>
28	rate of fotalli			1.4770			<u> </u>
29							
30							
31							

1 2						Exhibit K Page 2 of 7
3		71 11 1 7		a .•	Witness	: James Adkins
4	ì	Shelby Energ				
5		Case No. :	201	.6-00434		
6		Determination	n o	f Rate Base		
7		July 3	1, 2	2016		
8						•
9				Actual		Adjusted
10				Test Year		Test Year
11	Gross rate base:					
12						
13	Total electric plant		\$	88,843,078	\$	88,843,078
14	Material and supplies	•		567,913		567,913
15	(13 months average for	test year)				
16	Prepayments			164,245	•	164,245
17	(13 months average for	test year)				•
18	Working capital:					
19	12.5% of operating expe	ense				
20	less cost of power			873,319		882,448
21		•				
22				90,448,555		90,457,684
23	Deductions from rate base:					
24	Accumulated depreciation	n		17,810,020		18,235,841
25	Consumer advances			366,438		366,438
26	Net rate base		\$	72 272 007	¢	71 955 405
27	INCLIATE DASC		<u>Ф</u>	72,272,097		71,855,405
28		Motorial	т) mamaz um amta		
29 30		<u>Material</u>	Ī	Prepayments		
31	July	589,490		115,555		
32	August	580,268		102,996		
33	September	579,194		164,008		
34	October	531,996		163,773		
35	November	463,172		216,988		
36	December	503,125		198,744		
37	January	532,345		227,979		
38	February	525,312		207,403		
39	March	564,579		188,301		
40	April	561,871		167,880		
41	May	598,976		142,872		
42 ,	June	586,282		125,812		
43	July	766,261		112,875		
44		-				
45	Average	567,913		164,245		
46						

Shelby Energy Cooperative Case No. 2016-00434 Computation of Rate of Return July 31, 2016

1

31

Exhibit K
Page 3 of 7
Witness: James Adkins

5		_					
6	_				Calendar Year		
7		Test Year	1st	2nd	3rd	4th	5th
8		2016	2015	2014	2013	2012	2011
9		**	****	#0.050.510	^		45.050.110
10	Net margins	\$1,387,711	\$2,340,367	\$3,360,513	\$3,472,375	\$2,443,818	\$2,820,148
11	Interest on long-term debt	1,471,969	1,570,256	1,659,591	1,719,403	1,762,335	1,838,774
12	Total	2,859,680	3,910,623	5,020,104	5,191,778	4,206,153	4,658,922
13							
14	Net rate base	72,272,097	69,969,224	68,522,300	65,560,735	63,914,565	61,215,120
15	-				V		
16	Rate of return	<u>3.96%</u>	<u>5.59%</u>	<u>7.33%</u>	<u>7.92%</u>	<u>6.58%</u>	<u>7.61%</u>
17							
18	Return excluding G & T						Calendar Year
19	patronage dividends:	Test Year	1st	2nd	1st	2nd	3rd
	pationage arriaches.	I OBC I OWI	100			~	Dia
20	patronage dividends.	2016	2015	2014	2013	2012	2011
		2016	2015	2014	-	2012	2011
20	Net margins			2014 \$3,360,513	2013 \$3,472,375	I	\$2,820,148
20 21		2016	2015	2014	-	2012	2011
20 21 22	Net margins	2016 \$1,387,711	2015 \$2,340,367	2014 \$3,360,513	\$3,472,375	2012 \$2,443,818	\$2,820,148
20 21 22 23	Net margins G & T patronage dividends	2016 \$1,387,711 1,810,069	2015 \$2,340,367 1,972,964	\$3,360,513 2,305,926	\$3,472,375 2,640,762	\$2,443,818 2,015,873	\$2,820,148 2,161,305
20 21 22 23 24	Net margins G & T patronage dividends Interest on long-term debt	2016 \$1,387,711 1,810,069 1,471,969	2015 \$2,340,367 1,972,964 1,570,256	\$3,360,513 2,305,926 1,659,591	\$3,472,375 2,640,762 1,719,403	2012 \$2,443,818 2,015,873 1,762,335	\$2,820,148 2,161,305 1,838,774
20 21 22 23 24 25	Net margins G & T patronage dividends Interest on long-term debt	2016 \$1,387,711 1,810,069 1,471,969	2015 \$2,340,367 1,972,964 1,570,256	\$3,360,513 2,305,926 1,659,591	\$3,472,375 2,640,762 1,719,403	2012 \$2,443,818 2,015,873 1,762,335	\$2,820,148 2,161,305 1,838,774
20 21 22 23 24 25	Net margins G & T patronage dividends Interest on long-term debt Total	2016 \$1,387,711 1,810,069 1,471,969 1,049,611	\$2,340,367 1,972,964 1,570,256 1,937,659	\$3,360,513 2,305,926 1,659,591 2,714,178	\$3,472,375 2,640,762 1,719,403 2,551,016	2012 \$2,443,818 2,015,873 1,762,335 2,190,280	\$2,820,148 2,161,305 1,838,774 2,497,617
20 21 22 23 24 25 26 27	Net margins G & T patronage dividends Interest on long-term debt Total	2016 \$1,387,711 1,810,069 1,471,969 1,049,611	\$2,340,367 1,972,964 1,570,256 1,937,659	\$3,360,513 2,305,926 1,659,591 2,714,178	\$3,472,375 2,640,762 1,719,403 2,551,016	2012 \$2,443,818 2,015,873 1,762,335 2,190,280	\$2,820,148 2,161,305 1,838,774 2,497,617

Exhibit K Page 4 of 7 Witness: James Adkins

Shelby Energy Cooperative Case No. 2016-00434 Determination of Rate Base July 31, 2016

1

2

3

26 27

9	_		Calendar Year									
10		Test Year	1st	2nd	3rd	4th	5th					
11		2016	2015	2014	2013	2012	2011					
12	Gross rate base:											
13	Total electric plant	\$88,843,078	\$87,093,838	\$84,455,568	\$80,277,981	\$77,709,311	\$74,702,741					
14	Material and supplies (13 mo. ave to	567,913	503,125	550,768	429,320	415,446	409,924					
15	Prepayments (13 mo. ave test year)	164,245	198,744	193,873	191,892	198,886	116,917					
16	Working capital:											
17	12.5% of operating expense						•					
18	less cost of power	873,319	750,503	709,807	687,192	. 671,708	667,761					
19		90,448,555	88,546,210	85,910,016	81,586,385	78,995,351	75,897,343					
20												
21	Deductions from rate base:											
22	Accumulated depreciation	17,810,020	18,092,639	16,910,364	15,488,662	14,146,239	13,744,717					
23	Consumer advances	366,438	484,347	477,352	536,988	934,547	937,506					
24							_					
25	Net rate base	\$72,272,097	\$69,969,224	\$68,522,300	\$65,560,735	\$63,914,565	\$61,215,120					

1 2 3 4 5 6	Shelby Energy Case No. 20 TIER and DSC July 31	016-00434 C Calculations	Exhibit K Page 5 of 7 Witness: James Adkins
8 9	•	Actual	Adjusted
9 10		Test Year	Test Year
11		<u> </u>	10st 1 car
12	TIER:		
13			
14	Margins, excluding G&T capital credits	(\$422,358)	\$1,342,865
15	Interest on long term debt	1,471,969	1,542,945
16			
17	TIER	0.71	1.87
18	(Margins +Interest) / Interest		
19	DGG.		
20	DSC:		
21 22	Margins, excluding G&T capital credits	(\$422,358)	\$1,342,865
23	Depreciation expense	2,617,512	3,040,004
24	Interest on long term debt	1,471,969	1,542,945
25	Principal payment on	- ,,	- ,-,.
26	long term debt	1,343,678	1,343,678
27			
28	DSC	1.30	2.05
29			
30	·	reciation + interes	t)
31	/ (interest + pri	ncipal payments)	
32			
33	•		
34			

ŧ

Shelby Energy Cooperative Case No. 2016-00434 TIER and DSC Calculations July 31, 2016

1

38

Exhibit K
Page 6 of 7
Witness: James Adkins

5		_					
6	-				Calendar Year		
7		Test Year	1st	2nd	3rd	4th	5th
8 9	TIER calculations:	2016	2015	2014	2013	2012	2011
10	Margins, excluding G&T						
11	capital credits	(422,358)	367,403	1,054,587	831,613	427,945	658,843
12	Interest on long term debt	1,471,969	1,570,256	1,659,591	1,719,403	1,762,335	1,838,774
13	TIER, excluding G&T capital cr	0.71	1.23	1.64	1.48	1.24	1.36
14	., 5						
15	Margins, including G&T			,			
16	capital credits	1,387,711	2,340,367	3,360,513	3,472,375	2,443,818	2,820,148
17	Interest on long term debt	1,471,969	1,570,256	1,659,591	1,719,403	1,762,335	1,838,774
18	TIER	1.94	2.49	3.02	3.02	2.39	2.53
19							
20	DSC calculations:						
21 22	DSC = ((Margins + depreciation +	interest) / (inter	rest + principal	payments)			,
23	Margins, excluding G&T						
24	capital credits	(422,358)	367,403	1,054,587	831,613	427,945`	658,843
25	Depreciation expense	2,617,512	2,474,514	2,332,128	2,516,331	2,270,691	2,159,641
26	Interest on long term debt	1,471,969	1,570,256	1,659,591	1,719,403	1,762,335	1,838,774
27	Principal payment on						
28	long term debt	1,599,527	1,668,993	1,570,616	1,524,668	1,043,981	1,266,981
29	DSC, excluding G&T capital crec	<u>1.19</u>	<u>1.36</u>	<u>1.56</u>	<u>1.56</u>	<u>1.59</u>	<u>1.50</u>
30							
31	Margins, including G&T						
32	capital credits	1,387,711	2,340,367	3,360,513	3,472,375	2,443,818	2,820,148
33	Depreciation expense	2,617,512	2,474,514	2,332,128	2,516,331	2,270,691	2,159,641
34	Interest on long term debt	1,471,969	1,570,256	1,659,591	1,719,403	1,762,335	1,838,774
35	Principal payment on						
36	long term debt	1,599,527	1,668,993	1,570,616	1,524,668	1,043,981	1,266,981
37	DSC	<u>1.78</u>	<u>1.97</u>	<u>2.28</u>	<u>2.38</u>	<u>2.31</u>	<u>2.20</u>

Shelby Energy Cooperative Case No. 2016-00434 Equity Capitalization July 31, 2016

1

Exhibit K Page 7 of 7

Witness: James Adkins

						•		
İ		Test			Calendar Year			
•	•	II-						
	Proposed	2016	2015	2014	2013	2012	2011	
Equity Capitalization:					<u></u>			
without G&T patronage capital								
				-				
Total margins and equities	40,466,245	40,311,013	40,482,423	38,525,785	35,475,435	32,287,180	30,080,783	
Less G&T Patronage capital	19,862,502	19,862,502	17,889,538	15,583,612	12,942,850	10,926,977	8,765,672	
		, ,					21,315,111	
Long-term debt	51,057,115	51,057,115					41,280,865	
Total	71,660,858	71,505,626	74,454,251	69,872,532	69,033,559	64,385,783	62,595,976	
	_							
Equity capitalization ratio	<u>29%</u>	<u>29%</u>	<u>30%</u>	<u>33%</u>	<u>33%</u>	. <u>33%</u>	<u>34%</u>	
Equity Capitalization:								
with G&T patronage capital								
	,							
Total margins and equities	40,466,245	40,311,013	40,482,423	38,525,785	35,475,435	32,287,180	30,080,783	
Long-term debt	51,057,115	51,057,115	51,861,366	46,930,359	46,500,974	43,025,580	41,280,865	
Total	91,523,360	91,368,128	92,343,789	85,456,144	81,976,409	75,312,760	71,361,648	
							,	
Equity capitalization ratio	<u>44%</u>	<u>44%</u>	<u>44%</u>	<u>45%</u>	<u>43%</u>	<u>43%</u>	<u>42%</u>	
			_					
Equity to Total Assets:				•				
with G&T patronage capital								
Total margins and equities	40,466,245	40,311,013	40,482,423	38,525,785	35,475,435	32,287,180	30,080,783	
Total assets	100,207,353	100,052,121	99,917,093	96,225,564	90,646,967	86,474,540	80,743,966	
Equity to total asset ratio	<u>40%</u>	<u>40%</u>	<u>41%</u>	<u>40%</u>	<u>39%</u>	<u>37%</u>	<u>37%</u>	
•	•							
	Total margins and equities Less G&T Patronage capital Long-term debt Total Equity capitalization ratio Equity Capitalization: with G&T patronage capital Total margins and equities Long-term debt Total Equity capitalization ratio Equity capitalization ratio Equity to Total Assets: with G&T patronage capital Total margins and equities Total margins and equities	Equity Capitalization: without G&T patronage capital 40,466,245 Less G&T Patronage capital 19,862,502 20,603,743 20,603,743 Long-term debt 51,057,115 Total 71,660,858 Equity Capitalization ratio 29% Equity Capitalization: with G&T patronage capital Total margins and equities 40,466,245 Long-term debt 51,057,115 Total 91,523,360 Equity capitalization ratio 44% Equity to Total Assets: with G&T patronage capital Total margins and equities 40,466,245 Total assets 100,207,353	Equity Capitalization: without G&T patronage capital Total margins and equities 40,466,245 40,311,013 Less G&T Patronage capital 19,862,502 19,862,502 20,603,743 20,448,511 Long-term debt 51,057,115 51,057,115 Total 71,660,858 71,505,626 Equity capitalization ratio 29% 29% Equity Capitalization: with G&T patronage capital 40,466,245 40,311,013 Total margins and equities 40,466,245 40,311,013 Long-term debt 51,057,115 51,057,115 Total 91,523,360 91,368,128 Equity capitalization ratio 44% 44% Equity to Total Assets: with G&T patronage capital 40,466,245 40,311,013 Total margins and equities 40,466,245 40,311,013 Total assets 100,207,353 100,052,121	Equity Capitalization: Year 2016 2015 Equity Capitalization: without G&T patronage capital Total margins and equities 40,466,245 40,311,013 40,482,423 Less G&T Patronage capital 19,862,502 19,862,502 17,889,538 Long-term debt 51,057,115 51,057,115 51,861,366 Total 71,660,858 71,505,626 74,454,251 Equity capitalization ratio 29% 29% 30% Equity Capitalization: with G&T patronage capital Total margins and equities 40,466,245 40,311,013 40,482,423 Long-term debt 51,057,115 51,057,115 51,861,366 Total 91,523,360 91,368,128 92,343,789 Equity capitalization ratio 44% 44% 44% Equity to Total Assets: with G&T patronage capital Total margins and equities 40,466,245 40,311,013 40,482,423 Total margins and equities 40,466,245 4	Proposed Year 2016 2015 2014	Equity Capitalization: Year 2016 2015 2014 2013 Equity Capitalization: without G&T patronage capital Total margins and equities 40,466,245 40,311,013 40,482,423 38,525,785 35,475,435 Less G&T Patronage capital 19,862,502 19,862,502 17,889,538 15,583,612 12,942,850 Long-term debt 51,057,115 51,057,115 51,861,366 46,930,359 46,500,974 Total 71,660,858 71,505,626 74,454,251 69,872,532 69,033,559 Equity capitalization ratio 29% 29% 30% 33% 33% Equity Capitalization: with G&T patronage capital Total margins and equities 40,466,245 40,311,013 40,482,423 38,525,785 35,475,435 Long-term debt 51,057,115 51,057,115 51,861,366 46,930,359 46,500,974 Total 91,523,360 91,368,128 92,343,789 85,456,144 81,976,409 <td cols<="" td=""><td>Equity Capitalization: Year 2016 2015 2014 2013 2012 Total margins and equities Less G&T Patronage capital 40,466,245 40,311,013 40,482,423 38,525,785 35,475,435 32,287,180 Less G&T Patronage capital 19,862,502 19,862,502 17,889,538 15,583,612 12,942,850 10,926,977 20,603,743 20,448,511 22,592,885 22,942,173 22,532,585 21,360,203 Long-term debt Total 51,057,115 51,057,115 51,861,366 46,930,359 46,500,974 43,025,580 Total margins and equities 40,466,245 40,311,013 40,482,423 38,525,785 35,475,435 32,287,180 Equity Capitalization ratio 29% 29% 30% 33% 33% 33% Equity Capitalization: 51,057,115 51,057,115 51,861,366 46,930,359 46,500,974 43,025,580 Total margins and equities 40,466,245 40,311,013 40,482,423 38,525,785 35,475,435 32,287,180 Long-term debt 51,057,115 51,057,11</td></td>	<td>Equity Capitalization: Year 2016 2015 2014 2013 2012 Total margins and equities Less G&T Patronage capital 40,466,245 40,311,013 40,482,423 38,525,785 35,475,435 32,287,180 Less G&T Patronage capital 19,862,502 19,862,502 17,889,538 15,583,612 12,942,850 10,926,977 20,603,743 20,448,511 22,592,885 22,942,173 22,532,585 21,360,203 Long-term debt Total 51,057,115 51,057,115 51,861,366 46,930,359 46,500,974 43,025,580 Total margins and equities 40,466,245 40,311,013 40,482,423 38,525,785 35,475,435 32,287,180 Equity Capitalization ratio 29% 29% 30% 33% 33% 33% Equity Capitalization: 51,057,115 51,057,115 51,861,366 46,930,359 46,500,974 43,025,580 Total margins and equities 40,466,245 40,311,013 40,482,423 38,525,785 35,475,435 32,287,180 Long-term debt 51,057,115 51,057,11</td>	Equity Capitalization: Year 2016 2015 2014 2013 2012 Total margins and equities Less G&T Patronage capital 40,466,245 40,311,013 40,482,423 38,525,785 35,475,435 32,287,180 Less G&T Patronage capital 19,862,502 19,862,502 17,889,538 15,583,612 12,942,850 10,926,977 20,603,743 20,448,511 22,592,885 22,942,173 22,532,585 21,360,203 Long-term debt Total 51,057,115 51,057,115 51,861,366 46,930,359 46,500,974 43,025,580 Total margins and equities 40,466,245 40,311,013 40,482,423 38,525,785 35,475,435 32,287,180 Equity Capitalization ratio 29% 29% 30% 33% 33% 33% Equity Capitalization: 51,057,115 51,057,115 51,861,366 46,930,359 46,500,974 43,025,580 Total margins and equities 40,466,245 40,311,013 40,482,423 38,525,785 35,475,435 32,287,180 Long-term debt 51,057,115 51,057,11

1 2 3	· Witn	.ess•	Exhibit L Page 1 of 1 James Adkins
4	Shelby Energy Cooperative		builted 1 Juliilis
5	Case No. 2016-00434		
6	Reconciliation of Rate Base and Capital		
7	July 31, 2016		
8	. July 51, 2010		
9	Reconciliation of Rate Base and Capital used to determine rev	venu	e requirements
10	are as follows:		1
11			
12	Equity Capitalization, with G&T capital credits	\$	91,368,128
13	G&T capital credits		(19,862,502)
14			,
15	Equity, excluding G&T capital credits		71,505,626
16	Reconciling items:		
17	Capital credits from associated organizations		
18	(Allocated but unpaid)		(3,450,669)
19	Working capital requirements		873,319
20	Material and supplies, 13 month average		567,913
21	Prepayments, 13 month average		164,245
22	Cash and temporary investments		(979,041)
23	Accounts receivable		(3,838,184)
24	Material and supplies		(766,261)
25	Prepayments		(122,406)
26	Deferred debits		1 005 076
27	Accumulated operating provisions		1,995,976
28	Accounts payable		3,934,965
29	Short term borrowings		205,652 1,540,868
30	Consumer deposits	3	640,094
31	Accrued expenses		040,034
32 33			
33 34	Net Rate Base	\$	72,272,097
35	Too Table Baye	=	, 2,2,2,0,7
36			
37			
38			

IOOD THE

123.23 OTHER INVEST.IN ASSOC.ORGANIZATN

123.24 OTHER INVEST ENVISION ENERGY SER

123.30 INVEST ASSOC ORG PAT CAP U.U.S.

123.40 INVEST ASSOC ORG PAT CAP C.F.C.

123.42 INVEST ASSOC ORG PAT CAP C.R.C.

123.60 INVEST ASSOC ORG PAT CAP NISC

123.65 INVEST ASSOC ORG PAT CAP SEDC

123.91 INVEST SUBSID. S E S EARNINGS

123.80 INVEST ASSOC PAT CAP TARHEEL EMA

123.90 INVEST RUS RURAL ECONOMIC DEVMNT

123.92 INVEST SUBSID. SES CAPITAL STOCK

123.25 EQUITY INVESTMENT - C.R.C.

10.00

10.00

10.00

8.00

8.00

8.00

8.00

8.00

8.00

11.00

7.00

7.00

10.00

10.00

10.00

8.00

8.00

8.00

8.00

8.00

8.00

11.00

7.00

7.00

SHELBY E PRG. GLA		ACC	OUNT MASTER ACTIVE ACCO		PAGE RUN DATE 11/22/16	
ACCOUNT	DESCRIPTION	B/S INC	TVA B/S INC LINE LINE		BANK NAME BANK ACCOUNT	Witness: Debra Martin
107.20	CONSTRUCTION WORK IN PROGRESS	2.00	2.00	107.20		
107.21	AMI SUBSTATION WORK IN PROGRESS	2.00		107.21		
107.28	CONSTRUCTION OVERHEAD INDIRECT	2.00	2.00	107.28		
107.29	CONSTRUCTION MISC. OVERHEAD	2.00	2.00	107.29	•	
107.30	SPECIAL EQUIP. WORK IN PROGRESS	2.00	2.00	107.30		
108.50	ACC PROVISION DEPR-TRANSMISSION	4.00	4.00	108.50		
108.60	ACC PROVISON FOR DEPR-DIST PLANT	4.00	4.00	108.60		
108.70	ACC PROVISION FOR DEPR-GEN.PLANT	4.00	4.00	108.70		
108.80	RETIREMENT WORK IN PROGRESS	4.00	4.00	108.80		
108.88	RETIREMENT OVERHEAD INDIRECT	4.00	4.00	108.88		
108.89	RETIREMENT MISC. OVERHEAD	4.00	4.00	108.89		
123.10	INVEST IN ASSOC ORG PATR CAP EKP	8.00	8.00	123.10		
123.20	INVEST IN ASSOC ORG PTR CAP KAEC	8.00	8.00	123.20		
123.22	INVESTMENTS CAPITAL TRM CERT.CFC	10.00	10.00	123.22		

123.23

123.24

123.25

123.30

123.40

123.42

123.60

123.65

123.80

123.90

123.91

123.92

SHELBY ENI, OOP. INC. PRG. GLACCIA., (GALA)

143.13 ACCOUNTS REC - OTHER - MEDICAL
143.14 ACCT.REC-OTHER-EMPLOYEE PURCHASE

ACCOUNT MASTER LISTIACTIVE ACCOUNTS

PAGE 2 Exhii RUN DATE 11/22/16 11:47 AM

Pg 2 of 12 Debra Martin

ACCOUNT	DESCRIPTION	RUS B/S LINE	INC	TV B/S LINE	INC	MARGIN ACCT	INACTIVE	BANK TRANSIT ABA NBR	BANK NAME BANK ACCOUNT AC	Witness:	
124.00	OTHER INVESTMENTS	12.00		12.00		124.00					
124.10	INVESTMENT-CFC MEMBER CAP. SEC.	12.00				124.10					
131.00	CASH-PAYROLL-CITIZENS UNION BANK	15.00		15.00		131.00		083901621	CITIZENS UNION BANK		
131.10	CASH-GEN.FNDS-CITIZENS UNION BNK	15.00		15.00		131.10		083901621	0001899 CITIZENS UNION BANK		
131.11	CASH-GEN.FNDS-FARMERS BK AND TRT	15.00		15.00		131.11		083903069	000 189 9 FARMERS BANK AND TR	UST	
131.13	CASH-ECON.DEV.COOP FUND-C.U.B	15.00		15.00		131.13		083901621	71-086-526 CITIZENS UNION BANK		
131.20	CASH-RUS / CFC CONSTRUCTION FUND	17.00		17.00		131.20		083901621	401-683-1 CITIZENS UNION BANK		
131.30	CASH-GEN.FND-BEDFORD LN / DEP.BK	15.00		15.00		131.30		083904314	000-286-0 BEDFORD LN AND DEPO	SIT BANK	
131.40	CASH - TRANSFER OF FUNDS	15.00		15.00		131.40		083901621	02 236 5 CITIZENS UNION BANK		
131.50	CASH - GEN FNDS - UNITED CITIZEN	15.00		15.00		131.50		083905685	000-189-9 UNITED CITIZENS BAN	ĸ	
131.60	CASH-CAPITAL CREDIT REFUNDS	15.00		15.00		131.60		083901621	550-592-5 CITIZENS UNION BANK		
131.70	CASH - GEN FUNDS - FARMERS BANK	15.00		15.00		131.70		083905546	010 206 7 FARMERS BANK OF MIL	TON	
131.80	CASH - HRA ACCT - CITIZENS UNION	15.00	•	15.00		131.80		083901621	1122142 CITIZENS UNION BANK		
134.00	OTHER SPECIAL DEPOSITS	17.00		17.00		134.00			1509187		
135.00	WORKING FUNDS - PERMANENT	15.00		15.00		135.00					
136.30	TEMP CASH INVEST CFC COM PAPER	18.00		18.00		136.30					
142.00	ACCOUNTS RECEIVABLE - CONSUMERS	20.00		20.00		142.00					
142.20	DEBT MANAGEMENT	20.00		20.00		142.20					
142.30	UNBILLED/(OVERBILLED) REVENUE	20.00		20.00		142.30					
142.42	LOAD MANAGEMENT CREDITS	21.00				142.42					
143.00	ACCOUNTS RECEIVABLE - OTHER	21.00		21.00		143.00					
143.10	ACCOUNTS RECEIVABLE - ACRE CONT.	21.00		21.00		143.10					
143.11	ACCT REC-SHELBY ENERGY SERVICES	21.00		21.00		143.11					
143.12	ACCT REC-SHELBY PROPANE PLUS	21.00		21.00		143.12					

143.13

143.14

21.00

21.00

21.00

21.00

SHELBY ENI COP. INC. PRG. GLAC(___ (GALA)

ACCOUNT MASTER LISTI ACTIVE ACCOUNTS -

PAGE 3 Exhil RUN DATE 11/22/16 11:47 AM

3.7

Pg 3 of 12
Witness: Debra Martin
BANK NAME
BANK ACCOUNT ACCT LENGTH

ACCOUNT	DESCRIPTION	B/S INC	B/S INC	MARGIN INACTIVE ACCT	BANK TRANSIT ABA NBR
143.15	CONSUMER BILL CONTRACT	21.00	21.00	143.15	
143.16	ACCOUNTS REC OTHER - UNION	21.00	21.00	143.16	
143.17	ACCT. REC EMPLOYEE ASSOC. DUE	21.00		143.17	
143.19	ACCOUNTS REC. OTHER COOPS	21.00	,	143.19	
143.20	ACCT REC-OTHER GROUP INS & 401K	21.00	21.00	143.20	
143.21	ACCOUNTS REC - OTHER - RETIREES	21.00	21.00	143,21	
143.22	EMPLOYEE - ROTH 401K	21.00	21.00	143.22	
143.25	YARD LIGHT ADVANCED PAYMENTS	21.00	21.00	143.25	
143.30	ACCT REC - EAST KENTUCKY POWER	21.00	21.00	143.30	
143.31	ACCOUNTS REC - E T S UNITS	21.00	21.00	143.31	
143.40	ACCOUNTS RECEIVABLE-MATERIAL SLD	21.00	21.00	143.40	
143.50	ACCOUNTS RECEIVABLE VOUCHERS	21.00	21.00	143.50	
143.58	ACCOUNTS RECEIVABLE - ONLINE COL	21.00	21.00	143.58	
143.60	ACCOUNTS RECEIVABLE - F.E.M.A.	21.00	21.00	143.60	
143.80	A/R ADV EXP-DIRECTORS AND ATTY.	21.00	21.00 -	143.80	
143.81	DIRECTOR AND ATTY-GUEST REIMBRMT	21.00	21.00	143.81	
143.91	ACCOUNTS RECEIVABLE - KATAYAMĄ	21.00	21.00	143.91	
143.92	ACCOUNTS RECEIVABLE - DIAGEO	21.00	21.00	143.92	
144.10	ACCUM PROV UNCOLLECT RES/SM COM	20.00	20.00	144.10	
144.11	ACCUM PROV FOR UNCOLL LG POWER	20.00	20.00	144.11	
154.00	MATERIAL AND SUPPLIES - ELECTRIC	23.00	22.00	154.00	
154.40	MATERIAL SOLD CLEARING ACCOUNT	23.00	22.00	154.40	
154.90	TRANSPORTATION INVENTORY	23.00	22.00	154.90	
155.10	MERCHANDISE RESALE MARKETING PGM	23.00	22.00	155.10	
163.00	STORES EXPENSE CLEARING ACCOUNT	23.00	22.00	163.00	
163.10	MINOR MATERIAL - STORES EXP. CL.	23.00	22.00	163.10	

SHELBY ENI :OOP. INC. PRG. GLACL... (GALA)

ACCOUNT MASTER LISTI ACTIVE ACCOUNTS

PAGE 4 RUN DATE 11/22/16 11:47 AM

Pg 4 of 12

Exhil

Witness: Debra Martin ----RUS----- ----TVA-----ACCOUNT DESCRIPTION MARGIN INACTIVE BANK TRANSIT BANK NAME B/S INC B/S INC ACCT ABA NBR BANK ACCOUNT ACCT LENGTH LINE LINE LINE LINE 165.10 PREPAID INSURANCE 24.00 23.00 165.10 OTHER PREPAYMENTS 24.00 23.00 165.20 24.00 165.30 165.30 PREPAID SALES AND USE TAX 23.00 171.00 INTEREST AND DIVIDEND RECEIVABLE 25.00 24.00 171.00 TRANSPORTATION CLEARING ACCOUNT 28.00 27.00 184.10 184.10 184.30 HEAVY WORK EQUIP CLEARING ACCT 28.00 27.00 184.30 186.00 MISCELLANEOUS DEFERRED DEBITS 28.00 27.00 186.00 186.30 MANAGEMENT AUDIT PROJECT 28.00 27.00 186.30 186.40 DEFERRED DEBIT/ PROJECTS 28.00 27.00 186.40 186.50 DEFERRED DEBIT - METERS RETIRED 27.00 186.50 186.60 186.60 SERVICE UPGRADE - GENERAL PLANT 28.00 27.00 DEFERRED DEBIT - INSURANCE SURPL 28.00 27.00 186.70 186.80 R & S PENSION PLAN PREPAYMENT 27.00 27.00 186.80 201.10 PATRONAGE CAPITAL CR ASSIGNED 31.00 30.00 201.10 201.11 G & T PATRONAGE ASSIGNED 35.00 34.00 201.11 201.20 201.20 PATRONAGE CAPITAL CR ASSIGNABLE 31.00 30.00 208.00 DONATED CAPITAL 35.00 34.00 208.00 208.10 GAINS - ESTATE REFUNDS 35.00 34.00 208.10 208.20 208.20 GAINS - SEDC 35.00 34.00 215.31 Other Comprehensive Income 35.00 215.31 35.00 217.00 217.00 REACOUIRED CAPITAL STOCK 34.00 219.10 OPERATING MARGINS 32.00 219.10 31.00 219.11 OPERATING DEFICIT 32.00 31.00 219.11 34.00 219,20 NON-OPERATING MARGINS 33.00 219.20 219.21 NON-OPERATING DEFICIT 34.00 33.00 219.21 219.40 OTHER MARGINS AND EQUITIES PRIOR 31.00 30.00 219.40

SHELBY ENI COOP. INC. ACCOUNT MASTER LIST! PAGE 5 EXhill PRG. GLACCE (GALA) ACTIVE ACCOUNTS RUN DATE 11/22/16 11:47 AM PRG. 5 of 1

PRG. GLA	CC 4 (GALA)		ACTIVE ACCO	UNTS		RUN DATE 11/22	/16 11:47 AM Pg 5 of 12
ACCOUNT	DESCRIPTION .	B/S INC	TVA B/S INC LINE LINE	MARGIN INACTIVE ACCT	BANK TRANSIT ABA NBR	BANK NAME BANK ACCOUNT	Witness: Debra Martin
224.12	OTHER LT DEBTS - CFC CONST LOAN	40.00	40.00	224.12			
224.13	CFC - NOTES EXECUTED - DEBIT	40.00	40.00	224.13			
224.30	LT DEBT - RUS OBLIGATION	37.00	36.00	224.30			
224.31	LT DEBT - RUS ECOMONIC DEVELOPMT	41.00	37.00	224.31		•	
224.32	LONG TERM DEBT FFB OBLIGATION	38.00	38.00	224.32			
224.40	RUS NOTES EXECUTED-CONST-DEBT	37.00	36.00	224.40			
224.41	FFB NOTES EXECUTED	38.00	38.00	224.41			
224.50	OTHER LONG TERM DEBT - NRECA	40.00	40.00	224.50			
224.60	ADVANCE PAYMENTS - UNAPPLIED RUS	37.00	36.00	224.60			
224.70	OTHER LT DEBT - CFC CONST LOAN	40.00	40.00	224.70			
226.00	INTEREST ACCRUED-DEFERRED-REA	37.00	36.00	226.00			
227.00	ADVANCED PYMTS APPLIED LT DEBT	37.00	36.00	227.00			
228.30	ACCUM PROV PENSION / BEN SEC 125	45.00	43.00	228.30			e .
228.31	ACC PROV PENSION / BEN-FASB 106	45.00	43.00	228.31			
228.32	ACCUM PROV BENEFIT C/A AND AEGON	45.00	43.00	228.32	-		
228.33	ACC PROV BENEFITS DEFERRED COMP.	45.00	43.00	228.33			
228.34	ACCUM PROV BENEFITS - DENTALCARE	45.00	43.00	228.34			
228.35	ACCUM. PROV. BENEFITS - GROUP ME	45.00	43.00	228.35			
228.36	ACCUM PROV BENEFITS - CANCER INS	45.00	43.00	228.36	•		
231.00	NOTES PAYABLE-CFC LINE OF CREDIT	47.00	45.00	231.00			•
231.10	NOTES PAYABLE CFC SHELBY EN SERV	47.00	45.00	231.10			
232.10	ACCOUNTS PAYABLE	48.00	46.00	232.10			
232.11	WINTERCARE ENERGY FUND	48.00	46.00	232.11			
232.12	ACCOUNTS PAYABLE - POWER BILL	48.00	46.00	232.12			
232.14	ACCOUNTS PAYABLE DAVIS H.ELLIOT	48.00	46.00	232.14			
232.15	ACCOUNTS PAYABLE DOBSON POWER LN	48.00	46.00	232.15			

SHELBY ENF OOP, INC. PRG. GLACC GALA)

ACCOUNT MASTER LISTI ACTIVE ACCOUNTS

RUN DATE 11/22/16 11:47 AM Pg 6 of 12
Witness: Debra Martin

ACCOUNT	DESCRIPTION	RUS B/S INC	TVA B/S INC	MARGIN INACTIVE	BANK TRANSIT ABA NBR	BANK		vvitness: ACCT LENGTH	Debra Martin
			TIME TIME			DAMA		DEMOTI	
232.16	ACCOUNTS PAYABLE M&M ELECTRICIAL	48.00	46.00	232.16					•
232.17	ACCOUNTS PAYABLE - STS	48.00		232.17					
232.18	ACCOUNTS PAYABLE - PAYROLL	48.00	46.00	232.18					
232.25	PLAN 457F - DEFERRED COMP	48.00		232.25					
232.40	ACCOUNTS PAYABLE - UNION DUES	48.00	46.00	232.40					
232.50	ACCOUNTS PAYABLE - ONLINE COLL	48.00	46.00	232.50					
232.60	ACCOUNTS PAYABLE - BLDG ADDITION	48.00		232.60					_
232.70	ACCOUNTS PAYABLE FISHEL	48.00	46.00	232.70					~
232.90	A/P Health Reimbursement Account	48.00	46.00	232.90					
232.98	AP PURCHASE ORDER ACCRUAL	48.00	46.00	232.98					
232.99	AP PLANT PO ACCRUAL	48.00	46.00	232.99					
235.00	CONSUMER DEPOSITS	49.00	47.00	235.00			•		
236.10	ACCRUED PROPERTY TAXES	53.00	51.00	236.10					
236.20	ACCRUED FEDERAL UNEMPLOYMENT	53.00	51.00	236.20					
236.30	ACCRUED FICA TAX	53.00	51.00	236.30					
236.40	ACCRUED STATE UNEMPLOYMENT TAX	53.00	51.00	236.40					•
236.50	ACCRUED KENTUCKY SALES TAX	53.00	51.00	236.50					
236.60	DISTRICT TAX TOTAL	53.00	51.00	236.60				•	
236.61	SHELBY COUNTY SCHOOL TAX	53.00	51.00	236.61			•		
236.62	HENRY COUNTY SCHOOL TAX	53.00	51.00	236.62					
236.63	TRIMBLE COUNTY SCHOOL TAX	53.00	51.00	236.63			•		
236.64	CARROLL COUNTY SCHOOL TAX	53.00	51.00	236.64					•
236.65	EMINENCE SCHOOL TAX	53.00	51.00	236.65					
236.66	SPENCER COUNTY SCHOOL TAX	53,00	51.00	236.66	۷				
236.67	ANDERSON COUNTY SCHOOL TAX	53.00	51.00	236.67					
236.68	FRANKLIN COUNTY SCHOOL TAX	53.00	51.00	236.68				-	

364.00 POLES, TOWERS AND FIXTURES

366.00 UNDERGROUND CONDUIT

365.00 OVERHEAD CONDUCTORS AND DEVICES

SHELBY ENI OOP. INC. PRG. GLAC(,GALA)	ACCOUNT MASTER LISTI ACTIVE ACCOUNTS	PAGE 7 Exhil RUN DATE 11/22/16 11:47 AM Pg 7 of 12		
ACCOUNT DESCRIPTION	RUSTVA MARGIN INACTIVE BANK TRANSIT B/S INC B/S INC ACCT ABA NBR LINE LINE LINE	BANK NAME Witness: Debra Martin BANK ACCOUNT ACCT LENGTH		
236.69 FRANCHISE TX - SIMPSONVILLE	53.00 51.00 236.69			
236.71 FRANCHISE TX-S'VILLE-RES AND COM	53.00 51.00 236.71	•		
236.72 FRANCHISE TX-S'VILLE-LARGE POWER	53.00 51.00 236.72			
236.73 FRANCHISE TAX - CAMPBELLSBURG	53.00 51.00 236.73			
236.80 DISCRETIONARY ANNUAL BONUS	53.00 51.00 236.80	•		
236.90 ACCRUED FOR UNION ALLOWANCE	53.00 51.00 236.90			
237.10 INTEREST ACCRUED-RUS OBLIGATION	53.00 51.00 237.10			
237.11 INTEREST ACCRUED FFB OBLIGATION	53.00 51.00 237.11			
237.30 OTHER INTEREST ACCRUED	53.00 51.00 237.30			
237.40 INTEREST ACCRUED CFC OBLIGATION	53.00 51.00 237.40			
237.50 INTEREST ACCRUED CONS. DEPOSITS	53.00 51.00 237.50			
238.10 PATRONAGE CAPITAL - PAYABLE	53.00 51.00 238.10			
241.00 ACC. FEDERAL INCOME TAX EMPLOYEE	53.00 51.00 241.00			
241.10 ACC STATE INCOME TAX EMPLOYEE	53.00 51.00 241.10			
241.20 ACCRUED EMPLOYEE OCCUPATIONAL TX	53.00 51.00 241.20			
242.00 MISC CURRENT / ACCRUED LIABILITS	53.00 51.00 242.00			
242.01 PAYROLL CLEARING ACCOUNT	53.00 51.00 242.01			
242.10 ACCRUED VACATION	53.00 51.00 242.10			
242.20 AWARDED SICK LEAVE	53.00 51.00 242.20			
252.10 CONS ADV PYMT 150' THRU 300'	56.00 54.00 252.10			
252.20 CONS ADV PYMT 301' THRU 1000'	56.00 54.00 252.20			
252.30 CONS ADV PYMT ALL OVER 1000'	56.00 54.00 252.30	•		
253.10 OTHER DEFERRED CREDITS	56.00 54.00 253.10			

364.00

365.00

366.00

1.00

1.00

1.00

1.00

1.00

1.00

SHELBY ENI COOP. GALA) OOP. INC.

ACCOUNT MASTER LISTI ACTIVE ACCOUNTS ~

PAGE 8
RUN DATE 11/22/16 11:47 AM

BANK NAME BANK ACCOUNT

Pg 8 of 12
Witness: Debra Martin

8 Exhil

ACCT LENGTH

ACCOUNT	DESCRIPTION	B/S	INC B/S LINE LINE	INC	MARGIN ACCT	INACTIVE	BANK TRANSIT ABA NBR
367.00	UNDERGROUND CONDUCTORS / DEVICES	1.00	1.00		367.00		
368.00	LINE TRANSFORMERS	1.00	1.00		368.00		
369.00	SERVICES .	1.00	1.00		369.00		
370.00	METERS	1.00	1.00		370.00		
371.00	INSTALLATION ON CONS PREMISES	1.00	1.00		371.00		
373.00	STREET LIGHTS AND SIGNAL SYSTEM	1.00	1.00		373.00		
389.00	LAND AND LAND RIGHTS (NEW OFFICE)	1.00	1.00	-	389.00		•
389.10	LAND AND LAND RIGHTS	1.00	1.00		389.10		
390.00	STRUCTURES AND IMPROVEMENTS	1.00	1.00		390.00		
390.10	STRUCTURE AND IMPROVEMENTS-LEASE	1.00	1.00		390.10		
391.00	OFFICE FURNITURE AND FIXTURES	1.00	1.00		391.00		
392.00	TRANSPORTATION EQUIPMENT	1.00	1.00		392.00		
393.00	STORES EQUIPMENT	1.00	1.00		393.00		•
394.00	TOOLS, SHOP AND GARAGE EQUIPMENT	1.00	1.00		394.00		
395.00	LABORATORY EQUIPMENT	1.00	1.00		395.00		
396.00	POWER OPERATED EQUIPMENT	1.00	1.00		396.00		
397.00	COMMUNICATIONS EQUIPMENT	1.00	1.00		397.00		
398.00	MISCELLANEOUS EQUIPMENT	1.00	1.00		398.00		
403.60	DEPR. EXPENSE-DISTRIBUTION PLANT	33.00	13.00 32.00	12.00	219.10		
403.70	DEPR. EXPENSE - GENERAL PLANT	33.00	13.00 32.00	12.00	219.10		
407.00	AMORTIZATION OF PROPERTY LOSSES	33.00	13.00		219.10		
408.50	TAXES - STATE ASSESSMENT	33.00	15.00 32.00	14.00	219.10		
408.60	TAXES - HEALTH CARE / PCOR	33.00	15.00		219.10		
415.00	REVENUE FROM MERCHANDISING	34.00	25.00 33.00	24.00	219.20		
416.00	COST AND EXP. FROM MERCHANDISING	34.00	25.00 33.00	24.00	219.20		
417.00	MANAGEMENT/CONSULTING SERVICES	34.00	25.00 33.00	24.00	219.20	* **	

SHELBY ENI COP. INC. ACCOUNT MASTER LISTI PAGE 9 Exhil PRG. GLACC..., (GALA) ACTIVE ACCOUNTS RUN DATE 11/22/16 11:47 AM Pg 9 of 12

ACCOUNT	DESCRIPTION	RUSTVA B/S INC B/S INC LINE LINE LINE LINE	MARGIN INACTIVE ACCT	BANK TRANSIT ABA NBR	BANK NAME BANK ACCOUNT	Witness: Debra Martin
418.10	EQUITY EARNINGS-SUBSIDIARY - SES	34.00 24.00 33.00 23.00	219.20			
418.20	EQUITY EARNINGS-SUBSID ENVISION	34.00 24.00 33.00 23.00	219.20			
419.00	INVESTMENT AND DIVIDEND INCOME	34.00 22.00 33.00 21.00	219.20			
421.00	NON-OPERATING MARGIN - OTHER	34.00 25.00 33.00 24.00	219.20	•		
421.10	GAIN ON DISPOSITION OF PROPERTY	34.00 25.00 33.00 24.00	219.20			
421.20	LOSS ON DISPOSITION OF PROPERTY	34.00 25.00 33.00 24.00	219.20		•	
423.00	G AND T CAPITAL CREDITS	33.00 26.00 32.00 25.00	219.10			
424.00	OTHER CAPITAL CR / PAT DIVIDENDS	33.00 27.00 32.00 26.00	219.10			
426.10	DONATIONS	33.00 19.00 32.00 18.00	219.10			
426.40	CIVIC, POLITICAL / RELATED ACTVTS	33.00 19.00 32.00 18.00	219.10 .			
427.10	INTEREST ON REA CONSTRUCTION LN	33.00 16.00 32.00 15.00	219.10			
427.20	INTEREST ON CFC CONSTRUCTION LN	33.00 16.00 32.00 15.00	219.10			•
427.30	INTEREST ON FFB CONSTRUCTION LN	33.00 16.00 32.00 15.00	219.10			
430.00	INT ON DEBT TO ASSOC ORGANIZATNS	33.00 18.00 32.00 17.00	219.10	•		
431.10	INTEREST EXPCONSUMER DEPOSITS	33.00 18.00 32.00 17.00	219.10			
431.30	SHORT TERM INTEREST - CFC	33.00 18.00 32.00 17.00	219.10			
440.10	RESIDENTIAL SALES-RESIDENTIAL	33.00 1.00 32.00 1.00	219.10			
440.11	RESIDENTIAL SALES-07 CORRECTION	33.00 1.00	219.10			
440.20	RESIDENTIAL SALES - SEASONAL	32.00 1.00 32.00	219.10			
442.10	COMMERCIAL / INDUSTRIAL SALES-SM	33.00 1.00 32.00 1.00	219.10			
442.11	COMMERCIAL-IND-SM-07 CORRECTION	33.00 1.00	219.10			
442.20	COMMERCIAL / INDUSTRIAL SALES-LG	33.00 1.00 32.00 1.00	219.10			
442.21	COMMERICAL-IND-LG-07 CORRECTION	33.00 1.00	219.10			
444.00	PUBLIC STREET / HIGHWAY LIGHTING	33.00 1.00 32.00 1.00	219.10			
444.10	PUBLIC ST-HWY LIGHT-07 CORRECTIN	33.00 1.00	219.10			
450.00	FORFEITED DISCOUNTS	33.00 1.00 32.00 1.00	219.10			

SHELBY ENF. OOP. INC. PRG. GLAC(___, GALA)

ACCOUNT MASTER LISTI ACTIVE ACCOUNTS - PAGE 10 Exhit
RUN DATE 11/22/16 11:47 AM
Pg 10 of 12
Witness: Debra Martin

ACCO	OUNT DESCRIPTION		RUS	3	TV	\	MARGIN	INACTIVE	BANK TRANSIT	BANK	NAME	•	Witness:
			B/S	INC	B/S LINE	INC	ACCT					ACCT	LENGTH
454	.00 RENT FROM ELECT	RIC PROPERTY	33.00	1.00	32.00	1.00	219.10	•					
456	.00 OTHER ELECTRIC	REVENUE	33.00	1.00	32.00	1.00	219.10						
555	.00 PURCHASE POWER		33.00	3.00	32.00	3.00	219,10						
580	.00 OPERATION, SUPER	VISION AND ENGR.	33.00	6.00	32.00	5.00	219.10						
583	.00 OVERHEAD LINE E	XPENSE	33.00	6.00	32.00	5.00	219.10						
584	.00 UNDERGROUND LIN	E EXPENSE	33.00	6.00	32.00	5.00	219.10						
585	.00 STREET LIGHTING	/ SIGNAL EXPENSE	33.00	6.00	32.00	5.00	219.10						
586	.00 METER EXPENSE	•	33.00	6.00	32.00	5.00	219.10						
586	.10 METER TESTING	;	33.00	6.00	32.00	5.00	219.10						
586	.20 METERS CHANGED	FOR TESTING	33.00	6.00	32.00	5.00	219.10	•					
586	.30 METER RECORD KE	EPING (D. GRAHAM)	33.00	6.00	32.00	5.00	219.10						
587	.00 CONSUMER INSTAL	LATION EXPENSE	33.00	6.00	32.00	5.00	219.10						
588	.00 MISCELLANEOUS D	ISTRIBUTION EXP.	33.00	6.00	32.00	5.00	219.10						
590	.00 MAINTENANCE-SUP	ERVISION / ENGR.	33.00	7.00	32.00	6.00	219.10						
593	.00 MAINTENANCE OF	OVERHEAD LINES	33.00	7.00	32.00	6.00	219.10						
593	.01 MAINTENANCE - S	TANDBY TIME	33.00	7.00	32.00	6.00	219.10						
593	.10 PATROLLING - PL	ANNED	33.00	7.00	32.00	6.00	219.10						
593	.20 O.C.R. MAINTENA	NCE - PLANNED	33.00	7.00	32.00	6.00	219.10						
593	.30 RIGHT OF WAY -	PLANNED :	33.00	7.00	32.00	6.00	219.10						
593	.35 RIGHT OF WAY -	SPRAYING :	33.00	7.00	32.00	6.00	219.10						-
593	.40 AIR PATROL	;	33.00	7.00	32.00	6.00	219.10		•				
593	.50 TREATMENT OF PO	LES :	33.00	7.00	32.00	6.00	219.10						
593	.60 FUSE MAINTENANCE	E - SHELBY LABOR	33.00	7.00	32.00	6.00	219.10						
594	.00 MAINTENANCE OF	UNDERGROUND LINES	33.00	7.00	32.00	6.00	219.10						
595	.00 MAINTENANCE OF	LINE TRANSFORMERS	33.00	7.00	32.00	6.00	219.10						
597	.00 MAINTENANCE OF I	METERS	33.00	7.00	32.00	6.00	219.10						

SHELBY ENI COP. INC. ACCOUNT MASTER LISTI PRG. GLAC(GALA) ACTIVE ACCOUNTS

Witness: Debra Martin ----RUS---- ----TVA---- MARGIN INACTIVE BANK TRANSIT BANK NAME ACCOUNT DESCRIPTION B/S INC B/S INC ACCT ABA NBR BANK ACCOUNT ACCT LENGTH LINE LINE LINE LINE 598.00 MAINTENANCE OF MISC. DIST. PLANT 33.00 7.00 32.00 6.00 219.10 599.99 CLEARING ACCOUNT FOR BALANCING 33.00 11.00 32.00 10.00 599.99 777.77 777.77 CA/GA INTEGRATION DEFAULT 33.00 8.00 32.00 7.00 219.10 901.00 SUPERVISION 902.00 METER READING EXPENSE 33.00 8.00 32.00 7.00 219.10 903.00 CONSUMER RECORDS / COLLECT. EXP. 33.00 8.00 32.00 7.00 219.10 904.00 UNCOLLECTIBLE ACCOUNTS 33.00 8.00 32.00 7.00 219.10 33.00 9.00 32.00 8.00 219.10 907.00 SUPERVISION 908.00 CUSTOMER ASSISTANCE EXPENSE 33.00 9.00 32.00 8.00 219.10 INFORMATIONAL / INSTRUCTIONAL EP 33.00 9.00 32.00 8.00 219.10 909.00 910.00 MISCELLANEOUS CUSTOMER SERV.EXP. 33.00 9.00 32.00 8.00 219.10 912.00 DEMONSTRATING / SELLING EXPENSE 33.00 10.00 32.00 9.00 219.10 920.00 ADMINISTRATIVE / GENERAL SALARY 33.00 11.00 32.00 10.00 219.10 921.00 OFFICE SUPPLIES AND EXPENSE 33.00 11.00 32.00 10.00 219.10 921.10 OFFICE SUPPLIES / EXP.-CLEARING 33.00 11.00 32.00 10.00 219.10 923.00 OUTSIDE SERVICES EMPLOYED 33.00 11.00 32.00 10.00 219.10 925.00 INJURIES AND DAMAGES 33.00 11.00 32.00 10.00 219.10 926.10 EMPLOYEE PENSIONS / BENEFIT CLR 33.00 11.00 32.00 10.00 219.10 928.00 REGULATORY COMMISSION EXPENSES 33.00 11.00 32.00 219.10 930.20 MISCELLANEOUS GENERAL EXPENSE 33.00 11.00 32.00 10.00 219.10 930.21 MISC.GENERAL EXP-DUES/MAGAZINE 33.00 11.00 32.00 10.00 219.10 930.30 DIRECTORS FEES AND EXPENSES 33.00 11.00 32.00 10.00 219.10 931.00 RENTS 33.00 11.00 32.00 10.00 219.10 935.10 MAINT.OF STRUCTURES / IMPROVMTS 33.00 11.00 32.00 10.00 219.10 935.20 MAIN.OF OFFICE FURNITURE / FIXTS 33.00 11.00 32.00 10.00 219.10 935.30 MAIN.OF COMMUNICATIONS EQUIPMENT 33.00 11.00 32.00 10.00 219.10

PAGE

RUN DATE 11/22/16 11:47 AM

11

Exhil

Pa 11 of 12

OOP. INC. SHELBY ENI PRG. GLAC(___ ,GALA)

ACCOUNT MASTER LISTI ACTIVE ACCOUNTS

PAGE 12 Exhil RUN DATE 11/22/16 11:47 AM

Pg 12 of 12 Witness: Debra Martin

----RUS---- ----TVA---- MARGIN INACTIVE BANK TRANSIT BANK NAME ACCOUNT DESCRIPTION B/S INC B/S INC LINE LINE LINE ACCT ABA NBR

BANK ACCOUNT

ACCT LENGTH

33.00 11.00 32.00 10.00 219.10 935.40 MAIN. OF GENERAL PROPERTY

999.00 PAYROLL EST. HRS. CLEARING ACCT. 33.00 11.00 32.00 10.00 219.10

> TOTAL ACCOUNTS 288

> > INCOME 88 BAL/SHEET 200

Exhibit N Pg 1 of 24 Witness: Debra Martin Case No. 2016-00434

Kentucky 30
Shelby Energy Cooperative, Inc.
and Subsidiary
Shelbyville, Kentucky

Audited Financial Statements December 31, 2015 and 2014

Alan M. Zumstein
Certified Public Accountant:
1032 Chetford Drive,
Lexington, Kentucky 40509

CONTENTS.

Independent Auditor's Report	1 - 2
Consolidated Financial Statements:	
Balance Sheets	3
Statements of Revenue and Comprehensive Income	4 '
Statements of Members' Equity	5
Statements of Cash Flows	6,
Notes to Financial Statements	7 - 14
Additional Consolidating Information:	
Balance Sheet	15
Statement of Revenue and Comprehensive Income	16
Supplementary Information	
Report on Internal Control Over Financial Reporting and on	17 - 18
Compliance and Other Matters Based on an Audit of	
Financial Statements Performed in Accordance with	
Government-Auditing Standards	
Independent Auditor's Report on Compliance with Aspects	19 - 20
of Contractual Agreements and Regulatory Requirements	i
for Electric Borrowers	

Exhibit N Pg 3 of 24 Witness: Debra Martin Case No. 2016-00434

ALAN M. ZUMSTEIN CERTIFIED PUBLIC ACCOUNTANT

1032 CHETFORD DRIVE LEXINGTON, KENTUCKY 40509 (859) 264-7147, zumstein@windstream.nct MEMBER

*AMERICAN INSTITUTE OF CPA'S:

• KENTUCKY SOCIETY OF CPA'S

•INDIANA SOCIETY OF CPA'S

*• AICPA DIVISION FOR FIRMS

Independent Auditor's Report

To the Board of Directors Shelby Energy Cooperative

Report on the Financial Statements

I have audited the accompanying consolidated financial statements of Shelby Energy Cooperative and Subsidiary, which comprise the balance sheets as of December 31, 2015 and 2014, and the related statements of revenue and comprehensive income, changes in equities, and cash flows for the years then ended, and the related notes to the financial statements.

Management's Responsibility for the Financial Statements

Management is responsible for the preparation and fair presentation of these financial statements in accordance with accounting principles generally accepted in the United States of America; this includes the design, implementation, and maintenance of internal control relevant to the preparation and fair presentation of financial statements that are free from material misstatement, whether due to fraud or error.

Auditor's Responsibility

My responsibility is to express an opinion on these financial statements based on my audits. I conducted my audits in accordance with auditing standards generally accepted in the United States of America and the standards applicable to financial audits contained in Government Auditing Standards, issued by the Comptroller General of the United States. Those standards require that I plan and perform the audit to obtain reasonable assurance about whether the financial statements are free from material misstatement.

An audit involves performing procedures to obtain audit evidence about the amounts and disclosures in the financial statements. The procedures selected depend on the auditor's judgment, including the assessment of the risks of material misstatement of the financial statements, whether due to fraud or error. In making those risk assessments, the auditor considers internal control relevant to the entity's preparation and fair presentation of the financial statements in order to design audit procedures that are appropriate in the circumstances, but not for the purpose of expressing an opinion on the effectiveness of the entity's internal control. Accordingly, I express no such opinion. An audit also includes evaluating the appropriateness of accounting policies used and the reasonableness of significant accounting estimates made by management, as well as evaluating the overall presentation of the financial statements.

I believe the audit evidence I have obtained is sufficient and appropriate to provide a basis for my audit opinion.

Exhibit N Pg 4 of 24 Witness: Debra Martin Case No. 2016-00434

To the Board of Directors Shelby Energy Cooperative

Opinion

In my opinion, the consolidated financial statements referred to above present fairly, in all material respects, the financial position of Shelby Energy Cooperative and Subsidiary as of December 31, 2015 and 2014, and the results of their operations and cash flows for the years then ended in accordance with accounting principles generally accepted in the United States of America.

Other Reporting Required by Government Auditing Standards

In accordance with Government Auditing Standards, I have also issued a report dated February 10, 2016, on my consideration of Shelby Energy Cooperative and Subsidiary's internal control over financial reporting and my tests of its compliance with certain provisions of laws, regulations, contracts, and grant agreements and other matters. The purpose of that report is to describe the scope of my testing of internal control over-financial reporting and compliance and the results of that testing, and not to provide an opinion on the internal control over financial reporting or on compliance. That report is an integral part of an audit performed in accordance with Government Auditing Standards in considering internal control over financial reporting and compliance.

Report on Supplemental Information

My audits were conducted for the purpose of forming an opinion on the basic financial statements taken as a whole. The supplementary information included in the consolidated financial statements is presented for purposes of additional analysis and is not a required part of the basic financial statements. Such information is the responsibility of management and was derived from and related directly to underlying accounting and other records used to prepare the basic financial statements. The information has been subjected to the auditing procedures applied in the audit of the basic financial statements and certain additional procedures; including comparing and reconciling such information directly to the underlying accounting and other records used to prepare the basic financial statements or to the basic financial statements themselves, and other additional procedures in accordance with auditing standards generally accepted in the United States of America. In my opinion, the information is fairly stated in all material respects in relation to the basic financial statements taken as a whole.

Alan M. Zumstein, CPA February 10, 2016

Shelby Energy Cooperative and Subsidiary Consolidated Balance Sheets, December 31, 2015 and 2014

Utility Plant, at original cost: In service: Under construction: \$88,647,786 \$8,5976,010 \$89,529,406 \$86,730,025 \$89,529,406 \$86,730,025 \$89,529,406 \$86,730,025 \$89,529,406 \$86,730,025 \$89,529,406 \$86,730,025 \$89,529,406 \$86,730,025 \$89,529,406 \$86,730,025 \$89,529,406 \$86,730,025 \$89,529,406 \$86,730,025 \$89,529,406 \$86,730,025 \$18,001,406 \$70,225,047 \$68,694,679 Investments: Associated organizations \$21,800,426 \$19,900,873 \$368,414 \$368,414 \$368,414 \$368,414 \$368,414 \$368,414 \$368,414 \$368,414 \$368,414 \$368,414 \$368,414 \$368,414 \$368,414 \$368,414 \$368,414 \$368,414 \$368,414 \$368,414 \$368,414 \$368,414 \$368,414 \$368,414 \$368,414 \$368,414 \$368,414 \$368,414 \$368,414 \$368,414 \$368,414 \$368,414 \$368,414 \$368,414 \$368,414 \$368,414 \$390,0145 \$2,825,075 \$4,243,444 \$4,444,444 \$4,444,414 \$	Assets	-: \$2015	2014
This service \$88,647,786 \$85,976,010 Under construction	1. 78	<u>;</u>	<u>,2014</u>
Under construction	AND AND AND A COURT OF		un estage∂nta
Less accumulated depreciation 19,274,359 18,041,406 70,255,047 68,694,679 18,041,406 70,255,047 68,694,679 18,041,406 70,255,047 68,694,679 18,041,406 70,255,047 68,694,679 19,000,873 68,694,679 19,000,873 68,414 368,414 368,414 368,414 22,168,840 20,269,287 19,000,873 19,000,873 19,000,873 19,000,873 19,000,873 19,000,873 19,000,873 19,000,873 19,000,873 19,000,873 19,000,873 19,000,873 19,000,873 19,000,873 19,000,873 19,000,873 19,000,145 19,000,873 19,000,145 19,000,873 19,000,873 19,000,145 19,000,873 19,000,873 19,000,145 19,000,873 19,000,145 19,000,873 19,000,145 19,000,873 19,000,873 19,000,145 19,000,873	· · · · · · · · · · · · · · · · · · ·	6.00	Section of the sectio
Tess accumulated depreciation 19,274,359 18,041,406 70,255;047 68,694,679 18,041,406 70,255;047 68,694,679 18,041,406 70,255;047 68,694,679 18,041,406 70,255;047 68,694,679 19,900,873 368,414	ender construction		
Investments	Less accumulated denreciation		and the second terms were
Associated organizations	And the second s	· · · · · · · · · · · · · · · · · · ·	
Associated organizations 21,800,426 19,900,873 Goodwill, net of amortization 368,414 368,414 368,414 22,168,840 20,269,287	Figure makes protection and		1
Goodwill, net of amortization 368,414 268,414 22,168,840 20,269,287	THE TANK STATE OF THE STATE OF	21 200 426	10:000.972
Current Assets: 22,168,840 20,269,287 Cash and cash equivalents 3,900,145 2,825,075 Accounts receivable, less allowance for 2015 of \$375,409 and 2014 of \$502,611 3,390,326 4,244,344 Material and supplies, at average cost Prepayments and other current assets 552,845 624,650 Prepayments and other current assets 236,156 241,728 8,079,472 7,935,797 Total \$100,503,359 \$96,899,763 Members' Equities and Liabilities Members' Equities and minority interests 2,198,199 2,557,702 Accumulated other comprehensive income (209,741) (220,780) Accumulated other comprehensive income (209,741) (220,780) Accumulated Postretirement Benefits 1,984,457 1,970,182 Current Liabilities: 3,307,962 3,532,708 Short term borrowings 2,934,118 Current portion of long term debt 1,800,000 1,700,328 Consumer deposits 1,543,140 1,517,534 Accrued expenses 314,717 395,049 6,965,819 10,079,737		50	
Current Assets: Cash and cash equivalents 3,900,145 2,825,075 Accounts receivable, less allowance for 2015 of \$375,409 and 2014 of \$502,611 3,390,326 4,244,344 Material and supplies, at average cost Prepayments and other current assets 552,845 624,650 Prepayments and other current assets 236,156 241,728 8,079,472 7,935,797 Total \$100,503,359 \$96,899,763 Members' Equities and Liabilities Members' Equities and Liabilities Patronage capital and retained earnings \$38,478,257 \$36,730,211 Other equities and minority interests 2,198,199 2,557,702 Accumulated other comprehensive income (209,741) (220,780) Accumulated Postretirement Benefits 50,602,021 45,305,359 Accumulated Postretirement Benefits 1,984,457 1,970,182 Current Liabilities: 3,307,962 3,532,708 Short term borrowings 2,934,118 Current portion of long term debt 1,800,000 1,700,328 Consumer deposits 1,543,140 1,517,534 Accrued expenses	·Opodwing netrot and grid zacion	and the second s	4 19 100
Cash and cash equivalents 3,900,145 2,825,075 Accounts receivable, less allowance for 2015 of \$375,409 and 2014 of \$502,611 3,390,326 4,244,344 Material and supplies, at average cost Prepayments and other current assets 552,845 624,650 Prepayments and other current assets 236,156 241,728 3,079,472 7,935,797 Total \$100,503,359 \$96,899,763 Members' Equities and Liabilities Members' Equities and minority interests 2,198,199 2,557,702 Accumulated other compréhensive income (209,741) (220,780) Accumulated other compréhensive income (209,741) (220,780) Accumulated Postretirement Benefits 1,984,457 1,970,182 Current Liabilities: 1,984,457 1,970,182 Current payable 3,307,962 3,532,708 Short term borrowings 2,934,118 Current portion of long term debt 1,800,000 1,700,328 Consumer deposits 1,543,140 1,517,534 Accrued expenses 314,717 395,049 Consumer Adyances for Construction 484,347 477,352	and the second s	22,100,040	20,209,267
Accounts receivable, less allowance for 2015 of \$375,409 and 2014 of \$502,611 3,390,326 4,244,344 Material and supplies, at average cost 552,845 624,650 Prepayments and other current assets 236,156 241,728 8,079,472 7,935,797 Total \$100,503,359 \$96,899,763	Section - Section Control of the Con	2 000 145	0.005:055
2015 of \$375,409 and 2014 of \$502,611 3,390,326 4,244,344 Material and supplies, at average cost 552,845 624,650 Prepayments and other current assets 236,156 241,728 3,079,472 7,935,797 Total \$100,503,359 \$96,899,763 Members' Equities and Liabilities Members' Equities and Liabilities Members' Equities and retained earnings \$38,478,257 \$36,730,211 Other equities and minority interests 2,198,199 2,557,702 Accumulated other comprehensive income (209,741) (220,780) 40,466,715 39,067,133 Long Term Debt 50,602,021 45,305,359 Accumulated Postretirement Benefits 1,984,457 1,970,182 Current Liabilities: 2,934,118 Current Deption of long term debt 1,800,000 1,700,328 Consumer deposits 1,543,140 1,517,534 Accrued expenses 314,717 395,049 Consumer Advances for Construction 484,347 477,352		3,900 ₃ 145	2,825,075
Material and supplies, at average cost 552,845 624,650 Prepayments and other current assets 236,156 241,728 8,079,472 7,935,797 Total \$100,503,359 \$96,899,763 Members' Equities and Liabilities Members' Equities and Liabilities \$38,478,257 \$36,730,211 Other equities and minority interests 2,198,199 2,557,702 Accumulated other compréhensive income (209,741) (220,780) Accumulated Postretirement Benefits 50,602,021 45,305,359 Accumulated Postretirement Benefits 1,984,457 1,970,182 Current Liabilities: 2,934,118 2,934,118 Current portion of long term debt 1,800,000 1,700,328 Consumer deposits 1,543,140 1,517,534 Accrued expenses 314,717 395,049 Consumer Advances for Construction 484,347 477,352		3.300.326	- <u>A OAA 344</u>
Prepayments and other current assets 236;156 241,728 3,079,472 7,935,797 Total \$100,503,359 \$96,899,763 Members' Equities and Liabilities Members' Equities Patronage capital and retained earnings \$38,478,257 \$36,730,211 Other equities and minority interests 2,198,199 2,557,702 Accumulated other compréhensive income (209,741) (220,780) Accumulated Postretirement Benefits 1,984,457 39,067,133 Long Term Debt \$50,602,021 45,305,359 Accumulated Postretirement Benefits 1,984,457 1,970,182 Current Liabilities: 2,934,118 Current portion of long term debt 1,800,000 1,700,328 Consumer deposits 1,543,140 1,517,534 Accrued expenses 314,717 395,049 Consumer Advances for Construction 484,347 477,352	30	Washington and Albert Change and	
Rembers Equities and Liabilities	25/2 mm c company of the company of	2 PAP 2000 PP 6 7 1 1 1 1 1 1 1 1 1 1 1 1 1 1 1 1 1 1	
Members' Equities and Liabilities	・ でき、 できるがあるとからないできない。 これでは、これでは、moneyourance continuents continuents		
Members' Equities and Liabilities Members' Equities: 38,478,257 \$ 36,730,211 Other equities and minority interests 2,198,199 2,557,702 Accumulated other comprehensive income (209,741) (220,780) Accumulated Postretirement Benefits 50,602,021 45,305,359 Accumulated Postretirement Benefits 1,984,457 1,970,182 Current Liabilities: 3,307,962 3,532,708 Short term borrowings 2,934,118 Current portion of long term debt 1,800,000 1,700,328 Consumer deposits 1,543,140 1,517,534 Accrued expenses 314,717 395,049 6,965,819 10,079,737 Consumer Advances for Construction 484,347 477,352	Total	guitte a more a martine the first	<u> </u>
Members' Equities: Patronage capital and retained earnings \$ 38,478,257 \$ 36,730,211 Other equities and minority interests 2,198,199 2,557,702 Accumulated other comprehensive income (209,741) (220,780) 40,466,715 39,067,133 Long Term Debt 50,602,021 45,305,359 Accumulated Postretirement Benefits 1,984,457 1,970,182 Current Liabilities: 3,307,962 3,532,708 Short term borrowings 2,934,118 2,934,118 Current portion of long term debt 1,800,000 1,700,328 Consumer deposits 1,543,140 1,517,534 Accrued expenses 314,717 395,049 6,965,819 10,079,737 Consumer Advances for Construction 484,347 477,352	X 2		, <u> </u>
Patronage capital and retained earnings \$ 38,478,257 \$ 36,730,211 Other equities and minority interests 2,198,199 2,557,702 Accumulated other comprehensive income (209,741) (220,780) 40,466,715 39,067,133 Long Term Debt 50,602,021 45,305,359 Accumulated Postretirement Benefits 1,984,457 1,970,182 Current Liabilities; 3,307,962 3,532,708 Short term borrowings 2,934,118 2,934,118 Current portion of long term debt 1,800,000 1,700,328 Consumer deposits 1,543,140 1,517,534 Accrued expenses 314,717 395,049 6,965,819 10,079,737 Consumer Advances for Construction 484,347 477,352	Members Equities and Liabilities		
Other equities and minority interests 2,198,199 2,557,702 Accumulated other compréhensive income (209,741) (220,780) 40,466,715 39,067,133 Long Term Debt 50,602,021 45,305,359 Accumulated Postretirement Benefits 1,984,457 1,970,182 Current Liabilities: 3,307,962 3,532,708 Short term borrowings 2,934,118 2,934,118 Current portion of long term debt 1,800,000 1,700,328 Consumer deposits 1,543,140 1,517,534 Accrued expenses 314,717 395,049 6,965,819 10,079,737 Consumer Advances for Construction 484,347 477,352	Members' Equities:		
Accumulated other comprehensive income (209,741) (220,780) 40,466,715 39,067,133 Long Term Debt 50,602,021 45,305,359 Accumulated Postretirement Benefits 1,984,457 1,970,182 Current Liabilities: 3,307,962 3,532,708 Short term borrowings 2,934,118 2,934,118 Current portion of long term debt 1,800,000 1,700,328 Consumer deposits 1,543,140 1,517,534 Accrued expenses 314,717 395,049 6,965,819 10,079,737 Consumer Advances for Construction 484,347 477,352		\$ 38,478,257	\$ 36,730,211
Long Term Debt 40,466,715 39,067,133 Accumulated Postretirement Benefits 1,984,457 1,970,182 Current Liabilities: 3,307,962 3,532,708 Accounts payable 3,307,962 3,532,708 Short term borrowings 2,934,118 Current portion of long term debt 1,800,000 1,700,328 Consumer deposits 1,543,140 1,517,534 Accrued expenses 314,717 395,049 6,965,819 10,079,737 Consumer Advances for Construction 484,347 477,352		2,198,199	
Long Term Debt 50,602,021 45,305,359 Accumulated Postretirement Benefits 1,984,457 1,970,182 Current Liabilities: 3,307,962 3,532,708 Short term borrowings 2,934,118 Current portion of long term debt 1,800,000 1,700,328 Consumer deposits 1,543,140 1,517,534 Accrued expenses 314,717 395,049 6,965,819 10,079,737 Consumer Advances for Construction 484,347 477,352	Accumulated other comprehensive income		
Accumulated Postretirement Benefits 1,984,457 1,970,182 Current Liabilities: 3307,962 3,532,708 Accounts payable 3,307,962 3,532,708 Short term borrowings 2,934,118 Current portion of long term debt 1,800,000 1,700,328 Consumer deposits 1,543,140 1,517,534 Accrued expenses 314,717 395,049 6,965,819 10,079,737 Consumer Advances for Construction 484,347 477,352		40,466,715	39,067,133
Current Liabilities: 3,307,962 3,532,708 Accounts payable 3,307,962 3,532,708 Short term borrowings 2,934,118 Current portion of long term debt 1,800,000 1,700,328 Consumer deposits 1,543,140 1,517,534 Accrued expenses 314,717 395,049 6,965,819 10,079,737 Consumer Advances for Construction 484,347 477,352	Long Term Debt	50,602,021	45,305,359
Accounts payable 3,307,962 3,532,708 Short term borrowings 2,934,118 Current portion of long term debt 1,800,000 1,700,328 Consumer deposits 1,543,140 1,517,534 Accrued expenses 314,717 395,049 6,965,819 10,079,737 Consumer Advances for Construction 484,347 477,352	Accumulated Postretirement Benefits	1,984,457	1,970,182
Accounts payable 3,307,962 3,532,708 Short term borrowings 2,934,118 Current portion of long term debt 1,800,000 1,700,328 Consumer deposits 1,543,140 1,517,534 Accrued expenses 314,717 395,049 6,965,819 10,079,737 Consumer Advances for Construction 484,347 477,352	Current Liabilities:		
Short term borrowings 2,934,118 Current portion of long term debt 1,800,000 1,700,328 Consumer deposits 1,543,140 1,517,534 Accrued expenses 314,717 395,049 6,965,819 10,079,737 Consumer Advances for Construction 484,347 477,352	The second of th	3,307,962	3,532,708
Consumer deposits 1,543,140 1,517,534 Accrued expenses 314,717 395,049 6,965,819 10,079,737 Consumer Advances for Construction 484,347 477,352		18 ° €* 	\$60.60 July 164 1 144 164
Accrued expenses 314,717 395,049 6,965,819 10,079,737 Consumer Advances for Construction 484,347 477,352		1,800,000	1,700,328
6,965,819 10,079,737 Consumer Advances for Construction 484,347 477,352	1. Activities and Statements and the second		A-DEBLE E-FOR
Consumer Advances for Construction 484,347 477,352	Accrued expenses	· · · · · · · · · · · · · · · · · · ·	100
trak, co t trakin		6,965,819	10,079,737
Total \$ 100,503,359 \$ 96,899,763	Consumer Advances for Construction	484,347	477,352
	Total,	\$ 100,503,359	\$ 96,899,763

'The accompanying notes are an integral part of the financial statements.

Consolidated Statements of Revenue and Comprehensive Income for the years ended December 31, 2015 and 2014

· 		
	<u>2015</u>	<u>2014</u>
Operating Revenues	\$ 45,375,822	\$ 48,031,677
Operating Expenses:		
Cost of power and propane	34,007,521	36,432,399
Distribution - operations	1,953,195	1,809,657
Distribution - maintenance	2,618,855	2,108,820
Consumer accounts	535,083	760,117
Customer service and information	450,669	437,118
Sales	(66,722)	(41,634)
Administrative and general	1,210,328	1,228,651
Depreciation, excluding \$141,651 in 2015 and		ور المراجع الم
\$141,651 in 2014 charged to clearing accounts	2,581,132	2,420,711
Taxes	221,304	185,762
Other	4,251_	15,214
	43,515,616	45,356,815
Operating Margins before Interest Charges	1,860,206	2,674,862
Interest Charges:	•	
Interest on long-term debt	1,580,936	1,663,552
Other interest	28,644	28,933
,	1,609,580_	1,692,485
Operating Margins after Interest Charges	250,626	982,377
Patronage Capital assigned from:	. 2007/2000 2-0	,
East Kentucky Power Cooperative, Inc.	1,972,964	2,305,926
Other organizations	72,162	72,480
	2,045,126	2,378,406
Nonoperating Margins:	18 · 9 · 15 · 1 · 1	
Interest income	36,819	66,708
Subsidiary and others	254,300	(103,126)
	291,119	(36,418)
Net Margins	2,586,871	3,324,365
Other Comprehensive Income:		
Postretirement benefits	11,039	86,053
Noncontrolling interests	egitar tag cont ((55,756)
Total Comprehensive Income	\$ 2,597,910	\$ 3,354,662
er en		

The accompanying notes are an integral part of the financial statements.

Statements of Changes in Members! Equity for the years ended December 31, 2014 and 2015

	Patronage <u>Capital</u>	Other Equity	Accumulated Other Comprehensive Income	'Total Members' Equity
Balance - Beginning of year	\$ 34,232,084	\$ 2,032,498	\$ (306,833)	\$ 35,957,749
Comprehensive income: Net margins Postretirement benefit obligation	3,324,365		÷	3,324,365
Amortization			86,053	6000
Adjustments Total comprehensive income				
4 ôfai cômbichensive micome				3,410,410
Refunds of capital credits Transfers to other equity and	(499,051)			(499,051)
minority interests	36,148			36,148
Other equities	(363,335)	525,204		161,869
Balance - December 31, 2014	36,730,211	2,557,702	(220,780)	39,067,133
Comprehensive income: Net margins Postretirement benefit obligation	2,586,871			2,586,871
Amortization			11,039	
Adjustments				11,039
Total comprehensive income			, -	2,597,910
Refunds of capital credits Transfers to other equity and	(592,321)	,		(592,321)
minority interests	(246,504)	(557,057)	į	(803,561)
Other equities		197,554	· 	197;554
Balance - December 31, 2015	\$ 38,478,257	\$ 2,198,199	\$ (209,741)	\$ 40,466,715

The accompanying notes are an integral part of the financial statements.

Consolidated Statement for the years ended December		Pg 8 of 24 Witness: Debra Martin Case No. 2016-00434
	2015	<u>2014</u>
Cash Flows from Operating Activities: Net margins Adjustments to reconcile to net cash provided by operating activities: Depreciation	\$ 2,340,367	\$: 3,3 <u>60,</u> 513:
Charged to expense	2,581,132	2,420,711
Charged to clearing accounts	165,713	141,651
Patronage capital credits	(2,045,126)	(2,378,406)
Accumulated postretirement benefits	25,314	67,008
Change in assets and liabilities:		
Receivables	824,548	351,730
Material and supplies	71,805	(152,855)
Prepayments	5,572	55,364
Payables	(235,952)	(147,789)
Consumer deposits	25,606	268,336
Accrued expenses and accumulated benefits:	(80,332)	43,133
Consumer advances for construction	6,995	(59,636)
	3,685,642	3,969,760
Cash Flows from Investing Activities:		Typical the second day to the second day
Plant additions	(3,758,337)	(4,985,641)
Salvage, net of removal costs	(493,487)	(367,845)
Other investments, net	145,574	(157,220)
పై ప్రాంత్రి మైదా కేంద్రం దేవాలు మొదువాది చేయిని మార్గా గోన్	(4,106,251)	(5,510,707)
Cash Flows from Financing Activities:		, <u> </u>
Other equities and minority interests	197,553	514,491
Additional long term borrowings	7,160,886	2,000,000
Short term borrowings (repayments)	(2,974,118)	1,920,662
Payments on long term debt	(1,764,552)	(1,696,973)
Retirement of patronage capital	(592,321)	(862,386)
Invest in cushion of credit	(531,769)	<u>့(၀၀ဆ္</u> မာ၀၀ု) က
tiv fost tut or smott of events	1,495,679	1,875,794
	- 	- 22
Net increase in cash	1,075,070	334,847
Cash balances - beginning of period	2,825,075	2,490,228
Cash balances - end of period	\$ 3,900,145	\$ 2,825,075
Supplemental cash flows information: Interest paid on long term debt	\$1,585,673	\$1,663,553

The accompanying notes are an integral part of the financial statements.

Exhibit N Pg 9 of 24 Witness: Debra Martin Case No. 2016-00434

Note 1. Summary of Significant Accounting Policies

Shelby Energy Cooperative ("Shelby Energy") maintains its records in accordance with the policies prescribed or permitted by the Kentucky Public Service Commission ("PSC") and the United States Department of Agriculture, Rural Utilities Service ("RUS"), which conform in all material respects with generally accepted accounting principles. The more significant of these policies are as follows:

Principles of Consolidation The consolidated financial statements include the accounts of Shelby Energy, Shelby Energy Services Corporation ("Service Corporation") and Shelby Propane Plus, LLC ("Propane Plus"). During 2015 Service Corporation purchased the 25% of outstanding stock that East Kentucky Power Cooperative ("East Kentucky") owned. Service Corporation owns 100% of the outstanding stock of Propane Plus. All significant inter company accounts and transactions have been eliminated.

Business Activity Shelby Energy provides distribution electric service to residential, business and commercial consumers in a ten (10) county area of central Kentucky. Service Corporation provides overall business direction to Propane Plus. Propane Plus sells propane and related accessories to residential and commercial customers in central Kentucky.

Cash and Cash Equivalents Shelby Energy considers all short-term, highly liquid investments with original maturities of three months or less to be cash equivalents.

Restricted Cash. Included in cash and cash equivalents are funds that are solely for economic development activities in the amount of \$320,416 and \$200,466, for 2015 and 2014, respectively. At December 31, 2015, Shelby Energy had \$335,157 advanced for economic development activities.

Off Balance Sheet Risk. Shelby Energy has some off-balance sheet risk in that they maintain cash deposits in financial institutions in excess of the amounts insured by the Federal Deposit Insurance Corporation (FDIC). At December 31, 2015, the financial institutions reported deposits in excess of the \$250,000 FDIC insured limit several times during the audit period. Deposits in excess of the FDIC limit are 100% secured with collateral at the financial institution:

Revenue: Shelby Energy records revenue as billed to its consumers based on monthly meter-reading cycles. Consumers are required to pay a refundable deposit, however, it may be waived under certain circumstances. Shelby Consumers must pay their bill within 15 days of billing, or consumers will forfeit a 10% discount, at which time a disconnect notice is sent with payment to be within 15 days. If not paid, then consumers are subject to disconnect. Accounts are written off when they are deemed to be uncollectible. The allowance for uncollectible accounts is based on the aging of receivables. There were no individual account balances that exceeded 10% of outstanding accounts receivable at December 31, 2015 and 2014.

Propane Plus recognizes revenue when earned regardless of the period in which they are billed. Propane sales are recognized when deliveries are made; tank rental is recognized monthly; and sales of related accessories at the time of sale.

The Companies are required to collect; on behalf of the Commonwealth of Kentucky, sales taxes based on 6 percent of gross sales from non-residential consumers, a 3 percent school tax from certain counties on most gross sales, and franchise fees in certain cities. The Company's policy is to exclude sales tax from revenue when collected and expenses when paid and instead, record collection and payment of sales taxes through a liability account.

Propane Inventory Propane is measured at the end of each month and valued based on the current purchase price of propane.

Exhibit N Pg 10 of 24 Witness: Debra Martin

Case No. 2016-00434

Shelby Energy Cooperative Notes to Financial Statements, continued

Note 1. Summary of Significant Accounting Policies, continued

Propane Purchased Propane Plus purchases all of its propane requirements from an unrelated party through Kentucky Propane Plus, LLC, which is a related party. Propane is delivered to bulk tanks owned by Propane Plus, then delivered to customers on an as needed basis.

Cost of Power Shelby Energy is one of sixteen (16) members of East Kentucky Power Cooperative ("East Kentucky"). Under a wholesale power agreement, Shelby Energy is committed to purchase its electric power and energy requirements from East Kentucky until 2051. The rates charged by East Kentucky are subject to approval of the PSC. The cost of purchased power is recorded monthly during the period in which the energy is consumed, based upon billings from East Kentucky. There are certain surcharges, clauses, and credits that East Kentucky includes to Shelby Energy that are passed on to consumers using a methodology prescribed by the Commission.

Utility Plant Electric plant is stated at original cost, which is the cost when first dedicated to public service. Such amount includes applicable supervisory and overhead cost including any construction period interest and taxes. There was no interest required to be capitalized during the year.

The cost of maintenance and repairs, including renewals of minor items of property, is charged to operating expense. The cost of replacement of depreciable property units, as distinguished from minor items, is charged to electric plant. The units of property replaced or retired, including cost of removal, net of any salvage, value, is charged to accumulated depreciation.

Propane Plus's fixed assets consist primarily of propane tanks located on customer's premises, bulk tanks trucks used for delivery, and buildings and office equipment.

The major classifications of utility plant in service consist of:

	<u>2015</u>	<u>2014</u>
Distribution plant	\$82,166,935	\$79,812,477
General plant	4,045,283	3,883,016
Subtotal electric plant	86,212,218	83,695,493
Propane tanks on customer premises	1,050,798	1,068,764
Bulk tanks	306,940	306,940
Delivery and other trucks	707,399	′535 <mark>,</mark> 739
Land and buildings	307,529	306,990
Office and other equipment	62,902	62,084
Subtotal propane plant	2,435,568	_ 2,280,517
	\$88,647,786	\$85,976,010

Depreciation Shelby Energy's provision has been made for depreciation on the basis of the estimated lives of assets, using the straight-line method. Distribution plant depreciation is based on a composite rate of 2.98% per annum. General plant rates are as follows:

Structures and improvements			2.5%
Transportation equipment			10% - 20%
Other general plant	1	,	5%:÷10%

Propane Plus' depreciation is computed using the straight-line method over the useful lives of its assets.

Exhibit N Pg 11 of 24 Witness: Debra Martin Case No. 2016-00434

Note 1. Summary of Significant Accounting Policies, continued

Management Services Propane Plus is one of four (4) members of a group of propane companies that utilize the abilities of an individual who manages the day to day operations of each propane company and arranges for the purchase of bulk propane. Propane Plus shares the cost equally for the labor, benefits, and other costs of this manager.

Advertising Shelby Energy expenses advertising costs as incurred

Goodwill The goodwill has been recorded in connection with the purchase of one-half (1/2) of the interest from an unrelated party on June 30, 2000. The excess of the payment price over the value of assets acquired has been recorded as goodwill. Goodwill was tested for impairment and it was determined that goodwill has not been impaired, therefore, there was no amortization for 2015 or 2014.

Fair Value Measurements. The Fair Value Measurements and Disclosures Topic of the FASB ASC 820, Fair Value Measurements and Disclosures, defines fair value as the exchange price that would be received for an asset or paid to transfer a liability (an exit price) in the principal, or most advantageous, market for the asset or liability in an orderly transaction between market participants at the measurement date. The Fair Values Measurements Topic establishes a three-level fair value hierarchy that prioritizes the inputs used to measure fair value. This hierarchy requires entities to maximize the use of observable inputs when possible. The three levels of inputs used to measure fair value are as follows:

- Level 1: Unadjusted quoted prices in active markets that are accessible at the measurement date for identical, unrestricted assets or liabilities
- Level 2: Quoted prices in markets that are not considered to be active or financial instruments for which all significant inputs are observable, either directly or indirectly.
- Level 3: Prices or valuations that require inputs that are both significant to the fair value measure and unobservable.

A financial instrument's level within the fair value hierarchy is based on the lowest level of any input that is significant to the fair value measurement.

The carrying amounts of Shelby Energy's cash and cash equivalents, other receivables, investments, inventories, other assets, trade accounts payable, accrued expenses and liabilities, and other liabilities approximate fair value due to their short maturity. Investments in associated organizations are not considered a financial instrument because they represent nontransferable interests in associated organizations. Other assets and liabilities are not considered financial instruments because they represent activities specifically related to Shelby Energy. Long term debt can not be traded in the market, and is specifically for electric cooperatives and, therefore, a value other than its outstanding principal cannot be determined.

Shelby Energy may, and also does, invest idle funds in local banks and CFC Commercial Paper. The inputs used to measure idle funds are Level 1 measurements, as these funds are exchange traded funds in an active market.

Estimates The preparation of financial statements in conformity with generally accepted accounting principles requires management to make estimates and assumptions that affect the reported amounts of assets and liabilities and disclosures of contingent assets and liabilities at the date of the financial statements and the reported amounts of revenues and expenses during the reporting period. Actual results could differ from those estimates used in the preparation of the financial statements.

Exhibit N Pg 12 of 24 Witness: Debra Martin Case No. 2016-00434

Note 1. Summary of Significant Accounting Policies, continued

Risk Management Shelby Energy is exposed to various forms of losses of assets associated with, but not limited to, fire, personal liability, theft, vehicular accidents, errors and omissions, fiduciary responsibility, workers compensation, etc. Each of these areas is covered through the purchase of commercial insurance.

Income Tax Status Shelby Energy is exempt from federal and state income taxes under provisions of Section 501(c)(12). Accordingly, the financial statements for Shelby Energy include no provision for income taxes, income taxes for Service Corporation are provided on income as reported in the accompanying statements regardless of when such taxes are payable. Propane Plus is a limited liability company treated as a partnership for federal income tax purposes. All tax related issues would be passed on to Service Corporation. Propane Plus uses the same depreciation for book and taxes, therefore, deferred taxes are considered immaterial and are not recorded:

Effective January 1, 2008, Shelby Energy adopted the provisions of the Income Taxes Topic of the FASB ASC that pertains to accounting for uncertainty in income taxes. Shelby Energy had no prior unrecognized tax benefits as a result of the implementation. Management evaluates its potential exposures from tax positions taken that have or could be challenged by taxing authorities. These potential exposures result because taxing authorities may take positions that differ from those taken by management in the interpretation and application of statutes, regulations, and rules. There are no tax positions for which the ultimate deductibility is highly uncertain included in the accompanying financial statements. Shelby Energy recognizes interest accrued related to unrecognized tax benefits in interest expense and penalties in operating expenses. Shelby Energy did not recognize any interest or penalties during the years ended December 31, 2015 or 2014. Shelby Energy's income tax return is subject to possible examination by taxing authorities until the expiration of related statues of limitations on the return, which is generally three years.

Comprehensive Income Comprehensive income includes both net margin and other comprehensive income. Other comprehensive income represents the change in funded status of the accumulated postretirement benefit obligation.

Subsequent Events Management has evaluated subsequent events through February 10, 2016; the date the financial statements were available to be issued. There were no significant subsequent events to report.

Note 2. Investments in Associated Organizations

Investments in associated organizations consist of:

East Kentucky, patronage capital \$19;862,502 \$17,889,538 CFC, CTC's 638,073 640,165 CFC, patronage capital 240,343 227,068 CFC, Member capital security 25,000 25,000 Other associated organizations 699,351 669,626 Economic development loans 335,157 449,476 Total \$21,800,426 \$19,900,873		<u>2015</u>	<u>2014</u>
CFC, patronage capital 240,343 227,068 CFC, Member capital security 25,000 25,000 Other associated organizations 699,351 669,626 Economic development loans 335,157 449,476		\$19,862,502	\$17,889,538
CFC, Member capital security 25,000 25,000 Other associated organizations 699,351 669,626 Economic development loans 335,157 449,476		638,073	640,165
Other associated organizations 699,351 669,626 Economic development loans 335,157 449,476		240,343	227,068
Economic development loans 335,157 449,476	CFC, Member capital security	25,000	25,000
사람들은 사용하는 사용하는 사용하는 사용하는 사용하는 사용하는 사용하는 사용하는	Other associated organizations	699,351	to a second seco
Total \$21,800,426 \$19,900,873	Economic development loans	·	449,476
	`Ţotal	\$21,800,426	\$19,900,873

Shelby Energy records patronage capital assigned by associated organizations in the year in which such assignments are received. The Capital Term Certificates ("CTCs") of CFC are recorded at cost. The CTCs were purchased from CFC as a condition of obtaining long-term financing. The CTCs bear interest at 0%, 3%, and 5% and are scheduled to mature at varying times from 2020 to 2080.

Exhibit N Pg 13 of 24 Witness: Debra Martin Case No. 2016-00434

Note 3. Patronage Capital

Under provisions of the long-term debt agreement, return to patrons of capital contributed by them is limited to amounts which would not allow the total equities and margins to be less than 30% of total assets, except that distributions may be made to estates of deceased patrons. The debt agreement provides, however, that should such distributions to estates not exceed 25% of the net margins for the next preceding year; Shelby Energy may distribute the difference between 25% and the payments made to such estates. The equity at December 31, 2015 was 40% of total assets. Patronage capital consists of:

	2015	<u>2014</u>
Assigned to date	\$43,136,250	\$39,976,260
Assignable margins	2,340,367	3,360,513
Unassigned margins	1,274,270	1,035,519
Retirements to date	(8,272,630)	(7,642,081)
Total	\$38,478,257	\$36,730,211

Note 4. Long Term Debt

All assets of Shelby Energy Cooperative, except vehicles, are pledged as collateral on the long term debt to RUS, Federal Financing Bank ("FFB"), and CFC under a joint mortgage agreement. During 2015 Shelby Energy Services executed a \$560,886 loan from East Kentucky for the purchase of treasury stock. The note is for ten (10) years. Long term debt consists of:

	<u>2015</u>	<u>2014</u>
Shelby Energy Cooperative	190 - T	
RUS, 0.625% to 6.0%	\$18,143,913	\$18,669,837
FFB, 0.01% to 5.316%	29,072,308	23,191,290
ĆĆĆ:		
3.20% to 6.65% notes	2,553,180	2,732,137
Refinance RUS loans 3.5% to 5.05%	2,091,965	2,337,095
	51,861,366	46,930,359
Less current portion	1,750,000	1,625,000
Long term portion	\$50,111,366	\$45,305,359
Shelby Energy Services	-	
East Kentucky Power Cooperative 2.75%	\$ 540,655	
Less current portion	50,000	
Long term portion	\$490,655	

The interest rates on the notes to CFC are subject to repricing at various dates for each individual note. The long term debt is due in quarterly and monthly installments of varying amounts through 2039. RUS assesses 12.5 basis points to administer the FFB loans. At December 31, 2015, there was \$13,400,000 of FFB loan funds unadvanced. During 2011, Shelby Energy refinanced \$3,154,070 of higher interest rate loans from RUS with funds from CFC.

As of December 31, 2015, the annual principal payments for the next five years are as follows: 2016 - \$1,795,000; 2017 - \$1,850,000; 2018 - \$1,925,000; 2019 - \$1,950,000; 2020 - \$1,975,000;

Exhibit N Pg 14 of 24 Witness: Debra Martin Case No. 2016-00434

Note 4. Short Term Borrowings

At December 31, 2015, Shelby Energy had a short term line of credit of \$6,000,000 available from CFC. All advances against this line of credit have been repaid.

Note 5. Pension Plans

All eligible employees of Shelby Energy participate in the NRECA Retirement and Security Plan ("R&S Plan"), a defined benefit pension plan qualified under section 401 and tax exempt under section 501(a) of the Internal Revenue Code. It is a multiemployer plan under the accounting standards. The Plan sponsor's identification number is 53-0116145 and the Plan Number is 333. Eligible employees include employees hired prior to September 2, 2009. Non-eligible employees are those hired after September 2, 2009. A unique characteristic of a multiemployer plan compared to a single employer plan is that all plan assets are available to pay benefits of any plan participant. Separate asset accounts are not maintained for participating employers. This means that assets contributed by one employer may be used to provide benefits to employees of other participating employers.

Shelby Energy's contributions to the R&S Plan in 2015 and 2014 represent less than 5 percent of the total contributions made to the plan by all participating employers. Shelby Energy made contributions to the plan of \$260,202 in 2015 and \$272,407 in 2014. There have been no significant changes that affect the comparability of 2015 and 2014. Employees hired after September 2, 2009 can only participate in the NRECA 401(k) plan. Shelby Energy will contribute 6% of base wages, plus it will match the employee contribution up to an additional 4%. Employer contributions to the 401(k) plan amounted to \$82,741 for 2015 and \$78,382 for 2014.

In the R&S Plan, a "zone status" determination is not required, and therefore not determined, under the Pension Protection Act ("PPA") of 2006. In addition, the accumulated benefit obligations and plan assets are not determined or allocated separately by individual employer. In total, the R&S Plan was over 80 percent funded at January 1, 2015 and 2014 based on the PPA funding target and PPA actuarial value of assets on those dates. Because the provisions of the PPA do not apply to the R&S Plan, funding improvement plans and surcharges are not applicable. Future contribution requirements are determined each year as part of the actuarial valuation of the plan and may change as a result of plan experience.

At the December 2012 meeting of the I&FS Committee of the NRECA Board of Directors, the Committee approved an option to allow participating cooperatives in the Retirement Security ("R&S") Plan (a defined benefit multiemployer pension plan) to make a prepayment and reduce future required contributions. The prepayment amount is a cooperative share, as of January 1, 2013, of future contributions required to fund the R&S Plan's unfunded value of benefits earned to date using Plan actuarial valuation assumptions. The prepayment amount will typically equal approximately 2.5 times a cooperative's annual R&S Plan required contribution as of January 1, 2013. After making the prepayment, for most cooperatives the billing rate is reduced by approximately 25%, retroactive to January 1, 2013. The 25% differential in billing rates is expected to continue for approximately 15 years. However, changes in interest rates, asset returns and other plan experience different from that expected, plan assumptions changes, and other factors may have an impact on the differential in billing rates and the 15 year period. During 2013 Shelby Energy made the prepayment contribution.

Propane Plus has a profit sharing plan of 10% of net profits before the pension amount, where managers receive 5% of the plan amount and the remaining employees sharing 5%. The pension amount for 2015 was \$8,795 and 2014 was \$8,296.

Exhibit N Pg 15 of 24 Witness: Debra Martin Case No. 2016-00434

Note 7. Postretirement Benefits

Shelby Energy sponsors a defined benefit plan that provides medical insurance coverage to retired employees hired after July 1, 1996 are not eligible to participate. The plan calls for benefits to be paid at retirement based primarily upon years of service with Shelby Energy. The following is a reconciliation of the postretirement obligation.

The discount rate used in determining the APBO was 5.0% for 2015 and 2014. The health care cost trend rate used to compute the APBO in an 8% annual rate of increase for 2015, and decreasing gradually to 5.5%, then remain at that level thereafter.

The funded status of the plan is as follows:

	<u>2015</u>	<u>2014</u>
Projected benefit obligation	(1,984,457)	(\$1,970,182)
Plan assets at fair value	<u></u>	<u> </u>
Total	(\$1,984,457)	(\$1,970,182)

The components of net periodic postretirement benefit costs are as follows:

	<u> 2015</u>	<u>2014</u> :
Benefit obligation at beginning of year	\$1,970,182	\$1,989,227
Components of net periodic benefit cost: .	\$1. A 27	
Service cost	34,365	59,882
Interest cost	98,500	98,985
Net periodic benefit cost	132,865	158,867
Benefits paid	(118,590)	(177,912)
Àdjustments	<u></u>	
Benefit obligation at end of year	\$1,984,457	\$1,970,182

Projected retiree benefit payments for the next five years are expected to be as follows: 2016 - \$125,000; 2017 - \$120,000; 2018 - \$115,000; 2019 - \$105,000; 2020 - \$94,000.

Note 8. Commitments

Shelby Energy has various other agreements outstanding with local contractors. Under these agreements, the contractors will perform certain construction, maintenance, and other work at specified hourly rates or unit cost, or on an as needed basis. The duration of these contracts are one to three years.

Note 9. Related Party Transactions

Several of the Directors of Shelby Energy, its President & CEO, and another employee are on the boards of directors of various associated organizations.

Note 10. Labor Force

Approximately 35% of Shelby Energy's labor force is subject to a collective bargaining agreement. A three (3) year agreement was negotiated and approved for the period starting September, 2014 between Shelby Energy and the International Brotherhood of Electric Workers ("IBEW").

Exhibit N Pg 16 of 24 Witness: Debra Martin Case No. 2016-00434

Note 11. Environmental Contingency

Shelby Energy from time to time is required to work with and handle PCBs, herbicides, automotive fluids, lubricants, and other hazardous materials in the normal course of business. As a result, there is the possibility that environmental conditions may arise which would require Shelby Energy to incur cleanup costs. The likelihood of such an event, or the amount of such costs; if any, cannot be determined at this time. However, management does not believe such costs; if any, would materially affect Shelby Energy's financial position or its future cash flows.

Note 12. Contingencies

Shelby Energy, on occasion, is involved in litigation arising in the normal course of business. While the results of such litigation cannot be predicted with certainty, management, based upon advice of coursel, believes that the final outcome will not have a material adverse effect on the financial statements.

Shelby Energy Cooperative and Subsidiary Consolidating Balance Sheet, December 31, 2015

Exhibit N Pg 17 of 24 Witness: Debra Martin Case No. 2016-00434

Assets	Energy	Services	Propane	Eliminations	Consolidated
Utility Plant, at original cost:			Ą ⁱ		
In service	\$86,212,218		\$2,435,568		\$88,647,786
Under construction	881,620		18 s)	<u>س سے روام</u>	881,620
	87,093,838		2,435,568		89,529,406
Less accumulated depreciation	18,092,639		1,181,720		19,274,359
	69,001,199		1,253,848		70,255,047
Investments and Other Assets:				.2572 , 44	
Associated organizations	21,800,426				21,800,426
Goodwill, net of amortization			368,414		368,414
Subsidiary	1;660,573	2,180,181	5	(3,840,754)	
**	,23,460,999	2,180,181	368,414	(3,840,754)	22,168,840
4 7 A	2 · 4 · 4	· · · · · · · · · · · · · · · · · · ·	J	-,,,-	
Current Assets:	· ·		veren ven o		Marie Lateration Constitution
Cash and cash equivalents	3,535,475°	1,985	362,685		3,900,145
Accounts receivable, less allowance					
for Energy of \$354,542 and Propane of \$20,867	2.210.220		179,987		ຄວ ິດກັກ ຄວວິດ
Material and supplies, at average cost	3,210,339 503,125		(179,987) (49,720	Ę.	3,390,326 552,845
Prepayments:	205,956		30,200		236,156
The state of the s	7,454,895	1,985_	622,592		8,079,472
	7,101,000	1,700=	3-1- SEE, 37E	1, 1, 124 T	10,019,912
Total	\$99,917,093	\$2,182,166	\$2,244,854	(\$3,840,754)	\$100,503,359_
Members' Equities and Liabilities					
Members and Stockholder's Equities:					
Capital investment		\$1,379,000	\$860,941	(\$2,239,941)	° \$0 °
Patronage capital and retained earnings	38,478,257	281,573	1,322,594	(1,604,167)	38,478,257
Minority interests and other equities	2,213,907	(19,062)	:3152-1425:	3,354	2,198,199
Accum other comprehensive income	(209,741)				(209,741)
opinion (Particular) (Albah)	40,482,423	1,641,511	2,183,535	(3,840,754)	40,466,715
	 0		2 	e r Bedra (i a lak i)	\$
Long Term Debt	50,111,366	490,655		, <u> </u>	50,602,021
and the second of the second o		<u> </u>	 -		
Accumulated Postretirement Benefits	1,984,457			, ,	1,984,457
Current Liabilities:					
Accounts payable	3,246,643		61,319		3,307,962
Short term borrowings	ाड । इस्ट्रा स		ಸ್ ಪ ಿ ವಾಪ್ರಪ್ರ	₩	ero estado Es
Current portion of long term debt	1,750,000	50,000			1,800,000
Consumer deposits	1,543,140				1,543,140`
Accrued expenses	314,717	·	·		314,717_
	6,854,500	50,000	61,319	(************************************	6,965,819
Consumer Advances for Construction	484,347	·	F	· 	484,347
/Tótāla	\$99,917,093	\$2,182,166	\$2,244,854	(\$3,840,754)	\$100,503,359
) I VIAL:	(J.	, , , , , , , , , , , , , , , , , , ,	1	(40,000,000)	,, recipositos,

The accompanying notes are an integral part of the financial statements.

Consolidating Statement of Revenue and Comprehensive Income for the year ended December 31, 2015

Exhibit N Pg 18 of 24 Witness: Debra Martin Case No. 2016-00434

	Energy	Services	Propane	Eliminations	Consolidated
Operating Revenues	\$43,507,714		\$1,868,108		\$45,375,822
Operating Expenses:			•		
Cost of purchases	33,144,801		862,720		34,007,521
Distribution - operations	1,507,071		446,124		1,953,195
Distribution - maintenance	2,618,855				2,618,855
Consumer accounts	420,839		114,244		535,083
Customer service and information	450,669				450,669
Sales	(66,722)		2. 22r. u'l		(66,722)
Administrative and general	1,073,309	6,257	130,762		1,210,328
Depreciation, excluding \$165,713 charged					, selection to select
to clearing accounts	2,474,514	rên ma	106,618		2,581,132
'Taxes Other	53,496	163,796	4,012		221,304
;Other	4,251		- <u> </u>		4,251
·•	41,681,083	170,053	1,664,480	* 2	43,515,616
Operating Margins before Interest	1,826,631	(170,053)	203,628	~	1,860,206
Interest Charges:					
Interest on long term debt	1,570,256	6,334	4,346		1,580,936
Other interest	28,644	522.575			28,644
	1,598,900	6,334	4,346		1,609,580
Operating Margins after Interest	227,731	(176,387)	199,282		250,626
Patronage Capital assigned from:			•		
East Kentucký Power Cooperative	1,972,964				1,972,964
Other organizations	72,162				72,162
	2,045,126			. <u> </u>	2,045,126
•					
Nonoperating Margins:					
Interest income	35,909	85	825		36,819
Subsidiary and others	31,601	211,403	11,296	r g	254,300
·	67,510	211,488	12,121,	। । । । । । । । । । । । । । । । । । । 	291,119
Net Margins	2,340,367	35,101	211,403		2,586,871
Other comprehensive Income: Postretirement benefits Noncontrolling interests	11,039	·	<u> </u>	- , 	11,039.
Total Comprehensive Income	\$2,351,406	\$35,101	\$211,403	\$50	\$2,597,910

The accompanying notes are an integral part of the financial statements.

Exhibit N Pg 19 of 24

Witness: Debra Martin Case No. 2016-00434

ALAN M. ZUMSTEIN CERTIFIED PUBLIC ACCOUNTANT

1032 CHETFORD DRIVE LEXINGTON, KENTUCKY 40509 (859) 264-7147. zumstein@windstream.net MEMBER

- *AMERICAN INSTITUTE OF CPA'S
- KENTUCKY SOCIETY OF CPA'S
- INDIANA SOCIETY OF CPA'S
- AICPA DIVISION FOR FIRMS

Report on Internal Control Over Financial Reporting and on Compliance and Other Matters Based on an Audit of Financial Statements Performed in Accordance with Government Auditing Standards

To the Board of Directors Shelby Energy Cooperative

I have audited, in accordance with the auditing standards generally accepted in the United States of America and the standards applicable to financial audits contained in Government Auditing Standards issued by the Comptroller General of the United States, the financial statements of Shelby Energy Cooperative, which comprise the balance sheets as of December 31, 2015 and 2014, and the related statements of revenue and comprehensive income, members' equities, and cash flows for the years then ended, and related notes to the financial statements, and have issued my report thereon dated February 10, 2016.

Internal Control Over Financial Reporting

In planning and performing my audit of the financial statements, I considered Shelby Energy's internal control over financial reporting (internal control) to determine the audit procedures that are appropriate in the circumstances for the purpose of expressing my opinion on the financial statements, but not for the purpose of expressing an opinion on the effectiveness of Shelby Energy's internal control. Accordingly, I do not express an opinion on the effectiveness of Shelby Energy's internal control.

A deficiency in internal control exists when the design or operation of a control does not allow management or employees, in the normal course of performing their assigned functions, to prevent, or detect and correct misstatements on a timely basis. A material weakness is a deficiency, or a combination of deficiencies, in internal control, such that there is a reasonable possibility that a material misstatement of the entity's financial statements will not be prevented, or detected and corrected on a timely basis. A significant deficiency is a deficiency, or a combination of deficiencies, in internal control that is less severe than a material weakness, yet important enough to merit attention by those charged with governance.

My consideration of internal control was for the limited purpose described in the first paragraph of this section and was not designed to identify all deficiencies in internal control that might be material weaknesses or significant deficiencies. Given these limitations, during my audit I did not identify any deficiencies in internal control that I consider to be material weaknesses. However, material weaknesses may exist that have not been identified.

Compliance and Other Matters

ì

As part of obtaining reasonable assurance about whether Shelby Energy's financial statements are free of material misstatement. I performed tests of its compliance with certain provisions of laws, regulations, contracts, and grant agreements, noncompliance with which could have a direct and material effect on the

Exhibit N Pg 20 of 24 Witness: Debra Martin Case No. 2016-00434

To the Board of Directors Shelby Energy Cooperative

determination of financial statement amounts. However, providing an opinion on compliance with those provisions was not an objective of my audit, and accordingly, I do not express such an opinion. The results of my tests disclosed no instances of noncompliance or other matters that are required to be reported under Government Auditing Standards.

Purpose of this Report

The purpose of this report is solely to describe the scope of my testing on internal control and compliance and the results of that testing, and not to provide an opinion on the effectiveness of the organization's internal control or on compliance. This report is an integral part of an audit performed in accordance with Government Auditing Standards in considering the organization's internal control and compliance. Accordingly, this communication is not suitable for any other purpose.

Alan Zumstein

Alan M. Zumstein, CPA February 10, 2016 ALAN M. ZUMSTEIN CERTIFIED PUBLIC ACCOUNTANT Exhibit N Pg 21 of 24 Witness: Debra Martin

Witness: Debra Martin
Case No. 2016-00434

1032 CHETFORD DRIVE LEXINGTON, KENTUCKY 40509 (859) 264-7147 2umsteth@windstream.net

MEMBER

- AMERICAN INSTITUTE OF CPA'S
- KENTUCKY SOCIETY OF CPA'S
- INDIANA SOCIETY OF CPA'S
- AICPA DIVISION FOR FIRMS

Independent Auditor's Report on Compliance with Aspects of Contractual Agreements and Regulatory Requirements for Electric Borrowers

Board of Directors Shelby Energy Cooperative

Independent Auditor's Report

I have audited, in accordance with auditing standards generally accepted in the United States of America and the standards applicable to financial audits contained in Government Auditing Standards issued by the Comptroller General of the United States, the financial statements of Shelby Energy Cooperative ("the Cooperative"), which comprise the balance sheet as of December 31, 2015, and the related statements of revenue and comprehensive income, patronage capital, and changes in cash flows for the year then ended, and the related notes to the financial statements, and have issued my report thereon dated February 10, 2016. In accordance with Government Auditing Standards, we have also issued my report dated February 10, 2016, on my consideration of the Cooperative's internal control over financial reporting and on my tests of its compliance with certain provisions of laws, regulations, contracts and grant agreements and other matters. No reports other than the reports referred to above related to my audit have been furnished to management.

In connection with my audit, nothing came to my attention that caused me to believe that the Cooperative failed to comply with the terms, covenants, provisions, or conditions of their loan, grant, and security instruments as set forth in 7 CFR Part 1773; Policy on Audits of Rural Utilities Service Borrowers, § 1773.33 and clarified in the RUS policy memorandum dated February 7, 2016, insofar as they relate to accounting matters as enumerated below. However, my audit was not directed primarily toward obtaining knowledge of noncompliance. Accordingly, had I performed additional procedures, other matters may have come to my attention regarding the Cooperative's noncompliance with the above-referenced terms, covenants, provisions, or conditions of the contractual agreements and regulatory requirements, insofar as they relate to accounting matters. In connection with my audit, I noted no matters regarding the Cooperative's accounting and records to indicate that the Cooperative did not:

- Maintain adequate and effective accounting procedures;
- Utilize adequate and fair methods for accumulating and recording labor, material, and overhead costs, and the distribution of these costs to construction, retirement, and maintenance or other expense accounts;
- Reconcile continuing property records to the controlling general ledger-plant accounts;
- Clear construction accounts and accrue depreciation on completed construction;
- Record and properly price the retirement of plant;
- Seek approval of the sale, lease, or transfer of capital assets and disposition of proceeds for the sale or lease of plant, material, or scrap;

Witness: Debra Martin Case No. 2016-00434

- Maintain adequate control over material and supplies;
- Prepare accurate and timely Financial and Operating Reports;
- Obtain written RUS approval to enter into any contract for the management, operation, or maintenance of the borrower's system if the contract covers all or substantially all of the electric system;
- Disclose material related party transactions in the financial statements, in accordance with requirements for related parties in generally accepted accounting principles;
- Record depreciation in accordance with RUS requirements ("See RUS Bulletin 183-1, Depreciation Rates and Procedures");
- Comply with the requirements for the detailed schedule of deferred debits and deferred credits; and
- Comply with the requirements for the detailed schedule of investments, which are listed below

The deferred credits are as follows:

Consumer advances for construction \$484,347

Shelby Energy is a 75% owner of a subsidiary, Shelby Energy Services Corporation, which is engaged in the distribution sales of propane gas through a limited liability company (LLC) in and around the areas in which Shelby Energy provides electric service. The investment is accounted for using the equity method of accounting. The original investment was \$7,500. The investment is as follows:

	Investment	<u>Profits</u>
Balance, beginning of year	\$1,379,000	\$246,472
Activity for 2015		35,101
Balance, end of year	\$1,379,000	\$281,573

This report is intended solely for the information and use of the board of directors, management, RUS, and supplemental lenders and is not intended to be and should not be used by anyone other than these specified parties. However, this report is a matter of public record and its distributions is not limited.

Alan Zumstein

Alan M. Zumstein, CPA February 10, 2016

ALAN M. ZUMSTEIN CERTIFIED PUBLIC ACCOUNTANT

Exhibit N Pg 23 of 24 Witness: Debra Martin Case No. 2016-00434

MEMBER

• AMERICAN INSTITUTE OF CPA'S

*KENTUCKY SOCIETY OF CPA'S

• INDIANA SOCIETY OF CPA'S

AICPA DIVISION FOR FIRMS

1032 CHETFORD DRIVE LEXINGTON, KENTUCKY 40509 (859) 264-7147 zumstein@windstream.net

February 10, 2016

To the Board of Directors Shelby Energy Cooperative

Thave audited the financial statements of Shelby Energy Cooperative for the year ended December 31, 2015, and have issued my report thereon dated February 10, 2016. Professional standards require that I provide you with the following information related to my audit.

My Responsibility under U.S. Generally Accepted Auditing Standards As stated in my engagement letter, my responsibility, as described by professional standards, is to express an opinion about whether the financial statements prepared by management with your oversight are fairly presented, in all material respects, in conformity with U.S. generally accepted accounting principles My audit of the financial statements does not relieve you or management of your responsibilities.

Planned Scope and Timing of the Audit I performed the audit according to the planned scope and timing previously communicated to you in our meeting about planning matters.

Significant Audit Findings There was no significant findings as a result of my audit procedures performed.

Adoption of New Accounting Principles Management is responsible for the selection and use of appropriate accounting policies. In accordance with the terms of my engagement letter, I will advise management about the appropriateness of accounting policies and their application. The significant accounting policies used by Shelby Energy are described in the Notes to the financial statements. During the year ended December 31, 2015, there were no significant new accounting principles adopted.

Unusual Transactions Lacking Authoritative Guidance I noted no transactions entered into by Shelby Energy during the year for which there is a lack of authoritative guidance or consensus. There are no significant transactions that have been recognized in the financial statements in a different period than when the transaction occurred.

Accounting Estimates Accounting estimates are an integral part of the financial statements prepared by management and are based on management's knowledge and experience about past and current events and assumptions about future events. Certain accounting estimates are particularly sensitive because of their significance to the financial statements and because of the possibility that future events affecting them may differ significantly from those expected.

Difficulties Encountered in Performing the Audit I encountered no significant difficulties in dealing with management in performing and completing our audit.

To the Board of Directors
Shelby Energy Rural Electric Cooperative
Page - 2

Exhibit N Pg 24 of 24 Witness: Debra Martin Case No. 2016-00434

Corrected and Uncorrected Misstatement Professional standards require us to accumulate all known and likely misstatements identified during the audit, other than those that are trivial, and communicate them to the appropriate level of management. There were no significant audit adjustments required, nor were there any significant uncorrected misstatements not posted into the general ledger of Shelby Energy.

Disagreements with Management For purposes of this letter, professional standards define a disagreement with management as a financial accounting, reporting, or auditing matter, whether or not resolved to our satisfaction, that could be significant to the financial statements or the auditor's report. I am pleased to report that no such disagreements arose during the course of my audit.

Management Representations I have requested certain representations from management that are included in the management representation letter dated February 10, 2016.

Consultation with Other Accountants In some cases, management may decide to consult with other accountants about auditing and accounting matters, similar to obtaining a "second opinion" on certain situations. If a consultation involves application of an accounting principle to Shelby Energy's financial statements or a determination of the type of auditor's opinion that may be expressed on those statements, my professional standards require the consulting accountant to check with me to determine that the consultant has all the relevant facts: I did not consult with any outside accountants regarding accounting and auditing issues relevant to Shelby Energy

Other Audit Findings or Issues There were no other audit findings or other issues required by my professional standards to be reported to the audit committee.

This information is intended solely for the use of the Audit Committee, Board of Directors, and management of Shelby Energy and is not intended to be and should not be used by anyone other than these specified parties.

Very truly yours,

Alan Zumstein Alan M. Zumstein, CPA

1	Exhibit O
2	page 1 of 1
3	Witness: Debra Martin
4	Shelby Energy Cooperative
5	Case No. 2016-00434
6	July 31, 2016
7	Computer Software Programs
8	
9	
10	
11	
12	Shelby Energy has used Microsoft Excel, Word, and Adobe in the preparation
13	of this Application.
14	
15	
16	
17	
18	
19	
20	
21	
· 22	
23	
24	·
25	
26	
27	

_

Witness: Debra Martin

Shelby Energy Cooperative Case No. 2016-00434 July 31, 2016

Annual Meeting Information

The most recent Shelby Energy Cooperative annual meeting was held June 23, 2016. The minutes of that annual meeting are attached, along with the insert in the Kentucky Living Magazine, describing the annual meeting.

Data for the last five (5) annual meetings are as follows:

18		Members -	Members	
19	<u>Year</u>	Attending	<u>Voting</u>	<u>Cost</u>
20				
21	2016	182	671	\$ 27,113
22	2015	205	717	\$ 28,359
23	2014	210	714	\$ 29,186
24	2013	210	764	\$ 27,345
25	2012	200	947	\$ 36,763

DING PRINCIPLES you, working for you





A Touchstone Energy Cooperative



SHELBY ENERGY COOPERATIVE CORPORATION. 2015 ANNUAL REP

Cover: (in front sitting) Shelby Energy CEO Debbie Martin. (Second row left to right) Manager of Accounting Denise Hume, Assistant Manager of Accounting Jared Routh, Executive Assistant Laurie Gutermuth, Manager of Member Services Candi Waford, Manager of Engineering Nick Morris, Billing Manager Mary Federle, and VP of Operations and Engineering Jason Ginn. Photo: Barbie Goodwin

Right: Energy Advisor Barbie Goodwin. left, helps keep member Stuart Monohan's energy affordable by showing him how energy-efficient appliances like this heat pump can save money. Photo: Emma Redmon



Shelby Energy Cooperative is proud to be unique.

We are unique in that we are a cooperative business, owned by you, working for you, and guided by

G PRINGPLES

The Seven Cooperative Principles,

which 171 years after they were first written, are still relevant today.

This annual report highlights the achievements your cooperative has made by adhering to these principles.

For instance, we rely on the principle of Cooperation Among Cooperatives as we work with our partner co-ops to deal with new EPA regulations.

Kentucky enjoys inexpensive and reliable electricity thanks to its coal-

fired power plants, which supply about 90 percent of our electricity. As the EPA's Clean Power Plan places steep limits on carbon emissions from those plants, Shelby Energy Cooperative is working with our national association and a network of 900 co-ops across the country to craft innovative solutions and a united response.

While the regulations may ultimately impact how we generate your energy, our mission of safe, reliable, and affordable electric service does not change.

KEEPING ENERGY AFFORDABLE
The principles of Open and Volunt

The principles of **Open and Voluntary Membership** and **Democratic Member**



Control ensure you have a say in how Shelby Energy does business.

Elected by you, our board of directors sets policy and hires a co-op president/ CEO, who in turn hires professionals to carry out our mission.

Shelby Energy exerts its **Autonomy** and **Independence** in crafting strategy and hiring decisions.

We employ experts in the fields of engineering and operations, information technology, finance, communications, member services, and community and economic development. Some of the best, brightest, most creative, and dedicated people have chosen careers that serve their communities working at Shelby Energy.

HOW REGULATIONS IMPACT YOUR ELECTRIC RATES

Current and yet-to-be implemented regulations affect the cost to generate electricity. To comply, our co-op power supplier has invested hundreds of millions of dollars in environmental control equipment.

Because the new EPA regulations will force us to use less coal to generate electricity, we expect to see energy prices gradually increase for Kentuckians over the next several years.

We take our **Members' Economic Participation** very seriously as we watch out for your interests. Unlike investor-owned utilities, Shelby

Energy Cooperative does not create profits for investors and shareholders. Any excess dollars or margins are either reinvested in the co-op or returned to our members in the form of a capital credit refund.

We provide energy audits, rebates, and energy-efficiency tools to

encourage you to actually use less electricity, which keeps costs lower for all members.

STAYING SAFE AND STAYING INFORMED

Since delivery of electricity is a complex process, Shelby Energy places a high value on providing **Education**, **Training**, **and Information**. Working with the Kentucky Association of Electric Cooperatives' Safety & Loss

Below: Perhaps the most important cooperative principle we follow at Shelby Energy is Concern for Community. We give back to our community in various ways like sponsoring community events such as Simpsonville's Red, White and Boom and the Trimble County Apple Festival. Below, Tyler Workman and Johnna Dewitt pack bags for the local Backpack Program. Photo: Barbie Goodwin



Prevention team, we are proud of our safety record. In 2015, Shelby Energy had ZERO lost-time accidents and worked a total of 83,159 hours.

Timely and important information about your electric cooperative and member benefits can be found on shelbyenergy.com, in *Kentucky Living* magazine, and look for us on Facebook and Twitter.

YOUR COMMUNITY IS OUR COMMUNITY

Your cooperative employees are your neighbors. Because of our Concern for Community, we support and participate in many area causes and events. Shelby Energy Cooperative is part of your community, and we will continue to participate in events and activities that help us all. You'll see co-op employees volunteering for

local community groups, conducting school safety programs, and sponsoring local events.

Each day, Shelby Energy remembers who owns our co-op—you do. Thank you for your trust as we remain guided by **The Seven Cooperative Principles** in each of our decisions to protect and improve the quality of life for our community.



Cooperatives operate according to the same core principles and values.

Cooperatives trace the roots of these principles to the first modern
cooperative founded in Rochdale, England, in 1844.

VOLUNTARY AND OPEN MEMBERSHIP

Cooperatives are voluntary organizations, open to all people able to use its services and willing to accept the responsibilities of membership, without gender, social, racial, political, or religious discrimination.

DEMOCRATIC MEMBER CONTROL

Cooperatives are democratic organizations controlled by members—those who buy the goods or use the services of the cooperative—who actively participate in setting policies and making decisions.

MEMBERS' ECONOMIC PARTICIPATION

Members contribute equally to, and democratically control, the capital of the cooperative benefiting members in proportion to the business they conduct with the cooperative rather than on the capital invested.

AUTONOMY AND INDEPENDENCE

Cooperatives are autonomous, self-help organizations controlled by members. If the co-op enters into agreements with other organizations or raises capital from external sources, it is done so based on terms that ensure democratic control by members and maintains the cooperative's autonomy.

EDUCATION, TRAINING, AND INFORMATION

Cooperatives provide education and training for members, elected representatives, managers, and employees so they can contribute effectively to the development of their co-op.

COOPERATION AMONG COOPERATIVES

Cooperatives serve their members most effectively and strengthen the cooperative movement by working together through local, national, regional, and international structures.

CONCERN FOR COMMUNITY

While focusing on member needs, cooperatives work for the sustainable development of communities through policies and programs accepted by the members.



Ashley Chilton Chairman



Randy Stevens Vice Chairman



Roger G. Taylor Secretary-Treasurer



R. Wayne Stratton



Diana Arnold



Pat Hargadon



Debbie Martin President/CEO



Donald Prather Attorney

OFFICIAL BUSINESS MEETING AGENDA

ANNUAL MEETING OF MEMBERS SHELBY ENERGY COOPERATIVE

Where: Henry County High School

When: Thursday, June 23

Registration Time: 4:30 p.m.

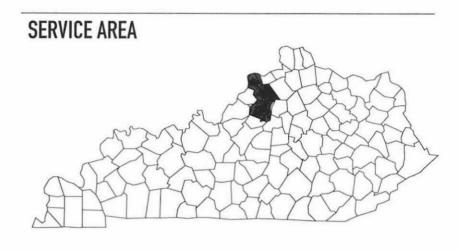
Business Meeting Time: 6:30 p.m.

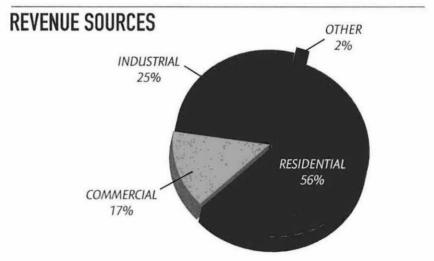
The annual membership meeting of this co-op organizes to take action on the following matters:

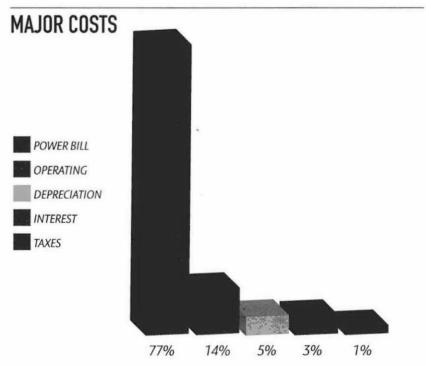
- 1. Report on the number of members present in person in order to determine the existence of a quorum
- Reading of the notice of the meeting and proof of the due publication or mailing thereof, or the waiver or waivers of notice of the meeting, as the case may be
- Reading of approved meeting of the members and the taking of necessary action thereon
- 4. Presentation and consideration of reports of officers, trustees, and committees
- 5. Report on the election of board members
- 6. Unfinished business
- 7. New business (or other business if properly raised)
- 8. Adjournment



ACCOUNTS BILLED
201515,854
Average Kilowatt-hour Use
(Residential per month)
20151,259
Miles of Line
20152,125.9
Consumers Per Mile
2015 77







STATEMENT OF OPERATIONS

For the Year Ending December 31, 2015

Operating Revenue	\$43,507,714
Operating Expense	
Purchased Power	\$33,144,801
Operating System	\$5,163,410
Depreciation	\$2,474,514
Taxes	\$894,107
Interest on Loans	\$1,570,256
Other Deductions	\$32,895
Total Cost of Electric Service	\$43,279,983
Operating Margins	\$227,731
Non-Operating Margins	\$35,910
G & T Capital Credits	
Other Capital Credits	\$103,762
Patronage Capital and Margins	\$2,340,367

BALANCE SHEET

For the Year Ending December 31, 2015

ASSETS
Total Utility Plant\$87,093,838
Less Depreciation\$18,092,639
Net Utility Plant\$69,001,199
,
Investment in Assoc.
Organization\$23,460,999
Cash\$3,535,475
Notes Receivable\$0
Accounts Receivable\$3,210,339
Inventory \$503,125
Expenses Paid in Advance \$198,744
Deferred Debits and
Other Assets\$7,212
Total Assets\$99,917,093
LIABILITIES
Consumer Deposits\$1,543,140
Membership and Other
Equities\$40,482,423
Long-Term Debt\$51,861,366
Notes and Accounts Payable \$3,246,643
Non-Current Liabilities\$1,984,457
Other Current Liabilities\$799,064
Total Liabilities \$99,917,093

2016 ANNUAL MEETING

Thursday, June 23



Henry County High School New Castle, KY

Registration: 4:30 p.m.

Business Meeting: 6:30 p.m.



FREE Energy-saving light bulbs for members who attend!



Featuring Relic



Caricaturist: Denny Whalen



Exhibit P Pg 10 of 17



Shelby Energy Cooperative

A Touchstone Energy Cooperative





Reliability and Efficiency: a heritage of making your power the top priority



TOP: Nick Morris, Manager of Engineering; Candi Waford, Manager of Member Services; Debra Martin, President & CEO; Mary Federle, Manager of Billing and Customer Service; Denise Hume, Manager of Accounting; and Jason Ginn, Vice President of Operations & Engineering.

ON THE COVER: Jason Ginn, Vice President of Operations & Engineering, Nick Morris, Manager of Engineering, David Graham, System Engineer, Pete Bohannon, Materials Technician, and the Shelby Energy Line Technicians.

safely and efficiently as possible.

Reliable electricity motivated farmers more than 75 years ago, when batteries, generators, or no power at all separated them from the people in town. They organized themselves into user-owned utilities so they could be part of modern American society.

Much has changed over the decades, but what will never change is Shelby Energy's mission of making your power the top priority.

This annual report gives you the basics of the past year. For an even better sense of Shelby Energy, come to the 2015 Annual Meeting for some important business, and an entertaining and fulfilling sense of community.

Fuel factor

Over the past year you've heard a lot from Shelby Energy about the effects of environmental rules, especially about the Environmental Protection Agency proposals to regulate carbon dioxide emissions from coal-fired power plants.


There's a good reason for that attention: those proposals will affect the reliability and availability of your electricity.

During the past two winters we've had extended cold spells that required Shelby Energy to use all its available sources of electricity to allow you to heat your home.

The EPA's proposed regulations make it so difficult to continue to operate coal powered plants that some of them are being shut down, even here in Kentucky, where coal provides the fuel for nearly all of our electricity.

Replacing coal with renewable fuels like solar and wind energy would be extremely expensive and difficult, and maybe even impossible. For now, natural gas is currently being used to meet nearterm needs.

Shelby Energy will continue working with cooperatives and other utilities across the state and nation to make any proposed rules as fair as possible to our community. Electric cooperative representatives in Frankfort and Washington, D.C., will continue to work with officials at all levels to protect the reliability and availability of affordable electricity.






The heritage of electric co-ops' reliable and affordable electricity in America goes back more than 75 years, shown in these photos. Top, death-defying crews built transmision lines in the fast-growth years after World War II.

Today, workers follow much stricter safety procedures. Above, workers in the 1930s hard at work installing power lines. But before that could happen, shown at the top of the next page, rural people had to learn about the new technology of electricity, and be persuaded to part with a precious \$5 deposit—a tough decision during The Great Depression. Bottom of the next page, a co-op truck and substation in the 1940s. During World War II the co-op program changed its focus to the "electro-economy," using rural electrification to increase farm productivity for the war effort. Photos: National Rural Electric Cooperative Association





24/7 safety

Shelby Energy Cooperative practices attention to safety around electricity at all times. For employees, especially line technicians regularly out in the field, strict procedures are followed. No shortcuts are allowed. Our line technicians regularly attend training and awareness workshops. For our members at home, Shelby Energy uses every means of communication to remind you how to stay safe around electricity. You'll be able to see a live demonstration of the power of electricity at the Shelby Energy annual meeting this summer, by watching one of the presentations at our electrical safety exhibit.

Save energy, save money

Shelby Energy helps you use your electricity as efficiently as possible through information and incentive programs. It's good business, making the best use of resources, and it's good for your budget as well. Contact Shelby Energy for advice on getting the best value from your energy dollar.

Community neighbor

Electricity means more than keeping your lights on. As your member-owned utility, Shelby Energy sees reliable and affordable electricity as an essential part of a strong community. Involvement in economic development, youth and scholarship programs, and other local priorities are part of what makes Shelby Energy a good neighbor in our community.



Ashley Chilton Ćhairman



Randy Stevens Vice Chairman



Roger G. Taylor Secretary/Treasurer



R. Wayne Stratton



Diana Arnold



Pat Hargadon

Annual Meeting of Members Shelby Energy Cooperative Where: Henry County High School When: June 25, 2015 Registration Time: 4:30 p.m.

The annual membership meeting of this co-op organizes to take action on the following matters:

Business Meeting Time: 6:30 p.m.

Official Business Meeting Agenda

- 1. Report on the number of members present in person or by valid proxy, in order to determine the existence of a quorum;
- 2. Reading of the notice of the meeting and proof of the due publication or mailing thereof, or the waiver or waivers of notice of the meeting, as the case may be;
- 3. Reading of unapproved minutes of the previous meeting of the members and the taking of necessary action thereon;
- 4. Presentation and consideration of reports of officers, trustees, and committees;
- 5. Report on the election of board members;
- 6. Unfinished business;
- 7. New business (or other business if properly raised), other agenda items, if any, and
- 8. Adjournment



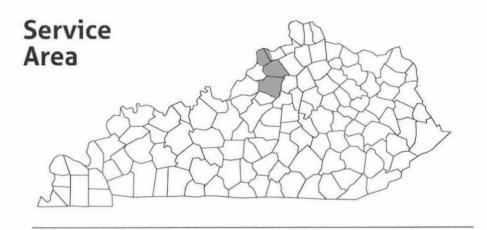
Debra J. Martin President & CEO

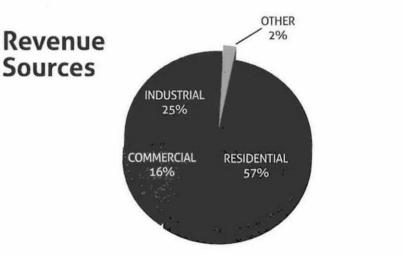


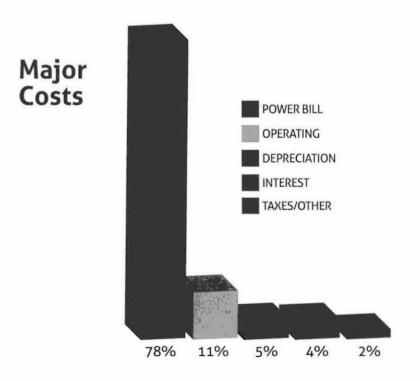
Donald Prather Attorney



ACTIVE MEMBERS
(as of December 31, 2014)
Shelby County 5,740
Henry County3,119
Trimble County2,613
Carroll County650
Jefferson County6
Spencer County 49
Anderson County 10
Franklin County 5
Owen County 80
Oldham County 80
Total 12,352
Accounts Billed
201415,726
Average Kilowatt-hour Use
(Residential per month)
20141,336
Miles of Line
20142,127.5
Consumers Per Mile
2014 7.4







Statement of Operations

For the Year Ending December 31, 2014

Operating Revenue\$45,771,621
Operating Expense
Purchased Power\$35,260,862
Operating System4,923,125
Depreciation2,332,128
Taxes808,410
Interest on Loans1,659,591
Other Deductions44,148
Total Cost of Electric Service\$45,028,264
Operating Margins\$743,357
Non-Operating Margins238,750
G & T Capital Credits2,305,926
Other Capital Credits72,480
Patronage Capital and Margins3,360,513

Balance Sheet

For the Year Ending December 31, 2014

- (0
568
364
204
345
731
0
905
768
873
738
564
534
5,785
359
303
182
049
352
564





A Touchstone Energy Cooperative




2015 ANNUAL MEETING

THURSDAY, JUNE 25

Henry County High School New Castle, KY Registration: 4:30 p.m. Business Meeting: 6:30 p.m.



Energy-saving light bulbs for members who attend!

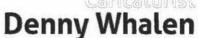


- Food
- Information booths
- Video game trailer
- Balloon artist
- Health screenings
- Music by Kentucky Blue



Balloon Artist:

Terry Kelley





USDA-RUS	BORROWER DESIGNATION	ON .	Case No. 2	016-00434
FINANCIAL AND STATISTICAL REPORT		KY0030		
A MARTIN DE TOTALE EN ANTENNA DE LA CARTE DEL CARTE DEL CARTE DE LA CARTE DE L	PERIOD ENDED.		•	· · · · · · · · · · · · · · · · · · ·
	-	08/2015		
Part A	Statement of Operati	-		
ITEM	Year-to-Date	Year-to-Date	Year-to-Date	
ু কৈছে ∙েং	Last Year.	This Year	Budget	This Month
	(a)	(b)	(c)	(d)
Operating Revenue and Patronage Capital	30,844,029	29,886,935	30,745,605	3,809,764
Power Production Expense	0		Ö	
3. Cost of Purchased Power.	24,122,301	22,862,445	23,935,557	2,865,437
1. Transmission Expense	Ó		0.	
5. Regional Market Operations Expense	0	0	0	<u> 1</u> 0
Distribution Expense - Operation	945,936	986,681	1,042,932	132,338
Distribution Expense - Maintenance	1,807,374	1,287,025	1,907,952	302,401
Consumer Accounts Expense	448,232	37.1,344	389,715	42,589
O. Customer Service and Informational Expense	304,504	325,813	338,249	39,574
10. Šales Expense	(5,661)	(53,038)	555	(9,949
11. Administrative and General Expense	724,770	725,086	851,202	98,581
12 Total Operation & Maintenance Expense (2 thru 10)	28,347,456	26,505,357	28,466,162	3,470,971
13 Depreciation and Amortization Expense	1;535,432	1,639,998	1,596,850	206,721
14 Tax Expense Property & Gross Receipts	(0)	:0-	Õ	0
15 Tax Expense - Other	34,316	37,155	36,033	4,644
16. Interest on Long-Term Debt	1,114,442	1,062,097	1,111,670	129,988
17. Interest Charged to Construction - Credit	. 0	:0	. 0	.0
18. Interest Expense - Other	6,544	16,711	3,879	149
19. Other Deductions	₁ 4,756	3,505,	2,554	544
20. Total Cost of Electric Service (11 thru 18)	31,042,946	29,264,823	31,217,148	3,813,017
21. Patronage Capital & Operating Margins (1 minus 19)	(198,917)	622,112	(47,1,543)	(3,254
22. Non Operating Margins - Interest	52,132	22,164	_ 27,516	2,938
23. Allowance for Funds Used During Construction	0	.0.	Ö	. 0
24. Income (Loss) from Equity Investments	. Ö.	,0,	Ö	.0
25. Non Operating Margins - Other	Ö	(18,616)	0	(9,709
26. Generation and Transmission Capital Credits	(44,535)	162,895	Ö	C
27. Other Capital Credits and Patronage Dividends	17,473	16,447	20,371	ĵ
28. Extraordinary Items	.0	.0	0	C
29. Patronage Capital or Margins (20 thru 27)	(173,848)	805,001	(423,656)	(10,025
Part B. Data on 1	ransmission and Dis	tribution Plant	- 	
îŢĒM.	Year-to-Date	Year-to-Date		
93. ^~	Last Year	This Year		
	(a)	(b)		
1. New Services Connected	116	110		
2. Services Retired	19	64		
3. Total Services in Place	17,116	-17,223		
4. Idle Services (Exclude Seasonals)	1,591	. 963		
5. Miles Transmission	0.00	0.00		
6. Miles Distribution - Overhead	1,894.258	1,891.831		
7. Miles Distribution : Underground	219.536	229.442	•	
8. Total Miles Energized (5+6+7)	2,113,794	2,121.273	•	

		<u> </u>	2 of 24
USDA-RUS		BORROWER DESIGNATION Witness: Debra	Martin
FINANCIAL AND STATISTICAL REPORT		KY0030 Case No. 2016-0	0434
	: :	PERIOD ENDED	
		08/2015	*
	Part C.	Balance Sheet	* ·
ASSETS AND OTHER DEBITS	·	LIABILITIES AND OTHER CREDITS	tion of the
1. Total Utility Plant in Service	85,394,270	30. Memberships	<u> </u>
2. Construction Work in Progress.	1,313,280	31. Patronage Capital	35,364,862
3. Total Utility Plant (1+2)	86,707,550	32. Operating Margins - Prior Years	711,519
4. Accum. Provision for Depreciation and Amort.	17,969,651	33. Operating Margins : Current Years	£801,454
5. Net Utility Plant (3-4)	68,737,899	34. Non-Operating Margins	, 566,298
6. Non-Utility Property (Net)	Ö	35. Other Margins and Equities	1,845,701
7. Investments in Subsidiary Companies	1,625,472	36. Total Margins & Equities (30 thru 35)	39,289,834
8. Invest: In Assoc. Org Patronage Capital,	18,840,321	37. Long-Term Debt - RUS (NET)	18,324,378
9. Invest. In Assoc. Org Other - General Funds	.0	(Payments - Unapplied)	
10 Invest, In Assoc. Org Non General Funds	676,773	38. Long-Term Debt / FEB - RUS Guaranteed	24,131,842
11: Investments in Economic Development Projects	370,035	39. Long-Term Debt - Other - RUS Guaranteed	
12. Other investments:	102,535	40. Long-Term Debt Other (Net)	4,748,307
13. Special Funds	O	41: Long-Term Debt - RUS - Econ, Devel (Net)	_ ·
14. Total Other Property & Investments (6 thru 13)	21,615,137	42. Payments Unapplied	
15; :Cash - General Funds	902,063	_43. Total Long-Term Debt (37 thru 40)	47,204,527
16. Cash - Construction Funds - Trustee	0	44. Obligations Under Capital Leases - Noncurrent	
17; Special Deposits	425	45. Accumulated Operating Provisions	1,986,250
18. Temporary Investments	0	46. Total Other Noncurrent Liabilities (44+45)	1,986,250
19. Notes Receivable (Net)		47. Notés Păyable	1,304,089
20. Accounts Receivable - Sales of Energy (Net)	3,461,896	48. Accounts Payable	3,187,478
21: Accounts Receivable - Other (Net)	288,417	49. Consumers Deposits	1,538,039
22: 'Renewable Energy Credits	0	50. Current Maturities Long-Term Debt	
23. Materials and Supplies - Electric & Other	580,268	51. Current Maturities Long-Term Debt-Economic Development	i:
24. Prepayments	102,996	.52. Current Maturities Capital Leases	Ó
25: Other Current and Accrued Assets	11,886	53. Other Current and Accrued Liabilities	744,205
26; Total Current and Accrued Assets (15 lhru 25)	5,347,952	54.; Total Current & Accrued Liabilities (47 thru 53)	6,773,81
27. Regulatory Assets	Ó	55. Regulatory Liabilities	
28. Other Deferred Debits	0	.56. Other Deferred Credits	446,56
29. Total Assets and Other Debits (5+14+26+ thru 28)	95,700,988	57. Total Liabilities and Other Credits (36+43+46+54 thru 56)	95,700,98

USDA-RUS FINANCIAL AND STATISTICAL REPORT	BORROWER DESIGNATION	KY0030	Witness: Del	
CONTROL OF THE PRODUCTION OF THE PRODUCT OF THE PRO	PERIOD ENDED			TILLEMALIM. (FF
	<u>م</u>	09/2015		<u></u>
Part A.	Statement of Operati	ons	<u> </u>	- <u></u>
ITEM	Year-to-Date	'Year-to-Date	Year-to-Date	
	Last Year	This Year	Budget	This Month
14 80 96	(a)	(b)	(c)	(d)
Operating Revenue and Patronage Capital	34,127,368	33,390,477	34,201,075	3,503,542
2 Power Production Expense	0		0	Dig Later constructed
3. Cost of Purchased Rower	26,823,204	25,497,949	26,615,551	2,635,504
Transmission Expense	0			<u>/0</u>
5. Regional Market Operations Expense	0		0	
6. Distribution Expense - Operation	1,055,248	41,102,97,0-)	1,158,652	116,289
7. Distribution Expense - Maintenance	1,926,960	1,534,925	2,147,874	
8 Consumer Accounts Expense	503,460	418,124	438,131	46,780
9. Customer Service and Informational Expense	334,569	354,484	369,027	28,671
10. Sales Expense	(19,293)	(67,621)	(8,170)	(14,583
11. Administrative and General Expense	816,302	810,256	944,157	85,170
12 Total Operation & Maintenance Expense (2 thru 10)	31,440,450	29,651,088	31,665,222	3,145,731
13 Depreciation and Amortization Expense	1,730,420	1,847,822	1,799,637	207,824
14 Tax Expense - Property & Gross Receipts	Ô		Ô	
15 Tax Expense Other	39,007	41,800	40,958	4,644
16. Interest on Long-Term Debt	1,248,952	1,184,254	1,245,622	122,157
17. Interest Charged to Construction - Credit	60	:0:	0 .	
18. Interest Expense - Other	10,097	27,300	5,736	10,589
19. Other Deductions	15,041	3,797	7,314	292
20. Total Cost of Electric Service (11 thru 18)	34,483,968	32,756,060	34,764,489	3,491,237
21. Patronage Capital & Operating Margins (1 minus 19)	(356,599)	634,417	(563,414)	.12,305
22. Non Operating Margins - Interest	54,878	25,023	28,965	2,859
23. Allowance for Funds Used During Construction	Ŏ	<u> </u>		<u></u> č
24. Income (Loss) from Equity Investments	,0	0	0	
25. Non Operating Margins - Other	"Ô	(18,616)	0	
26. Generation and Transmission Capital Credits	(44,535)	162,895	Ö	Ĭ Ĭ
27. Other Capital Credits and Patronage Dividends	45,543	49,098	53,097	32,652
28. Extraordinary Items	0	ō ō	. 0	<u> </u>
29. Patronage Capital of Margins (20 thin 27)	(300,713)	852,817	(481,352)	47,816
Part B. Data on 1	Transmission and Dis	tribution Plant	<i></i>	
ITEM	Year-to-Date	Year-to-Date		
, , ,	Last Year	This Year		
	(a)	, (b)		
1. New Services Connected	136	132		
2. Services Retired	28	64		
3. Total Services in Place	17,127	17,245		
4. Idle Services (Exclude Seasonals)	1,593	969		
5. Miles Transmission	0.00			
6. Miles Distribution - Overhead	1,892.104	1,892,179		
7. Miles Distribution - Underground	223.895	230.124		
8. Total Miles Energized (5+6+7)	2,115.999	2,122.303		

			ot 24
USDA-RUS		BURROWER DESIGNATION Witness: Debra M	artin
FINANCIAL AND STATISTICAL REPORT		KY0030 Case No. 2016-00	
		PERIOD ENDED	
	^4	09/2015	
	Part C.	Balance Sheet	
ASSETS AND OTHER DEBITS	ا ايند سي خوس ا	LIABILITIES AND OTHER CREDITS:	
1 Total Utility Plant in Service	85,663,838	30. Memberships	. 0
2. Construction Work in Progress	1,345,039	31. Patronage Capital	35,349.416
3. Total Utility Plant (1+2)	87,008,877	32. Operating Margins - Prior Years	711,519
4. Accum. Provision for Depreciation and Amort.	18,071,444	33., Operating Margins - Current Years	846,410
5. Net Utility Plant (3-4)	68,937,434	34. Non-Operating Margins	, 569, 157
6. Non-Utility Property (Net)	,0	35. Other Margins and Equities	1,853,205
7.: Investments in Subsidiary Companies	1,625,472	36. Total Margins & Equities (30 thru 35)	39,329,707
8. Invest. In Assoc. Org Patronage Capital;	18,859,141	37., Long-Term Debt - RUS (NET)	18,278,591
9. Invest, in Assoc, Org Other - General Funds	0;	(Payments - Unapplied)	0
10. Invest. In Assoc. Org Non General Funds	676,773	38. Long-Term Debt FFB - RUS Guaranteed	23,952,723
11. Investments in Economic Development Projects	361,334	39 Long-Term Debt - Other - RUS Guaranteed	<u>_</u>
12. Other Investments	102,535	40.: Long-Term Debt Other (Net)	4,748,307
13. Special Funds	0	41. Long-Term Debt - RUS - Econ. Devel. (Net)	ő
14. Total Other Property & Investments (6 thru 13)	21,625,256	42. Payments - Unapplied	Ō
15. Cash - General Funds	1,404,610	43Total Long-Term Debt (37 thru 40)	46,979,621
16. Cash - Construction Funds - Trustee	o	44. Obligations Under Capital Leases - Noncurrent	. 0
17. Special Deposits	425	45. Accumulated Operating Provisions	1,988,140
18. Temporary Investments	O	46. Total Other Noncurrent Liabilities (44+45)	1,988,140
19. Notes Receivable (Net)	.0	47. Notes Payable	2,104,176
20 Accounts Receivable - Sales of Energy (Net)	3,087,485	48. Accounts Payable	3,147,585
21. Accounts Receivable - Other (Net)	292,790	49. Consumers Deposits	1,551,005
22. Renewable Energy Credits	ô	50. Current Maturities Long-Term Debt	<u> </u>
23. Materials and Supplies - Electric & Other	579,194	51. Current Maturities Long-Term Debt-Economic Development	Ö
24, Prepayments	164,008	52. Current Maturities Capital Leases	Ó
25. Other Current and Accrued Assets	14,187	53. Other Current and Accrued Liabilities	558,455
26. Total Current and Accrued Assets (15 Jhru 25)	5,542,699	. 54. Total Current & Accrued Liabilities (47 thru 53)	7,361,221
27. Regulatory Assets	Ö	55. Regulatory Liabilities	ö
28. Other Deferred Debits	0	56. Other Deferred Credits:	446,699
29. Total Assets and Other Debits (5+14+26+ thru 28)	96,105,389	57 Total Liabilities and Other Credits (36+43+46+54 thru 56)	96,105,389

USDA-RUS	BORROWER DESIGNATION	ON "	Witness: De	bra Martin
FINANCIAL AND STATISTICAL REPORT		4 KY0030,	Case No. 2	2016-00434
	PERIOD ENDED		_	,
Para para para para para para para para		10/2015		
Part A.	Statement of Operati	ions		
IŢĔM	Year-to-Date	Year-to-Date	Year-to-Date	.
	"Last Year	This Year	Budgel	This Month
المناصل فالمناف أنتفره والمرازي في المنافع والمنافع المنافع والمنافع والمنافع والمنافع والمنافع والمنافع والمن	(a)	(b):	`,(c)	,(d),
1. Operating Revenue and Patronage Capital	37,457,039	36,480,990	37,483,302	3,090,513
2 Power Production Expense:	0	.0	0	(0:
3. Cost of Purchased Power	29,253,252	27,790,452	28,927,206	2,292,503
4: Transmission Expense	0 .	<u>i</u> 0	.Ô.	į0·
5. Regional Market Operations Expense	ŏ	0	. 0	, Ó,
6. Distribution Expense - Operation	1,172,826	(1,238,271)	1,283,024	135,301
7 Distribution Expense - Maintenance	2,047,226	1,869,764	2,389,124	334,838
8 Consumer Accounts Expense	553,712	457,508	(480,290	39,383
9. Customer Service and Informational Expense	370,692	382,265	409,645	27,781
10. Sales Expense	(23,908)	(69,579)	(11,291)	(1,959)
11. Administrative and General Expense	885,460	899,572	1,030,485	89,316
12 Total Operation & Maintenance Expense (2 thru 10)	34,259,260	32,568,252	34,508,483	2,917,164
13 Depreciation and Amortization Expense	1,929,286	2,056,033	2,006,458	208,212
14. Tax Expense - Property & Gross Receipts	Ö		Ö,	
15 Tax Expense - Other	43,698	46,444	45,883	4,644
16. Interest on Long-Term Debt	1,396,277	1,319,469	1,392,788	135,214
17. Interest Charged to Construction - Credit	0 .	. 10	D	0
18. Interest Expense Other	16,433	27,452.	8,995	.152
19. Other Deductions	15,236	3,972	7,482	175
20. Total Cost of Electric Service (11 thru 18)	37,660,190	36,021,621	37,970,089	3,265,561
21. Patronage Capital & Operating Margins (1 minus 19)	(203,151)	459,369	(486,787)	(175,048)
22. Non Operating Margins - Interest	58,280	29,065	30,760	4,042
23. Allowance for Funds Used During Construction	. 0	Ö	Ö	0:
24. Income (Loss) from Equity Investments	0	0	Ö	0
25. Non Operating Margins - Other		(18,616)	. 0 .	0
26. Generation and Transmission Capital Credits	(44,535)	162,895	0	Ö
27: Other Capital Credits and Patronage Dividends	45,543	49,099	53,097	
28. Extraordinary Items	0	0	Ō	Ö.
29. Patronage Capital or Margins (20 thru 27)	(143,863)	681,811	(402,930)	(171,006)
Part B, Data on 1	ransmission and Dis	tribution Plant		
ITEM	Year-to-Date	Year-to-Date		
•	Last Year	This Year		
and the second s	(a)	(b)		
1. New Services Connected	164	159		
2. Services Relired	32	J64		
3. Total Services in Place	17,151	17,272		
4. idle Services (Exclude Seasonals)	1,598	972	V.	-
5. Miles Transmission	0.00	. 0.00	•	
6. Miles Distribution - Overhead	1,892,354	1,893.370		•
7. Miles Distribution - Underground	227.261	230.556		
8. Total Miles Energized (5+6+7)	2,119.615	2,123,926		
	•			
	<u> </u>	<u> </u>	<u> </u>	

<u> </u>			01.24
USDA-RUS	-	BORROWER DESIGNATION Witness: Debra	Martin -
FINANCIAL AND STATISTICAL REPORT		KY0030, Case No. 2016-	00434
		PERIOD ENDED	
<u> </u>	<u> </u>	10/2015	<u> </u>
entre en	Part C.	Balance Sheet	
ASSETS AND OTHER DEBITS		LIABILITIES AND OTHER CREDITS	
1. Total Utility Plant in Service	85,823,377	30. Memberships	:(
2. Construction Work in Progress	1,279,530	31. Patronage Capital	34,872,65
3. Total Utility Plant (1+2)	87,102,907	32. Operating Margins - Prior Years	711,51
4. Accum, Provision for Depreciation and Amort.	18,151,066	33. Operating Margins - Current Years	671,36
5 ;Net Utility Plant (3-4)	68,95 <u>1,841</u>	34. Non-Operating Margins	573,19
6, Non-Utility Property (Net)	,0	35. Other Margins and Equities	1,988,76
7. Investments in Subsidiary Companies	1,625,472	36. Total Margins & Equities (30 thru 35)	38,817,498
8. Invest. In Assoc. Org Patronage Capital	18,859,141	37. Long-Term Debt_RUS (NET)	18,234,40
9. Invest: In Assoc. Org Other - General Funds	. 0	(Payments - Unapplied)	
10. Invest in Assoc. Org Non General Funds	676,773	38. Long-Term Debt FFB - RUS Guaranteed	29,252,72
11. Investments in Economic Development Projects	352,615	39. Long-Term Debt - Other - RUS Guaranteed	(
12. Other Investments	102,535	40. Long-Term Debt Other (Net)	4,748,30
13. Special Funds	0	41. Long-Term Debt - RUS - Econ. Devel. (Net)	
14. Total Other Property & Investments (6 thru 13)	21,616,536	42. Payments - Unapplied	
15. ,Cash - General Funds	1,993,143	43. Total Long-Term Debt (37 thru 40)	52,235,43
16. Cash - Construction Funds - Trustee	0	44. Obligations Under Capital Leases - Noncurrent	
17. Special Deposits	425	45. Accumulated Operating Provisions	1,990,56
18. Temporary Investments.	2,363,104	46. Total Other Noncurrent Liabilities (44+45)	1,990,56
19. Notes Receivable (Net)	0	47. Notes Payable	ļ
20 Accounts Receivable - Sales of Energy (Net)	2,541,104	48. Accounts Payable	2,964,11
21. Accounts Receivable - Other (Net)	300,160	. 49 Consumers Deposits	1,547,42
22: Renewable Energy Credits	. 0	50. Current Maturities Long-Term Debt	
23. Materials and Supplies - Electric & Other:	53 <u>1,</u> 996	51. Current Maturilles Long-Term Debt-Economic Development	· <u> </u>
24. Prepayments	163,773	52. Current Maturilles Capital Leases	•
25: Other Current and Accrued Assets	2,532	53. Other Current and Accrued Liabilities	452,99
26. Total Current and Accrued Assets (15 thru 25)	7,896,238	.54. "Total Current & Accrued Liabilities (47 thru 53)	4,964,53
27: Regulatory Assets	ő	55. Regulatory Liabilities	
28. Other Deferred Debits	ő	56. Other Deferred Credits	456,580
29. Total Assets and Other Debits (5+14+26+ thru 28)	98,464,616	57. Total Liabilities and Other Credits (36+43+46+54 thru 56)	98,464,616

USDA-RUS	BORROWER DESIGNATIO	ON	Witness: De	ebra Martin	
FINANCIAL AND STATISTICAL REPORT		KY0030	Case No. 2016-00434		
HINDING CINE STURISTING INC. NO.	PERIOD ENDED	1110,000,	- : : : : : : : : : : : : : : : : : : :	1,51	
	4;	11/2015			
to the second se	2000 - 20				
	Statement of Operati		and the contract of the contra		
ITEM	Year-to-Date	Year-to-Date	Year-to-Date	Territor de la Colo	
	Last Year	This Year (b)	Budget	This Month	
	(a)		(c)	(d)	
Operating Revenue and Patronage Capital	41,584,307	39,815,772	41,097,953	3,334,782	
2 Power Production Expense		0	. ,0,	<u>,0</u>	
3: Cost of Purchased Power	32,185,325	30 354,432	31,683,099	2,563,980	
Transmission Expense	0		.0,	.0.	
Regional Market Operations Expense			0		
Distribution Expense - Operation	1,308,240	1,37,4,030	1,434,086	135,759	
Distribution Expense - Maintenance	1,988,231	2,151,566	2,499;792	281,803	
Consumer Accounts Expense	603,783	497,788	<u>₹</u> 523,856	40,281	
Customer Service and Informational Expense	403,753	423,672	445,104	41,407	
0. Sales Expense	(42,335)	(67,888)	(24,565)	1,692	
1.1. Administrative and General Expense	970,973	976,823	1,097,736	77,251	
2 Total Operation & Maintenance Expense (2 thru 11)	37,417,97,1	35,710,424	37,659,108	3,142,172	
Depreciation and Amortization Expense	2,129,510	2,265,033	2,214,691	209,000	
4 Tax Expense - Property & Gross Receipts	0	. 0	ő		
Tax Expense - Other	48,389	51,089	50,808	4,644	
16. Interest on Long-Term Debt	1,525,150	1,435,586	1,521,488	116,118	
7. Interest Charged to Construction - Credit		0.	0	0	
18: Interest Expense - Other	16,569	27,591	9,144	140	
9. Other Deductions .	15,188	4,416	7,476	444	
20. Total Cost of Electric Service (12 thru 19)	41,152,777	39,494,139:	41,462,715	3,472,518	
21. Patronage Capital & Operating Margins (1 minus 20)	431,530	321,633	(364,762)	(137,736	
22. Non Operating Margins - Interest	60,990	32,199	32,190	3,134	
23. Allowance for Funds Used During Construction	. 0	0	a	0	
24: Income (Loss) from Equity Investments	0	<u> </u>	70	Ö	
25. Non Operating Margins - Other	0	(18,616)	۲,0	0	
26. Generation and Transmission Capital Credits.	(44,535)	162,895	0		
27. Other Capital Credits and Patronage Dividends	45,543	49,099	53,097	·	
28. Extraordinary Items	0		0 0	- 	
29. Patronage Capital or Margins (21 thru 28)	493,528	547,210	(279,475)	(134,602	
			(219,410)[(154,002	
	Fransmission and Dist Year-to-Date		_		
ITEM	Last Year	Year-to-Date This Year			
	(a)	(b)			
. New Services Connected	176	184			
Services Retired	32	. ,67			
B. Total Services in Place	17,163	17,294		5	
Idle Services (Exclude Seasonals)	1,385				
Miles Transmission	0.00	997			
Miles Distribution - Overhead ,		1.893.794			
	1,892.851	1,893.794 230.822			
7 Miles Distribution - Distribution		シネロ おつづま	**		
7. Miles Distribution - Underground 3. Total Miles Energized (5+6+7)	2,120.376	2,124.616			

en e		Pg 8 c	of 24
USDA-RUS		BORROWER DESIGNATION Witness: Debra Ma	artin
FINANCIAL AND STATISTICAL REPORT		KY0030 Case No. 2016-00	434
· · · · · · · · · · · · · · · · · · ·		PERIOD ENDED	
		11/2015	* *
	Part C.	Balance Sheet	
ASSETS AND OTHER DEBITS	F 2 52 2 4	LIABILITIES AND OTHER CREDITS	
1. Total Utility Plant in Service	86,141,379	30. Memberships	
2:: Construction Work in Progress	900,073	31. Patronage Capital	34,864,984
3. Total Utility Plant (1+2)	87,041,452	32. Operating Margins - Prior Years	711,519
4 Accum. Provision for Depreciation and Amort:	18,258,935	33. Operating Margins - Current Years	533,62
5. Net Utility Plant (3-4)	68,782,517	34. Non-Operating Margins	576,333
6. Non-Utility Property (Net)	Ō	_ 35. Other Margins and Equities	1,992,472
7. Investments in Subsidiary Companies	1,625,472	36. Total Margins & Equities (30 thru 35)	38,678,93
8. Invest, in Assoc Org Patronage Capital	18,859,141	37. Long-Term Debt - RUS (NET)	18,178,050
9. Invest In Assoc Org. Other - General Funds	.0	(Payments - Unapplied)	. 30
10. Invest, in Assoc. Org Non-General Funds	676,773	38., Long-Term Debt - FFB - RUS Guaranteed	29,252,723
11. Investments in Economic Development Projects	343,895	39. Long-Term Debt - Other - RUS Guaranteed) ر
12. Other Investments	102,535	40. Long-Term Debt Other (Net)	4,645,145
13. Special Funds	'O	41. Long-Term Debt - RUS - Econ. Devel (Net)	(
14. Total Other Property & Investments (6 thru 13)	21,607,816	42. Payments - Unapplied	(
15. Cash - General Funds	2,028,616	43. Total Long-Term Debt (37 Ihru 40)	52,075,918
16. Cash - Construction Funds - Trustee	0	44. Obligations Under Capital Leases - Noncurrent),
17. Special Deposits	425	45. Accumulated Operating Provisions	1,993,33
18. 'Temporary Investments'	1,807,413	46. Total Other Noncurrent Liabilities (44+45)	1,993,330
19. Notes Receivable (Net)	Ö	47 Notes Payable	į
20 Accounts Receivable - Sales of Energy (Net)	2,772,454	48. Accounts Payable	2,920,81
21. Accounts Receivable - Other (Net)	378,867	49. Consumers Deposits	1,541,480
22. Renéwable Energy Credits	o	50. Current Maturities Long-Term Debt	
23. Materials and Supplies - Electric & Other	463,172	51. Current Maturities Long-Term Debt-Economic Development.	
24. Prepayments	216,988	52. Current Maturities Capital Leases	. (
25. Other Current and Accrued Assets.	<u></u> , 4,834	53. Other Current and Accrued Liabilities,	371,97
26. Total Current and Accrued Assets (15 thru 25)	7,672,768	54. Total Current & Accrued Liabilities (47 thru 53)	4,834,26
27. Regulatory Assets	Ő	55. Regulatory Liabilities	
28. Other Deferred Debits	o o	56. Other Deferred Credits	480,65
29. Total Assets and Other Debits (5+14+26+ thru 28)	98,063,101	57. Total Liabilities and Other Credits (36+43+46+54 thru 56)	98,063,10

USDA-RUS	BORROWER DESIGNATION	ON TO STATE OF THE	Witness: Debra Martin		
FINANCIAL AND STATISTICAL REPORT		KY0030	Case No. 2016-00434-		
	PERIOD ENDED				
AND DEFENSE LINES OF THE STATE		12/2015			
Part A.	Statement of Operati	ons)			
ITEM	Year-to-Date	Year-to-Date	Year-to-Date	7 125 1 2 1 1 2 4	
	Last Year	This Year	Budget	This Month	
the state of the s	(a)	/(b)	(c)	(d).	
Operating Revenue and Patronage Capital	45,771,621	43,507,714	45,298,634	3,691,942	
2 Power Production Expense	0,	0	0	(0)	
3. Cost of Purchased Power	35,260,862	33,144,801	34,939,924	2,790,369	
4. Transmission Expense	0	.O.	0	0	
5. Regional Market Operations Expense	0	Ō	0,	0	
6: Distribution Expense - Operation	1,411,500	1,507,071	1,545,731	133,041	
7 Distribution Expense - Maintenance	2,108,820	2,618,855	2,622,243	467,289	
8 Consumer Accounts Expense	658,156	420,839	570,153	(76,949)	
9: Customer Service and Informational Expense:	437,118	450,669	∴482,268	26,998	
10. Sales Expense	(41,634)	(66,722)	(22,738)	1,166	
11. Administrative and General Expense	1,104,495	1,073,309	1,182,481	96,486	
12 Total Operation & Maintenance Expense (2 thru 11)	40,939,317	39,148,822	41,320,062	3,438,399	
13 Depreciation and Amortization Expense	2,332,129	2,474,514	2,425,413	209,481	
14 Tax Expense - Property & Gross Receipts		ő	Ö,	}0	
15 Tax Expense - Other	53,080	53,496	55,733	2,408	
16. Interest on Long-Term Debt	1,659,591	1,570,256	1,655,216	134,670	
17. Interest Charged to Construction. Credit	0.	0		0	
18. Interest Expense Other	28,933	28,644	15,416	1,052	
19. Other Deductions	15,215	4,251	7,500	(165)	
20. Total Cost of Electric Service (12 thru 19)	45,028,264	43,279,983	45,479,340	3,785,844	
21. Patronage Capital & Operating Margins (1 minus 20)	743,357	227,731	180,706	93,902	
22. Non Operating Margins - Interest	64,419	35,909	34,000	3,711	
23. Allowance for Funds Used During Construction.	10	0	0	. 0	
24. Income (Loss) from Equity Investments	167,975	35,101	2,000	35,101	
25. Non Operating Margins Other	6,356	(3,501)	0	15,116	
26. Generation and Transmission Capital Credits	2,305,926	1,972,964	ő	1,810,069	
27. Other Capital Credits and Ratronage Dividends	72,480	72,162	84,500	23,063	
28. Extraordinary Items		Ô	0	Ö	
29. Patronage Capital or Margins (21 thru 28)	3,360,513	2,340,367	60,206	1,793,157	
The second secon	ransmission and Dis		<u> </u>	2	
'iTEM'	Year-to-Date	Year-to-Date		<u> </u>	
1	Last Year	This Year			
and the second substitution of the second se	(a)	(b)	r		
1. New Services Connected	193	211			
2. Services Retired	35	₆ 69			
3. Total Services in Place					
4. Idle Services (Exclude Seasonals).	1,726	991		•	
5. Miles Transmission	0.00	0.00			
6. Miles Distribution - Overhead	1,892.535	1,894.472			
7. Miles Distribution - Underground	228.037	231,456			
8. Total Miles Energized (5+6+7)	2,120.572	2,125.928	•		

to the first garden and the first terms of the firs			10 of 24
USDARUS		BORROWER DESIGNATION Witness: Debra	
FINANCIAL AND STATISTICAL REPORT	1, 4	KY0030 Case No. 201	6-00434
	£	PERIOD ENDED	
the significant of the property of the second of the secon	1) <u>1941 ja 1/g s. ma</u>	12/2015	* = = <u> </u>
in the first of the specific of the second o	Part C.	Balance Sheet:	_=
ASSETS AND OTHER DEBITS	* *	LIABILITIES AND OTHER CREDITS	Employees
1. Total Utility Plant in Service 86	3,212,218	30., Memberships	Ŏ
2. Construction Work in Progress	881,620	31Patronage Capital	34,863,620
3: Total Utility Plant (1+2) 87	7,093,838	32. Operating Margins Prior Years	713,716
4. Accum: Provision for Depreciation and Amort: 18	3,092,639	33. Operating Margins - Current Years	2,270,660
5. Net Utility Plant (3-4) 65	9,001,199	34. Non-Operating Margins	630,261
6: Non-Utility Property (Net)	0	35., Other Margins and Equities	2,004,166
7: Investments in Subsidiary Companies	1,660,573	36. Total Margins & Equities (30 thru 35)	40,482,423
8. Invest in Assoc Org Patronage Capital 20	0,668,547	37. Long-Term Debt - RUS (NET)	18,143,913
9. Invest in Assoc Org - Other - General Funds	0	(Payments Unapplied)	Ő
10. Invest in Assoc Org. Non General Funds	676,773	38., Long-Term Debt: FFB - RUS Guaranteed	29,072,308
11. \Investments in Economic Development Projects	335,157	39. Long-Term Debt - Other RUS Guaranteed	0
12. Other Investments	119,949	40. Long-Term Debt Other (Net)	4,645,145
13. Special Funds	0	41: Long-Term Debt - RUS - Econ, Devel (Net)	
14. Total Other Property & Investments (6 thru 13)	3,460,999	42.: Payments Unapplied	ő
15. Cash General Funds	1,494,797	43. Total Long-Term Debt (37 thru 40)	51,861,366
16: Cash Construction Funds - Trustee	0	44., Obligations Under Capital Leases - Noncurrent	0
17: Special Deposits	425	45. Accumulated Operating Provisions	1,984,457
18. Temporary Investments	040,253	46. Total Other Noncurrent Liabilities (44+45)	1,984,457
19. Notes Receivable (Net)	,	47: Notes Payable	. 0
20 Accounts Receivable - Sales of Energy (Net)	3,154,426	48. Accounts Payable	3,246,643
21. Accounts Receivable - Other (Net)	§55,913	49. Consumers Deposits	1,543,140
22. Renewable Energy Credits	Ŏ,	50. Current Maturities Long-Term Debt	٥
23. Materials and Supplies - Éléctric & Olher	503,125	51. Current Maturities Long-Term Debt-Economic Development.	0
24. Prepayments:	198,744	52.: Current Maturities Capital Leases	0
25. Other Current and Accrued Assets.	7,212	53. Other Current and Accrued Liabilities	314,717
26. Total Current and Accrued Assets (15 thru 25)	,454,895	54. Total Current & Accrued Liabilities (47, thru 53)	5,104,500
27: Regulatory Assets	. 0	The Total Carlo Service Servic	0
28. Other Deferred Debits	0	56. Other Deferred Credits	484,347
29. Total Assets and Other Debits (5+14+26+ thru 28) 98	9,917,093	57 Total Liabilities and Other Credits (36+43+46+54 thru 56)	99,917,093

.

USDA-RUS	BORROWER DESIGNATION	Ņ	Witness: D	ebra Martin
FINANCIAL AND STATISTICAL REPORT	•	KY0030	Case No.	2016-00434
	PERIOD ENDED		न ⊹हें ना पींत-	Ave a Carper of the
		01/2016		
The second secon	<u>ellage e e e e e e e e e e e e e e e e e e </u>		ng <u>u</u> sa <u>na sa ng milita</u> Mga na ang mga galaga	
	Statement of Operati		Year-to-Date:	र का उसर विकास
ITEM	Year-to-Date Last Year	Year-to-Date This Year	Budget	This Month
	(a)	(b) ((c)	;(Ď)
Operating Revenue and Patronage Capital	4,689,140	4,710,438	4,797,773	4,710,438
Rower Production Expense	0	0.	0.	17,1,0,100
Cost of Purchased Power	3,391,443	3,458,468	3,490,868	3,458,46
Transmission Expense	0	3,430,408	01	_ 3,436,46
Regional Market Operations Expense	3 3	70		
Distribution Expense Operation	130,884	159,098	135,245	159,09
Distribution Expense Maintenance	96,426	224,582	293,871	The said state of the said state of
Consumer Accounts Expense	1		1 124 12 14 15	224,58 66,43
	61,286	66,436	59,776	2 2 3 3 3
a S 4x5,95° 950	42,297	54,080	44,853	54,08
	(12,789)	2,551	(13,274)	2,55
1. Administrative and General Expense	85,522	64,824	81,630	64,824
2 Total Operation & Maintenance Expense (2 thru 11)	3,795,068	4,030,040	4,092,968	4,030,04
3. Depreciation and Amortization Expense	203,453	477,570	213,578	477,57
4 Tax Expense - Property & Gross Receipts	ĵo.		0	in the second se
5 Tax Expense - Other	4,644	4,681	4,681	4,68
6. Interest on Long-Term Debt	140,741	133,371	149,193	133;37
7. Interest Charged to Construction - Credit	,0	0	<u>, </u>	<u> </u>
8. Interest Expense - Other	149	473	149	47
9. Other Deductions	910	256	1,777	_ , 25
0. Total Cost of Electric Service (12 thru 19)	4,144,965	4,646,392	4,462,346	4,646,39
1. Patronage Capital & Operating Margins (1 minus 20)	544,175	64,046	335,427	64,04
2. Non Operating Margins - Interest	:3,312	3,630	\$3,136	3,63
3. Allowance for Funds Used During Construction .		0.	. 0	
4. Income (Loss) from Equity Investments	0	o l		en e
5. Non Operating Margins - Other	,300	(331)	.0	(33
6: Generation and Transmission Capital Credits	0	Õ		· John William
7. Other Capital Credits and Patronage Dividends	15,344	Ö	10,632	
8. Extraordinary Items	. 0	Ö	_ 0,	: أنه على يوريان - يراميد
9. Patronage Capital or Margins (21 thru 28)	563,131°	67,345	349,195	67,34
Part B. Data on	Transmission and Dis	tribution Plant		
ITEM	Year-to-Date	Year-to-Date		
•	Last Year (a)	This Year (b)	,	
New Services Connected	16	(0).		
Services Retired	4	in	•	4
3. Total Services in Place	17,189	17,334		
idle Services (Exclude Seasonals)	1,781	1,342		
Miles Transmission	0.00	0.00		
Miles Distribution - Overhead	1,894.217	1,895.396		
Miles Distribution - Underground	228,253	231.611	_	
B. Total Miles Energized (5+6+7):		2,127.007	-	
- Listallantes mueidizen (s.n.t.)	2,122,470	4,14/100/		

USDA-RUS	No. of a contract	BORROWER DESIGNATION	12 of 24
	. ا	Witness: Deb	
FINANCIAL AND STATISTICAL REPOR	iT .	KY0030, Case No. 20	16-00434
,	-	treate that the control of	
the state of the s	· es (o o o o o o o o o o o o o o o o o o	01/2016	, - ,:
	Part C.	Balance Sheet	
ASSETS AND OTHER DEBITS		LIABILITIES AND OTHER CREDITS	
1. Total Utility Plant in Service	86,436,736	30. Memberships	
2. Construction Work in Progress	951,861	31., Patronage Capital,	37,133,762
3. Total Utility Plant (1+2)	87,388,597	32. Operating Margins - Prior Years	788,584
4. Accum. Provision for Depreciation and Amort.	18,432,761	33. Operating Margins - Current Years	61,492
5. Net Utility Plant (3-4)	68,955,837	34 Non-Operating Margins	₹ 559,048
6. Non-Utility Property (Net)	Ö	35. Other Margins and Equities	2,009,958
7. Investments in Subsidiary Companies	1,660,573	36. Total Margins & Equities (30 thru 35)	40,552,845
8. Invest, in Assoc. Org. Patronage Capital	20,668,547	37. Long-Term Debt - RUS (NET)	18,095,823
9. Invest In Assoc Org. Other General Funds	0	(Payments Unapplied)	
10. Invest in Assoc Org. Non General Funds	676,773	38. Long-Term Debt FFB RUS Guaranteed	29,072,308
11. Investments in Economic Development Projects	244,397	39. Long-Term Debt - Other - RUS Guaranteed	C
12. Other Investments	119,949	40. Long-Term Debt Other (Net)	4,645,145
13. Special Funds	ĵ.	41. Long-Term Debt - RUS - Econ. Devel. (Net).	
14. Total Other Property & Investments (6 thru 13)	23,370,239	.42. Payments Unapplied	,
15: Cash - General Funds	1,431,908	,43. Total Long-Term Debt (37 thru 40)	51,813,276
16. Cash Construction Funds Trustee.	÷ 0	44. Obligations Under Capital Leases - Noncurrent	C
17. Special Deposits	425	45. Accumulated Operating Provisions	1,986,478
18. Temporary Investments	1,792,772	46. Total Other Noncurrent Liabilities (44+45)	1,986,478
19. Notes Receivable (Net)		47. Notes Payable	
20. Accounts Receivable - Sales of Energy (Net)	4,401,510	48. Accounts Payable	3,841,857
21. Accounts Receivable - Other (Net)	51,364	. 49. Consumers Deposits	1,541,794
22. Renewable Energy Credits	0	50. Current Maturities Long-Term Debt	. 0
23. Materials and Supplies - Electric & Other	532,345	51. Current Maturities Long Term Debt-Economic Development	<u> </u>
24. Rrepayments	, 227,979	52., Current Maturities Capital Leases	
25. Other Current and Accrued Assets	9,585	53. Other Current and Accrued Liabilities	. 555,183
26. Total Current and Accrued Assets (15 thru 25)	8,447,888	54: Total Current & Accrued Liabilities (47 thru 53)	5,938,833
27. Regulatory Assets	ő	\$55. Regulatory Liabilities	
28. Other Deferred Debits	0	.56. Other Deferred Credits	482,532
29. Total Assets and Other Debits (5+14+26+ thru 28)	100,773,964	57. Total Liabilities and Other Credits (36+43+46+54 thru 56).	100,773,964

ITEM 1. Operating Revenue and Patronage Capital		PERIOD ENDED	02/2016	Case No.	2016-00434
	,	<u> </u>	02/2016		
	Part A. S	sining and a second			**
	- untrago	tatement of Cineral		· · · · · · · · · · · · · · · · · · ·	
		Year-to Date	Year-to-Date	Year-to-Date	
1. Operating Revenue and Patronage Capita		Last Year	This Year	Budget	This Month
1. Operating Revenue and Patronage Capita		(a)	(b) i	(c)	(d).
	ali	9,207,830	8,685,811	9,421,148	3,975,373
2. Power Production Expense	-	0		0	0
3. Cost of Purchased Power	,	6,835,245	6,524,378	7,035,630	3,065,910
4. Transmission Expense		0	0	Ő,	0
5. Regional Market Operations Expense	Ą	0 :	0	0:	0
6. Distribution Expense - Operation:		279,654	317,315	289,230	158,216
7: Distribution Expense - Maintenance		179,214	421,536	:409,066	196,954
8 Consumer Accounts Expense		108,483	138,815	127,848	72,379
9: Customer Service and Informational Expe	nse į	/81,932	92,570	86,685	38,490
10. Sales Expense		(9,695)	2,665	(11,988)	114
11. Administrative and General Expense		166,799	132,890	170,729	68,066
12 Total Operation & Maintenance Expense	(2 thru 11)	7,641,633	7,630,169	8,107,201	3,600,130
13 Depreciation and Amortization Expense		407,133	446,391	427,392	(31,179)
14 Tax Expense - Property & Gross Receipts	1	0	0.	Ó	ĵo l
15. Tax Expense - Other		9,289	9,362	9,362	4,681
16. Interest on Long-Term Debt	- 7 - -	267,303	265,737	284,149	132,365
17. Interest Charged to Construction - Credit	· ·	0	0.	0	(0)
18. Interest Expense - Other		277	911	277	.437
19. Other Deductions:		1,260	1,317	2,595	1,060
20. Total Cost of Electric Service (12 thru 19)		8,326,894	8,353,886	8,830,975	3,707,495
21. Patronage Capital & Operating Margins (minus 20)	880,936	331,925	590,173	267,879
22. Non Operating Margins - Interest		6,039	6,594	5,718	2,964
23" Allowance for Funds Used During Constru	iction_	Ĭ, ", " (Ĭ	0	Ŏ, ,	. 0
24. Income (Loss) from Equity Investments	· · · · · · · · · · · · · · · · · · ·	0	0	0	- 0
25. Non Operating Margins - Other		300	1,365	ő.	1,696
26. Generation and Transmission Capital Cre	dits	_ {0}	0	.0.	Ö
27. Other Capital Credits and Patronage Divid	fends	16,444	1,101	11,394	1,101.
28. Extraordinary Items			Ō	0	. 0
29. Patronage Capital or Margins (21 thru 28)	<u> </u>	903,719	340,984	**607,285	273,640
- 1 - 1 - 1 - 1 - 1 - 1 - 1 - 1 - 1 - 1	art B. Data on Tra	insmission and Dis	tribution Plant	en o gill geometri	· · · · · · · · · · · · · · · · · · ·
ITEM	-	Year-to-Date	Year-to-Date	a birak i - i-	
		Läst Year	This Year		
4 along 8 14 44 1		(a),	(b)		
1. New Services Connected		13	;' 22		
2. Services Retired		12	<u>Ö</u>		
3. Total Services in Place	<u> </u>	17,190	17,341		
4: Idle Services (Exclude Seasonals)		1,417	989		
5 Miles Transmission	<u>-</u>	0.00	0.00		
6. Miles Distribution - Overhead		1,892,886	1,895,593		
7. Miles Distribution - Underground		228.533	231.726		
8. Total Miles Energized (5+6+7)	, 	2,121,419	2,127.319	16	I
*					

USDA-RUS	,	BORROWER DESIGNATION : Witness: Debra	Martin
FINANCIAL AND STATISTICAL REPORT	Ė.	κῆούος Case No. 2016-	
	`;	PERIOD ENDED	w / w
		02/2016	
water and the angle of the angl	Part C.	Balance Sheet	
ASSETS AND OTHER DEBITS		LIABILITIES AND OTHER CREDITS	
Total Utility Plant in Service	86,541,227	30. Memberships	Ö
2. Construction Work in Progress	1,207,703	31., Patronage Capital	37,117,530
3. Total Utility Plant (1+2)	87,748,930	32. Operating Margins - Prior Years	790,544
4. Accum, Provision for Depreciation and Amort.	18 147 166	F 1 ** P 3	328,512
5, Net Utility Plant (3-4)	69,601,764	34. Non-Operating Margins	563,708
6. Non-Utility Property (Net)	õ	and the supplier of the suppli	2,020,376
7: Investments in Subsidiary Companies	1,660,573	36. Total Margins & Equities (30 thru 35)	40,820,671
8. Iñvest In Assoc, Org. Patronage Capital	20,668,547	37. Long Term Debl - RUS (NET)	18,051,027
9. Investaln Assoc Org. Other General Funds	0	(Payments Unapplied)	
10. Invest in Assoc Org Non General Funds	676,773	THE STATE OF THE S	29,072,308
11. Investments in Economic Development Projects	236,290		
12: Other Investments	119,949	40. Long-Term Debt Other (Net)	4,549,103
13) Special Funds	Ó	.41., Long-Term Debt - RUS - Econ. Devel. (Net)	Ō
14. Total Other Property & Investments (6 thru 13)	23,362,132	42. Payments Unapplied	Ċ
15. Cash General Funds	1,944,764	43. Total Long Term Debt (37 thru 40)	51,672,438
16 Cash Construction Funds Trustee	. 0	44. Obligations Under Capital Leases - Noncurrent	
17: Special Déposits	425	45. Accumulated Operating Provisions	1,988,541
18, Temporary Investments	917,587	46. Total Other Noncurrent Liabilities (44+45)	1,988,541
19. Notës Receivable (Net)	0	.47: Notes Payable	(
20, Accounts Receivable - Sales of Energy (Net)	3,995;267	.48. Accounts Payable.	3,485,487
21: Accounts Receivable - Other (Net)	75,166	49. Consumers Deposits	1,534,354
22. Renewable Energy Credits	Ŏ	50. Current Maturities Long-Term Debt	<u> </u>
23. Materials and Supplies - Electric & Other	525,312	51. Current Maturities Long-Term Debt-Economic Development	ine or
24. Prepayments	207,403	52. Current Maturities Capital Leases	
25: Other Current and Accrued Assets	11,809	53. Other Current and Accrued Liabilities	658,549
26. Total Current and Accrued Assets (15 thru 25)	7,677,733	54. Total Current & Accrued Liabilities (47 thru 53)	5,678,389
27. Regulatory Assets	Ö	55. Regulatory Liabilities	C
28. Other Deferred Debits	Ď	56. Other Deferred Credits	481,589
29: Total Assets and Other Debits (5+14+26+1hru 28)	100,641,629	57 Total Liabilities and Other Credits (36+43+46+54 thru 56)	100,641,629

USDA-RUS	BORROWER DESIGNATION	DN	Witness: D	ebra Martin
FINANCIAL AND STATISTICAL REPORT		KY0030		2016-00434
	PERIOD ENDED			* ** - * * * * * * * * * * * * * * * *
		e sele aces		1.
	? 3-	03/2016		1
Part A	Statement of Operati	ions		
ITEM	Year-to-Date	Year-to-Date	Year-to-Date	1
	Last Year	This Year	Budget	This Month
· · · · · · · · · · · · · · · · · · ·	(à)	(б)	(č)	(d)
1. Operating Revenue and Patronage Capital	13,087,649	12,288,423	13,390,539	3,602,612
2 Power Production Expense	o ,	Ō	Ö	
3: Cost of Purchased Power	9,634,540	8,948,387	9,916,990	2,424,009
4. Transmission Expense	O	Ö,	D:	Ö
5. Regional Market Operations Expense	, 0	0.	0	.
6. Distribution Expense Operation	408,342	472,704	438,810	155,389
7 Distribution Expense - Maintenance	276,821	613,601	531,185	192,064
8 Consumer Accounts Expense	156,588	198,263	184,215	59,448
9 Customer Service and Informational Expense	120,188	123,006	131,240	30,435
10. Sales Expense	(15,113)	3,807	(16,954)	1,142
11. Administrative and General Expense	242,806	206,488	249,806	73,598
12 Total Operation & Maintenance Expense (2 thru 11)	10,824,172	10,566,255	11,435,292	2,935,086
13 Depreciation and Amortization Expense	611;202	669,934	.641,615	223,543
14 Tax Expense - Property & Gross Receipts	0 /	009,534	.041,019 6°	223,343
	1			
15 Tax Expense - Other	13,933 (395,356	14,043	14,043	4,681
16. Interest on Long-Term Debt	12 "manaha bar"75	373,848	418,881	108,111
17. Interest Charged to Construction - Credit	, 0 , 0 , 0 , 0 , 0 , 0 , 0 , 0 , 0 , 0	. 0	0'	
18. Interest Expense Other	9,078	11,381	6,916.	470
19. Other Deductions	1,865	2,349	3,952	1,033
20. Total Cost of Electric Service (12 thru 19)	11,855,605	11,627,809	12,520,699	3,273,923
21. Patronage Capital & Operating Margins (1 minus 20)	1,232,043	660,614	_869,840	328,689
22. Non Operating Margins - Interest	9,226	10,033	8,736	3,439
23 Allowance for Funds Used During Construction		0	0	.0:
24. Income (Loss) from Equity investments	.0	. O	Ö	0.
25 Non Operating Margins - Other	(1,989)	1,365.	0	;O.
26. Generation and Transmission Capital Credits	, i i i i i i i i i i i i i i i i i i i	(0		
27 Other Capital Credits and Patronage Dividends	116,445	6,584	11;395	5,483
28. Extraordinary Items			ò	
29. Patronage Capital or Margins (21 thru 28)	1,255,726	678 596 ·	889,971	337,611 [§]
Part B. Data on I	ransmission and Dis	tribution Plant		
TEM	Year-to-Date	Year-to-Date	·	
	≟ast.Year	This Year		
the state of the s	(a) a	(b) ,		
1. New Services Connected	42	36	<i>\$</i>	
2. Services Retired >	22	13		
3. Total Services in Place	17,197	17,342	¢	٠
4. Idle Services (Exclude Seasonals)	1,337	858		
5. Miles Transmission	0.00	ō.oo		
6: Miles Distribution - Overhead	1,892,280	1,893,492		
7. Miles Distribution - Underground	228.660	232.022		
83 Total Miles Energized (5+6+7)	2,120.940	2,125,514		
, , , , , , , , , , , , , , , , , , , ,	<i>□</i>	,		
Land to the same state of the		erantere i au artis e	-x	

			10 01 24
USDA-RUS	:	BORROWER DESIGNATION Witness: Debi	
FINANCIAL AND STATISTICAL REPORT		KY0030 Case No. 201	6-00434
	:	PERIOD ENDED	r de er 😩 begier
	: گرون را در	±03/2016	
	Part C.	Balance Sheet	
ASSETS AND OTHER DEBITS	4. ·	LIABILITIES AND OTHER CREDITS	
1: Total Utility Plant in Service:	86,605,446	30. Memberships	
2. Construction Work in Progress	1,401,236	31. Patronage Capital	37,084,195
3. Total Utility Plant (1+2)	88,006,682	32. Operating Margins - Prior Years	792,599
4) Accum. Provision for Depreciation and Amort.	18,044,980	33. Operating Margins - Current Years	660,629
5. Net Utility Plant (3-4)	69,961,702	34. Non-Operating Margins	567,147
6 Non-Utility Property (Net)	0	35. Other Margins and Equities	2,044,263
7. Investments in Subsidiary Companies	1,660,573	· 36. Total Margins & Equilies (30 thru 35)	41,148,834
8. Invest in Assoc. Org Patronage Capital	20,672,769	37. Long Term Debt RUS (NET)	17,998,226
9: Invest in Assoc. Org - Other - General Funds	Ö	(Payments - Unapplied)	Ċ
10: Invest In Assoc. Org Non General Funds	669,540	38. Long Term Debt FFB - RUS Guaranteed	28,890,882
11(Investments in Economic Development Projects	228,155	39. Long-Term Debt Other - RUS Guaranteed	,
12. Other Investments	114,716	40.; Long-Term Debt Other (Net)	-4,549,103
13. Special Funds		41. Long-Term Debt RUS - Econ Devel (Net)	-
14. Total Other Property & Investments (6 thru 13)	23,345,754	_42_, Payments - Unapplied	, ć
15. Cash General Funds	1,310,618	43. Total Long-Term Debt (37 thru 40)	51,438,212
16: Cash Construction Funds - Trustee	0	44. Obligations Under Capital Leases - Noncurrent	
17. Special Deposits	425	45. Accumulated Operating Provisions	1,990,583
18: Temporary investments	1,246,212	46. Total Other Noncurrent Liabilities (44+45)	1,990,583
19. Notes Receivable (Net)	, j	47. Notes Payable	Č
20 'Accounts Receivable - Sales of Energy (Net)	3,297,809	48. Accounts Payable	2,827,159
21. Accounts Receivable - Other (Net)	93,546	49. Consumers Deposits	1,531,509
22. Renewable Energy Credits	0	50. Current Maturities Long-Term Debt	(
23. Materials and Supplies - Electric & Other	564,579	51. Current Maturilies Long-Term Debt-Economic Development	
24: Prepayments	188,301	52. Current Maturities Capital Leases	· · · · · ·
25: Other Current and Accrued Assets	14,182	.53. Other Current and Accrued Liabilities	605,408
26. Total Current and Accrued Assets (15 thru 25)	6,715,672	54. Total Current & Accrued Liabilities (47 thru 53)	4,964,076
27. Regulatory Assets	0	- 55. Regulatory Liabilities	ήc
28. Other Deferred Debits	Ō	55. Other Deferred Credits.	481,423
29. Total Assets and Other Debits (5+14+26+,thru 28)	100,023,127	57. Total Liabilities and Other Credits (36+43+46+54 thru 56)	100,023,127

USDA-RUS	BORROWER DESIGNATIO	N° ****	Witness: D	ebra Martin
FINANCIAL AND STATISTICAL REPORT	1 *	KY0030	Case No.	2016-00434
2 / 1 / 1 / 1 / 1 / 1 / 1 / 1 / 1 / 1 /	PERIOD ENDED	THE SOURCE SOURCE		
*		04/2016		
	ed en a		The Topic and the State of the	The state of the s
	Statement of Operati		N 89 7 10 5 7 10 1	
ITEM	Year-to-Date Last Year	Year-to-Date This Year	Year-to-Date	.This Month:
	(a)	i(b)	Budget (c)	(d)
Operating Revenue and Patronage Capital	15,914,718	15,375,367	16,282,731	3,086,944
21 Power Production Expense	10,919,710	15,575,507	0.	n:
3. Cost of Rurchased Rower	11,705,166	11,193,434	12,048,319	2,245,047
4. Transmission Expense	0	:05		2,245,047
5. Regional Market Operations Expense	0.			<u>-</u> <u>-</u>
Distribution Expense - Operation	531,480	595,098	579,484	122,394
7 Distribution Expense - Maintenance	416,595	826,768	690,463	213,167
8 Consumer Accounts Expense	201,470	254,006	236,843	55,743
9. Customer Service and Informational Expense	160,469	154,443	174,085	31,437
10. Sales Expense	5 19 19 19 19 19 19 19 19 19 19 19 19 19	5,512	(17,304)	1,706
	(15,440)		and the Committee of th	
11. Administrative and General Expense	339,130,	278,285	345,809	71,797
12 Total Operation & Maintenance Expense (2 thru 11)	13,338,872	13,307,547	14,057,700	2,741,292
13 Depreciation and Amortization Expense	815,955	895,383	856,557	225,449
14: Tax Expense - Property & Gross Receipts	970	0) 1,42,43	U	U,
15 Tax Expense - Other:	18,578	18,724	18,724	4,681
16. Interest on Long-Term Debt	533,822	514,774	565,803	140,926
17. Interest Charged to Construction - Credit		0		0,
18: Interest Expense - Other	9,215	1,836 .	7,053	455
19 Other Deductions	2,130	3,933	4,464	1,583
20. Total Cost of Electric Service (12 thru 19)	14,718,572	14,742,195	15,510,300	3,114,386
21. Patronage Capital & Operating Margins (1 minus 20)	1,196,146	633,172	772,431	(27,442
22. Non Operating Margins - Interest	10,372	13,816	9,821	3,783
23. Allowance for Funds Used During Construction	.0	.0.	0	0
24. Income (Loss) from Equity Investments		·O;	0	. 0
25. Non Operating Margins - Other	(8,907)	1,365	0 ;	. 0
26. Generation and Transmission Capital Credits	0	.0	0	0
27. Other Capital Credits and Patronage Dividends	16,446	6,585	Ø11,395	<u></u>
28. Extraordinary Items	0	0	0	0
29. Patronage Capital or Margins (21 thru 28)	1,214,057	654,938	793,647	(23,658)
Part B. Data on T	ransmission and Dist	ribution Plant		. <u> </u>
(TEN)	Year-to-Date	Year-to-Date	* = 0 ***	<u> </u>
•	Last Year	This Year		
2 TA BANTON SERVENCE TO SERVENCE TO THE SERVEN	. (á). "I → (la).	(b)	£.	
1: New Services Connected.	54	. ;65		
2. Services Retired	34	26		
3. Total Services in Place	17,197	17,358		•
4. Idle Services (Exclude Seasonals)	972	862		
5. Miles Transmission	(0.00	0.00		
6. Miles Distribution Overhead	1,891,143	/1,891.765		
7. Miles Distribution - Underground	228.724	232.359		
8. Total Miles Energized (5+6+7)	2,119.867	2,124.124		

USDA-RUS		BORROWER DESIGNATION Witness: Deb	ra Martin
FINANCIAL AND STATISTICAL REPORT	!	KY0030 Case No. 2	
" INCOME VAD ON VONACIO WIT ALIA	, :	PERIOD ENDED	to the second se
	. ,	04/2016	
- : ***********************************	Part C.	Balance Sheet	
ASSETS AND OTHER DEBITS	#4 / - ·	LIABILITIES AND OTHER CREDITS	4/ 1,550
1. Total Utility Plant in Service	87,310,199	30. Memberships	0
2. Construction Work in Progress	749,548	31. Patronage Capital;	37,065,704
3, Total Utility Plant (1+2)	88,059,746	32. Operating:Margins Prior Years	795,518
4. Accum. Provision for Depreciation and Amort.	17,872,052	33. Operating Margins - Current Years	630,269
5. Net Utility Plant (3-4)	70,187,694	34. Non-Operating Margins	670,930
6. Non-Utility Property (Net)	0	35. Other Margins and Equities	2,052,482
7. Investments in Subsidiary Companies	1,660,573	36. Total Margins & Equities (30 thru 35)	41,114,903
8. Invest in Assoc. Org Patronage Capital	20,672,769	37.: Long-Term Debt - RUS (NET)	17,957,690
9. Invest, in Assoc. Org Other - General Funds	Ö	(Payments - Unapplied)	
10. Invest in Assoc. Org. Non General Funds	669,540	38. Long-Term Debt - FFB - RUS Guaranteed	28,890,882
11. Investments in Economic Development Projects	220,030	39. Long-Term Debt ⊱Other ∜RUS Guaranteed	Ö
12. Other Investments	114,716	40. Long-Term Debt Other (Net)	4,549,103
13. Special Funds	Ô	41 Long-Term Debt RUS - Econ, Devel (Net)	. , 0
14. Total Other Property & Investments (6 thru 13)	23,337,628	42. Payments Unapplied	0
15. Cash - General Funds	1,231,240	. 43. Total Long-Term Debt (37 thru 40)	51,397,675
16. Cash Construction Funds - Trustee	0	. 44. Obligations Under Capital Leases - Noncurrent	· j
17: Special Deposits	425	45. Accumulated Operating Provisions	1,992,598
18. Temporary Investments	1,264,893	46. Total Other Noncurrent Liabilities (44+45)	1,992,598
19. Notes Receivable (Net)	Ő	47. Notes Payable	
20 Accounts Receivable - Sales of Energy (Net)	2,985,686	√48∠ Accounts Payable:	2,605,394
21. Accounts Receivable - Other (Net)	106,637	. 49. Consumers Deposits	1,532,149
22. Renewable Energy Credits	0	, 50. Current Maturities Long Term Debt:	0
23. Materials and Supplies - Electric & Other	561,871	,51. Current Maturities Long-Term Debt-Economic Developme	nt: 0
24, Prepayments	167,880	52. Current Maturilles Capital Leases	.0
25. Other Current and Accrued Assets:	2,474	.53. Other Current and Accrued Liabilities	723,644
26. Total Current and Accrued Assets (15 thru 25)	6,321,105	54. Total Current & Accrued Liabilities (47 thru 53)	4,861,187
27. Regulatory Assets	0	55. Regulatory Liabilities	õ
28. Other Deferred Debits	0	56. Olher Deferred Credits:	480,064
29. Total Assets and Other Debits (5+14+26+ thru 28)	99,846,427	57. Total Liabilities and Other Credits (36+43+46+54 thru 56)	99,846,427

USDA-RUS	BORROWER DESIGNATION	ON TO	Witness: Debra Martin		
FINANCIAL AND STATISTICAL REPORT		KY0030{		2016-00434	
	PERIOD ENDED		22 25 17 1450 500 200	· · ·	
path, grant a	Ŧ	05/2016	•		
Part A.	Statement of Operat	ions			
ITÈM	Year-to-Date	Year-to-Date	Year-to-Date		
	Last Year	This Year	Budget	This Month	
eren er	(a).	{(b)}	(c)	∉(d) _' ,	
Operating Revenue and Patronage Capital	19,024,264	18,446,239	19,464,285	3,070,872	
Power Production Expense	. 0	· 0·			
Cost of Purchased Power	13,945,317	13,638,851	14,354,143	2,445,417	
: Transmission Expense	0	0	Ō		
Regional Market Operations Expense	Ő	, O,	0.	3,0	
Distribution Expense - Operation	648,889	740,844	706,599	. 145,745	
Distribution Expense - Maintenance	552,628	1,075,605	857,435	248,837	
Consumer Accounts Expense	244,327	311,649	287,529	57,643	
Customer Service and Informational Expense	199,828	188,032	216,843	33,589	
0. Sales Expense	(17,170)	6,923	(17,961)		
1. Administrative and General Expense	427,284	373,431	428,818	95,146	
2 Total Operation & Maintenance Expense (2 thru:11)	16,001,104	16,335,335	16,833,405	3,027,788	
3 Depreciation and Amortization Expense	1,021,346	1,121,903	1,072,169	226,521	
4 Tax Expense - Property & Gross Receipts	0	· (0)	0,	, Č	
5 Tax Expense - Other	23,222	23,405	23,405	4,681	
6. Interest on Long-Term Debt	669,768	649,544	710,167	134,770	
7. Interest Charged to Construction - Credit	Õ	0	Ó	Õ	
8. Interest Expense - Other	9,365	2,306	7,202	470	
9, Other Deductions	2,357	3,813	4,950	(119	
O. Total Cost of Electric Service (12 thru 19)	17,727,162	18,136,306	18,651,298	3,394,111	
1. Patronage Capital & Operating Margins (1 minus 20)	1,297,102	309,933	812,987	(323,239	
2. Non Operating Margins - Interest	13,221	17,021	12,518	3,205	
3. Allowance for Funds Used During Construction	io	, 0,	0	Ĉ	
4. Income (Loss) from Equity Investments		0	∞ŏ\	,0	
5. Non Operating Margins - Other	(8,907)	(113)		(1,478	
6. Generation and Transmission Capital Credits	· (0.	.0.	O	0	
7. Other Capital Credits and Patronage Dividends	16,446	6,585	11 395	اُلْ الله الله	
8. Extraordinary Ilems	.0	.0.	∜ 0	0	
9: Patronage Capital or Margins (21 thru 28)	1,317,862	333,426	836,900	(321,512	
Part B. Data on Ti	ransmission and Dis	tribution Plant	n garage en		
JTEM:	Year-to-Date	Year-to-Date	र न्या अक्षर कास्त्रको । स	. 4	
	Last Year	This Year			
Diameter State Sta	(a).	(b)		-	
New Services Connected	72	79			
Services Retired	39	29			
; Total Services in Place	17,210	17,369			
ldle Services (Exclude Seasonals)	958	861			
Miles Transmission	0,00	0.00			
Miles Distribution - Overhead	1,892,036	1,890,406			
Miles Distribution : Underground	229,000	232.809			
I. Total Miles Energized (5+6+7)	2,121.036	2,123,215			

USDA÷RÚS		BORROWER DESIGNATION Witness: I	Debra Martin
FINANCIAL AND STATISTICAL REPORT		KY0030 Case No.	2016-00434
•		PERIOD ENDED	,
1 24 To 10 Table 2008 1 1 1 1 1 1 1 1 1 1 1 1 1 1 1 1 1 1		05/2016	## + 1 + 1 + 1 + 1 + 1 + 1 + 1 + 1 + 1 +
	Part C.	Balance Sheet	· · · · · · · · · · · · · · · · · · ·
ASSETS AND OTHER DEBITS	i 	LIABILITIES AND OTHER CREDI	ŗŝ
1. Total Utility Plant in Service	87,675,928	30., Memberships	0
2. Construction Work in Progress .	721,806	31. Patronage Capital	37,056,883
3. Total Utility Plant (1+2)	88,397,734	32. Operating Margins - Prior Years	801,202
4. Accum. Provision for Depreciation and Amort.	17,866,168	33. Operating Margins - Current Years	301,347
5. Net Utility Plant (3-4)	70,531,566	, 34. Non-Operating Margins	572,658
6. Non-Utility Property (Net)	0	35. Other Margins and Equities.	2,056,652
7. Investments in Subsidiary Companies	1,660,573	36. Total Margins & Equities (30 thru 35)	40,788,741
8. Invest. in Assoc. Org Patronage Capital	20,672,769	37. Long-Term Debt - RUS (NET)	17,914,230
9. Investin Assoc. Org. Other General Funds	0	(Payments - Unapplied)	
10. Invest, in Assoc. Org Non General Funds	669,540	38. Long-Term Debt FFB - RUS Guaranteed	28,890,882
11: Investments in Economic Development Projects	211,887	39. Long-Term Debt - Other - RUS Guaranteed	0
12: Other Investments	114,716	40. Long-Term Debt Other (Net)	4,451,958
13. Special Funds	_ 6	#41: Long-Term Debt - RUS - Econ, Devel. (Net)	Ö
14. Total Other Property & Investments (6 thru 13)	23,329,485	42. Payments Unapplied	
15. Cash General Funds	(813,297	£43., Total Long-Term Debt (37.thru 40)	51,257,071
16: Cash Construction Funds Trustee	<i>)</i> 0	44. Obligations Under Capital Leases - Noncurrent	Ö
17: Special Deposits	425	45. Accumulated Operating Provisions	1,994,670
18. Temporary Investments	1,164,937	46. Total Other Noncurrent Liabilities (44+45)	1,994,670
19: Notes Receivable (Net)		47: Notes Payable	0
20, Accounts Receivable - Sales of Energy (Net).	2,940,034	48. Accounts Payable	2,761,764
21. Accounts Receivable Other (Net)	124,311	49. Consumers Deposits	1,540,609
22: Renewable Energy Credits	0	50. Current Maturitles Long-Term Debt	jö
23. Materials and Supplies - Electric & Other	598,976	51. Current Maturities Long-Term Debt-Economic Develop	oment 0
24. Prepayments	142,872	52: Current Materities Capital Leases	
25: Other Current and Accrued Assets	4,852	53. Other Current and Accrued Liabilities	828,210
26. Total Current and Accrued Assets (15 thru 25)	\$5,789,704°	54. Total Current & Accrued Liabilities (47 thru 53)	5,130,582
27. Regulatory Assets	0,0	55. Regulatory Liabilities	0
28. Other Deferred Debits		56. Other Deferred Credits	479,690
29: Total Assets and Other Debits (5+14+26+ thru 28)	99,650,755	57: Total Liabilities and Other Credits (36+43+46+54 thru	1.12

USDA-RUS	BORROWER DESIGNATION	N	Witness: Debra Martin		
FINANCIAL AND STATISTICAL REPORT	()	KY0030	Case No. 2016-00434		
	PERIOD ENDED		4	<u> </u>	
	7	06/2016			
The second secon	i kana arawa a		and the province of the	** ** ** ** *** ***	
	Statement of Operati		Tivalistanbata	er jorga en jorg	
(TEM	Year-to-Date, Last Year	Year-to-Date This Year	Year-to-Date Budget	'This Month	
	(a)	(b)	bugger (c)	(d)	
1. Operating Revenue and Patronage Capital	22,399,342	22,014,827	22,917,685	3,568,588	
2 Power Production Expense	ű	0	0	00,000,000	
3. Cost of Purchased Power	16,896,816	16,492,196	17,392,169	2,853,345	
4. Transmission Expense	0	.0	0	<u>., "z,dobjo io</u>	
5. Regional Market Operations Expense	n i	0	Ö	0	
6. Distribution Expense Operation	767,767	854,638	839,356	113,794	
7. Distribution Expense - Maintenance	715,337	1,450,622	1,187,227	375,017	
G Consumor Appoints Sunanno	:296 222	366,238	§337,230	54,589	
9: Customer Service and Informational Expense	243,571	227,391	268,617	39,359	
10. Sales Expense	(18,918)	8,487	(19,744)	1,564	
11. Administrative and General Expense	543,000	459,647	586,692	86,216	
12 Total Operation & Maintenance Expense (2 thru 11)	19,433,796	19,859,218	20,591,548	3,523,883	
13 Depreciation and Amortization Expense	1,226,971	1,348,763	1,288,025	226,860	
14 Tax Expense - Property & Gross Receipts	ő.	Ö	, , , , , , , , , , , , , , , , , , ,	0	
15 Tax Expense - Other	27,867	28,086	28,085	4,681	
16 Interest on Long-Term Debt	796,557	744,348	843,781	94,804	
17. Interest Charged to Construction Credit	o	.0	0	0	
18. Interest Expense - Other	16,412	3,008	12,522	702	
19. Other Deductions:	2,576	3,852	5,389	38	
20. Total Cost of Electric Service (12 thru 19)	21,504,178	21,987,274	22,769,351	3,850,968	
21. Patronage Capital & Operating Margins (1 minus 20).	895,164	27,552	148,334	(282,380)	
22: Non Operating Margins: Interest	16,201	19,945	15,339	2,924	
23. Allowance for Funds Used During Construction	õ	. 0.	Ö	.0.	
24) Income (Loss) from Equity Investments	0		Ö		
25. Non Operating Margins - Other	(8,907)	87	0	200	
26. Generation and Transmission Capital Credits	162,895	0	(145,547)	0	
27: Other Capital Credits and Patronage Dividends:	16,446	6,585	11,395	, D	
28. Extraordinary Items	0	Ö	Ö .	Ö	
29. Patronage Capital or Margins (21 thru 28)	1,081,798	54,169)	29,521	(279,257	
Part B, Data on	ransmission and Dis	tribution Plant			
ITEM?	Year-to-Date	Year-to-Date		<u> </u>	
•	Last Year	This Year			
the same of the sa	(a)	(b)			
New Services Connected	83	96	•		
2. Services Retired	55	.50			
3. Total Services in Place	17,205	17,365			
4. Idle Services (Exclude Seasonals)	969	848	-		
5., Miles Transmission	0,00	0.00		•	
6. Miles Distribution - Overhead	1,891,626	1,888.989		·	
7. Miles Distribution - Underground	229.109	234,468	•		
8. Total Miles Energized (5+6+7)	2,120.735	2,123,457		4	

USDA-RUS	· · · · · · · · · · · · · · · · · · ·	BORROWER DESIGNATION Witness: Debra	a Martin
FINANCIAL AND STATISTICAL REPORT	-	KY0030 Case No. 201	6-00434
Section of the sectio	" 	PERIOD ENDED	
		06/2016	. La suecure
	Part C.	Balance Sheet	• • • • • • • • • • • • • • • • • • •
ASSETS AND OTHER DEBITS	- 4 /	LIABILITIES AND OTHER CREDITS	و مواد در
1. Total Utility Plant in Service	87,806,675	30.: Memberships	(Ô
2. Construction Work in Progress.	621,054	31. Patronage Capital	37,051,486
3. Total Utility Plant (1+2)	88,427,729	32. Operating Margins - Prior Years	809,128
4. Accum, Provision for Depreciation and Amort.	17,782,978	33. Operating Margins - Current Years	11,040
5. Net Utility Plant (3-4)	70,644,751	34. Non-Operating Margins	575,781
6. Non-Utility Property (Net)		35. Other Margins and Equities:	2,059,206
7. Investments in Subsidiary Companies	1,660,573	36. Total Margins & Equities (30 thru 35)	40,506,641
8. Invest. In Assoc. Org Patronage Capital	20,672,769	37: Long-Term Debt = RUS (NET)	2,221,550
9. Invest, In Assoc. Org. Other General Funds	Ĭo.	(Payments ::Unapplied)	.0
10. Invest: In Assoc. Org - Non General Funds	669,540	38. Long-Term Debt FFB - RUS Guaranteed	28,708,074
11: Investments in Economic Development Projects	203,744	39., Long-Term Debt - Other - RUS Guaranteed	Ŏ
12. Other Investments	4114,706	_ 40. Long-Term Debt Other (Net)	20,136,174
13. Special Funds	0	41: Long-Term Debt - RUS - Econ. Devel, (Net)	0
14. Total Other Property & Investments (6 thru 13)	23,321,332	42. Payments Unapplied	0
15. Cash General Funds	978,495	43., Total Long-Term Debt (37 thru 40)	51,065,798
16. Cash - Construction Funds - Trustee	- 0	44. Obligations Under Capital Leases - Noncurrent	<u></u> 0
17. Special Deposits	425	45. Accumulated Operating Provisions	1,995,913
18. :Temporary investments	377,011	46. Total Other Noncurrent Liabilities (44+45)	1,995,913
19. Notes Receivable (Net)	Ö	47. Notes Payable	0
20 Accounts Receivable - Sales of Energy (Net)	3,283,580	48. Accounts Payable	3,226,343
21: Accounts Receivable - Other (Net)	147,916	49. Consumers Deposits	1,540,418
22. Renewable Energy Credits	Ö	50. Current Maturities Long-Term Debt	0
23, Materials and Supplies - Electric & Other	586,282	51. Current Maturities Long-Term Debt-Economic Development	0
24. Prepayments	125,812	52. Current Maturities Capital Leases	
25: Other Current and Accrued Assets	7,153	53. Other Current and Accrued Liabilities	770,398
26: Total Current and Accrued Assets (15 thru 25)	5,506,675	54. Total Current & Accrued Liabilities (47. thru 53)	5,537,159
27. Regulatory Assets	0	55. Regulatory Liabilities	
28. Other Deferred Debits		56. Other Deferred Credits	367,246
29. Total Assets and Other Debits (5+14+26+ thru 28)	99,472,757	57. Total Liabilities and Other Credits (36+43+46+54 thru 56)	99,472,757

USDA-RUS	BORROWER DESIGNATION	ON	Witness: Debra Martin					
FINANCIAL AND STATISTICAL REPORT	1	KY0030	Case No. 2016-00434					
্ৰিয় ক্লিটো ভাইনিক প্ৰথম কল্লিটোল কলে জন্ম কলি জন্ম কলি	PERIOD ENDED							
		07/2016		•				
Part A. Statement of Operations								
ITEM Year-to-Date Year-to-Date Year-to-Date								
M-1000	,Lášť Year	This Year	Budget	This Month				
	(a)	(b)	(c)	(d)				
1. Operating Revenue and Patronage Capital	26,077,172	25,937,100	26,680,825	3,922,273				
2 Power Production Expense	Ő		0	(O)				
3. Cost of Purchased Power.	19,997,008	19,632,995	20,583,247	3,140,799				
4. Transmission Expense		Ö	0	(0)				
5: Regional Market Operations Expense	.0	Ó	Ö					
6. Distribution Expense - Operation:	854,343	986,985	976,148	132,347				
71 Distribution Expense - Maintenance	984,624	1,799,137	1,593,708	348,515				
8. Consumer Accounts Expense.	328,756	417,945	387,390	51,707				
9. Customer Service and Informational Expense	286,238	263,773	318,099	36,382				
10, Sales Expense	(43,089)	11,742	(43,590)	3,255				
11. Administrative and General Expense	626,506	540,325	673,622	80,679				
12 Total Operation & Maintenance Expense (2 thru 11)	23,034,386	23,652,902	24,488,624	3,793,684				
13 Depreciation and Amortization Expense	1,433,277	1,576,275	1,504,596	227,511				
14 Tax Expense - Property & Gross Receipts	ő	Ó		0;				
15 Tax Expense - Other	32,511	32,118	32,766	4,033				
16: Interest on Long-Term Debt	932,109	833,822	987,792	89,474				
17. Interest Charged to Construction - Credit	10	0	0					
18. Interest Expense - Other	16,562	3,479	12,672	471,				
19. Other Deductions	2,961	5,579	_ 5,999	1,728				
20. Total Cost of Electric Service (12 thru 19)	25,451,806	26,104,175	27,032,449	4,116,901				
21: Patronage Capital & Operating Margins (1 minus 20)	625,366	(167,075)	(351,624)	(194,627)				
22. Non Operating Margins - Interest	19,225	22,774	18,203	2,829				
23. Allowance for Funds Used During Construction	,O.	;O:	0	0,				
24. Income (Loss) from Equity Investments	Ö	0	, اُگ					
25. Non Operating Margins - Other	(8,907)	87	0	.0				
26. Generation and Transmission Capital Credits	162,895	<u>,</u>	(145,547)	Ö.				
27. Other Capital Credits and Patronage Dividends:	16,447	6,585	11,396	. 0				
28. Extraordinary Items	٥, المالية	.0	/ (0	.0.				
29. Patronage Capital or Margins (21 thru 28).	815,026	(137,629)	(467,572)	(191,798)				
	ransmission and Dis	tribution Plant		م رین <u>ه د می</u>				
ITEM.	Year-to-Date	Year-to-Date						
· · ·	Last Year	This Year						
A Market Company of the Company of t	(a).	(b)		,				
New Services Connected Services Retired	96	121						
3. Total Services in Place	17,215	(65) (17,375)	•					
4. Idle Services (Exclude Seasonals)	967	860		•,				
5. Miles Transmission	0.00	0.00						
6. Miles Distribution - Overhead	1,891.711	1,888.883						
7. Miles Distribution - Underground	(229.233	234,961						
8. Total Miles Energized (5+6+7)	2,120.944	2,123.844		9				
The state of the s	<u>, 2,120,044</u>							
	<u>**</u>	<u> </u>						

USDA-RUS		BORROWER DESIGNATION Witness: Debra Ma			
FINANCIAL AND STATISTICAL REPORT		KY0030° Case No. 2016-0043			
		PERIOD ENDED	in in part of the		
and the second of the second o	اً را عن سوره حا	07/2016			
	Part C.	Balance Sheet			
ASSETS AND OTHER DEBITS		LIABILITIES AND OTHER CREDITS	g. 1		
1. Total Utility Plant in Service	88,069,787	30. Memberships	0		
2. Construction Work in Progress	773,291	31. Patronage Capital	37,043,382		
3. Total Utility Plant (1+2)	88,843,077	32. Operating Margins - Prior Years	817,339		
4: Accum Provision for Depreciation and Amort.,	17,810,020	33. Operating Margins - Current Years	191,798		
5. Net Utility Plant (3-4).	71,033,058	34. Non-Operating Margins	578,610		
6. Non-Utility Property (Net)	1,660,573	35. Other Margins and Equities	2,063,480		
7. Investments in Subsidiary Companies	20,672,769	36. 'Total Margins' & Equities (30 thru: 35)	40,311,013		
8. Invest: in Assoc. Org Patronage Capital	0	37. Long-Term Debt - RUS (NET) :	2,212 <u>,</u> 867		
8: Invest In Assoc. Org Other - General Funds	669,540	(Payments Unapplied)	0		
10. (Invest in Assoc Org. Non General Funds	195,583	38. Long-Term Debt FFB RUS Guaranteed	28,708,074		
11. Investments in Economic Development Projects	114,706	39. Long-Term Debt - Other - RUS Guaranteed	ó		
12. Other Investments	0	. 40. Long-Term Debt Other (Net)	20,136,174		
13: Special Funds		41, Long-Term Debt - RUS - Econ, Devel (Net)	0		
14. Total Other Property & Investments (6 thru 13)	23,313,171	42. Payments - Unapplied	0		
15. Cash - General Funds	978,616	43. Total Long-Term Debt (37 thru 40)	51,057,115		
16. Cash - Construction Funds - Trustee	· <u>, </u> <u> </u>	.44. Obligations Under Capital Leases - Noncurrent			
17: Special Deposits	425	45. Accumulated Operating Provisions	1,995,976		
18. Temporary investments	, o	(46. Total Other Noncurrent Liabilities (44+45)	1,995,976		
19. Notes Receivable (Net)	. 0	47. Notes Payable	205,652		
20 Accounts Receivable - Sales of Energy (Net)	3,655,111	48. Accounts Payable	3,934,965		
21. Accounts Receivable - Other (Net)	183,073	49. Consumers Deposits	1,540,868		
22. Renewable Energy Credits	Ò	50. Current Maturities Long-Term Debt	0		
23. Materials and Supplies - Electric & Other	766,261	51: Current Maturities Long-Term Debt-Economic Development	<u> </u>		
24: Prepayments	112,875	52, Current Maturities Capital Leases	<u> </u>		
25. Other Current and Accrued Assets	9,531	53. Other Current and Accrued Liabilities	640,094		
26. Total Current and Accrued Assets (15 thru 25)	5,705,892	54: Total Current & Accrued Liabilities (47 thru 53)	.6,321,579		
27. Regulatory Assets	:0	55. Regulatory Liabilities	٥٠		
28. Other Deferred Debits	60	56, Other Deferred Credits.	356,438		
29. Total Assets and Other Debits (5+14+25+ thru 28)	100,052,121	57. Total Liabilities and Other Credits (36+43+46+54 thru 56)	100,052,121		

Shelby Energy Cooperative. Shelbyvile, KY

Case No. 2016-00434

COST OF SERVICE STUDY Test Year Twelve Months Ending July 2016

Prepared:

December 2016

Page Schibit R
Page of Witness: James R Adkins

OUTLINE

Schedule

Α	Test Year - Actual & Adjusted
В	Functionalization of Expenses
С	Funtionalization Footnotes
D	Rate Base Functionalized
Ε	Classification of Expenses
F	Determination of Demand & Consumer Related Plant Investments
G	Allocation of Costs
Н	Demand & Energy Allocators
I	Consumer Allcators
J	Unbundled Statement of Operations
K	Increase Amounts by Rate Class & Rate Design

Rate Base for Each Rate Class

SHELBY ENE COOPERATIV CASE NO. 16-00434 ACTUAL TEST YEAR EXPENSES WITH ADJUSTMENTS

					Test Year A	djustments			
		Actual	Adjustment	-Adjustment	Adjustment	Adjustment	Adjustment	Adjustment	Pro Forma
Acct	Description	<u>\$\$\$\$</u>	1,2&7	3,4&5	6,8,9,10,&11	12	14	18	<u>\$\$\$\$</u>
No.									
555	Demand Charges	6,449,265							6,449,265
	Energy Charges	25,765,598					(2,427,882)	•	23,337,716
	Load Center Charges	560,772							560,772
	Power Factor Penalty	5,153							5,153
	Total Purchased Power	32,780,788	-		-		(2,427,882)		30,352,906
580	Operations Supv & Eng	73,514	(700)	<u> </u>			-		72,813
583	Overhead Line Exp.	621,508	(905)						620,603
584	Underground Line Exp	18,650	_						18,650
585	Street Lighting - Signal Exp	900						-	900
586	Meter Expense	263,977	(1,748)						262,229
587	Consumer Installations	179,808	(117)						179,692
588	Misc. Distribution Exp	481,355	(2,373)	32,519					511,501
	Total Operations	1,639,712	(5,843)	32,519	-				1,666,388
590	Maint Supv & Eng	27,769	(155)		_				27,614
592	Maint of Station Equip	-	_						-
593	Maint. Overhead Lines	3,090,074	(5,490)		(495,798)			-	2,588,787
594	Maint of Underground Lines	189,088	(1,611)			-			187,477
595	Maint Line Transformers	(1,795)	(13)						(1,808
596	Maint of St Lg & Signal Sys	-	-						-
597	Maintenance of Meters	10,533	(99)						10,434
598	Maint Misc Distrib Plant	117,699	(1,060)	1,391					118,030
	Total Distribut Maintenance	3,433,368	(8,428)	1,391	(495,798)			_	2,930,534

SHELBY ENE® COOPERATIV CASE NO GEOGRAPHICAL TEST YEAR EXPENSES WITH ADJUSTMENTS

					Test Year A	Adjustments			
		Actual	Adjustment	<u>Adjustment</u>	Adjustment	Adjustment	<u>Adjustment</u>	<u>Adjustment</u>	Pro Forma
Acct	Description	<u>\$\$\$\$</u>	1,2&7	3,4&5	6,8,9,10,&11	12	14	18	<u>\$\$\$\$</u>
									-
901	Supervision	117,396	(1,140)						116,256
902	Meter Reading Expense	179,242	(1,114)						178,127
903	Cons Recds & Collections	316,216	(1,282)	358					315,292
904	Uncollectible Accounts	(102,825)							(102,825)
									-
	Total Consumer Accounts	510,028	(3,536)	358					506,849
907	Supervision	33,244	(293)						32,951
908	Customer Assist. Expense	81,627	(1,330)						80,297
909	Customer Information Exp	62,926	(426)						62,500
910	Misc Customer Service Exp	250,407	(2,332)	295					248,370
912	Demonstration & Selling Exp	(11,891)	(138)						(12,029)
						•			<u>-</u>
	Total Customer Service	416,313	(4,519)	295					412,088
								_	-
	Total of Above	38,780,210	(22,326)	34,563	(495,798)	_	(2,427,882)	-	35,868 <u>,</u> 766
									<u> </u>
	Administrative Salaries	325,701	(3,271)						322,430
921	Office Supplies	34,489							34,489
923	Outside Services	77,739			(31,332)				46,407
	Misc. General Exp-Other	353,886	(404)	1,675		25,000			380,157
930.3	Directors Fees & Expenses	106,611			(73,181)				33,430
	Rents	6,300	_		(17,562)				(11,2 <u>62)</u>
935	Maintenance of General Plant	82,402	(50)						82,352
	Total Admin & General	987,129	(3,725)	1,675	(122,075)	25,000		-	888,004

SHELBY ENE COOPERATIV

CASE NO. 16-00434

ACTUAL TEST YEAR EXPENSES WITH ADJUSTMENTS

thibit R
Page of 4
Witness: Jim Adkins
Schedule A

					Test Year A	Adjustments			
_		Actual	<u>Adjustment</u>	<u>Adjustment</u>	<u>Adjustment</u>	<u>Adjustment</u>	Adjustment	<u>Adjustment</u>	Pro Forma
Acct	Description	<u>\$\$\$\$</u>	1,2&7	3,4&5	6,8,9,10,&11	12	14	18	<u>\$\$\$\$</u>
403.6	Deprec. Distribution Plant	2,548,658		422,492					- 2,971,150
403.7	Deprec. General Plant	68,854							68,854
	Total Depreciation	2,617,512	-	422,492	-		-	-	3,040,004
408	Taxes Other Than Income Tax	53,102							53,102
426.1	Donations	6,869			(6,869)				-
	Total Miscellaneous	59,971	-	<u>-</u>	(6,869)	<u>-</u>		-	- 53,102
427	Total Interest on LTD	1,471,969	-	70,976	-				- 1,542,945
431	Total Short Term Interest	15,561	-	(11,597)					3,964
	Total Costs	43,932,351	(26,051)	518,109	(624,742)	25,000	(2,427,882)	-	- 41,396,785

Page 6 chedule A

Witness: James Adkins

		Wages &	Payroll		
		Salaries	Taxes	Retirment	Total
Adjustmen	ts 1, 2 and 7	1	<u>2</u>	7	
Distributio	on - operations	(4,184)	_ (433)	(1,226)	(5,843)
Distr <u>ibutio</u>	on - maintenance	(6,035)	(625)	(1,768)	(8,428)
Consumer	accounts	(2,532)	(262)	(742)	(3,536)
Customer	Customer service		(325)	(919)	(4,382)
Sales		(99)	(10)	(29)	(138)
Administra	ative and general	(2,667)	(276)	(781)	(3,724)
	<u> </u>				
Total ope	erating expenses	(18,655)	(1,931)	(5,465)	(26,051)
	<u> </u>				
<u>Allocation</u>	of Adjustments to Accounts	,	Wage & Sal.	Percent of	Allocation
	<u></u>		Expenses	Total	Adjustments
580.00	Operations		46,156	2.7%	(700)
583.00	Overhead line		59,658	3.5%	(905)
584.00	Underground		0	0.0%	_
586.00	Meter		115,233	6.7%	(1,748)
587.00	Installations		7,682	0.4%	(117)
588.00	Miscellaneous distribution		156,393	9.1%	(2,373)
590.00	Maintenance		10,212	0.6%	(155)
593.00	Overhead line		361,827	21.1%	(5,490)
594.00	Underground		106,177	6.2%	(1,611)
595.00	Transformers		848	0.0%	(13)
597.00	Street lights		6,556	0.4%	(99)
598.00	Miscellaneous maintenance		69,869	4.1%	(1,060)
901.00	Supervision		75,148	4.4%	(1,140)
902.00	Meter reading		73,441	4.3%	(1,114)
903.00	Consumer records		84,509	4.9%	(1,282)
904.00	Consumer records		0	0.0%	
907.00	Supervision, Customer service		19,338	1.1%	(293)
908.00	Consumer accounting		87,678	5.1%	(1,330)
909.00	Consumer information		28,086	1.6%	(426)
910.00	Misc customer information		153,686	9.0%	(2,332)
912.00	Customer demonstration		9,089	0.5%	(138)
920.00	Administrative		194,004	11.3%	(2,943)
926.00	Employee benefits	`	21,593	1.3%	(328)
930.00	Miscellaneous .		26,628	1.6%	(404)
935.00	Maintenance general plant		<u>3,270</u>	0.2%	(50)
			1,717,081	1	(26,051)

Page _____ Exhibit R Page _____ of _____ Schedule A

Witness: James Adkins

	Depreciation	Property	Interest	
	,	Taxes	Expense	Total
-	, <u>3</u>	<u>4</u>	<u>5</u>	
Operating Expenses:				
Cost of power:				
Base rates		•		
Fuel and surcharge				
Distribution - operations	778	31,741		32,519
Distribution - maintenance	1,391			1,391
Consumer accounts	358			358
Customer service	295			295
Sales	-			-
Administrative and general	507	1,168		1,675
Depreciation	422,492			422,492
Taxes - other				-
Interest on long-term debt			70,976	70,976
Interest expense - other			(11,597)	(11,597)
Other deductions				-
Total	425,821	32,909	59,379	518,109

Page 8 of 49 Witness: James Adkins Schedule B

		Allocation	Pro Forma	Power	Substa-	
Acct	Description	Basis	\$\$\$\$	Supply	Station	Lines
No.						
555	Demand Charges	Direct Assign	6,449,265	6,449,265		
	Energy Charges	Direct Assign	23,337,716	23,337,716	-	
	Load Center Charges	Direct Assign	560,772	560,772		
	Power Factor Penalty	Direct Assign	5,153	5,153		
	Total Purchased Power		30,352,906	30,352,906		
580	Operations Supv & Eng	Prop. Exp(b)	72,813			35,800
583	Overhead Line Exp.	Plant Bal (a)	620,603			516,501
584	Underground Line Exp	Plant Bal (a)	18,650			15,522
585	Street Lighting - Signal Exp	Direct Assign	900			
586	Meter Expense	Direct Assign	262,229			
587	Consumer Installations	Direct Assign	179,692			
588	Misc. Distribution Exp	Prop. Exp(b)	511,501		0	251,489
589	Rents	Prop. Exp(b)				
	Total Operations		1,666,388	-	-	819,312
	=		-			
590	Maint Supv & Eng	Prop. Exp(b)	27,614			22,911
592	Maint of Station Equip	Direct Assign	-			
593	Maint. Overhead Lines	Plt Bal (a)	2,588,787			2,154,535

Page 9 of Witness: James Adkins Schedule B

		Allocation	Trans			Cons. & Acct	Outdoor
Acct	Description	<u>Basis</u>	former	Services	Meters	Services	Lighting
No.							
555	Demand Charges	Direct Assign					
	Energy Charges	Direct Assign					
	Load Center Charges	Direct Assign					
	Power Factor Penalty	Direct Assign					
	Total Purchased Power						
580	Operations Supv & Eng	Prop. Exp(b)	-	7,216	17,646		12,152
583	Overhead Line Exp.	Plant Bal (a)		104,102			
584	Underground Line Exp	Plant Bal (a)		3,128			
585	Street Lighting - Signal Exp	Direct Assign					900
586	Meter Expense	Direct Assign			262,229		
587	Consumer Installations	Direct Assign					179,692
588	Misc. Distribution Exp	Prop. Exp(b)		50,688	123,957		85,366
589	Rents	Prop. Exp(b)					
	Total Operations		-	165,134	403,832	-	278,110
590	Maint Supv & Eng	Prop. Exp(b)	(18)	4,618	103		
592	Maint of Station Equip	Direct Assign					
593	Maint. Overhead Lines	Plt Bal (a)		434,252			

Page Of 42
Witness: James Adkins
Schedule B

		Allocation	Pro Forma	Power	Substa-	
Acct	Description	<u>Basis</u>	\$\$\$\$	Supply	Station	Lines
No.	I V					
594	Maint of Underground Lines	Plt Bal (a)	187,477			156,029
595	Maint Line Transformers	Direct Assign	(1,808)			
596	Maint of St Lg & Signal Sys	Direct Assign				
597	Maintenance of Meters	Direct Assign	10,434	X-		
598	Maint Misc Distrib Plant	Prop. Exp {c}	118,030			97,927
	Total Distribut Maintenance		2,930,534	-		2,431,402
901	Supervision	Direct Assign	116,256			
902	Meter Reading Expense	Direct Assign	178,127			
903	Cons Recds & Collections	Direct Assign	315,292			
904	Uncollectible Accounts	Direct Assign	(102,825)			
	Total Consumer Accounts		506,849			-
907	Supervision	Direct Assign	32,951			
908	Customer Assist. Expense	Direct Assign	80,297			
909	Customer Information Exp	Direct Assign	62,500			
910	Misc Customer Service Exp	Direct Assign	248,370			
912	Demonstration & Selling Exp	Direct Assign	(12,029)			
	Total Customer Service		412,088	-	-	-
	Total of Above		35,868,766	30,352,906	-	3,250,714

Page // of 42
Witness: James Adkins
Schedule B

		Allocation	Trans			Cons. & Acct	Outdoor
Acct	Description	<u>Basis</u>	former	Services	Meters	Services	Lighting
No.							
594	Maint of Underground Lines	Plt Bal (a)		31,448			
595	Maint Line Transformers	Direct Assign	(1,808)				
596	Maint of St Lg & Signal Sys	Direct Assign					
597	Maintenance of Meters	Direct Assign			10,434		
598	Maint Misc Distrib Plant	Prop. Exp {c}	(77)	19,737	442		
	Total Distribut Maintenance		(1,902)	490,055	10,979	-	-
901	Supervision	Direct Assign					
902	Meter Reading Expense	Direct Assign				178,127	
903	Cons Recds & Collections	Direct Assign				315,292	
904	Uncollectible Accounts	Direct Assign				(102,825)	
	Total Consumer Accounts		-	-		506,849	-
907	Supervision	Direct Assign				32,951	
908	Customer Assist. Expense	Direct Assign				80,297	
909	Customer Information Exp	Direct Assign				62,500	
910	Misc Customer Service Exp	Direct Assign				248,370	
912	Demonstration & Selling Exp	Direct Assign				(12,029)	
	Total Customer Service		-	-		412,088	
	Total of Above		(1,902)	655,189	414,811	918,938	278,110

Page 12 of 44 Vitness: James Adkins Schedule B

		Allocation	Pro Forma	Power	Substa-	
Acct	Description	<u>Basis</u>	\$\$\$\$	Supply	Station	Lines
No.						
920	Administrative Salaries	Prop. Exp(d)	322,430		-	190,021
921	Office Supplies	Prop. Exp(d)	34,489		-	20,326
923	Outside Services	Prop. Exp(d)	46,407		-	27,350
930.2	Misc. General Exp-Other	Prop. Exp(d)	380,157		-	224,042
930.3	Directors Fees & Expenses	Prop. Exp(d)	33,430		s=c	19,702
931	Rents	Prop. Exp(d)	(11,262)			(6,637
935	Maintenance of General Plant	Prop. Exp(d)	82,352		-	48,534
	Total Admin & General		888,004		-	523,336
403	Deprec. Distribution Plant	Net Plant	2,971,150		_	1,961,646
403		Net Plant	68,854			
403	Deprec. General Plant	Net Plant				45,460
	Total Depreciation		3,040,004	-	-	2,007,106
408	Taxes Other Than Income Taxe	Rate Base	53,102		-	35,061
426.1	Donations	Rate Base	-			-
	Total Miscellaneous		53,102	-	-	35,061
			*			
	Total Interest on LTD		1,542,945	-	(=)	1,018,742
		2 . 2	2 054			2.547
	Total Short Term Interest	Rate Base	3,964	-	-	2,617
	Total Costs		41,396,785	30,352,906	-	6,837,575

Page 13 of 42
Witness: James Adkins
Schedule B

		Allocation	Trans			Cons. & Acct	Outdoor
Acct	Description	<u>Basis</u>	former	Services	Meters	Services	Lighting
No.							
920	Administrative Salaries	Prop. Exp(d)	(111)	38,299	24,248	53,717	16,257
921	Office Supplies	Prop. Exp(d)	(12)	4,097	2,594	5,746	1,739
923	Outside Services	Prop. Exp(d)	(16)	5,512	3,490	7,731	2,340
930.2	Misc. General Exp-Other	Prop. Exp(d)	(131)	45,156	28,589	63,334	19,168
	Directors Fees & Expenses	Prop. Exp(d)	(12)	3,971	2,514	5,569	1,686
931	Rents	Prop. Exp(d)	4	(1,338)	(847)	(1,876)	(568)
935	Maintenance of General Plant	Prop. Exp(d)	(28)	9,782	6,193	13,720	4,152
	Total Admin & General		(306)	105,480	66,781	147,941	44,773
403	Deprec. Distribution Plant	Net Plant	354,391	393,281	151,804	17,542	92,486
403	Deprec. General Plant	Net Plant	8,213	9,114	3,518	407	2,143
403	Total Depreciation	IVECT IGHT	362,604	402,395	155,322	17,948	94,629
408	Taxes Other Than Income Taxe	Rate Base	6,336	7,029	2,713	310	1,653
426.1	Donations	Rate Base	-	-	-	-	-
	Total Miscellaneous		6,336	7,029	2,713	310	1,653
	Total Interest on LTD		184,109	204,243	78,819	9,014	48,017
	Total Short Term Interest	Rate Base	473	525	202	23	123
	Total Costs		551,314	1,374,861	718,648	1,094,174	467,306

SHELBY ENER OOPERATIVE

Page _____if 442 Witness: James Adkins

Schedule C

CASE NO. 2016-00434

FUNCTIONALIZATION OF REVENUE REQUIREMENTS

FOOTNOTES

	 	 г					 		
					-			_	
							_		
(a)	Plant Balances								
_		Amount	Percent						
	Poles, Towers & Fixtures	24,800,540							
	Overhead Conductor	24,273,854							
	Underground Conductor	6,924,847							
	Subtotal	55,999,240	83.2%						
	Services	11,286,785	16.8%						
	Total	67,286,025	100.0%						
					1			_	
(b)	Expense Proportion								
		Stations	Lines	Transformers	Services	Meters	Lighting	Total	
###	#REF!								
583	Overhead Line Exp.	-	516,501		104,102	_		620,603	
584	Underground Line Exp		15,522		3,128	_		18,650	
585	Street Lighting - Signal Exp	p					900	900	
586	Meter Expense	-		-		262,229	-	262,229	
587	Consumer Installations	-		_ ,			179,692	179,692	
	Total	-	532,023		107,230	262,229	180,592	1,082,074	
	Percent	0.00%	49.17%	0.00%	9.91%	24.23%	16.69%	100.00%	

SHELBY ENER COOPERATIVE

CASE NO. 2016-00434

Page _____of US Vitness: James Adkins Schedule C

FUNCTIONALIZATION OF REVENUE REQUIREMENTS

FOOTNOTES

Г -									
[c]	Expense Proportion								
		Lines	Transformers	Services	Meters	Total			
1	L i				· ·	ĺ			
593	Maint. Overhead Lines	2,154,535	-	434,252	-	2,588,787			-
594	Maint of Underground Li	156,029	-	31,448	-	187,477			
595	Maint Line Transformers	_	(1,808)		-	(1,808)			
596	Maint of St Lg & Signal Sy	-	-	-	-	-			
597	Maintenance of Meters	-	-	-	10,434	10,434			
	Total	2,310,564	(1,808)	465,700	10,434	2,784,890			
	Percent	82.97%	-0.06%	16.72%	0.37%	100.00%			
(d)	Expense Proportion								
		Station	Lines	Transformers	Services	Meters	Consumer	Lighting	Total
<u> </u>	Total Operations		819,312		165,134	403,832		278,110	1,666,388
\dagger	Total Distribut Maintena	_	2,431,401.79	(1,902.39)	490,055.02	10,979.29			2,930,534
	Total Consumer Account		-	- 1,202,007	<u> </u>	-	506,849		506,849
	Total Customer Service	_	-		_	-	412,088	-	412,088
	Total	-	3,250,714	(1,902)	655,189	414,811	918,938	278,110	5,515,860
	Percent	0.00%	58.93%	-0.03%	11.88%	7.52%	16.66%	5.04%	100.00%

SHELBY ENER ... COOPERATIVE Case No. 2016-00434 NET INVESTMENT RATE BASE

hibit R
Page 6 of 42
Witness: James Adkins
Schedule D

								Consumer	
							Meters	& Accounting	Outdoor
	Description	\$\$\$\$	Stations	Lines	Transformers	Services	Consumer	Services	Lighting
360	Land & Land Rights	-		-					
362	Station Equipment		-						
364	Poles, Towers and Fixtures	24,800,540		24,800,540					
365	Overhead Conductor	24,273,854		24,273,854					
366	Underground Conduit	307,821		307,821					
367	UG Conductor	6,924,847		6,924,847					
368	Line Transformers	10,505,808			10,505,808				
369	Services	11,286,785				11,286,785			-
370	Meters	4,265,011					4,265,011		
371	Install. On Consumer Prem.	2,516,980							2,516,98
373	Street Ltg & Signal Systems	67,096							67,09
	Total Distribution Plant	84,948,742	-	56,307,061	10,505,808	11,286,785	4,265,011	-	2,584,07
			0.00%	66.28%	12.37%	13.29%	5.02%	0.00%	3.04
	Total General Plant	3,121,045	-	1,839,355	(1,076)	370,727	234,713	519,964	157,36
			0.0%	58.9%	0.0%	11.9%	7.5%	16.7%	5.0
	Total Utility Plant	88,069,787	-	58,146,416	10,504,732	11,657,511	4,499,724	519,964	2,741,44
	Accum. Depreciation	17,810,020	-	11,758,730	2,124,332	2,357,454	909,962	105,150	554,39
	Net Plant	70,259,767	-	46,387,686	8,380,400	9,300,057	3,589,762	414,813	2,187,04
		88,843,077	0.00%	66.02%	11.93%	13.24%	5.11%	0.59%	3,11
	CWIP	773,290	-	512,564	95,635	102,744	38,824		23,52
		71,033,057	-	46,900,251	8,476,034	9,402,801	3,628,587	414,813	2,210,57
	Plus								
	Cash Working Capital	873,319	-	576,592	104,167	115,598	44,620	5,156	27,18
	Materials & Supplies	298,301	-	196,948	35,581	39,485	15,241	1,761	9,28
	Prepayments	77,834	-	51,389	9,284	10,303	3,977	460	2,42
	Minus: Consumer Advances	17,909	-	11,871	2,215	2,379	899	-	54
	Net Investment Rate Base	72,264,602	-	47,713,308	8,622,851	9,565,807	3,691,525	422,190	2,248,92
	Percentage		0.00%	66.03%	11.93%	13.24%	5.11%	0.58%	3.11

SHELBY ENEF OOPERATIVE CASE No. 20.6-00434

Pagi bit 4/2
Wlitness: James Adkins
Schedule E

		Pro Forma		Power Supply		Distribution	l
Acct	Description	\$\$\$\$	Demand	Energy	Load Center	Station	Demand
No.		-		0,			
555	Demand Charges	6,449,265	6,449,265				
	Energy Charges	23,337,716	-	23,337,716			
	Load Center Charges	560,772			560,772		<u> </u>
	Power Factor Penalty	5,153	5,153				
_	Total Purchased Power	30,352,906	6,454,418	23,337,716	560,772		
<u> </u>	Constraint Court & Francisco	72.042	_				40.07
580 583	Operations Supv & Eng	72,813					16,67
584	Overhead Line Exp.	620,603	-				251,28
585	Underground Line Exp	18,650					4,75
586	Street Lighting - Signal Exp	262,229			<u> </u>	-	
587	Meter Expense Consumer Installations						
		179,692					14710
588	Misc. Distribution Exp	511,501				0	117,12
589	Rents					+	
	Total Operations	1,666,388				-	389,83
590	Maint Supv & Eng	27,614					10,67
593	Maint. Overhead Lines	2,588,787					1,048,19
594	Maint of Underground Lines	187,477					57,43
595	Maint Line Transformers	(1,808)			\ <u>-</u>	-	
596	Maint of St Lg & Signal Sys	(,,,,,,,,,,,,,,,,,,,,,,,,,,,,,,,,,,,,,,					
597	Maintenance of Meters	10,434		_			
598	Maint Misc Distrib Plant	118,030		<u>.</u>			45,60

SHELBY ENEF OOPERATIVE CASE NO 25 6-00434

Wlitness: James Adkins Schedule E

		Pro Forma	es	Transf	ormers	Services	Meters	Cons & Acct	Outdoor
Acct	Description	\$\$\$\$	Consumer	Demand	Consumer	Consumer	Consumer	Consumer	Lighting
No.				<u></u>					
555	Demand Charges	6,449,265							
	Energy Charges	23,337,716							•
	Load Center Charges	560,772							
	Power Factor Penalty	5,153					_		_
	Total Purchased Power	30,352,906							_
580	Operations Supv & Eng	72,813	19,127		· -	7,216	17,646		12,15
583	Overhead Line Exp.	620,603	265,221			104,102			
584	Underground Line Exp	18,650	10,767			3,128	_		
585	Street Lighting - Signal Exp	900							90
586	Meter Expense	262,229					262,229	·	_
587	Consumer Installations	179,692							179,69
588	Misc. Distribution Exp	511,501	134,363			50,688	123,957		85,36
589	Rents					<u> </u>			
	Total Operations	1,666,388	429,478			165,134	403,832		278,110
590	Maint Supv & Eng	27,614	12,240	(9)	(9)	4,618	103		
593	Maint. Overhead Lines	2,588,787	1,106,345	<u> </u>		434,252			
594	Maint of Underground Lines	187,477	130,048		1	-			
595	Maint Line Transformers	(1,808)		(907)	(901)		_		
596	Maint of St Lg & Signal Sys			<u>-</u>					-
597	Maintenance of Meters	10,434				_	10,434		
598	Maint Misc Distrib Plant	118,030	52,319	(38)	(38)	19,737	442		

Page of 47 Wlitness: James Adkins Schedule E

	l	Pro Forma		Power Supply		Distribution	
Acct	Description	\$\$\$\$	Demand	Energy	Load Center	Station	Demand
	Total Distribut Maintenance	2,930,534	-		-	-	1,161,89
901	Supervision	116,256					
902	Meter Reading Expense	178,127					
903	Cons Recds & Collections	315,292	#REF!				·
904	Uncollectible Accounts	(102,825)					
	Total Consumer Accounts	506,849			(
907	Supervision	32,951					
908	Customer Assist. Expense	80,297			_		
909	Customer Information Exp	62,500					
910	Misc Customer Service Exp	248,370					
912	Demonstration & Selling Exp	(12,029)					
	Total Customer Service	412,088					
	Total of Above	35,868,766	6,454,418	23,337,716	560,772		1,551,7
920	Administrative Salaries	322,430					88,49
921	Office Supplies	34,489					9,40
923	Outside Services	46,407				-	12,73
930.2	Misc. General Exp-Other	380,157			-	-	104,34
930.3	Directors Fees & Expenses	33,430					9,1
931	Rents	(11,262)				-	(3,0
935	Maintenance of General Plant	82,352				-	22,6
	Total Admin & General	888,004					243,7
		- 1					-

SHELBY ENER OOPERATIVE
CASE No. 22.6-00434

Page of 4/2
Wlitness: James Adkins
Schedule E

		Pro Forma	es	Transfo	ormers	Services	Meters	Cons & Acct	Outdoor
Acct	Description	\$\$\$\$	Consumer	Demand	Consumer	Consumer	Consumer	Consumer	Lighting
		. 2020 524							_
	Total Distribut Maintenance	2,930,534	1,300,953	(954)	(948)	458,607	10,979		
901	Supervision	116,256						116,256	
902	Meter Reading Expense	178,127		_				- 178,127	
903	Cons Recds & Collections	315,292					 -	315,292	
904	Uncollectible Accounts	(102,825)						(102,825)	
	Total Consumer Accounts	506,849		_				506,849	<u> </u>
907	Supervision	32,951		_				32,951	<u> </u>
908	Customer Assist. Expense	80,297		_				80,297	
909	Customer Information Exp	62,500						62,500	
910	Misc Customer Service Exp	248,370				_		248,370	
912	Demonstration & Selling Exp	(12,029)				-		(12,029)	
	Total Customer Service	412,088						412,088	
	Total of Above	35,868,766	1,730,431	(954)	(948)	623,741	414,811	918,938	278,110
920	Administrative Salaries	322,430	101,522	(56)	(55)	38,299	24,248	53,717	16,257
921	Office Supplies	34,489	10,859	(6)	(6)	4,097	2,594	5,746	1,739
923	Outside Services	46,407	14,612	(8)	(8)	5,512	3,490	7,731	2,340
930.2	Misc. General Exp-Other	380,157	119,698	(66)	(65)	45,156	28,589	63,334	19,168
930.3	Directors Fees & Expenses	33,430	10,526	(6)	(6)	3,971	2,514	5,569	1,686
931	Rents	(11,262)	(3,546)	2	2	(1,338)	(847)	(1,876)	(568
935	Maintenance of General Plant	82,352	25,930	(14)	(14)	_ 9,782	6,193	13,720	4,152
	Total Admin & General	888,004	279,602	(154)	(153)	105,480	66,781	147,941	44,773
		-							

Page of 22 Wlitness: James Adkins Schedule E

_		Pro Forma		Power Supply		Distribution	L
Acct	Description	<u>\$\$\$\$</u>	Demand	Energy	Load Center	Station	Demand
403	Deprec. Distribution Plant	2,971,150				-	913,601
403	Deprec. General Plant	68,854	-			-	21,172
_	Total Depreciation	3,040,004	-				934,773
408	Taxes Other Than Income Taxes	53,102				_	16,329
426.1	Donations	-	-			-	
	Total Miscellaneous	53,102	<u>-</u>			-	16,32
	Total Interest on LTD	1,542,945	-				474,461
	Total Short Term Interest	3,964	-			-	1,219
-	Total Costs	41,396,785	6,454,418	23,337,716	560,772	-	3,222,24

Page of Witness: James Adkins Schedule E

		Pro Forma	es	Transfo	ormers	Services	Meters	Cons & Acct	Outdoor
Acct	Description	\$\$\$\$	Consumer	Demand	Consumer	Consumer	Consumer	Consumer	Lighting
403	Deprec. Distribution Plant	2,971,150	1,048,045	177,719	176,672	393,281	151,804	17,542	92,486
403	Deprec. General Plant	68,854	24,288	4 <u>,11</u> 9	4,094	9,114	3,518	407	2,143
	Total Depreciation	3,040,004	1,072,333	181,838	180,766	402,395	155,322	17,948	94,629
408	· Taxes Other Than Income Taxes	53,102	18,732	3,177	3,159	7,029	2,713	310	1,653
426.1	Donations	-			-				
<u> </u>	Total Miscellaneous	53,102	18,732	3,177	3,159	7,029	2,713	310	1,653
	Total Interest on LTD	1,542,945	544,282	92,327	91,783	204,243	78,819	9,014	48,017
	Total Short Term Interest	3,964	1,398	237	236	525	202	23	123
_	Total Costs	41,396,785	- 3,646,777	276,471	274,842	1,343,413	718,648	1.094.174	467,306

Exhibit R
Page 22 of 42
Witness: James Adkins
Schedule F

	A	ccount 364 - Pole	S		
Pole	Investment	Number of Units	Unit Cost	Size	
35' & Under	2,634,217	13,291	198.20	35.00	
40 & 45'	11,840,278	21,056	562.32	45.00	
50 & Over	1,257,023	1,557	807.34	60.00	
Total for Sample	15,731,518	35,904			
X Variable - (Size)	33.87				
Zero Intercept	(863.64)				321.86
Use Minimum Size Pole			198.20		
Number of poles			35,904.00		
Consumer Related Investment			7,116,013.12		
Total Investment for sample			15,731,518		
Percent Customer Related		[45.23%		
Percent Demand Related		1	54.77%		

Page 23 of 42
Witness: James Adkins
Schedule F

	Account	365 - Overhead C	on	ductor	
Conductor	Investment	Number of Units		Unit Cost	Amps
8ACWC	144,436	3,382,293	\$	0.0427	100
1/0 ACSR	122,795	2,155,455	\$	0.0570	230
3/0 ACSR	215,626	1,012,084	\$	0.2131	315
4/0 ACSR	999,372	1,187,731	\$	0.8414	350
2 ACSR	5,550,889	9,450,023	\$	0.5874	175
4 ACSR	70,958	832,312	\$	0.0853	140
336 ACSR	2,570,689	2,183,060	\$	1.1776	500
6ACWC	20,278	336,616	\$	0.0602	140
Duplex	37,748	74,155	\$	0.5090	
Triplex	1,093,054	542,053	\$	2.0165	
#2 ACWC	321	16,101	\$	0.0199	
#4 ACWC	22,278	336,616	\$	0.0662	
#9 1/2 ACWC	1,663	54,226	\$	0.0307	
#2 3-7 Strand Copper	31,412	315,395	\$	0.0996	
4-3 Strand Copper	29,821	445,246	\$	0.0670	
# 6 Strand Copper	166	1,528	\$	0.1086	
1/0 7 Strand Copper	10,494	81,873	\$	0.1282	
4/0 Quadraplex	29,441	5,966	\$	4.9348	
2/0 Neural Copper	50	50	\$	1.0000	
350 MCM	893	610	\$	1.4639	
500 MCM	9,336	1,897	\$	4.9215	
#477 MCM	4,349	1,584	\$	2.7456	
1/0 Solid-ALXLP Conductor	374	290	\$	1.2897	
Total for Sample	10,966,443	22,417,164	\$	0.4892	
X Variable - (Size)	0.00298				
Zero Intercept	0.29412				
Total Amount of Conductor in Fee	t	22,417,164			
Use Zero Intercept		0.29412			
Minimum Size Investment -Con	sumer Related	6,593,286.67		60.12%	
Demand Related		4,373,156		39.88%	
Investment in Conductor		\$ 10,966,443		100.00%	

Page 24 of 42
Witness: James Adkins
Schedule F

	Account 36	7 - Underground (Conductor		
Conductor	Investment	Number of Units	Unit Cost	Amps	
4 URD Primary	276,154	32,719	8.44	240	
350 URD Triplex	569,555	59,455	9.58	320	
1/0 KLP 25KV Primary	2,378,857	599,628	3.97	185	
350 Primary UG	90,461	25,874	3.50	320	
500 Primary UG	80,044	6,394	12.52	520	
#2 Triplex URD	19,961	22,313	0.89	120	
4/0 URD Triplex	18,768	5,279	3.56	240	
1/0 UG Cable	4,218	3,546.00	1.19	185	
#2 Solid 15KV	10,361	15,437.00	0.67	182	
#4 Underground	374	578	0.65	140	
1/0 SOL, KLP Conductor	17,442	12,977	1.34	155	
# 10 URD	72	210	0.34	120	
#4 Duplex URD	240	370	0.65	184	
#6 Duplex	2,702	2,213	1.22	225	
2/0 URD Triplex	8,835	2,656	3.33	225	
4/0 QUAD UG	1,003	532	1.89	225	
32 UG Triplex	79	85	0.93	LLO	
Total for Sample	3,479,047	790,181	4.40		
X Variable - (Size)	0.02686				
Zero Intercept	-1.91445				
Total Amount of Conductor in Fe	가 가 그리 시에 나가 나를 하는데	790,181		\$	3.09
Use Minimum Size	Ci	3.05413		•	, 3.0.
Minimum Size Investment -Cor	sumer Related	2,413,318	69.37%		
Demand Related	isumer related	1,065,729	30.63%		
Investment in Conductor		3,479,047.00	100.00%		
Breakdown of Lines into Dema	and Related and C	onsumer Related	Components		
	Total Sample	Percent	Amount	Percent	Amount
	Investment	Consumer	Consumer	Demand	Demand
Underground Conductor	3,479,047	69.37%	2,413,317.57	30.63%	1,065,729
Overhead Conductor	10,966,443	60.12%	6,593,286.67	39.88%	4,373,156
Poles	15,731,518	45.23%	7,116,013.12	54.77%	8,615,505
	26,697,960		13,709,300		12,988,661
Percentage Allocations For Ov	erhead Lines		51.35%		48.65
	30,177,007		16,122,617		14,054,390
Percentage Allocation for All L			53.43%	_	46.57

Exhibit R
Page 25 of 42
Witness: James Adkins
Schedule F

		Account 368-Tra	ansformers		
Pole	Investment	Number	Unit Cost	Predicted	Size
		of Units		Value	
1.5KVA	16,287	30.00	542.89	1.50	
3.KVA CSP	7,200	49.00	146.94	3.00	
5KVA CSP	21,760	166.00	131.08	5.00	
10KVA CSP	728,571	1,988.00	366.48	10.00	
15KVA CSP	4,211,823	7,660.00	549.85	15.00	
25KVA CSP	1,469,741	2,256.00	651.48	25.00	
37.5 KVA	212,769	278.00	765.36	37.50	
50 KVA	143,187	165.00	867.80	50.00	
75KVA	81,798	65.00	1,258.43		
100 KVA	31,121	17.00	1,830.65		
167 KVA	29,448	18.00	1,636.00		
250 KVA	16,688	5.00	3,337.60		
500 KVA	40,741	11.00	3,703.73		
500 KVA URD	40,445	8.00	5,055.66		
1000 KVA	39,733	7.00	5,676.14		
200 KVA PDMT	186,492	23.00	8,108.35		
300 KVA PDMT	109,895	15.00	7,326.33		
750 KVA PDMT	174,189	16.00	10,886.81		
2500 & 3000 KVA PDMT	341,838	15.00	22,789.20		
500 KVA PDI	101,836	15.00	6,789.07		
225 KVA PDMT	31,860	6.00	5,310.00		
1500 KVA PDMT	101,196	8.00	12,649.50		
2000 KVA PDMT	82,964	4.00	20,741.00		
1000 KVA PDMT	58,064	6.00	9,677.33		
STEP DOWN TRANSFOMRER	60,678	10.00	6,067.80		
1500 KVA PAD MT	9,265	1.00	9,265.00		
Total Sample Investment	8,349,589	12,842	650.18		
X Variable - (Size)	16.52				
Zero Intercept	324.13				
Number of Transformers			12,842.00		
Zero Intercept			324.13		
Consumer Related Investment			4,162,455.86		
Total Investment		_	8,349,589.08		
Percentage of Investment Cons			49.85%		
Percentage of Investment Dema	nd Related		50.15%		

PAGE 24 OF 47
WITNESS: James Adkins
Schedule G

REVENUE REQUIREMENTS FOR EACH RATE CLASS

	Α	В	С	- D	
1					Schedule 12
2		Catengory		Enviro	Residential
3			Amount	Watts	Service
4	_	Purchased Power Costs			
5	-	Demand - EKPC Sched E-2	4,345,844		2,825,682
6		Demand - EKPC Sched B	2,108,574		
7		Load Center Charges	560,772		241,830
8		Total Purchased Power Demand	7,015,190	-	3,067,512
9					
10		Energy - EKPC Sched E-2	15,556,216	3,123	10,406,938
11		Energy - EKPC Sched B	7,781,500		
12					
13		Distribution Costs	_		-
14		Demand Related			
15		Lines	3,222,246		1,389,578
16		Transformers	276,471		176,118
17		Total Demand Realted	3,498,718	_	1,565,696
18					
19		Consumer Related		~	
20		Lines	3,646,777		2,752,575
21		Transformers	274,842		200,496
22		Services	1,343,413		1,013,365
23		Meters	718,648		536,100
24		Consumer Svc			
25		& Accouting	1,094,174		747,433
26		Total Consumer Related	7,077,854		5,249,968
27	•				
28		Outdoor Lighting	467,306		
29					
30	L	Total Costs	41,396,785	3,123	20,290,114
31					
32					
33	_	Purchased Power Demand Costs	7,015,190	<u>-</u>	3,067,512
34	<u> </u>	Purchased Power Energy Costs	23,337,716	3,123	10,406,938
35		Distribution Demand Costs	3,498,718		1,565,696
36		Distribution Consumer Costs	7,077,854		5,249,968
37		Distribution Outdoor Lighting	467,306		
38					
39			41,396,785	3,123	20,290,114

PAGE 27 OF 47 WITNESS: James Adkins Schedule G

REVENUE REQUIREMENTS FOR EACH RATE CLASS

	В	С	F	G	Н	1
1			Schedule 12	Schedule 15	Schedule 11	Schedule 2
2	Catengory		Residential	Prepay	General	Large
3		Amount	ETS	Service	Service	Power
4	Purchased Power Costs					
5	Demand - EKPC Sched E-2	4,345,844	-	154,913	414,484	933,484
6	Demand - EKPC Sched B	2,108,574	-			
7	Load Center Charges	560,772	-	13,130	37,975	78,937
8	Total Purchased Power Demand	7,015,190	-	168,043	452,460	1,012,421
9						
10	Energy - EKPC Sched E-2	15,556,216	13,491	504,801	1,694,567	2,802,694
11	Energy - EKPC Sched B	7,781,500				
12						
13	Distribution Costs					
14	Demand Related					
15	Lines	3,222,246	-	75,448	218,210	453,578
16	Transformers	276,471	-	9,686	26,698	19,720
17	Total Demand Realted	3,498,718	-	85,134	244,908	473,299
18						
19	Consumer Related					
20	Lines	3,646,777	-	135,863	735,922	7,020
21	Transformers	274,842	-	9,896	63,512	234
22	Services	1,343,413	4,085	50,018	270,931	4,418
23	Meters	718,648	2,161	26,461	143,330	10,595
24	Consumer Svc					
25	& Accouting	1,094,174	1,506	44,578	266,443	10,863
26	Total Consumer Related	7,077,854	7,752	266,816	1,480,138	33,130
27						
_	Outdoor Lighting	467,306				
29			-			
30	Total Costs	41,396,785	21,243	1,024,794	3,872,072	4,321,543
31				<u> </u>	<u> </u>	
32						
-	Purchased Power Demand Costs	7,015,190	-	168,043	452,460	1,012,421
	Purchased Power Energy Costs	23,337,716	13,491	504,801	1,694,567	2,802,694
\vdash	Distribution Demand Costs	3,498,718	-	85,134	244,908	473,299
	Distribution Consumer Costs	7,077,854	7,752	266,816	1,480,138	33,130
-	Distribution Outdoor Lighting	467,306		 :		
38		44 206 765	24 242	4.004.704	2 072 072	4 304 540
39	<u> </u>	41,396,785	21,243	1,024,794	3,872,072	4,321,543

PAGE OF 47-WITNESS: James Adkins Schedule G

REVENUE REQUIREMENTS FOR EACH RATE CLASS

	В	C	J	K	L	М
1			Schedule B1	Schedule B2	Outdoor	
2	Catengory		Large	Large	& Street	
3		Amount	Industrial Rate	Industrial Rate	Lighting	Total
4	Purchased Power Costs					
5	Demand - EKPC Sched E-2	4,345,844	-	-	17,281	4,345,844
6	Demand - EKPC Sched B	2,108,574	1,505,553	603,021		2,108,574
7	Load Center Charges	560,772	136,476	49,127	3,297	560,772
8	/ Total Purchased Power Demand	7,015,190	1,642,029	652,148	20,577	7,015,190
9						
10	Energy - EKPC Sched E-2	15,556,216	-	-	130,602	15,556,216
11	Energy - EKPC Sched B	7,781,500	5,174,681	2,606,820		7,781,500
12			<u> </u>			
13	Distribution Costs					
14	Demand Related					
15	Lines	3,222,246	784,204	282,285	18,943	3,222,246
16	Transformers	276,471	31,000	12,495	755	276,471
17	Total Demand Realted	3,498,718	815,204	294,781	19,698	3,498,718
18		<u> </u>				
19	Consumer Related					
20	Lines	3,646,777	12,001	3,170	226	3,646,777
21	Transformers	274,842	364	204	137	274,842
22	Services	1,343,413	-	_	596	1,343,413
23	Meters	718,648	-	-	-	718,648
24	Consumer Svc					
25	& Accouting	1,094,174	6,313	16,642	397	1,094,174
26	Total Consumer Related	7,077,854	18,678	20,016	1,357	7,077,854
27						
28	Outdoor Lighting	467,306			467,306	467,306
29						
30	Total Costs	41,396,785	2,475,911	966,944	639,540	41,396,785
31						
32						
33	Purchased Power Demand Costs	7,015,190	1,642,029	652,148	20,577	7,015,190
34	Purchased Power Energy Costs	23,337,716	5,174,681	2,606,820	130,602	23,337,716
35	Distribution Demand Costs	3,498,718	815,204	294,781	19,698	3,498,718
36	Distribution Consumer Costs	7,077,854	18,678	20,016	1,357	7,077,854
37	Distribution Outdoor Lighting	467,306			467,306	467,306
38						-
39		41,396,785	7,650,592	3,573,764	639,540	41,396,785

SHELBY ENERGY COOPERATIVE

Page 29 of 42
Witness: James Adkins
Schedule I

Case No. 2016-00434

Consumer Related Costs Allocators

A. Lines (poles and conduit)

•	Number of Consumers					Allocation Percent
Schedule 12 - Residential	12,156					75.48%
Off-Peak Marketing-Ets	0					0.00%
Schedule 15 - Prepay Service	600					3.73%
Schedule 11 - General Service	3,250					20.18%
Schedule 2 - Large Power	53					0.19%
Schedule B1 - Large Industrial Rate	14					0.33%
Schedule B2 - Large Industrial Rate	1					0.09%
Schedule 5 - Outdoor & Security Lights	31					0.01%
Envirowatts						0.00%
	16,105					1.0000
Schedule 5 - Outdoor & Security Lights B. Transformers	31	M	linimum			
	Number of	Tra	insformei	Relative		Allocation
Rate Class	Consumers	_	Cost	Cost	Weight	Percent
Schedule 12 - Residential Off-Peak Marketing-Ets	12,156	\$	549.85	1.00	12,156.00	72.949% 0.000%
Schedule 15 - Prepay Service	600	\$	549.85	1.00	600.00	3.601%
Schedule 11 - General Service	3,250		651	1.18	3,850.70	23.108%
Schedule 2 - Large Power	53		147	0.27	14.16	0.085%
Schedule B1 - Large Industrial Rate	14		868	1.58	22.10	0.133%
Schedule B2 - Large Industrial Rate	1		6,789	12.35	12.35	0.074%
Schedule 5 - Outdoor & Security Lights	31		147	0.27	8.28	0.050%
Envirowatts	_	N.	A		-	0.000%
	16,105				16,663.60	100.0%

SHELBY ENERG & COOPERATIVE

Page 30 of 47 Witness: James Adkins Schedule I

Case No. 2016-00434

Consumer Related Costs Allocators

C. Services		Minim			
		Service	Relative		Allocation
Rate Class	# of Consume	Cost	Cost	Weight	Percent
Schedule 12 - Residential	12,156	27.74	1.00	12,156.00	75.43%
Off-Peak Marketing-Ets	49	27.74	1.00	49.00	0.30%
Schedule 15 - Prepay Service	600	27.74	1.00	600.00	3.72%
Schedule 11 - General Service	3,250	27.74	1.00	3,250.00	20.17%
Schedule 2 - Large Power	53	27.74	1.00	53.00	0.33%
Schedule B1 - Large Industrial Rate	14	-	-	-	0.00%
Schedule B2 - Large Industrial Rate	1	-	-	-	0.00%
Schedule 5 - Outdoor & Security Lights	31	6.40	0.23	7.15	0.04%
Envirowatts	-		-	*	0.00%
	16,154			16,115.15	1.00

D. Meters		Minimum			
		Meter	Relative		Allocation
Rate Class	# of Consume	Cost	Cost	Weight	Percent
Schedule 12 - Residential	12,156	124.44	1.00	12,156.00	74.60%
Off-Peak Marketing-Ets	49	124.44	1.00	49.00	0.30%
Schedule 15 - Prepay Service	600	124.44	1.00	600.00	3.68%
Schedule 11 - General Service	3,250	124.44	1.00	3,250.00	19.94%
Schedule 2 - Large Power	53	564.09	4.53	240.25	1.47%
Schedule B1 - Large Industrial Rate	14	-	-	-	0.00%
Schedule B2 - Large Industrial Rate	14	-	-	-	0.00%
Schedule 5 - Outdoor & Security Lights	31	-	-	-	0.00%
Envirowatts	-	-	-	-	
	16,167			16,295.25	1.00

SHELBY ENERG. COOPERATIVE

Page 31 of 42
Witness: James Adkins
Schedule I

Case No. 2016-00434

E. Consumer & Accounting Services Consumer Related Costs Allocators

Rate Class	Number of Consumers	Relative Weight Meter Read	Relative Weight Cons Rcds	Relative Weight Cust Asst	Combined Relative Weights	Weight	Allocation Percent
Schedule 12 - Residential	12,156	1.00	4.00	1.00	6.00	72,936	68.31%
Off-Peak Marketing-Ets	49	1.00	1.00	1.00	3.00	147	0.14%
Schedule 15 - Prepay Service	600	1.00	5.00	1.25	7.25	4,350	4.07%
Schedule 11 - General Service	3,250	1.00	5.00	2.00	8.00	26,000	24.35%
Schedule 2 - Large Power	53	2.00	0.50	8.00	20.00	1,060	0.99%
Schedule B1 - Large Industrial Rate	14	4.00	20.00	20.00	44.00	616	0.58%
Schedule B2 - Large Industrial Rate	14	4.00	72.00	40.00	116.00	1,624	1.52%
Schedule 5 - Outdoor & Security Lights	31	-	0.25	1.00	1.25	39	0.04%
Envirowatts	-	-	-	0.50	0.50	=	0.00%
					_	106,771.75	100.00%

	Me	ter Reading		Co	ords	
			Relative Weight			Relative Weight
	Factor	_Weight_		Factor	Weight	
Schedule 12 - Residential	1.00	1.00	1.00	4.00	1.00	4.00
Off-Peak Marketing-Ets	1.00	1.00	1.00	3.00	1.00	3.00
Schedule 15 - Prepay Service	1.00	1.00	1.00	1.00	1.00	1.00
Schedule 11 - General Service	1.00	1.00	1.00	4.00	2.00	8.00
Schedule 2 - Large Power	2.00	1.00	2.00	0.25	2.00	0.50
Schedule B1 - Large Industrial Rate	4.00	1.00	4.00	5.00	4.00	20.00
Schedule B2 - Large Industrial Rate	4.00	1.00	4.00	12.00	6.00	72.00
Schedule 5 - Outdoor & Security Lights	-	1.00	-	0.50	6.00	0.25
Envirowatts	-		-	-	1.00	-

SHELBY ENERGI COOPERATIVE

__hibit R Witness: James Adkins Schedule I

Case No. 2016-00434

Consumer Related Costs Allocators

Relative Weight Weight Factor 1.00 1.00 1.00 1.00 1.00 1.00 1.00 1.25 1.25 1.00 2.00 2.00 8.00 2.00 4.00 2.00 4.00 20.00 2.00 40.00 20.00 2.00 1.00 10.00

1.00

0.50

0.50

Schedule 12 - Residential

Schedule 15 - Prepay Service

Schedule 11 - General Service

Schedule B1 - Large Industrial Rate

Schedule B2 - Large Industrial Rate

Schedule 5 - Outdoor & Security Lights

Schedule 2 - Large Power

Off-Peak Marketing-Ets

Envirowatts

Consumer Assistance

Page 33 of 42
Witness: James Adkins]

					· control of				
A. Energy Sales	Allocation is p	roportional on	actual sales t	o end use cus	tomers				
	Schedule 12	Schedule 12	Schedule 15	Schedule 11	Schedule 2	Schedule B1	Schedule B2	Outdoor	
	Residential	Residential	Prepay	General	Large	Large	Large	& Street	Total
<u>Month</u>	Service	ETS	Service	Service	Poewr	Industrial Rate		Lighting	
August	17,174,695	967	870,284	2,739,123	4,543,164	11,045,414	5,831,557	207,287	42,412,491
September	13,841,511	2,294	473,055	2,460,851	4,266,648	10,180,109	5,487,469	204,948	36,916,885
October	11,606,299	10,184	483,391	2,328,156	4,238,565	10,324,608	5,468,976	206,069	34,666,248
November	14,697,943	30,292	820,517	2,413,762	4,040,863	9,647,402	5,153,374	208,106	37,012,259
December	17,433,737	39,652	1,032,504	2,582,570	4,158,523	9,598,393	5,108,500	207,025	40,160,904
January	24,223,972	63,486	1,136,214	3,188,907	4,742,109	10,211,443	5,265,218	205,734	49,037,083
February	21,864,580	60,018	994,394	3,046,225	4,530,958	9,856,916	5,110,716	202,068	45,665,875
March -	14,419,581	27,747	738,181	2,444,967	4,310,673	10,595,459	5,207,473	202,832	37,946,913
April	12,607,289	13,573	575,030	2,391,175	4,226,374	10,526,408	5,125,289	201,704	35,666,842
May	12,005,147	4,640	621,024	2,292,839	4,326,537	11,133,512	5,411,781	202,904	35,998,384
June	16,773,599	187	799,147	2,876,605	4,510,470	11,695,657	5,232,369	201,157	42,089,191
July	18,607,133	84	927,366	3,028,372	4,689,401	11,355,039	5,157,411	200,522	43,965,328
Total - EKPC Schedul E	195,255,486	253,124	9,471,107	31,793,552	52,584,285		-	2,450,356	291,807,910
Percent	66.91%	0.09%	3.25%	10.90%	18.02%	0.00%	0.00%	0.84%	100.00%
Total - EKPC Schedul B									
Percent						126,170,360	63,560,133		189,730,493
						66.50%	33.50%		100.00%

Page 34 of 42
Witness: James Adkins]
Schedule H

B. Wholesale Billing CF	Contributions								
b. Wholesale billing Cr	Contributions								
	Schedule 12	Schedule 12	Schedule 15	Schedule 11	Schedule 2	Schedule B1	Schedule B2	Outdoor	
	Residential	Residential	Prepay	General	Large	Large	Large	& Street	Total
Month	Service	ETS	Service	Service	Poewr	Industrial Rate	Industrial Rate	Lighting	
August	34,700	-	3,169	6,936	11,169	21,674	8,735		86,383
September	34,331	-	1,658	8,552	11,320	20,996	8,735	-	85,592
October	20,522	-	1,023	3,466	9,546	20,252	8,530	-	63,339
November	31,508	-	1,815	5,005	9,805	20,267	8,243	511	77,154
December	33,471	-	1,666	4,876	10,718	19,284	8,173	507	78,695
January	56,149	-	2,374	3,429	13,292	19,472	8,113	507	103,336
February	48,807	-	2,538	4,133	12,483	19,598	8,268	506	96,333
March	35,666	-	1,878	2,187	12,704	20,142	7,914	504	80,995
April	25,136	-	1,355	2,640	12,901	20,863	8,120	1-	71,015
May	23,945	-	1,327	6,298	9,843	22,175	8,286	-	71,874
June	33,879	-	1,897	7,490	10,832	23,400	8,545	-	86,043
July	36,401	-	2,025	5,791	12,325	23,343	9,058	-	88,943
Total - EKPC Schedul E	414,515		22,725	60,803	136,938		-	2,535	637,516
Percent	65.02%	0.00%	3.56%	9.54%	21.48%	0.00%	0.00%	0.40%	100.00%
Total - EKPC Schedul B						251,466	100,720		352,186
Percent						71.4%	28.6%		100%
Used to allocate wholesal	e power demand	costs to rate cla	sses. Wholesa	ale power dema	and is billed on	basis of CP den	nand.		

Page 35 of 4/2
Witness: James Adkins]
Schedule H

C. Monthly Peak	Demands for Each Rate	Class							
	Schedule 12	Schedule 12	Schedule 15	Schedule 11	Schedule 2	Schedule B1	Schedule B2	Outdoor	
	Residential	Residential	Prepay	General	Large	Large	Large	& Street	Total
Month	Service	ETS	Service	Service	Poewr	Industrial Rate	Industrial Rate	Lighting	
August	34,756	-	3,174	7,089	12,002	21,715	8,735	514	87,985
September	34,331	-	1,658	8,552	11,924	21,040	8,735	504	86,744
October	23,511	-	1,173	3,466	11,337	20,291	8,530	508	68,816
November	38,322	-	1,925	5,005	11,301	20,272	8,243	511	85,579
December	41,020	-	2,041	4,876	11,503	19,278	8,173	507	87,398
January	56,149	-	2,448	4,901	13,292	19,520	8,113	507	104,930
February	48,807	-	2,538	4,961	12,483	19,616	8,268	507	97,180
March	36,533	-	1,922	4,247	12,704	20,170	7,914	506	83,996
April	27,012	-	1,456	6,601	12,901	20,900	8,120	504	77,494
May	28,645	~	1,588	6,298	11,829	22,223	8,286	505	79,374
June	34,850	-	1,952	7,490	11,778	23,430	8,545	505	88,550
July	42,288	•	2,353	6,586	12,600	23,370	9,058	505	96,760
Total	446,224	-	24,228	70,072	145,654	251,825	90,648	6,083	1,034,734
Percent	43.12%	0.00%	2.34%	6.77%	14.08%	24.34%	8.76%	0.59%	100.00%
Jsed to allocate dis	tribution demand related	costs to approp	oriate rate class	ses					

Page 36 of 42
Witness: James Adkins]
Schedule H

2,458	2,461	2,462	2,456	2,458	2,463	2,471	2,478	2,484	2,490	2,492
D. Sum of C	onsumers In	dividual Monthl	y Peak Deman	ds						
		Schedule 12	Schedule 12	Schedule 15	Schedule 11	Schedule 2	Schedule B1	Schedule B2	Outdoor	
		Residential	Residential	Prepay	General	Large	Large	Large	& Street	Total
Month		Service	ETS	Service	Service	Poewr	Industrial Rate	Industrial Rate	Lighting	
August		102,777		9,385	18,537	13,029	21,561	8,735	514	174,538
September		104,535	-	5,048	19,183	12,864	20,885	8,735	504	171,754
October		115,281	-	5,751	16,439	12,688	20,140	8,530	508	179,337
November		133,055	-	6,682	21,330	13,433	20,103	8,243	511	203,357
December		131,813	-	6,559	21,500	12,930	19,116	8,173	507	200,598
January		123,492	:=:	6,272	12,927	13,754	19,339	8,113	507	184,404
February		130,728	-	6,799	16,745	13,588	19,426	8,268	506	196,060
March		126,956		6,678	16,051	13,916	19,988	7,914	504	192,007
April		119,787		6,457	16,263	12,705	20,747	8,120	505	184,584
May		115,173		6,386	19,380	12,824	22,068	8,286	506	184,623
June		105,088	-	5,885	19,467	13,126	23,284	8,545	505	175,900
July		110,935	•	6,172	17,379	14,099	23,222	9,058	506	181,371
Total		1,419,620	-	78,074	215,201	158,956	249,879	100,720	6,083	2,228,533
Percent		63.70%	0.00%	3.50%	9.66%	7.13%	11.21%	4.52%	0.27%	100.00%

CASE NO. 2016-00434

Page 37 of 42
Witness: James Adkins]
Schedule J

REVENUE FROM RATES MATCHED WITH REVENUE REQUIREMENTS

			Schedule 12	Schedule 12	Schedule 15	Schedule 11
		Enviro	Residential	Residential	Prepay	General
	Amount	Watts	Service	ETS	Service	Service
Normalized Revenue from Rates	\$39,969,502	3,715	18,776,920	15,486	906,485	3,429,381
Wholesale Demand Costs						
Generation	6,454,418		2,825,682	V	154,913	414,484
Distribution Substation	560,772		241,830	-	13,130	37,975
Total Wholesale Demand	7,015,190	-	3,067,512	-	168,043	452,460
Wholesale Energy Costs	23,337,716	3,123	10,406,938	13,491	504,801	1,694,567
Total Wholesale Costs	30,352,906	3,123	13,474,450	13,491	672,844	2,147,027
Gross Margin	9,616,596	592	5,302,470	1,995	233,641	1,282,354
Distribution Demand Costs						
Lines	3,222,246		1,389,578	-	75,448	218,210
Transformers	276,471		176,118	-	9,686	26,698
Total Distribution Demand	3,498,718		1,565,696	-	85,134	244,908
Distribution Consumer						
Lines	3,646,777		2,752,575	-	135,863	735,922
Transformers	274,842		200,496	-	9,896	63,512
Services	1,343,413		1,013,365	4,085	50,018	270,931
Meters	718,648		536,100	2,161	26,461	143,330
Consumer Services	1,094,174	-	747,433	1,506	44,578	266,443
Lighting	467,306		-			
Total Distribution Consumer	7,545,161	4	5,249,968	7,752	266,816	1,480,138
Total Distribution Costs	11,043,879	-	6,815,664	7,752	351,949	1,725,046
Margin before Other Revenue	(1,427,283)	592	(1,513,194)	(5,757)	(118,309)	(442,691)
Allocation of Other Elec. Revenue	637,530		517,932	-	25,004	94,594
Allocation of Misc. Revenue	142,353	-	115,648	-	5,583	21,122
, modulon or whoe. Revenue	172,000		110,040		0,000	21,122
Net Margin	(647,399)	592	(879,613)	(5,757)	(87,722)	(326,975)

SHELBY ENERGY COOPERATIVE CASE NO. 2016-00434 REVENUE FROM RATES MATCHED WITH REVENUE REQUIREMENTS

Page 39 of 42 Witness: James Adkins]

Schedule J

	Schedule 2	Schedule B1	Schedule B2	Outdoor	
	Large	Large	Large	& Street	
	Power	Industrial Rate	Industrial Rate	Lighting	Total
Normalized Revenue from Rates	4,178,722	8,511,553	3,610,886	536,355	39,969,502
Wholesale Demand Costs					
Generation	933,484	1,505,553	603,021	17,281	6,454,418
Distribution Substation	78,937	136,476	49,127	3,297	560,772
Total Wholesale Demand	1,012,421	1,642,029	652,148	20,577	7,015,190
Wholesale Energy Costs	2,802,694	5,174,681	2,606,820	130,602	23,337,716
Total Wholesale Costs	3,815,115	6,816,710	3,258,967	151,179	30,352,906
Gross Margin	363,607	1,694,843	351,918	385,176	9,616,596
Distribution Demand Costs					
Lines	453,578	784,204	282,285	18,943	3,222,246
Transformers	19,720	31,000	12,495	755	276,471
Total Distribution Demand	473,299	815,204	294,781	19,698	3,498,718
Distribution Consumer					-
Lines	7,020	12,001	3,170	226	3,646,777
Transformers	234	364	204	137	274,842
Services	4,418	-	-	596	1,343,413
Meters	10,595	-	-	-	718,648
Consumer Services	10,863	6,313	16,642	397	1,094,174
Lighting				467,306	467,306
Total Distribution Consumer	33,130	18,678	20,016	468,663	7,545,161
Total Distribution Conta	500 400	022.000	244 707	400 004	- 44 040 070
Total Distribution Costs	506,428	833,882	314,797	488,361	11,043,879
Margin before Other Revenue	(142,821)	860,961	37,121	(103,185)	(1,427,283)
					=
Allocation of Other Elec. Revenue	-	-	-	-	637,530
Allocation of Misc. Revenue	-	•		-	142,353
					+
Net Margin	(142,821)	860,961	37,121	(103,185)	(647,399)

SHELBY ENER COPERATIVE CASE NO: 2016-00434 INCREASE FOR EACH RATE CLASS

hibit R
Page 4 of 42
Witness: James Adkins
Schedule K

	Eı	nviro-	Sc	hedule 12	Sc	hedule 12	S	chedule 15	S	chedule 11
	V	Vatts	Re	esidential	Re	esidential		Prepay		General
				Service	ETS		Service			Service
Revenue Requirements						_				
Total Costs	\$_	3,123	\$ 2	0,290,114	63	21,243	\$	1,024,794	\$	3,872,072
Plus Margin Requirements		-		705,916		18,340		116,393		73,960
Revenue Requirements	\$	3,123_	\$ 2	0,996,030	\$	39,583	\$	1,141,187	\$	3,946,033
Minus Revenue from Rates		3,715	1	8,776,920		15,486		906,485		3,429,381
Increase Amount		(592)		2,219,110		24,097		234,702		516,651
Less: Other Revenue	}	-		633,581		-		30,587		115,716
Net Increase Amount	<u> </u>	(592)		1,585,529		24,097		204,115		400,935
Less: Increase for Rate Clas	ses		\$	1,150,630	\$	413	\$	83,237	\$	287,006
Under (Over) Recovery	\$	(592)	\$	434,899	\$	23,684	\$	120,878	\$	113,929
Statement of Operations with								-		
Revenue from Rates		3,715	1	8,776,920		15 _. 486		906,485		3,429,381
Rate Increase	\$	-	\$	1,150,630	63	413	\$	83,237	\$	287,006
Purchased Power Costs		3,123	1	3,474,450		13,491		672,844		2,147,027
Gross Margins		592		6,453,100		2,408		316,878		1,569,360
Distribution Costs		-		6,815,664		7,752		351,949		1,725,046
Margins before Other Rev.	l	592		(362,564)		(5,344)		(35,072)		(155,685)
Plus Other Revenue		•		633,581		-		30,587		115,716
Net Margins with Increase	\$	592	\$	271,017	\$	(5,344)	\$	(4,485)	\$	(39,969)
		_				_				
Interest Expense		-		941,221	_	24,453		155,191		98,614
TIER		-		1.29		0.78		0.97		0.59
OTIER				1.17		0.78		0.94		0.38
Rate Base				4,651,694		664,060		9,400,842		2,130,421
Return on Rate Base			├ -	2.71%		2.88%	—	1.60%		2.75%
Actum on Nate Dage	 		├-	2.7 170		2.0070		1.0076		2.7070

SHELBY ENER COOPERATIVE CASE NO. 2016-00434 INCREASE FOR EACH RATE CLASS

Page 4 f 42
Witness: James Adkins
Schedule K

	S	chedule 2	s	chedule B1	S	chedule B2		Outdoor		
	Large			Large		Large		& Street	Total	
·		Power	Industrial Rate		Industrial Rate		Lighting			
Revenue Requirements								· · · · · ·		
Total Costs	\$	4,321,543	\$	7,650,592	\$	3,573,764	\$	639,540	\$ 41,396,	785
Plus Margin Requirements		62,715		103,900		37,403		38,583	\$ 1,157,	209
Revenue Requirements	\$	4,384,258	\$	7,754,492	\$	3,611,167	\$	678,122	\$ 42,553,	994
Minus Revenue from Rates		4,178,722		8,511,553		3,610,886		536,355	39,969,	502
Increase Amount		205,536		(757,061)		281		141,767	2,584,	,491
Less: Other Revenue		-		-		-		-	779,	,884
Net Increase Amount		205,536		(757,061).		281		141,767	1,804	608
Less: Increase for Rate Clas	\$	121,818	\$	251,625	\$	60,507	\$	42,314	1,997,	,550
Under (Over) Recovery	\$	83,718	\$	(1,008,686)	\$	(60,226)	\$	99,453	\$ (192,	,942)
			L_							
Statement of Operations with										
Revenue from Rates		4,178,722		8,511,553		3,610,886		536,355	39,969	,502
Rate Increase	\$	121,818	\$	251,625	\$	60,507	\$	42,314	1,997,	
Purchased Power Costs		3,815,115		6,816,710		3,258,967		151,179	30,352,	,906
Gross Margins		485,425		1,946,468		412,425		427,490	11,614,	,146
Distribution Costs		506,428		833,882		314,797		488,361	11,043	,879
Margins before Other Rev.		(21,003)		1,112,586		97,628		(60,871)	570,	,267
Plus Other Revenue				-						,884
Net Margins with Increase	\$	(21,003)	\$	1,112,586	()	97,628	\$	(60,871)	\$ 1,350	,151
Interest Expense		83,620		138,533		49,870		51,443	1,542,	
TIER		0.75		9.03		2.96		(0.18)		1.88
OTIER		0.75		9.03		2.96		(0.18)		1.78
Rate Base		3,664,727		6,165,078		2,237,044		2,397,186	71,311,	.052
Return on Rate Base		1.71%		20.29%		6.59%		-0.39%		.06%

SHELBY ENERGY COOPERATIVE

Witness: James Adkins Schedule L

Case No. 2016-00434

Unbundled Rate Base

			Schedule I	Schedule I	Schedule II	Schedule II	Schedule III	Schedule IV	Schedule IV-A	Schedule VI	
			Residential,	Marketing	Sml Com	Sml Com	3 Phase Schl	Large Power	Large Power	Outdoor	
		Amount	Schl & Chur	Rate	1 Phase	3 Phase	& Churches	2500 kW Plus	50-2500 kW	Lights	Total
Function	Classification	1									
Stations											
	Demand	-	-	-	-	-		-	-	-	-
Lines		47,713,308									
	Demand	23,212,708	10,010,368		543,519	1,571,960	3,267,529	5,649,317	2,033,552	136,463	23,212,708
	Consumer	24,500,600	18,492,971	-	4,944,238	47,160	80,629	21,298	1,521	-	23,587,818
Transform	ier	8,622,851									
	Demand	4,324,168	2,754,581	-	151,492	417,569	308,433	484,857	195,434	11,803	4,324,168
	Consumer	4,298,683	3,135,865	154,781	993,361	3,654	5,700	3,185	2,137	-	4,298,683
Services											V
	Consumer	9,565,807	7,215,690	356,154	1,929,170	31,460	-	-	4,246	-	9,536,721
Meters											
	Consumer	3,691,525	2,753,820	135,924	736,255	54,426		-	-	-	3,680,425
Consumer	Acct & Serv.	422,190	288,399	17,200	102,808	4,191	2,436	6,422	153	-	421,609
Outdoor L	ighting	2,248,920								2,248,920	2,248,920
Total		72,264,602	44,651,694	664,060	9,400,842	2,130,421	3,664,727	6,165,078	2,237,044	2,397,186	71,311,052

Shelby Energy Cooperative
Case No. 2016-00434
Statement of Operations, Adjusted

page 1 of 4 Witness: James Adkins

Exhibit S

•	Actual <u>Test Year</u>	Normalized <u>Adjustments</u>	Normalized <u>Test Year</u>	Proposed Increase	Proposed Test Year
	<u>Tost Toda</u>	- tajasemones	10501001	more days	10001001
Operating Revenues:					
Base rates	\$ 39,969,502	\$ -	\$ 39,969,502	\$ 1,997,640	\$ 41,967,142
Fuel and surcharge	2,763,519	(2,763,519)	-		-
Other electric revenue	634,621	2,909	637,530	·	637,530
	43,367,642	(2,760,610)	40,607,032	1,997,640	42,604,672
Operating Expenses:					
Cost of power:					
Base rates	30,352,946	(40)	30,352,906		30,352,906
Fuel and surcharge	2,427,842	(2,427,842)	-		_
Distribution - operations	1,639,712	26,676	1,666,388		1,666,388
Distribution - maintenance	3,433,368	(502,835)	2,930,533		2,930,533
Consumer accounts	510,028	(3,178)	506,850		506,850
Customer service	428,204	(4,087)	424,117		424,117
Sales	(11,891)	(138)	(12,029)		(12,029)
Administrative and general	987,129	(99,124)	888,005		888,005
Total operating expenses	39,767,338	(3,010,568)	36,756,770		36,756,770
Depreciation	2,617,512	422,492	3,040,004		3,040,004
Taxes - other	53,103	-	53,103		53,103
Interest on long-term debt	1,471,969	70,976	1,542,945		1,542,945
Interest expense - other	15,561	(11,597)	3,964		3,964
Other deductions	6,869	(6,868)	1		1
Total cost of electric service	43,932,352	(2,535,565)	41,396,787		41,396,787
Utility operating margins	(564,710)	(225,045)	(789,755)	1,997,640	1,207,885
Nonoperating margins, interest	39,459	-	39,459		39,459
Income from equity investments	35,101	_	35,101		35,101
Nonoperating margins, other	5,493	_	5,493		5,493
G&T capital credits	1,810,069	(1,810,069)	-		- -
Other capital credits	62,300		62,300		62,300
Net Margins	\$ 1,387,712	\$ (2,035,114)	\$ (647,402)	\$ 1,997,640	\$ 1,350,238
TIER	1.94		0.58		1.88
(Net margins + long-term interes	t / long-term inter	est)			
(Met margins) long term meteres	, ,				

Shelby Energy Cooperative Case No. 2016-00434 Balance Sheet, Adjusted July 31, 2016

Exhibit S page 2 of 4 Witness: James Adkins

•			
	Actual <u>Test Year</u>	Adjustments to Test Year	Adjusted <u>Test Year</u>
<u>Assets</u>			
Electric Plant:			
In service	\$ 88,069,787		\$ 88,069,787
Under construction	773,290		773,290
	88,843,077		88,843,077
Less accumulated depreciation	17,810,020	425,821	18,235,841
	71,033,057	(425,821)	70,607,236
Investments	23,313,171		23,313,171
Current Assets:			
Cash and temporary investments	979,041		979,041
Accounts receivable, net	3,838,184		3,838,184
Material and supplies	766,261		766,261
Prepayments and current assets	122,406		122,406
	5,705,892		5,705,892
Net change in assets and defer debits	<u> </u>	581,054	581,054
Total	\$ 100,052,120	<u>\$ 155,233</u>	\$ 100,207,353
Equity and Liabilities			
Manakana		B	
Margins:	\$ 2.063.480		\$ 2.063.480
Other equities Patronage capital	\$ 2,063,480 38,247,532	155,233	\$ 2,063,480 38,402,765
Patronage Capital	40,311,012	155,233	40,466,245
		100,200	
Long Term Debt	51,057,115		51,057,115_
Accumulated postretirement benefits	1,995,976		1,995,976
Current Liabilities:			
Notes payable	205,652		205,652
Accounts payable	3,934,965		3,934,965
Consumer deposits	1,540,868		1,540,868
Accrued expenses	640,094		640,094
- .	6,321,579		6,321,579
Consumer advances for construction	366,438		366,438_
Total	\$ 100,052,120	\$ 155,233	\$ 100,207,353

Shelby Energy Cooperative Case No. 2016-00434 Summary of Adjustments to Test Year

Exhibit S page 3 of 4 Witness: James Adkins

	Exhibit 1	Exhibit 2	Exhibit 3	Exhibit 4	Exhibit 5	Exhibit 6	Exhibit 7	Exhibit 8	Exhibit 9	Exhibit 10	Exhibit 11	Exhibit 12	Exhibit 13	Exhibit 14 Norm	Exhibit 15	Exhibit 16	
	<u>Salaries</u>	Payroll <u>Taxes</u>	<u>Deprec</u>	Property <u>Tax</u>	Interest	R-O-W Contract	Retirement		Professiona <u>Fees</u>		Misc Expenses	Rate <u>Case</u>	<u>EKPC</u>	Purchase Power	Revenue	Additional <u>Revenue</u>	<u>Total</u>
Operating Revenues: Base rates Fuel and surcharge Other electric revenue															- (2,763,519)	2,909	- (2,763,519) 2,909
	-	-	-	-	-	-	-	-	-	-		-	-	-	(2,763,519)	2,909	(2,760,61 0)
Operating Expenses: Cost of power: Base rates Fuel and surcharge								,						. (40) (2,427,842)			(40)
Distribution - operations Distribution - maintenan Consumer accounts Customer service Sales	(4,184) (6,035) (2,532) (3,138) (99)	(433) (625) (262) (325) (10)	778 1,391 358 295	31 <u>.</u> 741		(495,798)	(1,226) (1,768) (742) (919) (29)						~	(2,427,842)			(2,427,842) 26,676 (502,835) (3,178) (4,087) (138)
Administrative and gene	(2,667)	(276)	507	1,168			(781)		(31,332)	(73,181)	(17,562)	25,000					(99,124)
Total operating expens	(18,655)	(1,932)	3,329	32,909	-	(495,798)	(5,464)	-	(31,332)	(73,181)	(17,562)	25,000	-	(2,427,882)	-	-	(3,010,568)
Depreciation Taxes - other Interest on long-term det Interest expense - other Other deductions	ot		422,492		70,976 (11,597)			(6,868)									422,492 - 70,976 (11,597) (6,868)
Total cost of electric se	(18,655)	(1,932)	425,821	32,909	59,379	(495,798)	(5,464)	(6,868)	(31,332)	(73,181)	(17,562)	25,000	-	(2,427,882)	-	-	(2,535,565)
Utility operating margin Nonoperating margins, int Income from equity invest	ments	1,932	(425,821)	(32,909)	(59,379)	495,798	5,464	6,868	31,332	73,181	17,562	(25,000)		2,427,882	(2,763,519)	2,909	(225,045)
Nonoperating margins, oth G&T capital credits Other capital credits													(1,810,069)				(1,810,069)
•				-		-							(1,810,069)			-	(1,810,069) ———
Net Margins	18,655	1,932	(425,821)	(32,909)	(59,379) =====	495,798 =====	5,464 =====	6,868	31,332 =====	73,181	, 17,562 =====	(25,000)	(1,810,069)	2,427,882 ======	(2,763,519) ======	2,909 =====	(2,035,114) =====

1 2 3	V	Witness:	Exhibit S page 4 of 4 James Adkins	
4	Shallow Engrave Cooperative			
5	Shelby Energy Cooperative			
6	Case No. 2016-00434 Proposed increase			
7	July 31, 2016			
8 9	July 31, 2010			
10				
11				
12	Interest on long term debt	\$ 1,	542,945	
13				
14	Normalized margins	(6	647,402)	
15	•			
16	Proposed increase in revenues over normalized revenues			
17	to attain a TIER of 2.0x	\$ 2,	190,347	
18				
19				
20	Increase approved by Board of Directors	\$ 1,9	997,640	
21				
22				
23				

Shelby Energy Cooperative Case No. 2016-00434 Monthly Operating Budget July 31, 2016

7		S	Cartanahaa	0.00.0	Name	Decombos	lanuane	Falana.	March	i muit	B. Annua	l	testes	Taxal
8		<u>August</u>	<u>September</u>	October	<u>November</u>	<u>December</u>	January	<u>February</u>	iviarcii	<u>April</u>	May	<u>June</u>	<u>ylut</u>	<u>Total</u>
. 10	Operating revenue	3,830,063	3,455,470	3,282,227	3,614,651	4,200,681	3,887,589	4,623,375	3,969,391	2,892,192	3,181,554	3,453,400	3,763,140	44,153,733
11														
12	Operating expenses:													
13	Cost of power	3,087,100	2,679,994	2,311,655	2,755,893	3,256,825	3,319,898	3,544,762	2,881,360	2,131,329	2,305,824	3,038,026	3,191,078	34,503,744
14	Distribution-operations	124,357	115,720	124,372	151,062	111,645	116,966	153,985	149,580	140,674	127,115	132,757	136,792	1,585,025
15	Distribution-maintenance	287,073	239,922	241,250	110,668	- 122,451	100,259	115,195	122,119	159,278	166,972	329,792	406,481	2,401,460
16	Consumer accounts	50,288	48,416	42,159	43,566	46,297	69,782	68,072	56,367	52,628	50,686	49,701	50,160	628,122
17	Customer services	40,414	30,778	40,618	35,459	37,164	6,456	41,832	44,555	42,845	42,758	51,774	49,482	464,135
18	Sales	(427)	(8,725)	(3,121)	(13,274)	1,827	(1,463)	1,286	(4,966)	(350)	(657)	(1,783)	(23,846)	(55,499)
19	Administrative and general	162,741	92,955	86,328	67,251	84,745	63,895	89,099	79,077	96,003	83,009	157,874	86,930	1,149,907
20														
21	Total operation and maintenance	3,751,546	3,199,060	2,843,261	3,1 50,625	3,660,954	3,675,793	4,014,231	3,328,092	2,622,407	2,775,707	3,758,141	3,897,077	40,676,894
22														
23	Depreciation	200,834	202,787	206,821	208,233	210,722	153,634	213,814	214,223	214,942	215,612	215,856	216,571	2,474,049
24	Taxes-other	4,926	4,925	4,925	4,925	4,925	2,889	4,681	4,681	4,681	4,681	4,680	4,681	55,600
25	Interest on long term debt	132,251	133,952	147,166	128,700	133,728	144,720	134,956	134,732	146,922	144,364	133,614	144,011	1,659,116
25	Interest expense - other	177	1,857	3,259	149	6,272	3,699	128	6,639	137	14 9	5,320	150	27,936
27	Other deductions	111	4,760	168	(6)	24	109	818	1,357	512	486	439	610	9,388
28					P7770000							**********		
29	Total cost of electric service	4,089,845	3,547,341	3,205,600	3,492,626	4,016,625	3,980,844	4,368,628	3,689,724	2,989,601	3,140,999	4,118,050	4,263,100	44,902,983
30													*********	
31	Utility operating margins	(259,782)	(91,871)	76,627	122,025	184,056	(93,255)	254,747	279,667	(97,409)	40,555	(664,650)	(499,960)	(749,250)
32				*********			*******		********		*********			
33	Nonoperating margins, interest	1, 482	1,449	1,795	1,43 0	1,810	5,743	2,582	3,018	1,085	2,697	2,821	2,864	28,776
34	Equity investments	-	-	-	-	2,000	(530)	-	-	-	-	-	-	1,470
35	Nonoperating margins, other	-	-	-	-	-	(530)	-	-	-	-	-	-	(530)
36	G&T	-	-	-	-	-		-	-	-	-	(145,547)	-	(145,547)
37	Others	-	32,726	-	-	31,403	7,004	762	1	-	-	-	1	71,897
38													*********	
39	Net margins	(258,300)	(57,696)	78,422	123,455	219,269	(81,568)	258,091	282,686	(96,324)	43,252	(807,376)	(497,095)	(793,184)
40		======		******	======	======	nanawai	======	222222	======	========	======	======	======

Witness: Debra Martin

1	
2	
3	
4	
5	
6	
7	
8	Shelby Energy Cooperative, Inc.
9	Case No. 2016-00434
10	Bylaws Changes
11	
12	
13	A copy of the bylaws is attached and the following changes since the last general
14	rate request are as follows:
15	
16	Effective February 16, 2012, Shelby Energy performed a complete review of the
17	bylaws and revised a number of Articles and Sections as listed below:
18	Article I; Section 1.2
19	Article II; Sections 2.2-2.3 and 2.6
20	Article III; Sections 3.1 and 3.4-3.9
21	Article IV; Sections 4.4 and 4.6-4.10
22	Article V; Sections 5.1 and 5.3
23	Article VI; Sections 6.1-6.2, 6.7, 6.9-6.10 and 6.12-6.13
24	Article VII; Section 7.2
25	Article IX
26	Article X; Sections 10.1-10.5
27	Article XI; Sections 11.5-11.6
28	Article XII
29	Article XIII
30	
31	Effective May 22, 2014, the following Article and Section was changed:
32	Article II: Section 2.5
33	
34	Effective July 16, 2015, the following Article and Section was changed:
35	Article II: Section 2.5
36	
37	
38	
39	
40	•
.41	
42	
43	
44	
45	
46	



Bylaws of Shelby Energy Cooperative, Inc.
Established 1937
Shelbyville, Kentucky

This Bylaws edition supersedes all previous issues 2015

This institution is an equal opportunity provider and employer.

Shelby Energy Cooperative, Inc.

Your Touchstone Energy® Partner

BYLAWS OF SHELBY ENERGY COOPERATIVE, INC. ESTABLISHED 1937 SHELBYVILLE, KENTUCKY

This Bylaws edition supersedes all previous issues 2015

Table of Contents

ARTICLE I. MEMBERSHIP

- Section 1. Requirements for Membership
- Section 2. Member Certificates
- Section 3. Membership Fee and Other Deposits or Fees
- Section 4. No Guarantee of Continuous Service
- Section 5. Termination of Membership

ARTICLE II. RIGHTS, OBLIGATIONS, AND LIABILITIES OF MEMBERS

- Section 1. Property Interest of Members
- Section 2. Non-Liability for Debts of the Cooperative
- Section 3. Wiring of Premises
- Section 4. Bylaws and Articles are Contract with the Cooperative
- Section 5. Attorney Fees
- Section 6. Access to Land and Premises

ARTICLE III. MEETINGS OF MEMBERS

- Section 1. Annual Meeting
- Section 2. Special Meetings
- Section 3. Notice of Members' Meeting
- Section 4. Quorum
- Section 5. Voting
- Section 6. Proxies
- Section 7: Credentials and Election Committee
- Section 8. Agenda
- Section 9. Order of Business

ARTICLE IV. DIRECTORS

- Section 1. Number, Duties and General Powers
- Section 2. Districts
- Section 3. Election and Tenure
- Section 4. Qualifications
- Section 5. Nominations
- Section 6. Removal of Directors by Members
- Section 7. Vacancies
- Section 8. Compensation and Expenses
- Section 9. Amendments to Article IV

ARTICLE V. MEETINGS OF THE BOARD

- Section 1. Regular Meetings
- Section 2. Special Meetings
- Section 3. Notice of Directors' Meetings
- Section 4. Quorum

ARTICLE VI. OFFICERS

Section 1. Number

Section 2. Election and Term of Office

Section 3. Removal

Section 4. Vacancies

Section 5. Chairman of the Board

Section 6. Vice-Chairman

Section 7. Secretary

Section 8. Treasurer

Section 9. Delegation of Secretary's and Treasurer's Responsibilities

Section 10. President and CEO

Section 11. Bonds of Officers

Section 12. Indemnification of Officers, Directors, Employees and Agents

Section 13. Compensation

Section 14. Reports

ARTICLE VII. NON-PROFIT OPERATION

Section 1. Interest or Dividends on Capital Prohibited

Section 2. Patronage Capital

ARTICLE VIII. DISPOSITION AND PLEDGING OF PROPERTIES AND BORROWING MONEY; DISTRIBUTION OF SURPLUS ASSETS ON DISSOLUTION

Section 1. Disposition and Pledging of Property and Incurring Debt

Section 2. Distribution of Surplus Assets on Dissolution

ARTICLE IX. FINANCIAL TRANSACTIONS

Section 1. Contracts

Section 2. Checks, Drafts, etc.

Section 3. Deposits, Investments

Section 4. Change in Rates

Section 5. Fiscal Year

ARTICLE X. MISCELLANEOUS

Section 1. Waiver of Notice

Section 2. Policies, Rules and Regulations

Section 3. Accounting System and Reports

Section 4. Area Coverage

Section 5. Computation of Time

Section 6. Amendments

Section 7. Rules of Order

ARTICLE I MEMBERSHIP

Section 1.1 Requirements for Membership. Any natural person, partnership, association, corporation, limited liability company, body politic or subdivision thereof, or other legal entity will become a member of Shelby Energy Cooperative, Inc. (hereinafter called the "Cooperative"), provided that he, she, or it has first:

- (a) Made application for membership therein;
- (b) Agreed to purchase from the Cooperative electric energy as hereinafter specified, or gas or other energy if permitted by KRS 279.090(2) or other law;
- (c) Agreed to comply with and be bound by the Articles of Incorporation and Bylaws of the Cooperative and any rules and regulations adopted by the Board of Directors (hereinafter called the "Board");
- (d) Paid the Membership Fee, if any; and
- (e) Paid all debts owed to the Cooperative by the member, spouse, or any other person physically living in or deriving economic benefit from the premises to be served, plus accrued interest thereon from the date such debt became overdue until paid in full, compounded annually, at the Kentucky judgment legal rate.

The Membership Application shall be accompanied by any service security deposit, service connection deposit or fee, facility extension fee, or contribution in aid of construction that may be required by the Cooperative. With respect to any particular classification of service for which the Board shall require it, such application shall also be accompanied by a supplemental contract, executed by the applicant on such form as is provided by the Cooperative. No member shall have more than one membership in the Cooperative, and no membership shall be transferable, except as provided in these Bylaws.

Section 1.2 Membership Evidence. Membership in the Cooperative shall be evidenced in such form and shall contain such provisions as may be determined by the Board.

Section 1.3 Membership Fee and Other Deposits or Fees. The membership fee, if any, shall be fixed from time to time by the Board. Payment of the membership fee and any other deposits or fees required shall entitle the member to one service connection. A service connection deposit or fee in such amount as shall be prescribed by the Cooperative and any other deposits or fees required shall be paid by the member for each additional service connection.

Section 1.4 No Guarantee of Continuous Service; Purchase of Electric, Gas, or Other Energy; Power Production by Member; Application of Payments to Accounts. The Cooperative shall use reasonable diligence to furnish its members with adequate and dependable electric, gas, or other energy service, although it cannot and therefore does not guarantee a continuous and uninterrupted supply thereof. Production of electric, gas, or other energy on such premises, regardless of the source thereof, by means of facilities which shall be interconnected with Cooperative facilities, shall be subject to appropriate regulations as shall be fixed from time to time by the Board.

Each member, for so long as such premises are owned or directly occupied or used by him or her, shall purchase from the Cooperative and pay for all electric, gas, or other energy purchased for use on all premises to which electric, gas, or other service has been furnished by the Cooperative pursuant to his or her membership, unless and except to the extent that the Board may in writing waive such requirement, and shall pay therefore at the times and in accordance with the rules, regulations, rate classifications and rate schedules (including any monthly minimum amount that may be charged without regard to the amount of electric, gas, or other energy actually used) established by the Board and, if in effect, in accordance with the provisions of any supplemental contract. When the member has more than one service connection from the Cooperative, any payment by him for service from the Cooperative shall be allocated and credited at the Cooperative's sole discretion between his or her outstanding accounts for all such service connections, notwithstanding that the Cooperative's actual accounting procedures may not reflect such allocation.

Section 1.5 Termination of Membership.

- (a) Any member may withdraw from membership upon compliance with such uniform terms and conditions as the Board may prescribe. The Board may, by the affirmative vote of not less than two-thirds (2/3) expel any member who fails to comply with any of the provisions of the Articles of Incorporation, Bylaws, or rules or regulations adopted by the Board, but only if such member shall have been given written notice by the Cooperative that such failure makes the member liable for expulsion and such failure shall have continued for at least ten (10) days after such notice was given. A hearing shall be held if requested by the member. Any expelled member may be reinstated by vote of the Board or by vote of the members at any annual or special meeting. The membership of a member who, for a period of six (6) months after service is available to him, has not purchased electric, gas, or other energy from the Cooperative, or of a member who has ceased to purchase energy from the Cooperative, may be canceled by resolution of the Board.
- (b) Upon the withdrawal, death, cessation of existence or expulsion of a member, the membership of such member shall thereupon terminate. Termination of membership of any manner shall not release a member or his or her estate from any debts due the Cooperative.
- (c) In case of withdrawal or termination of membership in any manner, the Cooperative shall repay to the member the amount of the membership fee paid by him or her, provided, however, that the Cooperative shall deduct from the amount of the membership fee and deposit, if any, the amount of any debts or obligations owed by the member to the Cooperative.

ARTICLE II RIGHTS, OBLIGATIONS, AND LIABILITIES OF MEMBERS

Section 2.1 Property Interest of Members. Upon dissolution, the remaining assets of the Cooperative shall be distributed among members as set forth in these Bylaws in Article 8, Section 8.2.

Section 2.2 Non-Liability for Debts of the Cooperative. Except for capital credits in the Cooperative, the private property of members shall be exempt from execution or other liability for the debts of the Cooperative and no member shall be personally liable or responsible for any debts or liabilities of the Cooperative.

Section 2.3 Wiring of Premises; Responsibility therefore; Responsibility for Meter Tampering or Bypassing and for Damage to Cooperative Properties; Extent of Cooperative Responsibility; Indemnification. Each member shall cause all premises receiving electric, gas, or other energy pursuant to his or her membership to become and to remain wired in accordance with the specifications of the National Electrical Code and any applicable state code or local government ordinances. Each member shall be responsible for and shall indemnify the Cooperative, its directors, officers, employees, agents and independent contractors against death, injury, loss or damage resulting from any defect in, or improper use or maintenance of, such premises and all wiring and apparatus connected thereto or used thereon. Each member shall make available to the Cooperative a suitable site, as determined by the Cooperative, whereon to place the Cooperative's physical facilities for furnishing and metering electric, gas, or other energy service and at all reasonable times shall permit the Cooperative's authorized employees, agents and independent contractors to have access thereto safely and without interference from hostile dogs or any other hostile source for reading, bill collecting and for inspection, maintenance, replacement, relocation, repair or disconnecting of such facilities. As partial consideration for service, each member shall be the Cooperative's bailee of such facilities and shall accordingly desist from interfering with, impairing the operation of, or causing damage to, such facilities, and shall use his or her best efforts to prevent others from doing so. In the event such facilities and their operation are interfered with, impaired or damaged by the member, or by any other person on the premises, the member shall indemnify the Cooperative, its directors, officers, employees, agents and independent contractors against death, injury, loss or damage resulting therefrom, including, but not limited to the Cooperative's cost of repairing, replacing or relocating such facilities and its loss, if any, of revenues resulting from the failure or defective functioning of its facilities. In no event shall the responsibility of the Cooperative for furnishing electricity, gas, or other energy extend beyond the point of delivery,

Section 2.4 Bylaws and Articles are Contract With The Cooperative. Each member of the Cooperative, by dealing with the Cooperative, acknowledges that the terms and provisions of the Articles of Incorporation, Bylaws, any special contract or any rules and regulations adopted by the Board, shall constitute and be a contract between the Cooperative and each member, and both the Cooperative and the member are bound by such contract, as fully as though each member had individually signed a separate instrument containing such terms and provisions.

Section 2.5 Attorney/Collection Fees. In the event a member fails to comply with any of the terms of these Bylaws, the Articles of Incorporation, any special contracts, or any other rules and regulations adopted by the Board, including but not limited to non-payment of debt, and if action is taken by the Cooperative to enforce such terms, the Cooperative shall be entitled to collect in such proceeding its reasonable attorney's fees, court costs and up to 40% collection agency fees.

Section 2.6 Access to Land and Premises. By virtue of becoming a member, and at no cost to the Cooperative, each member grants to the Cooperative a perpetual easement over, under, above, across, and through the land and premises of the member to erect, construct, place, locate, and build and thereafter use, operate, inspect, repair, maintain, service, replace, and move electric, communication, gas, or other energy distribution system facilities, including but not limited to, new or existing lines of any type, wires, poles, anchors, or other appurtenant parts thereof. Unless otherwise agreed in writing, the easement shall be 30' wide, and the centerline of the easement shall be the line or other facility as constructed. No swimming pool or other structure shall be placed within an applicable easement or under any power line in violation of national, state, or local electric codes. The Cooperative may at the member's cost relocate or raise the Cooperative's facilities or remove or require the member to remove any such structure. The above easement shall include, but shall not be limited to, the right to connect to and hook up to any existing service and/or service line and/ or service facility of any type that might be located on the member's land or premises for the purpose of providing and/ or extending electric, communication, gas, or other energy service to another member of the Cooperative. Unless otherwise agreed in writing, any new lines shall be constructed along existing exterior boundary lines, roads, and interior fence lines when physically and financially reasonable. The member further grants to the Cooperative the right and privilege to cut down, trim and/ or treat with herbicides any and all trees, vines, bushes and/ or landscaping, whether inside or outside the easement, which are of such height and/or such location in proximity to the Cooperative's line and/ or facilities that the trees, vines, bushes and/or landscaping, whether inside or outside the easement, may interfere with and/ or create a hazard to the operation of said lines and facilities. Upon request by the Cooperative, the member and the member's spouse, if any, shall at no cost to the Cooperative, execute a recordable easement incorporating the aforementioned easement rights. All service lines supplying the member with electric, communication, gas, or other energy and all switches, meters and equipment constructed or installed by the Cooperative on said land or premises, shall be the sole property of the Cooperative. The Cooperative shall have the right to remove its electric, gas, or other energy distribution system of any type and all appurtenant parts thereof upon discontinuance of service for any reason, provided, however, upon cancellation of the contract for electric, gas, or other energy service set forth herein, the perpetual easement granted by the provisions to this paragraph shall remain in full force and effect. The Board may expel from membership and/ or discontinue electric, gas, or other energy service to any member who fails or refuses to comply with the provisions of this Bylaw.

ARTICLE III MEETING OF MEMBERS

Section 3.1 Annual Meeting. The annual meeting of the members shall be held on a date after the first day of May and before the first day of October at such place within any of the counties served by the Cooperative and at such hour as may be selected by the Board, and which shall be designated in the notice of the meeting for the purpose of electing board members and transacting such other business as may come before the meeting. It shall be the responsibility of the Board to make adequate plans and preparations-for the annual meeting. Failure to hold the annual meeting at the designated time shall not result in a forfeiture or dissolution of the Cooperative.

Section 3.2 Special Meetings. Special meetings of the members may be called upon request by any four board members, or by 10% or more of all members by filing with the Secretary the request in writing stating the purpose and signed by the requesting members, which request shall state the purpose of the special meeting. Upon

verification of the signatures of the members requesting a special meeting, it shall thereupon be the duty of the Secretary to cause notice of such meeting to be given as hereinafter provided. Special meetings by the members may be held at such time and at any place within one of the counties served by the Cooperative as designated by the Board and shall be specified in the notice of the special meeting.

Section 3.3 Notice of Members' Meeting. Written or printed notice stating the place, day and hour of the annual meeting, and in case of a special meeting or an annual meeting at which business requiring special notice is to be transacted the purpose or purposes for which the meeting is called, shall be delivered to each member not less than ten (10) days nor more than sixty (60) days before the date of the meeting, either personally, by mail, facsimile, other electronic transmission, or by publication at least one time in the newspapers of largest circulation in Henry, Shelby, and Trimble Counties, by or at the direction of the Secretary, or upon a default in duty by the Secretary, by the persons calling the meeting. Any such notice delivered by mail may be included with member service billings or as part of the Cooperative's monthly newsletter and/ or its monthly insert in *Kentucky Living*. If mailed, such notice shall be deemed to be delivered when deposited in the United States mail, addressed to the member at his or her address as it appears on the records of the Cooperative, with postage thereon prepaid. The failure of any member to receive notice of an annual or special meeting of the members shall not invalidate any action which may be taken by the members at any such meeting.

Section 3.4 Quorum. One-hundred (100) members present in person, or represented by properly signed and dated proxy, shall constitute a quorum for the transaction of business at all meetings of the members. If less than a quorum is present at any meeting, a majority of those present in person or represented by proxy may adjourn the meeting from time to time without further notice.

Section 3.5 Voting. Each member shall be entitled to only one vote upon each matter submitted to a vote at a meeting of the members. Members may not cumulate their votes. All questions shall be decided by a vote of a majority of the members voting thereon in person or by proxy except as otherwise provided by law, the Articles of Incorporation or these Bylaws. The vote of a member who is not a natural person, such as an association, corporation, limited liability company, partnership, or body politic, shall be cast by the highest ranking officer of such member present at the meeting, unless such member shall have designated in writing another person to represent it at such meeting. Such officer or representative shall at said meeting present at the registration desk either credentials of his or her authority or sign a statement that he or she is the authorized officer or representative.

The Board shall, prior to any meeting of the members at which directors are to be elected, appoint such number of assistant secretaries as it deems advisable for the purpose of checking registrations. Should the Board fail to appoint a sufficient number of assistant secretaries or should it develop that the number appointed is for any reason insufficient, then the secretary may, at or before said meeting, appoint such number of assistant secretaries as he or she may deem necessary from among the employees of the Cooperative. Should the secretary be absent or fail to act, then the Board Chairman or President may in like manner appoint assistant secretaries.

Section 3.6 Proxies. At all meetings of members, a member may vote by proxy executed in writing by the member. Such proxy shall be received at the Cooperative headquarters office at least seven (7) days before the date of the meeting. No proxy shall be voted at any meeting of the members unless it shall designate the particular meeting at which it is to be voted and no proxy shall be voted at any meeting other than the one so designated, or at any adjournment of such meeting. Other than the Secretary of the Cooperative (or in his or her absence the Board Chairman or the President), who shall vote at the direction of the Board, no member shall vote as proxy for more than three (3) members at any meeting of the members except where such person is exercising a proxy in connection with the borrowing of funds. No proxy shall be valid after sixty (60) days from the date of its execution. The presence of a member at a meeting of the members shall revoke the proxy theretofore executed by him or her and such member shall be entitled to vote at such meeting in the same manner and with the same effect as if he or she had not executed a proxy. A proxy may be unlimited as to the matters on which it may be voted or it may be restricted; a proxy containing no restriction shall be deemed to be unlimited. In the event a member executes two (2) or more proxies for the same meeting, the most recently dated proxy shall revoke all others; if such proxies carry the same date and are held by different persons, none of them will be valid or recognized.

Section 3.7 Credentials and Election Committee. The Board shall, not less than eighty (80) days nor more than one hundred forty (140) days before the annual meeting of the members, appoint a Credentials and Election Committee. The Committee shall consist of an uneven number of Cooperative members, not less than five (5) nor more than nine (9), who are not members of the Nominating Committee or existing Cooperative employees, agents, officers, directors or known candidates for director, and who are not close relatives as defined in Article IV. Section 4.1, or members of the same household thereof. In appointing the Committee, the Board shall have regard for the equitable representation of the several areas served by the Cooperative. The Committee shall elect its own chairman and secretary prior to the member meeting. If a petition or petitions are received on behalf of a candidate for inclusion on the ballot, other than candidates nominated by the Nominating Committee, then the Credentials and Election Committee shall meet at least thirty (30) days prior to the annual meeting to certify signatures on the petition and to determine the eligibility of such person to serve if elected. It shall be the Committee's responsibility to establish or approve the manner of conducting member registration and any ballot or other voting, to pass upon all questions that may arise with respect to the registration of members in person, to count all ballots or other votes cast in any election or in any other matter, to rule upon the effect of any ballots or other vote irregularly or indecisively marked or cast, to rule upon all other questions that may arise relating to member voting and the election of directors (including but not limited to the validity of petitions of nomination or the qualifications of candidates and the regularity of the nomination and election of directors), and to pass upon any protest or objection filed with respect to any election or to conduct affecting the results of any election. In the exercise of its responsibility, the Committee shall have available to it the advice of counsel provided by the Cooperative. Any nominee or anyone designated in writing by such nominee may be present in the counting room. No other person shall be present in the counting room except the Cooperative attorney who may be present at any part of the election process. In the event a protest or objection is filed concerning any election, such protest or objection shall be filed with the chairman of the Credentials and Election Committee or at the headquarters office of the Cooperative during, or within three (3) business days following the adjournment of, the meeting in which the voting is conducted. The Committee shall thereupon be reconvened, upon notice from its chairman, not less than thirty (30) days after such protest or objection is filed. The Committee shall hear such evidence as is presented by the protestor(s) or objector(s) who may be heard in person, by counsel, or both, and any opposing evidence; and the Committee, by a vote of a majority of those present and voting, shall, within a reasonable time but not later than thirty (30) days after such hearing. render its decision, the result of which may be to affirm the election, to change the outcome thereof, or to set it aside. The Committee may not affirmatively act on any matter unless a majority of the Committee is present. The Committee's decision (as reflected by a majority of those actually present and voting) on all matters covered by this section shall be final. Any action challenging the Committee's decision must be filed in a court of competent jurisdiction within thirty (30) days after the minutes reflecting the Committee's decision are approved by the Committee. The Committee shall be appointed for a one (1) year term and the Cooperative may compensate them for their services.

Section 3.8 Agenda. No proposal shall be voted upon or board action taken upon any matter at the annual meeting, unless it has been placed on the agenda by the Board at least forty (40) days prior to such meeting. Any agenda item proposed by anyone other than the Board shall be submitted to the headquarters office of the Cooperative or to the Secretary at least seventy (70) days prior to the annual meeting by filing with the Secretary a request in writing stating the purpose of the agenda item proposed, that it be submitted to the annual meeting for consideration and signed by not less than one hundred (100) requesting members. A proposal must be determined to be legitimate by the Board in order to be placed on the agenda of the member's annual meeting.

Section 3.9 Order of Business. The order of business at the annual meeting of the members, as established by the Board, and so far as possible, at all other meetings of the members, shall be essentially as follows:

- (a) Report on the number of members present in person or by valid proxy, in order to determine the existence of a quorum:
- (b) Reading of the notice of the meeting and proof of the due publication or mailing thereof, or the waiver or waivers of notice of the meeting, as the case may be;
- (c) Reading of unapproved minutes of the previous meeting of the members, and the taking of necessary action thereon;

- (d) Presentation and consideration of reports of officers, directors, and committees;
- (e) Election of, or report on election of, board members;
- (f) Other agenda items, if any, and
- (g) Adjournment.

ARTICLE IV DIRECTORS

Section 4.1 Number, Duties and General Powers. The business and affairs of the Cooperative shall be managed by a board (the Board) of six (6) directors. The Board shall exercise all the powers of the Cooperative except such as are by law or by the Articles of Incorporation or these Bylaws conferred upon or reserved to the members. A director shall discharge his duties as a director:

- (a) In good faith;
- (b) With the care an ordinarily prudent person in a like position would exercise under similar circumstances; and
- (c) In a manner he reasonably believes to be in the best interest of the Cooperative. A director may not act in his self-interest and should not vote in a matter in which he has a direct personal interest.

Section 4.2 Districts. The Cooperative shall be divided into three (3) territorial districts and all directors or nominees for the office of director shall be members and shall be residents of their respective districts. The boundaries of said districts shall be as follows:

District 1 shall include all of Shelby County and those portions of Anderson, Franklin, Jefferson, and Spencer Counties served by the Cooperative.

District 2 shall include all of Henry County and that portion of Owen County served by the Cooperative.

District 3 shall include all of Trimble County and those portions of Carroll and Oldham Counties which are served by the Cooperative.

Section 4.3 Election and Tenure. Each Director on the Board as of September 25, 1997, shall continue in office until the expiration of his or her current term. At the annual meeting of members for the year 1998, one director shall be elected from District 2 and one director shall be elected from District 3 for regular three (3) year terms. At the annual meeting of members for the year 1999, one director shall be elected from District 1 and one director shall be elected from District 2 for regular three (3) year terms. At the annual meeting of members for the year 2000, one director shall be elected from District 1 and one director shall be elected from District 3 for regular three (3) year terms. Thereafter, two directors to fill the offices, the terms of which are then expiring, shall be elected at each annual meeting of members, and the term of each shall be three (3) years or until his or her successor shall have been elected and qualified.

Directors shall be elected by a majority of the votes cast. Each member shall be eligible to cast one (1) vote per director elected. Cumulative voting for directors is not allowed. In case of any tie votes, drawing by lot by the candidate shall resolve any tie votes. The entire membership shall retain the right to vote for directors in all districts. All contested elections shall be by secret ballot.

The Secretary shall mail with the notice of the meeting a statement of the number of directors to be elected and showing separately the nominations made by the Nominating Committee and nominations made by petition, if any. If the election of directors shall not be held on the day designated herein for the annual meeting, or at any adjournment thereof, a special meeting of the members shall be held for the purpose of electing directors within a reasonable time thereafter.

Section 4.4 Qualifications. To be eligible to become or remain a director of the Cooperative a person shall:

- (a) Be a member of the Cooperative whose permanent, principal residence is presently located and has been located during the past 60 months in the district served by the Cooperative where the vacancy exists;
- (b) Not be an employee of or financially interested in (i) a competing enterprise, other than indirect and minimal ownership through a mutual stock or bond fund or similar investment entity, or (ii) an entity which sells goods or services to the Cooperative, if the entity derives more than 1% of its annual gross income from sales to the Cooperative;
- (c) Have the capacity to enter into legally binding contracts;
- (d) Before becoming a director, graduate from high school or earn an equivalent degree or certification;
- (e) Not be an employee of, retired employee of, nor have been employed by the Cooperative during the past 60 months, nor be the spouse of such a person;
- (f) Not be a close relative of an active employee, director or attorney of the Cooperative;
- (g) Not have entered a plea of guilty to, or no contest to, or have been convicted of, a felony, or while a director and prior to becoming a director, not have a final judgment entered against them involving civil fraud, ethical violations, discrimination and/or acts of harassment;
- (h) While a director, and during the eighty-four (84) months immediately before becoming a director, not have been discharged of debt in a federal bankruptcy proceeding or have had as a debtor a final order entered against them in a similar proceeding under applicable state law such as insolvency, liquidation, receivership reorganization, or assignment for the benefit of creditors;
- (i) While a director, and during the eighty-four (84) months immediately before becoming a director, not have been a party to a foreclosure or other proceeding (judicial or non-judicial), which resulted in an involuntary sale of any of the director's property which proceeding is or was instituted because of the the director's default on indebtedness;
- (j) Except as otherwise provided by the Board of Directors for good cause shown, receive a Credentialed Cooperative Director designation, Director's Certificate, or similar designation or certification from the National Rural Electric Cooperative Association within thirty-six (36) months of becoming a Shelby Energy Director and after becoming a Director, participate in and complete additional director training as may be required by the Board of Directors;
- (k) Except as otherwise provided by the Board of Directors for good cause shown, attend at least ninety (90%) percent of all properly noticed regular and special board meetings, committee meetings and Board telephone/video conference meetings during each twelve (12) month rolling period.
- (I) Except as otherwise provided by the Board of Directors for good cause shown, shall not miss more than two (2) consecutive properly noticed regular Board meetings;
- (m) While a director, not breach the director's fiduciary duties to the Cooperative, violate confidences, or engage in illegal activity under the color of authority as a director;
- (n) While a director, provide a "Disclosure and Authorization" form which may be used for obtaining a periodic background check based on employment purposes;
- (o) Comply with any other reasonable qualifications determined, made adopted, amended, and/or disseminated in policies or rules of the Cooperative, not inconsistent with law, the Articles of Incorporation regulations, or these Bylaws.

- (p) While a director, and during the thirty-six (36) months immediately before becoming a director, not be an employee of an entity of which the Cooperative is a member or owns an interest;
- (q) While a director, and during the thirty-six (36) months immediately before becoming a director, not have been a director, officer, employee or agent of a union or other entity representing, or seeking to represent, Cooperative employees regarding the terms and conditions of employment with the Cooperative;

Notwithstanding any of the foregoing provisions, no incumbent director shall lose eligibility to remain a director or be re-elected as a director if he or she becomes a close relative of another incumbent director, a Cooperative employee, or a Cooperative attorney because of a marriage to which he or she was not a party.

As used in these bylaws "close relative" is defined as a person who by blood or marriage, including half, foster, step and adoptive kin is either a spouse, child, grandchild, parent, grandparent, brother, sister, aunt, uncle, nephew, or niece of the principal.

Upon establishing the fact that a director is holding the office in violation of any of the foregoing provisions, unless the violation is corrected promptly and to the complete satisfaction of the Board, the Board shall remove such director from office. Nothing contained in this section shall affect the validity of any action taken at any meeting of the Board.

Section 4.5 Nominations. It will be the duty of the Board to appoint, not less than eighty (80) days nor more than one hundred forty (140) days before the date of the meeting of the members at which directors are to be elected, a nominating committee consisting of not less than two (2) nor more than six (6) members, who shall be selected so that at least one member from each district from which a director is to be elected will serve on the nominating committee. No officer or director shall be on such committee. The committee shall prepare and post at the principal office of the Cooperative at least seventy (70) days before the meeting a list of nominations for directors.

Any nomination by members shall be submitted to the headquarters office of the Cooperative or to the Secretary at least sixty (60) days prior to the annual meeting by filing with the Secretary a petition calling for the nomination signed by at least one hundred (100) members who reside in the same district as the person who is being nominated. Each page of the petition shall contain a verbatim statement of such nominations(s). The petition shall be signed by each member in the same name as he or she is billed by the Cooperative and shall state the signatory's address as the same appears on such billings.

The Secretary shall mail with the notice of the meeting a statement of the number of directors to be elected from each district and showing separately the nominations made by the nominating committee and the nominations made by petition, if any. No nominations may be made from the floor. Notwithstanding the provisions contained in this section, failure to comply with any of such provisions shall not affect in any manner whatsoever the validity of any action taken by the Board after the election of directors.

Section 4.6 Removal of Directors by Members. Any member may bring one or more charges for cause against any director and may request the removal of such director at a special or regular meeting by filing with the Secretary such charges in writing signed by said member, together with a petition signed by not less than ten percent (10%) of all the members. For the purpose of this section, "cause" means an act or omission adversely affecting the Cooperative which amounts to gross negligence, fraud, or criminal conduct. Charges must be against the individual director rather than the Board as a whole. If the petition is to be heard at the annual member meeting, the petition shall be filed at the cooperative's principal business office in the format set forth above at least seventy (70) days prior to such annual meeting. The petition shall be added to the agenda of the annual meeting if all the requirements for filing are met.

The petition shall be signed by each member and state the name and address of the each member using the same name and address as the member is billed by the Cooperative filing such charges, and each page shall contain a verbatim statement of such charges and the name of the director against whom the charges are being made. A statement of such charges verbatim, the name of the director against whom the charges have been made, the purpose of the meeting, and the name of the member filing the charges shall be contained in the notice

of the meeting. Such director shall be informed in writing of the charges after they have been validly filed and at least thirty (30) days prior to the meeting of the members at which the charges are to be considered, and shall have an opportunity at the meeting to be heard in person, by witnesses, by counselor any combination of such, and to present evidence in respect to the charges; and the person bringing the charges shall have the same opportunity, but must be heard first. The question of the removal of such director shall, separately for each if more than one has been charged, be considered and voted upon at such meeting; PROVIDED, that the question of the removal of a director shall not be voted upon at all unless some evidence in support of the charges against him or her shall have been presented during the meeting through oral statements, documents, or otherwise, with the ruling concerning same to be made by the chairman of the special meeting. Removal shall be by the affirmative vote of a majority of those members present. The chairman of said meeting shall be a licensed attorney appointed by the attorney to the Board, and the cooperative shall compensate him or her for such services.

Section 4.7 Vacancies. Vacancies occurring in the Board shall be filled by the affirmative vote of a majority of the remaining directors for the unexpired portion of the term. The appointed director shall be from the same district as was the director whose office was vacated.

Section 4.8 Compensation and Expenses. Directors shall not receive any salary for their services as such, except that the Board may authorize insurance coverage and/ or a fixed sum for each day or portion thereof spent on Cooperative business, such as attendance at meetings, conferences and training programs, or performing committee assignments when authorized by the Board. If authorized by the Board, directors may also be reimbursed for expenses actually and necessarily incurred in carrying out Cooperative business or granted a reasonable per diem allowance by the Board in lieu of detailed accounting for these expenses. No director shall receive compensation for serving the Cooperative in any other capacity, nor shall any close relative of a director receive compensation for serving the Cooperative, unless the payment and amount of compensation shall be specifically authorized by a vote of the members, or the service by the director or his or her close relative shall have been certified by the Board as an emergency measure.

Section 4.9 Amendments to Article IV. Notwithstanding anything in these Bylaws to the contrary, this Article IV, Sections 1, 2, 3, 4, 5, and 6 may not be amended without the affirmative vote of at least two-thirds of the members of the Board.

ARTICLE V MEETINGS OF THE BOARD

Section 5.1 Regular Meetings. Regular meetings of the Board shall generally be held monthly at such time and place within one of the counties served by the Cooperative as designated by the Board. Such regular monthly meetings may be held without notice other than such resolution fixing the time and place thereof. The regular meeting will normally not be held during the month within which falls the Cooperative's annual meeting.

Section 5.2 Special Meetings. Special meetings of the Board may be called by the Chairman or by any three board members, and it shall thereupon be the duty of the Secretary to cause notice of such meeting to be given as hereinafter provided. The Chairman or board members calling the meeting shall fix the time and place for the holding of the meeting, within the Cooperative area, unless all directors consent to its being held in some other place in Kentucky or elsewhere.

Section 5.3 Notice of Directors' Meetings. Notice of the date, time, place, and purpose of any special meeting of the Board shall be delivered to each director, if personally or by facsimile, email, or other electronic method, at least 24 hours before the date set for the meeting, if by reputable overnight delivery service at least 48 hours before the date set for the meeting, or if by mail at least five (5) days before the date set for the meeting, all by or at the direction of the Secretary, or upon a default in duty by the Secretary, by the Chairman or the Director calling the meeting. If mailed, such notice shall be deemed to be delivered when deposited in the United States Mail, addressed to the Director at his or her address as it appears on the records of the Cooperative, with postage thereon prepaid.

Section 5.4 Quorum. A majority of the Board shall constitute a quorum, provided that if less than such majority of the Board is present at said meeting, a majority of the Board present may adjourn the meeting from time to time, and provided further, that the Secretary shall notify any absent board members of the time and place of such adjourned meeting. The act of a majority of the Board members present at a meeting at which a quorum is present shall be the act of the Board, except as otherwise provided in these Bylaws.

ARTICLE VI

Section 6.1 Number. The officers of the Cooperative shall be a Chairman, Vice-Chairman, Secretary and Treasurer, each of whom shall be a director and shall be elected by the Board. Such other officers and assistant officers, including the President and Chief Executive Officer (CEO), as may be deemed necessary may be elected or appointed by the Board. The offices of Secretary and Treasurer may be held by the same person. The offices of President and Secretary may not be held by the same person.

Section 6.2 Election and Term of Office. The elected officers of the Cooperative shall be elected annually at the first regular meeting of the Board after the annual meeting of the members. If the election of officers shall not be held at such meeting, such election shall be held as soon thereafter as conveniently may be. Each officer shall hold office until the first meeting of the Board following the next succeeding annual meeting of the members or until his or her successor shall have been elected and gualified.

Section 6.3 Removal. Any officer, agent, or employee elected or appointed by the Board may be removed by the Board whenever, in its judgment, the best interests of the Cooperative will be served thereby. The principal against whom such charges have been brought shall be informed in writing of the charges at least ten (10) days prior to the Board meeting at which the charges are to be considered and shall have an opportunity at the meeting to be heard in person or by counsel and to present evidence in respect of the charges; and the person or persons bringing the charges against him or her shall have the same opportunity.

Section 6.4 Vacancies. A vacancy in any office elected or appointed by the Board shall be filled by the Board for the unexpired portion of the term.

Section 6.5 Chairman of the Board. The Chairman of the Board shall:

- (a) Unless otherwise determined by the Board, preside or designate some other individual to preside at all meetings of the members and the Board and, with the assistance of the President and CEO, formulate and prepare the agendas for such meetings;
- (b) In general perform all duties incident to the office of Chairman and such other duties as may be prescribed by the Board from time to time.

Section 6.6 Vice-Chairman. In the absence of the Chairman, or in the event of his or her inability or refusal to act, the Vice-Chairman shall perform the duties of the Chairman, and when so acting shall have all the powers of and be subject to all the restrictions upon the Chairman. The Vice-Chairman shall also perform such other duties as from time to time may be assigned to him or her by the Board.

Section 6.7 Secretary. The Secretary shall be responsible for:

- (a) Keeping, or causing to be kept, the minutes of the members and of the Board in books provided for that purpose;
- (b) Seeing that all notices are duly given in accordance with these Bylaws or as required by law;
- (c) The safekeeping of the corporate books and records and the seal of the Cooperative, and affixing the seal of the Cooperative to all documents, the execution of which on behalf of the Cooperative under its seal is duly authorized in accordance with the provisions of these Bylaws;

- (d) Keeping, or causing to be kept, a register of the names and post office addresses of all members;
- (e) Keeping on file at all times a complete copy of the current Articles of Incorporation, Bylaws, and rules and regulations of the Cooperative (which copies shall always be open to the inspection of any member) and furnishing a copy of the current Bylaws to each member upon request therefore; and
- (f) In general performing all duties incident to the office of Secretary and such other duties as from time to time may be assigned to him or her by the Board.

Section 6.8 Treasurer. The Treasurer shall be responsible for:

- (a) Custody of all funds and securities of the Cooperative;
- (b) The receipt of and the issuance of receipts for all monies due and payable to the Cooperative and for the deposit and investment of all such monies in the name of the Cooperative in such financial institution(s) as may be selected in accordance with the provisions of these Bylaws; and
- (c) The general performance of all the duties incident to the office of Treasurer, and such other duties as from time to time may be assigned to him or her by the Board.

Section 6.9 Delegation of Secretary's and Treasurer's Responsibilities. Notwithstanding the duties, responsibilities and authorities of the Secretary and of the Treasurer hereinbefore provided in Sections 6.7 and 6.8, the Board may, except as otherwise limited by law, delegate wholly or in part, the responsibility and authority for, and the regular or routine administration of, one or more of each such officer's duties to one or more agents, other officers or employees of the Cooperative who are not directors. To the extent that the Board does so delegate with respect to the Secretary or Treasurer, that officer shall be released from such duties, responsibilities and authorities except as may be otherwise provided in these Bylaws.

Section 6.10 President and CEO. The Board shall appoint a President and CEO who may or may not be a member of the Cooperative, and need not be a director. The President and CEO shall be the principle Executive and operating officer of the Cooperative and shall:

- (a) Sign deeds, mortgages, notes, bonds, contracts or other instruments authorized by the Board to be executed, except in cases in which the signing and execution thereof shall be delegated by the Board or by these Bylaws to some other officer or agent of the Cooperative, or shall be required by law to be otherwise signed or executed.
- (b) In general perform all duties incident to the office of President and CEO and such other duties as may be prescribed by the Board from time to time.

Section 6.11 Bonds of Officers. The Treasurer and any other officer or agent of the Cooperative charged with responsibility for the custody of any of its funds or property shall be bonded or insured in such sum and with such surety as the Board shall determine. The Board in its discretion may also require any other officer, agent or employee of the Cooperative to be bonded or insured in such amount and with such surety as it shall determine.

Section 6.12 Indemnification of Officers, Directors, Employees and Agents.

(a) Suit by Third Parties. The Cooperative shall indemnify any person who was or is a party, or is threatened to be made a party to, any threatened, pending or completed action, suit, or proceeding, whether civil, criminal, administrative or investigative (other than an action by, or in the right of, the Cooperative), by reason of the fact that such person is or was a director, officer, employee, committee member, or agent of the Cooperative, or who is or was serving at the request of the Cooperative as a director, officer, employee, committee member, or agent of another cooperative, association, corporation, partnership, joint venture, trust or other enterprise, against expenses (including reasonable attorney's fees), judgments, fines and amounts paid in settlement actually and reasonably incurred by such person in connection with such action, suit or proceeding, if such person acted in

good faith and in a manner such person reasonably believed to be in, or not opposed to, the best interests of the Cooperative, and, with respect to any criminal action or proceeding, had no reasonable cause to believe the conduct of such person was unlawful. The termination of any action, suit or proceeding by judgment, order, settlement, conviction, or upon a plea of nolo contendere or its equivalent, shall not of itself, create a presumption that the person did not act in good faith or in a manner which such person reasonably believed to be in, or not opposed to, the best interests of the Cooperative, and with respect to any criminal action or proceeding, had reasonable cause to believe that the conduct of such person was unlawful.

(b) Suit by Cooperative. The Cooperative shall indemnify any person who was or is a party, or is threatened to be made a party to, any threatened, pending or completed action or suit by, or in the right of, the Cooperative to procure a judgment in its favor by reason of the fact that such person is, or was, a director, officer, employee, committee member or agent of the Cooperative, or is, or was, serving at the request of the Cooperative as a director, officer, employee, committee member, or agent of another cooperative, association, corporation, partnership, joint venture, trust or other enterprise, against expenses, (including attorney's fees) actually and reasonably incurred by such person in connection with the defense or settlement of such action or suit, if such person acted in good faith and in a manner such person reasonably believed to be in, or not opposed to the best interests of the Cooperative, and except that no indemnification shall be made in respect of any claim, issue or matter as to which such person shall have been adjudged to be liable for negligence or misconduct in the performance of the duty of such person to the Cooperative, unless and only to the extent that the court in which such action or suit was brought shall determine upon application that, despite the adjudication of liability, but in view of all the circumstances of the case, such person is fairly and reasonably entitled to indemnity of such expenses as the court shall deem proper. The Board may determine whether such reimbursement shall be made at the final conclusion or during the pendency of the action, suit or proceeding.

To the extent that a director, officer, employee or agent of the Cooperative has been successful, on the merits or otherwise, in the defense of any action, suit or proceeding referred to in paragraph (a) or (b) of this section, in defense of any claim, issue or matter therein, such person shall be indemnified against expenses (including attorney's fees) actually and reasonably incurred by such person in connection therewith.

Any indemnification under paragraph (a) or (b) of this section (unless ordered by a court) shall be made by the Cooperative only as authorized in the specific case, upon a determination that indemnification of the director, officer, employee, committee member, or agent is proper in the circumstances because such person has met the applicable standard of conduct set forth in paragraph (a) or (b) of this section and that the expenses claimed are reasonable. Such determination shall be made (1) by the Board by a majority vote of a quorum consisting of directors who were not parties to such action, suit or proceeding or (2) if such a quorum is not obtainable, or even if obtainable, a quorum of disinterested directors so directs, by independent legal counsel in a written opinion, or (3) by the members.

In order for any person to receive indemnification under this bylaw, he shall vigorously assert and pursue any and all defenses to those claims, charges or proceedings covered hereby which are reasonable and legally available and shall fully cooperate with the Cooperative or any attorneys involved in the defense of any such claim, charges, or proceedings.

Expenses incurred in defending a civil or criminal action, suit or proceeding may be paid by the Cooperative in advance of the final disposition of such action, suit or proceeding, as authorized by the Board in the specific case, upon receipt of an undertaking by or on behalf of the director, officer, employee, committee member or agent to repay such amount, unless it shall ultimately be determined that he or she is entitled to be indemnified by the Cooperative as authorized in this bylaw.

The indemnification provided by this bylaw shall not be deemed exclusive of any other rights to which those seeking indemnification may be entitled under any bylaw, agreement, vote of members or disinterested directors, or otherwise, both as to action in his or her official capacity and as to action in another capacity while holding such office, and shall continue as to a person who has ceased to be a director, officer, employee, committee member, or agent, and shall inure to the benefit of the heirs, executors and administrators of such a person.

The Cooperative may purchase and maintain insurance on behalf of any person who is or was a director, officer, employee, committee member, or agent of the Cooperative, or who is or was serving at the request of the Cooperative as a director, officer, employee, committee member, or agent of another cooperative, association, corporation, partnership, joint venture, trust or other enterprise, against any liability asserted against such person and incurred by such person in any such capacity, or arising out of the status of such person as such, whether or not the Cooperative would have the power to indemnify such person against such liability under the provisions of this Bylaw.

Section 6.13 Compensation. The powers, dùties and compensation of officers, agents, committee members, and employees shall be fixed by the Board subject to the provisions of these Bylaws with respect to compensation for a Board Member and close relatives of a Board Member.

Section 6.14 Reports. The officers of the Cooperative shall submit at each annual meeting of the members reports covering the business of the Cooperative for the previous fiscal year. Such reports shall set forth the condition of the Cooperative at the close of such fiscal year.

ARTICLE VII NON-PROFIT OPERATION

Section 7.1 Interest or Dividends on Capital Prohibited. The Cooperative shall at all times be operated on a cooperative non-profit basis for the mutual benefit of its members. No interest or dividends shall be paid or payable by the Cooperative on any capital furnished by its members.

Section 7.2 Patronage Capital. In the furnishing of energy, the Cooperative's operations shall be so conducted that all members will, through their patronage, furnish capital for the Cooperative. In order to induce patronage and to assure that the Cooperative will operate on a non-profit basis, the Cooperative is obligated to account on a patronage basis to all its members for all amounts received and receivable from the furnishing of energy in excess of operating costs and expenses. All such amounts in excess of operating costs and expenses at the moment of receipt by the Cooperative are received with the understanding that they are furnished by the members as capital. The Cooperative is obligated to pay, by credits to a capital account for each member, all such amounts in excess of operating costs and expenses. The books and records of the Cooperative shall be set up and kept in such a manner that at the end of each fiscal year the amount of capital, if any, so furnished by each member is clearly reflected and credited in an appropriate record to the capital account of each member.

All such amounts credited to the capital account of any member shall have the same status as though they had been paid to the member in cash in pursuance of a legal obligation to do so and the member had then furnished the Cooperative corresponding amounts for capital.

All other amounts received by the Cooperative from its operation in excess of costs and expenses shall, insofar as permitted by law, be (a) used to offset any losses incurred during the current or any prior fiscal year and (b) to the extent not needed for that purpose, allocated to its members on a patronage basis and any amount so allocated shall be included as part of the capital credited to the accounts of members, as herein provided.

In the event of dissolution or liquidation of the Cooperative, after all outstanding indebtedness of the Cooperative shall have been paid, outstanding capital credits shall be retired without priority on a pro rata basis, before any payments are made on account of property rights of members. If, at any time prior to dissolution or liquidation, the Board shall determine that the financial condition of the Cooperative will not be impaired thereby, the capital then credited to members' accounts may be retired in full or in part. After December 31, 1992, the Board shall determine the method, basis, priority and order of retirement, if any, for all amounts heretofore and hereafter furnished as capital.

Capital credited to the account of each member shall be assignable only on the books of the Cooperative pursuant to written instruction from the assignor and only the successors in interest or successors in occupancy in

all or part of such member's premises served by the Cooperative unless the Board, acting under policies of general application, shall determine otherwise.

Notwithstanding any other provision of the Bylaws, the Board at its discretion shall have the power at any time upon the death of any member, who was a natural person, if the legal representative of his or her estate shall request that the capital credited to any such member be retired prior to the time such capital would otherwise be retired under the provisions of these Bylaws, to retire capital credited to any such member immediately upon such terms and conditions as the Board, acting under policies of general application, and the legal representatives of such member's estate shall agree upon, including without limitation the option to receive an immediate cash payment in a reduced amount representing the value of those capital credits discounted to their present value; provided, however, that the financial condition of the Cooperative will not be impaired thereby; and provided, further, that no payment of capital credits to the estate of a deceased member shall be made except to the extent said credits represent margins earned by the Cooperative from its own operations and amounts received in cash from margins distributed by organizations or other cooperatives of which this Cooperative is a member. This shall be construed to exclude capital credits assigned, but not paid in cash, by such other cooperatives. Separate records shall be kept of patronage capital received and receivable.

The Cooperative, before retiring any capital credits to any member's account, shall deduct therefrom any amount owing by such member to the Cooperative, together with interest thereon at the Kentucky legal rate on judgments in effect when such amount became due, compounded annually, and such member hereby grants the Cooperative a security interest against such capital credits for such amounts owed.

ARTICLE VIII DISPOSITION AND PLEDGING OF PROPERTIES AND BORROWING MONEY; DISTRIBUTION OF SURPLUS ASSETS ON DISSOLUTION

Section 8.1 Disposition and Pledging of Property and Incurring Debt. The Cooperative may not sell, lease or otherwise dispose of all or any substantial portion of its property (including but not limited to merger, consolidation or dissolution) unless such sale, lease or other disposition is authorized by a vote of not less than three-fourths of all of the directors and at a meeting of the members thereof by the affirmative vote of not less than the majority of all of the members of the Cooperative, and unless the notice of such proposed sale, lease or other disposition shall have been contained in the notice of the meeting; provided, however, that notwithstanding anything herein contained, the Board of the Cooperative, without authorization by the members thereof shall have full power and authority to authorize the execution and delivery of a mortgage or mortgages or a deed or deeds of trust upon, or the pledging or encumbering of any or all of the property, assets, rights, privileges, licenses, franchises and permits of the Cooperative, whether acquired or to be acquired, and wherever situated, as well as the revenues and income therefrom, all upon such terms and conditions as the Board shall determine, to secure any indebtedness of the Cooperative; provided further that the Board may upon the authorization of a majority of those members of the Cooperative present at a meeting of the members thereof sell lease or otherwise dispose of all or a substantial portion of its property to another Cooperative or foreign corporation doing business in this State pursuant to the Act under which this Cooperative is incorporated.

No sale, lease, lease-sale, exchange, transfer or other disposition of all or substantially all of the Cooperative's property shall be authorized except in conformity with the following:

- (a) If the Board looks with favor upon any proposal for such sale, lease, lease-sale, exchange, transfer or other disposition, it shall first cause three (3) independent, non-affiliated appraisers, expert in such matters, to render their individual opinions as to the value of the Cooperative with respect to such a sale, lease, lease-sale, exchange, transfer or other disposition and as to any other terms and conditions which should be considered. The three (3) such appraisers shall be designated by the Circuit Court Judge for the Judicial District in Kentucky in which the Cooperative's headquarters are located. If such judge refuses to make such designations, they shall be made by the Board.
- (b) If the Board, after receiving such appraisals (and other terms and conditions which are submitted, if any), determines that the proposal should be submitted for consideration by the members, and after satisfaction of any

option to purchase or rights of first refusal which may have been granted, it shall first give every other cooperative organized under KRS Chapter 279 (which has not made such an offer for such sale, lease, lease-sale, exchange, transfer or other disposition) an opportunity to submit competing proposals. Such opportunity shall be in the form of a written notice to such other cooperatives, which notice shall be attached to a copy of the proposal which the Cooperative has already received and copies of the respective reports of the three (3) appraisers. Such other cooperatives shall be given not less than thirty (30) days during which to submit competing proposals, and the actual minimum period within which proposals are to be submitted shall be stated in the written notice given to them.

- (c) If the Board then determines that favorable consideration should be given to the initial or any subsequent proposal which has been submitted to it, it shall first adopt by the affirmative vote of the three-fourths of all directors a resolution recommending the sale and directing the submission of the proposal to a vote of the members at a duly held member meeting, and shall call a special meeting of the members for consideration thereof and action thereon, which meeting shall be held not sooner than ninety (90) days after the giving of such notice to the members; PROVIDED, that consideration and action by the members may be given at the next annual member meeting if the Board so determines, and if such annual meeting is held not sooner than ninety (90) days after the giving of such notice.
- (d) Anyone hundred (100) or more members, by so petitioning the Board not less than forty (40) days prior to the date of such special or annual meeting, may cause the Cooperative, with the cost to be borne by the Cooperative, to mail to all members any opposing or alternative positions which they may have to the proposals that have been submitted or any recommendations that the Board has made.
- (e) In connection with the exercise of its judgment in determining what is in the best interest of the Cooperative and its members when evaluating any proposal for dissolution, merger, consolidation, sale of assets, lease, transfer, or other disposition of all or substantially all of the Cooperative's assets, the Board shall consider all of the following factors and other factors which it deems relevant:
- 1. The long-term as well as short-term interest of the Cooperative and its members, including the possibility that those interests may be best served by the continued existence of the Cooperative;
- The societal and economic impact of the transaction upon the community and service territories; and
- 3. The societal and economic effects of the transaction upon the Cooperative's employees.

Notwithstanding anything in these Bylaws to the contrary, this Article VIII, Section 8.1, may not be amended without the affirmative vote of at least three-fourths of the members of the Board.

Section 8.2 Distribution of Surplus Assets on Dissolution. Upon dissolution, after all debts and liabilities of the Cooperative shall have been paid, and all capital furnished through total un-retired patronage shall have been retired as provided in these Bylaws, the remaining property and assets of the Cooperative shall, to the extent practicable as determined by the Board, be distributed among the members and former members in the proportion which the aggregate patronage of each bears to the total patronage of all such members during the period beginning with the oldest unretired patronage capital and ending with the date of the filing of the certificate of dissolution;

PROVIDED HOWEVER, that, if in the judgment of the Board, the amount of such surplus is too small to justify the expense of making such distribution, the Board may, in lieu thereof, donate or provide for the donation of such surplus to one or more non-profit charitable or educational organizations that are exempt from Federal income taxation.

ARTICLE IX FINANCIAL TRANSACTIONS

Section 9.1 Contracts. Except as otherwise provided in these Bylaws, the Board may authorize any officer or officers, agent or agents to enter into any contract to execute and deliver any instrument in the name and on behalf of the Cooperative, and such authority may be general or confined to specific instances.

Section 9.2 Checks, Drafts, etc. All checks, drafts or other orders for the payment of money and all notes, bonds or other evidences of indebtedness issued in the name of the Cooperative, shall be signed and/ or countersigned by such officer or officers, agent or agents, employee or employees of the Cooperative and in such manner as shall from time to time be determined by resolution of the Board.

Section 9.3 Deposits, Investments. All funds of the Cooperative shall be deposited or invested from time to time to the credit of the Cooperative in such bank or banks or in such financial securities or institutions as the Board may select.

Section 9.4 Change in Rates. All rate changes shall be submitted to the Public Service Commission, other applicable regulatory agencies, and lenders as required.

Section 9.5 Fiscal Year. The fiscal year of the Cooperative shall begin on the first day of January of each year and shall end on the thirty-first day of December of the same year.

ARTICLE X MISCELLANEOUS

Section 10.1 Waiver of Notice. Any member or board member may waive in writing any notice of a meeting required to be given by these Bylaws. The attendance of a member or board member to any meeting shall constitute a waiver of notice of such meeting by such member or board member, except in the case a member or board member shall attend a meeting for the express purpose of objecting to the transaction of any business on the grounds that the meeting has not been lawfully called or convened.

Section 10.2 Policies, Rules and Regulations. The Board shall have power to make, amend, and adopt such policies, rules and regulations, not inconsistent with law, the Articles of Incorporation or these Bylaws, as it may deem advisable for the management of the business and affairs of the Cooperative.

Section 10.3 Accounting System and Reports. The Board shall cause to be established and maintained a complete accounting system which, among other things, and subject to applicable laws and rules and regulations of any regulatory body, shall conform to such accounting system as may from time to time be designated by the Administrator of the Rural Utilities Service of the United States of America or its successor entity. The Board shall also, after the close of each fiscal year, cause to be made by certified public accountant a full and complete audit of the accounts, books and financial condition of the Cooperative as of the end of such fiscal year.

Section 10.4 Area Coverage. The Board shall make diligent effort to see that energy service is extended to all un-served persons within the Cooperative serviced area who (a) desire such service, and (b) meet all reasonable requirements established by the Cooperative as a condition of such service.

Section 10.5 Computation of Time. In computing any period of time prescribed or allowed by these Bylaws, the day of the act or event after which the designated period of time begins to run is not to be included. The last day of the period so computed is to be included, unless it is a Saturday, a Sunday, or a legal holiday, in which event the period runs until the end of the next day which is not a Saturday, a Sunday, or a legal holiday. When the period of time prescribed or allowed is less than seven (7) days, intermediate Saturdays, Sundays, and legal holidays shall be excluded in the computation period.

Section 10.6 Amendments. These Bylaws may be altered, amended, or repealed only by a two-thirds vote of the all of Cooperative's directors, except as otherwise provided in Article IV, Section 4.10 and Article VIII, Section 8.1.

The notice of the meeting shall contain a copy of the proposed alteration, amendment or repeal or an accurate summary explanation thereof. If the Bylaws have been altered, amended or repealed, a copy of same shall be delivered to any member upon request by that member within a reasonable time after such action has been taken.

Section 10.7 Rules of Order. Parliamentary procedure at all meetings of the members, of the Board, of any committee provided for in these Bylaws, and of any other committee of the members or Board which may from time to time be duly established, shall be governed by the most recent edition of Robert's Rules of Order, except to the extent such procedure is otherwise determined by law or by the Cooperative's Articles of Incorporation or Bylaws.

ADOPTED by unanimous vote of the Board of Directors on July 16, 2015.

Roger Taylor, Secretary-Treasurer

ATTEST:

Ashley Chilton, Chairman of the Board

1	Shelby Energy Cooperat				Exhibit V
2	Case No. 2016-00434	ļ			Page 1 of 3
3	Statement of Operations			Witness:	James Adkins
4	July 31, 2016				
5	•				
6			<u>2016</u>		<u>2015</u>
7 8	Operating revenue	\$	43,367,642	\$	44,878,239
9	Sporting Tovendo	Ψ	+5,507,0+2		
10	Operating expenses:				
11	Cost of power		32,780,788		34,246,755
12	Distribution-operations		1,639,712		1,471,927
13	Distribution-maintenance ,		3,433,368		1,449,020
14	Consumer accounts		510,028		595,209
15	Consumer service		428,204		452,334
16	Sales		(11,891))	(80,348)
17	Administrative and general		987,129		1,085,663
18			39,767,338		39,220,560
19					
20	Depreciation and amortization		2,617,512		2,423,083
21	Taxes-other		53,104		55,966
22	Interest on long term debt		1,471,969	•	1,609,788
23	Other interest expense		15,561		39,111
24	Other deductions		6,869		13,630
25			43,932,353		43,362,138
26					
27	Utility operating margins		(564,711)		1,516,101
28	Nonoperating margins, interest		39,459		34,319
29	Equity investments		35,101		167,975
30	Nonoperating margins, other		5,493		(2,552)
31	G & T capital credits		1,810,069		2,513,357
32	Other capital credits		62,300		71,453
33			1 00= ===		
34	Net margins	<u>\$</u>	1,387,711		4,300,653
35 36	TIER excluding EKPC		0.71		2.11

1 2 3 4	Shelby Energy Cooper Case No. 2016-0043 Balance Sheet July 31, 2016	34	Exhibit V Page 2 of 3 Witness: James Adkins		
5 6	ASSETS	<u>2016</u>	2015		
7			<u> </u>		
8	Electric Plant:				
9	In service	\$ 88,069,787	\$ 85,237,158		
10	Under construction	773,291	1,204,479		
11		88,843,078	86,441,637		
12	Less accumulated depreciation	17,810,020	17,825,641		
13		71,033,058	68,615,996		
14	*	00.010.171	24 422 224		
15	Investments	23,313,171	21,623,826		
16 17	Current Assets:				
18	Cash and temporary investments	979,041	2,254,394		
19	Accounts receivable, net	3,838,184	3,525,764		
20	Material and supplies	766,261	589,490		
21	Prepayments	122,406	125,063		
22	Total Current and Accrued Assets	5,705,892	6,494,711		
23					
24	Deferred assets				
25		.			
26	Total Assets	\$ 100,052,121	\$ 96,734,533		
27	MEMORDOL POLITOR AND LIAF	NI ITHE			
28	MEMBERS' EQUITIES AND LIAE	<u>BILITIES</u>			
29	Margins and Equities:				
30	Patronage capital	\$ 38,247,533	\$ 37,462,298		
31	Other equities				
32	Onier equines	2,063,480	1,841,871		
33 34		40,311,013	39,304,169		
35	Long Term Debt	51,057,115	47,356,642		
36	Long term beet				
37	Accumulated Operating Provisions	1,995,976	1,985,175		
38					
39	Current Liabilities:				
40	Notes payable	205,652	1,758,492		
41	Accounts payable .	3,934,965	3,715,684		
42	Consumer deposits	1,540,868	1,539,139		
43	Accrued expenses	640,094	628,171		
44	•	6,321,579	7,641,486		
45	Consumer advances	366,438	447,061		
46	T VINDELLA MM I MITAAN				
47	Total Members' Equities and Liabilities	\$ 100,052,121	\$ 96,734,533		
48	4				
40					

1 2 3	Shelby Energy Coopera Case No. 2016-0043 Statement of Cash Flows	Exhibit V Page 3 of 3 Witness: James Adkins			
4	July 31, 2016				
5					
6			<u>2016</u>		<u>2015</u>
7	Cook Planes from One anotine Activities.				
8	Cash Flows from Operating Activities: Net margins	\$	1 207 711	\$	4 200 652
9 10	Adjustments to reconcile to net cash provided	Φ	1,387,711	Φ	4,300,653
11	by operating activities:				
12	Depreciation				
13	Charged to expense		2,617,512		2,423,083
14	Charged to clearing accounts		138,510		138,887
15	Patronage capital credits		(1,872,369)		(2,584,810)
16	Accumulated postretirement benefits		10,801		(46,246)
17	Net change in current assets and liabilities:				
18	Receivables		(312,420)		433,714
19	Material and supplies		(176,771)		388,691
20	Prepayments and deferred debits		2,657		1,021
' 21	Accounts payables		219,281		535,302
22	Consumer deposits		1,729		(15,781)
23	Accrued expenses		11,923		(18,411)
24	Consumer advances		(80,623)		48,169
25			1,947,941		5,604,272
26					
27	Cash Flows from Investing Activities:		(5 172 094)		(4.020.242)
28	Plant additions		(5,173,084)		(4,928,342)
29	Additional investments, net of receipts		183,024		(328,639)
30			(4,990,060)	-	(5,256,981)
31 32	Cash Flows from Financing Activities:				
33	Refund of capital credits		(602,476)		(874,471)
34	Other equities		221,609		561,277
35	Notes payable		(1,552,840)	•	955,011
36	Additional long-term borrowings		5,300,000		1,000,000
37	Payments on long-term debt		(1,599,527)		(1,337,821)
38	,		1,766,766	·	303,996
39					
40	Net increase in cash		(1,275,353)		651,287
41					
42	Cash balances - beginning		2,254,394		1,603,107
43		•	0=0.044	4	
44	Cash balances - ending		979,041	<u> </u>	2,254,394
	·				

Shelby Energy Cooperative, Inc.
Comparison of Test Year Account Balances with
those of the Preceding Year - Balance Sheet

Pg 1 of 10 Witness: James Adkins Case No. 2016-00434

Acct#	<u>Description</u>	August <u>Month 1</u>	September Month 1	October Month 3	November <u>Month 4</u>	December Month 5	January <u>Month 6</u>	February Month 7	March Month 8	April <u>Month 9</u>	May <u>Month 10</u>	June <u>Month 11</u>	July <u>Month 12</u>
364	Poles, towers & fix	23,856,755	23,910,814	23,943,908	23,978,567	24,045,086	24,126,124	24,155,328	24,193,135	24,388,616	24,499,513	24,514,841	24,567,655
	Prior year	22,734,840	23,046,080	23,127,538	23,199,484	23,411,793	23,489,054	23,542,281	23,605,350	23,648,445	23,726,094	23,773,078	23,812,202
	Change	1,121,915	864,734	816,370	779,083	633,293	637,070	613,047	587,785	740,171	773,419	741,763	755,453
36 5	Overhead conduct	23,356,518	23,387,291	23,429,869	23,452,852	23,469,257	23,519,521	23,508,591	23,490,789	23,871,181	23,995,972	23,969,698	24,115,106
	Prior year	21,445,414	21,834,567	21,938,875	22,357,230	22,900,637	23,055,308	23,081,230	23,151,169	23,176,322	23,232,251	23,243,161	23,310,509
	Change	1,911,104	1,552,724	1,490,994	1,095,622	568,620	464,213	427,361	339,620	694,859	763,721	726,537	804,597
366 (Underground cond Prior year Change	307,519 307,519 -	307,519 307,519	307,519 307,519` -	307,519 307,519 -	307,519 307,519 -	307,518 307,518 -	307,519 307,519 -	307,519 307,519 -	307,519 307,519 -	307,821 307,519 302	307,821 307,519 302	307,821 307,519 302
367	Underground conc	6,236,261	6,261,176	6,271,326	6,477,959	6,498,003	6,498,003	6,505,795	6,519,541	6,533,935	6,574,154	6,643,889	6,660,183
	Prior year	4,644,075	4,712,538	6,046,024	6,050,614	6,081,272	6,087,752	6,115,188	6,120,995	6,173,668	6,227,632	6,230,113	6,233,339
	Change	1,592,186	1,548,638	225,302	427,345	416,731	410,251	390,607	398,546	360,267	346,522	413,776	426,844
368	Transformers	10,072,799	10,085,364	10,091,077	10,121,219	10,161,173	10,217,284	10,209,592	10,210,246	10,261,827	10,278,241	10,364,871	10,381,942
	Prior year	9,754,029	9,778,055	9,790,894	9,812,749	9,902,173	9,951,927	9,847,926	9,858,485	9,962,229	10,014,933	10,015,365	10,037,306
	Change	318,770	307,309	300,183	308,470	259,000	265,357	361,666	351,761	299,598	263,308	349,506	344,636
369	Services	10,982,863	11,011,160	11,029,419	11,046,775	11,089,641	11,104,836	11,113,988	11,125,640	11,133,625	11,151,525	11,150,808	11,166,134
	Prior year	10,791,418	10,809,834	10,834,367	10,859,922	10,872,428	10,883,823	10,897,985	10,906,248	10,913,531	10,929,692	10,942,751	10,968,990
	Change	191,445	201,326	195,052	186,853	217,213	221,013	216,003	219,392	220,094	221,833	208,057	197,144
370	Meters	4,131,365	4,131,365	4,173,787	4,168,035	4,170,093	4,165,867	4,208,289	4,208,289	4,222,267	4,259,397	4,226,007	4,226,007
	Prior year	3,972,544	3,972,544	3,976,216	3,978,243	3,982,713	3,982,713	3,985,010	3,985,010	4,026,493	4,027,676	4,037,334	4,131,089
	Change	158,821	158,821	197,571	189,792	187,380	183,154	223,279	223,279	195,774	231,721	188,673	94,918
371	Security lights	2,322,574	2,337,064	2,341,125	2,353,106	2,359,068	2,385,203	2,406,992	2,425,154	2,446,448	2,461,370	2,460,417	2,476,615
	Prior year	2,274,519	2,278,505	2,282,119	2,285,441	2,286,848	2,289,273	2,294,056	2,297,694	2,303,334	2,303,050	2,313,492	2,318,703
	Change	48,055	58,559	59,006	67,665	72,220	95,930	112,936	127,460	143,114	158,320	146,925	157,912
373	Street lights Prior year Change	67,096 67,096 -	67,096 67,096 	67,096 67,096 -	67,096 67,096 -	67,096 67,096 -	67,096 67,096 -	67,096 67,096	67,096 67,096 -	67,096 67,096 -	67,096 67,096 -	67,096 67,096 -	67,096 67,096 -
389	Land Prior year Change	22,085 22,085 -	22,085 22,085 -	22,085 22,085 -	22,085 22,085 -	22,085 22,085 -	22,085 22,085 -	22,085 22,085 -	22,085 22,085	22,085 22,085 -	22,085 22,085 -	22,085 22,085 -	22,085 22,085
390	Structures & impro	1,349,399	1,356,041	1,356,041	1,356,041	1,356,041	1,356,041	1,356,041	1,356,041	1,356,041	1,356,041	1,356,041	1,356,041
	Prior year	1,287,190	1,287,190	1,322,840	1,333,812	1,333,812	1,326,457	1,326,457	1,326,457	1,326,457	1,326,457	1,326,457	1,330,057
	Change	62,209	68,851	33,201	9,820	22,229	29,584	29,584	29,584	29,584	29,584	29,584	25,984

Shelby Energy Cooperative, Inc.
Comparison of Test Year Account Balances with those of the Preceding Year - Balance Sheet

ExhliPg 2 of 10
Witness: James Adkins
Case No. 2016-00434

					-								
		August	September	October	November	December	January	February	March	April	May	June	July
Acct#	<u>Description</u>	Month 1	Month 1	Month 3	Month 4	Month 5	Month 6	Month 7	Month 8	Month 9	Month 10	Month 11	Month 12
391	Office furniture	532,081	532,081	532,081	532,081	532,081	532,081	532,081	532,081	532,081	532,081	532,081	532,081
	Prior year	506,555	506,555	506,555	506,555	506,555	506,555	536,020	536,020	536,020	536,020	536,020	541,308
	Change	25,526	25,526	25,526	25,526	25,526	25,526	(3,939)	(3,939)	(3,939)	(3,939)	(3,939)	(9,227)
	Change	23,320	23,020	23,323	23,523	25,725		(0,202)	(0,000)	(5,555,	(5,555)	(0,200,	(2)==: /
392	Transportation	1,627,354	1,716,620	1,719,882	1,719,882	1,596,914	1,596,914	1,606,236	1,606,236	1,606,236	1,606,236	1,606,236	1,606,236
	Prior year	1,560,192	1,560,192	1,603,745	1,603,745	1,508,795	1,508,795	1,508,795	1,508,795	1,587,078	1,587,078	1,587,078	1,627,354
	Change	67,162	156,428	116,137	116,137	88,119	88,119	97,441	97,441	19,158	19,158	19,158	(21,118)
393	Stores	5,021	5,021	5,021	5,021	5,021	5,021	5,021	5,021	5,021	5,021	5,021	5,021
333	Prior year	5,021	5,021	5,021	5,021	5,021	5,021	5,021	5,021	5,021	5,021	5,021	5,021
	Change	-	-	-	-	-	-	-	-	-	-	-	-
394	Tools, shop & gara	22,026	22,026	22,026	22,026	22,026	22,026	22,026	22,026	22,026	25,181	25,181	25,181
	Prior year	18,422	18,422	18,422	18,422	18,422	22,026	22,026	22,026	22,026	22,026	22,026	22,026
	Change	3,604	3,604	3,604	3,604	3,604	-	-	-	-	3,155	3,155	3,1 55
395	Laboratory	96,698	101,744	101,744	101,744	101,744	101,744	101,744	101,744	101,744	101,744	101,744	101,744
353	Prior year	94,357	96,698	96,698	96,698	96,698	96,698	96,698	96,698	96,698	96,698	96,698	96,698
	Change	2,341	5,046	5,046	5,046	5,046	5,046	5,046	5,046	5,046	5,046	5,046	5,046
	Change	2,541	3,040	3,040	3,040	3,040	3,040	3,040	3,040	3,040	2,040	3,040	3,040
396	Power operated	143,326	143,326	143,326	143,326	143,326	. 143,326	143,326	143,326	143,326	143,326	143,326	143,326
	Prior year	134,104	134,104	134,104	134,104	134,104	134,104	134,104	134,104	134,104	134,104	143,326	143,326
	Change	9,222	9,222	9,222	9,222	9,222	9,222	9,222	9,222	9,222	9,222	-	-
397	Communication	217,478	220,993	220,993	220,993	220,993	220,993	220,993	220,993	240,640	240,640	261,027	261,027
33,	Prior year	217,382	217,382	217,382	217,382	217,382	217,382	217,382	217,382	217,382	217,382	217,382	217,478
	Change	96	3,611	3,611	3,611	3,611	3,611	3,611	3,611	23,258	23,258	43,645	43,549
	and nge	30	5,522	5,522	0,022	5,	_,	0,021	5,522	,		.5,5 .5	,,,,,,,,,,,,,,,,,,,,,,,,,,,,,,,,,,,,,,
398	Miscellaneous	45,053	45,053	45,053	45,053	45,053	45,053	48,485	48,485	48,485	48,485	48,485	48,485
	Prior year	40,143	40,143	40,143	40,143	40,143	40,143	45,053	45,053	45,053	45,053	45,053	45,053
	Change	4,910	4,910	4,910	4,910	4,910	4,910	3,432	3,432	3,432	3,432	3,432	3,432
****	Total Electric Plant	85,394,271	85,663,839	85,823,378	86,141,380	86,212,220	86,436,736	86,541,228	86,605,447	87,310,199	87,675,929	87,806,675	88,069,786
	Prior year	79,876,905	80,694,530	82,337,643	82,896,265	83,695,496	83,993,730	84,051,932	84,213,207	84,570,561	84,827,867	84,931,055	85,237,159
	Change	5,517,366	4,969,309	3,485,735	3,245,115	2,516,724	2,443,006	2,489,296	2,392,240	2,739,638	2,848,062	2,875,620	2,832,627
		_, _ _,,_,	.,,	.,,	-,,	-,,	- ,,	-, ,	-,,	- ,, , -	- ,,	-,,	_ ,, ,
107.20	Construction work	1,313,280	1,345,039	1,279,530	900,073	881,620	951,861	1,207,703	1,401,236	749,548	721,806	621,054	773,291
	Prior year	3,693,528	2,898,958	1,560,342	1,559,854	760,075	884,249	850,410	820,546	737,295	816,037	993,303	1,204,479
	Change	(2,380,248)	(1,553,919)	(280,812)	(659,781)	121,545	67,612	35 7,293	580,690	12,253	(94,231)	(372,249)	(431,188)
		•	·	-	•						•	•	

107 CWIP - remodel Prior year

Shelby Energy Cooperative, Inc.
Comparison of Test Year Account Balances with
those of the Preceding Year - Balance Sheet

Witness: James Adkins Case No. 2016-00434

Acct#	<u>Description</u>	August <u>Month 1</u>	September Month 1	October Month 3	November Month 4	December Month 5	January Month 6	February Month 7	March Month 8	April <u>Mon</u> th 9	May Month 10	June Month 11	July Month 12
<u> </u>	<u> </u>	11107111112			101011011	111011011		<u> </u>	<u></u>	11101111111	101011111111111111111111111111111111111	111011111 44	Month as
****	Total CWIP	1,313,280	1,345,039	1,279,530	900,073	881,620	951,861	1,207,703	1,401,236	749,548	721,806	621,054	773,291
	Prior year	3,693,528	2,898,958	1,560,342	1,559,854	760,075	884,249	850,410	820,546	737,295	816,037	993,303	1,204,479
	Change	(2,380,248)	(1,553,919)	(280,812)	(659,781)	121,545	67,612	357,293	580,690	12,253	(94,231)	(372,249)	(431,188)
108.6	Res - distribution p	15,352,488	15,441,700	15,488,489	15,596,466	15,527,557	15,858,794	15,594,037	15,506,434	15,300,542	15,288,469	15,170,606	15,218,528
	Prior year	14,356,083	14,471,245	14,530,934	14,700,700	14,430,008	14,588,840	14,682,489	14,744,674	14,847,808	14,975,132	15,073, 995	15,213,165
	Change	996,405	970,455	957,555	895,766	1,097,549	1,269,954	911,548	761,760	452 <i>,</i> 734	313,337	96,611	5,363
108.70	Res - general plant	2,689,901	2,708,390	2,726,880	2,745,370	2,640,960	2,658,940	2,673,621	2,691,234	2,709,012	2,726,823	2,744,428	2,761,704
	Prior year	2,562,783	2,578,148	2,600,116	2,621,673	2,548,440	2,562,587	2,584,257	2,605,917	2,627,568	2,647,740	2,663,282	2,679,385
	Change	127,118	130,242	126,764	123,697	92,520	96,353	89,364	85,317	81,444	79,083	81,146	82,319
108.80	RWIP - force accou	72,737	78,647	64,304	82,900	75,878	84,973	120,491	152,688	137,502	149,123	132,056	170,213
	Prior year	221,066	209,047	165,622	164,638	68,083	76,743	79,295	74,792	61,117	89,071	94,199	66,909
	Change	(148,329)	(130,400)	(101,318)	(81,738)	7,795	8,230	41,196	77,896	76,385	60,052	37,857	103,304
****	Total Reserve for E	17,969,652	18,071,443	18,151,065	18,258,936	18,092,639	18,432,761	18,147,167	18,044,980	17,872,052	17,866,169	17,782,978	17.810.019
	Prior year	16,697,800	16,840,346	16,965,428	17,157,735	16,910,365	17,074,684	17,187,451	17,275,799	17,414,259	17,533,801	17,643,078	17,825,641
	Change	1,271,852	1,231,097	1,185,637	1,101,201	1,182,274	1,358,077	959,716	769,181	457,793	332,368	139,900	(15,622)
123.9	Invest in subsidian	1,625,472	1,625,472	1,625,472	1,625,472	1,660,573	1,660,573	1,660,573	1,660,573	1,660,573	1,660,573	1,660,573	1,660,573
	Prior year	1,457,496	1,457,496	1,457,496	1,457,496	1,625,472	1,625,472	1,625,472	1,625,472	1,625,472	1,625,472	1,625,472	1,625,472
	Change	167,976	167,976	167,976	167,976	35,101	35,101	35,101	35,101	35,101	35,101	35,101	35,101
123.1	Invest in EKPC	18,052,433	18,052,433	18,052,433	18,052,433	19,862,502	19,862,502	19,862,502	19,862,502	19,862,502	19,862,502	19,862,502	19,862,502
	Prior year	15,539,076	15,539,076	15,539,076	15,539,076	17,889,538	17,889,538	17,889,538	17,889,538	17,889,538	17,889,538	18,052,433	18,052,433
	Change	2,513,357	2,513,357	2,513,357	2,513,357	1,972,964	1,972,964	1,972,964	1,972,964	1,972,964	1,972,964	1,810,069	1,810,069
123.2	Invest in KAEC	40,671	40,839	40,839	40,839	40,839	40,839	40,839	40,839	40,839	40,839	40,839	40,839
	Prior year	40,186	40,065	40,065	40,065	40,671	40,671	40,671	40,671	40,671	40,671	40,671	40,671
	Change	485	774	774	774	168	168	168	168	168	168	168	168
123.3	Invest in UUS	366,175	368,908	368,908	368,908	368,908	368,908	368,908	368,908	368,908	368,908	368,908	368,908
	Prior year	361,913	360,847	360,847	360,847	366,175	366,175	366,175	366,175	366,175	366,175	366,175	366,175
	Change	4,262	8,061	8,061	8,061	2,733	2,733	2,733	2,733	2,733	2,733	2,733	2,733
123.4	Invest in CFC/CRC	234,352	250,271	250,271	250,271	249,607	249,607	249,607	249,607	249,607	249,607	249,607	249,607
	Prior year	219,748	234,352	234,352	234,352	234,352	234,352	234,352	234,352	234,352	234,352	234,352	234,352
	Change	14,604	15,919	15,919	15,919	15,255	15,25 5	15,255	15,255	15,255	15,255	15,255	15,255
123.6	Invest in SEDC/NIS	146,691	146,691	146,691	146,691	146,691	146,691	146,691	150,913	150,913	150,913	150,913	1 50,913
	Prior year	132,588	132,588	132,588	132,588	132,588	147,932	147,932	146,691	146,691	146,691	146,691	146,691
	Change	14,103	14,103	14,103	14,103	14,103	(1,241)	(1,241)	4,222	4,222	4,222	4,222	4,222

Shelby Energy Cooperative, Inc.
Comparison of Test Year Account Balances with those of the Preceding Year - Balance Sheet

Witness: James Adkins Case No. 2016-00434

Acct #	<u>Description</u>	August <u>Month 1</u>	September Month 1	October Month 3	November <u>Month 4</u>	December <u>Month 5</u>	January <u>Month 6</u>	February <u>Month 7</u>	March <u>Month 8</u>	April <u>Month 9</u>	May <u>Month 10</u>	June <u>Month 11</u>	July <u>Month 12</u>
123.20	Invest in CTC, othe	676,773	676,773	676,773	676,773	676,773	676,773	676,773	669,540	669,540	669,540	669,540	669,540
	Prior year	678,565	678,565	678,565	678,565	678,865	678,865	678,865	676,773	676,773	676,773	676,773	676,773
	Change	(1,792)	(1,792)	(1,792)	(1,792)	(2,092)	(2,092)	(2,092)	(7,233)	(7,233)	(7,233)	(7,233)	(7,233)
123.9	Invest in economic	370,035	361,334	352,615	343,895	335,157	244,397	236,290	228,155	220,030	211,887	203,744	195,583
	Prior year	184,556	182,059	179,550	457,044	449,476	431,356	423,358	413,415	404,762	401,588	388,054	378,725
	Change	185,479	179,275	173,065	(113,149)	(114,319)	(186,959)	(187,068)	(185,260)	(184,732)	(189,701)	(184,310)	(183,142)
124.00	Other investments	102,535	102,535	102,535	102,535	119,949	119,949	119,949	114,716	114,716	114,716	114,706	114,706
	Prior year	93,755	93,755	93,755	93,755	109,208	109,208	109,208	102,535	102,535	102,535	102,535	102,535
	Change	8,780	8,780	8,780	8,780	10,741	10,741	10,741	12,181	12,181	12,181	12,171	12,171
****	Total Investments	21,615,137	21,625,256	21,616,537	21,607,817	23,460,999	23,370,239	23,362,132	23,345,753	23,337,628	23,329,485	23,321,332	23,313,171
	Prior year	18,707,883	18,718,803	18,716,294	18,993,788	21,526,345	21,523,569	21,515,571	21,495,622	21,486,969	21,483,795	21,633,156	21,623,827
	Change	2,907,254	2,906,453	2,900,243	2,614,029	1,934,654	1,846,670	1,846,561	1,850,131	1,850,659	1,845,690	1,688,176	1,689,344
131.10	Cash - payroll accou Prior year Change	nt -	-		-		-	-	-	-	-	-	-
131.12	Citizens Union	492,511	1,023,635	1,879,061	1,601,053	1,059,884	968,460	1,374,575	748,115	752,655	323,911	503,920	484,819
	Prior year	1,052,270	987,171	1,434,275	1,478,517	2,086,880	1,444,018	1,000,151	1,987,421	2,741,376	846,114	1,568,486	1,092,725
	Change	(559,759)	36,464	444,786	122,536	(1,026,996)	(475,558)	374,424	(1,239,306)	(1,988,721)	(522,203)	(1,064,566)	(607,906)
131.13	Economic Devlopn	283,922	293,044	302,168	311,291	320,416	411,699	420,129	428,561	436,992	445,426	453,858	462,293
	Prior year	463,680	466,472	469,266	192,051	200,466	219,382	227,798	238,318	247,437	250,916	264,977	274,799
	Change	(179,758)	(173,428)	(167,098)	119,240	119,950	192,317	192,331	190,243	189,555	194,510	188,881	187,494
131.30	Bedford office	96,102	64,888	67,274	77,184	75,283	20,000	108,782	100,314	23,885	25,004	9,992	16,906
	Prior year	96,265	100,467	83,603	34,990	42,102	37,881	99,223	60,023	86,190	70,913	79,245	73,775
	Change	(163)	(35,579)	(16,329)	42,194	33,181	(17,881)	9,559	40,291	(62,305)	(45,909)	(69,253)	(56,869)
131.5	United Citizens Bar	8,377	7,298	9,378	11,848	10,215	6,933	14,381	11,052	8,091	6,883	4,253	6,296
	Prior year	7,179	5,893	8,034	5,240	9,073	9,336	11,579	8,380	7,360	7,383	7,412	12,521
	Change	1,198	1,405	1,344	6,608	1,142	(2,403)	2,802	2,672	731	(500)	(3,159)	(6,225)
131.6	Capital credit fund	6,006	3,064	(280,154)	15,885	15,176	18,254	12,440	7,991	2,719	3,069	225	1,395
	Prior year	1,527	(2,497)	(276,763)	30,560	9,959	3,628	4,964	4,654	2,747	5,504	4,114	5,352
	Change	4,479	5,561	(3,391)	(14,675)	5,217	14,626	7,476	3,337	(28)	(2,435)	(3,889)	(3,957)
131.7	Farmers Bank	10,095	7,631	10,368	6,306	8,773	1,512	9,407	9,535	1,848	3,955	1,197	1,857
	Prior year	4,953	7,882	6,730	4,145	1,776	1,877	13,269	6,139	7,980	8,300	8,803	8,947
	Change	5,142	(251)	3,638	2,161	6,997	(365)	(3,862)	3,396	(6,132)	(4,345)	(7,606)	(7,090)

Pg 5 of 10

Shelby Energy Cooperative, Inc.
Comparison of Test Year Account Balances with those of the Preceding Year - Balance Sheet

Witness: James Adkins Case No. 2016-00434

			C	0-4-1	Navasaska sa	0		F. haven	N 4 1-	a must	. 4	l. em e	L.L.
Acct #	Description	August Month 1	September Month 1	October Month 3	November Month 4	December Month 5	January Month 6	February <u>Month</u> 7	March Month 8	April Month 9	May Month 10	June Month 11	July Month 12
MCCL #	Description	MOIIGI I	MOHEN 1	<u>ivioritar s</u>	<u>Monen -</u>	Worten 5	1410111110	111011011	<u> </u>	MOHAT 5	100111111111111111111111111111111111111	101011111111111111111111111111111111111	111011111111111111111111111111111111111
135	Working funds	5,050	5,050	5,050	5,050	5,050	5,050	5,050	5,050	5,050	5,050	5,050	5,050
	Prior year	5,050	5,050	5,050	5,050	5,050	5,050	5,050	5,050	5,050	5,050	5,0 50	5,550
	Change	-	-	- *	-	-	-	-	-	-	`	-	(500)
134	Special deposits	425	425	425	425	425	425	425	425	425	425	425	425
,	Prior year	425	425	425	425	425	425	425	425	425	425	425	425
	Change	-	-	-	-	-	-	-	-	-	-	-	-
****	Total Cash	902,488	1,405,035	1,993,570	2,029,042	1,495,222	1,432,333	1,945,189	1,311,043	1,231,665	813,723	978,920	979,041
	Prior year	1,631,349	1,570,863	1,730,620	1,750,978	2,355,731	1,721,597	1,362,459	2,310,410	3,098,565	1,194,605	1,938,512	1,474,094
	Change	(728,861)	(165,828)	262,950	278,064	(860,509)	(289,264)	582,730	(999,367)	(1,866,900)	(380,882)	(959,592)	(495,053)
**** 130	6. Temporary investme	ents		2,363,104	1,807,413	2,040,253	1,792,772	917,587	1,246,212	1,264,893	1,164,937	377,011	
	Prior year	28,726	(6,185)		28,003								780,299
	Change	(28,726)	6,185	2,363,104	1,779,410	2,040,253	1,7 92,772	917,587	1,246,212	1,264,893	1,164,937	377,011	(780,299)
142.1	Accounts receivab	4,022,168	.3,544,050	3,025,634	3,300,827	3,542,334	4,597,766	4,516,933	3,628,656	3,343,521	3,261,068	3,656,599	3,997,788
172.1	Prior year	4,109,682	3,734,977	3,336,509	4,176,650	4,363,332	4,800,327	5,371,261	4,176,086	3,318,661	3,145,798	3,545,374	3,656,236
	Change	(87,514)	(190,927)	(310,875)	(875,823)	(820,998)	(202,561)	(854,328)	(547,430)	24,860	115,270	111,225	341,552
	ū		,								•		-
142.20	Payment plans	5,856	5 ,17 7	5,102	3,525	2,083	1,201	1,767	2,034	4,516	4,134	3,706	2,644
	Prior year	7,535	5,020	7,364	6,519	3,949	3,162	2,453	4,388	5,811	7,202	7,385	5,349
	Change	(1,679)	157	(2,262)	(2,994)	(1,866)	(1,961)	(686)	(2,354)	(1,295)	(3,068)	(3,679)	(2,705)
142.3	Unbilled revenue	(91,673)	14,753	1,916	(39,456)	(35,449)	160,366	(161,044)	34,070	5,566	51,143	4,504	40,584
	Prior year	80,242	(93,251)	(47,070)	68,606	(26,985)	137,181	(149,176)	101,874	(71,431)	46,467	(24,046)	40,012
	Change	(171,915)	108,004	48,986	(108,062)	(8,464)	23 ,18 5	(11,868)	(67,804)	7 6,997	4,676	28,550	572
144.10	Allow for uncollect	(474,455)	(476,495)	(491,548)	(492,442)	(354,542)	(357,823)	(362,390)	(366,950)	(367,916)	(376,310)	(381,229)	(385,904)
177.20	Prior year	(442,727)	(449,393)	(476,830)	(485,317)	(490,611)	(499,452)	(485,131)	(481,102)	(481,172)	(480,916)	(476,644)	(474,075)
	Change	(31,728)	(27,102)	(14,718)	(7,125)	136,069	141,629	122,741	114,152	113,256	104,606	95,415	88,171
					272.227	040	F4 0.04	75.465	00.546	400 507	404.044	447.046	400.070
143	Other receivables	288,417	292,790	300,160	378,867	55,913	51,364 175 103	75,166 278,788	93,546	106,637 438,973	124,311	147,916	183,073 298,243
	Prior year	152,900	187,303 105,487	265,540 34,620	356,242 22,625	194,221 (138,308)	175,192 (123,828)	278,788 (203,622)	302,338 (208,792)	(332,336)	454,759 (330,448)	275,731 (127,815)	298,243 (115,170)
	Change	135,517	105,467	34,020	22,625	(138,308)	(123,020)	(203,022)	(200,752)	(332,330)	(330,440)	(127,613)	(113,170)
****	Total Recievables	3,750,313	3,380,275	2,841,264	3,151,321	3,210,339	4,452,874	4,070,432	3,391,356	3,092,324	3,064,346	3,431,496	3,838,185
	Prior year	3,907,632	3,384,656	3,085,513	4,122,700	4,043,906	4,616,410	5,018,195	4,103,584	3,210,842	3,173,310	3,327,800	3,525,765
	Change	(157,319)	(4,381)	(244,249)	(971,379)	(833,567)	(163,536)	(947,763)	(712,228)	(118,518)	(108,964)	103,696	312,420
154	Material & supplie	580,268	579,194	531,996	463,172	503,107	532,081	525,048	564,579	561,871	598,976	588,672	768,651
	Prior year	638,530	643,948	575,432	565,636	544,106	531,754	589,858	704,275	810,987	776,369	820,302	589,490
	Change	(58,262)	(64,754)	(43,436)	(102,464)	(40,999)	327	(64,810)	(139,696)	(249,116)	(177,393)	(231,630)	179,161

Shelby Energy Cooperative, Inc.

Comparison of Test Year Account Balances with those of the Preceding Year - Balance Sheet

Exhi...
Pg 6 of 10
Witness: James Adkins
Case No. 2016-00434

Acct #	<u>Description</u>	August <u>Month 1</u>	September Month 1	October Month 3	November <u>Month 4</u>	December Month 5	January <u>Month 6</u>	February <u>Month 7</u>	March <u>Month 8</u>	April <u>Month 9</u>	May <u>Month 10</u>	June <u>Month 11</u>	July <u>Month 12</u>
155.1	Merchandise							•				(2,390)	(2,390)
	Prior year	9,791	8,325	5,392	3,927	6,663	2,461	2,461	2,461	2,461	2,461	2,461	
	Change	(9,791)	(8,325)	(5,392)	(3,927)	(6,663)	(2,461)	(2,461)	(2,461)	(2,461)	(2,461)	(4,851)	(2,390)
****	Total Material & Si	580,268	579,194	531,996	463,172	503,107	532,081	525,048	564,579	561,871	598,976	586,282	766,261
	Prior year	648,321	652,273	580,824	569,563	550,769	534,215	592,319	706,736	813,448	778,830	822,763	589,490
	Change	(68,053)	(73,079)	(48,828)	(106,391)	(47,662)	(2,134)	(67,271)	(142,157)	(251,577)	(179,854)	(236,481)	176,771
165.1	Prepaid insurance	28,669	95,130	82,873	142,968	130,711	118,109	102,895	90,293	80,124	67,036	53,948	40,861
	Prior year	27,564	95,918	83,087	138,473	124,767	112,362	103,101	90,696	78,291	65,885	53,480	41,075
	Change	1,105	(788)	(214)	4,495	5,944	5,747	(206)	(403)	1,833	1,151	468	(214)
165.2	Other prepayment	16,428	11,405	29,048	23,968	18,888	52,513	47,396	42,279	37,161	32,044	26,927	21,809
	Prior year	16,346	11,344	28,326	23,323	18,320	51,589	46,566	41,543	36,520	31,497	26,474	21,451
	Change	82	61	722	645	568	924	830	736	641	547	453	358
165.3	Prepaid sales tax	57,899	57,472	51,852	50,052	49,145	57,357	57,112	55,729	50,595	43,792	44,937	50,205
	Prior year	56,206	55,686	52,352	50,942	50,786	51 ,2 03	56,745	52,129	53,474	50,511	45,334	53,029
	Change	1,693	1,786	(500)	(890)	(1,641)	6,154	367	3,600	(2,879)	(6,719)	(397)	(2,824)
165.60	Prepaid maintenand	e support											
	Prior year												
	Change	-	-	-	-	-	-	-	-	-	-	-	-
***	Total Prepayments	102,996	164,007	163,773	216,988	198,744	227,979	207,403	188,301	167,880	142,872	125,812	112,875
	Prior year	100,116	162,948	163,765	212,738	193,873	215,154	206,412	184,368	168,285	147,893	125,288	115,555
	Change	2,880	1,059	8	4,250	4,871	12,825	991	3,933	(405)	(5,021)	524	(2,680)
171.00	Interest receivable	11,886	14,187	2,532	4,834	7,212	9,585	11,809	14,182	2,474	4,8 52	7,153	9,531
	Prior year	14,413	16,714	5,060	7,360	9,738	12,112	14,260	16,637	2,456	4,833	7,134	9,508
	Change	(2,527)	(2,527)	(2,528)	(2,526)	(2,526)	(2,527)	(2,451)	(2,455)	18	19	19	23
186.10	Miscellaneous						265	262				-	
	Prior year				623								
	Change ,	-	-	-	(623)	-	265	262	-	-	-	-	- •
****	Total Deferred Det	11,886	14,187	2,532	4,834	7,212	9,850	12,071	14,182	2,474	4,852	7,153	9,531
	Prior year	14,413	16,714	5,060	7,983	9,738	12,112	14,260	16,637	2,456	4,833	7,134	9,508
	Change	(2,527)	(2,527)	(2,528)	(3,149)	(2,526)	(2,262)	(2,189)	(2,455)	_ 18	19	19	23
*****	Total Assets and D	95,700,987	96,105,389	98,464,619	98,063,104	99,917,077	100,773,964	100,641,626	100,023,129	99,846,430	99,650,757	99,472,757	100,052,122
	Prior year	91,911,073	91,253,214	91,214,633	92,984,137	96,225,568	96,426,352	96,424,107	96,575,311	96,674,162	94,893,369	96,135,933	96,734,535
	Change	3,789,914	4,852,175	7,249,986	5,078,967	3,691,50 9	4,347,612	4,217,519	3,447,818	3,172,268	4,757,388	3,336,824	3,317,587

Exhi∞ Pa 7 of

Pg 7 of 10 Witness: James Adkins Case No. 2016-00434

Shelby Energy Cooperative, Inc.
Comparison of Test Year Account Balances with
those of the Preceding Year - Balance Sheet

Acct #	<u>Description</u>	August Month 1	September Month 1	October <u>Month 3</u>	November <u>Month 4</u>	December Month 5	January <u>Month 6</u>	February Month 7	March Month 8	April <u>Month 9</u>	May Month 10	June <u>Month 11</u>	July <u>Month 12</u>
201.10	Patrons capital cre	35,364,862	35,349,416	34,872,656	34,864,984	34,863,620	37,133,762	37.117.530	37,084,195	37.065.704	37,056,883	37,051,486	37,043,382
201.10	Prior year	33,119,547	33,111,289	32,706,988	32,337,811	32,334,179	35,439,656	35,432,952	37,084,193 35,417,567	35,397,594	35,392,552	35,389,967	35,373,002
	Change	2,245,315	2,238,127	2,165,668	2,527,173	2,529,441	1,694,106	1,684,578	1,666,628	1,668,110	1,664,331	1,661,519	1,670,380
		-,,	.,,	,	-,,	_,,	_,,	_, ,	_,,	_,,,,,,,,,,	.,,	_,===,===	_,,
219.2	Operating/Nonope	1,274,270	1,274,270	1,274,270	1,274,270	1,274,270	1,341,780	1,341,780	1,341,780	1,341,780	1,341,780	1,341,780	1,341,780
	Prior year	1,035,520	1,035,520	1,035,520	1,035,520	1,035,520	1,274,270	1,274,270	1,274,270	1,274,270	1,274,270	1,274,270	1,274,270
	Change	238,750	238,750	238,750	238,750	238,750	67,510	67,510	67,510	67,510	67,510	67,510	67,510
219.10	Current year marg	805,001	852,817	681,811	547,210	2,340,367	67,345	340,984	678,596	654,938	333,426	54,169	(137,629)
	Prior year	(173,848)	(300,713)	(143,863)	493,528	3,360,513	563,131	903,719	1,255,726	1,214,057	1,317,862	1,081,798	815,026
	Change	978,849	1,153,530	825,674	53,682	(1,020,146)	(495,786)	(562,735)	(577,130)	(559,119)	(984,436)	(1,027,629)	(952,655)
	•		•		•								,
****	Total Capital Credi	37,444,133	37,476,503	36,828,737	36,686,464	38,478,257	38,542,887	38,800,294	39,104,571	39,062,422	38,732,089	38,447,435	38,247,533
	Prior year	33,981,219	33,846,096	33,598,645	33,866,859	36,730,212	37,277,057	37,610,941	37,947,563	37,885,921	37,984,684	37,746,035	37,462,298
	Change	3,462,914	3,630,407	3,230,092	2,819,605	1,748,045	1,265,830	1,189,353	1,157,008	1,176,501	747,405	701,400	785,235
208.00	Donated capital	419,697	419,731	419,927	419,927	419,927	419,938	419,938	435,839	436,058	436,058	436,058	436,099
	Prior year	414,168	414,168	414,168	414,687	414,687	414,718	414,725	414,725	419,677	419,677	419,677	419,677
	Change	5,529	5,563	5,759	5,240	5,240	5,220	5,213	21,114	16,381	16,381	16,381	16,422
200.4	0-1	F70 707	507.300	F00 040	F04 02F	F04 666	505.044	CO2 F22	642.042	620 RE6	524.500	507.040	604 F46
208.1	Gains, estates Prior year	579,797 523,157	587,289 527,542	590,049 5 31, 652	594,025 534,655	594,666 536,080	595,844 544,832	603,533 547,784	612,013 55 6,257	620,356 563,322	624,5 30 566,136	627,242 567,331	631,546 575,863
	Change	56,640	59,747	58,397	59,370	58,586	51,012	55,749	55,756	503,522 57,034	58,394	59,911	55,683
	change	50,010	33,, ,,	50,557	55,576	33,300	31,312	55,745	33,730	37,034	30,334	33,511	35,003
208.2	Gains, others	905,556	905,534	1,038,134	1,037,869	1,037,884	1,042,486	1,045,215	1,044,721	1,044,378	1,044,375	1,044,216	1,044,144
	Prior year	491,290	491,140	571,072	934,049	904,156	905,328	905,409	905,011	906,059	906,044	906,044	905,681
	Change	414,266	414,394	467,062	103,820	133,728	137,158	139,806	139,710	138,319	138,331	1 38,172	138,463
215.31	Comprehensive in:	(220,780)	(220,780)	(220,780)	(220,780)	(209,741)	(209,741)	(209,741)	(209,741)	(209,741)	(209,741)	(209,741)	(209,741)
	Prior year	(306,833)	(306,833)	(306,833)	(306,833)	(220,780)	(220,780)	(220,780)	(220,780)	(220,780)	(220,780)	(220,780)	(220,780)
	Change	86,053	86,053	86,053	86,053	11,039	11,039	11,039	11,039	11,039	11,039	11,039	11,039
		454 454	4.54 4.54	404 404	404 404		4.04.40.4						
217.0	Retired gains - cap	161,431	161,431	161,431	161,431	161,431	161,431	161,431	161,431	161,431	161,431	161,431	161,431
	Prior year Change	161,431	161,431	161,431	161,431	161,431	161,431	161,431	161,431	161,431	161,431	161,431	161,431
	Change	_	_	_	_	_	_	_	_	_	-	-	-
****	Total Other Equitie	1,845,701	1,853,205	1,988,761	1,992,472	2,004,167	2,009,958	2,020,376	2,044,263	2,052,482	2,056,653	2,059,206	2,063,479
	Prior year	1,283,213	1,287,448	1,371,490	1,737,989	1,795,574	1,805,529	1,808,569	1,816,644	1,829,709	1,832,508	1,833,703	1,841,872
	Change	562,488	565,757	617,271	254,483	208,593	204,429	211,807	227,619	222,773	224,145	225,503	221,607
****	Total Margins & Ec	39,289,834	39,329,708	38,817,498	38,678,936	40,482,424	40,552,845	40,820,670	41,148,834	41,114,904	40,788,742	40 505 644	40,311,012
	Prior year	35,264,432	35,133,544	34,970,135	35,604,848	38,525,786	39,082,586	39,419,510	39,764,207	39,715,630	39,817,192	40,506,641 39,579,738	39,304,170

Shelby Energy Cooperative, Inc.
Comparison of Test Year Account Balances with
those of the Preceding Year - Balance Sheet

Pg 8 of 10 Witness: James Adkins Case No. 2016-00434

Acct #	Description	August Month 1	September Month 1	October Month 3	November Month 4	December Month 5	January Month 6	Fèbruary <u>Month 7</u>	March Month 8	April Month 9	May Month 10	June Month 11	July Month 12
													
224.30	RUS notes	18,324,378 18,836,636	18,278,591 18,794,155	18,234,409 18,753,478	18,178,050 18,710,768	18,143,913 18,669,837	18,095,823 18,628,794	18,051,027 18,581,924	17,998,226 18,540,612	17,957,690 18,497,294	17,914,230 18,455,733	2,221,550 18,412,166	2,212,867 18,368,321
	Prior year Change	(512,258)	(515,564)	(519,069)	(532,718)	(525,924)	(532,971)	(530,897)	(542,386)	(539,604)	(541,503)	(16,190,616)	(16,155,454)
		(, ,	, , ,	,	` ' .'	, , ,	, , ,	, , ,	, , ,	, , , , ,	(,,	, , , ,	(//
224.12	Advance payment												
	Prior year Change	_		_	_	_	_		_	_		_	_
	change												
224.32	FFB notes	42,831,842	42,652,723	42,652,723	42,652,723	42,472,308	42,472,308	42,472,308	42,290,882	42,290,882	42,290,882	42,108,074	42,108,074
	Prior year	23,541,052	23,366,847	43,366,847	43,366,847	43,191,290	43,191,290	43,191,290	43,011,245	43,011,245	43,011,245	42,831,842	42,831,842
	Change	19,290,790	19,285,876	(714,124)	(714,124)	(718,982)	(718,982)	(718,982)	(720,363)	(720,363)	(720,363)	(723,768)	(723,768)
224.41	FFB notes unadvar	(18,700,000)	(18,700,000)	(13,400,000)	(13,400,000)	(13,400,000)	(13,400,000)	(13,400,000)	(13,400,000)	(13,400,000)	(13,400,000)	(13,400,000)	(13,400,000)
	Prior year			(20,000,000)	(20,000,000)	(20,000,000)	(20,000,000)	(18,700,000)	(18,700,000)	(18,700,000)	(18,700,000)	(18,700,000)	(18,700,000)
	Change	(18,700,000)	(18,700,000)	6,600,000	6,600,000	6,600,000	6,600,000	5,300,000	5,300,000	5,300,000	5,300,000	5,300,000	5,300,000
224.12	CFC notes	4,748,307	4,748,307	4,748,307	4,645,145	4,645,145	4,645,145	4,549,103	4,549,103	4,549,103	4,451,958	20,136,174	20,136,174
	Prior year	5,173,842	5,173,842	5,173,842	5,069,232	5,069,232	5,069,232	4,963,450	4,963,450	4,963,450	4,856,480	4,856,480	4,856,480
	Change	(425,535)	(425,535)	(425,535)	(424,087)	(424,087)	(424,087)	(414,347)	(414,347)	(414,347)	(404,522)	15,279,694	15,279,694
****	-	47 204 527	46 070 624		F2 07F 040	E4 0C4 3CC	F4 042 276	E4 672 420	F4 430 344	F4 207 675	E4 257 070	E4 005 700	E4 0E7 445
****	Total long term de Prior year	47,204,527 47,551,530	46,979,621 47,334,844	52,235,439 47,294,167	52,075,918 47,146,847	51,861,366 46,930,359	51,813,276 46,889,316	51,672,438 48,036,664	51,438,211 47,815,307	51,397,675 47,771,989	51,257,070 47,623,458	51,065,798 47,400,488	51,057,115 47,356,643
	Change	(347,003)	(355,223)	4,941,272	4,929,071	40,930,339	4,923,960	3,635,774	3,622,904	3,625,686	3,633,612	3,665,310	47,356,643 3,700,472
	change	(341,003)	(333,223)	7,374,212	7,525,671	-,552,007	-1,525,300	3,033,77-7	3,022,304	5,025,000	3,033,012	3,003,310	3,700,472
**** 228	. Postretirement bei	1,986,250	1,988,140	1,990,560	1,993,330	1,984,457	1,986,478	1,988,541	1,990,583	1,992,598	1,994,670	1,995,913	1,995,976
	Prior year	2,033,996	2,039,862	2,045,557	2,050,338	1,970,182	1,971,705	1,973,41 3	1,975,969	1,977,859	1,980,398	1,982,632	1,985,175
	Change	(47,746)	(51,722)	(54,997)	(57,008)	14,275	14,773	15,128	14,614	14,739	14,272	13,281	10,801
**** 231	Notes payable - sh	1,304,089	2,104,176										205,652
	Prior year	1,076,638	1,225,717	1,782 , 904	2,430,048	2,934,118	2,139,732	683,167	1,295,677	2,099,381	221,895	1,272,676	1,758,492
	Change	227,451	878,459	(1,782,904)	(2,430,048)	(2,934,118)	(2,139,732)	(683,167)	(1,295,677)	(2,099,381)	(221,895)	(1,272,676)	(1,552,840)
***232.1	AP - general	3.187,478	3,147,585	2,964,111	2,920,817	3,246,643	3.841,857	3,485,487	2,827,159	2,605,394	2,761,764	3,226,343	3,934,965
	Prior year	3,294,151	3,210,527	2,833,979	3,334,719	3,475,184	3,788,497	3,655,873	3,100,229	2,386,679	2,474,944	3,171,529	3,715,684
	Change	(106,673)	(62,942)	130,132	(413,902)	(228,541)	53,360	(170,386)	(273,070)	218,715	286,820	54,814	219,281
**** 23	5 Customer deposits	1,538,039	1,551,005	1,547,424	1,541,480	1,543,140	1,541,794	1,534,354	1,531,509	1,532,149	1,540,609	1,540,418	1,540,868
	Prior year	1,530,064	1,524,570	1,526,005	1,521,489	1,517,534	1,527,693	1,525,053	1,536,403	1,533,348	1,529,515	1,536,505	1,539,139
	Change	7,975	26,435	21,419	19,991	25,606	14,101	9,301	(4,894)	(1,199)	11,094	3,913	1,729
236.1	Acc property taxes	252,466	227,394	38,056	(76,077)		72,397	137,908	210,359	2 82,766	355,173	375,298	184,268
230.1	Prior year	252,466 251,750	(18,612)	(121,630)	(52,285)		72,397 70,109	134,011	204,130	274,250	333,173 344,369	360,992	182,346
	Change	716	246,006	159,686	(23,792)	, -	2,288	3,897	6,229	8,516	10,804	14,306	1,922

Exhi

Shelby Energy Cooperative, Inc.
Comparison of Test Year Account Balances with those of the Preceding Year - Balance Sheet

Pg 9 of 10 Witness: James Adkins

Case No. 2016-00434

Acct#	<u>Description</u>	August <u>Month 1</u>	September Month 1	October Month 3	November <u>Month 4</u>	December <u>Month 5</u>	January <u>Month 6</u>	February Month 7	March <u>Month 8</u>	April <u>Month 9</u>	May Month 10	June Month 11	July Month 12
236.2	Acc FUTA tax	(3,892)	(3,945)	(3,917)	(3,898)	(3,945)	1,275	1,737		17	36		5
	Prior year	(5,233)	(5,310)	(5,270)	(5,223)		(2,674)	(2,309)	(3,945)	(3,927)	(3,907)	(3,945)	(3,904)
	Change	1,341	1,365	1,353	1,325	(3,945)	3 , 949	4,046	3,945	3,944	3,943	3,945	3,909
236.3	Acc FICA tax						•						
200.5	Prior year	548	548	548	548								
	Change	(548)	(548)	(548)	(548)	-	-	-	-	-	-	-	-
236.4	Acc SUTA tax	293	41	115	240		4,166	7,455		166	228		39
	Prior year	387	(13)	149	344		4,196	6,883		179	244		156
	Change	(94)	13	(34)	(104)	-	(30)	572	-	(13)	(16)	•	(117)
236.5	Sales tax	104,635	97,105	94,210	90,560	88,039	97,505	99,390	94,259	91,184	92,075	98,315	100,680
	Prior year	104,635	98,804	96,987	93,247	93,341	93,287	92,487	98,986	89,379	85,310	89,508	92,903
	Change	-	(1,699)	(2,777)	(2,687)	(5,302)	4,218	6,903	(4,727)	1,805	6,765	8,807	7,777
236.6	Acc school taxes	118,109	95,366	89,573	100,425	85,502	131,398	127,240	103,549	89,619	88,980	110,507	112,846
200.0	Prior year	114,526	106,986	94,594	117,478	129,072	131,124	141,929	109,162	85,523	88,762	105,689	105,179
	Change	3,583	(11,620)	(5,021)	(17,053)	(43,570)	274	(14,689)	(5,613)	4,096	218	4,818	7,667
236.7	Acc franchise taxe:	17,999	(18)	8,505	16,288		8,271	16,773	25,411	8,271	16,574	26,543	9,772
230.7	Prior year	19,464	28,507	8,503 8,604	16,521	24,134	7,988	15,614	23,411	7,474	15,003	23,493	8,486
	Change	(1,465)	(28,525)	(99)	(233)	(24,134)	283	1,159	2,196	797	1,571	3,050	1,286
	_												
236.9	Union allowance	1,432	(8,163)	(7,452)	(6,740)	(5,959)	(5,178)	(4,991)	(4,111)	(3,231)	(2,350)	~ (1,470)	(589)
	Prior year	2,527	65	1,832	1,667	1,366	1,426	2,444	2,760	3,281	3,568	3,864	3,857
	Change	(1,095)	(8,228)	(9,284)	(8,407)	(7,325)	(6,604)	(7,435)	(6,871)	(6,512)	(5,918)	(5,334)	(4,446)
237.11	FFB interest	117,036		58,518	117,036		62,500	125,000		62,500	125,000		62,500
	Prior year	120,000	(6,185)	60,000	120,000		58,518	117,036		58,518	117,036		58,518
	Change	(2,964)	6,185	(1,482)	(2,964)	•	3,982	7,964	-	3,982	7,964	-	3,982
237.4	CFC interest	-	23,167	46,334		23,167	44,417		21,250	42,500		21,250	42,500
237.4	Prior year	(3,418)	27,904	55,808		27,904	51,071		23,167	46,334		23,167	46,334
	Change	3,418	(4,737)	(9,474)	-	(4,737)	(6,654)	-	(1,917)	(3,834)	-	(1,917)	(3,834)
237.5	Consumer deposit	4 4 4 4	1,343	1 200	1,512	1,654	473	903	4 363	1,803	0.202		2.455
257.5	Prior year	1,114 961	1,084	1,386 1,226	1,312 1,354	1,634 1,495	149	903 2 75	1,363	1,803 554	2,262 698	2,699 830	3,155 971
	Change	153	259	1,220	1,554	1,493	324	628	. * 421 942	1,249	1,564	1,869	2,184
	-									•	•	•	•
241.10	Federal/State w/ho		(400)	140-1	(400)	-							
	Prior year	(492)	(492)	(492)	(492)								
	Change	492	492	492	492	-	-	-	-	-	-	•	-

Exhis Pg 10 of 10

Witness: James Adkins Case No. 2016-00434

Shelby Energy Cooperative, Inc.
Comparison of Test Year Account Balances with those of the Preceding Year - Balance Sheet

Acct #	<u>Description</u>	August Month 1	September <u>Month 1</u>	October . Month 3	November <u>Month 4</u>	December Month 5	January <u>Month 6</u>	February Month 7	March Month 8	April <u>Month 9</u>	May <u>Month 10</u>	June <u>Month 11</u>	July <u>Month 12</u>
241.20	City tax withholding Prior year Change	-	-	-		-	-	· -	-	-	-	-	-
241.2	Occupational tax v Prior year Change	3,291 3,148 143	(280) . 12 (292)	1,333 1,514 (181)	2,950 2,963 (13)	4,873 4,873	1,253 1,515 (262)	2,907 2,971 (64)	4,591 4,516 75	1,296 1,430 (134)	3,075 2,956 119	4,840 (202) 5,042	1,146 1,702 (556)
242.0	Misc accrued liabil	(424)	(472)	(464)	(488)	(488)	(496)	(642)	(1,040)	(428)	(480)	(424)	(472)
	Prior year	(423)	(435)	(458)	(424)	(400)	(416)	(432)	(440)	(464)	(424)	(416)	(488)
	Change	(1)	(37)	(6)	(64)	(88)	(80)	(210)	(600)	36	(56)	(8)	16
242.1	Accrued vacation	132,144	126,958	126,802	130,161	121,875	137,201	144,867	149,776	147,182	147,637	132,840	124,245
	Prior year	128,980	125,223	117,512	123,647	118,135	133,566	141,988	145,661	146,855	144,133	142,321	132,111
	Change	3,164	1,735	9,290	6,514	3,740	3,635	2,879	4,115	327	3,504	(9,481)	(7,866)
****	Total Current & Ac	744,203	558,455	452,999	371,969	314,718	555,182	658,547	605,407	723,645	828,210	770,398	640,095
	Prior year	737,360	358,086	310,924	419,345	395,047	549,859	652,897	607,633	709,386	797,748	745,301	628,171
	Change	6,843	200,369	142,075	(47,376)	(80,329)	5,323	5,650	(2,226)	14,259	30,462	25,097	11,924
**** 252.	Consumer advance	446,567	446,699	456,588	480,654	484,329	482,532	481,589	481,426	480,065	479,692	367,246	366,439
	Prior year	422,902	426,064	450,962	476,503	477,358	476,964	477,530	479,886	479,890	448,219	447,064	447,061
	Change	23,665	20,635	5,626	4,151	6,971	5,568	4,059	1,540	175	31,473	(79,818)	(80,622)
*****	Total Equities & Lia	95,700,987	96,105,389	98,464,619	98,063,104	99,917,077	100,773,964	100,641,626	100,023,129	99,846,430	99,650,757	99,472,757	100,052,122
	Prior year	91,911,073	91,253,214	91,214,633	92,984,137	96,225,568	96,426,352	96,424,107	96,575,311	96,674,162	94,893,369	96,135,933	96,734,535
	Change	3,789,914	4,852,175	7,249,986	5,078,967	3,691,509	4,347,612	4,217,519	3,447,818	3,172,268	4,757,388	3,336,824	3,317,587

Ext Pg 1 of 6 Witness: James Adkins

Shelby Energy Cooperative, Inc.
Comparison of Test Year Income Statement Account
Balances with those of the Preceding Year

Case No. 2016-00434

Acct#	Description	August Month 1	September Month 2	October Month 3	November Month 4	December Month 5	January Month 6	February Month 7	March Month 8	April Month 9	May Month 10	June Month 11	July Month 12	Total
440.10	Residential	2,072,067	1,779,608	1,467,038	1,796,639	2,100,087	2,975,004	2,428,614	1,892,596	1,519,961	1,475,940	1,922,690	2,198,459	23,628,703
	Prior year	2,050,964	1,655,553	1,635,137	2,445,826	2,645,325	3,041,270	3,067,421	2,247,217	1,399,137	1,557,460	1,838,842	2,070,981	25,655,133
	Change	21,103	124,055	(168,099)	(649, 187)	(545,238)	(66,266)	(638,807)	(354,621)	120,824	(81,520)	83,848	127,478	(2,026,430)
442.10	Small commercial	679,040	671,253	620,015	598,056	616,727	715,058	622,721	663,691	608,820	610,776	663,121	701,114	7,770,392
	Prior year	723,198	639,358	652,344	661,730	631,319	683,350	602,627	645,306	541,362	606,339	616,248	644,682	7,647,863
	Change	(44,158)	31,895	(32,329)	(63,674)	(14,592)	31,708	20,094	18,385	67,458	4,437	46,873	56,432	122,529
442.20	Large commercial	1,009,893	1,000,074	950,007	890,823	876,406	981,741	867,476	984,767	905,619	925,069	927,703	965,048	11,284,626
	Prior year	1,041,932	930,137	985,246	925,645	822,656	897,579	783,605	911,636	816,369	891,890	871,162	909,310	10,787,167
	Change	(32,039)	69,937	(35,239)	(34,822)	53,750	84,162	83,871	73,131	89,250	33,179	56,541	55,738	497,459
444.00	Public street lights	3,969	4,249	4,097	4,175	4,164	4,351	3,853	4,290	3,925	4,052	4,006	4,166	49,297
	Prior year	4,122	3,911	4,066	4,187	3,972	4,208	3,758	4,195	3,690	4,005	3,812	4,041	47,967
	Change	(153)	338	31	(12)	192	143	95	95	235	47	194	125	1,330
450.00	Forfeit Discounts	31,039	31,574	29,823	22,261	28,033	31,517	38,321	42,434	27,771	24,469	20,876	28,869	356,987
	Prior year	34,116	33,970	32,246	24,970	40,359	45,127	48,952	52,681	39,174	25,166	22,835	29,609	429,205
	Change	(3,077)	(2,396)	(2,423)	(2,709)	(12,326)	(13,610)	(10,631)	(10,247)	(11,403)	(697)	(1,959)	(740)	(72,218)
454.00	Rent form electric	22,471	22,249	22,249	24,224	69,606	22,578	22,578	22,578	22,222	22,222	22,922	22,322	318,221
	Prior year	22,596	22,596	22,596	66,401	48,362	22,827	22,827	22,827	22,827	22,827	20,869	20,869	338,424
	Change	(125)	(347)	(347)	(42,177)	21,244	(249)	(249)	(249)	(605)	(605)	2,053	1,453	(20,203)
456.00	Other electric reve	(8,715)	(5,466)	(2,716)	(1,396)	(3,081)	(19,812)	(8,190)	(7,744)	(1,374)	8,344	7,269	2,295	(40,586)
	Prior year	(3,453)	(2,186)	(1,964)	(1,491)	(4,678)	(5,221)	(10,500)	(4,043)	4,511	1,859	1,310	(1,662)	(27,518)
	Change	(5,262)	(3,280)	(752)	95	1,597	(14,591)	2,310	(3,701)	(5,885)	6,485	5,959	3,957	(13,068)
***	Total Revenues	3,809,764	3,503,541	3,090,513	3,334,782	3,691,942	4,710,437	3,975,373	3,602,612	3,086,944	3,070,872	3,568,587	3,922,273	43,367,640
	Prior year	3,873,475	3,283,339	3,329,671	4,127,268	4,187,315	4,689,140	4,518,690	3,879,819	2,827,070	3,109,546	3,375,078	3,677,830	44,878,241
	Change	(63,711)	220,202	(239,158)	(792,486)	(495,373)	21,297	(543,317)	(277,207)	259,874	(38,674)	193,509	244,443	(1,510,601)
***555	Total Purchase Po	2,865,437	2,635,504	2,292,503	2,563,980	2,790,369	3,458,468	3,065,910	2,424,009	2,245,047	2,445,417	2,853,345	3,140,799	32,780,788
	Prior year	3,111,186	2,700,903	2,430,048	2,932,073	3,075,537	3,391,443	3,443,802	2,799,295	2,070,626	2,240,151	2,951,499	3,100,192	34,246,755
	Change	(245,749)	(65,399)	(137,545)	(368,093)	(285,168)	67,025	(377,892)	(375,286)	174,421	205,266	(98,154)	40,607	(1,465,967)
580.00	Operations - Super	4,129	2,973	3,646	6,029	6,061	8,314	8,063	6,579	6,661	7,163	7,354	6,540	73,512
	Prior year	4,212	3,335	4,064	4,523	4,108	4,330	4,205	4,974	3,832	3,638	3,827	3,578	48,626
	Change	(83)	(362)	(418)	1,506	1,953	3,984	3,858	1,605	2,829	3,525	3,527	2,962	24,886
583.00	Overhead Line Ex	46,999	44,390	64,347	48,163	57,482	54,876	62,344	61,005	43,166	52,031	39,131	47,574	621,508
	Prior year	50,381	49,634	55,401	52,567	37,245	51,308	65,662	57,056	53,345	49,602	50,041	49,982	622,224
	Change	(3,382)	(5,244)	8,946	(4,404)	20,237	3,568	(3,318)	3,949	(10,179)	2,429	(10,910)	(2,408)	(716)
584.00	Underground line	1,320	1,320	1,320	1,320	1,484	1,669	1,669	1,669	1,669	1,669	1,669	1,872	18,650
	Prior year	28,849	1,320	1,320	1,320	962	1,320	1,320	1,320	1,320	1,320	1,320	1,320	43,011

Shelby Energy Cooperative, Inc.
Comparison of Test Year Income Statement Account
Balances with those of the Preceding Year

Pg 2 of 6
Witness: James Adkins
Case No. 2016-00434

		•												
Acct #	Description	August Month 1	September Month 2	October Month 3	November Month 4	December Month 5	January Month 6	February Month 7	March Month 8	April Month 9	May Month 10	June Month 11	July Month 12	Total
	Change	(27,529)	-	-	-	522	349 -	349	349	349	349	349	552	(24,361)
585.00	Street lighting	73	73	73	73	81	75	75	75	75	75	75	77	900
	Prior year	73	73	73	73	53	73	73	73	73	73	73	73	856
	Change	-	-		-	28	2	2	2	2	2	2	4	44
586.00	Meter	32,683	19,152	15,106	27,133	18,092	23,558	27,506	28,504	15,658	18,674	21,453	16,458	263,977
	Prior year	39,069	19,772	19,529	22,991	18,085	22,709	17,873	19 ,9 57	17,245	19,337	19,079	(11,053)	224,593
	Change	(6,386)	(620)	(4,423)	4,142	7	849	9,633	8,547	(1,587)	(663)	2,374	27,511	39,384
587.00	Consumer Installar	13,878	14,663	14,182	14,564	16,088	16,441	15,302	14,728	14,993	14,206	15,713	15,049	179,807
	Prior year	17,198	14,850	15,040	15,115	12,166	14,003	14,168	14,439	14,328	13,605	14,040	14,555	173,507
	Change	(3,320)	(187)	(858)	(551)	3,922	2,438	1,134	289	665	601	1,673	494	6,300
588.00	Miscellaneous Dis	33,257	33,717	36,625	38,478	33,753	54,166	43,256	42,829	40,172	51,928	28,397	44,777	481,355
	Prior year	12,239	20,329	22,149	38,824	30,640	37,140	45,471	30,869	32,995	29,833	30,500	28,120	359,109
	Change	21,018	13,388	14,476	(346)	3,113	17,026	(2,215)	11,960	7,177	22,095	(2,103)	16,657	122,246
***	Total Operations	132,339	116,288	135,299	135,760	133,041	159,099	158,215	155,389	122,394	145,746	113,792	132,347	1,639,709
	Prior year	152,021	109,313	117,576	135,413	103,259	130,883	148,772	128,688	123,138	117,408	118,880	86,575	1,471,926
	Change	(19,682)	6,975	17,723	347	29,782	28,216	9,443	26,701	(744)	28,338	(5,088)	45,772	167,783
590.00	Engineering & sur	1,446	1,309	1,400	1,410	3,899	553	825	1,941	808	11,964	1,372	841	27,768
	Prior year	2,215	2,148	2,537	1,650	3,444	3,321	316	1,864	3,018	1,080	1,413	1,642	24,648
	Change	(769)	(839)	(1,137)	(240)	455	(2,768)	509	77	(2,210)	10,884	(41)	(801)	3,120
593.00	Maintenance of ov	75,731	48,332	50,018	(2,065)	59,465	45,256	45,754	46,866	56,387	55,303	67,062	82,895	631,004
	Prior year	62,265	46,769	56,171	61,780	61,126	66,171	53,396	60,933	71,190	41,089	68,688	179,606	829,184
	Change	13,466	1,563	(6,153)	(63,845)	(1,661)	(20,915)	(7,642)	(14,067)	(14,803)	14,214	(1,626)	(96,711)	(198,180)
593.10	Patrolling/OCR ma	362	395	1,703	350	517	211	548	80	(8,122)	46,632	80,442	42,199	165,317
	Prior year	1,697	514	948	(171,739)	(417)	(43,036)	(58)	(12,210)	51	987	7,566	(3,258)	(218,955)
	Change	(1,335)	(119)	755	172,089	934	43,247	606	12,290	(8,173)	45,645	72,876	45,457	384,272
593.20	Contract right-of-v	196,567	171,510	255,859	245,780	374,172	153,709	121,261	115,177	140,703	115,680	202,269	201,064	2,293,751
	Prior year	70,791	51,080	37,116	30,344	30,903	43,003	14,510	26,708	40,835	71,046	65,205	62,853	544,394
	Change	125,776	120,430	218,743	215,436	343,269	110,706	106,751	88,469	99,868	44,634	137,064	138,211	1,749,357
594.00	Underground mair	15,336	13,381	14,234	21,993	14,266	13,708	20,059	18,582	15,276	11,704	16,696	13,852	189,087
	Prior year	14,769	12,387	13,727	10,196	10,936	12,901	6,771	9,633	12,228	12,011	10,903	13,407	139,869
	Change	567	994	507	11,797	3,330	807	13,288	8,949	3,048	(307)	5,793	445	49,218
595.00	Transformer main	(704)	13	373	33	(912)	328	(292)	74	(697)		(555)	546	(1,793)
	Prior year	` ,	(2,666)	98	(1,185)	3,715		(754)		189	(1,559)	(1,348)	686	(2,824)
	Change	(704)	2,679	275	1,218	(4,627)	328	462	74	(886)	1,559	793	(140)	1,031
	=					•							` '	•

Exh Pg 3 of 6

Witness: James Adkins

Case No. 2016-00434

Shelby Energy Cooperative, Inc. Comparison of Test Year Income Statement Account Balances with those of the Preceding Year

		August	September	October	November	December	January	February	March	April	May	June	July	
Acct#	Description	Month 1	Month 2	Month 3	Month 4	Month 5	Month 6	Month 7	Month 8	Month 9	Month 10	Month 11	Month 12	Total
597.00	Meter maintenance	543	416	488	1,035	708	1,159	1,100	1,037	1,069	1,016	1,086	874	10,531
	Prior year	521	409	420	547	486	556	559	469	540	491	526	517	6,041
	Change	22	7	68	488	222	603	541	568	529	525	560	357	4,490
598.00	Miscellaneous dist	13,121	12,544	10,762	13,266	15,173	9,657	7,700	8,307	7,743	6,538	6,645	6,243	117,699
	Prior year	10,692	8,947	9,250	9,411	10,396	13,509	8,050	10,211	11,725	10,888	9,754	13,834	126,667
	Change	2,429	3,597	1,512	3,855	4,777	(3,852)	(350)	(1,904)	(3,982)	(4,350)	(3,109)	(7,591)	(8,968)
***	Total Maintenance	302,402	247,900	334,837	281,802	467,288	224,581	196,955	192,064	213,167	248,837	375,017	348,514	3,433,364
	Prior year	162,950	119,588	120,267	(58,996)	120,589	96,425	82,790	97,608	139,776	136,033	162,707	269,287	1,449,024
	Change	139,452	128,312	214,570	340,798	346,699	128,156	114,165	94,456	73,391	112,804	212,310	79,227	1,984,340
901.00	Supervision	6,196	5,041	6,356	9,909	9,396	12,752	12,499	10,544	10,511	11,265	11,460	11,465	117,394
	Prior year	4,990	3,917	3,951	4,674	4,333	6,342	6,522	6,254	5,989	5,887	6,000	5,759	64,618
	Change	1,206	1,124	2,405	5,235	5,063	6,410	5,977	4,290	4,522	5,378	5,460	5,706	52,776
902.00	Meter reading	12,685	15,551	11,665	14,458	14,637	18,628	20,312	16,476	14,765	13,958	14,246	11,859	179,240
	Prior year	15,671	15,185	13,040	12,523	15,298	16,109	20,430	17,035	14,954	13,003	12,472	14,096	179,816
	Change	(2,986)	366	(1,375)	1,935	(661)	2,519	(118)	(559)	(189)	955	1,774	(2,237)	(576)
903.00	Consumer records	23,707	26,188	21,363	15,913	36,842	30,056	34,568	27,428	25,466	27,420	23,883	23,383	316,217
	Prior year	20,972	21,736	18,916	18,177	19,829	29,207	29,873	24,816	23,939	23,967	23,423	22,677	277,532
	Change	2,735	4,452	2,447	(2,264)	17,013	849	4,695	2,612	1,527	3,453	460	706	38,685
904.00	Uncollectibles					(137,825)	5,000	5,000	5,000	5,000	5,000	5,000	5,000	(102,825)
	Prior year	14,896	14,390	14,346	14,697	14,914	9,628	(9,628)						73,243
	Change	(14,896)	(14,390)	(14,346)	(14,697)	(152,739)	(4,628)	14,628	5,000	5,000	5,000	5,000	5,000	(176,068)
***	Total Consumer A	42,588	46,780	39,384	40,280	(76,950)	66,436	72,379	59,448	55,742	57,643	54,589	51,707	510,026
	Prior year	56,529	55,228	50,253	50,071	54,374	61,286	47,197	48,105	44,882	42,857	41,895	42,532	595,209
	Change	(13,941)	(8,448)	(10,869)	(9,791)	(131,324)	5,150	25,182	11,343	10,860	14,786	12,694	9,175	(85,183)
907.00	Supervision	4,538	3,436	3,930	2,873	2,117	2,026	2,491	2,292	2,378	2,369	2,387	2,407	33,244
	Prior year	4,960	3,761	4,222	5,120	4,636	4,334	4,571	4,445	4,221	4,058	4,284	3,880	52,492
	Change	(422)	(325)	(292)	(2,247)	(2,519)	(2,308)	(2,080)	(2,153)	(1,843)	(1,689)	(1,897)	(1,473)	(19,248)
908.00	Consumer Assistar	11,956	5,292	3,439	9,081	747	12,556	9,035	2,476	3,159	3,892	10,794	9,200	81,627
	Prior year	12,580	12,750	14,166	11,227	12,424	14,148	14,059	12,644	13,823	13,596	18,113	16,191	165,721
	Change	(624)	(7,458)	(10,727)	(2,146)	(11,677)	(1,592)	(5,024)	(10,168)	(10,664)	(9,704)	(7,319)	(6,991)	(84,094)
909.00	Customer informat	5,766	3,898	5,099	4,978	3,920	14,688	3,772	3,381	4,064	5,119	4,069	4,171	62,925
	Prior year	3,105	2,641	3,761	3,590	3,407	4,780	3,800	3,916	4,025	4,728	4,123	3,817	45,693
	Change	2,661	1,257	1,338	1,388	513	9,908	(28)	(535)	39	391	(54)	354	17,232
910.00	Misc customer ser	17,314	16,045	15,312	24,475	20,214	24,811	23,192	22,287	21,836	22,209	22,109	20,604	250,408
	Prior year	12,835	10,914	13,974	13,124	12,898	19,034	17,206	17,252	18,213	16,977	17,223	18,780	188,430

Exh⁽¹⁾ Pg 4 of 6
Witness: James Adkins

Case No. 2016-00434

Shelby Energy Cooperative, Inc.
Comparison of Test Year Income Statement Account
Balances with those of the Preceding Year

Acct#	Description	August Month 1	September Month 2	October Month 3	November Month 4	December Month 5	January Month 6	February Month 7	March Month 8	April Month 9	May Month 10	June Month 11	July Month 12	Total	
	Change	4,479	5,131	1,338	11,351	7,316	5,777	5,986	5,035	3,623	5,232	4,886	1,824	61,978	
***	Total Customer Se	39,574	28,671	27,780	41,407	26,998	54,081	38,490	30,436	31,437	33,589	39,359	36,382	428,204	
	Prior year	33,480	30,066	36,123	33,061	33,365	42,296	39,636	38,257	40,282	39,359	43,743	42,668	452,336	
	Change	6,094	(1,395)	(8,343)	8,346	(6,367)	11,785	(1,146)	(7,821)	(8,845)	(5,770)	(4,384)	(6,286)	(24,132)	
***912.0	(Demostration	(9,949)	(14,583)	(1,959)	1,692	1,166	2,550	114	1,142	1,706	1,411	1,564	3,255	(11,891)	
	Prior year	(1,286)	(13,633)	(4,614)	(18,427)	701	(12,789)	3,094	(5,419)	(327)	(1,730)	(1,749)	(24,170)	(80,349)	
	Change	(8,663)	(950)	2,655	20,119	465	15,339	(2,980)	6,561	2,033	3,141	3,313	27,425	68,458	
920.00	Administrative sal	32,431	28,840	28,487	31,872	30,415	21,528	25,718	26,174	24,793	27,165	26,100	22,178	325,701	
	Prior year	18,288	17,064	21,648	24,544	26,476	32,652	27,511	29,648	31,017	29,697	32,515	30,322	321,382	
	Change	14,143	11,776	6,839	7,328	3,939	(11,124)	(1,793)	(3,474)	(6,224)	(2,532)	(6,415)	(8,144)	4,319	
921.00	Office supplies & c	2,514	4,374	2,131	1,831	2,719	3,500	5,138	2,716	2,348	3,085	1,906	2,227	34,489	
	Prior year	3,865	3,559	2,232	3,981	683	2, 902	6,598	3,304	2,304	2,370	2,464	2,234	36,496	
	Change	(1,351)	815	(101)	(2,150)	2,036	598	(1,460)	(588)	44	715	(558)	(7)	(2,007)	
923.00	Outside services	17,101	6,653	8,711	6,959	8,687	3,003	2,227	3,336	6,408	7,776	2,659	4,218	77,738	
	Prior year	14,933	14,813	8,245	13,221	49,040	14,084	5,331	5,215	15,904	16,435	15,513	5,473	178,207	
	Change	2,168	(8,160)	466	(6,262)	(40,353)	(11,081)	(3,104)	(1,879)	(9,496)	(8,659)	(12,854)	(1,255)	(100,469)	
926.00	Emplobyee benefits						23	(23)				(6,233)	6,233	-	
	Prior year			(1,463)	1,463	13,838		(13)	, ,	13		~		13,838	
	Change	-	-	1,463	(1,463)	(13,838)	23	(10)	-	(13)	-	(6,233)	6,233	(13,838)	
930.20	Miscellaneous gen	20,718	21,449	18,747	(2,530)	26,508	8,211	9,860	15,248	12,672	13,413	34,478	20,141	198,915	
	Prior year	13,284	21,776	11,841	23,833	15,690	12,974	15,396	6,878	21,592	13,623	39,461	19,959	216,307	
	Change	7,434	(327)	6,906	(26,363)	10,818	(4,763)	(5,536)	8,370	(8,920)	(210)	(4,983)	182	(17,392)	
930.21	Dues/Ky Living m	11,627	11,630	11,635	24,823	11,741	11,692	11,694	11,689	11,690	11,692	13,304	11,754	154,971	
	Prior year	17,985	11,543	11,550	5,053	11,679	5,023	11,567	18,092	11,573	11,576	10,723	11,612	137,976	
	Change	(6,358)	87	85	19,770	62	6,669	127	(6,403)	117	116	2,581	142	16,995	
930.30	Directors fees and	8,347	8,112	10,350	9,287	9,108	9,377	8,649	8,840	8,524	8,626	8,672	8,720	106,612	
	Prior year	5,955	9,825	9,003	9,367	9,343	8,295	10,335	8,542	8,250	10,787	8,186	9,099	106,987	
	Change	2,392	(1,713)	1,347	(80)	(235)	1,082	(1,686)	298	274	(2,161)	486	(379)	(375)	
931.00	Rents	525 525	525 535	525 525	525 525	525 525	525 525	525 525	525	525	525 525	525	525	6,300	
	Prior year	525	525	525	525	525	525	525	525	525	525	525	525	6,300	
	Change	-	-	-	-	-	-	-	-	-	•	-	-	-	
935.00	Maintenance of ge	5,319	3,587	8,731	4,482	6,781	6,964	4,274	5,069	4,838	22,864	4,805	4,699	82,413	
	Prior year	4,599	12,428	5,576	3,527	6,245	9,067	4,026	3,802	5,148	3,139	6,329	4,284	68,170	
	Change	720	(8,841)	3,155	955	536	(2,103)	248	1,267	(310)	19,725	(1,524)	415	14,243	

Exhibit Pg 5 of 6 Witness: James Adkins

Shelby Energy Cooperative, Inc.
Comparison of Test Year Income Statement Account
Balances with those of the Preceding Year

Case No. 2016-00434

Acct #	Description	August Month 1	September Month 2	October Month 3	November Month 4	December Month 5	January Month 6	February Month 7	March Month 8	April Month 9	May Month 10	June Month 11	July Month 12	Total
***	Total Administrati	98,582	85,170	89.317	77,249	96,484	64,823	68,062	73,597	71,798	95,146	86,216	80,695	987,139
	Prior year	79,434	91,533	69,157	85,514	133,519	85,522	81,276	76,006	96,326	88,152	115,716	83,508	1,085,663
	Change	19,148	(6,363)	20,160	(8,265)	(37,035)	(20,699)	(13,214)	(2,409)	(24,528)	6,994	(29,500)	(2,813)	(98,524)
	0.141.64	,	(0,505)	20,100	(0,202)	(51,055)	(20,055)	(10,211)	(2,10)	(21,520)	0,254	(25,500)	(2,015)	(70,324)
403.60	Distribution depres	201,708	202,117	202,505	203,293	203,774	471,863	(36,846)	217,847	219,590	220,605	220,775	221,427	2,548,658
	Prior year	188,459	190,481	194,359	195,717	197,935	198,684	198,743	199,143	199,835	200,473	200,706	201,343	2,365,878
	Change	13,249	11 ,636	8,146	7,576	5,839	273,179	(235,589)	18,704	19,755	20,132	20,069	20,084	182,780
403.70	General depreciation	5.013	5,707	5,707	5,707	5,707 -	5,707	5,667	5,695	5,859	5.916	6.085	6,084	68,854
403.70	Prior year	4,651	4,507	4,506	4,506	4,684	4,769	4,936	4,926	4,918	4,918	4,918	4,963	57,202
	Change	362	1,200	1,201	1,201	1,023	938	731	769	941	998	1,167	1,121	11,652
	Change	302	1,200	1,201	1,201	1,025	236	731	103	741	. 936	1,107	1,121	11,032
***	Total Depreciation	206,721	207,824	208,212	209,000	209,481	477,570	(31,179)	223,542	225,449	226,521	226,860	227,511	2,617,512
	Prior year	193,110	194,988	198,865	200,223	202,619	203,453	203,679	204,069	204,753	205,391	205,624	206,306	2,423,080
	Change	13,611	12,836	9,347	8,777	6,862	274,117	(234,858)	19,473	20,696	21,130	21,236	21,205	194,432
*** 4 08 7	'(Regulatory	4,644	4,644	4,644	4,644	2,408	4,681	4,681	4,681	4,681	4,681	4.681	4,032	53,102
700.7	Prior year	4,691	4,691	4,691	4,691	4,691	4,644	4,644	4,645	4,644	4,645	4,644	4,645	55,966
	Change	(47)	(47)	(47)	(47)	(2,283)	37	37	36	37	36	37	(613)	(2,864)
		(,	(.,,	(,	(.,,	(=,===)			50	27	20	٥,	(015)	(2,004)
427.10	RUS interest	53,769	51,926	53,529	41,353	63,576	49,621	52,916	44,911	57,176	54,252	31,336	5,724	560,089
	Prior year	59,664	57,618	59,421	57,389	59,168	59,056	53,228	58,786	56,781	58,538	56,531	53,867	690,047
	Change	(5,895)	(5,692)	(5,892)	(16,036)	4,408	(9,435)	(312)	(13,875)	395	(4,286)	(25,195)	(48,143)	(129,958)
427.20	CFC interest	17,701	23,167	23,167	16,247	23,167	21,250	16,949	21,250	21,250	18,018	21,250	21,250	244,666
	Prior year	12,866	27,904	27,904	11,484	27,904	23,167	14,815	23,167	23,167	18,890	23,167	23,167	257,602
	Change	4,835	(4,737)	(4,737)	4,763	(4,737)	(1,917)	2,134	(1,917)	(1,917)	(872)	(1,917)	(1,917)	(12,936)
427.30	FFB interest	58,518	47,064	58,518	58,518	47,927	62,500	62,500	41,950	62,500	62,500	42,218	62,500	667,213
427.50	Prior year	60,000	48,989	60,000	60,000	47,369	58,518	58,518	46.100	58,518	58,518	47,091	58,518	662,139
	Change	(1,482)	(1,925)	(1,482)	(1,482)	558	3,982	3,982	(4,150)	3,982	3,982	(4,873)	3,982	5,074
		(-,,	(-,)	(-, /	(-,)	•	2,752	0,502	(1,100)	2,502	5,702	(1,015)	5,562	3,074
***	Total Interest on L	129,988	122,157	135,214	116,118	134,670	133,371	132,365	108,111	140,926	134,770	94,804	89,474	1,471,968
	Prior year	132,530	134,511	147,325	128,873	134,441	140,741	126,561	128,053	138,466	135,946	126,789	135,552	1,609,788
	Change	(1,060)	(10,429)	(10,629)	(11,273)	(329)	(11,352)	1,822	(15,792)	(1,522)	(5,158)	(27,112)	(50,060)	(142,894)
431.00	Interest - customer	149	139	152	140	150	473	437	470	455	470	457	471	3,963
	Prior year	161	134	152	136	149	149	128	150	137	149	137	150	1,732
	Change	(12)	5	-	4	1	324	309	320	318	321	320	321	2,231
431.10	Short-term loans		10,450			902						245		11,597
	Prior year		3,418	6,185		12,215			8,652			6,910		37,380
	Change	-	· 7,032	(6,185)	•	(11,313)	-	-	(8,652)	-	-	(6,665)	-	(25,783)
***	Total Interest - Otl	149	10,589	152	140	1,052	473	437	470	455	470	702	471	15,560
	Prior year	161	3,552	6,337	136	12,364	149	128	8,802	137	149	7,047	150	39,112

Shelby Energy Cooperative, Inc.
Comparison of Test Year Income Statement Account
Balances with those of the Preceding Year

Exh, Pg 6 of 6 Witness: James Adkins

Case No. 2016-00434

Acet#	Description	August Month 1	September Month 2	October Month 3	November Month 4	December Month 5	January Month 6	February Month 7	March Month 8	April Month 9	May Month 10	June Month 11	July Month 12	Total
	Change	(12)	7,037	(6,185)	4	(11,312)	324	309	(8,332)	318	321	(6,345)	321	(23,552)
426.00	Donations	544	292	175	444	(165)	256	1,060	1,033	1,583	(119)	38	1,728	6,869
	Prior year Change	210 334	10,285 (9,993)	194 (19)	(47) 491	26 (191)	910 (654)	350 710	605 428	265 1,318	227 (346)	219 (181)	385 1,343	13,629 (6,760)
	Chargo	554	(2,222)	(10)	471	(171)	(054)			1,510	(540)	(101)	1,570	(0,700)
****	Total Cost of Elect Prior year	3,813,019 3,925,016	3,491,236 3,441,025	3,265,558 3,176,222	3,472,516 3,492,585	3,785,842 3,875,485	4,646,389 4,144,963	3,707,489 4,181,929	3,273,9 22 3,528,714	3,114,385 2,862,968	3,394,112 3,008,588	3,850,967 3,777,014	4,116,915 3,947,630	43,932,350
	Change	(111,997)	50,211	89,336	(20,069)	(89,643)	501,426	(474,440)	(254,792)	251,417	385,524	73,953	169,285	43,362,139 570,211
****	Operating Margins	(3,255)	12,305	(175,045)	(137,734)	(93,900)	64,048	267,884	328,690	(27,441)	(323,240)	(282,380)	(194,642)	(564,710)
	Prior year	(51,541)	(157,686)	153,449	634,683	311,830	544,177	336,761	351,105	(35,898)	100,958	(401,936)	(269,800)	1,516,102
	Change	48,286	169,991	(328,494)	(772,417)	(405,730)	(480,129)	(68,877)	(22,415)	8,457	(424,198)	119,556	75,158	(2,080,812)
419.00	Interest income	2,938	2,859	4,042	3,134	3,711	3,630	2,964	3,439	3,783	3,205	2,924	2,829	39,458
	Prior year	2,807	2,746	3,402	2,710	3,429	3,312	2,727	3,188	1,146	2,849	2,980	3,024	34,320
	Change	131	113	640	424	282	318	237	251	2,637	356	(56)	(195)	5,138
418.00	Equity in subsidiary	,				35,101							`	35,101
	Prior year					167,975								167,975
	Change	-	-	-	-	(132,874)	-	-	-	- .	-	-	-	(132,874)
421.00	Gain/Loss ond disj	(9,709)				15,116	(331)	1,696	45		(1,478)	200		5,494
	Prior year Change	(9,709)			_	6,356 8,760	300 (631)	1,696	(2,289) 2,289	(6,918) 6,918	(1,478)	200		(2,551) 8,045
	Citarge	(3,703)	-	_		. 8,700	(031)	1,090	2,209	0,716	(1,476)	200	-	0,043
424.40	Patonage capital - E	ast KY				1,810,069								1,810,069
	Prior year					2,350,462						162,895		2,513,357
	Change	-	-	•	-	(540,393)	-	-	-	-	-	(162,895)	•	(703,288)
424.10	Patronage capital - o	other	32,652			23,063		1,101	5,483		•			62,299
	Prior year		28,071			26,936	15,344	1,100						71,451
	Change	-	4,581	-	-	(3,873)	(15,344)	1	5,483	-	-	-	-	(9,152)
*****	Net Margins	(10,026)	47,816	(171,003)	(134,600)	1,793,160	67,347	273,645	337,612	(23,658)	(321,513)	(279,256)	(191,813)	1,387,711
	Prior year	(48,734)	(126,869)	156,851	637,393	2,866,988	563,133	340,588	352,004	(41,670)	103,807	(236,061)	(266,776)	4,300,654
	Change	38,708	174,685	(327,854)	(771,993)	(1,073,828)	(495,786)	(66,943)	(14,392)	18,012	(425,320)	(43,195)	74,963	(2,912,943)

Witness: Debra Martin

Case No. 2016-00434

SUMMARIZED ACCOUNT TRIAL BALANCE FROM 01/16 TO 07/16

PAGE (1: RUN DATE 10/13/16 (08:01 AM)

ACCOUNT DESCRIPTION TRUOMA 107.00 CONST. FUNDS: - CLOSED WORK ORDERS. CONSTRUCTION WORK IN PROGRESS! 0.00 107.20 107.21 773,290.66 0.00 AMI SUBSTATION WORK IN PROGRESS CONSTRUCTION OVERHEAD INDIRECT 107:28 0.00 CONSTRUCTION MISC. OVERHEAD 107..29 0.00 107:30 SPECIAL EQUIP. WORK IN PROGRESS 0-00 CONST. IN PROGRESS
ACC PROVISION DEPR-TRANSMISSION 107.50 0.00 108.50 0.00 15,218,528.46-108.60 ACC PROVISON FOR DEPR-DIST PLANT ACC PROVISION FOR DEPR-GEN PLANT 2,761,703.88-170,212.65 108.70 RETIREMENT WORK IN PROGRESS RETIREMENT OVERHEAD INDIRECT 108,80 0,00 108.88 RETIREMENT MISC. OVERHEAD 108.89 111.00 ACC PROVISION FOR AMORT ELECTRIT INVEST IN ASSOC ORG PATR CAP EKP INVEST IN ASSOC ORG PTR CAP KAEC SUBSCRIPTIONS CAP TERM CERT CET ACC PROVISION FOR AMORT ELECTPLT 0.00 19,862,502.29 40,838.73 123.10 123.20 0.00 635,839.90 SUBSCRIPTIONS CAP TERM CERT.CEC 123.21 INVESTMENTS, CAPITAL TRM CERT.CFC. OTHER INVEST.IN. ASSOC.ORGANIZATM OTHER INVEST ENVISION ENERGY SER. 123.22 3,700.00 10,000.00 123.23 123:24 EQUITY INVESTMENT - C.R.C. INVEST ASSOC ORG PAT CAP U.U.S. 20,000.00 123.25 368,908.11 123.30 INVEST ASSOC ORG PAT CAP U.U.S. INVEST ASSOC ORG PAT CAP C.F.C. COOPERATIVE INTEGRITY FUND INVEST ASSOC ORG PAT CAP C.R.C. INVEST ASSOC ORG PAT CAP CON. CR. INVEST ASSOC ORG PAT CAP NISC INVEST ASSOC ORG PAT CAP SEDC 240,342.55 123.40 0,00 9,264,50 0,00 33,027,07 123.41 123,42 123.50 123.60 123.65 117,885.64 INVEST ASSOC PAT CAP FEDERATED INVEST ASSOC PAT CAP TARHEEL EMA 123.70 0.00 123.80 0.00 195,583.14 INVEST RUS RURAL ECONOMIC DEVMNT 123.90 INVEST SUBSID: S E S EARNINGS INVEST SUBSID: SES CAPITAL STOCK 281,572.93 123.91 1,379,000.00 123.92 OTHER INVESTMENTS 89,706.42 124.00 INVESTMENT-CFC MEMBER CAP. SEC. 124.10 25,000.00 OTHER SPECIAL FUNDS 128.00 0.00 OTHER SPECIAL FUNDS INVESTMENT - OTHER SPECIAL FUNDS CASH-PAYROLL-CITIZENS UNION BANK 0.00 128.20 131.00 0:00 484,818,86 CASH-GEN FNDS-CITIZENS UNION BNK CASH-GEN FNDS-FARMERS BK AND TRT CASH-ECON DEV COOP FUND-CIUB 131.10 0.00 462,292,53 0.00 16,906.02 131.11 131.13 CASH-RUS / CFC CONSTRUCTION FUND 131.20 131.30 CASH-GEN. FND-BEDFORD LN / DEP. BK CASH - TRANSFER OF FUNDS CASH - GEN, FNDS - UNITED CITIZEN 0.00 6,296.34 131.40 131.50 CASH-CAPITAL CREDIT REFUNDS 1.394.96 131.60 CASH - GEN FUNDS - FARMERS BANK CASH - HRA ACCT - CITIZENS UNION 1,857,14 131.70 131:80 0.00 0.00 425.00 134:00 OTHER SPECIAL DEPOSITS

SUMMARIZED ACCOUNT TRIAL BALANCE FROM 01/16 TO 07/16

PAGE 2 Pg 2 of 7

Witness: Debra Martin Case No. 2016-00434

135.006 WORKING FUNDS - PERMANENT 35,050.00 136.306 TEMPORARY CASH INVESTMENTS 0.00 136.306 TEMPORARY CASH INVESTMENTS 0.00 141.00 NOTES REC_SHELBY ENERGY SERVICES 0.00 142.00 ACCOUNTS RECEIVABLE - CONSUMERS 33,997.787.83 142.10 ACCT REC_CONSUMERS 0.00 0.00 141.00 ACCUMPS RECEIVABLE - CONSUMERS 33,997.787.83 142.10 ACCT REC_CONSUMERS 0.00 0	ACCOUNT	DESCRIPTION	AMOUNT
142.30 UNBIBLED OVERSIBLE - OTHER 47,53.50 142.42 LOAD MANAGEMENT CREDITS 9,456.67 143.00 ACCOUNTS RECEIVABLE - OTHER 147,633.67 143.10 ACCOUNTS RECEIVABLE - ACCE CONT. 73.92 143.11 ACCT REC-SHELBY ENERGY SERVICES 2,312.27 143.12 ACCT REC-SHELBY, PROPANE PLUS 0.00 143.13 ACCOUNTS REC - OTHER - MEDICAL 609.40- 143.14 ACCT.REC-OTHER-EMPLOYEE PURCHASE 42.97- 143.15 CONSUMER BILL CONTRACT 15,203.44 143.16 ACCOUNTS REC - OTHER - UNION 0.00 143.17 ACCT. REC. EMPLOYEE ASSOC. DUE 0.00 143.19 ACCOUNTS REC. OTHER COOPS 11,121.39 143.20 ACCT REC-OTHER GROUP INS & 401K 0.43 143.21 ACCOUNTS REC - OTHER - RETIREES 1,046.45- 143.22 EMPLOYEE - ROTH 401K 0.00	135.00	WORKING FUNDS - PERMANENT	>5,050.00
142.30 UNBIBLED OVERSIBLE - OTHER 47,53.50 142.42 LOAD MANAGEMENT CREDITS 9,456.67 143.00 ACCOUNTS RECEIVABLE - OTHER 147,633.67 143.10 ACCOUNTS RECEIVABLE - ACCE CONT. 73.92 143.11 ACCT REC-SHELBY ENERGY SERVICES 2,312.27 143.12 ACCT REC-SHELBY, PROPANE PLUS 0.00 143.13 ACCOUNTS REC - OTHER - MEDICAL 609.40- 143.14 ACCT.REC-OTHER-EMPLOYEE PURCHASE 42.97- 143.15 CONSUMER BILL CONTRACT 15,203.44 143.16 ACCOUNTS REC - OTHER - UNION 0.00 143.17 ACCT. REC. EMPLOYEE ASSOC. DUE 0.00 143.19 ACCOUNTS REC. OTHER COOPS 11,121.39 143.20 ACCT REC-OTHER GROUP INS & 401K 0.43 143.21 ACCOUNTS REC - OTHER - RETIREES 1,046.45- 143.22 EMPLOYEE - ROTH 401K 0.00	136.00	TEMPORARY CASH INVESTMENTS	0.00
142.30 UNBIBLED OVERSIBLE - OTHER 47,53.50 142.42 LOAD MANAGEMENT CREDITS 9,456.67 143.00 ACCOUNTS RECEIVABLE - OTHER 147,633.67 143.10 ACCOUNTS RECEIVABLE - ACCE CONT. 73.92 143.11 ACCT REC-SHELBY ENERGY SERVICES 2,312.27 143.12 ACCT REC-SHELBY, PROPANE PLUS 0.00 143.13 ACCOUNTS REC - OTHER - MEDICAL 609.40- 143.14 ACCT.REC-OTHER-EMPLOYEE PURCHASE 42.97- 143.15 CONSUMER BILL CONTRACT 15,203.44 143.16 ACCOUNTS REC - OTHER - UNION 0.00 143.17 ACCT. REC. EMPLOYEE ASSOC. DUE 0.00 143.19 ACCOUNTS REC. OTHER COOPS 11,121.39 143.20 ACCT REC-OTHER GROUP INS & 401K 0.43 143.21 ACCOUNTS REC - OTHER - RETIREES 1,046.45- 143.22 EMPLOYEE - ROTH 401K 0.00	136.30	TEMP CASH INVEST CFC COM PAPER	0.00
142.30 UNBIBLED OVERSIBLE - OTHER 47,53.50 142.42 LOAD MANAGEMENT CREDITS 9,456.67 143.00 ACCOUNTS RECEIVABLE - OTHER 147,633.67 143.10 ACCOUNTS RECEIVABLE - ACCE CONT. 73.92 143.11 ACCT REC-SHELBY ENERGY SERVICES 2,312.27 143.12 ACCT REC-SHELBY, PROPANE PLUS 0.00 143.13 ACCOUNTS REC - OTHER - MEDICAL 609.40- 143.14 ACCT.REC-OTHER-EMPLOYEE PURCHASE 42.97- 143.15 CONSUMER BILL CONTRACT 15,203.44 143.16 ACCOUNTS REC - OTHER - UNION 0.00 143.17 ACCT. REC. EMPLOYEE ASSOC. DUE 0.00 143.19 ACCOUNTS REC. OTHER COOPS 11,121.39 143.20 ACCT REC-OTHER GROUP INS & 401K 0.43 143.21 ACCOUNTS REC - OTHER - RETIREES 1,046.45- 143.22 EMPLOYEE - ROTH 401K 0.00	141.00	NOTES REC-SHELBY ENERGY SERVICES	.0.00
142.30 UNBIBLED OVERSIBLE - OTHER 47,53.50 142.42 LOAD MANAGEMENT CREDITS 9,456.67 143.00 ACCOUNTS RECEIVABLE - OTHER 147,633.67 143.10 ACCOUNTS RECEIVABLE - ACCE CONT. 73.92 143.11 ACCT REC-SHELBY ENERGY SERVICES 2,312.27 143.12 ACCT REC-SHELBY, PROPANE PLUS 0.00 143.13 ACCOUNTS REC - OTHER - MEDICAL 609.40- 143.14 ACCT.REC-OTHER-EMPLOYEE PURCHASE 42.97- 143.15 CONSUMER BILL CONTRACT 15,203.44 143.16 ACCOUNTS REC - OTHER - UNION 0.00 143.17 ACCT. REC. EMPLOYEE ASSOC. DUE 0.00 143.19 ACCOUNTS REC. OTHER COOPS 11,121.39 143.20 ACCT REC-OTHER GROUP INS & 401K 0.43 143.21 ACCOUNTS REC - OTHER - RETIREES 1,046.45- 143.22 EMPLOYEE - ROTH 401K 0.00	142.00	ACCOUNTS RECEIVABLE - 'CONSUMERS	3,997,787.83
142.30 UNBIBLED OVERSIBLE - OTHER 47,53.50 142.42 LOAD MANAGEMENT CREDITS 9,456.67 143.00 ACCOUNTS RECEIVABLE - OTHER 147,633.67 143.10 ACCOUNTS RECEIVABLE - ACCE CONT. 73.92 143.11 ACCT REC-SHELBY ENERGY SERVICES 2,312.27 143.12 ACCT REC-SHELBY, PROPANE PLUS 0.00 143.13 ACCOUNTS REC - OTHER - MEDICAL 609.40- 143.14 ACCT.REC-OTHER-EMPLOYEE PURCHASE 42.97- 143.15 CONSUMER BILL CONTRACT 15,203.44 143.16 ACCOUNTS REC - OTHER - UNION 0.00 143.17 ACCT. REC. EMPLOYEE ASSOC. DUE 0.00 143.19 ACCOUNTS REC. OTHER COOPS 11,121.39 143.20 ACCT REC-OTHER GROUP INS & 401K 0.43 143.21 ACCOUNTS REC - OTHER - RETIREES 1,046.45- 143.22 EMPLOYEE - ROTH 401K 0.00	142.10	ACCT REC-CONSUMERS OFF SERVICE	0.00
142.30 UNBIBLED OVERSIBLE - OTHER 47,53.50 142.42 LOAD MANAGEMENT CREDITS 9,456.67 143.00 ACCOUNTS RECEIVABLE - OTHER 147,633.67 143.10 ACCOUNTS RECEIVABLE - ACCE CONT. 73.92 143.11 ACCT REC-SHELBY ENERGY SERVICES 2,312.27 143.12 ACCT REC-SHELBY, PROPANE PLUS 0.00 143.13 ACCOUNTS REC - OTHER - MEDICAL 609.40- 143.14 ACCT.REC-OTHER-EMPLOYEE PURCHASE 42.97- 143.15 CONSUMER BILL CONTRACT 15,203.44 143.16 ACCOUNTS REC - OTHER - UNION 0.00 143.17 ACCT. REC. EMPLOYEE ASSOC. DUE 0.00 143.19 ACCOUNTS REC. OTHER COOPS 11,121.39 143.20 ACCT REC-OTHER GROUP INS & 401K 0.43 143.21 ACCOUNTS REC - OTHER - RETIREES 1,046.45- 143.22 EMPLOYEE - ROTH 401K 0.00	142.20	DEBT MANAGEMENT.	2,643.61
143.19 ACCOUNTS REC. OTHER COOPS 11,121.39 143.20 ACCT REC-OTHER GROUP TWS '6 401K 0.43 143.21 ACCOUNTS REC. OTHER - RETIRES 1,046.45-143.22 EMPLOYEE - ROTH 401K 0.00	142.30	UNBILLED/(OVERBILLED) REVENUE	40,583.80
143.19 ACCOUNTS REC. OTHER COOPS 11,121.39 143.20 ACCT REC-OTHER GROUP TWS '6 401K 0.43 143.21 ACCOUNTS REC. OTHER - RETIRES 1,046.45-143.22 EMPLOYEE - ROTH 401K 0.00	142'. 42	LOAD MANAGEMENT CREDITS	9,456.67
143.19 ACCOUNTS REC. OTHER COOPS 11,121.39 143.20 ACCT REC-OTHER GROUP TWS '6 401K 0.43 143.21 ACCOUNTS REC. OTHER - RETIRES 1,046.45-143.22 EMPLOYEE - ROTH 401K 0.00	143.00	ACCOUNTS RECEIVABLE - OTHER	147,633,67
143.19 ACCOUNTS REC. OTHER COOPS 11,121.39 143.20 ACCT REC-OTHER GROUP TWS '6 401K 0.43 143.21 ACCOUNTS REC. OTHER - RETIRES 1,046.45-143.22 EMPLOYEE - ROTH 401K 0.00	143.10	ACCOUNTS RECEIVABLE - ACRE CONT:	`73.92
143.19 ACCOUNTS REC. OTHER COOPS 11,121.39 143.20 ACCT REC-OTHER GROUP TWS '6 401K 0.43 143.21 ACCOUNTS REC. OTHER - RETIRES 1,046.45-143.22 EMPLOYEE - ROTH 401K 0.00	143,11	ACCT REC-SHELBY ENERGY SERVICES	2,312.27
143.19 ACCOUNTS REC. OTHER COOPS 11,121.39 143.20 ACCT REC-OTHER GROUP TWS '6 401K 0.43 143.21 ACCOUNTS REC. OTHER - RETIRES 1,046.45-143.22 EMPLOYEE - ROTH 401K 0.00		ACCT REC-SHELBY, PROPANE PLUS	^ .0√00°
143.19 ACCOUNTS REC. OTHER COOPS 11,121.39 143.20 ACCT REC-OTHER GROUP TWS '6 401K 0.43 143.21 ACCOUNTS REC. OTHER - RETIRES 1,046.45-143.22 EMPLOYEE - ROTH 401K 0.00	143,13	ACCOUNTS REC - OTHER - MEDICAL	609:40-
143.19 ACCOUNTS REC. OTHER COOPS 11,121.39 143.20 ACCT REC-OTHER GROUP TWS '6 401K 0.43 143.21 ACCOUNTS REC. OTHER - RETIRES 1,046.45-143.22 EMPLOYEE - ROTH 401K 0.00	143.14	ACCT: REC-OTHER-EMPLOYEE PURCHASE	42.97-
143.19 ACCOUNTS REC. OTHER COOPS 11,121.39 143.20 ACCT REC-OTHER GROUP TWS '6 401K 0.43 143.21 ACCOUNTS REC. OTHER - RETIRES 1,046.45-143.22 EMPLOYEE - ROTH 401K 0.00	143.15	CONSUMER BILL CONTRACT	15,203.44
143.19 ACCOUNTS REC. OTHER COOPS 11,121.39 143.20 ACCT REC-OTHER GROUP TWS '6 401K 0.43 143.21 ACCOUNTS REC. OTHER - RETIRES 1,046.45-143.22 EMPLOYEE - ROTH 401K 0.00		ACCOUNTS REC OTHER - UNION	0.00
143.19 ACCOUNTS REC. OTHER COOPS 11,121.39 143.20 ACCOUNTS REC. OTHER GROUP TINS & 401K 143.21 ACCOUNTS REC. OTHER FRETIREES 11,046.45- 143.22 EMPLOYEE - ROTH 401K		ACCT. REC EMPLOYEE ASSOC. DUE.	0.00
143.55. FUNDISE - KOIN AOIN		ACCOUNTS REC. OTHER COOPS	11,121.39
143.55. FUNDISE - KOIN AOIN		ACCT REC-OTHER GROUP INS & 401K	0.43
143.55. FUNDISE - KOIN AOIN		ACCOUNTS REC - OTHER - RETIREES	1.046.45-
143.25 YARD LIGHT ADVANCED PAYMENTS 2,360.88- 143.30 ACCT REC - EAST KENTUCKY POWER 960.74 143.31 ACCOUNTS REC - E T'S UNITS 0.00 143.40 ACCOUNTS RECEIVABLE MATERIAL SLD. 0.00 143.50 ACCOUNTS RECEIVABLE VOUCHERS 470.00 143.58 ACCOUNTS RECEIVABLE - ONLINE COL. 0.00 143.60 ACCOUNTS RECEIVABLE - F.E.M.A. 0.00 143.70 ACCT REC-OTHER-EAST KY POWER 0.00 143.71 ACCOUNTS RECEIVABLE - A.T.& T. 0.00 143.80 A/R ADV EXP-DIRECTORS AND ATTY. 0.00 143.81 DIRECTOR AND ATTY-GUEST REIMBRMT' 0.00 143.82 ACCOUNTS REC ASSISTING COOPS 0.00 143.90 CLEARING ACCOUNTS TO VOID CHECKS 0.00 143.91 ACCOUNTS RECEIVABLE - KATAYAMA 0.00 143.92 ACCOUNTS RECEIVABLE - KATAYAMA 0.00 144.10 ACCOUNTS RECEIVABLE - DIAGEO 0.00 144.11 ACCOUNTS RECEIVABLE - DIAGEO 43,362.54- 144.20 ACCUM PROVIFOR UNCOLL IG POWER 342,541.38-			
143.30	143.25	YARD LIGHT ADVANCED PAYMENTS	2,360.88-
143.31	143.30	ACCT REC - EAST KENTUCKY POWER	860.74
143.40 ACCOUNTS RECEIVABLE MATERIAL SLD. 0.00 143.50 ACCOUNTS RECEIVABLE VOUCHERS 470.00 143.58 ACCOUNTS RECEIVABLE - ONLINE COL. 0.00 143.70 ACCOUNTS RECEIVABLE - F.E.M.A. 0.00 143.71 ACCOUNTS RECEIVABLE - A.T.& T. 0.00 143.71 ACCOUNTS RECEIVABLE - A.T.& T. 0.00 143.80 A/R.ADV EXP-DIRECTORS AND ATTY. 0.00 143.81 DIRECTOR AND ATTY-GUEST REIMBRMT 0.00 143.82 ACCOUNTS REC ASSISTING COOPS 0.00 143.91 ACCOUNTS RECEIVABLE - KATAYAMA 0.00 143.91 ACCOUNTS RECEIVABLE - KATAYAMA 0.00 143.92 ACCOUNTS RECEIVABLE - KATAYAMA 0.00 143.92 ACCOUNTS RECEIVABLE - DIAGEO 0.00 144.10 ACCUM PROV UNCOLLECT RES/SM COM 43,362.54- 144.11 ACCUM PROV FOR UNCOLL IG POWER 342,541.38- 144.20 ACCUM PROV FOR UNCOLL CONS ACCUTS	143.31	ACCOUNTS REC - E T'S UNITS	0100
143.50 ACCOUNTS RECEIVABLE VOUCHERS	143.40	ACCOUNTS RECEIVABLE MATERIAL SLD.	0.00
ACCOUNTS RECEIVABLE	143.50	ACCOUNTS RECEIVABLE VOUCHERS	470.00
143.60 ACCOUNTS RECEIVABLE - F.E.M.A. 0.00 143.70 ACCT REC-OTHER-EAST KY POWER 0.00 143.71 ACCOUNTS RECEIVABLE - A.T.& T. 0.00 143.80 A/R.ADV EXP_DIRECTORS AND ATTY. 0.00 143.81 DIRECTOR AND ATTY-GUEST REIMBRMT 0.00 143.82 ACCOUNTS REC ASSISTING COOPS 0.00 143.91 ACCOUNTS RECEIVABLE - KATAYAMA 0.00 143.91 ACCOUNTS RECEIVABLE - DIAGEO 0.00 143.92 ACCOUNTS RECEIVABLE - DIAGEO 0.00 144.10 ACCOUNTS RECEIVABLE - DIAGEO 0.00 144.11 ACCOUNTS RECEIVABLE - DIAGEO 3.00 144.11 ACCOUNTS RECEI	143.58	ACCOUNTS RECEIVABLE - ONLINE COL.	0:00
143.70 ACCT REC-OTHER-EAST KY POWER 0.00 143.71 ACCOUNTS RECEIVABLE - A.T. 6 T.	143.60	ACCOUNTS RECEIVABLE - F.E.M.A.	0.00
143.71	143.70	ACCT REC-OTHER-EAST KY POWER	0.00
143.80 A/R ADV EXP-DIRECTORS AND ATTY. 0.00 143.81 DIRECTOR AND ATTY-GUEST REIMBRMT* 0.00 143.82 ACCOUNTS REC ASSISTING COOPS 0.00 143.90 CLEARING ACCOUNTS VOID CHECKS 0.00 143.91 ACCOUNTS RECEIVABLE KATAYAMA 0.00 143.92 ACCOUNTS RECEIVABLE DIAGEO 0.00 144.10 ACCUM PROVUNCOLLECT RES/SM COM. 443,362.54- 144.11 ACCUM PROVIFOR UNCOLL IG POWER 342,541.38- 144.20 ACCUM PROVIFOR UNCOLL CONS. ACCTS 0.00	143.71	ACCOUNTS RECEIVABLE - A.T. & T.	0.00
143.81* DIRECTOR AND ATTY-GUEST REIMBRMT* 0.00 143.82 ACCOUNTS REC ASSISTING COOPS 0.00 143.90! CLEARING ACCOUNTS - VOID CHECKS 0.00 143.91: ACCOUNTS RECEIVABLE - KATAYAMA 0.00 143.92: ACCOUNTS RECEIVABLE - DIAGEO 0.00 144.10* ACCOUM PROV UNCOLLECT RES/SM COM 43,352.54- 144.11: ACCOUM PROV FOR UNCOLL IG POWER 342,541.38- 144.20: AGCUM PROV FOR UNCOLL CONS. ACCTS 0.00	143.80	A/R ADV EXP-DIRECTORS AND ATTY.	0.00
ACCOUNTS REC ASSISTING COOPS 0.00	143.81	DIRECTOR AND ATTY-GUEST REIMBRMT	0.00
143.901 CLEARING ACCOUNTS - VOID CHECKS 0.00 143.91. ACCOUNTS RECEIVABLE - KATAYAMA 0.00 143.92. ACCOUNTS RECEIVABLE - DIAGEO 0.00 144.10. ACCUM PROV UNCOLLECT RES/SM COM. 43,362.54- 144.11. ACCUM PROV FOR UNCOLL IG POWER 342,541.38- 144.20. ACCUM PROV FOR UNCOLL CONSACCTS 0.00	143.82	ACCOUNTS REC ASSISTING COOPS	0.00
143.91 ACCOUNTS RECEIVABLE - KATAYAMA 0.00 143.92 ACCOUNTS RECEIVABLE - DIAGEO 0.00 144.10 ACCUM PROVUNCOLLECT RES/SM COM. 443,362.54- 144.11 ACCUM PROVUNCOLL IG POWER 342,541.38- 144.20 ACCUM PROVUNCOLL CONS. ACCUS 0.00	143.90	CLEARING ACCOUNTS VOID CHECKS	0.00
143,92 ACCOUNTS RECEIVABLE - DIAGEO 0.00 144,10 ACCUM PROV UNCOLLECT RES/SM COM. 43,362.54- 144,11 ACCUM PROV FOR UNCOLL IG POWER 342,541.38- 144,20 ACCUM PROV FOR UNCOLL CONSTACCTS 0.00	143.91	- ACCOUNTS RECEIVABLE - KATAYAMA	0.00
144',10' ACCUM PROV UNCOLLECT RES/SM COM. 43,362:54- 144'11 ACCUM PROV FOR UNCOLL IG POWER 342,541:38- 144'20, ACCUM PROV FOR UNCOLL CONSTACCTS 0:00	143:92	ACCOUNTS RECEIVABLE - DIAGEO	0.00
144-11 ACCUM PROV FOR UNCOLL IG POWER 342,541-38- 144-20 ACCUM PROV FOR UNCOLL CONSTACCTS 0.00	144'.10'	ACCUM PROVUNCOLLECT RES/SM COM.	43,362:54-
144,20 ACCUM PROVERS UNCOLL CONSTACCTS 0.00	144:11	ACCUM PROVEFOR UNCOLLED POWER	342,541,38-
	144.20	ACCUM PROV FOR UNCOLL CONS. ACCTS	0:00
154.00 MATERIAL AND SUPPLIES - ELECTRIC 768/651:01	154.00	MATERIAL AND SUPPLIES - ELECTRIC	768,651.01
154.40 MATERIAL SOLD CLEARING ACCOUNT 2,390-00-	154.40	MATERIAL SOLD CLEARING ACCOUNT	2,390.00-
154.90 TRANSPORTATION INVENTORY (0.00	154.90	TRANSPORTATION INVENTORY"	0.00
155.10 MERCHANDISE RESALE MARKETING PGM; 0.00	155.10	MERCHANDISE RESALE MARKETING PGM;	000
155, 20, MERCHANDISE RESALE TOY BUCKET TR 0.00	155, 20,	MERCHANDISE RESALE TOY BUCKET TR	0.00
155.30 MERCHANDISE RESALE MISCELLANEOUS 0.00	155.30	MERCHANDISE RESALE MISCELLANEOUS	0.00
163,00 STORES EXPENSE CLEARING ACCOUNT 0.00	163,00	STORES EXPENSE CLEARING ACCOUNT	0.00
163-10 MINOR MATERIAL - STORES EXP. CL. 0.00	163.10	MINOR MATERIAL - STORES EXP. (CL.	0.00
165 10 PREPAID INSURANCE 40,860.53	165 10	PREPAID INSURANCE	40,860.53

Witness: Debra Martin Case No. 2016-00434

3

RUN DATE 10/13/16 (08:01 AM) Pg 3 of 7

ACCOUNT	DESCRIPTION	тицойч
165.20	OTHER PREPAYMENTS	21, 809, 32
165.30	DOPPATO CATEC AND HER TAY.	'60' 204 '60'
165.40	PREPATO TNS - LITER DIS AND 24 HR	0.00
165 50	PREPAID INS LIFE DIS AND 24 HR	0.00
165.80	PREPAID, TRU CHECK MTR RDG SERVIC	0.00
165.90		
171.00	PREPAID EKP MEDICAL INSURANCE INTEREST AND DIVIDEND RECEIVABLE	9 531 70
181.00	UNAMORTIZED DERT EXPENSE	0.00
183.00	UNAMORTIZED DEBT EXPENSE PRELIM SRVY AND INVESTIGATO CHGS: PRE-TION EXPENSE	0.00
183, 60	PRE-LOAN EXPENSE	0.00
184.10	TRANSPORTATION CLEARING ACCOUNT	0.06
184, 30,	HEAVY WORK EQUIP CLEARING ACCT	0.00
186.00	MISCELLANEOUS DEFERRED DEBITS	0.00
186.10	SYSTEM MAPPING PROJECT	0.000
186.11	DEFERRED DEBIT-XL RUN TM (LIC3100)	0.00
186.13	DEFERRED DEBIT INVENTORY ADJMT	0.00
186.20	DEFERRED DEBIT IN RNG PLN ENGR	
186.30	MANAGEMENT AUDIT PROJECT	0.00
186.40	DEFERRED DEBIT/ PROJECTS	0.00
186.50	DEFERRED DEBIT - METERS RETIRED	
186.60	SERVICE UPGRADE - GENERAL PLANT	0.00
	DEFERRED DEBIT - INSURANCE SURPL	0.00
186.70	Direct OF STAN STAN STANDS	0.00
186.80	TAMES CANTES CONSTRUCT CONSCIONED	0.00 37,043,382.17-
201.10	PATRONAGE CAPITAL CR ASSIGNED	37,043,382.19-
201:11	G & T PATRONAGE ASSIGNED PATRONAGE CAPITAL CR ASSIGNABLE DONATED CAPITAL	0.00
201.20 208.00 208.10	PATRONAGE CAPITAL CR ASSIGNABLE	0.00
208.00	DONATED CAPITAL,	436,099:40-
208.10	GAINS - ESTATE REFUNDS GAINS - SEDC OTHER COMPLEHENSIVE INCOME REACQUIRED CAPITAL STOCK OPERATING MARGINS OPERATING DEFICIT NON-OPERATING MARGINS	631,546.38~ 1,044,143.65- 209,741.00
208.20 215.31	GAINS, TOBBUC	1,044,143.65-
215, 31	Other Comprehensive income	209,741.00
217.00 219.10	KEACQUIRED CAPITAD STOCK	161,431.20-
	OPERATING MARGINS	786,030.64-
219.11	OPERATING DEFICIT	0.00
219.20	NON-OPERATING MARGINS	36,110.66-
219.21	NON-OPERATING DEFICIT	519,638.55-
219.40	OTHER MARGINS AND EQUITIES PRIOR.	0.00
224.12	OTHER LT DEBTS - CFC CONST LOAN	20,136,173.65- 0.00
224:13	CFC - NOTES EXECUTED - DEBIT	0.00
224.30	LT DEBT - RUS OBLIGATION	2,212,866-99-
224.31	LT DEBT - RUS ECOMONIC DEVELOPMT	0.00
224.32	LONG TERM DEBT FFB OBLIGATION	42,108,074.42-
224.40	RUS NOTES EXECUTED-CONST-DEBT	'U - UU
224.41	FFB NOTES EXECUTED	13,400,000.00
224.50	OTHER LONG TERM DEBT - NRECA.	.0.00
224.60	ADVANCE PAYMENTS - UNAPPLIED RUS	0-00
224.70	OTHER LT DEBT - CFC CONST LOAN	20.00
226.00 227.00	INTEREST ACCRUED-DEFERRED-REA.	.000
	ADVANCED PYMTS APPLIED LT DEBT	0.,00,
228.30	ACCUM PROV PENSION / BEN SEC 125	127.50-

SUMMARIZED ACCOUNT TRIAL PAUNICE FROM 01/16 TO 07/16

PAGE 4 Pg 4 of 7

Witness: Debra Martin Case No. 2016-00434

ACCOUNT	DESCRIPTION	ТИЦОМА
228'.31	ACC PROV PENSION (BEN-FASE 106 ACCUM PROV BENEFIT C/A AND AEGON ACC PROV BENEFITS DEFERRED COMP. ACCUM PROV BENEFITS DENTALCARE. ACCUM PROV BENEFITS CROUP ME. ACCUM PROV BENEFITS CANCER INS NOTES PAYABLE-CFC LINE OF CREDIT NOTES PAYABLE CFC SHELBY EN SERV ACCOUNTS PAYABLE WINTERCARE ENERGY FUND	1,995,686.14-
228.32	ACCUM PROV BENEFIT C/A AND AEGON,	0.76=
228: 33	ACC PROV BENEFITS DEFERRED COMP.	0.00
228 . 34	ACCUM PROV BENEFITS - DENTALCARE	106.55=
228, 31 228, 32 228, 33 228, 34	ACCUM, PROV. BENEFITS :- GROUP ME.	0.00
228.36	ACCUM PROV BENEFITS - CANCER INS	(55.20≃
228.35, 228.36 231.00	NOTES PAYABLE-CFC LINE OF CREDIT	205.651.77-
231.10	NOTES PAYABLE CFC SHELBY EN SERV	0.00
232, 10.	ACCOUNTS PAYABLE	872.181.80-
232 11	WINTERCARE ENERGY FUND	306.77-
232 . 12	ACCOUNTS PAYABLE - POWER BILL	3:140:799.00-
232 14	ACCOUNTS PAYABLE DAVIS HEELIOT	0.00
232 . 15	ACCOUNTS PAYABLE DOBSON POWER LN	0~00
232.16	ACCOUNTS PAYABLE MEM ELECTRICIAL	0.500
232 . 17	ACCOUNTS PAYABLE - STS	g'≤ 0.0'
232:18:	ACCOUNTS PAYABLE = PAYBOLL	0.00
232.18 232.20	OVERPAYMENT OF RILLS	0.00
232,25	PLAN 457F - DEFERRED COMP	€64 - 000 ÖÖÖ
232,30	ACCOUNTS PAVABLE BEDFORD IN & DP	0.00
232, 40	ACCOUNTS PAVABLE - UNION DUES	0 00
232 50	ACCOUNTS PAVABLE - ONLINE COLL	29.02-
232.60	ACCOUNTS PAVABLE - BLOG ADDITION	319.854-76
232 70	ACCOUNTS PAYABLE WINTERCARE ENERGY FUND ACCOUNTS PAYABLE - POWER BILL ACCOUNTS PAYABLE DAYIS HELLIOT ACCOUNTS PAYABLE DOBSON POWER LN ACCOUNTS PAYABLE MAM ELECTRICIAL ACCOUNTS PAYABLE - STS: ACCOUNTS PAYABLE - PAYROLL OVERPAYMENT OF BILLS PLAN 457F - DEFERRED COMP ACCOUNTS PAYABLE BEDFORD LN & DP ACCOUNTS PAYABLE - UNION DUES ACCOUNTS PAYABLE - ONLINE COLL ACCOUNTS PAYABLE - BEDG ADDITION ACCOUNTS PAYABLE FISHEL	0.00
232 80	A/P-CHREECONOMIC DEVELOPMENT FND	0:00
232.90	ACCOUNTS PAYABLE FISHEL A/P CUB ECONOMIC DEVELOPMENT FND A/P Health Reimbursement Account AP PURCHASE ORDER ACCRUAL AF PLANT PO ACCRUAL	0.00
232 98	AP PURCHASE ORDER ACCRUATA	5,503.52-
232 . 98 . 232 . 99!	AP PLANT PO ACCRIATE	s 0.000
233 .00	AP PLANT PO ACCRUATE NOTES PAYABLE EAST KENTUCKY PWR CONSUMER DEPOSITS ACCRUED PROPERTY TAXES:	0.00
235.00	CONSUMER DEPOSITS	1:540:867:74-
236.10	ACCRUED PROPERTY TAXES:	184.267.53-
236.20	ACCRUED FEDERAL UNEMPLOYMENT	~~~~~~~~~~~~~~~~~~~~~~~~~~~~~~~~~~~~~
236.30	ACCRUED FICA TAX	0.36~
236.40	ACCRUED STATE UNEMPLOYMENT TAX	.38. 82−
236.50)	ACCRUED KENTUCKY SALES TAX	100.679.76≃
236.60	DISTRICT TAX TOTAL.	0.00
236.61	SHELBY COUNTY SCHOOL TAX	72.028-09-
236.62	HENRY COUNTY SCHOOL TAX	19.642.38-
236.63	TRIMBLE COUNTY SCHOOL TAX	14:012-04-
236.64	CARROLL COUNTY SCHOOL TAX	3,171.76-
236.64 236.65	EMINENCE SCHOOL TAX	000
236.66	SPENCER COUNTY SCHOOL TAX	249-49-
236.67	ANDERSON COUNTY SCHOOL TAX	47.04-
236.68	FRANKLIN COUNTY SCHOOL TAX	27.76∸
236.69	FRANCHISE TX - SIMPSONVILLE	3.667.46-
236.71	NOTES PAYABLE EAST KENTUCKY PWR. CONSUMER DEPOSITS ACCRUED PROPERTY TAXES. ACCRUED FEDERAL UNEMPLOYMENT ACCRUED FICA TAX ACCRUED STATE UNEMPLOYMENT TAX ACCRUED KENTUCKY SALES TAX DISTRICT TAX TOTAL SHELBY COUNTY SCHOOL TAX HENRY COUNTY SCHOOL TAX CARROLL COUNTY SCHOOL TAX EMINENCE SCHOOL TAX SPENCER COUNTY SCHOOL TAX ANDERSON COUNTY SCHOOL TAX FRANKLIN COUNTY SCHOOL TAX FRANCHISE TX-S'VILLE-RES AND COM FRANCHISE TX-S'VILLE-LARGE POWER FRANCHISE TAX CAMPBELLSBURG DISCRETIONARY ANNUAL BONUS ACCRUED FOR UNION ALLOWANCE	2.445.56~
236.72	FRANCHISE TX-S. VILLE-LARGE POWER	6.437.49-
236.73	FRANCHISE TXX-S'VILLE-LARGE POWER FRANCHISE TXX - CAMPBELLSBURG.	889 36=
236.80	DISCRETIONARY ANNUAL BONUS	0.00
236.90	ACCRUED FOR UNION ALLOWANCE	589 49
230.30,	Progress, rate affor empounted	

PAGE 5 RUN DATE 10/13/16 08:01 AM Pg 5 of 7

Witness: Debra Martin

Case No. 2016-00434

ACCOUNT .DESCRIPTION AMOUNT 237.10. INTEREST ACCRUED-RUS OBLIGATION 0.00 237.11 INTEREST ACCRUED FEB OBLIGATION 62,500.00-237.30 OTHER INTEREST ACCRUED 0.00 INTEREST ACCRUED CFC OBLIGATION 237.40 42,500.00-237 50 INTEREST ACCRUED CONS. DEPOSITS 3,154.61-PATRONAGE CAPITAL - PAYABLE ACC. FEDERAL INCOME TAX EMPLOYEE 238.10 0.00 241.00 0.00 ACC STATE: INCOME: TAX EMPLOYEE ACCRUED EMPLOYEE, OCCUPATIONAL TX 0,00 241.10 241.20 1,145.79-242.00 MISC CURRENT: / ACCRUED LIABILITS 496.06 242 01. PAYROLL CLEARING ACCOUNT 24.03-ACCRUED VACATION AWARDED SICK LEAVE 242 .10 124,244.79-242.20 0.00 CONS ADV PYMT 150' THRU, 300' CONS ADV PYMT 301' THRU 1000' CONS ADV PYMT ALL OVER 1000' DEFERRED CREDIT DEFE ADJUSTMENT DEFERRED CREDIT INVENTORY ADJMT 252.10 0.00 .65,083.00-301,354.76-252.20 252.30 0.00 252.40 253.00 0.00 253.10 OTHER DEFERRED CREDITS, 0.00 364.00 POLES, TOWERS AND FIXTURES 24,567,655.29 365.00 OVERHEAD CONDUCTORS AND DEVICES 24, 115, 105, 61 0.00 307,821.20 6,660,183.33 10,381,941.72 365 10 O C R'S AT SUBSTATION UNDERGROUND CONDUIT 366.00 UNDERGROUND CONDUCTORS / DEVICES 3.67.00 368'.00 LINE TRANSFORMERS SERVICES 369.00 11,166,134.49 4,226,007.27 0,00 2,476,615.29 370.00 METERS 370.10 MIN-MAX-AMP METERS @ SUBSTATION. 371,00 INSTALLATION ON CONS PREMISES STREET LIGHTS AND SIGNAL SYSTEM LAND AND LAND RIGHTS (NEW OFFICE) 373:00 67,096.05 389.00 20,010.19 LAND AND LAND RIGHTS 389.10 2,075.00 390.00 STRUCTURES AND IMPROVEMENTS 1,346,220.56 9,820.04 532,080.97 390.10 STRUCTURE AND IMPROVEMENTS-LEASE 391.00 OFFICE FURNITURE AND FIXTURES 1,606,236.38 392.00 TRANSPORTATION EQUIPMENT 5,020.97, 25,180.67 393:00 STORES EQUIPMENT TOOLS, SHOP AND GARAGE EQUIPMENT 394.00 LABORATORY EQUIPMENT POWER OPERATED EQUIPMENT 101,744.18 143,325.72 0.00 395:00 396.00 396.10 UNDERGROUND EQUIPMENT 261;026.60 397.00 COMMUNICATIONS EQUIPMENT 398.00 MISCELLANEOUS EQUIPMENT 48,485,13 403.60 DEPR. EXPENSE-DISTRIBUTION PLANT 2,548,657.99 403.70. DEPR. EXPENSE - GENERAL PLANT 68,854.37 407.00. AMORTIZATION OF PROPERTY LOSSES 0.00 TAXES - STATE UNEMPLOYMENT TAXES - STATE ASSESSMENT 408.40 0.00 408-50 53.103.58 408.60 TAXES - HEALTH CARE / PCOR 0.00

PAGE 6 08:01 AM Pg 6 of 7

Witness: Debra Martin Case No. 2016-00434

ACCOUNT	DESCRIPTION	AMOUNT
415.00	REVENUE FROM MERCHANDISING	0 €00
416.00	COST: AND EXP. FROM MERCHANDISING: MANAGEMENT/CONSULTING SERVICES	0 00
416.00 417.00 418.10 418.20	MANAGEMENT/CONSULTING SERVICES	300₫00∸
418.10	EQUITY EARNINGS-SUBSIDIARY - SES	35,101.41~
418.20	EQUITY EARNINGS-SUBSID ENVISION	0.00
419.00	INVESTMENT AND DIVIDEND INCOME	39,458 65~
421.00	NON-OPERATING MARGIN - OTHER	0.00
421.10	GAIN: ON DISPOSITION OF PROPERTY	18,574,00-
421.20 423.00	LOSS ON DISPOSITION OF PROPERTY	13,380.85
423.00	G AND T CAPITAL CREDITS	1,810,069.00-
424.00	OTHER CAPITAL CR / PAT DIVIDENDS	62,300:20-
426:10	MANAGEMENT/CONSULTING SERVICES EQUITY EARNINGS-SUBSID ENVISION INVESTMENT AND DIVIDEND INCOME NON-OPERATING MARGIN - OTHER GAIN ON DISPOSITION OF PROPERTY LOSS ON DISPOSITION OF PROPERTY G AND T CAPITAL CREDITS OTHER CAPITAL CREDITS OTHER CAPITAL CREDITS CIVIC, POLITICAL / RELATED ACTIVES INTEREST ON REA CONSTRUCTION LN INTEREST ON FFE CONSTRUCTION LN INTEREST EXP. CONSUMER DEPOSITS SHORT TERM INTEREST - CFC RESIDENTIAL SALES-RESIDENTIAL RESIDENTIAL SALES-OF CORRECTION RESIDENTIAL SALES-OF CEASONAL	5, 192.93
426.40 427.10	CIVIC, POLITICAL //RELATED ACTVTS	1,675.94
427.10	INTEREST ON REA CONSTRUCTION LN	560,089.81
427.20	INTEREST ON CFC CONSTRUCTION IN	244,665.73
427.20 427.30	INTEREST ON FFB CONSTRUCTION LN	667,213.39
430.00	INTOON DEBT TO ASSOC ORGANIZATING	0.00,
431.10	INTEREST EXP. CONSUMER DEPOSITS	3,963.91
431.30	SHORT TERM INTEREST - CFC	,11,596.68
440.10	RESIDENTIAL SALES-RESIDENTIAL	23,595,200.63-
440.11	RESIDENTIAL SALES-07 CORRECTION.	0.00
440.20	'RESIDENTIAL SALES - SEASONAL	"33,505:38 - "
431.10 431.30 440.10 440.11 440.20 442.10	COMMERCIAL / INDUSTRIAL SALES-SM	667, 213,339 0.00 3,963,91 11,596,68 23,595,200,63- 0.00 33,505,38- 7,770,390,94-
442.11	COMMERCIAL IND-SM-07 CORRECTION	0.00
442.20	RESIDENTIAL SALES-07 CORRECTION. RESIDENTIAL SALES- SEASONAL. COMMERCIAL / INDUSTRIAL SALES-SM. COMMERCIAL-IND-SM-07 CORRECTION. COMMERCIAL-IND-LG-07 CORRECTION. PUBLIC STREET / HIGHWAY LIGHTING. PUBLIC ST-HWY-LIGHT-07 CORRECTION. FORFEITED DISCOUNTS. RENT FROM ELECTRIC PROPERTY. OTHER ELECTRIC REVENUE. PURCHASE POWER. OPERATION, SUPERVISION AND ENGR.	11,284,625,72-
442.21	COMMERICAL-IND-LG-07 CORRECTION	0.00
444.00	PUBLIC STREET / HIGHWAY LIGHTING	49,298.28-
444.10	PUBLIC ST-HWY LIGHT-07 CORRECTIN	0∨00
450.00	FORFEITED DISCOUNTS	356,988.28-
454.00	RENT FROM ELECTRIC PROPERTY	310,220.10-
456.00	OTHER ELECTRIC, REVENUE	40,586,90
555.00	PURCHASE POWER	32,780,788.00
580.00	OPERATION, SUPERVISION AND ENGR.	73,513,73
583.00	OVERHEAD LINE EXPENSE	621,507.81
584.00	OPERATION, SUPERVISION AND ENGR. OVERHEAD LINE EXPENSE. UNDERGROUND LINE EXPENSE.	18,650.37
585.00	STREET LIGHTING VISIGNAL EXPENSE	900.21
586 00	METER EXPENSE:	225, 453, 12
586.10	METER TESTING	. \$27,539%31
586.20 586.30	METERS CHANGED FOR TESTING	348738
	METER RECORD REPTING (D'GRAMAM).	170,436,63
587.00 588.00	WICCRITANCONC DIGRETHMION BUD.	179,808.10
	MAINTENANCE CURPOUTETON (PMCD'	401,334607 777,760,71
590.00 593.00	RENT FROM ELECTRIC PROPERTY OTHER ELECTRIC REVENUE PURCHASE POWER OPERATION, SUPERVISION AND ENGR. OVERHEAD LINE EXPENSE UNDERGROUND LINE EXPENSE STREET LICHTING / SIGNAL EXPENSE METER EXPENSE METER TESTING METER RECORD KEEPING (D. GRAHAM) CONSUMER INSTALLATION EXPENSE MISCELLANEOUS DISTRIBUTION EXP. MAINTENANCE OF, OVERHEAD LINES MAINTENANCE - STANDBY TIME PATROLLING PLANNED O.C.R. MAINTENANCE - PLANNED RIGHT OF WAY - PLANNED RIGHT OF WAY - PLANNED	47,70057E
593.00	MAINTENANCE: — STANDRY, TIME	57 774 06
	PATROLLING PINNED	0 00 6 0 0 0 0
593.10 593.20	O C R MAINTENANCE - OLANNED	165 318 19
593.30	PICHT OF WAY - PLANNED	100,010.10
593.35	RIGHT OF WAY - SPRAYING	130 365 34
ال له دو الوال بي	MICHIE OF MAY " DIMITHO	(150) 705/24

Witness: Debra Martin Case No. 2016-00434

SUMMARIZED ACCOUNT TRIAL BALANCE FROM (08/15 TO 07/16

PAGE 7 7 Pg 7 of 7

ACCOUNT	DESCRIPTION,	*AMOUNT
593.40	AIR PATROL	17,670.00
593.50	TREATMENT OF POLES	0.00
593.60	FUSE MAINTENANCE 'SHELBY LABOR'	
594.00	MAINTENANCE OF UNDERGROUND LINES	189,088,16
595.00	MAINTENANCE OF LINE TRANSFORMERS	1,794:98-
597.00	FUSE MAINTENANCE SHELBY LABOR MAINTENANCE OF UNDERGROUND LINES MAINTENANCE OF LINE TRANSFORMERS MAINTENANCE OF METERS!	10,533,10
598.00	MAINTENANCE OF MISC. DIST. PLANT	117,699.09
599.99	CLEARING ACCOUNT FOR BALANCING.	0 : 00a
77.77	CA/GA INTEGRATION DEFAULT	0.00
901.00 902.00	SUPERVISION	117,395.94
902.00	METER READING EXPENSE	179,241.57
903.00	CONSUMER RECORDS // COLLECT: EXP.	316,215.69
904.00	UNCOLLECTIBLE ACCOUNTS	102,825,35-
907:00	SUPERVISION	33,244.10
908.00	CUSTOMER ASSISTANCE EXPENSE	81,627:02
909.00	CUSTOMER ASSISTANCE EXPENSES SINFORMATIONAL EP MISCELLANEOUS CUSTOMER SERVEXPE	62,926:01
,910.00	MISCELLANEOUS CUSTOMER SERV: EXP.	250,407.05
912.00	DEMONSTRATING / SELLING EXPENSE:	11,891.44-
920,00	ADMINISTRATIVE / GENERAL SALARY	62,926,01 250,407,05 11,891,44- 325,700,68 34,489,12
921.00	OFFICE SUPPLIES AND EXPENSES	34,489.12
921.10	OFFICE SUPPLIES / EXP CLEARING	00.00
923.00	OFFICE SUPPLIES AND EXPENSES OFFICE SUPPLIES / EXP CLEARING OUTSIDE SERVICES EMPLOYED INJURIES AND DAMAGES EMPLOYEE PENSIONS / BENEFIT CLR REGULATORY COMMISSION EXPENSES MISCELLANEOUS GENERAL EXPENSE MISCELLANEOUS GENERAL EXPENSE MISCELLANEOUS GENERAL EXPENSE	77;739.19
925.00	INJURIES AND DAMAGES	0.00
926.10	EMPLOYEE PENSIONS: / BENEFIT CLR	-0.00
928,00	REGULATORY COMMISSION EXPENSES	0.00
930.20	MISCELLANEOUS GENERAL EXPENSE.	198,806.75
930.21	MISC:GENERAL EXP-DUES/MAGAZINE	154,972.48
930.22	GPRESIDENTACEO MISC, GENERAL EXP	100.92
930.30	DIRECTORS FEES AND EXPENSES	106,611.43
931.00	RENTS	6,300.00
935.10	MAIN OF STRUCTURES */ IMPROVMTS:	16,501,73
935.20		16,644.66
935 (30)	MAIN.OF COMMUNICATIONS EQUIPMENT	16,956.57
935.40	MAIN. OF GENERAL PROPERTY	32,299.14
999.00	*PAYROLL EST: HRS. CLEARING ACCT:	16,956,57 32,299,14 0,00
	ACCOUNTS OOO TO 399 99	1,387,712,43
3	ACCOUNTS: 400100 TO 999:99	1,387,712.43-

Exhi Page 1 Witness: James Adkins

Shelby Energy Cooperative Case No. 2016 - 00434 Comparative Capital Structure (Excluding JDIC) For the Periods as Shown "000" Omitted

		2005		2006		2007		2008		2009		2010	
Line		10th Y	ear	9th Year		8th Year		7th Year		6th Year		5th Year	
No.	Type of Capital	Amount	Ratio	Amount	Ratio	Amount	Ratio	Amount	Ratio	Amount	Ratio	Amount	Ratio
1	Long Term Debt	.28,984	53%	34,357	58%	34,142	57 <u>%</u>	35,080	58%	34,986	57%	42,610	61%
2	Short Term Debt	1,286	2%	0	0%	0_	0%	0	0%	0	0%	0	0%
3	Memberships	0	0%	0	0%	0_	0%	0	0%	0	0%	0	0%
4	Patronage Capital	24,295	45%	24,928	42%	25,323	43%	25,133	42%	26,650	43%	27,507	39%
_ 5	Other (Itemize by type)	_					<u> </u>						<u> </u>
6	Total Capitalization	54,565	100%	59,285	100%	59,465	100%	60,213	100%	61,636	100%	70,117	100%

<u> </u>	_														
 	•	2011		2012		2013	2013		2014			Latest Quarter		Average	
Line	e 4th Year		3rd Ye	ear	2nd Ye	ear	r 1st Year_		Test year		July 31,	2016	Test Y	ear	
No.	Type of Capital	Amount	Ratio	Amount	Ratio	Amount	Ratio	Amount	Ratio	Amount	Ratio	Amount	Ratio	Amount	Ratio
1	Long Term Debt	41,281	57%	43,025	55%	46,501	56%	46,930_	53%	51,861	56%	51,127	56%	50,570	56%
2	Short Term Debt	1,181	2%	3,287	4%	943	1%	2,934	3%	0	0%	0	0%	0	0%
3	Memberships	0	0%	Ő	0%	0	0%	0_	0%	. 0	0%	0	0%	0	0%
4	Patronage Capital	30,081	41%	32,287	41%	35,475	43%	38,526	44%	40,482	44%	40,536	44%	40,088	44%
5	Other (Itemize by type)														
6	Total Capitalization	72,543	100%	78,599	100%	82,919	100%	88,390	100%	92,343	100%	91,662	100%	90,659	100%

Shelby Energy Cooperative
Case No. 2016 - 00434
Calculation of Average Test Period Capital Structure
12 months ended July 31, 2016

Line <u>No.</u>	Item <u>(a)</u>	Total Capital (b)	Long-Term Debt (c)	Short-Term Debt (d)	Memberships (e)	Common Stock	Patronage Capital (g)	Total Common Equity (<u>h)</u>
1	Balance Beginning of Test year	86,661	47,357		-		39,304	
2	1st month	86,495	47,205		-		39,290	
3	2nd month	86,310	46,980		-		39,330	
4	3rd month	91,052	52,235		-		38,817	
5	4th month	90,755	52,076		-		38,679	
6	5th month	92,343	51,861		-		40,482	
7	6th month	92,366	51,813		· -		40,553	
8	7th month	92,493	51,672		-		40,821	
9	8th month	92,586	51,438		-		41,148	
10	9th month	92,513	51,398		-		41,115	
11	10th month	92,046	51,257		-		40,789	
12	11th month	91,573	51,066		-		40,507	
13	12th month	91,368	51,057		-	i	40,311	
14	Total (Line 1 through Line 13)	1,178,561	657,415 [.]	-	-	-	521,146	-
15	Average balance (Line 14/13)	90,659	50,570	-	-	-	40,088	-
16	Average capitalization ratios	100%	56%	0%	0%	0%	44%	0%
17	End of period capitalization ratios	100%	56%	0%	0%	0%	44%	0%

Witness: Debra Martin

Shelby Energy Cooperative

Shelby Energy Cooperative Case No. 2016-00434

July 31, 2016

Payroll Adjustment

To reflect the increase granted by the Board of Directors, the step increases granted and promotions during the year. To give recognition to employees terminated and employees hired during the test year. Overtime pay is calculated at 1-1/2 times regular pay rate for hours worked in excess of 8 hours per day.

Temporary employees are used for certain busy times of the month, or when an employee has scheduled vacation time off. This is expected to continue into the future.

Wage and salary increases are as follows:

4	c	١
_	c	١

19		<u>Increase</u>				
20		<u>Union</u>	Non-Union			
21	2016	2.47%	3.82%			
22	2015	2.13%	3.69%			
23	2014	2.04%	2.73%			
24	2013	3.00%	3.64%			
25	2012	2.64%	3.63%			

The amount of increase was allocated based on the actual test year.

29	Projected wages		\$ 2,845,305
30		;	
31	Actual wages for test year		\$ 2,876,791
32		*	
33	Adjustment		\$ (31,486)

The allocation is on the following page:

Shelby Energy Cooperative Case No. 2016-00434

2 3

7	, mocution	or mercase in payron.			
5			Labor		
6			<u>Distribution</u>	<u>Percent</u>	<u>Allocation</u>
7					
8	107.20	Construction work in progress	719,972	25.0%	(7,880)
9	108.80	Retirement work in progress	228,002	7.9%	(2,495)
10	143.00	Receivable from others	9,168	0.3%	(100)
11	163.00	Stores	61,223	2.1%	(670)
12	184.00	Transportation	0	0.0%	0
13	242.52	Employee sick leave/vacation	141,345	4.9%	(1,547)
. 14	580.00	Operations	46,156		
1 5	583.00	Overhead line	59,658		
16	584.00	Underground	0		
17	586.00	Meter	115,233		
18	587.00	Installations	7,682		
19	588.00	Miscellaneous distribution	156,393	13.4%	(4,215)
20	590.00	Maintenance	10,212		
21	593.00	Overhead line	361,827		
22	594.00	Underground	106,177		
[^] 23	595.00	Transformers	848		
24	597.00	Street lights	6,556		
25	598.00	Miscellaneous maintenance	69,869	19.3%	(6,080)
26	901.00	Supervision	75,148		
27	902.00	Meter reading	73,441		
28	903.00	Consumer records	84,509		
29	904.00	Consumer records	0	8.1%	(2,551)
30	907.00	Supervision, Customer service	19,338		
31	908.00	Consumer accounting	87,678		
32	909.00	Consumer information	28,086		
33	910.00	Misc customer information	153,686	10.0%	(3,161)
34	912.00	Customer demonstration	9,089	0.3%	(99)
35	920.00	Administrative	194,004		
36	926.00	Employee benefits	21,593		
37	930.00	Miscellaneous	26,628		
38	935.00	Maintenance general plant	<u>3,270</u>	<u>8.5%</u>	<u>(2,687)</u>
39					
40		Total	<u>2,876,791</u>	<u>100.0%</u>	(31,485)
41					

Shelby Energy Cooperative Employee Earnings and Hours July 31, 2016

					<u> </u>	A	ctual Test	Year Wage	es		Wage		N	ormalized	Test Year W	ages	
Employee		Hours Worke	ed Test Yea	ar			Excess	Salary	Standby		Rate			Excess	Salary	Standby	Normalized
Number	Regular	Overtime	Vac Pay	Total	Regular	Overtime	Vac Pay	Overtime	Pay	Total	1-Nov-15	Regular	Overtime	Vac Pay	Overtime	Pay	Total
Salaried E																	
601	2,080.00			2,080.00													
702	2,080.00		40.00	2,120.00													_
706	2,080.00		40.00	2,120.00													
801	2,080.00			2,080.00													
1304	2,080.00		40.00	2,120.00								_					3
1307	2,080.00		40.00	2,120.00													
1316	1,670.75			1,670.75													
2314	2,080.00			2,080.00													
Subtotal	16,230.75	0.00	160.00	16,390.75	656,977	0	7,520	2,940	25,080	692,517		676,001	0	7,520	2,940	25,080	711,541
Hourly Em	plovees:																
208	2,080.00	18.00	40.00	2,138.00													
210	2,008.00		8.00	2,344.00													
301	2,080.00			2,084.25										_			
302	2,080.00		40.00	2,502.25													
304	2,080.00			2,085.50													
306	2,080.00			2,437.25													
310	2,080.00			2,095.25													
403	2,080.00			2,084.75													
501	2,080.00		40.00	2,289.50													
503	2,080.00			2,406.25													
705	1,828.25	34.25		1,862.50													
709	2,080.00	9.50		2,089.50													
710	2,080.00	5.00		2,085.00													
1101	2,080.00	9.50		2,089.50													
1303	2,080.00)		2,080.00													
1306	2,080.00)	40.00	2,120.00													
1308	1,919.00	4.50		1,923.50													
1310	2,080.00	336.00		2,416.00										-			
1311	2,080.00			2,093.75													
1313	2,080.00			2,080.00													
1314	1,920.00			1,920.00													
1315	2,072.00			2,081.50													
1317	1,037.00			1,288.25													
1403	2,080.00			2,440.00													
1701	2,080.00			2,120.00													
1801	2,080.00			2,376.00													
1902	2,080.00			2,432.25													
1911	2,072.50	121.00		2,193.50													- 1

Shelby Energy Cooperative Employee Earnings and Hours July 31, 2016

					Actual Test Year Wages					Wage		N	ormalized '	Fest Year W	ages		
Employee	I	Iours Work	d Test Ye	ar			Excess	Salary	Stanby		Rate			Excess	Salary	Stanby	Normalized
Number	Regular	Overtime	Vac Pay	Total	Regular	Overtime	Vac Pay	Overtime	Pay	Total	1-Nov-15	Regular	Overtime	Vac Pay	Overtime	Pay	Total
															· ·		
1912	2,080.00	402.50		2,482.50													
2306	2,040.00	317.50		2,357.50													
2309	2,080.00	313.25		2,393.25													
2 312	1,927.00	154.75		2,081.75													
2315	2,063.00	352.00		2,415.00													
Subtotal	66,726.75	4,993.50	168.00	71,888.25	1,814,183	242,676	4,919	127	6,625	2,068,530		1,828,363	243,669	4,919	127	6,625	2,083,703
Summer and	d Part Time	Employees	:														
708	288.00	0.50		288.50		-				_		_					
1318	627.00	3.50		630.50		Ī							畐			•	
1319	104.00	3.00		107.00		=						=	=				
1802	327.00			327.00		_							7				
2316	344.00			344.00													
	2												-				
Subtotal	1,690.00	7.00	0.00	1,697.00	27,247	161	0	0	0	27,408		49,900	161	0	0	0	50,061
Madinasa																	
Retirees:	1 050 00			1 050 00				_									•
1305	1,850.00			1,850.00													0
Subtotal	1,850.00	0.00	0.00	1,850.00		1	I					0	0	0	0	0	0
Total	86,497.50	5,000,50	328.00	91,826.00	2,581,496	242,837	12,440	. 3,716	36,303	2,876,791		2,554,264	243,830	12,440	3,067	31,705	2,845,305

Witness: Debra Martin

Shelby Energy Cooperative Employee Earnings and Hours July 31, 2016

Employee	Wage	Wage		Wage		Date of	
Number	Rate	Rate	Percent	Rate	Percent	last	
	11/1/13	11/1/14	<u>Increase</u>	11/1/15	<u>Increase</u>	<u>Increase</u>	Reason for increase
Salaried Emp	loyees:						
601			7.1%		3.0%	11/1/2015	Additional responsibilities
702			3.0%		2.5%	11/1/2015	
706			3.5%		3.0%	11/1/2015	
801			3.5%		2.5%	11/1/2015	
1304			3.0%		2.0%	11/1/2015	
1307			3.0%		6.5%	11/1/2015	Performance evaluation
1316	-		0.0%		1.5%	11/1/2015	New employee
2314			10.0%		6.0%	11/1/2015	Additional responsibilities
Subtotal							

Hourly Employees:

208		2.3%		2.5%	11/1/2015	
210		2.3%		2.5%	11/1/2015	
301		3.0%	-	3.0%	11/1/2015	
302		2.1%		2.3%	11/1/2015	
304		3.0%		2.5%	11/1/2015	
306		2.3%		2.5%	11/1/2015	
310		3.5%		2.5%	11/1/2015	
403		3.5%		2.5%	11/1/2015	
501		3.0%		2.5%	11/1/2015	
503		2.3%		2.5%	11/1/2015	
705		3.0%		2.5%	11/1/2015	
709		5.0%		3.0%	11/1/2015	
710		3.0%		5.6%	11/1/2015	Promotion
1101		3.0%		3.0%	11/1/2015	
1303		5.0%		3.2%	11/1/2015	
1306		3.0%		2.5%	11/1/2015	
1308		3.0%		2.5%	11/1/2015	
	<u>-</u>					

Witness: Debra Martin

Shelby Energy Cooperative

Employee Earnings and Hours

July 31, 2016

1305

Employee	Wage	Wage		Wage		Date of	
Number	Rate	Rate	Percent	Rate	Percent	last	
114111501	11/1/13	11/1/14	Increase	11/1/15	Increase	Increase	Reason for increase
1310			2.3%			11/1/2015	TERROOT TOT ITTOTALS
1311			2.6%		3.0%	11/1/2015	
1313	-		0.0%			11/1/2015 H	Promotion
1314			3.0%		2.5%	11/1/2015	
1315	-		0.0%		1.1%	11/1/2015	
1317	-		0.0%		0.0%	11/1/2015	
1403			2.2%		2.4%	11/1/2015	
1701			4.8%		10.0%	11/1/2015	Step Increase
1801			2.2%		2.4%	11/1/2015	•
1902			6.1%		2.3%	11/1/2015	
1911			9.8%		2.5%	11/1/2015	
1912			2.3%		2.5%	11/1/2015	
2306			1.5%		2.4%	11/1/2015	
2309			2.3%		2.5%	11/1/2015	•
2312			2.3%		2.5%	11/1/2015	
2315			7.6%		2.5%	11/1/2015	
Subtotal							·
Summer and	Part Time	Employees	:				
708			3.0%		3.0%	11/1/2015	
1318			0.0%		0.0%	11/1/2015	
1319			0.0%		0.0%	11/1/2015	
1802			1.5%		3.0%	11/1/2015	
2316			0.0%		0.0%	11/1/2015	
Subtotal							
Retirees:							
					_		

7.6%

3.0% 11/1/2015

Exhibit 1 Pg 7 of 10

Shelby Energy Cooperative Witness: Debra Martin Case No. 2016-00434 **Employee Information** July 31, 2016 The following is a list of employees added during the test year, and the employees that were replaced, or reason for hiring the employees. Employee <u>Hired</u> Reason New hire for new position. New hire for previous vacancy. The following is a list of employees terminated, and the date. **Employee** Month <u>Number</u> **Terminated** May 2016

1					rg o oi
2					
3		•			Debra Martin
4		elby Energy (_	;	
5	(Case No. 201	6-00434		
6	Compe	ensation of Exe		ers	
7		July 31, 2	016		
8					
9 -		<u>Test Year</u>	<u>2015</u>	<u>2014</u>	<u>2013</u>
10	Chief Fue autim Office CFO				
11 . 12	Chief Executive Officer - CEO Percent Increase	6.5%	3.0%	3.0%	2.00/
13	reitent nicrease	0.5%	5.0%	5.0%	3.0%
14	VP, Operations/Engineering				
15	Percent Increase	3.0%	3.5%	3.0%	3.0%
16	, c. 50, ,	5.575	0.570	3.070	3.075
17	Mgr, Accounting & Finance				
18	Percent Increase	2.5%	3.5%	3.0%	4.0%
19					
20	Mgr, Member Services				
21	Percent Increase	6.0%	10.0%	9.0%	10.8%
22					
23	Mgr, Billing & Customer Service			H. 004	
. 24	Percent Increase	3.0%	3.0%	7.0%	NA
25					
26					
27					
28					
29 30					
31				•	
32					
33					
34					

Witness: Debra Martin

Shelby Energy Cooperative Case No. 2016-00434 Duties and Responsibilities of Officers

President & CEO It is the responsibility of the President & General Manager to report directly to the Board of Directors in implementing the Board policies and directives.

VP, Operations/Engineering Collaborates with Construction and Maintenance Supervisors, and contractors, on a daily basis for operational needs. Prepares and presents the President & General Manager an annual capital budget. Plans and organizes to serve members with efficient work. Promotes fast, dependable electric service to the members and maintain power quality. Maintains a knowledge of local and national laws and regulations governing the operations of Shelby. Reports directly to the President & CEO.

Manager, Accounting and Finance Coordinates all audit efforts by various agencies. Maintains the financial status of Shelby by developing budgets and financial statements. Collaborates with supervisors to fill any vacant positions. Assists and advises other departments as requested in the preparation of departmental budgets. Maintains all information related to accounting, as needed. Develops short term cash investments and long term cash requirements. Assists in the development of information necessary for filing loan applications. Reviews the financial information to ensure compliance with regulatory agencies. Ensures that taxes are properly prepared and filed on a timely basis. Maintains knowledge of laws and regulations governing the administration of Shelby. Directs in the preparation of daily cash transactions. Reports directly to the President & CEO.

Manager, Member Services Plans and organizes to serve member/owners with efficient work. Works with demand-side management, conservation and energy efficiency programs for consumers. Investigates member concerns that have not been satisfied by other employees. Encourages in economic development in the region. Maintains knowledge of laws and regulations governing the operations of Shelby. Participates in community events and programs. Reports directly to the President & CEO.

Manager, Billing and Customer Service Direct all consumer accounting activities. Direct the preparation of member bills, application of rate schedules, fuel cost factors, environmental surcharge percentage, discounts, penalties, payments and balancing of associated accounts. Manage meter reading functions, ensuring that meters are read accurately and in a timely manner and data from the meter reports are properly integrated with the billing system. Assure the member records are accurate and apply proper tariffs, tax rates, and other applicable factors related to consistent and correct revenue generation.

Reports directly to the President & CEO.

Shelby Energy Cooperative Case No. 2016-00434

Witness: Jim Adkins

Analysis of Salaries and Wages For the calendar years 2013 through 2015 and the Test Year

			T	welve Month	hs Ended			Test ye	ear
		2013		2014		2015	;	2016	5
Line	Item	Amount	%	Amount	%	Amount	%	Amount	%
No	(a)	(f)	(g)	(h)	(i)	(j)	(k)	(1)	(m)
1	Wages charged to expense:								
2	Distribution expense	757	1%	764	1%	870	14%	940	89
3	Customer accounts expense	162	-2%	187	15%	197	5%	233	189
4	Customer service and and information	225	24%	237	5%	272	15%	289	69
5	Sales expense	14	250%	15	7%	10	-33%	9	-109
6	Administrative and general expenses:								
	(a) Administrative and general	168	7%	174	4%	225	29%	194	-149
	(b) Office supplies and expense	5	-17%						
	(c) Outside services employed								
	(d) Property insurance								
	(e) Injuries and damages								
	(f) Employees hospitalization and benefit	22	-27%	15	-32%	24	60%	22	-89
	(g) Retirement and security								
	(h) Miscellaneous general	54	13%	57	6%	32	-44%	27	-169
	(i) Maintenance of general plant	8	-20%	7	-13%	2	-71%	3	509
	,,,								
7	Total administrative and general	257	2%	253	-3%	283	12%	246	-39
	expenses L6(a) to L6(i)								
8	Charged to clearing and others	204	15%	218	7%	211	-3%	212	09
9	Total salaries and wages charged to expens	se							
	and other L2 to L6 + L7 + L8	1,619	6%	1,674	3%	1,843	10%	1,929	59
				1 2 4 6 7 2 2 1 1 1 1					
10	Wages capitalized	968	3%	1,005	4%	959	-5%	948	-19
11	Total salaries and wages	2,587	5%	2,679	4%	2,802	5%	2,877	39
30.00		- Carried Co.		2000		Market States In			
12	Ratio of salaries and wages charged								
	to expense to total wages L9 / L11	63%		62%		66%		67%	
13	Ratio of salaries and wages capitalized								
	to total wages L10 / L11	37%		38%		34%		33%	
14	Overtime wages	234	-1%	263	12%	249	-5%	243	-29

Witness: James Adkins 1

Shelby Energy Cooperative Case No. 2016-00434 **Payroll Taxes**

4 5 6

7

2

3

The employer's portion of FICA and Medicare rates remain the same for 2016 as they were for 2015. The FICA rate is 6.2% and Medicare is 1.45%. The wage limit increased to \$118,500 in 2016 and was \$117,000 in 2015 for FICA; all wages are subject to Medicare. 8 .

9 10

Federal unemployment rates are 0.80% for the first \$7,000 of wages and state unemployment rate is 2.01% for the first \$10,200 of wages.

11

12				
13	Proposed	FICA amounts		
14	FICA		175,345	4
15	Medicar	re	41,565	
16			216,910	
17	Proposed	FUTA	5,628	
18	Proposed	SUTA	9,050	231,588
19				
20	Test year a	amount		
21	FICA and	d Medicare	221,625	
22	Test year f	FUTA	3,910	
23	Test year S	SUTA	9,313	234,848
24				_
2 5	Increase			(3,260)
26			. –	
27	Adjustme	nt:	<u>Percent</u>	<u>Amount</u>
28				
29	107	Capitalized	32.71%	(1,067)
30	163 - 416	Clearing and others	8.04%	(262)
31	580	Operations	13.29%	(433)
32	590	Maintenance	19.17%	(625)
33	901	Consumer accounts	8.04%	(262)
34	908	Customer service	9.96%	(325)
35	912	Sales	0.31%	(10)
36	920	Administrative and general	8.47%	(276)
37				
38			100.00%	(\$3,260)
39				_
40	State uner	nployment (SUTA) wage rates are as fo	llows:	
41				
42			2016	2.01%

41		
42	2016	2.01%
43	2015	2.02%
44 ·	2014	1.80%
45	2013	1.80%
46	2012	1.80%

Shelby Energy Witness: James Adkins

Cooperative

Case No. 2016-00434

Payroll Tax Adjustment Social Security Wages Medicare Wages Federal Unemployment State Unemployment Up To (a) Employee Normalized Up to Up to \$118,500 6.20% All Wages 1.45% \$7,000 1.80% \$10,200 2.010% Number Wages Salaried Employees: 7,000 10,200 601 126 205 7,000 10,200 205 702 126 706 7,000 126 10,200 205 205 801 7,000 126 10,200 10,200 1304 7,000 126 205 1307 7,000 10,200 205 126 7,000 10,200 205 1316 126 2314 7,000 205 10,200 126 Subtotal Salary 711,541 676,281 41,929 711,541 10,317 1,008 81,600 1,640 56,000 Hourly Employees: 10,200 208 7,000 126 205 7,000 10,200 205 210 126 301 7,000 126 10,200 205 302 7,000 126 10,200 205 304 7,000 126 205 10,200 306 7,000 126 10,200 205 310 7,000 10,200 205 126 403 7,000 126 10,200 205 501 7,000 126 10,200 205 7,000 10,200 503 126 205 7,000 10,200 705 126 205 709 7,000 126 10,200 205 710 7,000 10,200 205 126 1101 7,000 126 10,200 205 1303 7,000 126 10,200 205 7,000 126 205 1306 10,200 1308 7,000 126 205 10,200 1310 7,000 126 10,200 205 1311 7,000 126 10,200 205

Shelby Energy Cooperative

Case No. 2016-00434

		ase No. 201 Payroll Tax A							
	ĺ	Social Secur		Medicare	Wages	Federal Une	mployment	State Unen	nplovment
Employee	Normalized	Up To	@			Up to		Up to	
<u>Number</u>	Wages	\$118,500	6.20%	All Wages	1.45%	\$7,000	1.80%	\$10,200	2.010%
			<u>. </u>			<u> </u>			 _
1313						7,000	126	10,200	205
1314						7,000	126	10,200	205
1315						7,000	126	10,200	205
1317						7,000	126	10,200	205
1403						7,000	126	10,200	205
1701						7,000	126	10,200	205
1801						7,000	126	10,200	205
1902						7,000	126	10,200	205
1911						7,000	126	10,200	205
1912						7,000	126	10,200	205
2306						7,000	126	10,200	205
2309						7,000	126	10,200	205
2312						7,000	126	10,200	205
2315						7,000	126	10,200	205
Subtotal hou	rly 2,083,703	2,083,703	129,190	2,083,703	30,214	231,000	4,158	336,600	6,766
Summer and	d Part Time E	mployees:							
708									
1318						7,000	126	10,200	205
1319									
1802									
2316						7,000	126	10,200	205
Subtotal part	t-time 50,061	50,061	3,104	50,061	726	25,640	462	32,040	644
Retirees:									•
1305	0	0	0	0	0	0	0	0	0
Subtotal reti	ree 0	0	0	0	0	0	0	0	0 -
Total	2,845,305	2,810,045	174,223	2,845,305	41,257	312,640	5,628	450,240	9,050

1	
2	Shelby Energy Cooperative
3	Case No. 2016-00434
4	July 31, 2016
5	
6	<u>Depreciation Expense</u>
7	
8	Depreciation is computed on a composite basis. The ending plant balance is multiplied by
9	rates that are within RUS approved guidelines. Depreciation rates and procedures follow
10	RUS Builetin 183-1. A copy of the depreciation study is attached.
11	
12	Depreciation on transportation equipment is charged to a clearing account. Transportation
13	costs are then cleared to various accounts based on time used for each vehicle from the
14	daily time sheets of employees driving the vehicles.
15	· ·
16	Items fully-depreciated have been removed and identified on the far right column.
17	
18	
19	
20	
21	

1			ARA ARA			
2	Shelby Energy Coop	Witness: James Adkins				
3	Case No. 2016-00					
4	July 31, 2016					
5 .						
6						
7	Normalized depreciation accrual:					
8	Distribution plant	2,971,207				
9	General plant	218,799				
10	Less charged to clearing	(150,002)				
11			3,040,004			
12						
13	Test year depreciation accrual:					
14	Distribution plant	2,552,809				
15	General plant	213,686				
16	Less charged to clearing	(144,831)				
17		<u></u>	2,621,664			
18	Normalized depreciation adjustment	_	418,340			
19						
20						
21	Transportation clearing					
22	Normalized accrual		150,002			
23	Test year accrual		144,831_			
24		_	5,171			
25		_				
26	The allocation of the increase in depreciation on t	transportation eq	uipment is based			
27	actual test year transportation clearing.					
28						
29 รบ	<u>Account</u>	<u>%</u>	<u>Amount</u>			
31	Construction and retirement WIP	34%	\$1,781			
32	Others	1%	61			
33	Distribution - operations	15%	778			
34	Distribution - maintenance	27%	1,391			
35	Consumer accounts	7%	358			
36	Consumer service and information	6%	295			
37	Administrative and general	10%	507			
38	Total	100%	\$5,171			
20	•					

Shelby Energy Cooperative Case No. 2016-00434 July 31, 2016

4

1

2

3

5				•				
6	Account		Test Year	Existing	Test Year	Proposed	Normalized	Items Fully-
7	Number	Description	Balance	Rate	Expense	Rate	Expense	Depreciated
8		<u>=======</u>						
9		Distribution plant:						
10	364	Poles, towers & fixtures	24,567,655	3.00%	725,698	3.87%	950,768	;
11	365	Overhead conductors & device	24,115,106	3.00%	711,384	2.91%	701,750	
12	366	Underground conduit	307,821	3.00%	9,230	2.93%	9,019	
13	367	Underground conductor & dev	6,660,183	3.00%	193,403	5.10%	339,669	
14	368	Line transformers	10,381,942	3.00%	306,289	2.26%	234,632	
15	369	Services	11,166,134	3.00%	332,027	3.21%	358,433	
16	370	Meters	4,226,007	6.67%	200,836	6.67%	281 ,87 5	
17	371	Installations on customer prer	2,476,615	3.00%	71,930	3.73%	92,378	
18	373	Street lights	67,096	3.00%	2,013	4.00%	2,684	
19			83,968,559		2,552,809		2,971,207	
20			4				·	
21		General plant:						
22	389	Land	22,085		•			
23	390	Structures and improvements	1,356,041	3.00%	22,033	3.00%	22,139	618,075
24	391	Office furn and eqt	532,081	6.00%	33,293	6.00%	31,925	0.
25	392	Transportation	1,606,236	12.50%	138,510	12.50%	144,005	454,194
26	393	Stores	5,021	4.80%	0	4.80%	0	5,021
27	394	Tools, shop and garage	25,181	4.80%	610	4.80%	658	11,473
28	395	Laboratory	101,744	4.80%	2,387	4.80%	2,844	42,502
29	396	Power operated	143,326	13.50%	6,321	13.50%	5,997	98,903
30	397	Communications	261,027	6.50%	8,432	6.50%	9,731	111,313
31	398	Miscellaneous	48,485	4.80%	2,100	4.80%	1,500	17,229
32		<u> </u>	4,101,227		213,686		218,799	
33		Total electric plant	88,069,786		2,766,495	: <u>=</u>	3,190,007	
					·	-	•	

34 35 36

37

Items that are fully depreciated are removed from the ending balance to compute test year depreciation.

Shelby Energy Cooperative Changes in Plant Balances Case No. 2016-00434 July 31, 2016

4	
5	

1

2

3

•		··· / -	,			
5 6			Begin			End
7			<u>Balance</u>	<u>Additions</u>	<u>Retirements</u>	<u>Balance</u>
8						
9	364	Poles, towers & fixtures	23,812,202	1,170,742	415,289	24,567,655
10	365	Overhead conductors & devices	23,310,509	1,793,434	988,837	24,115,106
11	366	Underground conduit	307,519	302		307,821
12	367	Underground conductor & devices	6,233,339	492,941	66,097	6,660,183
13	368	Line transformers	10,037,306	418,660	74,024	10,381,942
14	369	Services	10,968,990	289,784	92,640	11,166,134
15	370	Meters	4,131,089	110,115	15,197	4,226,007
16	371	Installations on customer premises	2,318,703	307,654	149,742	2,476,615
17	373	· Street lights	67,096	0		67,096
18		Subtotal distribution plant	81,186,753	4,583,632	1,801,826	83,968,559
19						
20	389	Land	22,085	0		22,085
21	390	Structures and improvements	1,330,057	25,984		1,356,041
22	391	Office furn and eqt	541,308	8,120	17,347	532,081
23	392	Transportation	1,627,354	105,189	126,307	1,606,236
24	393	Stores	5,021	0		5,021
25	394	Tools, shop and garage	22,026	3,155		25,181
26	395	Laboratory	96,698	5,046		101,744
27	396.1	Power operated	143,326	0		143,326
28	397	Communication	217,478	43,549		261,027
29	398	Miscellaneous	45,053	3,432		48,485
30		Subtotal general plant	4,050,406	194,475	143,654	4,101,227
31		Total electric plant in service	85,237,159	4,778,107	1,945,480	88,069,786
32						

32

Exhit Page 5 of 6

Witness: James Adkins

She	elby Energy Cooperative
Change	s in Reserve for Depreciation
	Case No. 2016-00434
	July 31, 2016

5								
6		Begin		Original	Removal	Gain/Loss	Net	End
7		<u>Balance</u>	<u>Accrual</u>	Cost	Cost	<u>Salvage</u>	Charge	<u>Balance</u>
8								
9	Distribution plant	15,213,164	2,548,658	1,801,826	729,278	(12,190)	2,543,294	15,218,528
10								
11	Land							
12	Structures and improvements	963,114	22,033	0				985,147
13	Office furn and eqt	237,092	33,293	17,347		5,638		264,747
14	Transportation	1,071,818	138,510	126,307		125,729		1,084,599
15	Stores	5,021	0	0				5,021
16	Tools, shop and garage	16,335	610	0				16,945
17	Laboratory	73,431	2,387	0				75,818
18	Power operated	128,715	6,321	0				135,036
19	Communication	158,026	8,432	0				166,458
20	Miscellaneous	25,833	2,100	0				27,933
21	Subtotal general plant	2,679,385	213,686	143,654	0	131,367	0	2,761,704
22	Retirement WIP	66,908			103,304		103,304	170,212
23	Total accumulated depreciation_	17,825,641	2,762,344	1,945,480	625,974	119,177	2,439,990	17,810,020
24	_							

1	
2	
3	

Shelby Energy Cooperative
Case No. 2016-00434
Depreciation Guideline Curve
July 31, 2016

8			Accumulated		Ratio of Current
9		Distribution	Deprec		Distribution Plant
10	Year	Plant in	for	Reserve	to Distribution
11	<u>Ended</u>	<u>Service</u>	<u>Distribution</u>	<u>Ratio</u>	Plant 10 Years Prior
12					
13	2015	82,166,935	15,527,557	18.90%	1.60
14	2014	79,812,477	14,430,008	18.08%	1.65
15	2013	74,664,345	13,219,502	17.71%	1.64
16	2012	72,548,174	11,941,580	16.46%	1.70
17	2011	69,239,015	11,765,391	16.99%	1.73
18					
19					·
20	2005	51,243,615	6,339,269	12.37%	
21	2004	48,260,929	5,881,732	12.19%	
22	2003	45,529,279	5,214,347	11.45%	
23	2002	42,674,116	4,885,497	11.45%	
24	2001	40,064,377	4,876,602	12.17%	
25					

Exhit Pg 1 of 2 Witness: James Adkins

1.

Shelby Energy Cooperative
Case No. 2016-00434
Analysis of Other Operating Taxes
12 Months Ended
July 31, 2016

Line No.	<u>ltem</u> (a)	Charged Expense (b)	Charged to <u>Construction</u> (c)	Charged to Other <u>Accounts</u> (d)	Amounts <u>Accrued</u> (e)	Amount <u>Paid</u> (f)
1.	Kentucky Retail:					
	(a) State Income					
	(b) Franchise Fees					
	(c) Ad Valorem	\$ 788,376			\$ 788,376	\$ 788,376
	(d) Payroll (Employer's Portion	139,298	76,904	18,645	234,847	234,847
	(e) Other Taxes	 53,104			53,104	53,104
2.	Total Retail					
	(L1(a) through L1(e)	980,778	76,904	18,645	1,076,327	1,076,327
. 3.	Other Jurisdictions					
	Total Per Books (L2 and L3)	\$ 980,778	\$ 76,904	\$ 18,645	\$ 1,076,327	\$ 1,076,327

1	Shelby Ener		Witness: Jan	
2		2016-00434		
3 4	Property 18	ax Adjustment		
5				Increase
6	Payments:	<u>2015</u>	<u>2014</u>	(Decrease)
7				
8	Ky State Treas	10.00	10.00	0.00
9	Ky State Treas	248,765.43	241,283.87	7,481.56
10	KY State Treas - PSC	53,496.40	53,079.18	417.22
11	Shelby County	231,288.92	221,461.46	9,827.46
12	Henry County .	183,024.32	172,825.41	10,198.91
13	Trimble County	90,224.23	86,785.85	3,438.38
14	Carrol County	27,585.50	26,346.62	1,238.88
15	Oldham County	2,953.95	2,851.45	102.50
16	Spencer County	1,426.83	1,354.35	72.48
17	Owen County	382.83	374.91	7.92
18	Jefferson County	371.00	285.45	85.55
19	Anderson County	856.72	824.31	32.41
20	Franklin County	203.32	196.52	6.80
21	City of Shelbyville	355.75	362.79	(7.04)
22	Town of Milton	110.55	107.01	3.54
23	City of Campbellsburg	104.88	101.24	3.64
24	City of Simpsonville	7.39	7.92	(0.53)
25	City of Bedford	4.30	3.69	0.61
26		841,479.55	814,694.32	32,910.29
27				
28				
29				
30	Allocation of adjustment:	F.0.0	0.5 5.5	
31	Overhead line exp	583	26,565	
32	Meter exp Customer installation exp	586 587	1,247 1,182	
33 34	Miscellaneous distribution exp	. 588	1,182 1,570	
35	Consumer records	903	1,177	
36	Misc customer service	910	392	
37	Office supply and exp	921	776	
38		-		
39		=	32,909	1
40				

1 2		Page 1 of 4 Witness: James Adkins							
3		Withess, James Adkins							
4	Shelby Energy Cooperative								
5		2016-00434							
6	•	1, 2016							
_	July 5.	1, 2010							
7	Adjustment for Interes	est on Long Term Debt							
8 9	Adjustment for intere	est on roug term bent							
10	The adjustment for interest on long-term of	deht results in an increase of \$70,976							
11	The adjustment for interest of forig term of	destresults in an increase of 570,570.							
12	This adjustment has been calculated by mu	ultiplying the test year end debt amounts							
13	by the interest rates in effect at the end of								
14	,								
15	RUS loans	\$ 71,966							
16	FFB loans	657,816							
17	CFC loans	813,162							
18									
19	Total annualized interest	1,542,944							
20									
21	Test year interest expense	1,471,968							
22									
23	Adjustment	<u>\$ 70,976</u>							
24									
25									
26	During the test year Shelby refinanced cert	tain RUS loans with proceeds from							
27	CFC.								
28									
29 .									
30									
31		•							
32									

Exhibit 5 Page 2 of 4

1		Sh	Page 2 of 4 Witness: James Adkins					
2			Format 8a					
3		Schedul	Schedule 2					
4			July 31, 1	2016		SCH	edule 2	
5					Cost			
6	Type	Date	Date		Rate	Annualized	Test Year	
7	of	of	of	Outstanding	to	Cost	Interest	
8	Debt Issued	<u>Issue</u>	<u>Maturity</u>	<u>Amount</u>	<u>Maturity</u>	Col(d)x(g)	<u>Cost</u>	
9	(a)	(b)	(c)	(d)	(g)	(j)		
10								

6	Type	Date	Date		Rate	Annualized	Test Year
7	of	of	of	Outstanding	to	Cost	Interest
8	<u>Debt Issued</u>	<u>Issue</u>	<u>Maturity</u>	<u>Amount</u>	<u>Maturity</u>	Col(d)x(g)	<u>Cost</u>
9	(a)	(b)	(c)	(d)	(g)	(j)	
10							
11	RUS loans						
12	1B310	Dec-94	Dec-29	0	var	0	486,324
13	1B320	Apr-98	Mar-33	1,059,146	2.125%	22,507	23,070
14	1B325	Apr-98	Mar-33	655,420	4.125%	27,036	27,712
15	1B326	Apr-98	Mar-33	445,333	4.500%	20,040	20,541
16	1B327	Apr-98	Mar-33	52,968	4.500%	2,384	2,443
17				2,212,867	,	71,966	´560,090
18	FFB loans			_	·		
19	H0010	Sep-99	Aug 24	1,639,320	4 E120/	72.066	77 600
20	H0020	•	Aug-34	716,928	4.512%	73,966	77,690
21		Sep-99	Aug-34	•	4.472%	32,061	33,683
22	H0025	Sep-99	Aug-34	807,762	5.298%	42,795	44,754
23	H0030	May-01	Apr-36	751,759	4.408%	33,138	34,608
24	H0035	May-01	Apr-36	781,557	5.316%	41,548	43,180
25	H0040	May-01	Apr-36	761,007	4.630%	35,235	36,752
26	H0045	May-01	Apr-36	761,226	4.554%	34,666	36,175
27	H0050	May-01	Apr-36	1,909,081	4.787%	91,388	95,241
28	H0055	May-01	Apr-36	986,470	4.392%	43,326	45,253
29	H0060	May-01	Apr-36	1,294,208	4.474%	57,903	60,450
30	H0065	May-01	Apr-36	1,539,373	4.207%	64,761	67,716
31	H0070	May-01	Apr-36	1,091,649	4.207%	45,926	49,416
32	H0075	Sep-14	Sep-49	2,684,548	0.390%	10,470	8,951
33	H0080	Oct-14	Sep-49	4,508,799	0.390%	17,584	15,033
34	H0080	Oct-14	Sep-49	1,874,387	0.390%	7,310	10,818
35	F0090	Sep-14	Aug-49	1,300,000	0.390%	5,070	7,495
36	H0085	, Sep-14	Aug-49	5,300,000	0.390%	20,670	0
37 3ช				28,708,074		657,816	667,213
39	CFC loans						
40	9011	Mar-77	Feb-12	33,540	6.40%	2,147	2,278
41	9012	Jun-78	Jun-13	178,155	6.55%	11,669	12,384
42	9013	Feb-81	Jan-16	273,894	6.55%	17, 940	19,040
43	9014	Jun-83	May-18	446,537	6.60%	29,471	31,278
44	9015	Oct-85	Oct-20	496,493	6.65%	33,017	35,041
45	9016	Apr-95	Mar-30	723,803	6.65%	48,133	51,083
46	9015	Oct-85	Oct-20	324,160	3.20%	10,373	11,009
47	9016005	Aug-15	Aug-16	58,894	3.50%	2,061	258
48	9016006	Aug-15	Aug-17	214,233	3.75%	8,034	1,004
49	9016007	Aug-15	Aug-18	214,813	4.00%	8, 593	1,074
50	9016008	Aug-15	Aug-19	201,351	4.20%	8,457	1,057

Exhibit 5 Page 3 of 4 Witness: James Adkins

Shelby Energy Cooperative Case No. 2016-00434 Schedule of Outstanding Long-Term Di

Schedule of Outstanding Long-Term Debt July 31, 2016 Format 8a Schedule 2

4			July 31, 3	2016		_	
5					Cost		
6	Type	Date	Date		Rate	Annualized	Test Year
7	of	of	of	Outstanding	to	Cost	Interest
8	<u>Debt Issued</u>	<u>Issue</u>	<u>Maturity</u>	<u>Amount</u>	<u>Maturity</u>	<u>Col (d)x(g)</u>	<u>Cost</u>
9	(a)	(b)	(c)	(d) [`]	(g)	(j)	
10							
51	9016009	Aug-15	Aug-20	211,557	4.35%	9,203	1,150
52	9016010	Aug-15	Aug-21	222,562	4.50%	10,015	1,252
53	9016011	Aug-15	Aug-22	170,424	4.60%	7,840	980
54	9016012	Aug-15	Aug-23	161,014	4.70%	7,568	946
55	9016013	Aug-15	Aug-24	169,216	4.80%	8,122	1,015
56	9016014	Aug-15	Aug-25	152,424	4.90%	7,469	934
57	9016015	Aug-15	Aug-26	102,296	4.95%	5,064	633
58	9016016	Aug-15	Aug-27	96,919	[•] 5.05%	4,894	612
59	9019001	Nov-15	Nov-16	271,435	2.60%	7,057	882
60	9019002	Nov-15	Nov-17	506,194	2.70%	13,667	1,708
61	9019003	Nov-15	Nov-18	521,128	2.75%	14,331	1,791
62	9019004	Nov-15	Nov-19	535,222	2.90%	15,521	1,940
63	9019005	Nov-15	Nov-20	549,387	3.20%	17,580	2,198
64	9019006	Nov-15	Nov-21	567,959	3.30%	18,743	2,343
65	9019007	Nov-15	Nov-22	586,255	3.40%	19,933	2,492
66	9019008	Nov-15	Nov-23	605,597	3.45%	20,893	2,612
67	9019009	Nov-15	Nov-24	624,807	3.55%	22,181	2,773
68	9019010	Nov-15	Nov-25	647,507	3.60%	23,310	2,914
69	9019011	Nov-15	Nov-26	670,123	3.65%	24,459	3,057
70	9019012	Nov-15	Nov-27	693,852	3.70%	25,673	3,209
71	9019013	Nov-15	Nov-28	717,856	3.75%	26,920	3,365
72	9019014	Nov-15	Nov-29	738,074	3.80%	28,047	3,506
73	9019015	Nov-15	Nov-30	665,482	3.85%	25,621	3,203
74	9019016	Nov-15	Nov-31	690,286	3.90%	26,921	3,365
75	9019017	Nov-15	Nov-32	715,641	3.90%	27,910	3,489
76	9019018	Nov-15	Nov-33	743,272	3.95%	29,359	3,670
77	9019019	Nov-15	Nov-34	771,562	3.95%	30,477	3,810
78	9019020	Nov-15	Nov-35	801,063	4.00%	32,043	4,005
79	9019021	Nov-15	Nov-36	831,668	4.00%	33,267	4,158
80	9019022	Nov-15	Nov-37	863,941	4.00%	34,558	4,320
81	9019023	Nov-15	Nov-38	897,191	4.00%	35,888	4,486
82	9019024	Nov-15	Nov-39	468,387	4.00%	18,735	2,342
83				20,136,174	'	813,162	244,665
84	Total long tern	n debt and ann	ualized cost	51,057,115	•	1,542,944	1,471,968
85							
86	Annualized cos	st rate [Total Co	ol. (j) / Total	Col. (d)]	-	3.02%	
87	Actual test yea	ar cost rate [Ťot	tal Col (k) / T	otal Reported	in Col (d)]		2.88%

88 89

1

Exhibit 5
Page 4 of 4
Witness: James Adkins

Shelby Energy Cooperative Case No. 2016-00434 Schedule of Short Term Debt July 31, 2016

Format 8b

Adjustment for Short Term Interest

Short-term borrowings are from CFC. It is estimated that if rates are approved that it will take approximately a year to repay the short-term borrrowings, therefore, it is estimated that one-half of the annualized inteest will be paid.

	Type of							
	Debt	Date of	Date of	Amount	Interest	Annualized		
	<u>Instrument</u>	<u>Issue</u>	<u>Maturity</u>	<u>Outstanding</u>	<u>Rate</u>	<u>Cost</u>		
	(a)	(b)	(c)	(b)	(e)	(f)		
	CFC	5/27/2016	4/5/2018	205,652	2.10%	4,319		
Annualized cost rate [Total col. (f) / Total col. (d)]								
Actual interest paid, or accrued on Short Term Debt during the Test Year								
	vent aur	ing the lest Y	ear			11.597		

Shelby Energy Cooperative, Inc. Case No. 2016-00434 Right of Way Adjustment

Attached is Shelby's right of way plan for the next 5 years. The adjustment was to normalize the test year right of way expense by the average of the 5 year total cost.

The calculation for the 5 year average is as follows:

Total costs for the 5 years	9,816,353
Number of years	5
Average of the 5 year plan	1,963,271

The adjustment to normalize right of way is as follows:

593.20	O.C.R. maintenance - Planned	165,318
593.30	Right of way - Planned	2,145,316
593.35	Right of way - Spraying	130,765
593.40	Air Patrol	17,670
		2,459,069
	Average of the 5 year plan	1,963,271
	Right of way adjustment	495,798

Exhibit 6 Pg 2 of 3

Witness: James Adkins

5 YEAR SEC RIGHT OF WAY PLAN

Substation	Feeder	Name	Miles	Last Cut	Cut	Last Sprayed	1st Spray	2nd Spray	Next Cut
Clayvillage 2	3	Benson East	148	2006	2017		2018	2020	2022
Milton 7	4	Liberty Ridge	31	2009	2017		2018	2020	2022
Milton 7	2	South 421/Milton-Bedford	53	2009	2017		2018	2020	2022
Milton 7	1	Moffet Rd.	3	2009	2017		2018	2020	2022
Milton 7	3	Pecks Pike	22	2011	2017		2018	2020	2022
Clayvillage 2	1	Vigo/Clear Creek	59	2008	2017		2018	2020	2022
New Castle 3	1	Ditto (60 mile total cut 1/2)	30	2008	2017		2018	2020	2022
		Subtotal	346						
New Castle 3	1	Ditto (60 mile total cut 1/2)	30	2008	2018		2019	2021	2023
Campbellsburg 4	4	State Police	43	2008	2018		2019	2021	2023
Logan 10	1	Ardmore/Brassfield	83	2011	2018		2019	2021	2023
Southville 6	1	Rockbridge	84	2011	2018		2019	2021	2023
Clayvillage 2	5	Benson West	9	2008	2018		2019	2021	2023
Jericho 11	3	South Lake Jericho	44	2010	2018		2019	2021	2023
Logan 1	2	Logan/Finchville	20	2010	2018		2019	2021	2023
Southville 6	2	Pea Ridge	39	2011	2018		2019	2021	2023
Industrial Park	all		5	2013	2018	2014	2019	2021	2023
	V-1	Subtotal	357	1744)18					
Southville 6	3	Southville Pike	55	2012	2019	2014	2020	2022	2024
Clayvillage 2	4	Hempridge	35	2012	2019	2014	2020	2022	2024
Jericho 11	1	Pendleton North	56	2012	2019	2015	2020	2022	2024
Campbellsburg 4	2	Maddox Rdg.	98	2014	2019	2015	2020	2022	2024
Long Run 13	1 and 2	Long Run / Aiken Rd.	32	2014	2019	2015	2020	2022	2024
Clayvillage 2	2	Beard	54	2014	2019	2015	2020	2022	2024

Exhibit 6 Pg 3 of 3

		Subtotal	330						
Campbellsburg 4	3	Hillsboro	58	2014	2020	2014	2021	2023	2025
New Castle 3	3	Hwy 146 West	39	2014	2020	2016	2021	2023	2025
Bedford 5	1	Kings Rdg./ East Prong	68	2015	2020	2016	2021	2023	2025
Bedford 5	2	42/Carlisle	46	2016	2020	2016	2021	2023	2025
Campbellsburg 4	1	Munford/Mound Hill	94	2015	2020	2016	2021	2023	2025
Logan 1	4	Joyces Station/Webb Rd.	59	2015	2020	2016	2021	2023	2025
		Subtotal	364						
Bedford 5	4	Mount Pleasant	47	2016	2021		2022	2024	2026
Bedford 5	3	South Hwy 421/Barebone	74	2016	2021		2022	2024	2026
Jericho 11	2	Old Jericho/Walnut Hills	40	2016	2021		2022	2024	2026
Logan 1	3	Brunerstown/Pound Ln.	72	2016	2021		2022	2024	2026
New Castle 3	2	South Property	110	2016	2021		2022	2024	2026
Veechdale 15	1	Old Veechdale Rd.	3	2016	2021		2022	2024	2026
		Subtotal	346						
		Grand Total	1743						

5	Ye	ar	0	nt	in	n

Cut Year	Miles	Ave	erage \$\$/mile	Annual ROW Cutting	1	st Spray	2	nd Spray	Ticket Crews	Cre	w \$\$/year	Ext	ended Cost	Tot	al Expense
2017	346	\$	5,100	\$ 1,764,600	\$	100,340	\$	87,000	2	\$	210,000	\$	420,000	\$	2,371,94
2018	357	\$	4,500	\$ 1,606,500	\$	103,350	\$	89,610	1.5	\$	216,300	\$	324,450	\$	2,123,91
2019	330	\$	4,200	\$ 1,386,000	\$	109,835	\$	92,298	1	\$	222,789	\$	222,789	\$	1,810,92
2020	364	\$	3,800	\$ 1,383,200	\$	104,574	\$	109,644	1	\$	229,473	\$	229,473	\$	1,826,89
2021	346	\$	3,500	\$ 1,211,000	\$	118,809	\$	116,524	1	\$	236,357	\$	236,357	\$	1,682,68
	TOTALS			\$ 7,351,300	\$	536,908	\$	495,076				\$	1,433,069	\$	9,816,35

\$ 1,963,271

Exhibit 7 Page 1 of 3

Witness: James Adkins

Contribution

Shelby Energy Cooperative Case No. 2016-00434 Retirement and Security

Shelby Energy provides pension benefits for substantially all employees through participation in the National Rural Electric Cooperative Association (NRECA) Retirement and Security (R & S) Program. It is the policy of Shelby Energy to fund pension costs accrued. R & S contributions are based on base salary at a rate determined by NRECA.

11_.

The adjustment is to normalize the R & S contributions using the rate for 2016 and normalized base wages for full-time salary and hourly employees. Quasi retired employees are those that have more than 30 years in the Plan and are no longer eligible to participate. The employees can remain with Shelby and participate in all other benefits. The contribution rate for 2016 and 2015 are as follows:

19				<u>Rate</u>
20			2016	22.24%
21			2015	22.24%
22				
23	Proposed 1	R & S contributions	261,936	
24	Proposed •	401(k) contributions	106,611_	368,547
25				
26				
2 7	Test year F	R & S contributions	265,969	
28	Test year 4	101(k) contributions	111,800_	377,769
29				
30	Proposed a	adjustment		(9,222)
31				·
32	The adjust	ment is allocated as follows:		
33			<u>Percent</u>	<u>Amount</u>
34				
35	107	<u>Capitalized</u>	32.71%	(3,017)
36	163 - 416	Clearing and others	8.04%	(741)
37	580	Operations	13.29%	(1,226)
38	590	Mainteneance	19.17%	(1,768)
39	901	Consumer accounts	8.04%	(742)
40	908	Customer service	9.96%	(919)
41	912	Sales	0.31%	(29)
42	920	Administrative and general	8.47%	(781)
43			· · · · · · · · · · · · · · · · · · ·	
44			100.00%	(\$9,222)
45				

Shelby Energy Cooperative Case No. 2016-00434 R&S Adjustment

Employee	Regular	R&	<u>s</u>	401(k)					
Number	Wages	Rate	<u>Amount</u>	Rate	<u>Amount</u>				
Calculad Tennelou									
Salaried Employ 601	yees:			2.0%					
702		22.240%		2.0%					
706		22.240%		2.0%					
801		22.240%		2.0%					
1304				2.0%					
1307				2.0%					
1316	,			12.0%					
2314		22.240%		2.0%					
Subtotal Salaric	676,001		70,291		20,170				
Hourly Employe	ees:								
208		22,240%		2.0%					
210		22.240%		2.0%					
301				12.0%					
302				2.0%					
304		22.240%		2.0%					
306		22.240%		2.0%					
310				9.0%					
403		22.240%		2.0%					
501				2.0%					
503		22.240%		2.0%					
705		22.240%		2.0%					
709				12.0%					
710				11.0%					
1101				12.0%					
1303				11.0%					
1306		22.240%		2.0%					
1308		22.240%		2.0%					
1310				10.0%					
1311				8.0%					
1313				9.0%					
1314				2.0%					
1315			_	1.0%					
1317		22.240%		2.0%					
1403		22.240%		2.0%					
1701				12.0%					

Exhibit 7 Page 3 of 3 Witness: James Adkins

Shelby Energy Cooperative Case No. 2016-00434 R&S Adjustment

Employee	Regular	<u>R</u> &	<u>s</u>	401(k)					
<u>Number</u>	Wages	Rate	<u>Amount</u>	<u>Rate</u>	<u>Amount</u>				
1801		22.240%	_	2.0%					
1902		22.24070		2.0%					
1911				11.0%					
1912				3.0%					
2306		22.240%		2.0%					
2309		22.240%		2.0%					
2312		22.240%		2.0%					
2315		22.24070		10.0%					
2310				10.070					
Subtotal hourly	1,828,363		191,645		86,441				
Summer and Par	rt Time Emplo	VAOE*		•					
708	rt Time Emplo	yees.							
1318									
1319									
1802									
2316									
2510		,-							
Subtotal summ	49,900								
Retirees:									
1305				12.0%	0				
Subtotal retiree	. 0								
			•						
Total	2,554,264		261,936		106,611				

1 SHELBY ENERGY COOPERATIVE Ext											
2		CASE NO. 2016-00434			page 1 of 2						
3	ADJUSTMEN	IT FOR DONATIONS, ACCOUNT 426			ames Adkins						
4		PERCEINTION	5.475	CHECK							
5	VENDOR NAME	<u>DESCRIPTION</u>	<u>DATE</u>	<u>NUMBER</u>	<u>AMOUNT</u>						
6	**************************************	SUCCESSION ASSOCIATION OF THE SUCCESSION OF THE	0/4/0045	60000							
7 .	FRATERNAL ORDER OF POLICE	SHOP WITH A COP CONTRIBUTION	8/4/2015	62880	250.00						
8	HENRY COUNTY HIGH SCHOOL	VOLLEYBALL TOURNAMENT SPONSOR	8/19/2015	62991	100.00						
9	BAGDAD RURITAN CLUB	FALL FESTIVAL DONATION	8/28/2015	63072	50.00						
10	HANNA'S DAY OF HOPE	HOLE SPONSOR FOR GOLF TOURNAMENT	8/28/2015	63071	100.00						
11	CANDICE WAFORD	8/2015 EXPS. 67 MILES & ROTARY	8/31/2015	63152	44.00						
12	TRIMBLE COUNTY HIGH SCHOOL	DONATION: CROSS COUNTRY: BANNER	9/3/2015	63148	100.00						
13	FIRST PRESBYTERIAN CHURCH	DONATION: CHILDRENS BEDDING	9/3/2015		100.00						
14	CANDICE WAFORD	9/2015 EXPS. 67 MILES & ROTARY	9/30/2015	63422	91.60						
· 1 5	MILTON ELEMENTARY SCHOOL PTO	DONATION: FISH FRY & AUCTION	10/14/2015	63456	75.00						
16	DORMAN PRESCHOOL CENTER	DONATION: FUNDRAISER	10/14/2015	63489	100.00						
17	HENRY COUNTY TOUCHDOWN CLUB	SIGN RENEWALSPONSORSHIP	11/9/2015	63686	100.00						
18	CITY OF CAMPBELLSBURG	LIGHT UP CAMPBELLSBURG	11/9/2015	63689	100.00						
19	TRIMBLE COUNTY HIGH SCHOOL	LADY RAIDERS BASKETBALL SPONSOR	11/24/2015	63835	200.00						
20	CANDICE WAFORD	11/2015 EXPS - 112 MILES	11/30/2015	63874	44.00						
21	VISA	HOLIDAY & AWARDS DINNER EXP -	12/20/2015	64094	35,25						
22	CANDICE WAFORD	12/2015 EXP: ROTARY NOV & DEC	12/30/2015	64063	70.40						
23	TRIMBLE COUNTY HIGH SCHOOL	2016 PROM	1/5/2016	64124	100.00						
24	BAGDAD BAPTIST CHURCH	BAGDAD DAY 2016	1/5/2016	64127	100.00						
25	CANDICE WAFORD	1/2016 EXP:JAN ROTARY-47 MI-PHNE	1/31/2016	64309	56.40						
26	HENRY COUNTY CATCHER'S CLUB	2016 SIGN RENEWAL	2/9/2016	64397	75.00						
27	SHELBY COUNTY	2016 ROCKET & COLLINS PROJCT GRD	2/25/2016	64496	200.00						
28	THE BERRY CENTER	HARVEST SHOWCASE	2/25/2016	⁻ 64520	250.00						
29	TRIMBLE COUNTY	2016 SUMMER READING PRGM	2/25/2016	64510	300.00						
30	KCJEA	MEMBERSHIP FEE	2/25/2016	64521	200.00						
31	CANDICE WAFORD	2/2016 EXP: 123 MI	2/29/2016	64565	35.20						
32	SHELBY COUNTY COMMUNITY	MICHAEL LONG GOLF SCRAMBLE	3/1/2016	64569	50.00						
33	CITY OF BEDFORD	BI-CENNTENNIAL	3/9/2016	64618	100.00						
34	TRIMBLE COUNTY 4-H COUNCIL	4-H SUMMER YOUTH CAMP	3/17/2016	64681	100.00						
			- 1 1								

3/20/2016

64804

347.68

35

VISA

1										
2		CASE NO. 2016-00434			page 2 of 2					
3	ADJUSTMEN'	T FOR DONATIONS, ACCOUNT 426			ames Adkins					
4				CHECK						
5	<u>VENDOR NAME</u>	<u>DESCRIPTION</u>	<u>DATE</u>	NUMBER	AMOUNT					
6										
36	MARTHA LAYNE COLLINS	DRAMA SPONSORSHIP (SILVER)	3/22/2016	64721	100.00					
37	HENRY COUNTY HIGH SCHOOL	2016 PROJECT GRADUATION	3/29/2016	64741	100.00					
38	TRIMBLE COUNTY HIGH SCHOOL	SOFTBALL FIELD SIGN RENEWAL	3/30/2016	64743	100.00					
39	CANDICE WAFORD	3/2016 EXP: 159 MI	3/31/2016	64792	35.20					
40	KYLE HOUCHIN WILDLIFE	HOLE SPONSOR-GOLF SCRAMBLE	4/6/2016	64868	50.00					
41	WHAS CRUSADE FOR CHILDREN	HOLE SPONSOR-GOLF SCRAMBLE	4/6/2016	64865	100.00					
42	CARROLL COUNTY YOUTH	DONATION-CHRISTMAS PROJECT	4/6/2016	64873	100.00					
43	PLEASUREVILLE ECONOMIC	DONATION-PLEASUREVILLE ECON DEV	4/6/2016	64877	100.00					
44	HABITAT FOR HUMANITY	HOLE SPONSOR-GOLF CLASSIC	4/6/2016	64872	150.00					
45	AMERICAN CANCER SOCIETY	SPONSOR-RELAY FOR LIFE 2016	4/7/2016	64878	100.00					
46	TRIMBLE COUNTY YOUTH	DONATION-NEW FENCE SIGN W/LOGO	4/7/2016	64875	250.00					
47	CITY OF CAMPBELLSBURG	GOLD SPONSOR: DAY FESTIVAL	4/21/2016	64949	150.00					
48	TRIMBLE COUNTY	DONATION	4/26/2016	64952	100.00					
49	BEDFORD ROTARY CLUB	4TH QUARTER DUES JOHNNA DEWITT	4/26/2016	64983	119.00					
50	UET HENRY COUNTY HIGH SCHOOL	MEAL SPONSOR - 2016 FFA BANQUET	5/2/2016	65025	50.00					
51	EMMA DURHAM GOLF SCRAMBLE	ANNUAL GOLF SCRAMBLE	5/10/2016	65075	70.00					
52	TRIMBLE COUNTY HIGH SCHOOL	DONATION	5/16/2016	65114	50.00					
53	BEDFORD BASH	COMMUNITY FESTIVAL SPONSORSHIP	7/5/2016	65476	40.00					
54	FRATERNAL ORDER OF POLICE	SHOP WITH A COP CONTRIBUTION	7/11/2016	65500	250.00					
55	BEDFORD ROTARY CLUB	1ST QUARTER DUES: JOHNNA DEWITT	7/12/2016	65510	119.00					
56	HENRY COUNTY LADY CAT GOLF	HOLE SPONSOR	7/18/2016	65585	60.00					
57	OHIO VALLEY UNITED CHARITIES	2016 GOLF SCRAMBLE SPONSOR	7/18/2016	65573	100.00					
58	TRIMBLE COUNTY HIGH SCHOOL	DONATION: CROSS COUNTRY: BANNER	7/20/2016	65576	100.00					
59	HENRY COUNTY ECONOMIC	CONTRIBUTION	7/21/2016	65583	1,000.00					
60	<i>-</i> -			•						
61)		6,867.73					
				1						

ALL DONATIONS HAVE BEEN REMOVED FOR RATE-MAKING PURPOSES.

Exhibit 9
Page 1 of 5
Witness: James Adkins

Shelby Energy Cooperative Case No. 2016-00434 Professional Services

The Board of Directors has a responsibility to select an attorney to represent the board and cooperative to maintain the legal entity. The duties and responsibilities of the attorney are to perform routine services, special services, and other services for the cooperative. The attorney also attends the monthly and special board meetings. Services are billed at the normal hourly billing rates for the attorney and his staff.

The Board of Directors hires the outside auditor to perform the annual audit.

Adjustments are to remove items that are normally excluded or rate-making purposes. Among the expenses excluded are costs for attending legal seminars, health insurance premiums, Christmas gifts, and costs for one-time events.

The list of \$31,332 of costs that have been removed for rate-making purposes is attached.

Witness: Debra Martin

Shelby Energy Cooperative Case No. 2016-00434

Professional Services July 31, 2016

Line <u>No</u>	<u>Item</u>		Rate <u>Case</u>		Annual <u>Audit</u>		<u>Other</u>	<u>Total</u>		
1	Legal	\$	-	\$	-	\$	48,912	\$	48,912	
2	Engineering	\$	-	\$	-	\$	7,933	\$	7,933	
3	Accounting	\$	16,181	\$	-	\$	4,665	\$	20,846	
4	Other	\$	_	\$		\$	<u>-</u>	\$	-	
5	Total	<u>\$</u>	<u> 16,181</u>	\$	_	<u>\$</u>	61,510	<u>\$</u>	77,6 <u>91</u>	

Exhibit 9 Page 3 of 5 Witness: James Adkins

Shelby Energy Cooperative Case No. 2016-00434 Professional Services

3 4

1

4						
5	DATE	CHECK	VENDOR NAME	DESCRIPTION	AMOUNT	
6						
7	08/01/15	63010	MATHIS, RIGGS, PRATHER	RECORD BOARD MINUTES	534.00	
8	08/01/15	62842	MATHIS, RIGGS, PRATHER	ATTORNEY - RETAINER FEE	200.00	
9	08/01/15	63010	MATHIS, RIGGS, PRATHER	MISC LEGAL SVCS	67.50	
10	08/21/15	63199	MATHIS, RIGGS, PRATHER	MISC LEGAL SVCS	54.00	
11	09/01/15	63089	MATHIS, RIGGS, PRATHER	ATTORNEY - RETAINER FEE	200.00	
12	09/30/15	63473	MATHIS, RIGGS, PRATHER	RECORD BOARD MINUTES	534.00	
13	10/01/15	63370	MATHIS, RIGGS, PRATHER	ATTORNEY - RETAINER FEE	200.00	
14	10/31/15	63699	MATHIS, RIGGS, PRATHER	RECORD BOARD MINUTES	631 <i>.</i> 00	
15	11/01/15	63675	MATHIS, RIGGS, PRATHER	ATTORNEY - RETAINER FEE	200.00	
16	11/30/15	63929	MATHIS, RIGGS, PRATHER	RECORD BOARD MINUTES	361.00	
17	11/30/15	63929	MATHIS, RIGGS, PRATHER	PSC ORDERS	40.50	
18	12/01/15	63863	MATHIS, RIGGS, PRATHER	ATTORNEY - RETAINER FEE	200.00	
19	12/31/15	64209	MATHIS, RIGGS, PRATHER	RECORD BOARD MINUTES	461.00	
20	12/31/15	64209	MATHIS, RIGGS, PRATHER	PSC ORDERS	54.00	
21	01/01/16	64115	MATHIS, RIGGS, PRATHER	ATTORNEY - RETAINER FEE	200.00	
22	01/31/16	64404	MATHIS, RIGGS, PRATHER	RECORD BOARD MINUTES	447.50	
23	02/02/16	64333	MATHIS, RIGGS, PRATHER	ATTORNEY - RETAINER FEE	200.00	
24	02/29/16	64603	MATHIS, RIGGS, PRATHER	RECORD BOARD MINUTES	205.50	
25	03/01/16	64529	MATHIS, RIGGS, PRATHER	ATTORNEY - RETAINER FEE	200.00	
26	03/31/16	64885	MATHIS, RIGGS, PRATHER	ADA MISC LEGAL	490.00	х
27	03/31/16	64885	MATHIS, RIGGS, PRATHER	RECORD BOARD MINUTES	455.00	
28	04/01/16	64779	MATHIS, RIGGS, PRATHER	ATTORNEY - RETAINER FEE	200.00	
29	04/06/16	65107	MATHIS, RIGGS, PRATHER	RECORD BOARD MINUTES	366.00	
30	04/18/16	65010	VISA	NRECA - LEGAL SEMINAR	835.00	х
31	05/01/16	64976	MATHIS, RIGGS, PRATHER	ATTORNEY - RETAINER FEE	200.00	
32	05/31/16	65287	MATHIS, RIGGS, PRATHER	RECORD BOARD MINUTES	903.50	
33	05/31/16	65287	MATHIS, RIGGS, PRATHER	MISC LEGAL SVCS - CONDEMNATION	135.00	
34	05/31/16	65287	MATHIS, RIGGS, PRATHER	MISC LEGAL SVCS - REFINANCE	3,427.60	
35	06/01/16	65184	MATHIS, RIGGS, PRATHER	ATTORNEY - RETAINER FEE	200.00	
36	06/30/16	65546	MATHIS, RIGGS, PRATHER	RECORD BOARD MINUTES	232.41	
37	07/01/16	65419	MATHIS, RIGGS, PRATHER	ATTORNEY - RETAINER FEE	200.00	
38	12/02/15	64002	KAEC	KAEC ANNUAL MTG	121.00	х
39	12/17/15	64028	DON PRATHER	MILEAGE	37.95	×
40	22/21/20	0.1020	John Harmen	WILL TOE	37.33	^
41	VAR	VAR	EAST KENTUCKY POWER COOP	MEDICAL: ATTY PENSION & BENEFITS	16,131.54	х
42	VAR	VAR	MATHIS, RIGGS, PRATHER	GR. MEDICAL - RETIREE	(1,290.62)	x
- - 43	VAR	VAR	NRECA	NRECA ATTY AD&D	16.20	X
44	VAR	VAR	HEALTHSMART BENEFIT	ADMIN FEE	1,159.69	х
45	* / ** 1	.,	SETTING	r serviced 1 date	1,100.00	^
46	08/12/15	63011	KAEC	WARREN SALES TAX ISSUES	1,240.60	х
47	09/04/15	63200	KAEC	WARREN SALES TAX ISSUES	1,636.49	
47	02/04/12	03200	MALC	ANDRUCIA SUFFE LAV 1930FS	1,030.43	Х

Exhibit 9 Page 4 of 5

Witness: James Adkins

1	Shelby Ene	rgv Coope	rative	Wita	ness: James Adk	ins
2	Case No. 20					
3	Profession					
4						
5	DATE	CHECK	VENDOR NAME	DESCRIPTION	AMOUNT	
6	51112				,	
48	10/21/15	63663	KAEC	WARREN SALES TAX ISSUES	1,165.64	х
49	10/21/15	63663	KAEC	WARREN SALES TAX ISSUES	1,717.77	х
50	12/04/15	64002	KAEC	WARREN SALES TAX ISSUES	571.87	х
51	12/22/15	64051	KAEC	WARREN SALES TAX ISSUES	1,125.82	x
52	01/29/16		KAEC	WARREN SALES TAX ISSUES	666.78	x
53	03/02/16	64626	KAEC	WARREN SALES TAX ISSUES	404.71	х
54	, ,					
55	09/08/15	63205	CRAWFORD & BAXTER, P.S.C.	ATTORNEY - MISCELLANEOUS	210.00	
56	10/06/15	63487	CRAWFORD & BAXTER, P.S.C.	ATTORNEY - MISCELLANEOUS	70.00	
57	11/11/15	63787	CRAWFORD & BAXTER, P.S.C.	ATTORNEY - MISCELLANEOUS	140.00	
58	02/01/16	64390	CRAWFORD & BAXTER, P.S.C.	ATTORNEY - MISCELLANEOUS	35.00	
59	04/11/16	64892	CRAWFORD & BAXTER, P.S.C.	HUMAN RESOURCES ISSUES	1,102.50	
60	05/14/16	65141	CRAWFORD & BAXTER, P.S.C.	POLICIES REVIEWED	245.00	
61	07/07/16	65556	CRAWFORD & BAXTER, P.S.C.	LINEMAN SAFETY TRAINING	52.50	
62						
63	07/19/16	65574	EAST KENTUCKY POWER COOP	LEGAL FEES	541.71	
64						
65	09/07/15	63173	HR ENTERPRISE, INC.	HUMAN RESOURCES	360.00	
66	09/07/15	63173	HR ENTERPRISE, INC.	LEGAL SERVICES UNION	400.00	
67	10/25/15	63598	HR ENTERPRISE, INC.	HUMAN RESOURCES	680.00	
68	11/19/15	63790	HR ENTERPRISE, INC.	HUMAN RESOURCES	1,740.00	
69	06/14/16	65286	HR ENTERPRISE, INC.	HUMAN RESOURCES	920.00	
70	07/04/16	65516	HR ENTERPRISE, INC.	HUMAN RESOURCES	2,120.00	
71	08/01/15	62852	HEALTHSMART BENEFIT	CONSULTANTS - HUMAN RESOURCE	ES 300.00	
72	09/04/15	63260	FROST BROWN TODD, LLC	LEGAL SERVICES UNION	450.00	
73	10/29/15	63660	DINSMORE & SHOHL LLP	DEFERRED COMP PLAN	2,254.00	Х
74						
75	08/24/15	63176	GDS ASSOCIATES, INC.	CONSULTANTS - ENGINEERING	1,500.00	
76	09/24/15	63427	GDS ASSOCIATES, INC.	CONSULTANTS - ENGINEERING	1,500.00	
77	10/21/15	63711	GDS ASSOCIATES, INC.	CONSULTANTS - ENGINEERING	630.00	
78	12/22/15	64162	GDS ASSOCIATES, INC.	CONSULTANTS - ENGINEERING	306.00	
7 9	01/25/16	64378	GDS ASSOCIATES, INC.	CONSULTANTS - ENGINEERING	382.50	
80	02/25/16	64640	GDS ASSOCIATES, INC.	CONSULTANTS - ENGINEERING	480.00	
81	03/23/16		GDS ASSOCIATES, INC.	CONSULTANTS - ENGINEERING	480.00	
82	04/22/16		GDS ASSOCIATES, INC.	CONSULTANTS - ENGINEERING	1,096.00	
83	05/24/16	65212	GDS ASSOCIATES, INC.	CONSULTANTS - ENGINEERING	1,558.00	
84					_	
85	08/05/15	62931	ALAN M ZUMSTEIN	ANNUAL AUDIT	8,795.00	
86	04/28/16	64993	ALAN M ZUMSTEIN	IRS FORM 990	1,550.00	
87	08/15/15		JAMES R ADKINS	RATE APPLICATION	3,047.50	Х
88	12/01/15	64174	JAMES R ADKINS	MISCELLANEOUS RATE WORK	4,338.75	

Exhibit 9 Page 5 of 5 Witness: James Adkins **AMOUNT**

Shelby Energy Cooperative 1 Case No. 2016-00434 2 **Professional Services** 3 4 DATE CHECK **VENDOR NAME DESCRIPTION** 5 6 89 11/20/15 63878 W. DUDLEY SHRYOCK, CPA, PSC INTERNAL AUDITING 90 3,114.75 91 77,739.16 92 93 94 REMOVE FOR RATE-MAKING PURPOSES 31,331.94 x

Exhibit 10 Pg 1 of 5 Witness: James Adkins

Shelby Energy Cooperative Case No. 2016-00434 Director Fees and Expenses

Certain director expenses are removed for rate-making purposes. These costs include director health insurance, directors' per diems, Christmas gifts, attending the Legislative conference, directors attending either the KAEC annual meeting or EKPC annual meeting, when the director is not the representative for the respective organization.

Expenses that are not removed for rate-making purposes include costs of attending NRECA director training/education seminars. These seminars are critical for directors to be updated on events and activities related to the electric industry. Also included is D-O-M Liability Insurance that protects the directors for decisions they make on a monthly basis. Without DOM insurance, directors would be hesitant to make any decisions as members, consumers, or any person could file a legal claim against the director(s).

A copy of the Board Policy No. 110 regarding "Director Fees" is attached.

Costs removed for rate-making purposes of \$73,181 are detailed on the following pages.

Directors are as follows:

Ashley Chilton, Chairman

Randy Stevens, Vice Chairman

Roger Taylor, Sec-Treas

Diana Arnold

Pat Hargadon

R. Wayne Stratton

6041 Castle Highway, Pleasureville, KY

849 New Hope Rd, Bedford, KY

177 Lake Jerrico, Smithfield, KY

455 Hackney Lane, Bedford, KY

461 Buetel Lane, Waddy, KY

115 Bluebird Drive, Shelbyville, KY

East Kentucky Power Cooperative representative:

R. Wayne Stratton

Kentucky Association of Electric Cooperative representative:

Randy Stevens

National Rural Electric Cooperative Association representative:

R. Wayne Stratton

Shelby Energy Cooperative Case No. 2016-00434 Director Fees and Expenses

4	DATE	CHECK	VENDOR NAME	DESCRIPTION	Regular	Special	Per Diem	Mileage	Registration	Hotel	Meals	Medical	Allocate to Subsidiary	Inicude	Exclude	Total
6	08/27/15	63045														
7	10/15/15	63482			=											
, 8	11/19/15	63814														
9	12/17/15	64025														
10	01/21/16	64249														
11	02/25/16	64500			=											
12	03/21/16	64711														
13	03/21/10	64979														
14	05/19/16	65138														
	07/14/16	65553														
15 16	06/23/16	65475														
17	00/23/10	03473														
17				TOTAL ASHLEY CHILTON			_		_	_	_			_	_	
19				TOTAL ASALET CHILTON		ı	ı		1	I		-			I	
	00/37/15	63057														
20	08/27/15			•												
21	09/18/15	63249														
22	10/15/15	63496		•												
23	11/19/15	63819	D11114 C 104(0) D	MASSA PIRESTAN SPURATION SI												
24	11/19/15	63819	DIANA S ARNOLD	NRECA DIRECTOR EDUCATION CLA												
25	12/02/15	64002	KAEC	COORDINATED DIRECTOR TRAININ	NG											
26	12/17/15	64030	,													
. 27	01/21/16	64256														
28	01/21/16	64256	DIANA S ARNOLD	CFC WORKSHOP									•			
29	02/25/16	64513														
30	03/21/16	64719	1													
31	04/28/16	64988														
32	05/19/16	65147														
33	06/23/16	65395														
34	07/14/16	65561														
35																
36				TOTAL DIANA ARNOLD							į.			I		
37																
38	08/27/15	63058														
39	09/18/15	63250														
40	10/15/15	63497														
41	11/19/15	63820														
42	11/19/15	63820	W.P.C	KAEC ANNUAL MTG												
43	12/02/15	64002	KAEC	COORDINATED DIRECTOR TRAININ	NG											
44	12/17/15	64031														
45	01/21/16	64257	DATILABOADON	CEC MODIFILOD												
46	01/21/16	64257	PAT HARGADON	CFC WORKSHOP												
47	02/25/16	64514														
48	03/21/16	64720														
49	04/28/16	64989														
50	05/19/16	65148														
51	06/23/16	65398														
52	07/14/16	65562														
53						_					_					
54				TOTAL PAT HARGADON		I I				ľ				ı	I	
55	00/27/	£36.0						=:								
56	08/27/15	63046			300.00			4.60				556.31	(3.48)			857.43

Shelby Energy Cooperative Case No. 2016-00434 Director Fees and Expenses

4	DATE	CHECK	VENDOR NAME	DESCRIPTION	Regular	Special	Per Diem	Mileage	Registration	Hotel	Meals	Medical	Allocate to Subsidiary	Inlcude	Exclude	Tetal
5	DAIL	CITECIA	12.1501111.1112	200m 110m	перши	opeon	, c. biein	тинсавс	WEBISH BUILDIN	110101	1910013	Micaicai	Jubarotety	meade	LACIOUE	TOTAL
57	09/18/15	63241			-			_								
58	10/15/15	63483						=								
59	10/19/15	63603	VISA	NRECA REGIONAL CONFERENCE												
60	10/26/15	63682	R WAYNE STRATTON	NRECA REGIONAL CONFERENCE			_			_						
61	11/19/15	63815														
62	12/17/15	64026														
63	01/15/16	64220	R WAYNE STRATTON	NRECA REGIONAL CONFERENCE												_==
64	01/21/16	64250						_								
65	02/25/16	64501											_			
66	03/21/16	64712														
67	04/28/16	64980						=								
68	05/19/16	65139						=								
69	06/01/16	65406	GENERAL INFORMATION S	V BACKGROUND CHECK - STRATTON				_								
70	06/23/16	65385	R WAYNE STRATTON	EKPC ANNUAL MEETING				_								
71	06/23/16	65385										_				
72	06/30/16	65611	ABSO - A STERLING COMPA	AI BACKGROUND CHECK - STRATTON									_			
73	07/14/16	65554											_			
74	07/19/16	65666	VISA	NRECA/CFC REG MG												
75	VAR	VAR	HEALTHSMART BENEFIT	ADM FEE												
76	VAR	VAR	EAST KENTUCKY POWER C													
77				.												
78				TOTAL R WAYNE STRATTON	_									_		
79						•										
80	08/27/15	63055														
81	09/18/15	63246														
82	10/15/15	63492														
83	11/19/15	63818														
84	12/07/15	64002	KAEC	KAEC ANN. MTG							_		_			
85	12/17/15	64029											_			
86	01/21/16	64255														
87	02/25/16	64511														
88	03/21/16	64717														
89	04/28/16	64987														
90	05/19/16	65144														
91	06/23/16	65392														
92	06/23/16	65392		EKPC ANNUAL MEETING									_			
93	07/14/16	65559														
94								·								
95				TOTAL RANDY STEVENS		1			Ĩ					ſ		
96							-		_	-	- -			-	-	
97	08/27/15	63047														
98	09/18/15	63242														
99	10/15/15	63484														
100	11/19/15	63816														
101	11/19/15	63816	ROGER G. TAYLOR, JR.	KAEC ANNUAL MTG	_											
102	12/02/15	64002	KAEC	COORDINATED DIRECTOR TRAININ	IG											
103	12/17/15	64107														
104	01/21/16	64251														
105	02/25/16	64502														
106	03/21/16	64713														
107	04/28/16	64981														

Shelby Energy Cooperative Case No. 2016-00434 Director Fees and Expenses

2

	DATE	CHECK	VENDOR NAME	DESCRIPTION	Domilar	Coorial	Per Diem	Milozoo	Pagistration	Hotel	Moole	Medical	Allocate to Subsidiary	inicude	Exclude	Total
4 5	DATE	CRECK	VENDUR NAME	DESCRIPTION	Regular	Special	rei Dieili	Mileage	Registration	посел	Meals	Medical	Subsidiary	micage	EXCUDE	rotal
108	05/19/16	65140														
109	05/13/16	65386														
110	07/14/16	65555														
111	07/14/10	03335														
112				TOTAL ROGER TAYLOR				_								
113										•	•					
114	08/19/15	63136	VISA	BOARD MEETING EXPENSE												_
115	08/31/15	63180	SHELBY ENERGY COOPERAT								=					
116	08/31/15	63180		3816 BOARD MEETING SUPPLIES												
117	09/18/15	63314	VISA	8/2015 BRD MTG - MEALS												
118	09/18/15	63366	VISA	BOARD MEETING EXPENSE												
119	10/07/15	63522	BELL HOUSE LLC	BOARD MEETING EXPENSE												
120	10/19/15	63616	VISA	BOARD MEETING EXPENSE							=					
121	11/18/15	63788	HILLTOP PRODUCE INC	BOARD MEETING EXPENSE												=
122	11/18/15	63858	VISA	BOARD MEETING EXPENSE												
123	12/17/15	64028	DON PRATHER	KAEC ANNUAL MTG												
124	12/17/15	64042		BOARD MEETING EXPENSE												
125	01/21/16	64252		BOARD MEETING EXPENSE												
126	01/31/16	64301	DEBRA MARTIN	BOARD MEETING EXPENSE												=
127	02/17/16	64545	VISA	BRD MTG SUPPLIES												
128	02/25/16	64504		BOARD MEETING EXPENSE							_					
129	03/20/16	0.30.	VISA	CERTIFICATE FRAMES FOR DIRECT	ORS											
130	03/20/16	64783	VISA	BOARD MEETING EXPENSE	5115						_					
131	03/21/16	64714		BOARD MEETING EXPENSE												
132	04/18/16	65010	VISA	BOARD MEETING EXPENSE												
133	04/28/16	64994		BOARD MEETING EXPENSE							.=					_
134	05/19/16	65227	VISA	BOARD MEETING EXPENSE							==					
135	05/19/16	65160		BOARD MEETING EXPENSE							_					
136	06/19/16	65445	VISA	BOARD MEETING EXPENSE							=					_
137	07/19/16	65666	VISA	BOARD MEETING EXPENSE												
138	07/31/16	65708		BOARD MEETING EXPENSE							=					
139	VAR	VAR	NRECA	NRECA DIRECTOR AD&D							_			_		
140	VAR	VAR	DOM LIABILITY INSURANCE													
141																
142				TOTAL GENERAL EXPENSES	_	_	_	_	-	-		_	_			
143																
144				TOTAL DIRECTOR EXEPENSES	21,300.00	_	2,000.00	2,015.18	1,477.00	1,295.14	3,499.37	70,829.89	(247.08)	4.333.93	108.00	106,611.43
145		Disallow for	rate-making purposes:		·		•	•					•			•
146			Director Hargadon	KAEC annual mtg												
147			Director Stevens	EKPC annual mtg												
148			Director Taylor	KAEC annual mtg												
149			Don Prather	KAEC annual mtg												
150			All Directors	Per diems												
151			All Directors	Medical												
152				_	73,180.71											
153				_	<u> </u>											

SHELBY ENERGY COOPERATIVE, INC. Shelbyville, Kentucky

POLICY NO. 110

DIRECTORS' FEES

I. OBJECTIVE

To establish a Director's fee for attendance at meetings in accordance with Shelby Energy Cooperative's bylaws.

II. CONTENT

- 1. Directors shall receive a fee of \$300 per month for the time necessary for preparation prior to the meeting and for attendance at Shelby Energy Board meetings and the annual member meeting.
- 2. While serving on committees of associated organizations or attending other appropriate meetings such as national, regional, state and special meetings of cooperative groups or organizations or while otherwise attending to business of Shelby Energy or functioning as a representative of Shelby Energy, directors will be paid a fee of \$100 per day for each day of the meeting they attend, plus their actual business expenses as covered in Board Policy No. 107. Shelby Energy shall not pay attendance fees or reimburse business expenses to the extent they are paid or reimbursed by other organizations.
- 3. For travel to out-of-state meetings, Directors will be allowed a maximum of one day of travel time each way. The \$100 per day fee applies to travel time, not to expenses.

III. RESPONSIBILITY

The Chairman of the Board is responsible for the administration of and compliance with this policy.

Reference:	BP 107				
Adopted:	02/02/84				
Revised:	08/29/85	10/27/88	07/01/98	04/22/04	04/28/05
Reviewed:	06/24/99	07/31/07	07/14/11	05/24/13	07/16/15

Exhibit 11 Page 1 of 7 Witness: James Adkins

Shelby Energy Cooperative Case No. 2016-00434 Miscellaneous Expenses

Amounts removed from Account 930, Miscellaneous Expenses for rate-making purposes include employee meals and picnics, gifts, flower funds for death in families, amounts paid for nominating committee, and others

Annual meeting scholarships, prizes, and giveaways have been removed for rate-making purposes. These costs are included in Account 930.20, Annual Meeting.

The amounts have been removed as follows:

Annual meeting expenses	1,732.48
Thirteen months of Ky Living magazine	6,607.25
Other miscellaneous expenses	8,951.74
	17,291.47

Shelby Energy Cooperative Case No. 2016-00434 Account 930 - Miscellaneous General Expenses July 31 2016

Line <u>No</u>			
1	Industry Association Dues	\$	61,408
2	Stockholder and Debt Servicing Expenses		-
3	Institutional Advertising		-
4	Conservation Advertising		-
5	Rate Department Load Studies		-
6	Director's Fees and Expenses		106,611
7	Dues and Subscriptions ("Kentucky Living")		87,402
8	Annual Meeting		27,113
9	Miscellaneous		177,963
10	Total	\$	460,498
	Account 930.20, Miscellaneous	\$	353,886
	Account 930.21, Director		106,611
		<u>\$</u>	460,498

658.70

Page 3 of 7
Witness: James Adkins

SHELBY ENERGY COOPERATIVE CASE NO. 2016-00434

2

3

09/18/15 63332 VISA

63

MISCELLANEOUS EXPENSES - ACCOUNT 930.2

4					
5 6	DATE	CHECK	VENDOR NAME	DESCRIPTION	AMOUNT
7	08/04/15	63018	EAST KENTUCKY POWER COOP	ANNUAL REPORT AND HANDOUTS	250.00
8	08/05/15	62963	KAEC	ENTERTAINMENT	575.00
9	08/05/15	62963	KAEC	ANNUAL MEETING SETUPS	3,612.40
10	08/05/15	62963	KAEC	BUCKETS AND BULBS	3,831.90
11	06/14/16	65338	AARON BIBELHAUSER	ENTERTAINMENT	1,000.00
12	06/16/16	65332	SHELBY ENERGY COOPERATIVE	FOOD AND FOOD BUCKS	200.00
13	06/19/16	65434	VISA	EMPLOYEE NAME BADGES	188.90
14	06/19/16	65434	VISA	BANNER	279.84
15	06/19/16	65434	VISA	SMALL AMERICAN FLAGS	148.12
16	06/19/16	65434	VISA	BIKES & HELMETS	332.48 x
17	06/19/16	65434	VISA	SETUPS AND SUPPLIES	92.47
18	06/20/16	65324	SHELBY ENERGY COOP., INC.	PRIZES AND GIVEAWAYS	1,000.00 x
19	06/20/16	65327	HENRY COUNTY SHERIFF	DONATIONS (EMS, FIRE DEPT. ETC.)	400.00 x
20	06/20/16	65333	EMINENCE ROTARY	MEALS	500.00
21	06/20/16	65405	CLASSIC PRINTING INC	PRINT ANNUAL REPORT	106.00
22	06/23/16	65401	JMB BIOLOGICAL SERVICES LLC	ENTERTAINMENT	275.00
23	06/23/16	65481	HENRY COUNTY FOOD SERVICE	BUILDING RENTAL & JANITORIAL FEE	240.24
24	06/23/16	65481	HENRY COUNTY FOOD SERVICE	MEALS	1,890.99
25	06/30/16	65608	THE SENTINEL NEWS	ADVERTISING - NEWSPAPER	1,430.00
26	07/01/16	65615	CAPCITY COMMUNICATIONS CORP	ADVERTISING - RADIO	557 <i>.</i> 98
27	07/06/16	65549	HENRY COUNTY	BUILDING RENTAL & JANITORIAL FEE	671.90
28	07/06/16	65549	HENRY COUNTY	MEALS	361.50
29	07/19/16		VISA	GOLF CARTS	556.50
30	06/20/16	65328	BEDFORD ROTARY CLUB	MEALS	500.00
31	06/20/16	65323	SHELBYVILLE ROTARY	MEALS	500.00
32	VAR	VAR	EMPLOYEE LABOR AND BENEFITS	ANNUAL MTG LABOR/BENEFITS	42,983.03
33				Subtotal Annual Meeting Expenses	62,484.25
34					
35	08/01/15	63201	NEW HORIZONS CLC LOUISVILLE	VP ENG TRAINING-3 CLASSES	751.80
36	08/01/15	63201	NEW HORIZONS CLC LOUISVILLE	VP ENG TRAINING-2 CLASSES	501.20
37	08/17/15	62997	POWER SYSTEM ENGINEERING INC	ACCTG & FINANCE REGISTRATION	395.00
38	08/17/15	62997	POWER SYSTEM ENGINEERING INC	CEO REGISTRATION	395.00
39	08/17/15	62997	POWER SYSTEM ENGINEERING INC	CONS ACCT VP/MGR REGISTRATION	395.00
40	08/19/15	63121	VISA	LINEMAN'S SAFETY TRAINING	1,799.41
41	08/19/15	63122	VISA	NRECA TAX & FIN CONF EXPENSES	783.34
42	08/19/15	63123	VISA	MEM SVS MGR/VP - BRAND MTG	473.70
43	08/19/15	63123	VISA	SAFETY SPV - OSHA TRAINING	462.20
44	08/19/15	63123	VISA	EMP. TRAINING - LINEMAN'S SAFETY TRNG	110.90
45	08/19/15	63125	VISA	EMP. TRAINING - LINEMAN'S SAFETY TRNG	219.68
46	08/19/15	63133	VISA	NRECA A&F CONF EXPENSES	936.23
47	08/19/15	63137	VISA	EMPLOYEE MEETINGS-OPERATIONS	195.95
48	08/19/15	63137	VISA	LINEMAN'S SAFETY TRAINING	169.77
49	08/27/15	63162		EMPLOYEE TRAINING - CONSTRUCTION	205.84
50	08/31/15	63095	DENISE HUME	NRECA ACCT & FIN CONF EXP	244.73
51	08/31/15	63134	TRALESE MORGAN	HR GENERALIST CONF EXPENSES	123.05
52	08/31/15	63187	DEBRA MARTIN	CEO - MILEAGE	156.98
53	09/01/15		NRECA	EXECUTIVE COMPENSATION PLAN CONF	500.00
54	09/01/15		EXECUTRAIN OF KENTUCKY INC	EMPLOYEE SAFETY TRAINING	280.00
55	09/07/15		WILL'S GRILL	CONTRACTOR'S DINNER	935.40 x
56	09/07/15	63173	HR ENTERPRISE, INC.	WAGE & SALARY PLAN	370.00
57	09/09/15	63277	KAEC	EXECUTIVE ASST CONF REGISTRATION	884.00
58	09/09/15	63277		CEO - BUSINESS OF PROF. WOMEN	884.00
59	09/09/15	63277	KAEC	CONS ACCT VP/MGR - CONF REGISTRATION	884.00
60	09/18/15		VISA	UNDERGROUND WORKSHOP EXP - 5 EMPLOYER	•
61	09/18/15	63314		CONTRACTOR'S DINNER	432.82 x
62	09/18/15	63330		EMPLOYEE TRAINING - CONSTRUCTION	151.00
	00/10/15	62227	VIICA	CEO MIDECA DECIONAL COME EXPENSES	CEO 70

CEO - NRECA REGIONAL CONF EXPENSES

Page 4 of 7

784.50

Witness: James Adkins

SHELBY ENERGY COOPERATIVE 1 CASE NO. 2016-00434 2

12/11/15 64008 TENNESSEE VALLEY PUBLIC

120

MISCELLANEOUS EXPENSES - ACCOUNT 930.2

			· · · · · · · · · · · · · · · · · · ·	THEODOTT SSUE	
4 5	DATE	CHECK	VENDOR NAME	DESCRIPTION	AMOUNT
6					
64	09/18/15	63332	VISA	SAFETY SPV - CLCP CONF EXPENSES	492.70
65	09/18/15	63356	VISA	CONTRACTOR'S DINNER	169.68 x
66	09/18/15	63360	VISA	KY MATERIAL MGR CONF EXPENSES	378.53
67	09/18/15	63362	VISA	EMPLOYEE FUNCTIONS/RECREATION	103.74
68	09/18/15	63367	VISA	NRECA HR CONF EXEPNSES	1,062.94
69	09/18/15	63368	VISA	OSHA TRAINING CONF EXPENSES	985.80
7 0	09/18/15	63368	VISA	EMPLOYEE MEETINGS-OPERATIONS	182.56
71	09/25/15	63288	SHELBY ENERGY COOPERATIVE	EMPLOYEE FUNCTIONS/RECREATION	200.00
72	09/30/15	63380	DEBRA MARTIN	CEO - MILEAGE	156.40
73	09/30/15	63390	MARY FEDERLE	NRECA CONF EXPENSES	376.63
74	09/30/15	63424	ANGELA CRUMPTON	POWER UP CONF EXPENSES	429.85
75	09/30/15	63516	TENNESSEE VALLEY PUBLIC	VP CONS ACCT EXPENSES	1,364.25
76	09/30/15	63516	TENNESSEE VALLEY PUBLIC	OFFICE SERVICES EXPENSES	1,364.25
77	09/30/15	63516	TENNESSEE VALLEY PUBLIC	EXECUTIVE ASST CONF EXPENSES	1,364.25
78	09/30/15	63516	TENNESSEE VALLEY PUBLIC	CONSTRUCTION CONF EXPENSES	853.50
79	10/08/15	63546	KENTUCKY CHAMBER OF COMMERCE	ACCTG & FINANCE REGISTRATION	595.00
80	10/08/15	63546	KENTUCKY CHAMBER OF COMMERCE	ACCTG & FINANCE REGISTRATION	297.50
81	10/16/15	63515	SHELBY COUNTY CHAMBER	CONFERENCE TRAINING EXPENSES	387.00
82	10/19/15	63571	VISA	CEO - NRECA REGIONAL MEETING	154.11
83	10/19/15	63579	VISA	IT TECH MEETINGS	138.12
84	10/19/15	63592	VISA	SAFETY TRAINING CONF EXPENSES	999.00
85	10/19/15	63599	VISA	EMPLOYEE PICNIC	1,281.10 x
86	10/19/15	63603	VISA	OPERATIONS/ENG CONF EXPENSES	2,171.77
87	10/19/15	63605	VISA	SAFETY TRAINING DAY CHAIRS/LUNCHBOXES	2,885.85
88	10/19/15	63605	VISA	MEM SVS MGR/VP - CONF EXPENSES	642.33
89	10/19/15	63605	VISA	SAFETY TRAINING EXPENSES	472.32
90	10/19/15	63616	VISA	POWER UP CONFER EXPENSES	984.77
91	10/19/15	63640	VISA	SAFETY TRAINING EXPENSES	120.42
92	10/19/15		VISA	CONS ACCT VP CONF EXPENSES	480.97
93	10/19/15		VISA ,	EMPLOYEE MEETINGS-MEMBER SERVICE	258.45
94	10/19/15		VISA	EXECUTIVE ASST CONF EXPENSES	239.73
95	10/25/15	63598	HR ENTERPRISE, INC.	UNION CONSULTING	680.00
96	10/25/15	63598	HR ENTERPRISE, INC.	HR CONF REGISTRATION	480.00
97	10/31/15	63591	DEBRA MARTIN	CEO - MILEAGE	215.63
98	1 0/31/1 5	63595	DENISE HUME	ACCTG & FINANCE CONF EXPENSES	140.30
99	11/01/15	63828	NRECA	SAFETY TRAINING CONF REGISTRATION	1,950.00
100	11/16/15	63824	KAEC	MEMBER SERVICE TRAINING CONF	190.00
101	11/18/15	63762	GRIGSBY-STILTZ CATERING, LLC	SAFETY TRAINING MEALS	269.40
102	11/18/15	63842		CEO - NRECA REGIONAL CONF EXP	298.15
103	11/18/15	63851	VISA	SAFETY TRAINING CONF EXPENSES	595.00
104	11/18/15	63859	VISA	ADVERTISE JOB POSTING	577.60
10 5	11/18/15	63859	VISA	CERTIFICATE FRAMES	248.04
106	11/18/15	63859	VISA	EMPLOYEE STAFF TRAINING CONF	142.49
107	11/18/15	63860	VISA	SAFETY TRAINING CONF EXPENSES	1,274.34
108	11/19/15	63790	HR ENTERPRISE, INC.	HR TRAINING REGISTRATION	440.00
109	11/30/15	63869	DEBRA MARTIN	CEO - MILEAGE	185.15
110	12/01/15	63862	LOUISVILLE IMPROVISORS	EMPLOYEE FUNCTIONS/RECREATION	600.00
111	12/01/15	64056	NEW HORIZONS CLC LOUISVILLE	I.T. TRAINING CONFERENCE EXPENSES	2,099.00
112	12/03/15	63966	CLASSIC PRINTING INC	BLANK BUSINESS CARD	106.00
113	12/04/15	64221	SCIENCE HILL INN	EMPLOYEE FUNCTIONS/RECREATION	3,060.00
114	12/07/15	64002	KAEC	CEO - KAEC ANNUAL MEETING	148.00
115	12/09/15	64071	STG LLC	INVESTIGATING CONF-CONSTRUCTION SUPR	1,416.68
116	12/09/15	64071	STG LLC	INVESTIGATING CONF-SAFETY	708.33
117	12/09/15	64071	STG LLC	INVESTIGATING CONF-VP OPERATIONS	708.33
118	12/09/15	64071	STG LLC	INVESTIGATING CONF-VP ENGINEERING	708.33
119	12/09/15	64071	STG LLC	INVESTIGATING CONF-HR SPECIALIST	708.33
***	13/11/16	64000	TEMMESSEE VALLEY BUILDING	CONSTRUCTION COME EXPENSES	704.50

CONSTRUCTION CONF EXPENSES

TIVE Page 5 of 7
Witness: James Adkins

SHELBY ENERGY COOPERATIVE CASE NO. 2016-00434

MISCELLANEOUS EXPENSES - ACCOUNT 930.2

4 5	DATE	CHECK	VENDOR NAME	DESCRIPTION .	AMOUNT
6					200.00
121	12/16/15	64051	KAEC	CONSTRUCTION CONF REGISTRATION	200.00
122	12/18/15	64007	GRIGSBY-STILTZ CATERING, LLC	SAFETY MEETING MEALS CEO - KAEC ANNUAL MEETING EXPENSES	633.88 335.06
123	12/20/15	64091	VISA	EMPLOYEE FUNCTIONS/RECREATION	269.07
124	12/20/15	64094	VISA	•	550.00
125	12/20/15	64097	VISA	CEO - NRECA ANNUAL MEETING REG	595.00
126	12/20/15	64098 64098	VISA VISA	INVESTIGATING CONF-HR SPECIALIST INVESTIGATING CONF-CONSTRUCTION SUPR	493.88
127	12/20/15 12/20/15	64098	VISA	INVESTIGATING CONF-CONSTRUCTION SUPK	453.66
128	12/20/15	64098	VISA	CEO - NRECA ANNUAL MEETING EXP	448.70
129 130	12/20/15	64099	VISA	EMPLOYEE COFFEE AND SUPPLIES	210.75
131	12/20/15	64103	VISA	SUPPLIES - EQUIPMENT < \$2,500.00	665.89
132	12/20/15	64103	VISA	SUPPLIES - MISCELLANEOUS	449.56
133	12/20/15	64103	VISA	SUPPLIES - MISCELLANEOUS	103.88
134	12/20/15	64104	VISA	ADVERTISE JOB POSTING	791.75
135	12/20/15	64144	VISA	OSHA CONF EXPENSES	385.85
136	12/20/15	64144	VISA	KAEC SAFETY COORD CONF EXPENSES	200.11
137	12/30/15	64060	DEBRA MARTIN	CEO - MILEAGE	104.08
138	01/04/16	64166	NEW HORIZONS CLC LOUISVILLE	I.T. WINDOWS SERVER CONF EXPENSES	2,099.00
139	01/04/16	64370	TENNESSEE VALLEY PUBLIC	DUES - OTHER ORGANIZATIONS	500.00
140	01/06/16	64200	KAEC	SAFETY COORDINATOR CONF EXP	135.00
141	01/07/16	64171	EXECUTRAIN OF KENTUCKY INC	EMPLOYEE TRAINING EXPENSES	2,587.50
142	01/19/16	64314	VISA	CLCP TRAINING CONF EXPENSES	663.70
143	01/19/16	64314	VISA	VP MEM SVC CONF EXPENSES	315.70
144	01/19/16	64317	VISA	GEN. MISCPHOTO BACKDROP	102.78
145	01/19/16	64328	VISA	ADVERTISE JOB POSTING	199.00
146	01/19/16		VISA ·	ACCTG & FINANCE CONF REGISTRATION	500.00
147	01/19/16		VISA	MEMBER SERVICE TRAINING CONF REG	375.00
148	01/21/16	64273	URISA	DUES - OTHER ORGANIZATIONS	· 125.00
149	01/31/16	64349	CODY PARKS	IT DEPARTMENT CONF MILEAGE	129.60
150	01/31/16	64352	TRALESE MORGAN	HR GENERALIST CONF MILEAGE	146.88
151	02/01/16	64484	ABSO - A STERLING COMPANY	EMPLOYMENT SCREENINGS	104.33
152	02/03/16	64406	KAEC	DUES - OTHER ORGANIZATIONS	300.00
153	02/17/16	64470	HR ENTERPRISE, INC.	EMPLOYEE TRAINING CONF FEE	2,550.00
154	02/17/16	64539	VISA	EMPLOYEE MTG MEALS	169.57
155	02/17/16	64544	VISA	CFO FORUM CONF EXPENSES	616.70
156	02/17/16	64544	VISA	CFO WEBINAR FEE	199.00
157	02/17/16	64545	VISA	ANNUAL BP! RENEWAL CERT.	300.00
158	02/17/16	64545	VISA	MGMT STAFF TRAINING MEALS	186.56
159	02/17/16	64549	VISA	EMPLOYEE MTG MEALS	175.79
160	02/17/16	64552	VISA	EMPLOYEE MTG MEALS	222.92
161	02/17/16	64553	VISA	EMPLOYEE MTG-OPERATIONS MEALS	153.05
162	02/22/16	64497	KAEC	DUES - OTHER ORGANIZATIONS	234.59
163	02/29/16	64589	EXECUTRAIN OF KENTUCKY INC	EMP TRN - CONSTRUCTION CREWS	560.00
164	02/29/16	64614	DENISE HUME	CFC FORUM EXP VP FINANCE	436.46
165	02/29/16	64633	KY COUNCIL OF COOPERATIVES	DUES - OTHER ORGANIZATIONS	200.00
166	03/09/16	64678	KAEC	OPERATION/ENG ASST CONF FEE	199.00
167	03/09/16	64678	KAEC	EXECUTIVE ASST CONF FEE	199.00
168	03/20/16	64797		NRECA CONNECT CONF REGISTRATION	830.00
169	03/20/16	64804	VISA -	EMPLOYEE MTG MEALS	725.94
170	03/20/16	64804	VISA	MGMT STAFF TRAINING DAY MEALS	144.88
171	03/20/16	64804	VISA	2016 LINEMAN'S SAFETY TRNG EXP	100.73
172	03/20/16		VISA	ADVERTISE JOB POSTING	911.44
173	03/20/16		VISA VISA	EMPLOYEE/STFF TRNG - MISC	136.40
174	03/20/16 03/20/16	64844	VISA	KAEC RIGHT-OF-WAY MGR MTG EXP	240.46
175	03/20/16	V4044	VISA	CLCP TRAINING CONF SAFETY SUPRVISOR	1,146.99
176 177	03/20/16	64746	HR ENTERPRISE, INC.	CFC FORUM EXP - ACCTG SUPER HR CONF REGISTRATION	530.46
111	03/23/10	U-T/4U	THE ENTIRE INIDE, HAC.	III COM: REGISTRATION	1,240.00

SHELBY ENERGY COOPERATIVE Page 6 of 7
CASE NO. 2016-00434 . Witness: James Adkins

MISCELLANEOUS EXPENSES - ACCOUNT 930.2

4 5	DATE	CHECK	VENDOR NAME	DESCRIPTION	AMOUNT
6 178	03/29/16	64850	KAEC	CONSTRUCTION CONF REGISTRATION	1,725.00
179	04/04/16	64785	SHELBY COUNTY CHAMBER	DUES - OTHER ORGANIZATIONS	1,199.40 x
180	04/18/16	64909	JARED ROUTH	ACCTG & FINANCE CONF EXPENSES	152,41
181	04/18/16		VISA	EMPLOYEE SAFETY MTG MEALS	387.01
182	04/18/16		VISA	NOMINATING COMMITTEE	270.68 x
183	04/18/16		VISA	TRI-STATE ACCTG CONF EXP	553.29
184	04/18/16	65009	VISA	HR CONFERENCE EXPENSES	404.96
185	04/18/16	65010	VISA	NRECA ACCTG & FIN CONF REGISTRATION	1,530.00
186	04/18/16	65010	VISA	SALES & USE TAX SEMINAR REGISTRATION	374.00
187	04/18/16	65010	VISA	HOME BUILDERS ASSOC CONF	125.00
188	04/19/16	64938	JARED ROUTH	NRECA ACCTG & FIN CONF EXP	493.46
189	04/19/16	64950	CLASSIC PRINTING INC	PROXY CARDS AND POSTAGE	560.13
190	04/20/16	65044	KAEC	I.T. CONFERENCE EXP	· 153.00
191	04/26/16	65073	FAYETTE GRAPHICS, INC	CALENDARS AND HANDOUTS TO MEMBERS	2,428.10 x
192	04/28/16		GRIGSBY-STILTZ CATERING, LLC	LINEMAN MTG MEALS	141.51
193	04/30/16	65011	DENISE HUME	NRECA ACCTG & FIN CONF EXP	192.24
194	04/30/16	65033	TRALESE MORGAN	HR GENERALIST - MILEAGE	131.76
195	04/30/16	65062	INDIANA ELECTRIC COOPERATIVE	TRI-STATE ACCT CONF REGISTRATION -	. 200.00
196	05/10/16	65108	KAEC	HR GENERALIST - TRAININGS EXPENSES	120.01
197	05/16/16	65131	KAEC	CONSTGRUCTION TRAINING SEMINAR	491.00
198	05/16/16	65195	NAT'L RURAL ELEC. CO-OP ASSN	SAFETY SPV - CLCP TRAINING	2,050.00
199	05/19/16	65204	VISA	GIS/ENG FUTURA CONFERENCE EXP	578.70
200	05/19/16 05/19/16	65204 65223	VISA VISA	MEM SVS MGR/VP - BRAND MTG	554.70
201	05/19/16	65224	VISA	EMP RECOGNITION & AWARDS HOT LINE TRAINING SKILLS CONF - EMP	1,764.90 x
202 203	05/19/16	65227	VISA	TAX & ACCT CONFERENCE EXP	1,585.10 574.40
203	05/20/16	65143	KAEC	ACCT & FINANCE CONF - 4 EMP.	500.00
205	05/23/16	65155	DENISE HUME	CFC FINANCIAL FORUM - 2 EMP EXPENSES	602.00
206	05/31/16	65220	TRALESE MORGAN	HR GENERALIST - MILEAGE	105.30
207	05/31/16	65249	PERRYVILLE EMBROIDERY LLC	EMPLOYEE APPAREL - ANN. MTG.	953.21
208	05/31/16	65265	WILLIAM MOORE	ENGR DEPT - MILEAGE	124.20
209	06/06/16	65299	BACKYARD BOUNCE, INC.	MISCELLANEOUS	147.43
210	06/07/16	65281	CLASSIC PRINTING INC	2 SIDED COLOR TRIFOLD	2,189.00
211	06/10/16	65307	JARED ROUTH	CFC FORUM EMPLOYEE EXPENSES	1,260.06
212	06/14/16	65286	HR ENTERPRISE, INC.	HR CONF REGISTRATION	990.00
213	06/19/16	65422	VISA	COFFEE MAKER	816.88
214	06/19/16	65427	VISA	COFFEE SUPPLIES	221.63
215	06/19/16	65436	VISA	MAPPING SUPPLIES	281.73
216	06/19/16	65440	VISA	CFC FORUM EXPENSES	1,093.00
217	06/19/16	65443	VISA	SAFETY TRAINING SUPPLIES	107.47
218	06/19/16	65445	VISA	OPERATIONS & ENG ADM ASST CONF EXP	1,287.70
219	06/19/16	65445	VISA ,	POWER UP CONFERENCE EXP	1,287.70
220	06/19/16	65445	VISA	NUTSEA OPERATIONS CONFERENCE REG	650.00
221	06/20/16	65325	HENRY CO.CHAMBER OF COMMERCE	DUES - OTHER ORGANIZATIONS	300.00 x
222	06/21/16	65353	CANDICE WAFORD	MBR SVCS MEETING EXPENSES	114.00
223	06/30/16	65429	DENISE HUME	KAEC ACCT & FINANCE CONF EXPENSES	105.84
224	06/30/16 06/30/16	65438 65482	MARY FEDERLE ANGELA CRUMPTON	CONS ACCT VP/MGR - MILEAGE 208	112.32
225	06/30/16	65611	ABSO - A STERLING COMPANY	SAFETY DAY MEALS	125.96
225 227	07/04/16	65516	HR ENTERPRISE, INC.	EMPLOYMENT SCREENINGS HR EMPLOYEE TRAINING	554.71 3,690.00
228	07/04/10	65564	CLASSIC PRINTING INC	BUSINESS CARDS 17 EMPLOYEES	810.90
229	07/18/16	65582	JEFF SCOTT	FUTURA CONFERENCE EXPENSES	147.00
230	07/18/16	65594	WILLIAM MOORE	GIS/ENGINEERING TECH CONF EXP	147.00
231	07/19/16	65651	VISA	FUTURA CONF EMPLOYEE EXPENSES 4 EMP	332.93
232	07/19/16	65656	VISA	GIS/ENGINEERING TECH CONF EXP	215.00
233	07/19/16		VISA	MEMBER SERVICES CONFERENCE EXPENSES	760.92
234	07/19/16	65666	VISA	CEO - NRECA REGIONAL MEETING EXP	1,064.70

Exhibit 11 Page 7 of 7 Witness: James Adkins SHELBY ENERGY COOPERATIVE

CASE NO. 2016-00434 MISCELLANEOUS
EXPENSES - ACCOUNT

284

4			93	0.2	
5	DATE	CHECK	VENDOR NAME	DESCRIPTION	AMOUNT
6					
235	07/19/16	65666	VISA	EXECUTIVE ASST CONF TRAINING EXPENSES	1,064.70
236	07/19/16	65666	VISA	EMPLOYEE TRAINING CONF- STAKING ENG	643.70
237	07/19/16	65666	VISA	HR TRAINING CONF EXPENSES	550.00
238	07/19/16		VISA	HR JOB POSTING AD: MGR ENG	199.00
239	07/19/16		VISA	HR JOB POSTING AD: SAFETY COORD	199.00
240	07/19/16		VISA	HR JOB POSTING AD: STAKING TECH	199.00
241	07/20/16	65579	DENISE HUME	NRECA ACCT & FINANCE CONF	247.00
242	07/20/16	65599	JARED ROUTH	NRECA ACCT & FINANCE CONF	247.00
243	07/20/16	65612	KELLY MICHELS	CONSTRUCTION EMPLOYEE TRNG CONF	115.00
244	07/20/16	65613	RICHARD SPOONAMORE	CONSTRUCTION EMPLOYEE TRNG CONF	115.00
245	07/20/16	65614	TYLER WORKMAN	CONSTRUCTION EMPLOYEE TRNG CONF	115.00
246	07/20/16	65619	BRANDON KEYTON	CONSTRUCTION EMPLOYEE TRNG CONF	115.00
247	07/31/16	65688	JEFF SCOTT .	EMP TRNG - STAKING ENGINEER	143.04
248	07/31/16	65717	JARED ROUTH	FINANCIAL & ACCTNG CONF EXPENSES	1,150.45
249	07/31/16	65808	FUTURA SYSTEMS, INC.	EMPLOYEE TRAINING SEMINAR EXPENSES	1,172.50
250	07/31/16	65808	FUTURA SYSTEMS, INC.	EMP TRAINING - STAKING - J SCOTT	525.00
251	07/31/16	65808	FUTURA SYSTEMS, INC.	EMPLOYEE TRAININGS- GIS/ENG TECH	525.00
252	• •			Subtotal Miscellaneous Expenses	130,557.91
253					
254	VAR	VAR		EMPLOYEE MILEAGE REIMBURSEMENT	6,669,44
255	VAR	VAR		FLOWERS	365.34 x
256	VAR	VAR		UTILITIES - TELEPHONE	
257	VAR	VAR	SAFETY, EMPLOYEE TRAINING - MEALS, SUPPLIE		309.78 2,217.61
258	VAR	VAR		MISCELLANEOUS	2,471.68
259				Subtotal Individually less than \$100	12,033.85
260				5 5 5 5 5 5 5 5 5 5 5 5 5 5 5 5 5 5 5	12,033.03
261	8/1/2015	62844	KAEC	KENTUCKY LIVING	6,607.25 x
262	08/20/15	63042	KAEC	KENTUCKY LIVING	6,604.14
263	09/17/15	63277	KAEC	KENTUCKY LIVING	6,607.25
264	10/8/2015	63476	NRECA	ANNUAL DUES	22,666.00
265	10/21/15	63543	KAEC	KENTUCKY LIVING	6,612.32
266	11/18/15	63824	KAEC	KENTUCKY LIVING	6,614.92
267	12/01/15	63980	SHELBY COUNTY FARM BUREAU	DUES - OTHER ORGANIZATIONS	50.00 x
268	12/17/15	64051	KAEC	KENTUCKY LIVING	6,586.68
269	12/21/15	64037	CUMBERLAND CHAPTER OF URISA		25.00 x
270	1/16/2016	64294	KAEC	ANNUAL DUES	38,742.49
271	01/21/16	64334	KAEC	KENTUCKY LIVING	6,574.65
272	02/15/16		KAEC	KENTUCKY LIVING	6,576.75
273	03/18/16	64739		KENTUCKY LIVING	6,572.04
274	04/21/16	65044	KAEC	KENTUCKY LIVING	6,572.54
275	05/18/16	65164	KAEC	KENTUCKY LIVING	6,574.13
276	06/15/16	65343	KAEC	KENTUCKY LIVING	8,186.56
277	07/20/16	65621		KENTUCKY LIVING	6,637.42
278	,			Subtotal Dues and Magazine	148,810.14
279	,				170,010.14
280				Total Account 930.2	353,886.15
281				, star recourse store	200,000.13
282				Remove for rate-making purposes	17,562.15 x
283				wemose to Late-making barbases	11,300c.13 A
200					

1 2 3 4 5 6 7 8	Shelby Energy Cooperative Case No. 2016-00434 Rate Case Expenses July 31, 2016	Witness:	Exhibit 12 page 1 of 1 James Adkins
10 11	Estimated rate case costs:		
12	Legal	\$	5,000
13	Consulting	•	50,000
14	Advertising		18,000
15	Supplies and miscellaneous		2,000
16			
17	Total		75,000
18	Number of years		33_
19			
20	Adjustment	<u>\$</u>	<u>25,000</u>
21			
22			
23	In-house labor was not included in the above adjustmen	t as the la	bor would
24	be incurred in other accounts.		
25	This amount is approximately the same as ather sets see	ulosta £1	d hafara
26	This amount is approximately the same as other rate required this Commission.	juests med	r pelore
27	this Collinission.		
28 29	The monthly amounts filed for rate case expenses will in	clude the	lahor
30	however, this amount is not included in the above adjust		labor,
31	noviever, this amount is not mindaed in the above adjus		
32			
33			
34			
35			

1		Exhibit 13
2		Page 1 of 1
3		Witness: James Adkins
4	Shelby Energy Cooperative	·
5	Case No. 2016-00434	
6	G&T Capital Credit Adjustment	
7	July 31, 2016	
8	·	
9		
10		
11	G&T capital from East Kentucky Power Co	ooperative ("EKPC") has been
12	removed for rate making purposes.	
13		
14	EKPC capital credits allocated	\$ 1,810,069
15		
16		
17		
18		
19		
20		
21		
22		
23		
24		
25		
26		
27		
28		
29		

Exhbit 14 page 1 of 3 Witness: James Adkins

Shelby Energy Cooperative, Inc. Case No. 2016-00434 Purchased Power July 31, 2016

Billing Rates KW-Sch B Contract Excess contract \$7.17 \$9.98 KW-Sch E2 \$6.02 \$0.042882 \$0.053279 KWH-Sch B/C KWH-Sch E2 On-Peak KWH-Sch E2 Off-Peak KVA 3000-7499 \$0.044554 \$2,737 \$3,292 \$5,310 KVA 7500-14999 KVA 15000-99999 Metering Point \$144 Green Power \$0.023750 \$0.025000

Normalized

1,931,240 177,335 4,340,691 6,449,265 7,781,500 8,733,595

		Billing D	emand			KWH	Billing		Power				Substat	tion Charge					Direct	
	Sched	Schedule B		edule B Sch B Schedule E Total F		Factor Green Metering					Total from	Fuel	Environmental	Load						
	Contract	Excess	Schedule E	Total	Kwh	On-Peak	Off-Peak	Kwh	Penalty	Power	Point	3000	7500	15000	Total	Base Rates	Adjustment	Surcharge	Control	Total
August	172,797	15,429	370,519	558,745	697,707	871,144	454,961	2,023,811		264	1,728	2,737	26,336	15,930	45,003	2,629,551	(153,769)	393,854	(4,199)	2,865,437
September	171,722	9,731	369,869	551,321	645,928	754,194	410,692	1,810,814		264	1,728	2,737	26,336	15,930	45,003	2,409,129	(138,370)	368,956	(4,211)	2,635,504
October	155,589	6,677	249,776	412,041	653,091	516,566	493,341	1,662,998	506	264	1,728	2,737	26,336	15,930	45,003	2,122,540	(160,553)	334,782	(4,266)	2,292,503
November	140,532	11,846	346,000	498,378	612,310	579,654	565,776	1,757,740		264	1,728	2,737	26,336	15,930	45,003	2,303,113	(135,909)	401,099	(4,323)	2,563,980
December	147,344	8,902	353,687	509,933	607,589	662,197	648,621	1,918,406	506	264	1,728	2,737	26,336	15,930	45,003	2,475,839	(123,467)	442,336	(4,339)	2,790,369
January	148,778	22,046	480,787	651,611	637,914	898,884	929,151	2,465,949		264	1,728	2,737	26,336	15,930	45,003	3,164,554	(239,863)	538,094	(4,317)	3,458,468
February	149,495	27,096	439,803	616,393	617,708	744,088	762,049	2,123,845		264	1,728	2,737	26,336	15,930	45,003	2,787,233	(140,518)	423,432	(4,237)	3,065,910
March	145,193	26,377	350,918	522,487	650,705	593,569	591,897	1,836,171		264	1,728	2,737	26,336	15,930	45,003	2,405,653	(216,612)	239,014	(4,046)	2,424,009
April	158,457	14,032	292,440	464,928	641,499	536,760	531,963	1,710,222	939	264	1,728	2,737	26,336	15,930	45,003	2,223,084	(255, 118)	281,248	(4,167)	2,245,047
May	167,420	19,321	315,171	501,912	672,711	674,055	425,601	1,772,366		278	1,728	2,737	26,336	15,930	45,003	2,321,286	(237,957)	366,406	(4,318)	2,445,417
June	186,420	10,529	367,708	564,657	679,498	910,317	476,865	2,066,680	1,035	268	1,728	2,737	26,336	15,930	45,003	2,679,370	(277,519)	455,865	(4,372)	2,853,344
July	187,496	5,349	404,014	596,859	664,841	992,168	528,581	2,185,591	2,167	245	1,728	2,737	26,336	15,930	45,003	2,831,593	(201,435)	515,039	(4,398)	3,140,799
Total	1,931,240	177,335	4,340,691	6,449,265	7,781,500	8,733,595	6,819,498	23,334,593	5,153	3,163	20,736	32,844	316,032	191,160	540,036	30,352,946	(2,281,090)	4,760,125	(51,193)	32,780,788

3,123 20,736

6,819,498 23,334,593

32,844 316,032 Normalized Adjustment 191,160

(40)

Exhibit 14 page 2 of 3 Witness: James Adkins

Shelby Energy Cooperative, Inc.
Case No. 2016-00434
Purchased Power
Test Year Billing Determinants
July 31, 2016

	Billing Demand				KWH Billing							
	Schedule B		Sch B Schedule E		Total	Green	Metering	Substation Charge				
	Contract	Excess	Schedule E	Kwh	On-Peak	Off-Peak	Kwh	Power	Point	2737	3292	<u>5310</u>
August	24,100	1,546	61,548	16,270,395	16,350,598	10,211,448	42,832,441	11,100	12	1	8	3
September	23,950	975	61,440	15,062,912	14,155,554	9,217,854	38,436,320	11,100	12	1	8	3
October	21,700	669	41,491	15,229,967	9,695,491	11,072,875	35,998,333	11,100	12	1	8	3
November	19,600	1,187	57,475	14,278,947	10,879,603	12,698,661	37,857,211	11,100	12	1	8	3
December	20,550	892	58,752	14,168,848	12,428,853	14,558,078	41,155,779	11,100	12	1	8	3
January	20,750	2,209	79,865	14,876,025	16,871,258	20,854,500	52,601,783	11,100	12	1	8	3
February	20,850	2,715	73,057	14,404,831	13,965,882	17,103,938	45,474,651	11,100	12	1	8	3
March	20,250	2,643	58,292	15,174,323	11,140,764	13,284,924	39,600,011	11,100	12	1	8	3
April	22,100	1,406	48,578	14,959,637	10,074,512	11,939,743	36,973,892	11,100	12	1	8	3
May	23,350	1,936	52,354	15,687,486	12,651,412	9,552,466	37,891,364	11,100	12	1	8	3
June	26,000	1,055	61,081	15,845,760	17,085,847	10,703,082	43,634,689	10,700	12	1	8	3
July	26,150	536	67,112	15,503,964	18,622,127	11,863,836	45,989,927	9,800	12	1	8	3
Total	269,350	17,769	721,045	181,463,095	163,921,901	153,061,405	498,446,401	131,500	144	12	96	36

Exhibit 14

The fuel purchased and environmental surcharge from East Kentucky Power Cooperative is passed on to the consumers using the Fuel Adjustment and Environmental Procedures established by this Commission.

page 3 of 3

Witness: James Adkins

Shelby Energy Cooperative, Inc. Case No. 2016-00434

Analysis of Fuel Adjustment and Environmental Surcharge July 31, 2016

An analysis of fuel adjustment and environmental surcharge as purchased and passed on to consumers as follows:

	Sa	les	Purch	nases
	Fuel	Environmental	Fuel	Environmental
Month	Adjustment	Surcharge	<u>Adjustment</u>	Surcharge
August	(51,126)	467,411	(153,769)	393,854
September	(57,955)	352,926	(138,370)	368,956
October	(124,862)	331,832	(160,553)	334,782
November	(147,323)	378,511	(135,909)	401,099
December	(213,666)	435,483	(123,467)	442,336
January	(182,926)	545,735	(239,863)	538,094
February	(108,220)	505,476	(140,518)	423,432
March	(144,204)	357,354	(216,612)	239,014
April	(103,077)	228,252	(255,118)	281,248
May	(249,842)	282,668	(237,957)	366,406
June	(328, 288)	413,943	(277,519)	455,865
July	(304,682)	480,099	(201,435)	515,039
Total	(2,016,170)	4,779,689	(2,281,090)	4,760,125

1 2			Exhibit 15 page 1 of 1								
3			Witness: James Adkins								
4	Shelby Energy Cooperati	ive, I	nc.								
5	Case No. 2016-00434										
6	Normalized Revenue Adjustment										
7	Hormanzea Nevende Naj	astii									
8	Normalized Revenue	\$	39,969,502								
9 10	Test year base revenues		39,969,502								
11	•										
12	Normalized adjustment	\$	(0)								
13											
14											
15											
16	The total increase is as follows:										
17 .											
18	Phase 1	\$	1,089,635								
19	Phase 2		456,378								
20	Phase 3		451,536								
21											
22	Total increase after all phase-in's	\$	1,997,549								
23											
24											
25											
26											
27											

Shelby Energy Cooperative, Inc. Case No. 2016-00434 End of Test Year Customer Adjustment

7					,,,,,,,,,,,,,,,,,,,,,,,,,,,,,,,,,,,,,,,			
8		Rate 12	Rate 15	Rate 11	Rate 3	Rate 2	Sch B1	Sche B2
9		Residential	Prepay	General	Outdoor	Large	Large	Large
10		Service	Service	Service	Lighting	Power	Industrial	Industrial
11		OCIVIOC	CCIVICC	OCIVIOC	Lighting	1 01101	madanar	madotnar
12	December	12,229	515	3,178	4,212	53	13	1
13	January	12,243	972	3,174	4,400	53	13	1
14	February	12,245	518	3,197	4,266	53	14	1
15	March	12,206	538	3,203	4,284	53	14	1
16	April	12,123	542	3,222	4,293	53	14	1
17	May	12,082	537	3,232	4,271	53	14	1
18	June	12,061	548	3,224	4,226	53	14	1
19	July	12,066	561	3,226	4,171	53	14	1
20	August	12,057	567	3,237	4,093	53	14	1
21	September	12,092	581	3,233	4,052	53	14	1
22	October	12,133	598	3,237	4,019	53	14	1
23	November	12,153	604	3,249	3,948	53	14	1
24	December	12,156	600	3,250	3,908	53	14	1
25								
26	Average	12,142	591	3,220	4,165	53	14	1
27								
28	Increase	14	9	30	(257)	0	<u>O</u>	0
29								
30	Test year base revenue	18,776,920	906,485	3,429,381	536,355	4,178,722	8,511,553	3,610,886
31	kwh useage	195,123,986	9,471,107	31,793,552	2,450,356	52,584,285	126,170,360	63,560,133
32								
33	Average per kwh	0.09623	0.09571	0.10786	0.21889	0.07947	0.06746	0.05681
34		445.045	7 400		10.001	000	407	40
35	Total billings	145,617	7,166	38,684	49,931	636	167	12
36		4 240	4 222	000	40	00 600	755 544	F 200 670
37	Average monthly kwh use	1,340	1,322	822	49	82,680	755,511	5,296,678
38	Increase in consumers, tin							
39 40	times average rate, time							
41	equals additional reven							
42	equals additional reven	ucs						
43	Increase in revenues	21,663	13,662	31,914	(33,128)	0	0	0
44	moreage in revenue	21,000	10,002	0.,01.	(00).20)			
45	Increase in consumers, tin	nes average use	times avera	ge cost per				
46	kwh purchased, times 12 r	AND DESCRIPTION OF THE PROPERTY OF THE PROPERT		And the second of the second o				
47	times average cost per							
48								
49	Increase in power cost	13,709	8,692	18,017	(9,216)	0	0	0
50	•							
51	Net increase	7,955	4,970	13,897	(23,912)	0	0	0
52								
53	Adjustment	2,909						
54								
55								
56	Base power cost				30,352,946		(4)	V.
57	Kwh purchased				498,446,401			
58	Cost per kwh purchased				\$ 0.06090			
ATT 400								

60

Witness: James Adkins Case No. 2016-00434

2015 KENTUCKY ELECTRIC COOPERATIVES AVERAGE EXPENSE PER CONSUMER STATISTICAL COMPARISONS

COOPERATIVE	<u>2015</u>	2014	2013	2012	2011	% CHANGE FROM 2011
SOOT EIGHTVE	<u> 2010</u>	<u> 2017</u>	2013	<u> </u>	2011	TROW ZOTT
BIG SANDY	\$376	\$371	\$363	\$335	\$328	14.6 %
BLUE GRASS ENERGY	311	313	307	307	319	-2.5
CLARK ENERGY COOP	366	332	334	315	303	20.8
CUMBERLAND VALLEY	337	327	315	314	301	12.0
FARMERS	324	322	336	291	300	8.0
FLEMING-MASON	332	341	351	357	329	0.9
GRAYSON	. 503	559	481	492	476	5.7
INTER-COUNTY	350	358	343	347	349	0.3
JACKSON ENERGY	381	374	372	377	371	2.7
LICKING VALLEY	401	397	354	331	317	26.5
NOLIN	456	479	409	402	411	10.9
OWEN	302	297	295	291	289	4.5
SALT RIVER ELECTRIC	222	220	229	216	231	-3.9
SHELBY ENERGY	379	363	356	349	348	8.9
SOUTH KENTUCKY _	307	291	284	264	280	9.6
TAYLOR COUNTY	<u>255</u>	<u>250</u>	<u>246</u>	<u>245</u>	<u>244</u>	<u>4.5</u>
AVERAGE EKPC	\$350	\$336	\$328	\$325	\$319	9.7 %
JACKSON PURCHASE	329	359	340	\$334	\$353	-6.8 %
KENERGY	386	377	379	352	362	6.6
MEADE COUNTY	<u>333</u>	<u>337</u>	<u>313</u>	<u>315</u>	<u>302</u>	<u>10.3</u>
AVERAGE BIG RIVERS	\$349	\$345	\$333	\$340	\$329	6.1 %
HICKMAN-FULTON	844	798	731	\$648	\$759	11.2 %
PENNYRILE	351	342	333	319	325	8.0
TRI-COUNTY	320	312	302	297	290	10.3
WARREN	330	330	341	347	345	-4.3
WEST KENTUCKY	<u>419</u>	<u>428</u>	392	<u>334</u>	<u>370</u>	<u>13.2</u>
AVERAGE TVA	\$453	\$419	\$390	\$419	\$357	26.9 %
OVERALL AVERAGE	\$370	\$355	\$341	\$346	\$329	12.5 %

Pg 2 of 18
Witness: James Adkins

Case No. 2016-00434

2015 KENTUCKY ELECTRIC COOPERATIVES AVERAGE EXPENSE PER MILE OF LINE STATISTICAL COMPARISONS

			-			% CHANGE
<u>COOPERATIVE</u>	<u> 2015</u>	<u>2014</u>	<u>2013</u>	<u>2012</u>	<u> 2011</u>	FROM 2011
BIG SANDY	\$4,732	\$4,702	\$4,621	\$4,280	\$4,207	12.5 %
BLUE GRASS ENERGY	3,719	3,725 ·	3,646	3,627	3,779	-1.6
CLARK ENERGY COOP	3,096	2,814	2,840	2,682	2,595	19.3
CUMBERLAND VALLEY	3,008	2,927	2,830	2,824	2,727	10.3
FARMERS	2,230	2,211	2,307	1,996	2,061	8.2
FLEMING-MASON	2,217	2,273	2,341	2,382	2,209	0.4
GRAYSON	3,131	3,472	2,988	3,047	2,963	5.7
INTER-COUNTY	2,320	2,387	2,285	2,326	2,341	-0.9
JACKSON ENERGY	3,433	3,383	3,368	3,410	3,348	2.5
LICKING VALLEY	3,368	3,359	3,001	2,818	2,710	24.3
NOLIN	5,228	5,448	4,613	4,484	4,527	15.5
OWEN	3,969	3,857	3,790	3,728	3,693	7.5
SALT RIVER ELECTRIC	2,642	2,606	2,702	2,539	2,711	-2.5
SHELBY ENERGY	2,825	2,676	2,608	2,548	2,542	11.1
SOUTH KENTUCKY	3,008	2,852	2,780	2,590	2,751	9.3
TAYLOR COUNTY	<u>2,050</u>	<u>2,006</u>	<u>1,972</u>	<u>1,960</u>	<u>1,948</u>	<u>5.2</u>
AVERAGE EKPC	\$3,187	\$3,044	\$2,953	\$2,946	\$2,919	9.2 %
JACKSON PURCHASE	\$3,281	\$3,577	\$3,400	\$3,340	\$3,532	-7.1 %
KENERGY	3,055	2,964	2,977	2,759	2,837	7.7
MEADE COUNTY	<u>3,019</u>	3,029	3,015	3,032	2,892	<u>4.4</u>
AVEDACE DIG DIVEDO	60 440	¢2.420	62.044	¢2 007	¢2.070	50 9/
AVERAGE BIG RIVERS	\$3,119	\$3,130	\$3,044	\$3,087	\$2,970	5.0 %
HICKMAN-FULTON	\$4,313	\$4,069	\$3,708	\$3,395	\$4,037	6.8 %
PENNYRILE	3,248	3,165	3,080	2,945	3,000	8.3
TRI-COUNTY	2,995	2,897	2,800	2,761	2,674	12.0
WARREN	3,654	3,623	3,712	3,742	3,695	-1.1
WEST KENTUCKY	<u>3,916</u>	<u>4,000</u>	<u>3,661</u>	<u>3,128</u>	3,462	<u>13.1</u>
AVERAGE TVA	\$3,626	\$3,391	\$3,195	\$3,374	\$3,000	20.9 %
OVERALL AVERAGE	\$3,269	\$3,127	\$3,014	\$3,052	\$2,944	11.0 %

2015 KENTUCKY ELECTRIC COOPERATIVES DENSITY CONSUMERS PER MILE STATISTICAL COMPARISONS

COOPERATIVE	<u>2015</u>	<u> 2014</u>	<u>2013</u>	2012	2011	% CHANGE FROM 2011
<u> </u>	<u> 2010</u>	2017	<u> 2010</u>	<u> 2012</u>	<u> 2011</u>	11(0)11 2011
BIG SANDY	13.0	13.0	13.0	13.0	13.0	0.0 %
BLUE GRASS ENERGY	12.0	11.9	11.9	11.8	11.8	1.7
CLARK ENERGY COOP	8.5	8.5	8.5	8.5	8.6	-1.2
CUMBERLAND VALLEY	8.9	9.0	9.0	9.0	9.1	-2.2
FARMERS .	6.9	6.9	6.9	6.9	6.9	0.0
FLEMING-MASON	6.7	6.7	6.7	6.7	6.7	0.0
GRAYSON	6.2	6.2	6.2	6.2	6.2	0.0
INTER-COUNTY	6.6	6.7	6.7	6.7	6.7	-1.5
JACKSON ENERGY	9.0	9.1	9.1	9.0	9.0	0.0
LICKING VALLEY	8.4	8.5	8.5	8.5	8.6	-2.3
NOLIN	11.5	11.4	11.3	11.2	11.0	4.5
OWEN	13.1	13.0	12.9	12.8	12.8	2.3
SALT RIVER ELECTRIC	11.9	11.9	11.8	11.8	11.7	1.7
SHELBY ENERGY	7.5	7.4	7.3	7.3	7.3	2.7
SOUTH KENTUCKY	9.8	9.8	9.8	9.8	9.8	0.0
TAYLOR COUNTY	<u>8.0</u>	<u>8.0</u>	<u>8.0</u>	<u>8.0</u>	<u>8.0</u>	<u>0.0</u>
AVERAGE EKPC	9.4	9.3	9.3	9.3	9.3	1.1 %
JACKSON PURCHASE	10.0	10.0	10.0	10.0	10.0	0.0 %
KENERGY	7.9	7.9	7.9	7.8	7.8	1.3
MEADE COUNTY	<u>9.1</u>	<u>9.0</u>	<u>9.6</u>	<u>9.6</u>	<u>9.6</u>	<u>-5.2</u>
AVERAGE BIG RIVERS	8.6	8.7	8.7	8.7	8.7	-1.1 %
HICKMAN-FULTON	5.1	5.1	5.1	5.2	5.3	-3.8 %
PENNYRILE	9.3	9.3	9.3	9.2	9.2	1.1
TRI-COUNTY	9.4	9.3	9.3	9.3	9.2	2.2
WARREN	11.1	11.0	10.9	10.8	10.7	3.7
WEST KENTUCKY	<u>9.4</u>	<u>9.4</u>	<u>9.3</u>	<u>9.4</u>	<u>9.4</u>	<u>0.0</u>
AVERAGE TVA	9.6	9.6	9.6	9.5	9.5	1.1 %
OVERALL AVERAGE	9.3	9.3	9.3	9.3	9.3	0.0 %

Witness: James Adkins Case No. 2016-00434

KENTUCKY ELECTRIC COOPERATIVES OPERATING EXPENSE AND STATISTICAL COMPARISONS 2015 - 2014 ANNUAL COMPARISON

	AVERAGE E	XPENSE PER (EKPC	CONSUMER		AVERAGE E	XPENSE PER TVA	CONSUMER
	<u>2015</u>	<u>2014</u>	<u>CHANGE</u>		<u>2015</u>	2014	CHANGE
DISTRIBUTION OPERATION DISTRIBUTION MAINTENANCE ACCOUNTING CONSUMER INFORMATION ADMINISTRATION . TOTAL PER CONSUMER	\$ 81.00 \$ 120.00 \$ 58.00 \$ 10.00 \$ 81.00	\$ 78.00 \$ 120.00 \$ 59.00 \$ 13.00 \$ 80.00	\$ 3.00 \$ - \$ (1.00) \$ (3.00) \$ 1.00	DISTRIBUTION OPERATION DISTRIBUTION MAINTENANCE ACCOUNTING CONSUMER INFORMATION ADMINISTRATION TOTAL PER CONSUMER	\$ 111.00 \$ 169.00 \$ 58.00 \$ 10.00 \$ 105.00	\$ 106.00 \$ 176.00 \$ 56.00 \$ 11.00 \$ 93.00	\$ 5.00 \$ (7.00) \$ 2.00 \$ (1.00) \$ 12.00
	·	•	•		•	•	•
	OTHER ST	ATISTICAL INF	FORMATION		OTHER ST	ATISTICAL INI	FORMATION
NUMBER OF EMPLOYEES MILES OF LINE CONSUMERS BILLED MILES OF LINE PER EMPLOYEE CONSUMER PER EMPLOYEE DENSITY CONSUMERS PER MILE	1,173 56,709 530,206 48.5 454 9.4	1,172 56,515 527,436 48.4 452 9.3	1 194 2,770 0.1 2 0.1	NUMBER OF EMPLOYEES MILES OF LINE CONSUMERS BILLED MILES OF LINE PER EMPLOYEE CONSUMER PER EMPLOYEE DENSITY CONSUMERS PER MILE	510 21,118 203,654 41.4 399 9.6	512 21,048 202,017 41.3 396 9.6	(2) 70 1,637 0.1 3 0.0
	AVERAGE E	XPENSE PER BIG RIVERS	CONSUMER			XPENSE PER DVERALL AVE	
	<u>2015</u>	<u>2014</u>	<u>CHANGE</u>		<u>2015</u>	<u>2014</u>	CHANGE
DISTRIBUTION OPERATION DISTRIBUTION MAINTENANCE ACCOUNTING CONSUMER INFORMATION ADMINISTRATION	\$ 89.00 \$ 123.00 \$ 59.00 \$ 4.00 \$ 74.00	\$ 95.00 \$ 125.00 \$ 59.00 \$ 7.00 \$ 72.00	\$ (6.00) \$ (2.00) \$ - \$ (3.00) \$ 2.00	DISTRIBUTION OPERATION DISTRIBUTION MAINTENANCE ACCOUNTING CONSUMER INFORMATION ADMINISTRATION	\$ 88.00 \$ 130.00 \$ 58.00 \$ 9.00 \$ 85.00	\$ 86.00 \$ 132.00 \$ 59.00 \$ 12.00 \$ 82.00	\$ 2.00 \$ (2.00) \$ (1.00) \$ (3.00) \$.3.00
TOTAL PER CONSUMER	\$ 349.00	\$ 358.00	\$ (9.00)	TOTAL PER CONSUMER	\$ 370.00	\$ 371.00	(\$1.00)
	OTHER ST	ATISTICAL INF	FORMATION		OTHER ST	ATISTICAL IN	FORMATION
NUMBER OF EMPLOYEES MILES OF LINE CONSUMERS BILLED MILES OF LINE PER EMPLOYEE CONSUMER PER EMPLOYEE DENSITY CONSUMERS PER MILE	279 13,291 114,936 47.6 412 8.6	284 13,276 114,210 46.6 401 8.6	(5) 15 726 1.0 11 0.0	NUMBER OF EMPLOYEES MILES OF LINE CONSUMERS BILLED MILES OF LINE PER EMPLOYEE CONSUMER PER EMPLOYEE DENSITY CONSUMERS PER MILE	1962 91,118 848,796 46.3 431 9.3	1968 90,839 843,663 46.2 429 9.3	(6) 279 5,133 0.1 2 0.0

Pg 5 of 18

2015 KENTUCKY ELECTRIC COOPERATIVES MILES OF LINE STATISTICAL COMPARISONS

Witness: James Adķins Case No. 2016-00434

COOPERATIVE	<u>2015</u>	<u>2014</u>	<u>2013</u>	<u>2012</u>	<u>2011</u>	% CHANGE FROM 2011
BIG SANDY	1,037	1,034	1,035	1,033	1,030	0.7 %
BLUE GRASS ENERGY	4,731	4,710	4,693	4,682	4,650	1.7
CLARK ENERGY COOP	3,085	3,066	3,056	3,052	3,042	1.4
CUMBERLAND VALLEY	2,643	2,639	2,633	2,626	2,614	1.1
FARMERS	3,632	3,624	3,615	3,602	3,591	1.1
FLEMING-MASON	3,595	3,582	3,575	3,560	3,550	1.3
GRAYSON	2,465	2,470	2,478	2,485	2,485	-0.8
INTER-COUNTY	3,875	3,834	3,803	3,779	3,765	2.9
JACKSON ENERGY	5,701	5,685	5,673	5,668	5,676	0.4
LICKING VALLEY	2,062	2,057	2,053	2,047	2,039	1.1
NOLIN	3,023	3,017	3,011	3,011	2,991	1.1
OWEN	4,522	4,530	4,522	4,514	4,509	0.3
SALT RIVER ELECTRIC	4,151	.4,123	4,095	4,068	4,040	2.7
SHELBY ENERGY	2,126	2,121	2,109	2,104	2,097	1.4
SOUTH KENTUCKY	6,813	6,787	6,771	6,759	6,755	0.9
TAYLOR COUNTY	<u>3,248</u>	<u>3,236</u>	<u>3,230</u>	<u>3,218</u>	<u>3,210</u>	<u>1.2</u>
TOTAL EKPC	56,709	56,352	56,208	56,044	55,869	1.5 %
JACKSON PURCHASE	2,945	2,939	2,932	2,923	2,918	0.9 %
KENERGY	7,130	7,113	7,084	7,068	7,047	1.2
MEADE COUNTY	3,216	<u>3,224</u>	<u>2,982</u>	<u>2,970</u>	<u>2,974</u>	<u>8.1</u>
TOTAL BIG RIVERS	13,291	12,998	12,961	12,939	12,893	3.1 %
HICKMAN-FULTON	729	726	727	704	691	5.5 %
PENNYRILE	5,124	5,095	5,079	5,092	5,089	0.7
TRI-COUNTY	5,483	5,464	5,458	5,451	5,449	0.6
WARREN	5,658	5,645	5,632	5,623	5,626	0.6
WEST KENTUCKY	<u>4,124</u>	<u>4.118</u>	<u>4.111</u>	<u>4,091</u>	<u>4,079</u>	<u>1.1</u>
TOTAL TVA	21,118	21,007	20,961	20,934	20,926	0.9 %
OVERALL TOTAL	91,118	90,357	90,130	89,917	89,688	1.6 %

Exhibit 17 Pg 6 of 18

Witness: James Adkins Case No. 2016-00434

2015 KENTUCKY ELECTRIC COOPERATIVES OPERATING EXPENSE STATISTICAL COMPARISONS AVERAGE ANNUAL BASIS

	DISTRIBUTION	DISTRIBUTION	TOTAL	CONSUMER	CONSUMER	ADM. & GEN.	TOTAL	NUMBER	MILES	NUMBER OF	MILES OF	CONSUMERS	DENSITY
COOPERATIVE NAME	OPERATION	MAINTENANCE	OP. & MAINT.	ACCOUNTING	INFORMATION	EXPENSE	EXPENSE	OF	OF	CONSUMERS	LINE PER	PER	CONSUMERS
	PER CONSUMER	EMPLOYEES	LINE	BILLED	EMPLOYEE	EMPLOYEE	PER MILE						
BIG SANDY RECC	83	120	203	67	4	102	376	42	1,037	13,053	25.0	311	13.0
BLUE GRASS ENERGY COOP	51	118	169	47	14	81	311	100	4,731	56,584	47.3	566	12.0
CLARK ENERGY COOP	93	153	246	56	10	54	386	52	3,085	26,085	59.3	502	8.5
CUMBERLAND VALLEY ELECTRIC	60	124	184	84	4	65	337	49	2,643	23,586	53.9	481	8.9
FARMERS RECC	70	119	189	44	5	86	324	62	3,632	24,987	59.0	403	6.9
FLEMING-MASON ENERGY	75	120	195	68	6	63	332	49	3,595	24,010	73.4	490	6.7
GRAYSON RECC	72	208	280	73	16	134	503	47	2,485	15,344	52.5	326	6,2
INTER-COUNTY ENERGY	108	74	182	66	16	86	350	69	3,875	25,686	56,2	372	6.6
JACKSON ENERGY COOP	90	118	208	B1	17	95	381	121	5,701	51,359	47.1	424	9.0
LICKING VALLEY RECC	105	158	263	52	1	85	401	44	2,062	17,323	46.9	394	8.4
NOLIN RECC	126	112	238	72	21	125	456	98	3,023	34,658	30,8	354	11.5
OWEN EC	79	69	148	65	11	78	302	129	4,522	59,409	35.1	461	13.1
SALT RIVER ELECTRIC	53	62	115	36	6	65	222	72	4,151	49,401	57,7	686	11,9
SHELBY ENERGY COOP	95	165	260	27	24	68	379	41	2,126	15,854	51,9	387	7.5
SOUTH KENTUCKY RECC	63	123	186	56	6	59	307	144	6,813	66,763	47,3	464	9.8
TAYLOR COUNTY RECC	72	74	146	52	1	56	255	54	3,248	26,104	60,0	483	8.0
EKPC GROUP AVERAGE	81	120	201	58	10	81	350	73	3,544	33,138	48,5	454	9.4
JACKSON PURCHASE ENERGY	93	111	204	44	2	79	329	71	2,945	29,364	41.5	414	10.0
KENERGY CORP	71	151	222	79	5	80	386	146	7,130	56,406	48.B	386	7.9
MEADE COUNTY RECC	103	107	210	55	5	63	333	62	3,216	29,166	52.0	470-	9.1
BIG RIVERS GROUP AVERAGE	89	123	212	59	4	74	349	93	4,430	38,312	47.6	412	8,8
HICKMAN-FULTON COUNTIES RECC	166	382	548	61	6	229	844	15	729	3,726	48,6	248	5.1
PENNYRILE RECC	106	94	200	52	12	87	351	119	5,124	47,426	43,1	399	9,3
TRI-COUNTY EMC	95	117	212	50	13	45	320	126	5,483	51,303	43.5	407	9.4
WARREN RECC	86	90	176	57	13	84	330	157	5,658	62,658	38.0	399	11.1
WEST KENTUCKY RECC	101	161	262	72	4	81	419	93	4,124	38,541	44.3	414	9,4
TVA GROUP AVERAGE	111	169	280	58	10	105	453	102	4,224	40,731	41.4	399	9.6
OVERALL AVERAGE	88	130	218	58	9	85	370	82	3,797	35,367	46.3	431	9.3

2015

Witness: James Adkins Case No. 2016-00434

KENTUCKY ELECTRIC COOPERATIVES TOTAL AVERAGE NUMBER OF CONSUMERS BILLED STATISTICAL COMPARISONS

COOPERATIVE	<u>2015</u>	<u>2014</u>	<u>2013</u>	<u>2012</u>	<u>2011</u>	% CHANGE FROM 2011
BIG SANDY	13,053	13,102	13,177	13,199	13,213	-1.2 %
BLUE GRASS ENERGY	56,584	56,075	55,725	55,297	55,087	2.7
CLARK ENERGY COOP	26,085	25,989	25,985	25,980	26,041	0.2
CUMBERLAND VALLEY	23,586	23,619	23,659	23,613	23,684	-0.4
FARMERS	24,987	24,894	24,816	24,710	24,683	1.2
FLEMING-MASON	24,010	23,885	23,833	23,758	23,827	8.0
GRAYSON	15,344	15,338	15,391	15,389	15,470	-0.8
INTER-COUNTY	25,686	25,568	25,328	25,338	25,250	1.7
JACKSON ENERGY	51,359	51,435	51,360	51,250	51,224	0.3
LICKING VALLEY	17,323	17,400	17,408	17,426	17,428	-0.6
NOLIN	34,658	34,314	33,957	33,580	32,948	5.2
OWEN	59,409	58,840	58,095	57,809	57,596	3.1
SALT RIVER ELECTRIC	49,401	48,851	48,320	47,805	47,411	4.2
SHELBY ENERGY -	15,854	15,638	15,457	15,360	15,315	3.5
SOUTH KENTUCKY	66,763	66,530	66,272	66,327	66,361	0.6
TAYLOR COUNTY	<u>26,104</u>	<u>25,958</u>	<u>25,888</u>	<u>25,728</u>	<u>25,613</u>	<u>1.9</u>
TOTAL EKPC	530,206	524,671	522,569	521,151	520,484	1.9 %
JACKSON PURCHASE	29,364	29,293	29,313	29,241	29,199	0.6 %
KENERGY	56,406	55,932	55,677	55,419	55,210	2.2
MEADE COUNTY	<u>29,166</u>	<u>28,985</u>	<u>28,730</u>	<u>28,592</u>	<u>28,478</u>	<u>2.4</u>
TOTAL BIG RIVERS	114,936	113,720	113,252	112,887	112,410	2.2 %
HICKMAN-FULTON	3,726	3,702	3,687	3,689	3,675	1.4 %
PENNYRILE	47,426	47,154	46,976	47,013	46,965	1.0
TRI-COUNTY	51,303	50,720	50,612	50,679	50,240	2.1
WARREN	62,658	61,958	61,316	60,641	60,265	4.0
WEST KENTUCKY	<u>38,541</u>	-	<u>38,398</u>	•	<u>38,154</u>	<u>1.0</u>
TOTAL TVA	203,654	200,989	200,332	199,299	199,224	2.2 %
OVERALL TOTAL	848,796	839,380	836,153	833,337	832,118	2.0 %

Witness: James Adkins Case No. 2016-00434

2015 KENTUCKY ELECTRIC COOPERATIVES OPERATING EXPENSE STATISTICAL COMPARISONS AVERAGE ANNUAL BASIS

-	DISTRIBUTION	DISTRIBUTION	TOTAL	CONSUMER	CONSUMER	ADM. & GEN.	TOTAL	NUMBER	MILES	RESIDENTIAL	TOTAL	AVERAGE
COOPERATIVE NAME	OPERATION	MAINTENANCE	OP. & MAINT.	ACCOUNTING	INFORMATION	EXPENSE	EXPENSE	OF	OF	CONSUMERS	RESIDENTIAL	MONTHLY
	PER MILE	PER MILE	PER MILE	PER MILE	PER MILE	PER MILE	PER MILE	EMPLOYEES	LINE	BILLED	REVENUES	RES'L REV
BIG SANDY RECC	1045 .	1,510	2,555	_ 843	50	1,284	4,732	42	1,037	11,960	18,679,347	130.2
BLUE GRASS ENERGY COOP	610	1,411	2,021	562	167	969	3,719	100	4,731	53,808	124,393,811	192.7
CLARK ENERGY COOP	766	1,294	2,080	474	85	457	3,096	52	3,085	24,317	36,458,088	124.9
CUMBERLAND VALLEY ELECTRIC	535	1,107	1,642	750	36	580	3,008	49	2,643	21,982	31,119,699	118,0
FARMERS RECC	482	819	1,301	303	34	592	2,230	62	3,632	23,087	31,985,735	115.5
FLEMING-MASON ENERGY	501	801	1,302	454	40	421	2,217	49	3,595	22,308	30,282,759	113.1
GRAYSON RECC	448	1,295	1,743	454	100	834	3,131	47	2,465	14,117	23,009,195	135.8
INTER-COUNTY ENERGY	716	491	1,207	437	106	570	2,320	69	3,875	24,170	37,622,733	129,7
JACKSON ENERGY COOP	811	1,083	1,874	550	153	858	3,433	121	5,701	47,664	75,406,746	131.8
LICKING VALLEY RECC	882	1,327	2,209	437	8 .	714	3,368	44	2,062	16,212	20,838,229	107,1
NOLIN RECC	1445	1,284	2,729	825	241	1,433	5,228	98	3,023	32,678	48,140,251	122.8
OWEN EC	1038	907	1,945	854	145	1,025	3,969	129	4,522	56,754	83,000,218	121.9
SALT RIVER ELECTRIC	631	738	1,369	428	71	774	2,642	72	4,151	46,290	66,444,049	119.6
SHELBY ENERGY COOP	708	1,230	1,938	201	179	507	2,825	41	2,126	15,214	24,385,887	133.6
SOUTH KENTUCKY RECC	617	1,205	1,822	549	59	578	3,008	144	6,813	60,801	82,959,317	113.7
TAYLOR COUNTY RECC	579	595	1,174	418	8	450	2,050	54	3,248	22,935	29,711,247	108.0
EKPC GROUP AVERAGE	740	1,067	1,807	534	93	753	3,187	73	3,544	30,894	47,776,082	128,9
JACKSON PURCHASE ENERGY	927	1,107	2,034	439	20	788	3,281	71	2,945	25,347	37,547,205	123.4
KENERGY CORP	562	1,195	1,757	625	40	633	3,055	146	7,130	45,587	72,523,048	132,6
MEADE COUNTY RECC	934	970	1,904	499	45	571	3,019	62	3,216	27,038	35,511,355	109.5
BIG RIVERS GROUP AVERAGE	808	1,091	1,899	521	35	664	3,119	93	4,430	32,657	48,527,203	123.8
HICKMAN-FULTON COUNTIES RECC	848	1,952	2,800	312	31	1,170	4,313	15	729	2,880	5,391,652	156.0
PENNYRILE RECC	981	870	1,851	481	111	805	3,248	119	5,124	42,345	87,028,690	131,9
TRI-COUNTY EMC	689	1,095	1,984	468	122	421	2,995	126	5,483	41,625	65,431,598	131.0
WARREN RECC	952	997	1,949	631	144	930	3,654	157	5,658	52,123	92,518,423	147.9
WEST KENTUCKY RECC	944	1,505	2,449	673	37	757	3,916	93	4,124	30,319	54,783,894	150.6
TVA GROUP AVERAGE	923	1,284	2,207	513	89	817	3,626	102	4,224	33,858	57,030,851	140.4
OVERALL AVERAGE	786	1,115	1,901	528	85	755	3,269	82	3,797	31,732	49,798,049	130.8

Witness: James Adkins Case No. 2016-00434

2015 KENTUCKY ELECTRIC COOPERATIVES TOTAL RESIDENTIAL REVENUES STATISTICAL COMPARISONS

						% CHANGE
COOPERATIVE	<u>2015</u>	<u>2014</u>	<u>2013</u>	<u>2012</u>	<u>2011</u>	FROM 2011
			•		5	
BIG SANDY	\$18,679,347	\$20,352,830	\$20,214,344	/\$18,915,867	\$19,254,338	-3.0 %
BLUE GRASS ENERGY	124,393,811	90,335,203	86,731,904	82,219,020	85,884,006	44.8
CLARK ENERGY COOP	36,458,088	39,274,668	37,408,399	35,261,019	36,708,481	-0.7
CUMBERLAND VALLEY	31,119,699	32,804,899	31,849,912	30,386,944	31,460,869	-1.1
FARMERS	31,985,735	35,189,349	34,021,119	31,180,284	32,782,120	-2.4
FLEMING-MASON	30,262,759	32,135,777	31,290,157	29,690,084	28,199,358	7.3
GRAYSON	23,009,195	24,408,364	23,854,195	21,816,428	21,978,172	4.7
INTER-COUNTY	37,622,733	42,209,063	39,836,984	36,934,661	38,974,091	-3.5
JACKSON ENERGY	75,406,746	84,922,276	81,972,647	77,832,875	81,135,113	-7.1
LICKING VALLEY	20,838,229	22,943,939	22,724,114	21,314,628	21,839,711	-4.6
NOLIN	48,140,251	53,001,534	51,335,752	47,495,013	48,149,006	0.0
OWEN	83,000,218	87,221,855	79,439,125	79,578,364	79,163,922	4.8
SALT RIVER ELECTRIC	66,444,049	71,348,351	69,064,012	65,507,556	66,517,122	-0.1
SHELBY ENERGY	24,385,887	26,276,277	25,519,497	23,937,841	25,853,776	-5.7
SOUTH KENTUCKY	82,959,317	90,207,014	86,420,326	80,375,682	84,493,130	-1.8
TAYLOR COUNTY	<u>29,711,247</u>	<u>32,121,022</u>	30,403,252	<u>28,434,719</u>	<u>29,703,937</u>	<u>0.0</u>
TOTAL EKPC	\$764,417,311	\$752,085,739	\$710,880,985	\$732,097,152	\$725,664,973	5.3 %
JACKSON PURCHASE	\$37,547,205	\$39,086,440	\$34,338,887	\$31,043,685	\$29,070,144	29.2 %
KENERGY	72,523,048	74,095,848	65,362,048	58,093,381	56,283,522	28.9
MEADE COUNTY	<u>35,511,355</u>	36,725,209	<u>31,876,222</u>	<u>27,769,525</u>	<u>27,479,674</u>	<u>29.2</u>
TOTAL BIG RIVERS	\$145,581,608	\$131,577,157	\$116,906,591	.\$112,833,340	\$114,563,582	27.1 %
/ !!O/// !! F/!! TO!!	A= 00/ 050	05 000 540	AT 100 TTO	65 500 554	45 000 070	40 4 04
HICKMAN-FULTON	\$5,391,652	\$5,688,518	\$5,499,579	\$5,599,551	\$5,999,873	-10.1 %
PENNYRILE	67,028,690	71,535,238	66,136,309	62,724,839	65,110,934	2.9
TRI-COUNTY	65,431,598	69,404,761	64,475,661	62,236,827	65,426,019	0.0
WARREN	92,518,423	96,944,907	87,750,045	86,515,348	89,954,828	2.8
WEST KENTUCKY	<u>54,783,894</u>	<u>57,249,601</u>	<u>53,582,845</u>	<u>54,479,631</u>	<u>57,812,187</u>	<u>-5.2</u>
TOTAL TVA	\$285,154,257	\$277,444,439	\$271,556,196	\$284,303,841	\$284,036,188	0.4 %
IOIALIVA	φ200, 104,20 <i>1</i>	Фегран , 114 4	φ ∠ ε 1,000,190	Ψ Δυ Τ,3 υ 3,04 Ι	Ψ Ζ ΟΉ,U3U, 100	U. -7 /0
OVERALL TOTAL	\$1,195,153,176	\$1,161,107,335	\$1,099,343,772	\$1,129,234,333	\$1,124,264,743	6.3 %

Pg 10 of 18

2014 KENTUCKY ELECTRIC COOPERATIVES MILES OF LINE STATISTICAL COMPARISONS

Witness: James Adkins Case No. 2016-00434

COOPERATIVE	<u>2014</u>	<u>2013</u>	<u>2012</u>	<u>2011</u>	<u>2010</u>	% CHANGE FROM 2010
BIG SANDY	1,034	1,035	1,033	1,030	1,027	0.7 %
BLUE GRASS ENERGY	4,710	4,693	4,682	4,650	4,632	1.7
CLARK ENERGY COOP	3,066	3,056	3,052	3,042	3,036	1.0
CUMBERLAND VALLEY	2,639	2,633	2,626	2,614	2,616	0.9
FARMERS	3,624	3,615	3,602	3,591	3,577	1.3
FLEMING-MASON	3,582	3,575	3,560	3,550	3,537	1.3
GRAYSON	2,470	2,478	2,485	2,485	2,483	-0.5
INTER-COUNTY	3,834	3,803	3,779	3,765	3,748	2.3
JACKSON ENERGY	5,685	5,673	5,668	5,676	5,664	0.4
LICKING VALLEY	2,057	2,053	2,047	2,039	2,031	1.3
NOLIN	3,017	3,011	3,011	2,991	2,980	1.2
OWEN	4,530	4,522	4,514	4,509	4,493	8.0
SALT RIVER ELECTRIC	4,123	4,095	4,068	4,040	4,016	2.7
SHELBY ENERGY	2,121	2,109	2,104	2,097	2,096	1.2
SOUTH KENTUCKY	6,787	6,771	6,759	6,755	6,735	0.8
TAYLOR COUNTY	<u>3,236</u>	<u>3,230</u>	<u>3,218</u>	<u>3,210</u>	<u>3,198</u>	<u>1.2</u>
TOTAL EKPC	56,515	56,352	56,208	56,044	55,869	1.2 %
JACKSON PURCHASE	2,939	2,932	2,923	2,918	2,909	1.0 %
KENERGY	7,113	7,084	7,068	7,047	7,010	1.5
MEADE COUNTY	<u>3,224</u>	<u>2,982</u>	<u>2,970</u>	<u>2,974</u>	<u>2,974</u>	<u>8.4</u>
TOTAL BIG RIVERS	13,276	12,998	12,961	12,939	12,893	3.0 %
HICKMAN-FULTON	726	727	704	691	684	6.1 %
PENNYRILE	5,095	5,079	5,092	5,089	5,100	-0.1
TRI-COUNTY	5,464	5,458	5,451	5,449	5,451	0.2
WARREN	5,645	5,632	5,623	5,626	5,622	0.4
WEST KENTUCKY	<u>4,118</u>	<u>4.111</u>	<u>4,091</u>	<u>4,079</u>	<u>4,069</u>	<u>1.2</u>
TOTAL TVA	21,048	21,007	20,961	20,934	20,926	0.6 %
OVERALL TOTAL	90,839	90,357	90,130	89,917	89,688	1.3 %

2014 KENTUCKY ELECTRIC COOPERATIVES AVERAGE EXPENSE PER MILE OF LINE STATISTICAL COMPARISONS

Pg 11 of 18

Witness: James Adkins Case No. 2016-00434

COOPERATIVE	<u>2014</u>	<u>2013</u>	<u>2012</u>	<u>2011</u>	<u>2010</u>	% CHANGE <u>FROM 2010</u>
BIG SANDY	\$4,702	\$4,621	\$4,280	\$4,207	\$4,611	2.0 %
BLUE GRASS ENERGY	3,725	3,646	3,627	3,779	3,798	-1.9
CLARK ENERGY COOP	2,814	2,840	2,682	2,595	2,542	10.7
CUMBERLAND VALLEY	2,927	2,830	2,824	2,727	2,805	4.3
FARMERS	2,211	2,307	1,996	2,061	1,985	11.4
FLEMING-MASON	2,273	2,341	2,382	2,209	2,135	6.5
GRAYSON	3,472	2,988	3,047	2,963	2,645	31.3
INTER-COUNTY	2,387	2,285	2,326	2,341	2,211	8.0
JACKSON ENERGY	3,383	3,368	3,410	3,348	3,118	8.5
LICKING VALLEY	3,359	3,001	2,818	2,710	2,721	23.4
NOLIN	5,448	4,613	4,484	4,527	4,469	21.9
OWEN	3,857	3,790	3,728	3,693	3,735	3.3
SALT RIVER ELECTRIC	2,606	2,702	2,539	2,711	2,612	-0.2
SHELBY ENERGY	2,676	2,608	2,548	2,542	2,572	4.0
SOUTH KENTUCKY	2,852	2,780	2,590	2,751	2,870	-0.6
TAYLOR COUNTY	<u>2,006</u>	<u>1,972</u>	<u>1,960</u>	<u>1,948</u>	<u>1,886</u>	<u>6.4</u>
AVERAGE EKPC	\$3,169	\$3,044	\$2,953	\$2,946	\$2,919	8.6 %
JACKSON PURCHASE	\$3,577	\$3,400	\$3,340	\$3,532	\$3,197	11.9 %
KENERGY	2,964	2,977	2,759	2,837	2,919	1.5
MEADE COUNTY	3,029	<u>3,015</u>	[,] <u>3,032</u>	<u>2,892</u>	<u>2,794</u>	<u>8.4</u>
AVERAGE BIG RIVERS	\$3,190	\$3,130	\$3,044	\$3,087	\$2,970	7.4 %
HICKMAN-FULTON .	\$4,069	\$3,708	\$3,395	\$4,037	\$2,835	43.5 %
PENNYRILE	3,165	3,080	2,945	3,000	2,644	19.7
TRI-COUNTY	2,897	2,800	2,761	2,674	2,623	10.4
WARREN	3,623	3,712	3,742	3,695	3,586	1.0
WEST KENTUCKY	<u>4,000</u>	<u>3,661</u>	<u>3,128</u>	<u>3,462</u>	<u>3,313</u>	<u>20.7</u>
AVERAGE TVA	\$3,551	\$3,391	\$3,195	\$3,374	\$3,000	18.4 %
OVERALL AVERAGE	\$3,251	\$3,127	\$3,014	\$3,052	\$2,944	10.4 %

2014

KENTUCKY ELECTRIC COOPERATIVES TOTAL AVERAGE NUMBER OF CONSUMERS BILLED STATISTICAL COMPARISONS

Exhibit 17 Pg 12 of 18

Witness: James Adkins

Case No. 2016-00434

COOPERATIVE	<u>2014</u>	<u>2013</u>	<u>2012</u>	2011	<u>2010</u>	% CHANGE FROM 2010
BIG SANDY	13,102	13,177	13,199	13,213	13,226	-0.9 %
BLUE GRASS ENERGY	56,075	55,725	55,297	55,087	54,980	2.0
CLARK ENERGY COOP	25,989	25,985	25,980	26,041	26,154	-0.6
CUMBERLAND VALLEY	23,619	23,659	23,613	23,684	23,749	-0.5
FARMERS	24,894	24,816	24,710	24,683	24,574	1.3
FLEMING-MASON	23,885	23,833	23,758	23,827	23,822	0.3
GRAYSON	15,338	15,391	15,389	15,470	15,533	<i>-</i> 1.3
INTER-COUNTY	25,568	25,328	25,338	25,250	25,256	1.2
JACKSON ENERGY	51,435	51,360	51,250	51,224	51,338	0.2
LICKING VALLEY	17,400	17,408	17,426	17,428	17,493	-0.5
NOLIN	34,314	33,957	33,580	32,948	32,638	5.1
OWEN	58,840	58,095	57,809	57,596	57,478	2.4
SALT RIVER ELECTRIC	48,851	48,320	47,805	47,411	47,046	3.8
SHELBY ENERGY	15,638	15,457	15,360	15,315	15,311	2.1
SOUTH KENTUCKY	66,530	66,272	66,327	66,361	66,430	0.2
TAYLOR COUNTY	<u>25,958</u>	<u>25,888</u>	<u>25,728</u>	<u>25,613</u>	<u>25,456</u>	<u>2.0</u>
TOTAL EKPC	527,436	524,671	522,569	521,151	520,484	1.3 %
JACKSON PURCHASE	29,293	29,313	29,241	29,199	29,152	0.5 %
KENERGY.	55,932	55,677	55,419	55,210	54,991	1.7
MEADE COUNTY -	<u>28,985</u>	<u>28,730</u>	<u>28,592</u>	<u>28,478</u>	<u>28,267</u>	2.5
TOTAL BIG RIVERS	114,210	113,720	113,252	112,887	112,410	1.6 %
HICKMAN-FULTON	3,702	3,687	3,689	3,675	3,716	-0.4 %
PENNYRILE	47,154	46,976	47,013	46,965	46,984	0.4
TRI-COUNTY	50,720	50,612	50,679	50,240	50,340	0.8
WARREN	61,958	61,316	60,641	60,265	59,995	3.3
WEST KENTUCKY	<u>38,483</u>	<u>38,398</u>	<u>38,310</u>	<u>38,154</u>	•	
TOTAL TVA	202,017	200,989	200,332	199,299	199,224	1.4 %
OVERALL TOTAL	843,663	839,380	836,153	833,337	832,118	1.4 %

2014
KENTUCKY ELECTRIC COOPERATIVES
AVERAGE EXPENSE PER CONSUMER
STATISTICAL COMPARISONS

Exhibit 17 Pg 13 of 18

Witness: James Adkins Case No. 2016-00434

COOPERATIVE	<u>2014</u>	<u>2013</u>	<u>2012</u>	<u>2011</u>	2010	% CHANGE FROM 2010
			•			
BIG SANDY	\$ 371	\$363	\$335	\$328	\$358	3.6 %
BLUE GRASS ENERGY	313	307	307	319	320	-2.2
CLARK ENERGY COOP	332	334	315	303	295	12.5
CUMBERLAND VALLEY	327	315	314	301	309	5.8
FARMERS	322	336	291	300	289	11.4
FLEMING-MASON	341	351	357	329	317	7.6
GRAYSON	559	481	492	476	423	32.2
INTER-COUNTY	358	343	347	349	328	9.1
JACKSON ENERGY	374	372	377	371	344	8.7
LICKING VALLEY	397	354	331	317	316	25.6
NOLIN	479	409	402	411	408	17.4
OWEN	297	295	291		292	1.7
SALT RIVER ELECTRIC	220	229	216	231	223	-1.3
SHELBY ENERGY	363	356	349	348	352	3.1
SOUTH KENTUCKY	291	284	264	280	291	0.0
TAYLOR COUNTY	<u>250</u>	<u>246</u>	<u>245</u>	<u>244</u>	<u>237</u>	<u>5.5</u>
AVERAGE EKPC	\$350	\$336	\$328	\$325	\$319	9.7 %
JACKSON PURCHASE	359	340	\$334	\$353	\$319	12.5 %
KENERGY	377	379	352	362	372	1.3
MEADE COUNTY	<u>337</u>	<u>313</u>	<u>315</u>	<u>302</u>	<u>294</u>	<u>14.6</u>
AVERAGE BIG RIVERS	\$358	\$345	\$333	\$340	\$329	8.8 %
HICKMAN-FULTON	798	731	\$648	\$759	\$522	52.9 %
PENNYRILE	342	333	319	325	287	19.2
TRI-COUNTY	312	302	297 ⁻	290	284	9.9
WARREN	330	341	347	345	336	-1.8
WEST KENTUCKY	<u>428</u>	<u>392</u>	<u>334</u>	<u>370</u>	<u>353</u>	<u>21.2</u>
AVERAGE TVA	\$442	\$419	\$390	\$419	\$357	23.8 %
OVERALL AVERAGE	\$371	\$355	\$341	\$346	\$329	12.8 %

2014 KENTUCKY ELECTRIC COOPERATIVES DENSITY CONSUMERS PER MILE STATISTICAL COMPARISONS

Exhibit 17 Pg 14 of 18

Witness: James Adkins Case No. 2016-00434

COOPERATIVE	<u>2014</u>	<u>2013</u>	<u>2012</u>	<u>2011</u>	<u>2010</u>	% CHANGE FROM 2010
BIG SANDY	13.0	13.0	13.0	13.0	12.9	0.8 %
BLUE GRASS ENERGY	11.9	11.9	11.8	11.8	11.9	0.0
CLARK ENERGY COOP	8.5	8.5	8.5	8.6	8.6	-1.2
CUMBERLAND VALLEY	9.0	9.0	9.0	9.1	9.1	-1.1
FARMERS	6.9	6.9	6.9	6.9	6.9	0.0
FLEMING-MASON	6.7	6.7	6.7	6.7	6.7	0.0
GRAYSON	6.2	6.2	6.2	6.2	6.3	-1.6
INTER-COUNTY	6.7	6.7	6.7	6.7	6.7	0.0
JACKSON ENERGY	9.1	9.1	9.0	9.0	9.1	0.0
LICKING VALLEY	8.5	8.5	8.5	8.6	8.6	-1.2
NOLIN	11.4	11.3	11.2	11.0	11.0	3.6
OWEN	13.0	12.9	12.8	12.8	12.8	1.6
SALT RIVER ELECTRIC	11.9	11.8	11.8	11.7	11.7	1.7
SHELBY ENERGY	7.4	7.3	7.3	7.3	7.3	1.4
SOUTH KENTUCKY	9.8	9.8	9.8	9.8	9.9	-1.0
TAYLOR COUNTY	<u>8.0</u>	<u>8.0</u>	<u>8.0</u>	<u>8.0</u>	<u>8.0</u>	<u>0.0</u>
AVERAGE EKPC	9.3	9.3	9.3	9.3	9.3	0.0 %
JACKSON PURCHASE	10.0	10.0	10.0	10.0	10.0	0.0 %
KENERGY	7.9	7.9	7.8	7.8	7.8	1.3
MEADE COUNTY	<u>9.0</u>	<u>9.6</u>	<u>9.6</u>	<u>9.6</u>	<u>9.5</u>	<u>-5.3</u>
AVERAGE BIG RIVERS	8.6	8.7	8.7	8.7	. 8.7	-1.1 %
HICKMAN-FULTON	5.1	5.1	5.2	5.3	5.4	-5.6 %
PENNYRILE	9.3	9.3	9.2	9.2	9.2	1.1
TRI-COUNTY	9.3	9.3	9.3	9.2	9.2	1.1
WARREN	11.0	10.9	10.8	10.7	10.7	2.8
WEST KENTUCKY	<u>9.4</u>	<u>9.3</u>	<u>9.4</u>	<u>9.4</u>	<u>9.4</u>	0.0
AVERAGE TVA	9.6	9.6	9.6	9.5	9.5	1.1 %
OVERALL AVERAGE	9.3	9.3	9.3	9.3	9.3	0.0 %

2014 KENTUCKY ELECTRIC COOPERATIVES TOTAL RESIDENTIAL REVENUES STATISTICAL COMPARISONS

Exhibit 17 Pg 15 of 18

Witness: James Adkins Case No. 2016-00434

%	CHANGE
---	--------

						% CHANGE
COOPERATIVE	<u>2014</u>	<u>2013</u>	<u>2012</u>	<u>2011</u>	<u>2010</u>	FROM 2010
BIG SANDY	\$20,352,830	\$20,214,344	\$18,915,867	\$19,254,338	\$19,504,677	4.3 %
BLUE GRASS ENERGY	90,335,203	86,731,904	82,219,020	85,884,006	84,916,241	6.4
CLARK ENERGY COOP	39,274,668	37,408,399	35,261,019	36,708,481	35,307,191	11.2
CUMBERLAND VALLEY	32,804,899	31,849,912	30,386,944	31,460,869	32,537,708	0.8
FARMERS	35,189,349	34,021,119	31,180,284	32,782,120	33,283,884	5.7
FLEMING-MASON	32,135,777	31,290,157	29,690,084	28,199,358	28,565,335	12.5
GRAYSON	24,408,364	23,854,195	21,816,428	21,978,172	22,417,367	8.9
INTER-COUNTY	42,209,063	39,836,984	36,934,661	38,974,091	38,111,051	10.8
JACKSON ENERGY	84,922,276	81,972,647	77,832,875	81,135,113	81,946,986	3.6
LICKING VALLEY	22,943,939	22,724,114	21,314,628	21,839,711	22,255,988	3.1
NOLIN	53,001,534	51,335,752	47,495,013	48,149,006	48,360,150	9.6
OWEN	87,221,855	79,439,125	79,578,364	79,163,922	77,481,108	12.6
SALT RIVER ELECTRIC	71,348,351	69,064,012	65,507,556	66,517,122	65,700,823	8.6
SHELBY ENERGY	26,276,277	25,519,497	23,937,841	25,853,776	23,574,557	11.5
SOUTH KENTUCKY	90,207,014	86,420,326	80,375,682	84,493,130	82,781,238	9.0
TAYLOR COUNTY	32,121,022	<u>30,403,252</u>	<u>28,434,719</u>	<u>29,703,937</u>	<u>28,920,669</u>	<u>11.1</u>
TOTAL EKPC	\$784,752,421	\$752,085,739	\$710,880,985	\$732,097,152	\$725,664,973	8.1 %
JACKSON PURCHASE	\$39,086,440	\$34,338,887	\$31,043,685	\$29,070,144	\$31,240,203	25.1 %
KENERGY	74,095,848	65,362,048	58,093,381	56,283,522	57,146,551	29.7
MEADE COUNTY	36,725,209	31,876,222	<u>27,769,525</u>	27,479,674	<u>26,176,828</u>	<u>40.3</u>
TOTAL BIG RIVERS	\$149,907,497	\$131,577,157	\$116,906,591	\$112,833,340	\$114,563,582	30.9 %
HICKMAN-FULTON	\$5,688,518	\$5,499,579	\$5,599,551	\$5,999,873	\$5,138,805	10.7 %
PENNYRILE	71,535,238	66,136,309	62,724,839	65,110,934	64,755,328	10.5
TRI-COUNTY	69,404,761	64,475,661	62,236,827	65,426,019	70,308,752	-1.3
WARREN	96,944,907	87,750,045	86,515,348	89,954,828	85,524,135	13.4
WEST KENTUCKY	<u>57,249,601</u>	53,582,845	<u>54,479,631</u>	<u>57,812,187</u>	58,309,168	<u>-1.8</u>
TOTAL TVA	\$300,823,025	\$277,444,439	\$271,556,196	\$284,303,841	\$284,036,188	5.9 %
OVERALL TOTAL	\$1,235,482,943	\$1,161,107,335	\$1,099,343,772	\$1,129,234,333	\$1,124,264,743	9.9 %

KENTUCKY ELECTRIC COOPERATIVES OPERATING EXPENSE AND STATISTICAL COMPARISONS 2014 - 2013 ANNUAL COMPARISON

Exhibit 17 Pg16 of 18

Witness: James Adkins

Case No. 2016-00434

	AVERAGE EXPENSE PER CONSUMER EKPC				AVERAGE E	XPENSE PER TVA	ER CONSUMER		
	<u>2014</u>	<u> 2013</u>	CHANGE		<u>2014</u>	<u>2013</u>	CHANGE		
DISTRIBUTION OPERATION DISTRIBUTION MAINTENANCE ACCOUNTING CONSUMER INFORMATION ADMINISTRATION	\$ 78.00 \$ 120.00 \$ 59.00 \$ 13.00 \$ 80.00	\$ 78.00 \$ 109.00 \$ 58.00 \$ 13.00 \$ 78.00	\$ - \$ 11.00 \$ 1.00 \$ - \$ 2.00	DISTRIBUTION OPERATION DISTRIBUTION MAINTENANCE ACCOUNTING CONSUMER INFORMATION ADMINISTRATION	\$ 106.00 \$ 176.00 \$ 56.00 \$ 11.00 \$ 93.00	\$ 101.00 \$ 162.00 \$ 56.00 \$ 11.00 \$ 89.00	\$ 5.00 \$ 14.00 \$ - \$ - \$ 4.00		
TOTAL PER CONSUMER	\$ 350.00	\$ 336.00	\$ 14.00	TOTAL PER CONSUMER	\$ 442.00	\$ 419.00	\$ 23,00		
	OTHER ST	ATISTICAL IN	FORMATION		OTHER ST	ATISTICAL IN	ORMATION		
NUMBER OF EMPLOYEES MILES OF LINE CONSUMERS BILLED MILES OF LINE PER EMPLOYEE CONSUMER PER EMPLOYEE DENSITY CONSUMERS PER MILE	1,172 56,515 527,436 48.4 452 9.3	1,188 56,352 524,671 47.6 443 9.3	(16) 163 2,765 0.8 9	NUMBER OF EMPLOYEES MILES OF LINE CONSUMERS BILLED MILES OF LINE PER EMPLOYEE CONSUMER PER EMPLOYEE DENSITY CONSUMERS PER MILE	512 21,048 202,017 41.3 396 9.6	505 21,007 200,989 41.6 398 9.6	\$ 7.00 \$ 41.00 \$ 1,028.00 \$ (0.30) \$ (2.00) \$ -		
	AVERAGE E	XPENSE PER BIG RIVERS	CONSUMER		AVERAGE EXPENSE PER CONSUMER OVERALL AVERAGE				
	<u>2014</u>	2013	CHANGE		<u>2014</u>	<u>2013</u>	CHANGE		
DISTRIBUTION OPERATION DISTRIBUTION MAINTENANCE ACCOUNTING CONSUMER INFORMATION ADMINISTRATION	\$ 95.00 \$ 125.00 \$ 59.00 \$ 7.00 \$ 72.00	\$ 86.00 \$ 125.00 \$ 52.00 \$ 75.00	\$ 9.00 \$ - \$ 7.00 \$ - \$ (3.00)	DISTRIBUTION OPERATION DISTRIBUTION MAINTENANCE ACCOUNTING CONSUMER INFORMATION ADMINISTRATION	\$ 86.00 \$ 132.00 \$ 59.00 \$ 12.00 \$ 82.00	\$ 84.00 \$ 122.00 \$ 57.00 \$ 12.00 \$ 80.00	\$ 2.00 \$ 10.00 \$ 2.00 \$ - \$ 2.00		
TOTAL PER CONSUMER	\$ 358.00	\$ 345.00	\$ 13.00	TOTAL PER CONSUMER	\$ 371.00	\$ 355.00	\$16.00		
	OTHER ST	ATISTICAL IN	FORMATION		OTHER ST	ATISTICAL INI	FORMATION		
NUMBER OF EMPLOYEES MILES OF LINE CONSUMERS BILLED	284 13,2 7 6	278 12,998	6 278	NUMBER OF EMPLOYEES MILES OF LINE	1968 90,839	1971 90,357	(3) 482		

2014 KENTUCKY ELECTRIC COOPERATIVES OPERATING EXPENSE STATISTICAL COMPARISONS AVERAGE ANNUAL BASIS

Exhibit 17

Pg 17 of 18

Witness: James Adkins Case No. 2016-00434

	DISTRIBUTION	DISTRIBUTION	TOTAL	CONSUMER	CONSUMER	ADM. & GEN.	TOTAL	NUMBER	MILES	NUMBER OF	MILES OF	CONSUMERS	DENSITY
COOPERATIVE NAME	OPERATION	MAINTENANCE	OP. & MAINT.	ACCOUNTING	INFORMATION	EXPENSE	EXPENSE	OF	OF	CONSUMERS	LINE PER	PER	CONSUMERS
	PER CONSUMER	EMPLOYEES	LINE	BILLED	EMPLOYEE	EMPLOYEE	PER MILE						
BIG SANDY RECC	74	125	199	67	7	98	371	42	1,034	13,102	25.0	312	13.0
BLUE GRASS ENERGY COOP	48	113	161	49	18	85	313	104	4,710	56,075	45.3	539	11.9
CLARK ENERGY COOP	68	137	205	57	12	58	332	53	3,066	25,989	57.9	490	8,5
CUMBERLAND VALLEY ELECTRIC	61	115	176	80	7	64	327	51	2,639	23,619	51.8	463	9.0
FARMERS RECC	67	119	186	44	7	85	322	62	3,624	24,894	58,5	402	6.9
FLEMING-MASON ENERGY	63	118	201	74	7	59	341	51	3,582	23,885	70.2	468	6.7
GRAYSON RECC	76	263	339	74	19	127	559	46	2,470	15,338	53.7	333	6,2
INTER-COUNTY ENERGY	103	03	183	65	20	90	358	63	3,834	25,568	61.0	406	6.7
JACKSON ENERGY COOP	91	114	205	61	18	92	374	121	5,685	51,435	47.0	425	9,1
LICKING VALLEY RECC	107	143	250	57	6	84	397	44	2,057	17,400	46.7	395	B.5
NOLIN RECC	107	141	248	76	25	130	479	96	3,017	34,314	31.4	357	11.4
OWEN EC	86	63	149	66	13	69	297	130	4,530	58,840	34.9	453	13.0
SALT RIVER ELECTRIC	57	57	114	37	8	61	220	72	4,123	48,851	57.3	678	11.9
SHELBY ENERGY COOP	90	135	225	42	25	71	363	39	2,121	15,638	54.4	401	7.4
SOUTH KENTUCKY RECC	59	116	175	56	10	50	291	145	6,787	66,530	46.8	459	9,8
TAYLOR COUNTY RECC	74	74	148	42	_3	57	250	53	3,236	25,958	61.0	490	8.0
EKPC GROUP AVERAGE	78	120	198	59	. 13	80	360	73	3,532	32,965	48.4	452	9,3
JACKSON PURCHASE ENERGY	108	112	220	50	3	86	359	74	2,939	29,293	. 39.7	396	10.0
KENERGY CORP	74	156	230	70	5	72	377	150	7,113	55,932	47.4	373	7.9
MEADE COUNTY RECC	104	106	210	57	13	57	337	60	3,224	28,985	54,0	483	9.0
BIG RIVERS GROUP AVERAGE	95	125	220	59	7	72	368	95	4,425	38,070	46.6	401	8,6
HICKMAN-FULTON COUNTIES RECC	151	391	542	51	13	192	798	16	726	3,702	48,4	247	5.1
PENNYRILE RECC	99	109	208	52	11	71	342	115	5,095	47,154	44.3	410	9.3
TRI-COUNTY EMC	96	105	201	50	13	48	312	131	5,464	50,720	41.7	387	9.3
WARREN RECC	89	87	176	59	13	82	330	157	5,645	61,958	38.0	395	11.0
WEST KENTUCKY RECC	97	187	284	69	4	71	428	93	4,118	38,483	44.3	414	9.4
TVA GROUP AVERAGE	106	176	282	56	11	93	442	102	4,210	40,403	41.3	396	9.6
OVERALL AVERAGE	B6	132	218	59	12	82	371	82	3,785	35,153	46.2	429	9.3

2014 KENTUCKY ELECTRIC COOPERATIVES OPERATING EXPENSE STATISTICAL COMPARISONS AVERAGE ANNUAL BASIS

Exhibit 17

Pg 18 of 18

Witness: James Adkins Case No. 2016-00434

	DISTRIBUTION	DISTRIBUTION	TOTAL	CONSUMER	CONSUMER	ADM. & GEN.	TOTAL	NUMBER	MILES	RESIDENTIAL	TOTAL	AVERAGE
COOPERATIVE NAME	OPERATION	MAINTENANCE	OP. & MAINT.	ACCOUNTING	INFORMATION	EXPENSE	EXPENSE	OF	OF	CONSUMERS	RESIDENTIAL	MONTHLY
	PER MILE	PER MILE	PER MILE	PER MILE	PER MILE	PER MILE	PER MILE	EMPLOYEES	LINE	BILLED	REVENUES	RES'L REV
BIG SANDY RECC	938	1,584	2,522	849	89	1,242	4,702	42	1,034	12,015	20,352,830	141.2
BLUE GRASS ENERGY COOP	571	1,345	1,916	583	214	1,012	3,725	104	4,710	53,338	90,335,203	141.1
CLARK ENERGY COOP	576	1,161	1,737	483	102	492	2,814	53	3,066	24,233	39,274,668	135.1
CUMBERLAND VALLEY ELECTRIC	548	1,029	1,575	716	63	573	2,927	51	2,639	22,024	32,804,899	124,1
FARMERS RECC	460	B17	1,277	302	.48	584	2,211	62	3,624	23,009	35,189,349	127.5
FLEMING-MASON ENERGY	553	787	1,340	493	47	393	2,273	51	3,582	22,196	32,135,777	120.7
GRAYSON RECC	472	1,633	2,105	460	11B	789	3,472	46	2,470	14,113	24,408,364	144.1
INTER-COUNTY ENERGY	687	534	1,221	433	133	600	2,387	63	3,834	24,094	42,209,063	146.0
JACKSON ENERGY COOP	823	1,031	1,854	552	145	832	3,383	121	5,685	47,723	84,922,276	148.3
LICKING VALLEY RECC	905	1,210	2,115	482	51	711	3,359	44	2,057	16,235	22,943,939	117.8
NOLIN RECC	1217	1,604	2,621	B64	284	1,479	5,448	96	3,017	32,333	53,001,534	136.6
OWEN EC	1117	818	1,935	857	169	896	3,857	130	4,530	56,188	87,221,855	129.4
SALT RIVER ELECTRIC	675	675	1,350	438	95	723	2,606	72	4,123	45,790	71,348,351	129.9
SHELBY ENERGY COOP	664	995	1,659	310	184	523	2,676	39	2,121	15,189	26,276,277	144.2
SOUTH KENTUCKY RECC	578	1,137	1,715	549	98	490	2,852	145	6,787	60,800	90,207,014	123.6
TAYLOR COUNTY RECC	594	594	1,188	337	24	457	2,008	53	3,236	22,798	32,121,022	117.4
EKPC GROUP AVERAGE	711	1,060	1,771	544	117	737	3,169	73	3,532	30,755	49,047,026	132.9
JACKSON PURCHASE ENERGY	1076	1,116	2,192	498	30	857	3,577	74	2,939	25,694	39,086,440	126.8
KENERGY CORP	582	1,227	1,809	550	39	⁻⁾ 566	2,964	150	7,113	45,311	74,095,848	136.3
MEADE COUNTY RECC	935	953	1,888	512	117	512	3,029	6D	3,224	26,847	36,725,209	114,0
BIG RIVERS GROUP AVERAGE	864	1,099	1,963	520	62	645	3,190	95	4,425	32,617	49,969,166	127.7
HICKMAN-FULTON COUNTIES RECC	770 .	1,994	2,764	260	66	979	4,069	16	726	2,819	5,688,518	168.2
PENNYRILE RECC	916	1,009	1,925	481	102	657	3,185	115	5,095	42,085	71,535,238	141,7
TRI-COUNTY EMC	891	975	1,866	464	121	448	2,897	131	5,464	41,117	69,404,761	140.7
WARREN RECC	977	955	1,932	648	143	900	3,623	157	5,645	51,647	96,944,907	156.4
WEST KENTUCKY RECC	906	1,748	2,654	645	37	664	4,000	93	4,118	30,251	57,249,601	157.7
TVA GROUP AVERAGE	892	1,336	2,228	500	94	729	3,551	102	4,210	33,584	60,164,605	149,3
OVERALL AVERAGE	768	1,122	1,890	532	105	724	3,251	82	3,785	31,577	51,478,456	135,9

Exhibit 18 Page 1 of 88

Witness: Debra Martin Case No. 2016-00434

AGREEMENT

BETWEEN

SHELBY ENERGY COOPERATIVE, INC.

AND

INTERNATIONAL BROTHERHOOD OF ELECTRICAL WORKERS, LOCAL UNION 2100

EFFECTIVE DATES: September 2, 2012 through September 1, 2015

TABLE OF CONTENTS

ARTICLE AN	<u>D TITLE</u>	<u>PAGE</u>
AGREEMENT	Γ1	
ARTICLE 1	PREAMBLE	1
ARTICLE 2	RECOGNITION	2
ARTICLE 3	MANAGEMENT PREROGATIVES	2
ARTICLE 4	SUBCONTRACTING	4
ARTICLE 5	DISCIPLINE AND DISCHARGE	5
ARTICLE 6	UNION SECURITY AND VOLUNTARY CHECKOFF	6
ARTICLE 7	NO STRIKE-NO LOCKOUT	8
ARTICLE 8	PROBATIONARY EMPLOYEES	9
ARTICLE 9	HOURS OF WORK AND OVERTIME	10
ARTICLE 10	REPORTING AND CALL-OUT PAY	11
ARTICLE 11	WORK ASSIGNMENTS	13
ARTICLE 12	GRIEVANCE PROCEDURE	
ARTICLE 13	PAY PERIOD.	19
ARTICLE 14	ASSIGNMENT OF OVERTIME	19
ARTICLE 15	RATES FOR NEW JOB CLASSIFICATIONS	19
ARTICLE 16	INSPECTION PRIVILEGES	20
ARTICLE 17	SENIORITY	20
ARTICLE 18	MEDICAL AND BEREAVEMENT LEAVE	25
ARTICLE 19	JURY DUTY	27
ARTICLE 20	MILITARY SERVICE	27
	HOLIDAYS	
ARTICLE 22	VACATIONS	29
ARTICLE 23	GROUP INSURANCE	31
ARTICLE 24	PENSION PLAN	
ARTICLE 25	MISCELLANEOUS	34
ARTICLE 26	NON-DISCRIMINATION	36
ARTICLE 27	WAGE RATES AND CLASSIFICATIONS	37
ARTICLE 28	STEWARDS	37
ARTICLE 29	EFFECT OF LAW	37
ARTICLE 30	ENTIRE AGREEMENT	38
ARTICLE 31	COLLECTIVE BARGAINING	39
ARTICLE 32	DURATION OF AGREEMENT	39

AGREEMENT

THIS AGREEMENT, made and entered into as of this 2nd day of September, 2012, by and between SHELBY ENERGY COOPERATIVE, INC. (hereinafter referred to as the "Cooperative"), and INTERNATIONAL BROTHERHOOD OF ELECTRICAL WORKERS, LOCAL UNION 2100 (hereinafter referred to as the "Union").

ARTICLE 1

<u>PREAMBLE</u>

Statement of Principles and Union Responsibilities

The Union recognizes the responsibilities imposed on it as the bargaining agent for the employees covered by this Agreement, and realizes that in order to provide maximum opportunities for continuing employment, good working conditions and good wages, the Cooperative must be in a strong marketing position, which means that it must provide quality services to its customers at the lowest possible costs and otherwise be able to operate its business efficiently, economically and competitively. The Union assumes its full responsibility in the attainment of these goals. The Union therefore agrees that it will cooperate with the Cooperative and support its efforts to assure a full day's work on the part of employees and require employees to recognize and abide by the rules and regulations, board policies and operating procedures established by the Cooperative. The Union will actively work to avoid absenteeism and any other practices which hurt or interfere with production and the efficient operation and management of the Cooperative in its efforts to operate and manage the business covered by this Agreement as efficiently and economically as possible, improve services and products, preserve equipment, prevent accidents and strengthen good will between the Cooperative and its employees, as well as with its suppliers and customers. The Union further recognizes that the

Cooperative has certain definite and stringent obligations and responsibilities to its customers and suppliers and the Union agrees that it will fully cooperate with the Cooperative in the performance and discharge of these obligations and responsibilities. The Cooperative recognizes its responsibilities to the Union and employees and herein pledges to cooperate with the Union and strive toward a harmonious relationship between labor and management of the Cooperative.

ARTICLE 2

RECOGNITION

The Cooperative recognizes the Union as the exclusive bargaining representative for all full-time and regular part-time employees employed by the Cooperative at is Shelbyville, Kentucky, facility, including the Crew Leaders, Line Technicians, Lead Line Technicians, Service Technicians, Apprentice Line Technicians, Material Technician/Warehouse employees, but excluding, Staking Technicians, all other employees, confidential employees, clerical employees, managers, guards and supervisors as defined by the National Labor Relations Act, as amended. It is the intention of the parties hereto that the bargaining unit covered by this Agreement shall be as established by the National Labor Relations Board in its "Certification of Representative" in Case No. 9-RC-18225, and this Article is included herein solely for the purpose of discharging the Cooperative's obligation under the law to recognize the Union.

ARTICLE 3

MANAGEMENT PREROGATIVES

The operation, control and management of the Cooperative's facilities and operations, and all business and activities of the Cooperative in connection therewith which are covered or affected by this Agreement, and the supervision and direction of the working forces at such facilities, operations and business are and shall continue to be solely and exclusively the

functions and prerogatives of the management of the Cooperative. All of the rights, functions and prerogatives of management which the Cooperative had prior to entering into this Agreement with the Union are reserved and retained exclusively to the Cooperative and shall not be questioned by the Union or any employee covered by this Agreement at any time or in any manner. In no event shall any right, function or prerogative of the Cooperative ever be deemed or construed to have been modified, diminished or impaired by any past practice or course of conduct, or otherwise, than by an explicit provision of this Agreement. Specifically, but without limiting or affecting the generality of the foregoing, it is distinctly understood and agreed that this Agreement does not affect and shall not be deemed or construed to impair or limit in any way the Cooperative's right in its sole discretion and judgment, to determine the nature and extent of the business to be carried on by the Cooperative; determine the suppliers and customers with whom it will deal, and the prices at which and terms upon which its materials, equipment and supplies will be purchased, leased or otherwise acquired and its services and products will be sold; determine the size and composition of the working force covered by this Agreement, and assignment of work, and policies affecting the selection of employees; establish and enforce quality, production, construction and service standards for its employees, services and products; establish new departments; discontinue existing departments; introduce new and improved equipment, facilities and service methods; establish and change production and work performance standards; change, combine, establish or discontinue jobs or operations, set wage rates for such jobs or operations, and determine when and if vacancies in the working force shall be filled; determine the means and methods by which production and services will be made; determine the hours of operation; subcontract or procure from others any work of the business as the Cooperative may from time-to-time deem advisable or necessary, whenever and as often as, and to such extent as the Cooperative may deem necessary and advisable; and discontinue temporarily or permanently, in whole or in part, any operations of the business of the Cooperative covered or affected by this Agreement. The Cooperative shall also have the right from time-to-time to make and enforce such reasonable rules applicable to employees covered by this Agreement, including rules concerning health and safety, alcohol and substance abuse, and to enforce, change, abolish or modify existing rules applicable to employees covered by this Agreement, as it may from time-to-time deem necessary or advisable, except as specifically limited herein.

ARTICLE 4

SUBCONTRACTING

It is understood by the Cooperative and the Union that, for the Cooperative to satisfy the demands of its customers and to successfully operate the business, contracting and/or subcontracting of work is necessary from time to time. It is therefore agreed by the Union that the Cooperative may, within its exclusive discretion, engage contractors for all construction, delivery, service and operations functions, and any and all other functions which it, in its exclusive discretion, deems necessary or desirable, with the exception that the Cooperative will not use this subcontracting clause to subcontract work while any employee who is fully qualified and capable of performing such work has any recall right, except in the case of an emergency. Subcontracting of work will not cause the direct layoff of bargaining unit employees. The exception in the preceding sentence shall not prohibit the Cooperative from subcontracting work to be performed by an employee recalled from layoff pending the employee's return to work from recall. Finally, neither this subcontracting provision nor any other provision of this

Agreement shall limit, restrict, or prohibit the Cooperative from subcontracting or continuing to subcontract any work the Cooperative subcontracted prior to the execution of this Agreement.

ARTICLE 5

DISCIPLINE AND DISCHARGE

SECTION 1.

.....

The Cooperative shall have the right to discipline and discharge employees during their probationary period without cause and without recourse by the Union or by such probationary employee to the grievance procedure of this Agreement.

SECTION 2.

Discipline and discharge of employees will be at the sole discretion of the Cooperative. However, such discipline and discharge will only be administered for just cause (which shall include the "Rules of Conduct" adopted and implemented in accordance with Article 3 of this Agreement.)

SECTION 3.

It is agreed that in the event an employee is given any disciplinary action, including a warning notice, one (1) copy of the warning notice will be given to the employee, one (1) copy will be sent to the Union Office and one (1) copy will be retained in the employee's personnel file. A warning notice or notices for any cause may constitute a basis for discharge for any subsequent infraction and it is understood and recognized by the parties hereto that certain infractions, including those specified in Section 2 of this Article, may, at the Cooperative's sole discretion, result in immediate discharge without warning. It is further understood and recognized that in any event the Cooperative may, in its sole discretion, discharge an employee

who receives three (3) warning notices for any cause or combination of causes in a rolling twelve (12) month period.

SECTION 4.

Apprentice Employees: For the purposes of the Agreement, an apprentice may be terminated, without recourse, for the following reasons:

- (1) The employee fails to complete the TVPPA training as stated in Operating Procedure No. 7; or
- (2) the Apprenticeship Committee informs the CEO that the employee is unable or unwilling to carry out the field portion of their duties in an acceptable manner

ARTICLE 6

UNION SECURITY AND VOLUNTARY CHECKOFF

SECTION 1.

All employees who are hired by the Cooperative shall become and remain members in good standing of the Union or become an agency fee payer in accordance with the Local Union's Bylaws as a condition of continued employment upon the conclusion of their probationary period, as set out in Article 8.

"Membership in the Union in good standing" shall mean the tendering of the initiation fee and periodic dues, or the agency fee uniformly required as a condition of acquiring or retaining membership in the Union.

SECTION 2.

Thirty-one (31) days after the effective date of this Agreement, the Union shall furnish to the Cooperative a true and correct list of those employees covered by this Agreement who are members of the Union.

SECTION 3. Checkoff.

The Cooperative agrees to deduct each month, from the paychecks of all employees who are covered by this Agreement, all periodic dues and initiation fees owing to the Union by the employees, provided, however, that such employees shall have voluntarily signed and submitted a written authorization which shall conform to and be in accordance with all applicable Federal and State laws.

All monies deducted by the Cooperative shall be forwarded to the Business Manager/Financial Secretary of the Union.

It is understood and agreed that any monies collected by the Cooperative for the Union will be taken out of the paycheck for the first pay period of the month and remitted to the Union before the 30th day of the same month.

The Cooperative will recognize authorizations for deductions from wages, if in compliance with State and Federal law, to be transmitted to the Union. No such authorization shall be recognized if in violation of State or Federal law. No deduction shall be made which is prohibited by applicable law. This provision is subject to whatever shop rule is promulgated by the Cooperative with respect to garnishments or other wage deductions.

SECTION 4.

If for any reason an employee does not work during the first pay period of any month in which the checkoff is made, the Cooperative shall make deductions for the above purpose from such employee's wages out of the next succeeding pay period in which he works.

SECTION 5.

It is understood and agreed that the Cooperative shall not be obligated or required to discharge an employee for failure to make payments as required and provided for hereunder unless the Union shall have first given the Cooperative and such employee ten (10) days written notice of such employee's default, and opportunity within said ten (10) day period to pay all sums due and owing by such employee under the provisions of this Agreement.

SECTION 6.

In consideration of the adoption by the Cooperative of the Union Security and Voluntary Checkoff provisions, the Union agrees to indemnify and hold the Cooperative harmless from and against any and all liability, loss, cost, damage, of every kind suffered, incurred or imposed upon the Cooperative because of any claim, demand, action, unfair labor practice charge, or any other legal or administrative proceedings, including attorney's fees and court costs, because any employee is discharged or other action taken, as a result of the provisions of this Article.

ARTICLE 7

NO STRIKE-NO LOCKOUT

The Union and employees agree that during the term of this Agreement neither the Union, its officers, agents or members shall authorize, instigate, aid, condone or engage in any work stoppage, strike of any kind or description, including so-called sympathy strikes, or otherwise interrupt, impede or restrict services of the Cooperative or engage in any activity which would tend to cause an interruption or delay in the accomplishment of the work and business of the Cooperative.

The Union and employees further agree that during the term of this Agreement the Union, its officers, agents or members will not honor or recognize any picket line or picketing in any form, including recognition of picket lines or picketing out of so-called sympathy, by any union at the Cooperative, or any facility or operation of the Cooperative, regardless of where it is located. Any employee who engages in any conduct prohibited by this Section, or who fails or

refuses to comply with any provision of this Section, shall be subject to appropriate discipline, including discharge by the Cooperative. Further, the Cooperative shall be under no obligation to bargain with the Union concerning employees who are on strike or concerning the subject of any strike so long as the strike continues.

The Cooperative shall not lock out members of the Union during the term of this Agreement.

Nothing in the Article will require an employee to endanger Cooperative equipment, property or the employee's personal safety, however, if an employee believes the Cooperative's equipment, property or their personal safety are threatened, they must notify the Cooperative and the local law enforcement officials immediately. Failure to give such notices will be conclusively presumed to prove that no such threat existed and the employee will be disciplined or discharged as set out above, with no recourse.

ARTICLE 8

PROBATIONARY EMPLOYEES

All new or rehired employees shall be placed on probation and shall be classified as temporary help during the first one hundred twenty (120) actual working days actually worked of their employment with the Cooperative. During such period the Cooperative may discharge or otherwise discipline, lay off, transfer or assign such employees with or without cause, and such actions shall not be subject to the grievance procedure.

Probationary employees who complete their probationary period will be classed as regular employees and their date of hire shall be from the first day of hiring.

ARTICLE 9

HOURS OF WORK AND OVERTIME

SECTION 1.

A full-time employee's regular work week shall be forty (40) hours, Monday through Friday, subject to change by the Cooperative when, as determined at the sole discretion of the Cooperative, requirements dictate—but after notice to the Union—but shall not be less than eight (8) hours, excluding a maximum sixty (60) minute lunch break. The lunch break includes travel to the place where lunch is purchased and travel to return to the work site. In addition, employees shall receive two (2) fifteen (15) minute breaks during a full eight (8) hour shift. The Cooperative retains the sole discretion to determine when any employee(s) shall take his breaks. Employees may be required to leave work prior to the end of their shift in the case of strikes or other work stoppages, disciplinary suspension of an employee, acts of God. In such event, the employee shall only be compensated for the hours actually worked.

Part-time employees (employees regularly scheduled to work less than forty (40) hours per week) are excluded from the bargaining unit and shall work on the days and for the hours directed by the Cooperative in its sole discretion.

SECTION 2.

Overtime shall be paid for all hours actually worked in excess of eight (8) in a work day or forty (40) hours in any one (1) work week at the rate of one and one-half (1½) times the employee's regular straight-time hourly rate (only paid holidays, jury duty, bereavement leave and vacation days shall count as time worked for the purposes of over-time pay). Overtime under this Section shall be computed on a weekly (Sunday through Sunday) basis. There shall be no pyramiding of overtime or any premiums.

Employees shall be paid at the rate of one and one-half (1½) times their regular straighttime hourly rate for all hours worked on Saturday or Sunday, so long as the employee has previously actually worked a minimum of forty (40) hours during such week, except as set out above.

Employees will be paid at the rate of two (2) times their regular straight-time hourly rate for all hours worked in excess of sixteen (16) consecutive hours in a work day. In addition, employees will be paid at the rate of one and one-half (1 ½) times their regular straight-time hourly rate for all hours actually worked when performing work for other electric utilities excluding Kentucky Cooperatives.

SECTION 3.

Employees called back within four (4) hours of being released from their regular eight (8) hour shift shall have their additional hours actually worked added to the hours worked before being released. For the purposes of calculating overtime pay and total hours worked, the overtime must be consecutive hours worked after call back.

ARTICLE 10

REPORTING AND CALL-OUT PAY

SECTION 1.

The call-out rotation will consist of two (2) employees and will posted yearly. These two (2) employees will be available and will be called on every call-out. If additional help is required the employees on the over-time list will be called in order of ascending over-time hours (lowest first, etc.) until such time as the required help is obtained.

If an employee is paid for rest time during regular work hours and requests to use a portion as sick or vacation leave to complete the work day but fails to report on call-out when

contacted afterwards, up to eight (8) hours of the regular shift, the employee shall forfeit the sick leave or vacation and shall be charged unpaid leave unless planned sick leave or vacation is scheduled or the employee makes a doctor's visit and provides a written doctor's excuse to his/her supervisor when reporting to work the following work day.

The over-time list will be updated at the end of each calendar month. Employees on the call-out roster shall receive one (1) hour of pay at time and one-half (1 ½) their regular rate of pay for actually serving call-out duty for each day served.

A substitute bargaining unit employee will be assigned for on-call duty when the regularly scheduled employee is on sick leave or vacation. The substitute will be selected with low over-time as the first consideration and availability as the second.

Prior notice to and written approval form management is required for an on-call employee to trade on-call duty days. The employee requesting the trade, must work the on-call duty days(s) for which they have traded.

When an employee has completed his regularly scheduled work day, left the Cooperative's headquarters and in route to his home, but is called in to report to work more than two (2) hours prior to the beginning of his next regularly scheduled shift, he will be guaranteed two (2) hours work at his regular over-time hourly rate of pay. During this two (2) hour period the employee must respond to any re-callouts by the Cooperative. There will be no overlap of the two (2) hour minimum or overtime pay by any employee. If an employee has not left the Cooperative's headquarters, the time worked will be paid as regular overtime and not be classified as "call-out" duty. An employee shall not be required to remain longer than the time required to perform the emergency work existing during the period of such call-outs.

Any work assigned before the end of a regularly scheduled work day will be considered regular overtime and will not be subject to the minimum two (2) hour callout provision. If however, the Cooperative determines the rotations system is not efficiently or effectively covering call-out sufficiently or maintaining a balance in the overtime hours, then the Cooperative shall have the right to change from the rotation system.

SECTION 2.

Employees on vacation will only be called out after the Cooperative has made an effort to call out all other employees. Such employees will not have vacation time charged for the hours worked during scheduled vacation.

ARTICLE 11

WORK ASSIGNMENTS

Notwithstanding any of the provisions of this Agreement, there shall be no limitation or restriction upon the nature, extent and kind of work which employees who are not covered by this Agreement (including Supervisory and Management personnel) may perform, nor shall there be any limitation or restriction as to the times or occasions on which employees who are not covered by this Agreement (including Supervisory and Management personnel) may perform such work. Neither shall there be any limitation or restriction upon the nature, extent and kind of work which employees in the bargaining unit may be required to perform, nor shall there be any limitation or restriction as to the time or occasions on which bargaining unit employees shall be required to perform any work in a safe manner. Supervisory and management personnel will not regularly perform bargaining unit work.

ARTICLE 12

GRIEVANCE PROCEDURE

SECTION 1.

A grievance as referred to in this Agreement is a dispute arising out of the interpretation or application of any one or more specific provisions of this Agreement. A written grievance must designate the specific provision(s) alleged to have been violated. No grievance alleging general violation of the Agreement or Articles of the Agreement will be accepted or processed by the Cooperative. Such grievance will be void and not subject to further processing or appeal.

Grievances shall be processed in accordance with the procedures set forth below.

STEP 1. The aggrieved employee shall present his grievance in writing to his immediate supervisor within four (4) days after the cause of such grievance becomes known or could reasonably be expected to have been known. If he so desires, the aggrieved employee may be accompanied by his Union Steward.

STEP 2. If the grievance is not settled in Step 1, it may be appealed by the employee within three (3) working days to the President and CEO (or designated representative in event of absence), who shall meet with the Union's Business Representative and the aggrieved employee.

The President and CEO (or designated representative in event of absence) will give a written answer to the grievance within thirty (30) days of the initiation of Step 2 by the Union.

STEP 3. If the grievance is not satisfactorily settled in Step 2 and if the grievance is otherwise arbitrable under this Agreement, it may be referred to arbitration in strict accordance with the provisions of this Agreement pertaining to arbitration, provided that if the Union fails to notify the Cooperative in writing by Registered Mail within ten (10) days after the Cooperative gives its answer in writing to a grievance at Step 2 of the grievance procedure of the Union's

desire to arbitrate the grievance, then the Union shall be conclusively presumed to have accepted the Cooperative's answer and said grievance shall not thereafter be arbitrable.

SECTION 2.

The grievance procedure is subject to the following rules and conditions:

- (a) A settlement satisfactory to the Union at any step in the grievance procedure shall be binding on it and the employee or employees making the complaint.
- (b) Saturdays, Sundays and holidays are excluded in computing the time limits specified in this Article.
- (c) All meetings conducted pursuant to the provisions of Step 1 and Step 2 of this Article shall be conducted at times when the aggrieved employee and others, including the Steward, are not regularly scheduled to work or at a time mutually agreed to between the Cooperative and the Union. Neither party shall have more than a total of three (3) persons present, including the aggrieved employee, except, by mutual consent, the parties may agree to a greater number.
 - (d) Employees will not leave their work to investigate, present or discuss grievances.
- (e) This grievance procedure constitutes the sole and exclusive means of resolving controversies. Pending the raising, processing and/or settlement of a grievance, all employees will continue to work in a normal manner, and there shall be no slowdown, stoppage or other interference with work or operations as discussed and set forth in the Article of this Agreement entitled "No Strike No Lockout."
- (f) Infrequently, due to the nature of the subject matter, the Cooperative or the Union may request that Step 1 of the grievance procedure be waived. In such cases Step 1 of the

grievance procedure may be waived provided there is mutual agreement by the Cooperative and the Union to do so.

- (g) Any time the Cooperative offers a settlement with regard to any grievance, there will be a Union Official present. "Union Official" shall mean the employee's Steward or the Union's Business Manager.
- (h) Any grievance of any kind which has been presented under the grievance procedure set forth herein which is not appealed to the next step within the applicable time specified above and any grievance which has not been presented under the grievance procedure set forth herein within the time period for presentation of grievances shall be considered settled and shall not be subject to further discussion or appeal.

SECTION 3.

The Cooperative shall not be required or obligated under the terms of this Agreement or otherwise to submit to the grievance procedure any claim or cause of action which it may have or assert on account of any alleged violation of this Agreement by the Union or any employee or employees covered by this Agreement.

SECTION 4.

No grievance may be filed or considered which is based in whole or in part on an occurrence happening prior to the execution of or after the term of this Agreement. A grievance which is timely filed over an issue which occurred before the Agreement expired will be processed as though the Agreement were still in effect.

SECTION 5.

The provisions of this Agreement covering grievance procedure and arbitration are completely unrelated to and independent of the provisions of the Article of this Agreement

entitled "No Strike – No Lockout" clause. In the event the Cooperative claims that a grievance filed hereunder is not arbitrable, whether or not such claim be ultimately sustained, such claim shall not in any way affect or excuse the Union or any employee or employees covered by this Agreement from the provisions of the Article entitled "No Strike – No Lockout" and their respective obligations and duties thereunder.

SECTION 6.

In the event any grievance which is otherwise arbitrable under the terms of this Agreement shall be arbitrated, selection of an arbitrator shall first be attempted by the Union and the Cooperative attempting to agree on an arbitrator, and, if they cannot agree upon a selection, the Federal Mediation and Conciliation Service shall be asked to furnish a panel consisting of at least seven (7) names of arbitrators. One person selected by the Union and one person selected by the Cooperative shall select a single arbitrator from the panel by alternately striking a name until such time as only one (1) name remains. The Cooperative and the Union will alternate in striking the first name from the list. The Cooperative will strike the first name in the first arbitration case and the Union will strike the first name in the second arbitration case, etc. The Cooperative and the Union shall each have the right to reject one (1) panel.

SECTION 7.

No more than one grievance shall be submitted to any one arbitrator unless the Cooperative and the Union agree otherwise in writing. The Arbitrators selected shall have power to receive relevant testimony from the parties to the dispute and hear such witnesses as they may desire to present. The parties may, if they so desire, be represented by counsel in all proceedings held before the Arbitrator. The Cooperative shall bear the costs of preparing and presenting its case to the Arbitrator and the Union shall bear the costs of preparing and presenting its case to

the Arbitrator. All other expenses of arbitration, such as, but not limited to the Arbitrator's fee, and the hiring of a space in which the arbitration proceedings are held, shall be divided equally between the Cooperative and the Union.

SECTION 8.

The function of the Arbitrator shall be of a judicial, rather than a legislative, nature. The Arbitrator shall not have authority to add to, ignore or modify any of the terms or provisions of this Agreement. The Arbitrator shall not substitute his judgment for the Cooperative's judgment and where matters of judgment are involved he shall be limited to deciding whether or not the Cooperative acted arbitrarily, capriciously or in bad faith. The Arbitrator shall not decide issues which are not directly involved in the case submitted to him. In any discharge or disciplinary suspension case where the Arbitrator decides that the aggrieved employee should be awarded any back pay, the Cooperative shall be entitled to full credit on such awards for the employee's gross interim earnings, unemployment compensation benefits, worker's compensation benefits received or receivable and any other compensation he receives from any form of employment during the period he was not working for the Cooperative. Subject to the foregoing qualifications and limitations, the Arbitrator's award shall be final and binding upon he Cooperative, the Union and the aggrieved employee or employees.

SECTION 9.

Only the Union shall have the right to prosecute grievances under this Agreement and only the Union shall have the right to take to arbitration any grievance which is otherwise arbitrable under this Agreement. If the Union fails, refuses or declines to prosecute a grievance on behalf of an employee, or on behalf of a group of employees hereunder, such employee or employees who filed such grievance or on whose behalf it has been filed shall be conclusively

bound thereby and both the Union and the aggrieved employee or employees shall thereafter be prohibited from reviving or further prosecuting said grievance.

ARTICLE 13

PAY PERIOD

Members of the Union shall be paid on the first and sixteenth of the month, the Cooperative's regular pay day. When the pay day falls on Sundays or Holidays, employees will be paid the next regular working day, but no later than 2nd and 17th of the month.

ARTICLE 14

ASSIGNMENT OF OVERTIME

Overtime work shall be assigned to the employee(s) where the overtime exists. The duty crew and those employees currently working overtime will be utilized to assist the duty crew. All other overtime assignments shall be determined by an established on-duty roster and/or overtime list with the understanding that during major outage or emergency situations, all Cooperative personnel, contractor employees or mutual-aid assistance from other cooperatives may be utilized to serve the members of the Cooperative. The Cooperative will endeavor to divide overtime work within a classification equally. In order to assist management in equalizing overtime, the on-duty roster and current overtime list will be used for Scheduled Overtime and an Out of Town Overtime roster will be utilized for out of town work.

ARTICLE 15

RATES FOR NEW JOB CLASSIFICATIONS

Recognizing that during the term of this Agreement the Cooperative may install new equipment or change work methods resulting in the creation of new job classifications, the Cooperative shall establish rates for such new classifications in line with the Cooperative's wage

scale for like work and notify the Union's representative in writing. If after ten (10) days the Union does not question the rate established for the new classification, it shall become the established rate for the job.

ARTICLE 16

INSPECTION PRIVILEGES

The Local Union Business Manager or designated representative of the Union, the name of whom shall be furnished to the Cooperative in writing, shall have access to the Cooperative's establishment during working hours for any legitimate purpose in connection with the administration of this Agreement, provided he notifies the President and CEO (or designated representative in event of absence) of the Cooperative beforehand and obtains permission. The Cooperative will not unreasonably withhold such permission. The Union hereby agrees that its agents and representatives will not cause any interruption of the Cooperative's working schedule or interfere with the work of employees or otherwise abuse these visitation privileges when on its premises. Union representatives will follow the procedures of other visitors to the Cooperative and sign in at the reception area and be accompanied by a management employee or other designated representative while on Cooperative property. In the event of a change of agents, the Cooperative will be immediately notified in writing.

ARTICLE 17

SENIORITY

SECTION 1.

Seniority of employees covered by this Agreement shall be determined by the Cooperative on the basis of length of continuous service with the Cooperative from the last date of hire.

SECTION 2.

An employee's seniority, qualifications, ability, skill, work record, and adaptability to perform the work involved, as determined by the Cooperative, shall apply in the case of layoff, recall from layoff, and promotions. It is agreed that in the case of layoff no employee, regardless of his seniority, may displace any other employee unless he is at that time able to perform the work of the employee being displaced to the satisfaction of the Cooperative. An employee who displaces another employee pursuant to the provisions of this Section shall be paid at the hourly rate of pay for that job classification as set forth in Appendix A. When the working force is being increased after a layoff the Cooperative will apply the same standards as it originally applied for layoff when the employees are being recalled. The Union shall possess the right to grieve and/or take to arbitration the issue of whether the Cooperative has acted arbitrarily, capriciously, or in bad faith in its application of the above factors.

SECTION 3.

When there is to be a reduction/layoff in the workforce, the Cooperative will notify the Union as to the classification(s) and number of employees to be affected. All probationary, seasonal, part-time, and casual employees shall be laid off before any employees who have established seniority are affected.

SECTION 4.

The Cooperative will, when it determines it to be practicable, give employees one (1) week notice prior to layoff.

SECTION 5.

Seniority, qualifications, ability, skill, work record, and adaptability to perform the work involved, as determined by the Cooperative, shall be the controlling factors in promotion of employees, and where in the Cooperative's exclusive judgment, these factors are equal between two (2) or more employees, seniority will control.

SECTION 6.

All job vacancies in jobs which the Cooperative decides to fill will be posted for bid for at least ten (10) full working days. Until the Cooperative has selected an employee to regularly fill such job vacancy, the vacant job may be filled in any manner the Cooperative sees fit. The Cooperative will take final action with respect to all job openings within two (2) weeks after the posting is taken down. Employees shall be permitted to bid on jobs even if in a lower classification and shall accept the applicable pay scale and a successful job bidder shall not thereafter bid for any other posted job for six (6) months. If no employee in the unit who bids on the job is selected, using the criteria set out in this Sections 5 and 6, then the Cooperative may hire a new employee(s) from outside the work force.

If the Cooperative creates more than one (1) reporting location, there will be no bidding within the Apprentice, Crew Leader, Lead Line Technician Line or Service Technician or Material/Warehouse classifications, unless the employee lives or commits to relocate within fifteen (15) miles of such location. Such relocation must occur within six (6) months of being awarded the job and, if not, the employee will be removed from that job.

The progression within the Line classifications will be as follows:

Apprentice-Level 1

Apprentice-Level 2

Apprentice-Level 3

Apprentice-Level 4

Line Technician

Service Technician

Lead Line Technician

Crew Leader

Promotion from level-to-level within the Apprentice classification and to Line Technician, Service Technician, Lead Line Technician and/or Crew Leader will be at the sole discretion of the Cooperative.

SECTION 7.

An employee shall lose his seniority and his status as an employee shall cease for any of the following reasons:

- (a) If an employee quits or is discharged.
- (b) If an employee is in layoff status for more than six (6) months.
- (c) If an employee, after having been laid off, when notified of recall by the Cooperative by certified mail sent to the employee's last address appearing on the Cooperative's records, fails by the end of the seventh (7th) day following the day of receipt of such notification to notify the Cooperative of his/her acceptance and intent to return to work, or such employee fails to report for work on or before the beginning of the fourteenth (14th) calendar day following the day the employee received the Company's notification of recall. It shall be the employee's responsibility to keep the Cooperative informed of his/her current address.
- (d) If an employee is absent from work for one (1) day without reporting to the supervisor before the regular work day begins, unless prevented from doing so because of

being hospitalized or physically unable to do so. The burden of proving such circumstances existed is on the employee making the claim. Progressive discipline will be administered beginning with a (1) written warning; (2) a three (3) day suspension without pay, and (3) discharge. Discipline will be administered on a rolling twelve (12) month basis.

(e) If an employee has retired.

SECTION 8.

Seasonal, temporary, part-time and casual employees are excluded from the bargaining unit covered by this Agreement and are not entitled to any of the benefits and privileges provided for in this Agreement.

SECTION 9.

If, and when, employees in the bargaining unit covered by this Agreement are promoted or transferred to jobs outside the bargaining unit they will retain and accumulate seniority for a period of twelve (12) months, during which period such employees will have the right to return to a job in the bargaining unit, provided they have the seniority to do so. At the end of said twelve (12) month period, if the employee remains in the job outside of the bargaining unit, he will lose all seniority rights under this Agreement.

SECTION 10.

A seniority list shall be made up by the Cooperative within thirty (30) days after the date this Agreement becomes effective. A copy shall be furnished to the Business Manager or his designee and a copy posted on the Bulletin Board and the Union Bulletin Board. This list shall be open for correction for a period of thirty (30) days thereafter and if an employee does not make a protest in writing to the Cooperative, with a copy to the Union, within such thirty (30)

day period after the posting of such list, his seniority shall be brought up-to-date on January 31 of each year thereafter.

SECTION 11.

In the event a job vacancy is posted, in accordance with Section 6 of this Article, and no employees bid on the job and the Cooperative decides not to fill the vacancy by hiring a new employee from outside the work force, then the Cooperative may assign employees to the position on a permanent basis. Such assignment will be by seniority within the classification involved, with the least senior employee(s) being required to perform that job.

Section 12.

If it is necessary for an employee to perform work in a higher rated classification for a period of five (5) consecutive days or more, including holidays then the Cooperative will offer such work to qualified employees, by seniority. The employee selected will be paid at the rate of that position. If it is necessary for an employee to perform work in a higher classification for less than a five (5) day period, the position will be filled by management of the Cooperative and the employee selected will be paid at the rate of that position.

ARTICLE 18

MEDICAL AND BEREAVEMENT LEAVE

SECTION 1.

"Leave," as that term is used in this Agreement, shall mean time off taken by an employee who has accumulated leave time for purposes of bereavement, illness or other medical condition, including maternity, and shall be used only as provided in this Article.

SECTION 2.

Sick Leave shall be earned and taken in accordance with Board Policy No. 905, except employees are not eligible for sick leave until they have completed one hundred twenty (120) actual working days of employment, actually worked.

SECTION 3.

To receive compensation under this Article, before his/her shift begins, an employee must notify his immediate supervisor of the necessity for absence, except in the rare instances when the employee is completely physically unable to give the required notice (i.e., unconscious or totally incapacitated). To receive compensation for planned, non-emergency, sick leave under this Article and to accommodate the planning of work and service to customers, an employee must notify his/her immediate supervisor as soon as possible after the employee has scheduled such sick leave.

An employee who has been absent from work for three (3) consecutive work days because of illness or accident must notify and advise his supervisor in writing regarding the anticipated duration of his/her continued absence. Such written notice must be from the employee's attending physician.

SECTION 4.

Any employee found to have falsified the reason for leave or who has abused the leave provision by falsification or misrepresentation shall, in the Cooperative's sole discretion, thereupon be subject to disciplinary action, including discharge. In addition, such employee will restore to the Cooperative amounts paid to him to which he was not entitled.

ARTICLE 19

JURY DUTY

An employee who is required to serve and perform jury duty shall be compensated at his regular straight-time hourly rate by the Cooperative for a maximum of thirty (30) regularly scheduled work days (up to a maximum of eight (8) hours per work day) per year on a rolling twelve (12) month basis. Any amount received as juror's fees by an employee performing jury duty and being compensated under this Article shall be tendered and released to the Cooperative. To receive compensation under this Article, an employee must provide to the Cooperative valid proof of such jury duty and the amount received as juror's fees. Whenever the employee is temporarily excused from such jury duty by the Court on a scheduled work day he shall advise his immediate supervisor as promptly as possible and report to the Cooperative and stand ready to work immediately if requested by the Cooperative. The receipt of notice to report for jury duty must be reported immediately to the employee's immediate supervisor.

ARTICLE 20

MILITARY SERVICE

Employees inducted into the Armed Forces of the United States shall be re-employed according to the provisions of the Vietnam Era Veterans Readjustment Assistance Act of 1974, as amended (VEVRA), and the Uniformed Services Employment and Reemployment Rights Act of 1994, as amended (USERRA). Any and all benefits under this Agreement which require working as a condition of earning such benefits and such other benefits as health, medical and other insurance shall not be due such employees, unless specifically required by statute.

ARTICLE 21

HOLIDAYS

SECTION 1.

Employees shall be paid eight (8) hours pay at their regular straight time rate for the following holidays:

New Year's Day

Thanksgiving Day

Martin Luther King, Jr. Day

Friday after Thanksgiving

Memorial Day

Christmas Eve

Fourth of July

Christmas Day

Labor Day

Floating Holiday*

SECTION 2.

To receive holiday pay, an employee must have worked his regularly scheduled hours on the day immediately preceding the holiday and the day immediately after the holiday, or have either of these days charged to vacation, funeral leave or jury duty.

SECTION 3.

In addition to the above allowance, an employee will be compensated for hours actually worked on the above listed holidays, except the Floating Holiday, at one and one-half (1 ½) times his regular straight time rate.

^{*} The "Floating" Holiday is added as a vacation day the first pay period of January for the employee to use as regularly scheduled vacation.

SECTION 4.

Holidays falling on Saturday shall be recognized on the previous scheduled work day and holidays falling on Sunday shall be recognized on the following scheduled work day.

SECTION 5.

In the event a holiday falls during an employee's vacation, the employee shall have not vacation time charged for the holiday.

ARTICLE 22

VACATIONS

The earning, accumulation and scheduling of vacation will be as follows:

- A. New employees, after successfully completing one hundred and twenty (120) work days of training and continuous employment, will have forty (40) hours of vacation time placed on the books which may be taken thereafter, upon approval of the department manager.
- B. Regular full-time employees earn vacation days as follows, based on their employment date:
 - 1. Ten (10) days earned per year through five (5) years of continuous service.
 - 2. Ten (10) days earned per year plus one (1) additional day per year added for six (6) through fourteen (14) years of continuous service.
 - 3. The maximum earned vacation, twenty (20) days, will be earned at fifteen (15) years of continuous service.
 - Vacation is not to be taken during the annual meeting, employee development day, lineman's rodeo and first aid/CPR training.

- C. Maximum carryover at the end of the calendar year will be equal to annual vacation earned, plus one (1) week. Example: An employee who earns four (4) weeks of vacation may carry over five (5) weeks at year end.
- D. Vacation will be scheduled as follows:
 - Selection of one (1) weeks vacation by each employee based upon seniority followed by repeated selections until all employees have their planned and/or eligible vacation selected.
 - 2. All vacation planned for the following calendar year will be selected by the 15th of December annually. The Cooperative shall provide a duty roster no less than one (1) week prior to vacation selection.
 All eligible vacation for the following calendar year not selected by the 15th of December will be scheduled based on availability and management approval.
 - 3. Employees entitled to ten (10) days vacation shall take at least one full workweek.
 - 4. No more than two (2) employees will be permitted to schedule vacations on the same dates.
- E. In the event one of the Cooperative's regularly scheduled holidays falls within the employee's scheduled vacation, such holiday will not be charged against the employee's vacation time.
- F. Employees who have earned four (4) weeks of vacation per year may take one (1) week in bonus pay during a designated time in the month of December.

- G. Vacation leave will not be advanced nor may an employee show a negative leave balance on their record.
- H. In the case of a person on compulsory military leave, the numbers of years which determine the vacation earned will continue uninterrupted and the time while on military leave will count toward the number of years of continuous service to determine the amount of vacation earned.

ARTICLE 23 GROUP INSURANCE

SECTION 1.

The Cooperative shall have the right to change insurance carriers or programs at any time so long as the group insurance coverage is not substantially reduced.

SECTION 2.

The contracts between the Cooperative and insurance carriers will govern in all matters related to the insurance plans provided for herein. The exact coverage and the conditions for the coverage of such insurance will be determined by the terms and conditions of the policy or contract, and the Cooperative will not be liable under any circumstances as an insurer of any of the benefits to employees.

SECTION 3.

Any employee covered by this Agreement who is off work for more than six (6) monthsother than for vacation or a leave of absence approved in writing by the CEO of the Cooperativewill lose entitlement to all benefits provided for in this Agreement and any insurance
contributions made by the Cooperative will terminate. In order for any such benefits to continue,
the employee, if eligible, will be required to make the contributions previously made by the

Cooperative in accordance with the Consolidated Omnibus Budget Reconciliation Act of 1985, and, if not made by the employee, such benefits will terminate.

SECTION 4.

Employees shall contribute ten percent (10%) of the total premium for the health insurance provided by the Cooperative.

SECTION 5.

- (1) If an employee's spouse is employed by another employer where health insurance is available, then such spouse must obtain health insurance from that employer and it shall be primary for such spouse. If the spouse is not eligible to obtain the health insurance, under the provisions of HIPPA, at the time the employee is eligible for health insurance under the Cooperative's plan, then upon a certification from the spouse's employer and its health insurance provider (whether insured or self-insured) that the spouse is not eligible under the provisions of HIPPA until a later date, the spouse will be eligible to be covered under the Cooperative's health insurance program until the earliest date on which such employee's spouse is eligible for insurance provided by their employer.
- (2) Dependents will be covered by the health insurance of the employee or the spouse with such dependents being covered by the spouse whose Birthday falls earliest in the calendar year.
- (3) A spouse who loses insurance from their employer will be added to the Cooperative's health insurance program within (30) days of notice of termination of such coverage. An employee who has a spouse covered by the Cooperative's health insurance program shall certify in writing yearly, during the month of January, that the spouse continues to be unemployed or is not eligible for health insurance from their employer.

SECTION 6.

The Cooperative may reopen for negotiations Article 23 of this Agreement with respect to health and medical insurance if Federal or State health care reform legislation is enacted, and if either of the below situations occur:

- (1) Legislation requires the Cooperative to make payments above that required to provide the specified coverage set forth n this Article; or
- (2) The legislation would allow the Cooperative to realize a cost reduction in replacing its current plan with that provided for in such legislation.

ARTICLE 24

PENSION PLAN

SECTION 1.

Employees hired on or before September 2, 2009 shall receive the NRECA Pension Plan. The instruments composing the Pension Plan will govern in all matters related to it. The exact terms and conditions for coverage, retirement, etc. will be determined by the terms and conditions of such instruments and the Cooperative will not under any circumstances be liable for any benefits to the employees. New employees hired on and after September 3, 2009 will not be eligible for or participate in such plan.

For the term of this Agreement, the Cooperative shall pay for such employees the full contribution rates (Cooperative and employee contributions) required under the NRECA Pension Plan. The current so-called multiplier will be 1.7. In no case will the Cooperative maintain or provide Pension Plan benefits to employees who have not completed their probationary period.

SECTION 2.

Employees hired on and before September, 2009, will be permitted to participate in the Cooperative's 401(k) Plan. That Plan currently provides that if an employee contributes one percent (1%) of his straight time wages, then the Cooperative will contribute two percent (2%) of such employee's straight time wages. In addition, only new employees hired on and after September 3, 2009, will also be permitted to contribute an additional eight percent (8%) of their straight time wages and each one percent (1%) of such wages an employee contributes, the Cooperative will contribute one percent (1%) up to a maximum of eight percent (8%).

The instruments composing the 401(k) Plan will govern in all matters related to it. The exact terms and conditions for coverage, contributions, withdrawal, retirement, etc. will be determined by the terms and conditions of such instruments and the Cooperative will not under any circumstances be liable for any benefits to the employees.

ARTICLE 25

MISCELLANEOUS

SECTION 1. Clothing.

The Cooperative will provide employees with thirteen (13) sets of uniforms per year and pay for the laundry of such uniforms. In addition, the Cooperative will provide an additional five hundred and twenty-five dollars (\$525.00) per year for employees to purchase boots, tools or other appropriate clothing to wear with the uniforms. All uniforms, clothing and other apparel shall be clean and well maintained, as determined by the Cooperative.

A Cooperative representative will place clothing orders twice per year with sufficient notification of the order date to allow bargaining unit employees to make selections and submit a

completed and signed order form to the representative. Only clothing and other apparel with logos and/or insignias approved by the Cooperative management shall be worn.

SECTION 2. Climbing Equipment.

The Cooperative specifically retains the sole discretion to determine the equipment bargaining unit employees shall use to perform their work. The Cooperative will provide new employees seven hundred dollars (\$700.00) for the purchase of belt, hooks and hand tools or five hundred dollars (\$500.00) for appropriate clothing to wear with uniforms. This is in addition to Article 25, Section 1 for newly hired employees. Should the employee complete the Apprenticeship Program, the belt and hooks will belong to the employee for the duration of his employment. Any such replacement climbing equipment and/or hand tools shall conform to all applicable rules and regulations as determined by the Cooperative's safety representative.

Each employee will furnish the initial set of hand tools. The Cooperative will replace such climbing equipment and/or hand tools that are broken or worn to a point of being unsafe. Such equipment must be returned by the employee as a condition of having it replaced.

SECTION 3. Driver's License.

Crew Leaders, Lead Line Technicians, Line Technicians, Service Technicians, Apprentice Technicians and any other employees who drive or operate Cooperative vehicles or equipment shall maintain an active, Kentucky driver's license with a Commercial Driver's License ("CDL") certification. The Cooperative will pay for the required CDL portion of the license. Loss or revocation of a driver's license or a CDL for a "Major Violation" under the CDL Regulations will result in the termination of the employee. If it is a "Serious Violation" under the CDL Regulations, then the disciplinary action can be, in the Cooperative's discretion, up to and including termination of employment.

SECTION 4. Union Bulletin Board.

The Cooperative will provide bulletin board for posting of official Union bulletins and job postings. Nothing, however, shall be posted on such bulletin board which is derogatory to any individual or which is libelous or obscene, or which deals with any matter that is subject to the grievance-arbitration procedure set forth in this Agreement. Only official matters which relate directly to members of the bargaining unit at the Cooperative may be posted on the bulletin board.

SECTION 5. Cellular Telephones.

Effective January 1, 2013, the Cooperative will reimburse each bargaining unit employee no less than \$55.00 each month towards the cost of cellular telephone service as required for all bargaining unit job positions. The telephones shall be the property of the employees who are required to have the telephone available at all times, excluding vacation, and answer it when called. Guidelines for the cellular telephones are attached as Appendix B.

ARTICLE 26

NON-DISCRIMINATION

The Cooperative and the Union agree that the provisions of this Agreement shall be applied to all employees without discrimination on the basis of age (over age 40), disability (as defined and provided for in the Americans with Disabilities Act of 1990), sex, race, color, religion or national origin or status as a Vietnam Veteran.

Whenever the words "he", "him" or "his" are used herein, those words shall be deemed to include the feminine gender as well.

ARTICLE 27

WAGE RATES AND CLASSIFICATIONS

SECTION 1. Moves Into Lower-Rated Positions.

All employees, whether employed as of the ratification date of this Agreement or not, who are demoted to a lower rated classification (determined by reference to Regular Classified Rates) after the ratification of this Agreement shall receive the rate of the job classification to which they are demoted to or to which they have bumped

SECTION 2. Rates.

Wage rates for all classifications within the bargaining unit are set forth in Appendix A.

ARTICLE 28

STEWARDS

The Union shall have the right to designate a Chief Steward and an Assistant Chief Steward from employees in the bargaining unit. Such designation of the person to be steward shall be communicated to the President and CEO (or designated representative in event of absence) of the Cooperative within seven (7) days. Any change in the steward shall be communicated to the Cooperative in the same way and within the same period as set forth above. Employees shall not engage in any Union activities during working hours. All Union activities, including the discussion of grievances, whether or not with management, and other activities incidental to collective bargaining, shall take place at times mutually convenient to the Cooperative and the Union.

ARTICLE 29

EFFECT OF LAW

All provisions of this Agreement shall be subordinate and subject to any statute or law that may be applicable, whether now in effect or hereinafter enacted. If any provision of this Agreement or application of this Agreement to any employee is contrary to law, then such provision or application shall not be deemed valid except to the extent permitted by law, but all other provisions or applications of this Agreement shall continue in full force and effect.

ARTICLE 29

ENTIRE AGREEMENT

SECTION 1.

This Agreement sets out the entire understanding between the Cooperative and the Union with respect to the unit of employees described in this Agreement. Neither party intends to be bound or obligated except to the extent that it has expressly so agreed herein and this Agreement shall be strictly construed. The Union shall not use or attempt to use in any arbitration or legal proceeding of any kind under this Agreement or in which involves this Agreement any concession or change in the language or position which the Cooperative made or agreed to in the course of the negotiations for this Agreement, and evidence of any such concession or change in the language or position on the Cooperative's part shall be inadmissible. This Agreement applies only to the collective bargaining unit defined in this Agreement. None of the benefits, rights or privileges accorded by this Agreement to the Union or to any employee covered by this Agreement shall survive the expiration or termination of this Agreement.

SECTION 2.

It is distinctly understood and agreed by the Union that the Cooperative shall not be obligated, contractually or otherwise, to continue in effect any custom, practice or benefit unless it has contractually obligated itself to do so by clear and explicit language in this Agreement.

SECTION 3.

The Cooperative and the Union agree that the agreements reached to settle grievances that were posted for arbitration under the Agreement effective from September 2, 2009 through September 1, 2012 shall remain in effect as though fully set forth in the new Agreement effective September 2, 2012 through September 1, 2015.

ARTICLE 30

COLLECTIVE BARGAINING

The Cooperative and the Union each acknowledge that this Agreement has been reached as a result of collective bargaining in good faith by both parties hereto, and that both parties hereto have had the unlimited opportunity during negotiations to submit and discuss proposals on all subjects which are bargainable matters. While it is the intent and purpose of the parties hereto that each of them shall fully perform all obligations by them to be performed in accordance with the terms of this Agreement, the Union agrees that the Cooperative shall not be obligated to bargain collectively with the Union during the term of this Agreement on any matter pertaining to rates of pay (except as provided in Article 15, "Rates of Pay for New Classifications"), wages, hours of employment, or other conditions of employment, and the Union hereby specifically waives any right which it might otherwise have to request or demand such bargaining, and acknowledges that the Cooperative's obligations during the term of this Agreement shall be limited to the performance and discharge of its obligations under this Agreement.

ARTICLE 31

DURATION OF AGREEMENT

The effective date of this Agreement is September 2, 2012. This Agreement shall be in full force and effect for the entire period from September 2, 2012 through September 1, 2015, and from year-to-year thereafter, unless either party hereto shall at least sixty (60) days prior to September 1, 2015, or the 1st day of September in any year thereafter, notify the other party in writing of its intention and desire to terminate this Agreement. If proper notice is given and the parties, after negotiation, fail to reach agreement on the proposed changes, this Agreement may be terminated by either party upon ten (10) days' written notice delivered to the other at any time after the date upon which this Agreement would have otherwise terminated if no notice for termination had been given. Such ten (10) days' notice must be given before any lockout or strike may occur.

IN TESTIMONY WHEREOF, the Cooperative and the Union by their respective officers and representatives hereunto duly authorized, have signed this Agreement on the day, month and year first set forth above.

SHELBY ENERGY COOPERATIVE, INCOF

INTERNATIONAL BROTHERHOOD

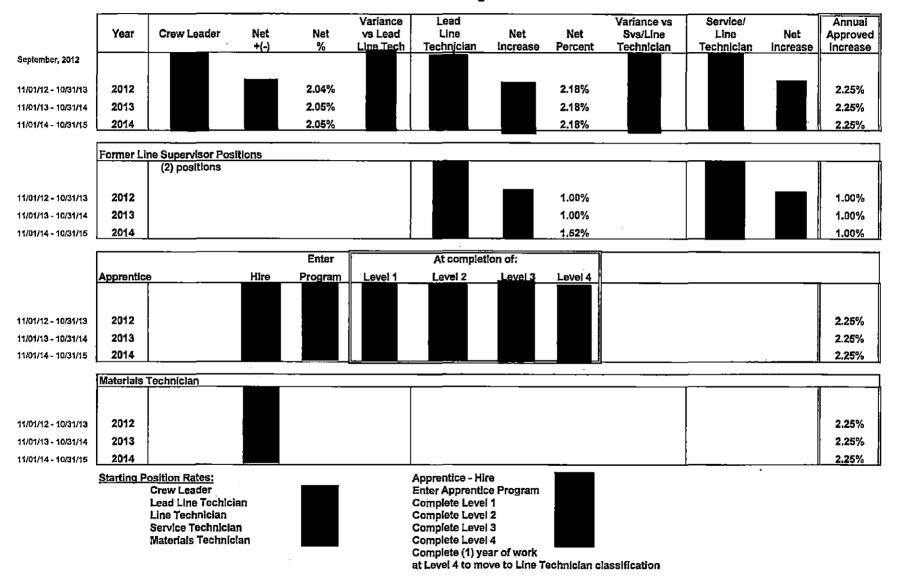
ELECTRICAL WORKERS,

LOCAL UNION 2100

By: Delesa J. Martin

Union Wages - Appendix "A" 11/01/12 through 11/01/2014

2.25% Current Method 08/08/12



AGREEMENT

BETWEEN

SHELBY ENERGY COOPERATIVE, INC.

AND

INTERNATIONAL BROTHERHOOD OF ELECTRICAL WORKERS, LOCAL UNION 2100

EFFECTIVE DATES:

September 2, 2015 through September 1, 2018

TABLE OF CONTENTS

ARTICLE AND TITLE		<u>PAGE</u>
ARTICLE 1	PREAMBLE	1
ARTICLE 2	RECOGNITION	2
ARTICLE 3	MANAGEMENT PREROGATIVES	2
ARTICLE 4	SUBCONTRACTING	
ARTICLE 5	DISCIPLINE AND DISCHARGE	
ARTICLE 6	UNION SECURITY AND VOLUNTARY CHECKOFF	6
ARTICLE 7	NO STRIKE-NO LOCKOUT	8
ARTICLE 8	PROBATIONARY EMPLOYEES	9
ARTICLE 9	HOURS OF WORK AND OVERTIME	10
	REPORTING AND CALL-OUT PAY	
ARTICLE 11	WORK ASSIGNMENTS	14
ARTICLE 12	GRIEVANCE PROCEDURE	15
	PAY PERIOD	
	ASSIGNMENT OF OVERTIME	
ARTICLE 15	RATES FOR NEW JOB CLASSIFICATIONS	20
ARTICLE 16	INSPECTION PRIVILEGES	21
	SENIORITY	
	MEDICAL AND BEREAVEMENT LEAVE	
ARTICLE 19	JURY DUTY	27
	MILITARY SERVICE	
ARTICLE 21	HOLIDAYS	28
	VACATIONS	
ARTICLE 23	GROUP INSURANCE	31
ARTICLE 24	PENSION PLAN	34
ARTICLE 25	MISCELLANEOUS	35
ARTICLE 26	NON-DISCRIMINATION	39
ARTICLE 27	WAGE RATES AND CLASSIFICATIONS	39
ARTICLE 28	STEWARDS	39
	EFFECT OF LAW	
	ENTIRE AGREEMENT	
ARTICLE 31	COLLECTIVE BARGAINING	41
ARTICLE 32	DURATION OF AGREEMENT	42

AGREEMENT

THIS AGREEMENT, made and entered into as of this 2nd day of September, 2015, by and between SHELBY ENERGY COOPERATIVE, INC. (hereinafter referred to as the "Cooperative"), and INTERNATIONAL BROTHERHOOD OF ELECTRICAL WORKERS, LOCAL UNION 2100 (hereinafter referred to as the "Union").

ARTICLE 1

<u>PREAMBLE</u>

Statement of Principles and Union Responsibilities

The Union recognizes the responsibilities imposed on it as the bargaining agent for the employees covered by this Agreement, and realizes that in order to provide maximum opportunities for continuing employment, good working conditions and good wages, the Cooperative must be in a strong marketing position, which means that it must provide quality services to its customers at the lowest possible costs and otherwise be able to operate its business efficiently, economically and competitively. The Union assumes its full responsibility in the attainment of these goals. The Union therefore agrees that it will cooperate with the Cooperative and support its efforts to assure a full day's work on the part of employees and require employees to recognize and abide by the rules and regulations, board policies and operating procedures established by the Cooperative. The Union will actively work to avoid absenteeism and any other practices which hurt or interfere with production and the efficient operation and management of the Cooperative in its efforts to operate and manage the business covered by this Agreement as efficiently and economically as possible, improve services and products, preserve equipment, prevent accidents and strengthen good will between the Cooperative and its employees, as well as with its suppliers and customers. The Union further recognizes that the Cooperative has certain definite and stringent obligations and responsibilities to its customers

and suppliers and the Union agrees that it will fully cooperate with the Cooperative in the performance and discharge of these obligations and responsibilities. The Cooperative recognizes its responsibilities to the Union and employees and herein pledges to cooperate with the Union and strive toward a harmonious relationship between labor and management of the Cooperative.

ARTICLE 2

RECOGNITION

The Cooperative recognizes the Union as the exclusive bargaining representative for all full-time and regular part-time employees employed by the Cooperative at is Shelbyville, Kentucky, facility, including the Crew Leaders, Line Technicians, Lead Line Technicians, Apprentice Line Technicians, Material Technician/Warehouse employees, but excluding, Staking Technicians, all other employees, confidential employees, clerical employees, managers, guards and supervisors as defined by the National Labor Relations Act, as amended. It is the intention of the parties hereto that the bargaining unit covered by this Agreement shall be as established by the National Labor Relations Board in its "Certification of Representative" in Case No. 9-RC-18225, and this Article is included herein solely for the purpose of discharging the Cooperative's obligation under the law to recognize the Union.

ARTICLE 3

MANAGEMENT PREROGATIVES

The operation, control and management of the Cooperative's facilities and operations, and all business and activities of the Cooperative in connection therewith which are covered or affected by this Agreement, and the supervision and direction of the working forces at such facilities, operations and business are and shall continue to be solely and exclusively the functions and prerogatives of the management of the Cooperative. All of the rights, functions and prerogatives of management which the Cooperative had prior to entering into this

Agreement with the Union are reserved and retained exclusively to the Cooperative and shall not be questioned by the Union or any employee covered by this Agreement at any time or in any manner. In no event shall any right, function or prerogative of the Cooperative ever be deemed or construed to have been modified, diminished or impaired by any past practice or course of conduct, or otherwise, than by an explicit provision of this Agreement. Specifically, but without limiting or affecting the generality of the foregoing, it is distinctly understood and agreed that this Agreement does not affect and shall not be deemed or construed to impair or limit in any way the Cooperative's right in its sole discretion and judgment, to determine the nature and extent of the business to be carried on by the Cooperative; determine the suppliers and customers with whom it will deal, and the prices at which and terms upon which its materials, equipment and supplies will be purchased, leased or otherwise acquired and its services and products will be sold; determine the size and composition of the working force covered by this Agreement, and assignment of work, and policies affecting the selection of employees; establish and enforce quality, production, construction and service standards for its employees, services and products; establish new departments; discontinue existing departments; introduce new and improved equipment, facilities and service methods; establish and change production and work performance standards; change, combine, establish or discontinue jobs or operations, set wage rates for such jobs or operations, and determine when and if vacancies in the working force shall be filled; determine the means and methods by which production and services will be made; determine the hours of operation; subcontract or procure from others any work of the business as the Cooperative may from time-to-time deem advisable or necessary, whenever and as often as, and to such extent as the Cooperative may deem necessary and advisable; and discontinue temporarily or permanently, in whole or in part, any operations of the business of the Cooperative covered or affected by this Agreement. The Cooperative shall also have the right

from time-to-time to make and enforce such reasonable rules applicable to employees covered by this Agreement, including rules concerning health and safety, alcohol and substance abuse, and to enforce, change, abolish or modify existing rules applicable to employees covered by this Agreement, as it may from time-to-time deem necessary or advisable, except as specifically limited herein.

ARTICLE 4

SUBCONTRACTING

It is understood by the Cooperative and the Union that, for the Cooperative to satisfy the demands of its customers and to successfully operate the business, contracting and/or subcontracting of work is necessary from time to time. It is therefore agreed by the Union that the Cooperative may, within its exclusive discretion, engage contractors for all construction, delivery, service and operations functions, and any and all other functions which it, in its exclusive discretion, deems necessary or desirable, with the exception that the Cooperative will not use this subcontracting clause to subcontract work while any employee who is fully qualified and capable of performing such work has any recall right, except in the case of an emergency. Subcontracting of work will not cause the direct layoff of bargaining unit employees. The exception in the preceding sentence shall not prohibit the Cooperative from subcontracting work to be performed by an employee recalled from layoff pending the employee's return to work from recall. Finally, neither this subcontracting provision nor any other provision of this Agreement shall limit, restrict, or prohibit the Cooperative from subcontracting or continuing to subcontract any work the Cooperative subcontracted prior to the execution of this Agreement.

ARTICLE 5

DISCIPLINE AND DISCHARGE

SECTION 1.

The Cooperative shall have the right to discipline and discharge employees during their probationary period without cause and without recourse by the Union or by such probationary employee to the grievance procedure of this Agreement.

SECTION 2.

Discipline and discharge of employees will be at the sole discretion of the Cooperative. However, such discipline and discharge will only be administered for just cause (which shall include the "Rules of Conduct" adopted and implemented in accordance with Article 3 of this Agreement.)

SECTION 3.

It is agreed that in the event an employee is given any disciplinary action, including a warning notice, one (1) copy of the warning notice will be given to the employee, one (1) copy will be sent to the Union Office and one (1) copy will be retained in the employee's personnel file. A warning notice or notices for any cause may constitute a basis for discharge for any subsequent infraction and it is understood and recognized by the parties hereto that certain infractions, including those specified in Section 2 of this Article, may, at the Cooperative's sole discretion, result in immediate discharge without warning. It is further understood and recognized that in any event the Cooperative may, in its sole discretion, discharge an employee who receives three (3) warning notices for any cause or combination of causes in a rolling twelve (12) month period.

SECTION 4.

<u>Apprentice Employees</u>: For the purposes of the Agreement, an apprentice may be terminated, without recourse, for the following reasons:

- 1) The employee fails to complete the Apprentice Lineman training and obtain the job classification of a qualified Journeyman Lineman (Line Technician) within the designated time as determined by the Cooperative; or
- 2) the Safety Committee informs the CEO that the employee is unable or unwilling to carry out the field portion of their duties in an acceptable manner. Any Apprentice Line Technician serving on the Safety Committee will not participate in any review process.

ARTICLE 6

UNION SECURITY AND VOLUNTARY CHECKOFF

SECTION 1.

All employees who are hired by the Cooperative shall become and remain members in good standing of the Union or become an agency fee payer in accordance with the Local Union's Bylaws as a condition of continued employment upon the conclusion of their probationary period, as set out in Article 8.

"Membership in the Union in good standing" shall mean the tendering of the initiation fee and periodic dues, or the agency fee uniformly required as a condition of acquiring or retaining membership in the Union.

SECTION 2.

Thirty-one (31) days after the effective date of this Agreement, the Union shall furnish to the Cooperative a true and correct list of those employees covered by this Agreement who are members of the Union.

SECTION 3. Checkoff.

The Cooperative agrees to deduct each month, from the paychecks of all employees who are covered by this Agreement, all periodic dues and initiation fees owing to the Union by the employees, provided, however, that such employees shall have voluntarily signed and submitted a written authorization which shall conform to and be in accordance with all applicable Federal and State laws.

All monies deducted by the Cooperative shall be forwarded to the Business Manager/Financial Secretary of the Union.

It is understood and agreed that any monies collected by the Cooperative for the Union will be taken out of the paycheck for the first pay period of the month and remitted to the Union before the 30th day of the same month.

The Cooperative will recognize authorizations for deductions from wages, if in compliance with State and Federal law, to be transmitted to the Union. No such authorization shall be recognized if in violation of State or Federal law. No deduction shall be made which is prohibited by applicable law. This provision is subject to whatever shop rule is promulgated by the Cooperative with respect to garnishments or other wage deductions.

SECTION 4.

If for any reason an employee does not work during the first pay period of any month in which the checkoff is made, the Cooperative shall make deductions for the above purpose from such employee's wages out of the next succeeding pay period in which he works.

SECTION 5.

It is understood and agreed that the Cooperative shall not be obligated or required to discharge an employee for failure to make payments as required and provided for hereunder

unless the Union shall have first given the Cooperative and such employee ten (10) days written notice of such employee's default, and opportunity within said ten (10) day period to pay all sums due and owing by such employee under the provisions of this Agreement.

SECTION 6.

In consideration of the adoption by the Cooperative of the Union Security and Voluntary Checkoff provisions, the Union agrees to indemnify and hold the Cooperative harmless from and against any and all liability, loss, cost, damage, of every kind suffered, incurred or imposed upon the Cooperative because of any claim, demand, action, unfair labor practice charge, or any other legal or administrative proceedings, including attorney's fees and court costs, because any employee is discharged or other action taken, as a result of the provisions of this Article.

ARTICLE 7

NO STRIKE-NO LOCKOUT

The Union and employees agree that during the term of this Agreement neither the Union, its officers, agents or members shall authorize, instigate, aid, condone or engage in any work stoppage, strike of any kind or description, including so-called sympathy strikes, or otherwise interrupt, impede or restrict services of the Cooperative or engage in any activity which would tend to cause an interruption or delay in the accomplishment of the work and business of the Cooperative.

The Union and employees further agree that during the term of this Agreement the Union, its officers, agents or members will not honor or recognize any picket line or picketing in any form, including recognition of picket lines or picketing out of so-called sympathy, by any union at the Cooperative, or any facility or operation of the Cooperative, regardless of where it is located. Any employee who engages in any conduct prohibited by this Section, or who fails or refuses to comply with any provision of this Section, shall be subject to appropriate discipline,

including discharge by the Cooperative. Further, the Cooperative shall be under no obligation to bargain with the Union concerning employees who are on strike or concerning the subject of any strike so long as the strike continues.

The Cooperative shall not lock out members of the Union during the term of this Agreement.

Nothing in the Article will require an employee to endanger Cooperative equipment, property or the employee's personal safety, however, if an employee believes the Cooperative's equipment, property or their personal safety are threatened, they must notify the Cooperative and the local law enforcement officials immediately. Failure to give such notices will be conclusively presumed to prove that no such threat existed and the employee will be disciplined or discharged as set out above, with no recourse.

ARTICLE 8

PROBATIONARY EMPLOYEES

All new or rehired employees shall be placed on probation and shall be classified as temporary help during the first one hundred twenty (120) actual working days actually worked of their employment with the Cooperative. During such period the Cooperative may discharge or otherwise discipline, lay off, transfer or assign such employees with or without cause, and such actions shall not be subject to the grievance procedure.

Probationary employees who complete their probationary period will be classed as regular employees and their date of hire shall be from the first day of hiring.

ARTICLE 9

HOURS OF WORK AND OVERTIME

SECTION 1.

A full-time employee's regular work week shall be forty (40) hours, Monday through Friday, subject to change by the Cooperative when, as determined at the sole discretion of the Cooperative, requirements dictate—but after notice to the Union—but shall not be less than eight (8) hours, excluding a maximum sixty (60) minute lunch break. The lunch break includes travel to the place where lunch is purchased and travel to return to the work site. In addition, employees shall receive two (2) fifteen (15) minute breaks during a full eight (8) hour shift. The Cooperative retains the sole discretion to determine when any employee(s) shall take his breaks. Employees may be required to leave work prior to the end of their shift in the case of strikes or other work stoppages, disciplinary suspension of an employee, acts of God. In such event, the employee shall only be compensated for the hours actually worked.

Part-time employees (employees regularly scheduled to work less than forty (40) hours per week) are excluded from the bargaining unit and shall work on the days and for the hours directed by the Cooperative in its sole discretion.

SECTION 2.

Overtime shall be paid for all hours actually worked in excess of eight (8) in a workday or forty (40) hours in any one (1) work week at the rate of one and one-half (1½) times the employee's regular straight-time hourly rate (only paid holidays, jury duty, bereavement leave and vacation days shall count as time worked for the purposes of over-time pay). Overtime under this Section shall be computed on a weekly (Sunday through Sunday) basis. There shall be no pyramiding of overtime or any premiums.

Employees shall be paid at the rate of one and one-half (1½) times their regular straight-time hourly rate for all hours worked on Saturday or Sunday, so long as the employee has previously actually worked a minimum of forty (40) hours during such week, except as set out above.

Employees will be paid at the rate of two (2) times their regular straight-time hourly rate for all hours worked in excess of sixteen (16) consecutive hours. In addition, employees will be paid at the rate of one and one-half (1½) times their regular straight-time hourly rate for all hours actually worked when performing work for other electric utilities excluding Kentucky cooperatives. When working for other Kentucky cooperatives, employees will be paid for time worked in accordance with this agreement.

SECTION 3.

If an outage occurs that in the opinion of management is considered a major outage situation or has been declared as such by either a County or State official, employees may be authorized by management to work up to a maximum of twenty-four (24) hours straight from their first call-out. At no time will employees work beyond sixteen (16) hours without prior authorization by management

All employees will then be given a minimum rest period of eight (8) hours. If said rest period falls within the normal workday, (Monday-Friday, 7:30 a.m. to 4:30 p.m.), the employees will be paid at their regular straight time pay rate.

After the initial twenty-four (24) hour work period, employees will be put on a schedule of sixteen (16) hours worked followed by eight (8) hours of rest. Employees returning from the rest period will start at the straight time pay rate unless the start time is outside the regular workday hours as defined in Article 9, Section 1.

The Cooperative has the right to start employees on rest time prior to completing twenty-four (24) hours of work and may extend the rest period beyond eight (8) hours to ensure that employees are rested and available throughout the duration of the outage. Employees have the right to request, and will be granted, rest time prior to working twenty-four (24) hours. At no time will employees work beyond sixteen (16) hours without prior approval by management. SECTION 4.

Employees will have a Callout Performance Standard regarding the response to additional callouts based on the following. Additional callouts are defined as any request for employees to work other than assigned standby duty. Refer to Appendix B - Callout Performance Standard Guidelines.

ARTICLE 10

REPORTING AND CALL-OUT PAY

SECTION 1.

The call-out rotation will consist of two (2) employees and will be posted yearly. These two (2) employees will be available and will be called on every call-out. If additional help is required the employees on the over-time list will be called in order of ascending over-time hours (lowest first, etc.) until such time as the required help is obtained.

If an employee is paid for rest time during regular work hours and requests to use a portion as sick or vacation leave to complete the workday but fails to report on call-out when contacted afterwards, up to four (4) hours of the regular shift, the employee shall forfeit the sick leave or vacation and shall be charged unpaid leave unless planned sick leave or vacation is scheduled or the employee makes a doctor's visit and provides a written doctor's excuse to his/her supervisor when reporting to work the following workday.

The over-time list will be updated at the end of each calendar month. Employees on the call-out roster shall receive one (1) hour of pay at time and one-half (1 ½) their regular rate of pay for actually serving call-out duty for each day served.

The employee is responsible for covering their scheduled days of duty or may trade duty. The duty must be traded equally; one (1) day for one (1) day. Traded duty between employees is the responsibility of those employees and the duty must be covered by each employee as traded.

Prior notice to and written approval form management is required for an on-call employee to trade on-call duty days. The employee requesting the trade, must work the on-call duty days(s) for which they have traded.

A substitute bargaining unit employee will be assigned by the Cooperative for on-call duty when the regularly scheduled employee is on sick leave or when the regularly scheduled employee is taking a full work week of vacation with the following considerations:

- a) When the employee takes a full work week of vacation (Monday-Friday), the weekend following the work week of vacation will be covered by the substitute employee assigned.
- b) If a holiday falls within the week of vacation, it will be considered a full work week.

The substitute will be selected with low over-time as the first consideration and availability as the second.

When an employee has completed his regularly scheduled workday, left the Cooperative's headquarters and in route to his home, but is called in to report to work more than two (2) hours prior to the beginning of his next regularly scheduled shift, he will be guaranteed two (2) hours work at his regular over-time hourly rate of pay. During this two (2) hour period the employee must respond to any re-callouts by the Cooperative. There will be no overlap of

the two (2) hour minimum or overtime pay by any employee. If an employee has not left the Cooperative's headquarters, the time worked will be paid as regular overtime and not be classified as "call-out" duty. An employee shall not be required to remain longer than the time required to perform the emergency work existing during the period of such call-outs.

Any work assigned before the end of a regularly scheduled workday will be considered regular overtime and will not be subject to the minimum two (2) hour callout provision. If however, the Cooperative determines the rotations system is not efficiently or effectively covering call-out sufficiently or maintaining a balance in the overtime hours, then the Cooperative shall have the right to change from the rotation system.

SECTION 2.

Employees on vacation will only be called out after the Cooperative has made an effort to call out all other employees. Such employees will not have vacation time charged for the hours worked during scheduled vacation.

ARTICLE 11

WORK ASSIGNMENTS

Notwithstanding any of the provisions of this Agreement, there shall be no limitation or restriction upon the nature, extent and kind of work which employees who are not covered by this Agreement (including Supervisory and Management personnel) may perform, nor shall there be any limitation or restriction as to the times or occasions on which employees who are not covered by this Agreement (including Supervisory and Management personnel) may perform such work. Neither shall there be any limitation or restriction upon the nature, extent and kind of work which employees in the bargaining unit may be required to perform, nor shall there be any limitation or restriction as to the time or occasions on which bargaining unit employees shall be

required to perform any work in a safe manner. Supervisory and management personnel will not regularly perform bargaining unit work.

ARTICLE 12

GRIEVANCE PROCEDURE

SECTION 1.

A grievance as referred to in this Agreement is a dispute arising out of the interpretation or application of any one or more specific provisions of this Agreement. A written grievance must designate the specific provision(s) alleged to have been violated. No grievance alleging general violation of the Agreement or Articles of the Agreement will be accepted or processed by the Cooperative. Such grievance will be void and not subject to further processing or appeal. Grievances shall be processed in accordance with the procedures set forth below.

STEP 1. The aggrieved employee shall present his grievance in writing to his immediate supervisor within four (4) days after the cause of such grievance becomes known or could reasonably be expected to have been known. If he so desires, the aggrieved employee may be accompanied by his Union Steward.

STEP 2. If the grievance is not settled in Step 1, it may be appealed by the employee within three (3) working days to the President and CEO (or designated representative in event of absence), who shall meet with the Union's Business Representative and the aggrieved employee. The President and CEO (or designated representative in event of absence) will give a written answer to the grievance within thirty (30) days of the initiation of Step 2 by the Union.

STEP 3. If the grievance is not satisfactorily settled in Step 2 and if the grievance is otherwise arbitrable under this Agreement, it may be referred to arbitration in strict accordance with the provisions of this Agreement pertaining to arbitration, provided that if the Union fails to notify the Cooperative in writing by Registered Mail within ten (10) days after the Cooperative

gives its answer in writing to a grievance at Step 2 of the grievance procedure of the Union's desire to arbitrate the grievance, then the Union shall be conclusively presumed to have accepted the Cooperative's answer and said grievance shall not thereafter be arbitrable.

SECTION 2.

The grievance procedure is subject to the following rules and conditions:

- (a) A settlement satisfactory to the Union at any step in the grievance procedure shall be binding on it and the employee or employees making the complaint.
- (b) Saturdays, Sundays and holidays are excluded in computing the time limits specified in this Article.
- (c) All meetings conducted pursuant to the provisions of Step 1 and Step 2 of this Article shall be conducted at times when the aggrieved employee and others, including the Steward, are not regularly scheduled to work or at a time mutually agreed to between the Cooperative and the Union. Neither party shall have more than a total of three (3) persons present, including the aggrieved employee, except, by mutual consent, the parties may agree to a greater number.
 - (d) Employees will not leave their work to investigate, present or discuss grievances.
- (e) This grievance procedure constitutes the sole and exclusive means of resolving controversies. Pending the raising, processing and/or settlement of a grievance, all employees will continue to work in a normal manner, and there shall be no slowdown, stoppage or other interference with work or operations as discussed and set forth in the Article of this Agreement entitled "No Strike No Lockout."
- (f) Infrequently, due to the nature of the subject matter, the Cooperative or the Union may request that Step 1 of the grievance procedure be waived. In such cases Step 1 of the

grievance procedure may be waived provided there is mutual agreement by the Cooperative and the Union to do so.

- (g) Any time the Cooperative offers a settlement with regard to any grievance, there will be a Union Official present. "Union Official" shall mean the employee's Steward or the Union's Business Manager.
- (h) Any grievance of any kind which has been presented under the grievance procedure set forth herein which is not appealed to the next step within the applicable time specified above and any grievance which has not been presented under the grievance procedure set forth herein within the time period for presentation of grievances shall be considered settled and shall not be subject to further discussion or appeal.

SECTION 3.

The Cooperative shall not be required or obligated under the terms of this Agreement or otherwise to submit to the grievance procedure any claim or cause of action which it may have or assert on account of any alleged violation of this Agreement by the Union or any employee or employees covered by this Agreement.

SECTION 4.

No grievance may be filed or considered which is based in whole or in part on an occurrence happening prior to the execution of or after the term of this Agreement. A grievance which is timely filed over an issue which occurred before the Agreement expired will be processed as though the Agreement were still in effect.

SECTION 5.

The provisions of this Agreement covering grievance procedure and arbitration are completely unrelated to and independent of the provisions of the Article of this Agreement entitled "No Strike – No Lockout" clause. In the event the Cooperative claims that a grievance

filed hereunder is not arbitrable, whether or not such claim be ultimately sustained, such claim shall not in any way affect or excuse the Union or any employee or employees covered by this Agreement from the provisions of the Article entitled "No Strike – No Lockout" and their respective obligations and duties thereunder.

SECTION 6.

In the event any grievance which is otherwise arbitrable under the terms of this Agreement shall be arbitrated, selection of an arbitrator shall first be attempted by the Union and the Cooperative attempting to agree on an arbitrator, and, if they cannot agree upon a selection, the Federal Mediation and Conciliation Service shall be asked to furnish a panel consisting of at least seven (7) names of arbitrators. One person selected by the Union and one person selected by the Cooperative shall select a single arbitrator from the panel by alternately striking a name until such time as only one (1) name remains. The Cooperative and the Union will alternate in striking the first name from the list. The Cooperative will strike the first name in the first arbitration case and the Union will strike the first name in the second arbitration case, etc. The Cooperative and the Union shall each have the right to reject one (1) panel.

SECTION 7.

No more than one grievance shall be submitted to any one arbitrator unless the Cooperative and the Union agree otherwise in writing. The Arbitrators selected shall have power to receive relevant testimony from the parties to the dispute and hear such witnesses as they may desire to present. The parties may, if they so desire, be represented by counsel in all proceedings held before the Arbitrator. The Cooperative shall bear the costs of preparing and presenting its case to the Arbitrator and the Union shall bear the costs of preparing and presenting its case to the Arbitrator. All other expenses of arbitration, such as, but not limited to the Arbitrator's fee,

and the hiring of a space in which the arbitration proceedings are held, shall be divided equally between the Cooperative and the Union.

SECTION 8.

The function of the Arbitrator shall be of a judicial, rather than a legislative, nature. The Arbitrator shall not have authority to add to, ignore or modify any of the terms or provisions of this Agreement. The Arbitrator shall not substitute his judgment for the Cooperative's judgment and where matters of judgment are involved he shall be limited to deciding whether or not the Cooperative acted arbitrarily, capriciously or in bad faith. The Arbitrator shall not decide issues which are not directly involved in the case submitted to him. In any discharge or disciplinary suspension case where the Arbitrator decides that the aggrieved employee should be awarded any back pay, the Cooperative shall be entitled to full credit on such awards for the employee's gross interim earnings, unemployment compensation benefits, worker's compensation benefits received or receivable and any other compensation he receives from any form of employment during the period he was not working for the Cooperative. Subject to the foregoing qualifications and limitations, the Arbitrator's award shall be final and binding upon he Cooperative, the Union and the aggrieved employee or employees.

SECTION 9.

Only the Union shall have the right to prosecute grievances under this Agreement and only the Union shall have the right to take to arbitration any grievance which is otherwise arbitrable under this Agreement. If the Union fails, refuses or declines to prosecute a grievance on behalf of an employee, or on behalf of a group of employees hereunder, such employee or employees who filed such grievance or on whose behalf it has been filed shall be conclusively bound thereby and both the Union and the aggrieved employee or employees shall thereafter be prohibited from reviving or further prosecuting said grievance.

ARTICLE 13

PAY PERIOD

Members of the Union shall be paid on the first and sixteenth of the month, the Cooperative's regular pay day. When the pay day falls on Sundays or Holidays, employees will be paid the next regular working day, but no later than 2nd and 17th of the month.

ARTICLE 14

ASSIGNMENT OF OVERTIME

Overtime work shall be assigned to the employee(s) where the overtime exists. The duty crew and those employees currently working overtime will be utilized to assist the duty crew. All other overtime assignments shall be determined by an established on-duty roster and/or overtime list with the understanding that during major outage or emergency situations, all Cooperative personnel, contractor employees or mutual-aid assistance from other cooperatives may be utilized to serve the members of the Cooperative. The Cooperative will endeavor to divide overtime work within a classification equally. In order to assist management in equalizing overtime, the on-duty roster and current overtime list will be used for Scheduled Overtime and an Out of Town Overtime roster will be utilized for out of town work.

ARTICLE 15

RATES FOR NEW JOB CLASSIFICATIONS

Recognizing that during the term of this Agreement the Cooperative may install new equipment or change work methods resulting in the creation of new job classifications, the Cooperative shall establish rates for such new classifications in line with the Cooperative's wage scale for like work and notify the Union's representative in writing. If after ten (10) days the Union does not question the rate established for the new classification, it shall become the established rate for the job.

ARTICLE 16

INSPECTION PRIVILEGES

The Local Union Business Manager or designated representative of the Union, the name of whom shall be furnished to the Cooperative in writing, shall have access to the Cooperative's establishment during working hours for any legitimate purpose in connection with the administration of this Agreement, provided he notifies the President and CEO (or designated representative in event of absence) of the Cooperative beforehand and obtains permission. The Cooperative will not unreasonably withhold such permission. The Union hereby agrees that its agents and representatives will not cause any interruption of the Cooperative's working schedule or interfere with the work of employees or otherwise abuse these visitation privileges when on its premises. Union representatives will follow the procedures of other visitors to the Cooperative and sign in at the reception area and be accompanied by a management employee or other designated representative while on Cooperative property. In the event of a change of agents, the Cooperative will be immediately notified in writing.

ARTICLE 17

SENIORITY

SECTION 1.

Seniority of employees covered by this Agreement shall be determined by the Cooperative on the basis of length of continuous service with the Cooperative from the last date of hire.

SECTION 2.

An employee's seniority, qualifications, ability, skill, work record, and adaptability to perform the work involved, as determined by the Cooperative, shall apply in the case of layoff, recall from layoff, and promotions. It is agreed that in the case of layoff no employee, regardless

of his seniority, may displace any other employee unless he is at that time able to perform the work of the employee being displaced to the satisfaction of the Cooperative. An employee who displaces another employee pursuant to the provisions of this Section shall be paid at the hourly rate of pay for that job classification as set forth in Appendix A. When the working force is being increased after a layoff the Cooperative will apply the same standards as it originally applied for layoff when the employees are being recalled. The Union shall possess the right to grieve and/or take to arbitration the issue of whether the Cooperative has acted arbitrarily, capriciously, or in bad faith in its application of the above factors.

SECTION 3.

When there is to be a reduction/layoff in the workforce, the Cooperative will notify the Union as to the classification(s) and number of employees to be affected. All probationary, seasonal, part-time, and casual employees shall be laid off before any employees who have established seniority are affected.

SECTION 4.

The Cooperative will, when it determines it to be practicable, give employees one (1) week notice prior to layoff.

SECTION 5.

Seniority, qualifications, ability, skill, work record, and adaptability to perform the work involved, as determined by the Cooperative, shall be the controlling factors in promotion of employees, and where in the Cooperative's exclusive judgment, these factors are equal between two (2) or more employees, seniority will control.

SECTION 6.

All job vacancies in jobs which the Cooperative decides to fill will be posted for bid for at least ten (10) full working days. Until the Cooperative has selected an employee to regularly

fill such job vacancy, the vacant job may be filled in any manner the Cooperative sees fit. The Cooperative will take final action with respect to all job openings within two (2) weeks after the posting is taken down. Employees shall be permitted to bid on jobs even if in a lower classification and shall accept the applicable pay scale and a successful job bidder shall not thereafter bid for any other posted job for six (6) months. If no employee in the unit who bids on the job is selected, using the criteria set out in this Sections 5 and 6, then the Cooperative may hire a new employee(s) from outside the work force.

If the Cooperative creates more than one (1) reporting location, there will be no bidding within the Apprentice, Crew Leader, Lead Line Technician Line or Material/Warehouse classifications, unless the employee lives or commits to relocate within fifteen (15) miles of such location. Such relocation must occur within six (6) months of being awarded the job and, if not, the employee will be removed from that job.

The progression within the Line classifications will be as follows:

Apprentice-Level 1

Apprentice-Level 2

Apprentice-Level 3

Apprentice-Level 4

Line Technician

Lead Line Technician

Crew Leader

Promotion from level-to-level within the Apprentice classification and to Line Technician, Lead Line Technician and/or Crew Leader will be at the sole discretion of the Cooperative.

SECTION 7.

An employee shall lose his seniority and his status as an employee shall cease for any of the following reasons:

- (a) If an employee quits or is discharged.
- (b) If an employee is in layoff status for more than six (6) months.
- (c) If an employee, after having been laid off, when notified of recall by the Cooperative by certified mail sent to the employee's last address appearing on the Cooperative's records, fails by the end of the seventh (7th) day following the day of receipt of such notification to notify the Cooperative of his/her acceptance and intent to return to work, or such employee fails to report for work on or before the beginning of the fourteenth (14th) calendar day following the day the employee received the Company's notification of recall. It shall be the employee's responsibility to keep the Cooperative informed of his/her current address.
- (d) If an employee is absent from work for one (1) day without reporting to the supervisor before the regular workday begins, unless prevented from doing so because of being hospitalized or physically unable to do so. The burden of proving such circumstances existed is on the employee making the claim. Progressive discipline will be administered beginning with a (1) written warning; (2) a three (3) day suspension without pay, and (3) discharge. Discipline will be administered on a rolling twelve (12) month basis.
 - (e) If an employee has retired.

SECTION 8.

Seasonal, temporary, part-time and casual employees are excluded from the bargaining unit covered by this Agreement and are not entitled to any of the benefits and privileges provided for in this Agreement.

SECTION 9.

SECTION 10.

If, and when, employees in the bargaining unit covered by this Agreement are promoted or transferred to jobs outside the bargaining unit they will retain and accumulate seniority for a period of twelve (12) months, during which period such employees will have the right to return to a job in the bargaining unit, provided they have the seniority to do so and a bargaining unit job is open and available. At the end of said twelve (12) month period, if the employee remains in the job outside of the bargaining unit, he will lose all seniority rights under this Agreement.

A seniority list shall be made up by the Cooperative within thirty (30) days after the date this Agreement becomes effective. A copy shall be furnished to the Business Manager or his designee and a copy posted on the Bulletin Board and the Union Bulletin Board. This list shall be open for correction for a period of thirty (30) days thereafter and if an employee does not make a protest in writing to the Cooperative, with a copy to the Union, within such thirty (30) day period after the posting of such list, his seniority shall be brought up-to-date on January 31 of each year thereafter.

SECTION 11.

In the event a job vacancy is posted, in accordance with Section 6 of this Article, and no employees bid on the job and the Cooperative decides not to fill the vacancy by hiring a new employee from outside the work force, then the Cooperative may assign employees to the position on a permanent basis. Such assignment will be by seniority within the classification involved, with the least senior employee(s) being required to perform that job.

Section 12.

If it is necessary for an employee to perform work in a higher rated classification for a period of five (5) consecutive days or more, excluding holidays then the Cooperative will offer

such work to qualified employees, by seniority. The employee selected will be paid at the rate of that position. If it is necessary for an employee to perform work in a higher classification for less than a five (5) day period, the position will be filled by management of the Cooperative and the employee selected will be paid at the rate of that position.

ARTICLE 18

MEDICAL AND BEREAVEMENT LEAVE

SECTION 1.

"Leave," as that term is used in this Agreement, shall mean time off taken by an employee who has accumulated leave time for purposes of bereavement, illness or other medical condition, including maternity, and shall be used only as provided in this Article.

SECTION 2.

Sick Leave shall be earned and taken in accordance with Board Policy No. 905, except employees are not eligible for sick leave until they have completed one hundred twenty (120) actual working days of employment, actually worked.

SECTION 3.

To receive compensation under this Article, before his/her shift begins, an employee must notify his immediate supervisor of the necessity for absence, except in the rare instances when the employee is completely physically unable to give the required notice (i.e., unconscious or totally incapacitated). To receive compensation for planned, non-emergency, sick leave under this Article and to accommodate the planning of work and service to customers, an employee must notify his/her immediate supervisor as soon as possible after the employee has scheduled such sick leave.

An employee who has been absent from work for three (3) consecutive workdays because of illness or accident must notify and advise his supervisor in writing regarding the anticipated

duration of his/her continued absence. Such written notice must be from the employee's attending physician.

SECTION 4.

Any employee found to have falsified the reason for leave or who has abused the leave provision by falsification or misrepresentation shall, in the Cooperative's sole discretion, thereupon be subject to disciplinary action, including discharge. In addition, such employee will restore to the Cooperative amounts paid to him to which he was not entitled.

ARTICLE 19

JURY DUTY

An employee who is required to serve and perform jury duty shall be compensated at his regular straight-time hourly rate by the Cooperative for a maximum of thirty (30) regularly scheduled workdays (up to a maximum of eight (8) hours per workday) per year on a rolling twelve (12) month basis. Any amount received as juror's fees by an employee performing jury duty and being compensated under this Article shall be tendered and released to the Cooperative. To receive compensation under this Article, an employee must provide to the Cooperative valid proof of such jury duty and the amount received as juror's fees. Whenever the employee is temporarily excused from such jury duty by the Court on a scheduled workday he shall advise his immediate supervisor as promptly as possible and report to the Cooperative and stand ready to work immediately if requested by the Cooperative. The receipt of notice to report for jury duty must be reported immediately to the employee's immediate supervisor.

ARTICLE 20

MILITARY SERVICE

Employees inducted into the Armed Forces of the United States shall be re-employed according to the provisions of the Vietnam Era Veterans Readjustment Assistance Act of 1974,

as amended (VEVRA), and the Uniformed Services Employment and Reemployment Rights Act of 1994, as amended (USERRA). Any and all benefits under this Agreement which require working as a condition of earning such benefits and such other benefits as health, medical and other insurance shall not be due such employees, unless specifically required by statute.

ARTICLE 21

HOLIDAYS

SECTION 1.

Employees shall be paid eight (8) hours pay at their regular straight time rate for the following holidays:

New Year's Day Thanksgiving Day

Martin Luther King, Jr. Day Friday after Thanksgiving

Memorial Day Christmas Eve

Fourth of July Christmas Day

Labor Day Floating Holiday*

SECTION 2.

To receive holiday pay, an employee must have worked their regularly scheduled hours on the workday immediately preceding the holiday and the workday immediately after the holiday, or have either of these days charged to pre-approved vacation, funeral leave, jury duty or authorized sick leave. To receive authorized sick leave pay and holiday pay, the employee must provide written documentation that the employee was seen and treated by a medical provider (hospital/clinic/physician's office).

^{*} The "Floating" Holiday is added as a vacation day the first pay period of January for the employee to use as regularly scheduled vacation.

SECTION 3.

In addition to the above allowance, an employee will be compensated for hours actually worked on the above listed holidays, except the Floating Holiday, at one and one-half (1 ½) times his regular straight time rate.

SECTION 4.

Holidays falling on Saturday shall be recognized on the previous scheduled workday and holidays falling on Sunday shall be recognized on the following scheduled workday.

SECTION 5.

In the event a holiday falls during an employee's vacation, the employee shall have not vacation time charged for the holiday.

ARTICLE 22

VACATIONS

The earning, accumulation and scheduling of vacation will be as follows:

- A. New employees, after successfully completing one hundred and twenty (120) workdays of training and continuous employment, will have forty (40) hours of vacation time placed on the books which may be taken thereafter, upon approval of the department manager.
- B. Regular full-time employees earn vacation days as follows, based on their employment date:
 - 1. Ten (10) working days earned per year through five (5) years of continuous service.
 - 2. Ten (10) working days earned per year plus one (1) additional working day per year added for six (6) through fourteen (14) years of continuous service.

- 3. The maximum earned vacation, twenty (20) working days, will be earned at fifteen (15) years of continuous service.
- 4. Vacation is not to be taken during the annual meeting, employee development day, lineman's rodeo, safety day and first aid/CPR training.
- Cooperative management will retain the official version of the vacation calendar, and a copy of the calendar will be posted in the operations department for easy access by employees.
 - a.) When employees need to add, cancel or revise vacation days, a Vacation Request/Change Form must be completed, signed by the employee and approved with signature by the department manager.
 - b.) Upon signature approval by the manager, the employees will update the copy of the calendar located in the operations department, and the manager will update the official calendar.
- C. Maximum carryover at the end of the calendar year will be equal to annual vacation earned, plus five (5) working days. Example: An employee who earns twenty (20) working days of vacation may carry over twenty-five (25) working days at year end.
- D. Vacation will be scheduled as follows:
 - Selection of five (5) working days of vacation by each employee based upon seniority followed by repeated selections until all employees have their planned and/or eligible vacation selected.
 - 2. All vacation planned for the following calendar year will be selected by the 15th of December annually. The Cooperative shall provide a duty roster no less than one (1) week prior to vacation selection.

All eligible vacation for the following calendar year not selected by the 15th of December will be scheduled based on availability and management approval.

- 3. Employees entitled to ten (10) working days of vacation shall take at least five (5) working days of vacation.
- 4. No more than two (2) employees will be permitted to schedule vacations on the same dates.
- E. In the event one of the Cooperative's regularly scheduled holidays falls within the employee's scheduled vacation, such holiday will not be charged against the employee's vacation time.
- F. Employees who have earned twenty (20) working days of vacation per year may take five (5) working days in bonus pay during a designated time in the month of December.
- G. Vacation leave will not be advanced nor may an employee show a negative leave balance on their record.
- H. In the case of a person on compulsory military leave, the numbers of years which determine the vacation earned will continue uninterrupted and the time while on military leave will count toward the number of years of continuous service to determine the amount of vacation earned.

ARTICLE 23 GROUP INSURANCE

SECTION 1.

The Cooperative shall have the right to change insurance carriers or programs at any time so long as the group insurance coverage is not substantially reduced.

SECTION 2.

The contracts between the Cooperative and insurance carriers will govern in all matters related to the insurance plans provided for herein. The exact coverage and the conditions for the coverage of such insurance will be determined by the terms and conditions of the policy or contract, and the Cooperative will not be liable under any circumstances as an insurer of any of the benefits to employees.

SECTION 3.

Any employee covered by this Agreement who is off work for more than six (6) monthsother than for vacation or a leave of absence approved in writing by the CEO of the Cooperativewill lose entitlement to all benefits provided for in this Agreement and any insurance
contributions made by the Cooperative will terminate. In order for any such benefits to continue,
the employee, if eligible, will be required to make the contributions previously made by the
Cooperative in accordance with the Consolidated Omnibus Budget Reconciliation Act of 1985,
and, if not made by the employee, such benefits will terminate.

SECTION 4.

Employees shall contribute ten percent (10%) of the total premium for the health insurance provided by the Cooperative.

SECTION 5.

(1) If an employee's spouse is employed by another employer where health insurance is available, then such spouse must obtain health insurance from that employer and it shall be primary for such spouse. If the spouse is not eligible to obtain the health insurance, under the provisions of HIPPA, at the time the employee is eligible for health insurance under the Cooperative's plan, then upon a certification from the spouse's employer and its health insurance provider (whether insured or self-insured) that the spouse is not eligible under the provisions of

HIPPA until a later date, the spouse will be eligible to be covered under the Cooperative's health insurance program until the earliest date on which such employee's spouse is eligible for insurance provided by their employer.

- (2) Dependents will be covered by the health insurance of the employee or the spouse with such dependents being covered by the spouse whose Birthday falls earliest in the calendar year.
- (3) A spouse who loses insurance from their employer will be added to the Cooperative's health insurance program within (30) days of notice of termination of such coverage. An employee who has a spouse covered by the Cooperative's health insurance program shall certify in writing yearly, during the month of January that the spouse continues to be unemployed or is not eligible for health insurance from their employer.

SECTION 6.

The Cooperative may reopen for negotiations Article 23 of this Agreement with respect to health and medical insurance if Federal or State health care reform legislation is enacted, and if either of the below situations occur:

- (1) Legislation requires the Cooperative to make payments above that required to provide the specified coverage set forth in this Article; or
- (2) The legislation would allow the Cooperative to realize a cost reduction in replacing its current plan with that provided for in such legislation.

ARTICLE 24

PENSION PLAN

SECTION 1.

Employees hired on or before September 2, 2009 shall receive the NRECA Pension Plan. The instruments composing the Pension Plan will govern in all matters related to it. The exact terms and conditions for coverage, retirement, etc. will be determined by the terms and conditions of such instruments and the Cooperative will not under any circumstances be liable for any benefits to the employees. New employees hired on and after September 3, 2009 will not be eligible for or participate in such plan.

For the term of this Agreement, the Cooperative shall pay for such employees the full contribution rates (Cooperative and employee contributions) required under the NRECA Pension Plan. The current so-called multiplier will be 1.7. In no case will the Cooperative maintain or provide Pension Plan benefits to employees who have not completed their probationary period.

SECTION 2.

Employees hired on and before September, 2009, will be permitted to participate in the Cooperative's 401(k) Plan. That Plan currently provides that if an employee contributes one percent (1%) of his straight time wages, then the Cooperative will contribute two percent (2%) of such employee's straight time wages. In addition, only new employees hired on and after September 3, 2009, will also be permitted to contribute an additional eight percent (8%) of their straight time wages and each one percent (1%) of such wages an employee contributes, the Cooperative will contribute one percent (1%) up to a maximum of eight percent (8%).

The instruments composing the 401(k) Plan will govern in all matters related to it. The exact terms and conditions for coverage, contributions, withdrawal, retirement, etc. will be

determined by the terms and conditions of such instruments and the Cooperative will not under any circumstances be liable for any benefits to the employees.

ARTICLE 25

MISCELLANEOUS

SECTION 1. Clothing.

The Cooperative will provide employees with thirteen (13) sets of uniforms per year and pay for the laundry of such uniforms. In addition, the Cooperative will provide an additional six hundred and twenty-five (\$625.00) per year for employees to purchase boots, tools or other work-related apparel, etc. Each employee will receive advanced payment no later than October 2nd of each year and this amount will cover the annual contract period for that year. New employees will have the total amount prorated and receive an advanced payment based on the number of months remaining in the annual contract period at the time of employment.

Employees will be personally responsible for ordering the above items and orders will be delivered to their home or other personal location of their choice. Employees are responsible for the costs of the Cooperative logo being placed on apparel and will use only authorized vendors for which the Cooperative has established to meet national requirements for the logo.

Outer wear such as coats, jackets, hats caps, etc. worn by employees must have the Cooperative's logo and must be visible at all times while working. Employees will not wear apparel that have other logos. All uniforms, clothing and other apparel shall be clean and well maintained, as determined by the Cooperative.

Employees will be required to sign an *Allowance Form* that states payment will be reimbursed by the employee should they leave employment of the Cooperative prior to the end of the contract period of each year. The reimbursement to the Cooperative will be prorated

based on the number of months remaining in the annual contract period at the time of termination.

SECTION 2. Climbing Equipment and Accessories.

The Cooperative specifically retains the sole discretion to determine the equipment bargaining unit employees shall use to perform their work. The Cooperative will issue advanced payment of seven hundred and fifty dollars (\$750.00) to new employees for the purchase or ownership of belt, hooks, hand tools or appropriate outer wear and work-related accessories to wear with uniforms.

New employees will be required to sign an *Allowance Form* that states full amount of the advanced payment will be reimbursed by the employee should they leave employment of the Cooperative prior to actually working twelve (12) months.

This is in addition to Article 25, Section 1 for newly hired employees. Should the employee complete the Apprenticeship Program, the belt and hooks will belong to the employee for the duration of his employment. Any such replacement climbing equipment and/or hand tools shall conform to all applicable rules and regulations as determined by the Cooperative's safety representative.

Each employee will furnish the initial set of hand tools. The Cooperative will replace such climbing equipment and/or hand tools that are broken or worn to a point of being unsafe. Such equipment must be returned by the employee as a condition of having it replaced.

SECTION 3. Driver's License.

Crew Leaders, Lead Line Technicians, Line Technicians, Service Technicians, Apprentice Technicians and any other employees who drive or operate Cooperative vehicles or equipment shall maintain an active, Kentucky driver's license with a Commercial Driver's License ("CDL") certification. The Cooperative will pay for the required CDL portion of the

license. Loss or revocation of a driver's license or a CDL for a "Major Violation" under the CDL Regulations will result in the termination of the employee. If it is a "Serious Violation" under the CDL Regulations, then the disciplinary action can be, in the Cooperative's discretion, up to and including termination of employment.

SECTION 4. Union Bulletin Board.

The Cooperative will provide bulletin board for posting of official Union bulletins and job postings. Nothing, however, shall be posted on such bulletin board which is derogatory to any individual or which is libelous or obscene, or which deals with any matter that is subject to the grievance-arbitration procedure set forth in this Agreement. Only official matters which relate directly to members of the bargaining unit at the Cooperative may be posted on the bulletin board.

SECTION 5. Cellular Telephones.

The Cooperative will reimburse each bargaining unit employee sixty-five dollars (\$65.00) each month towards the cost of cellular telephone service as required for all bargaining unit job positions. The telephones shall be the property of the employees who are required to have the telephone available at all times, excluding vacation, and answer it when called. Guidelines for the cellular telephones are as follows:

- a) At the personal expense of each bargaining unit employee, the employee shall purchase, maintain and replace the telephone as required to have a cellular telephone available as stated above.
 - b) Features of the cellular telephone shall include the following:
 - 1. Coverage for Shelby Energy Cooperative service territory;
 - 2. Coverage for the residence of the employee;
 - 3. Voicemail capabilities, and

- 4. Texting capabilities.
- c) The Cooperative shall not be responsible for any over time or other wage opportunities lost by a bargaining unit employee resulting from the lack of cellular telephone coverage.
- d) The employee shall provide the cellular telephone number to appropriate management in writing via the Cellular Information Form as soon as the information is available.
- e) Should a cellular telephone number change or an alternate number be necessary, the employee shall submit the information in writing via the Cellular Information Form to appropriate management as soon as the information is available to assist with timely revisions with the answering service provider
- f) The employee shall obey all local, state, federal and Cooperative Regulations, policies and guidelines when using the cellular telephone.
- g) Reimbursement to the bargaining unit employee shall be included with payroll on the last pay period of each month.

SECTION 6. Prescription Safety Eyewear

A reimbursement of up to two hundred dollars (\$200.00) for the cost differential on safety features that apply to prescription eyewear will be paid to bargaining unit employees based on the following:

- a) The reimbursement is applicable every two (2) years;
- b) The employee will provide an itemized receipt from the eyewear vendor;
- c) The request for reimbursement must be submitted to the Cooperative's human resource's representative for payment;

d) Should the proper information not be provided to the human resource's representative, the employee shall be required to wear the eyewear safety guards provided by the Cooperative.

ARTICLE 26

NON-DISCRIMINATION

The Cooperative and the Union agree that the provisions of this Agreement shall be applied to all employees without discrimination on the basis of age (over age 40), disability (as defined and provided for in the Americans with Disabilities Act of 1990), sex, race, color, religion or national origin or status as a Vietnam Veteran.

Whenever the words "he", "him" or "his" are used herein, those words shall be deemed to include the feminine gender as well.

ARTICLE 27

WAGE RATES AND CLASSIFICATIONS

SECTION 1. Moves Into Lower-Rated Positions.

All employees, whether employed as of the ratification date of this Agreement or not, who are demoted to a lower rated classification (determined by reference to Regular Classified Rates) after the ratification of this Agreement shall receive the rate of the job classification to which they are demoted to or to which they have bumped

SECTION 2. Rates.

Wage rates for all classifications within the bargaining unit are set forth in Appendix A.

ARTICLE 28

STEWARDS

The Union shall have the right to designate a Chief Steward and an Assistant Chief Steward from employees in the bargaining unit. Such designation of the person to be steward

shall be communicated to the President and CEO (or designated representative in event of absence) of the Cooperative within seven (7) days. Any change in the steward shall be communicated to the Cooperative in the same way and within the same period as set forth above. Employees shall not engage in any Union activities during working hours. All Union activities, including the discussion of grievances, whether or not with management, and other activities incidental to collective bargaining, shall take place at times mutually convenient to the Cooperative and the Union.

ARTICLE 29

EFFECT OF LAW

All provisions of this Agreement shall be subordinate and subject to any statute or law that may be applicable, whether now in effect or hereinafter enacted. If any provision of this Agreement or application of this Agreement to any employee is contrary to law, then such provision or application shall not be deemed valid except to the extent permitted by law, but all other provisions or applications of this Agreement shall continue in full force and effect.

ARTICLE 30

ENTIRE AGREEMENT

SECTION 1.

This Agreement sets out the entire understanding between the Cooperative and the Union with respect to the unit of employees described in this Agreement. Neither party intends to be bound or obligated except to the extent that it has expressly so agreed herein and this Agreement shall be strictly construed. The Union shall not use or attempt to use in any arbitration or legal proceeding of any kind under this Agreement or in which involves this Agreement any concession or change in the language or position which the Cooperative made or agreed to in the course of the negotiations for this Agreement, and evidence of any such concession or change in the language or position on the Cooperative's part shall be inadmissible. This Agreement applies

only to the collective bargaining unit defined in this Agreement. None of the benefits, rights or privileges accorded by this Agreement to the Union or to any employee covered by this Agreement shall survive the expiration or termination of this Agreement.

SECTION 2.

It is distinctly understood and agreed by the Union that the Cooperative shall not be obligated, contractually or otherwise, to continue in effect any custom, practice or benefit unless it has contractually obligated itself to do so by clear and explicit language in this Agreement.

SECTION 3.

The Cooperative and the Union agree that the agreements reached to settle grievances that were posted for arbitration under the Agreements effective from September 2, 2009 through September 1, 2015 shall remain in effect as though fully set forth in the new Agreement effective September 2, 2015 through September 1, 2018.

ARTICLE 31

COLLECTIVE BARGAINING

The Cooperative and the Union each acknowledge that this Agreement has been reached as a result of collective bargaining in good faith by both parties hereto, and that both parties hereto have had the unlimited opportunity during negotiations to submit and discuss proposals on all subjects which are bargainable matters. While it is the intent and purpose of the parties hereto that each of them shall fully perform all obligations by them to be performed in accordance with the terms of this Agreement, the Union agrees that the Cooperative shall not be obligated to bargain collectively with the Union during the term of this Agreement on any matter pertaining to rates of pay (except as provided in Article 15, "Rates of Pay for New Classifications"), wages, hours of employment, or other conditions of employment, and the Union hereby specifically waives any right which it might otherwise have to request or demand such bargaining, and

acknowledges that the Cooperative's obligations during the term of this Agreement shall be limited to the performance and discharge of its obligations under this Agreement.

ARTICLE 32

DURATION OF AGREEMENT

The effective date of this Agreement is September 2, 2015. This Agreement shall be in full force and effect for the entire period from September 2, 2015 through September 1, 2018, and from year-to-year thereafter, unless either party hereto shall at least sixty (60) days prior to September 1, 2018, or the 1st day of September in any year thereafter, notify the other party in writing of its intention and desire to terminate this Agreement. If proper notice is given and the parties, after negotiation, fail to reach agreement on the proposed changes, this Agreement may be terminated by either party upon ten (10) days' written notice delivered to the other at any time after the date upon which this Agreement would have otherwise terminated if no notice for termination had been given. Such ten (10) days' notice must be given before any lockout or strike may occur.

IN TESTIMONY WHEREOF, the Cooperative and the Union by their respective officers and representatives hereunto duly authorized, have signed this Agreement on the day, month and year first set forth above.

SHELBY ENERGY COOPERATIVE, INC

INTERNATIONAL BROTHERHOOD OF ELECTRICAL WORKERS, LOCAL UNION 2100

By: Delira J. Wartin

Appendix "A" 11/01/15 through 11/01/17

September, 2015	, Year	Crew Leader	Net +(-)	Net %	Variance vs Lead Line Tech	Lead Line Technician	Net Increase	Net Percent	Variance vs Svs/Line Technician	Service/ Line Technician	Net Increase	Annual Approved Increase
11/01/15 - 10/31/16 11/01/16 - 10/31/17 11/01/17 - 10/31/18	2015 2016 2017			2.28% 2.73% 2.75%				2.42% 2.89% 2.91%		Ξ		2.50% 3.00% 3.00%
												

				Enter		At complet	ion of:		<u> </u>		
		Apprentice	Hire	Program	Level 1	Level 2	Level 3	Level 4			
September, 2015											
	1					<u> </u>					
11/01/15 - 10/31/16	2015										2.50%
11/01/16 - 10/31/17	2016										3.00%
11/01/17 - 10/31/18	2017			· -							3.00%
							•				i i
				. i							
				Υ.							M

[_	Materials Technician	 			
September, 2015						
11/01/15 - 10/31/16	2015				,	2.50%
11/01/16 - 10/31/17	2016	_				3.00%
11/01/17 - 10/31/18	2017			.	.	3.00%
Į				}	1	i i
`						
			 		ļ	1

Witness: Debra Martin

9	Attached is the Equity Management Plan. Capital credits were paid as
10	follows:

12		9	<u>General</u>	<u>Estates</u>		<u>Total</u>
13	·					
14	2015	\$	470,935	\$	115,354	\$ 586,289
15	2014		427,709		100,406	528,115
16	2013		414,722		89,578	504,300
17	2012		361,993		80,046	442,039
18	2011		309,599		133,614	443,213
19	2010		297,777		89,115	386,892
20	Paid prior to 2010		2,984,002		2,353,520	5,337,522
21		•				
22	Total	\$!	5,266,737	\$	2,961,633	\$ 8,228,370

Shelby Energy Cooperative Case No. 2016-00434 July 31, 2016

SHELBY ENERGY COOPERATIVE, INC Shelbyville, Kentucky

POLICY NO. 303

EQUITY MANAGEMENT & CAPITAL CREDITS

I. OBJECTIVES:

- A. To assure the financial integrity of Shelby Energy, that results in providing high quality electric services to members, at a cost consistent with Cooperative philosophy.
- B. To develop an approach to long-range financial planning designed to ensure Shelby Energy can meet its financial responsibilities to both lending entities and memberowners through equity and margin planning.
- C. To comply with the various regulations and operational practices prescribed by RUS, Kentucky Public Service Commission and other agencies as required.

II. CONTENT:

- A. Financial planning for equity management is required to:
 - 1. Provide adequate funds to retire capital credits;
 - 2. Provide adequate working capital and cash reserves;
 - 3. Provide adequate funds for debt retirement;
 - 4. Provide adequate funds to maintain all facilities at the highest operational level consistent with sound economic practices;
 - 5. Provide adequate funds for additions to physical facilities;
 - 6. Provide for adequate levels of TIER (Times Interest Earned Ratio) and DSC (Debt Service Coverage), and equity.

Maintaining the following ratio levels is intended to assure that funds are available for debt retirement, provide access to timely loan fund balances and resources to meet needed plant additions, provide availability of funds for capital credit retirement and meet revenue requirements necessary to maintain margins.

- i. Shelby Energy will achieve and maintain a target Equity Ratio of 30% or more as a percent of total assets excluding Generation and Transmission Capital Credits (GTCC's).
- ii. Shelby Energy will achieve an annual TIER and OTIER Ratio no less than the minimum required to meet loan eligibility requirements as a borrower of RUS and CFC.
- iii. Shelby Energy will achieve an annual DSC and MDSC ratio no less than the minimum required to meet loan eligibility requirements as a borrower of RUS and CFC.
- B. Shelby Energy will make annual payments of capital credits to its members of the capital of Shelby Energy when the following conditions are met:
 - 1. The Board of Directors determines that the financial condition of Shelby Energy will not be impaired, and that satisfactory progress is being made toward Shelby Energy's equity management goals as set forth in 6a. (i-iii) above.
- C. The issue of paying general and special capital credit refunds will be reviewed at least annually by the Board of Directors, and:
 - 1. Will be in total amounts not exceeding those amounts permitted by the mortgage requirements of Shelby Energy's lenders; and
 - 2. Will be in such amounts as supported by satisfactory progress toward Shelby Energy's targeted Equity, TIER and DSC levels.
 - 3. Selection of member patronage for general retirement will be authorized through a method, basis, and priority approved by the Board of Directors.
 - 4. Capital credit refunds to the estates of deceased members will continue to be based on present-value using the refund cycle or may be paid through the normal course of general retirements. Both options will be offered to those handling deceased member estates.
- D. Shelby Energy will offset against the member's capital credits account balance any outstanding account balance due from a former member for non-payment for electric services.

III. RESPONSIBILITY

- A. The President and CEO is responsible for administering this policy and recommending changes to the Board of Directors, based on changing business and financial conditions.
- B. The Board of Directors is ultimately responsible for Equity Management.
- C. All discretionary authority for capital credit repayments shall remain with the Board of Directors as stated in the Bylaws and this policy shall not diminish that right.

Adopted:

09/22/66

Revised:

01/31/74 08/19/10 10/23/86 07/19/12 06/22/89 07/17/14

(

05/28/98

08/26/99

09/22/05

Reviewed:

04/28/16

1 2			Exhibit 20 Page 1 of 1
3		Shelby Energy Cooperative	Witness: Jim Adkins
		Case No. 2016-00434	
4			
5		Capitalization Policies	Benefits
6			Distribution
7			Distribution
8 9	107.20	Construction work in progress	260,786
10	107.20	Retirement work in progress	82,586
11	143.00	Receivable from others	3,321
12	163.00	Stores	22,176
13	242.52	Employee sick leave/vacation	22,170
14	580.00	Operations	16,719
15	583.00	Overhead line	21,609
16	586.00	Meter	41,739
17	587.00	Installations	2,783
18	588.00	Miscellaneous distribution	56,648
19	590.00	Maintenance	3,699
20	593.00	Overhead line	131,060
21	594.00	Underground	38,459
22	595.00	Transformers	307
23	597.00	Street lights	2,375
24	598.00	Miscellaneous maintenance	25,308
25	901.00	Supervision	27,220
26	902.00	Meter reading	26,602
27	903.00	Consumer records	30,611
28	907.00	Supervision, Customer service	7,005
29	908.00	Consumer accounting	31,758
30	909.00	Consumer information	10,173
31	910.00	Misc customer information	55,668
32	912.00	Customer demonstration	3,292
33	920.00	Administrative	70,272
34	926.00	Employee benefits	7,821
35	930.00	Miscellaneous	9,645
36	935.00	Maińtenance general plant	<u>1,184</u>
37		,	
38		Total	<u>990,826</u>
39			<u></u>
40	Benefits i	nclude the following:	
41		Medical insurance	584,856
42		Life and disability insurance	28,201
43		R & S retirement	265,969
44		Savings plan 401(k)	<u>111,800</u>
45			
46			<u>990,826</u>
47			
48	Shelby ac	cumulates all benefits, then allocates these to accou	nts based
40	on the lak	har distribution for the month. The above is the actu	ial allocation for

Shelby accumulates all benefits, then allocates these to accounts based on the labor distribution for the month. The above is the actual allocation for the test year for the above benefits

The total number of employees is 42, with an average benefit cost of \$23,591.



Exhibit 21 Page 1 of 179

Witness: Jim Adkins Case No. 2016-00434

June 22, 2015

Mr. Jeff Derouen Executive Director Kentucky Public Service Commission 211 Sower Blvd P O Box 615 Frankfort, KY 40602-0615

Jehra J. Martin

RE: Case No. 2009-00410

Dear Mr. Derouen:

As directed by Item 4 of the Order dated July 27, 2010 in the above referenced case, attached is the *Distribution Plant Depreciation Study* as of December 31, 2013 that was performed for Shelby Energy Cooperative, Inc.

Should you have any questions or need further information, please let us know.

Sincerely,

Debra J. Martin President and CEO

Enclosure

Service Life and Net Salvage Study

December 31, 2013

James R. Adkins, Consulting Lexington, Kentucky

INDEX

Description	Section
Introduction	1
Scope	2
Calculation of Rates and Net Salvage Analysis	3
Summary of Findings by Iowa Type Curve	4
Simulated Plant Record Analysis	5
Data Used for the Study, By Account	6

Distribution Plant Depreciation Study

As of December 31, 2013

INTRODUCTION

This depreciation study was performed for Shelby Energy Cooperative ("Shelby Energy") in Shelbyville, Kentucky. The purpose of the study was as follows:

- 1. To recommend appropriate depreciation rates based on estimates of average life mortality characteristics and net salvage that will fully recover the cost of the property, adjusted for net salvage over its estimated life.
- To determine the adequacy of the book reserve for depreciation at a point in time by comparing it with a theoretical reserve based on the same average lives, mortality characteristics, and net salvage as used to determine the recommended depreciation rates.
- To determine if necessary some method to adjust the book reserve for past over or under accruals as indicated by comparison with the theoretical reserve requirement.
- 4. To review in detail the history, status, procedures and policies of Shelby Energy's depreciation functions, records, and operating techniques.

Shelby Energy has never had a depreciation study performed. Since there are many factors affecting estimates of depreciation rates and accrued depreciation, and these factors are constantly changing, a depreciation study only represents the best judgment at the time the study is performed. Actual results may vary from the forecasts and variations may be material.

DEPRECIATION

Book depreciation is merely the recognition in financial statements that physical assets are being consumed in the process of providing a service or product. Generally accepted accounting principles require the recording of depreciation provisions to be systematic and rational. In order to be systematic and rational, depreciation should to the extent possible, match either the consumption of the facilities or the revenues generated by the facilities. Accounting theory requires the matching of expenses with either consumption or revenues to ensure that financial statements reflect the results of operations and changes in financial position as accurately as possible. The matching principle is often referred to as the cause and effect principle, thus, both the cause and the effect are required to be recognized for financial statement purposes.

Because price regulation and not the market place controls revenues, for utility accounting purposes consumption is important and is usually assumed to occur at a constant rate. The key to the validity of the utility book depreciation accounting lies in accurately measuring property consumption through determining its mortality characteristics. The term "mortality characteristics" encompasses average service life and dispersion (variation) of retirements around average service life, as well as salvage and cost of removal (net salvage).

DEPRECIATION DEFINITIONS

The Uniform System of Accounts prescribed for electric borrowers of the Rural Utilities Service ("RUS") states that depreciation "as applicable to depreciable electric plant, means the loss in service value not restored by current maintenance, incurred in connection with the consumption for prospective retirement of electric plant in the course of service from causes which are know to be in current operation and against which the utility is not protected by insurance. Among the causes to be given consideration are wear and tear, decay, action of the elements, inadequacy, obsolescence, changes in the art, changes in demand, and requirements of public authorities".

Service value as defined "means the difference between original cost and net salvage of electric plant".

Net Salvage value is the salvage value of property retired less cost of removal. Salvage value means the amount received for the property retired, and cost of removal means the cost of demolishing, dismantling, tearing down, or otherwise removing electric plant, including the cost of transportation and handling incidental thereto. Thus, salvage is what will actually be received and cost of removal is what will actually be incurred, both measured at the price level at the time of receipt, or incurrence that is required to be recognized by the company through capital recovery.

SCOPE

The study included construction and retirement activity for distribution plant from 1939 through 2013. Shelby Energy has maintained its plant and depreciation records in accordance with the Uniform System of Accounts as issued by RUS. As such, Shelby Energy's plant records are maintained on a mass property, average historical cost basis in its continuing property records ("CPR's"). Shelby Energy maintains CPR's on the record unit basis for CPR's.

The study was performed utilizing the Computer Assisted Depreciation and Life Analysis ("CADLAS") program which incorporated the "Iowa Type Survivor Curves". These curves are frequently used by utilities for analyzing depreciation of property recorded on a mass basis. The curves analyze the life of mass property accounted for on the vintage basis. Vintage accounting is a system where plant is accounted for by year of installation and its life is tagged as such through retirement. Since vintage accounting is not required by the uniform system of accounts, this type of record was not maintained for the mass items. The study therefore used the technique of creating simulated plant records on a vintage basis. The CADLAS program is recognized by many governmental organizations, including RUS.

The CADLAS program incorporates the Simulated Plant Record ("SPR") method of analyzing data. Studies have shown that mass property kept on a vintage record basis generally fits one of 31 Iowa Type Survivor Curves. Through additional studies it has been shown that if plant is retired but it was not recorded on a vintage basis, it would still follow the pattern of one of these curves. The SPR method of analyzing the data tests the additions, retirements, and plant balances for each year to fit the data to the best curve for analysis.

The result of simulating the plant balances and the depreciation reserve, and allocating the net salvage is to be able to develop the average plant lives and calculate the plant balances, reserve balances, and annual depreciation accruals for distribution assets in service.

The most likely retirement patterns and average service lives were developed based on the SPR analysis. This information was than analyzed for appropriateness and a curve and service life was selected for each account.

The study of depreciation also utilizes the estimates of net salvage for the primary plant accounts. Net salvage is the result of combining salvage received for plant removed from service and the cost of removal. These records were not maintained on a primary account basis since it was not required by the uniform system of accounts. As part of this study, both the cost of removal and salvage were allocated to the primary plant accounts on a percentage basis. The percentages were based on a review of salvage and cost of removal accounts at Shelby Energy for a five (5) year period.

When utilizing the whole life method of accounting for depreciation, it is necessary to determine the adequacy of the depreciation reserve for each account. Shelby Energy does not maintain separate accumulated depreciation reserve accounts for each of its distribution plant accounts. The calculation of the net salvage is performed on an average of the original cost of units of property retired on a monthly basis. This method does not give consideration for the net salvage ratio being different that the ratio of original cost each month. Therefore, it is necessary to develop a calculated depreciation reserve for each individual account. This was done by utilizing the average service life developed above, along with the net salvage ratio (as noted above) and applying the rate to the historical additions and the simulated retirements to date to obtain the calculated depreciation reserve.

The depreciation expense and the depreciation reserve were calculated on a composite basis for each account historically used by Shelby Energy. For comparative purposes the depreciation expense was calculated for each year based on the proposed rates in this study, and the composite rate was calculated and compared to the current composite rate.

Starting in 2010 and through 2011, Shelby Energy changed out its existing meters with automated metering information ("AMI") devices. There was not enough activity, nor any retirements of AMI's, in Account 370, Meters to generate acceptable simulated plant study results. Therefore, it was estimated that Account 370, Meters would use a useful life of 15 years. This is consistent with other electric cooperatives in Kentucky that have recently installed AMI devices.

The following is a summary of the proposed composite depreciation rates and the RUS recommended maximum and minimum rates. Presently, Shelby Energy uses a rate of 3.0% for all distribution plant accounts.

		Proposed	Present	<u>R</u> U	<u>JS</u>
	Distribution Plant Account	<u>Rate</u>	Rate	<u>Low</u>	<u>High</u>
364	Poles Towers and Fixtures	3.9%	3.0%	3.0%	4.0%
365	O/H Conductor and Devices	2.9%	3.0%	2.3%	2.8%
366	Conduit	2.9%	3.0%	1.8%	2.3%
367	U/G Conductor	5.1%	3.0%	2.4%	2.9%
368	Transformers	2.3%	3.0%	2.6%	3.1%
369	Services	3.2%	3.0%	3.1%	3.6%
370	Meters	6.7%	3.0%	2.9%	3.4%
371	Installation on Consumer Premises	3.7%	3.0%	3.9%	4.4%
373	Street Lights	4.0%	3.0%	3.8%	4.3%

- 1. The "Proposed" rates are the rates determined from this depreciation study.
- 2. The "Current Rates" are those currently in effect. The rate is used for all distribution plant accounts
- 3. The "RUS Low and High" range are those included in RUS Bulletin 183-1, Depreciation Rates and Procedures. The ranges were developed by RUS in the 1960's as a result of the study of rural electric borrowers. As per the bulletin, rates can be selected from within the range of rates without prior RUS approval. The bulletin further provides for rates higher or lower than those in the range when supported by a depreciation study. However, the Kentucky Public Service Commission does not allow for changing rates without the support of a depreciation study.

The study findings are based upon many factors and assumptions which were discussed with Shelby Energy's personnel during my visit. Any changes in the assumptions could significantly impact the results of the study findings. In the future, as plant is added and retired, and methods and technology change, appropriate revisions to the study findings may be necessary. Shelby Energy should consider the effects of such changes on an ongoing basis.

Shelby Energy also considered the Whole Life Method of calculating the annual depreciation, with the Net Salvage Ratio as ordered by the Kentucky Public Service Commission in Case No. 2000-373, Adjustment of Rates of Jackson Energy Cooperative. This method of recognizing net salvage ratio is in essence the average of the last five (5) years salvage and removal costs that have been recognized in the accumulated depreciation account.

Based on the lives of the assets and the current reserve ratio to total distribution plant, Shelby Energy has decided to use these rates as a result of this study.

Shelby Energy Cooperative Whole Life Depreciation Rates as of December 31, 2013

		Delenes	Average Service <u>Life</u>	No Net Salvage		Net	With Net Salvage		<u>Existing</u>	
Account <u>Number</u>	<u>Description</u>	Balance <u>Dec 31, 2013</u>		<u>Accrual</u>	<u>Rate</u>	Salvage <u>Percent</u>	<u>Rate</u>	<u>Accrual</u>	<u>Rate</u>	<u>Accrual</u>
364	Poles, Towers & Fixtures	22,432,663	30.6	733,094	3.27%	0.60%	3.87%	868,579	2.98%	668,493
365	Overhead Conductors & Devices	21,238,623	42.5	499,732	2.35%	0.55%	2.91%	617,316	2.98%	632,911
366	Underground Conduit	307,519	38	8,093	2.63%	0.30%	2.93%	9,021	2.98%	9,164
367	Underground Conductors & Devices	4,558,116	21.5	212,005	4.65%	0.45%	5.10%	232,652	2.98%	135,832
368	Line Transformers	9,438,034	44.3	213,048	2.26%	0.00%	2.26%	213,048	2.98%	281,253
369	Service (Pole-to-House)	10,657,147	38.4	277,530	2.60%	0.60%	3.21%	341,895	2.98%	¹317,583
370	Meters	3,728,440	15	248,563	6.67%	0.00%	6.67%	248,563	2.98%	111,108
371	Installations on Customers' Premises	2,236,943	32	69,904	3.13%	0.60%	3.73%	83,415	2.98%	66,661
373	Street Lighting & Signal Systems	66,861	25	2,674	4.00%	0.00%	4.00%_	2,674	2.98%_	1,992
	Total .	74,664,346		2,264,643			· =	2,617,164	=	2,224,998
			•		(Composite rate		3.51%		2.98%

Section: 3

Shelby Energy Cooperative Calculation of Net Salvage Percent Distribution Plant

			Net	Net	Ratio	Net	Net
Account	·	Balance	Salvage	Salvage	to	Salvage	Salvage
<u>Number</u>	<u>Description</u>	Dec 31, 2013	<u>Ratio</u>	<u>Amount</u>	<u>Total</u>	Allocation	<u>Percent</u>
	•						
364	Poles, Towers & Fixtures	22,432,663	60%	13,459,598	38.43%	135,485	0.60%
365	Overhead Conductors & Devices	21,238,623	55%	11,681,243	33.36%	117,584	0.55%
366	Underground Conduit	307,519	30%	92,256	0.26%	929	0.30%
367	Underground Conductors & Devices	4,558,116	45%	2,051,152	5.86%	20,647	0.45%
368	Line Transformers	9,438,034	0%	0	0.00%	0	0.00%
369	Service (Pole-to-House)	10,657,147	60%	6,394,288	18.26%	64,365	0.60%
370	Meters	3,728,440	0%	0	0.00%	0	0.00%
371	Installations on Customers' Premises	2,236,943	60%	1,342,166	3.83%	13,510	0.60%
373 [~]	Street Lighting & Signal Systems	66,861	0%	0	0.00%	0	0.00%
	Total	74,664,346		35,020,702	=	352,520	
		<u> </u>					
		=	352,520				

Section: 3

Curve Number	Curve Type	Estimated Life	Squared Error	Index of Variation	Conformati on Index	Retirement Experience
21	R1	30,6	1.41E+12	24	41	100
12	LO	35.8	1.47E+12	25	40	93.63
10	S6	23.8	1.53E+12	25	40	100
22	R1.5	28.8	1.63E+12	26	38	100
13	L0.5	33.3	1.63E+12	26	38	97.16
9	S5	24.1	1.65E+12	26	38	100
1	S0	30.3	1.71E+12	26	38	100
20	L5	24.4	1.75E+12	27	37	100
27	R5	24.2	1.77E+12	27	37	100
2	S0.5	28.8	1.85E+12	28	35	100
14	L1	30.8	1.86E+12	28	35	99.42
8	S4	24.5	1.88E+12	28	35	100
23	R2	27.6	1.92E+12	28	35	100
15	L1.5	29.5	1.94E+12	28	35	99.85
19	L4	25	1.96E+12	28	35	100
18	L3	26.2	2.02E+12	29	34	100
17	L2.5	26.9	2.05E+12	29	34	100
16	L2	27.9	2.06E+12	29	34	100
3	S1	27.7	2.07E+12	29	34	100
24 /	R2.5	26.6	2.07E+12	29	34	100
26	R4	24.8	2.12E+12	30	33	100
7	S3	25.1	2.14E+12	30	33	100
4	S1.5	26.8	2.15E+12	30	33	100
6	S2.5	25.6	2.20E+12	30	33	100
25	R3	25.7	2.20E+12	30	33	100
5	S2	26	2.23E+12	30	33	100
11	SQ	25.9	9.09E+12	62	16	100
31	04	71.9	1.04E+12	21	47	68.92
30	O3	54.8	1.08E+12	21	47	74.79
29	O2	40.2	1.15E+12	22	45	87.8
28	01	36.3	1.21E+12	22	45	100

Curve Number	Curve Type	Estimated Life	Squared Error	Index of Variation	Conformati on Index	Retirement Experience
12	LO	42.5	5.92E+11	17	58	85.28
13	L0.5	38.9	6.03E+11	17	58	91.36
15	L1.5	34.1	6.24E+11	17	58	98.22
16	L2	32.2	6.20E+11	17	58	99.58
17	L2.5	31.1	6.15E+11	17	58	99.89
18	L3	30	6.13E+11	17	58	100
21	R1	36.2	5.84E+11	17	58	100
22	R1.5	34.1	6.18E+11	17	58	100
1	S0	35.2	6.44E+11	18	55	100
2	S0.5	33.3	6.62E+11	18	55	100
3	S1	31.9	6.83E+11	18	55	100
7	S3	28.9	6.87E+11	18	55	100
8	S4	28.2	6.83E+11	18	55	100
14	L1	36	6.29E+11	18	55	96.01
19	L4	28.6	6.57E+11	18	55	100
20	L5	28.2	6.89E+11	18	55	100
23	R2	32.1	6.74E+11	18	55	100
4	S1.5	31	7.02E+11	19	52	100
5	S2	30	7.05E+11	19	52	100
6	S2.5	29.4	7.01E+11	19	52	100
9	S5	28	7.53E+11	19	52	100
24	R2.5	30.8	7.34E+11	19	52	100
26	R4	28.6	7.67E+11	19	52	100
27	R5	28.1	7.53E+11	19	52	100
25	R3	29.6	7.88E+11	20	50	100
10	S6	27.9	8.62E+11	21	47	100
11	SQ	30.4	4.32E+12	47	21	100
30	O3	68	4.89E+11	15	66	66.55
31	04	90	4.89E+11	15	66	62.1
28	01	43.7	5.11E+11	16	62	82.87
29	02	49.3	5.03E+11	16	62	78.14

Curve Number	Curve Type	Estimated Life	Squared Error	Index of Variation	Conformati on Index	Retirement Experience
21	R1	112.5	1.06E+09	27	37	12.23
22	R1.5	86.7	1.12E+09	27	37	13.69
12	LO	134	1.27E+09	29	34	14.06
23	R2	66.1	1.28E+09	29	34	17.65
13	L0.5	104.1	1.31E+09	30	33	15.9
1	SO	86.5	1.46E+09	31	32	16.96
24	R2.5	54.9	1.45E+09	31	32	22.91
14	L1	80.2	1.51E+09	32	31	20.4
2	S0.5	70.9	1.57E+09	33	30	20.16
15	L1.5	67.2	1.65E+09	33	30	24.01
3	S1	58.7	1.86E+09	35	28	26.06
25	R3	46	1.80E+09	35	28	35.03
4	S1.5	51.9	1.96E+09	36	27	31.57
16	L2	55.9	1.93E+09	36	27	32.55
17	L2.5	50.2	2.04E+09	37	27	38.38
5	S2	46.4	2.22E+09	39	25	40.17
18	L3	44.6	2.28E+09	39	25	50.33
6	S2.5	43.1	2.30E+09	40	25	48.2
26	R4	38.5	2.33E+09	40	25	66.54
7	S3	39.9	2.48E+09	41	24	60.23
19	L4	38.3	2.58E+09	42	23	72.05
8	S4	35.7	2.70E+09	43	23	86.1
20	L5	35	2.76E+09	43	23	90.21
27	R5	34.5	2.77E+09	43	23	97.5
9	S5	33.7	2.83E+09	44	22	98.69
10	S6	32.9	2.94E+09	45	22	100
11	SQ	35.5	3.27E+09	47	21	100
28	01	192.7	1.00E+09	26	38	11.03
29	02	217.3	1.00E+09	26	38	10.99
30	O3	316.5	1.00E+09	26	38	11.02
31	04	432	9.99E+08	26	38	10.94

Curve	Curve	Estimated	Squared	Index of	Conformati	Retirement
Number	Type	Life	Error	Variation	on Index	Experience
8	S4 .	21.5	7.01E+10	31	32	100 [.]
99	S5	-21	7.02E+10	31	32	100
20	L5 ·	21.2	7.23E+10	31	32	100
26	R4	22.2	6.97E+10	31	32	100
27	R 5	21.2	6.86E+10	31	32	100
10	S 6	20.9	7.65E+10	32	31	100
19	L4	22.2	8.05E+10	33 .	30	100
7	S3	22.5	8.31E+10	34	29	100
28	O1	57.3	8.34E+10	34	29	39.73
29	02	64.6	8.34E+10	34 .	29	39.62
30	O3	94.1	8.29E+10	34	29	37.37
31	04	127.1	8.27E+10	34	29	36.42
6	S2.5	23.6	9.17E+10	35	28	100
21	R1	38.1	8.99E+10	35	28	62.04
25	R3	24.1	8.75E+10	35	28	100
18	L3	24.3	9.55E+10	36	27	98.86
22	R1.5	32.8 .	9.45E+10	36 .	27	81.14
24	R2.5	26.1	9.61E+10	36	27	99.83
5	S2	24.4	1.01E+11	37	27	99.98
12	L0	47.9	9.75E+10	37	27	52.36
13	L0.5	40.4	1.00E+11	37	27	62.23
17	L2.5	26	1.01E+11	37	27	95.59
23	R2	28.7	9.94E+10	37	27	96.32
1	S0	34.5	1.06E+11	38	26	71.49
4	S1.5	26.1	1.07E+11	38	26	98.79
11	SQ	22.5	1.05E+11	38	26	100
14	L1	34.4	1.07E+11	38	26	73.59
15	L1.5	30.7	1.07E+11	38	26	83.17
16	L2	27.7	1.07E+11	38	26	91.06
2	S0.5	30.9	1.08E+11	39	25	84.3
3	S 1	27.8	1.12E+11	39	25	94.95

Curve Number	Curve Type	Estimated Life	Squared Error	Index of Variation	Conformati on Index	Retirement Experience
12	LO	44.3	4.68E+11	28	35	84.63
21	R1	37	5.10E+11	29	34	100
13	L0.5	40.3	5.30E+11	30	33	91.03
22	* R1.5	34.6	5.43E+11	30	33	100
23	R2	32.8	5.88E+11	31	32	100
1	SO	36.3	5.95E+11	32	31	100
14	L1	37.5	6.17E+11	32	31	95.6
2	S0.5	34.5	6.42E+11	33	30	100
24	R2.5	31.2	6.29E+11	33	30	100
3	S1	32.8	6.97E+11	34	29	100
15	L1.5	35.3	6.68E+11	34	29	98.08
4	S1.5	31.8	7.17E+11	35	28	100
16	L2	33.5	7.44E+11	35	28	99.48
25	R3	30.2	7.08E+11	35	28	100
5	S2	30.9	7.58E+11	36	27	100
6	S2.5	30.1	7.84E+11	36	27	100
17	L2.5	32.2	7.69E+11	36	27	99.87
7	S3	29.5	8.28E+11	37	27	100
18	L3	30.9	8.08E+11	37	27	100
19	L4	29.5	8.55E+11	38	26	100
26	R4	29.2	8.75E+11	39	25	100
8	S4	28.8	9.21E+11	40	25	100
20	L5	28.8	9.37E+11	40	25	100
9	S5	28.3	1.01E+12	41	24	100
27	R5	28.4	1.01E+12	41	24	100
10	S6	28.2	1.08E+12	43	23	100
11	SQ	30.4	2.43E+12	65	15	100
30	O3	69.7	3.50E+11	24	41	66.63
31	04	92.3	3.41E+11	24	41	62.16
28	01	45.1	3.87E+11	25	40	82.62
29	02	50.3	3.80E+11	25	40	78.49

1 S0 38.4 2.81E+11 28 35 99.53 21 R1 41.2 1.99E+11 23 43 97.91 22 R1.5 36.3 2.04E+11 24 41 100 23 R2 32.2 2.29E+11 25 40 100 12 L0 51.6 2.46E+11 27 37 100 12 L0 51.6 2.46E+11 27 37 100 10 S6 24 2.92E+11 27 37 100 10 S6 24 2.92E+11 28 35 100 2 S0.5 35 2.95E+11 29 34 100 14 L1 38.5 3.07E+11 29 34 100 3 S1 31.8 3.32E+11 30 33 100 3 S1 31.8 3.32E+11 30 33 100 4	Curve	Curve	Estimated	Squared	Index of	Conformati	Retirement
21 R1 41.2 1.99E+11 23 43 97.91 22 R1.5 36.3 2.04E+11 24 41 100 23 R2 32.2 2.29E+11 25 40 100 12 L0 51.6 2.46E+11 26 38 76.31 13 L0.5 44.4 2.63E+11 27 37 86.4 24 R2.5 29.8 2.59E+11 27 37 100 10 S6 24 2.92E+11 28 35 100 2 S0.5 35 2.95E+11 29 34 100 14 L1 38.5 3.07E+11 29 34 100 3 S1 31.8 3.32E+11 30 33 100 9 S5 24.3 3.15E+11 30 33 100 15 L1.5 35 3.20E+11 30 33 100 4	Number	Туре	Life	Error	Variation	on Index	Experience
22 R1.5 36.3 2.04E+11 24 41 100 23 R2 32.2 2.29E+11 25 40 100 12 L0 51.6 2.46E+11 26 38 76.31 13 L0.5 44.4 2.63E+11 27 37 86.4 24 R2.5 29.8 2.59E+11 27 37 100 10 S6 24 2.92E+11 28 35 100 2 S0.5 35 2.95E+11 29 34 100 14 L1 38.5 3.07E+11 29 34 100 3 S1 31.8 3.32E+11 30 33 100 9 S5 24.3 3.15E+11 30 33 100 15 L1.5 35 3.20E+11 30 33 100 4 S1.5 30.1 3.42E+11 31 32 100 4<	, , , , , , , , , , , , , , , , , , ,						
23 R2 32.2 2.29E+11 25 40 100 12 L0 51.6 2.46E+11 26 38 76.31 13 L0.5 44.4 2.63E+11 27 37 86.4 24 R2.5 29.8 2.59E+11 27 37 100 10 S6 24 2.92E+11 28 35 100 2 S0.5 35 2.95E+11 29 34 100 14 L1 38.5 3.07E+11 29 34 100 3 S1 31.8 3.32E+11 30 33 100 3 S1 31.8 3.32E+11 30 33 100 9 S5 24.3 3.15E+11 30 33 100 15 L1.5 35 3.20E+11 30 33 100 4 S1.5 30.1 3.42E+11 31 32 100 8 <td></td> <td></td> <td></td> <td></td> <td></td> <td><u> </u></td> <td></td>						<u> </u>	
12 LO. 51.6 2.46E+11 26 38 76.31 13 LO.5 44.4 2.63E+11 27 37 86.4 24 R2.5 29.8 2.59E+11 27 37 100 10 S6 24 2.92E+11 28 35 100 2 S0.5 35 2.95E+11 29 34 100 14 L1 38.5 3.07E+11 29 34 100 25 R3 28 3.13E+11 29 34 100 3 S1 31.8 3.32E+11 30 33 100 9 S5 24.3 3.15E+11 30 33 100 15 L1.5 35 3.20E+11 30 33 100 15 L1.5 35 3.20E+11 30 33 100 4 S1.5 30.1 3.42E+11 31 32 100 8 <td></td> <td>i i</td> <td></td> <td></td> <td></td> <td></td> <td></td>		i i					
13 L0.5 44.4 2.63E+11 27 37 86.4 24 R2.5 29.8 2.59E+11 27 37 100 10 S6 24 2.92E+11 28 35 100 2 S0.5 35 2.95E+11 29 34 100 14 L1 38.5 3.07E+11 29 34 100 3 S1 31.8 3.32E+11 29 34 100 3 S1 31.8 3.32E+11 30 33 100 9 S5 24.3 3.15E+11 30 33 100 15 L1.5 35 3.20E+11 30 33 100 15 L1.5 35 3.20E+11 30 33 100 4 \$1.5 30.1 3.42E+11 31 32 100 8 \$4 24.9 3.53E+11 31 32 100 8					The second secon		
24 R2.5 29.8 2.59E+11 27 37 100 10 S6 24 2.92E+11 28 35 100 2 S0.5 35 2.95E+11 29 34 100 14 L1 38.5 3.07E+11 29 34 94.64 25 R3 28 3.13E+11 29 34 100 3 S1 31.8 3.32E+11 30 33 100 9 S5 24.3 3.15E+11 30 33 100 15 L1.5 35 3.20E+11 30 33 100 15 L1.5 35 3.20E+11 30 33 100 4 S1.5 30.1 3.42E+11 31 32 100 8 S4 24.9 3.53E+11 31 32 100 8 S4 24.9 3.57E+11 31 32 99.78 20 L5 24.7 3.36E+11 31 32 100 5 <t< td=""><td>12</td><td>L0.</td><td>51.6</td><td>2.46E+11</td><td>26</td><td>38</td><td>¹76.31</td></t<>	12	L0.	51.6	2.46E+11	26	38	¹ 76.31
10 S6 24 2.92E+11 28 35 100 2 S0.5 35 2.95E+11 29 34 100 14 L1 38.5 3.07E+11 29 34 94.64 25 R3 28 3.13E+11 29 34 100 3 S1 31.8 3.32E+11 30 33 100 9 S5 24.3 3.15E+11 30 33 100 15 L1.5 35 3.20E+11 30 33 100 15 L1.5 35 3.20E+11 30 33 100 4 S1.5 30.1 3.42E+11 31 32 100 4 S1.5 30.1 3.42E+11 31 32 100 8 S4 24.9 3.53E+11 31 32 100 16 L2 32 3.57E+11 31 32 99.78 20 L5 24.7 3.36E+11 31 32 100 5	13	L0.5	44.4	2.63E+11	27	37	86.4
2 S0.5 35 2.95E+11 29 34 100 14 L1 38.5 3.07E+11 29 34 94.64 25 R3 28 3.13E+11 29 34 100 3 S1 31.8 3.32E+11 30 33 100 9 S5 24.3 3.15E+11 30 33 100 15 L1.5 35 3.20E+11 30 33 100 15 L1.5 35 3.20E+11 30 33 100 4 S1.5 30.1 3.42E+11 30 33 100 4 S1.5 30.1 3.42E+11 31 32 100 8 S4 24.9 3.53E+11 31 32 100 8 S4 24.9 3.53E+11 31 32 99.78 20 L5 24.7 3.36E+11 31 32 100 5 S2 28.2 3.70E+11 32 31 100 7 <t< td=""><td>24</td><td>R2.5</td><td>29.8</td><td>2.59E+11</td><td>27</td><td>37</td><td>100</td></t<>	24	R2.5	29.8	2.59E+11	27	37	100
14 L1 38.5 3.07E+11 29 34 94.64 25 R3 28 3.13E+11 29 34 100 3 S1 31.8 3.32E+11 30 33 100 9 S5 24.3 3.15E+11 30 33 100 15 L1.5 35 3.20E+11 30 33 100 15 L1.5 35 3.20E+11 30 33 100 4 S1.5 30.1 3.42E+11 31 32 100 4 S1.5 30.1 3.42E+11 31 32 100 8 S4 24.9 3.53E+11 31 32 100 16 L2 32 3.57E+11 31 32 99.78 20 L5 24.7 3.36E+11 31 32 100 5 S2 28.2 3.70E+11 32 31 100 6 S2.5 27.4 3.72E+11 32 31 100 7 <	10	S6	24	2.92E+11	28	35	100
25 R3 28 3.13E+11 29 34 100 3 S1 31.8 3.32E+11 30 33 100 9 S5 24.3 3.15E+11 30 33 100 15 L1.5 35 3.20E+11 30 33 100 4 S1.5 30.1 3.42E+11 31 32 100 4 S1.5 30.1 3.42E+11 31 32 100 8 S4 24.9 3.53E+11 31 32 100 16 L2 32 3.57E+11 31 32 99.78 20 L5 24.7 3.36E+11 31 32 100 5 S2 28.2 3.70E+11 32 31 100 6 S2.5 27.4 3.72E+11 32 31 100 7 S3 26.5 3.80E+11 32 31 100 17 L2.5 30.1 3.60E+11 32 31 100 19 <	2	S0.5	35	2.95E+11	29	34	100
3 S1 31.8 3.32E+11 30 33 100 9 S5 24.3 3.15E+11 30 33 100 15 L1.5 35 3.20E+11 30 33 98.22 27 R5 24.6 3.32E+11 30 33 100 4 S1.5 30.1 3.42E+11 31 32 100 8 S4 24.9 3.53E+11 31 32 100 16 L2 32 3.57E+11 31 32 99.78 20 L5 24.7 3.36E+11 31 32 100 5 S2 28.2 3.70E+11 32 31 100 6 S2.5 27.4 3.72E+11 32 31 100 7 S3 26.5 3.80E+11 32 31 100 17 L2.5 30.1 3.60E+11 32 31 100 19 L4 25.9 3.64E+11 32 31 100 19	14	L1	38.5	3.07E+11	29	34	94.64
9 S5 24.3 3.15E+11 30 33 100 15 L1.5 35 3.20E+11 30 33 98.22 27 R5 24.6 3.32E+11 30 33 100 4 S1.5 30.1 3.42E+11 31 32 100 8 S4 24.9 3.53E+11 31 32 100 16 L2 32 3.57E+11 31 32 99.78 20 L5 24.7 3.36E+11 31 32 100 5 S2 28.2 3.70E+11 32 31 100 6 S2.5 27.4 3.72E+11 32 31 100 7 S3 26.5 3.80E+11 32 31 100 17 L2.5 30.1 3.60E+11 32 31 100 17 L2.5 30.1 3.60E+11 32 31 99.98 18 L3 28.3 3.71E+11 32 31 100 19 L4 25.9 3.64E+11 32 31 100 26 R4 25.8 3.59E+11 32 31 100 27 28 01 59 1.83E+11 50 20 100 28 01 59 1.83E+11 22 45 63.18 29 02 65.8 1.83E+11 22 45 63.18 30 03 94.9 1.81E+11 22 45 54.99	25	R3	28	3.13E+11	29	34	100
15 L1.5 35 3.20E+11 30 33 98.22 27 R5 24.6 3.32E+11 30 33 100 4 S1.5 30.1 3.42E+11 31 32 100 8 S4 24.9 3.53E+11 31 32 100 16 L2 32 3.57E+11 31 32 99.78 20 L5 24.7 3.36E+11 31 32 100 5 S2 28.2 3.70E+11 32 31 100 6 S2.5 27.4 3.72E+11 32 31 100 7 S3 26.5 3.80E+11 32 31 100 17 L2.5 30.1 3.60E+11 32 31 100 17 L2.5 30.1 3.60E+11 32 31 100 19 L4 25.9 3.64E+11 32 31 100 19 L4 25.9 3.64E+11 32 31 100 26	· 3	S 1	31.8	3.32E+11	30	33	100
27 R5 24.6 3.32E+11 30 33 100 4 S1.5 30.1 3.42E+11 31 32 100 8 S4 24.9 3.53E+11 31 32 100 16 L2 32 3.57E+11 31 32 99.78 20 L5 24.7 3.36E+11 31 32 100 5 S2 28.2 3.70E+11 32 31 100 6 S2.5 27.4 3.72E+11 32 31 100 7 S3 26.5 3.80E+11 32 31 100 17 L2.5 30.1 3.60E+11 32 31 100 17 L2.5 30.1 3.60E+11 32 31 100 19 L4 25.9 3.64E+11 32 31 100 19 L4 25.9 3.64E+11 32 31 100 26 R4 25.8 3.59E+11 32 31 100 28	9	S5	24.3	3.15E+11	30	33	100
4 \$1.5 \$30.1 \$3.42E+11 \$31 \$32 \$100 8 \$4 \$24.9 \$3.53E+11 \$31 \$32 \$100 16 \$L2 \$32 \$3.57E+11 \$31 \$32 \$99.78 20 \$L5 \$24.7 \$3.36E+11 \$31 \$32 \$100 5 \$82 \$28.2 \$3.70E+11 \$32 \$31 \$100 6 \$82.5 \$27.4 \$3.72E+11 \$32 \$31 \$100 7 \$83 \$26.5 \$3.80E+11 \$32 \$31 \$100 17 \$L2.5 \$30.1 \$3.60E+11 \$32 \$31 \$100 17 \$L2.5 \$30.1 \$3.60E+11 \$32 \$31 \$100 17 \$L2.5 \$30.1 \$3.60E+11 \$32 \$31 \$100 19 \$L4 \$25.9 \$3.64E+11 \$32 \$31 \$100 26 \$R4 \$25.8 \$3.59E+11 \$32 \$31 \$100 28 \$O1 \$59 \$1.83E+11 \$22	15	L1.5	35	3.20E+11	30	33	98.22
8 S4 24.9 3.53E+11 31 32 100 16 L2 32 3.57E+11 31 32 99.78 20 L5 24.7 3.36E+11 31 32 100 5 S2 28.2 3.70E+11 32 31 100 6 S2.5 27.4 3.72E+11 32 31 100 7 S3 26.5 3.80E+11 32 31 100 17 L2.5 30.1 3.60E+11 32 31 100 17 L2.5 30.1 3.60E+11 32 31 100 19 L4 25.9 3.64E+11 32 31 100 19 L4 25.9 3.64E+11 32 31 100 26 R4 25.8 3.59E+11 32 31 100 11 SQ 26.1 8.97E+11 50 20 100 28 O1 59 1.83E+11 22 45 63.18 30	27	R5	24.6	3.32E+11	30	33	100
16 L2 32 3.57E+11 31 32 99.78 20 L5 24.7 3.36E+11 31 32 100 5 S2 28.2 3.70E+11 32 31 100 6 S2.5 27.4 3.72E+11 32 31 100 7 S3 26.5 3.80E+11 32 31 100 17 L2.5 30.1 3.60E+11 32 31 99.98 18 L3 28.3 3.71E+11 32 31 100 19 L4 25.9 3.64E+11 32 31 100 26 R4 25.8 3.59E+11 32 31 100 26 R4 25.8 3.59E+11 32 31 100 11 SQ 26.1 8.97E+11 50 20 100 28 O1 59 1.83E+11 22 45 63.18 30 O3 94.9 1.81E+11 22 45 63.18	4	S1.5	30.1	3.42E+11	31	32	100
20 L5 24.7 3.36E+11 31 32 100 5 S2 28.2 3.70E+11 32 31 100 6 S2.5 27.4 3.72E+11 32 31 100 7 S3 26.5 3.80E+11 32 31 100 17 L2.5 30.1 3.60E+11 32 31 99.98 18 L3 28.3 3.71E+11 32 31 100 19 L4 25.9 3.64E+11 32 31 100 26 R4 25.8 3.59E+11 32 31 100 26 R4 25.8 3.59E+11 32 31 100 11 SQ 26.1 8.97E+11 50 20 100 28 O1 59 1.83E+11 22 45 63.17 29 O2 65.8 1.83E+11 22 45 63.18 30 O3 94.9 1.81E+11 22 45 54.99	8	S4 ·	24.9	3.53E+11	31	32	100
5 S2 28.2 3.70E+11 32 31 100 6 S2.5 27.4 3.72E+11 32 31 100 7 S3 26.5 3.80E+11 32 31 100 17 L2.5 30.1 3.60E+11 32 31 99.98 18 L3 28.3 3.71E+11 32 31 100 19 L4 25.9 3.64E+11 32 31 100 26 R4 25.8 3.59E+11 32 31 100 26 R4 25.8 3.59E+11 32 31 100 11 SQ 26.1 8.97E+11 50 20 100 28 O1 59 1.83E+11 22 45 63.17 29 O2 65.8 1.83E+11 22 45 63.18 30 O3 94.9 1.81E+11 22 45 54.99	16	L2	32	3.57E+11	31	32	99.78
6 S2.5 27.4 3.72E+11 32 31 100 7 S3 26.5 3.80E+11 32 31 100 17 L2.5 30.1 3.60E+11 32 31 99.98 18 L3 28.3 3.71E+11 32 31 100 19 L4 25.9 3.64E+11 32 31 100 26 R4 25.8 3.59E+11 32 31 100 27 SQ 26.1 8.97E+11 50 20 100 28 O1 59 1.83E+11 22 45 63.17 29 O2 65.8 1.83E+11 22 45 63.18 30 O3 94.9 1.81E+11 22 45 54.99	20	L5	24.7	3.36E+11	31	32	100
7 S3 26.5 3.80E+11 32 31 100 17 L2.5 30.1 3.60E+11 32 31 99.98 18 L3 28.3 3.71E+11 32 31 100 19 L4 25.9 3.64E+11 32 31 100 26 R4 25.8 3.59E+11 32 31 100 11 SQ 26.1 8.97E+11 50 20 100 28 O1 59 1.83E+11 22 45 63.17 29 O2 65.8 1.83E+11 22 45 63.18 30 O3 94.9 1.81E+11 22 45 54.99	5	S2	28.2	3.70E+11	32	31	100
7 S3 26.5 3.80E+11 32 31 100 17 L2.5 30.1 3.60E+11 32 31 99.98 18 L3 28.3 3.71E+11 32 31 100 19 L4 25.9 3.64E+11 32 31 100 26 R4 25.8 3.59E+11 32 31 100 11 SQ 26.1 8.97E+11 50 20 100 28 O1 59 1.83E+11 22 45 63.17 29 O2 65.8 1.83E+11 22 45 63.18 30 O3 94.9 1.81E+11 22 45 54.99	6	S2.5	27.4	3.72E+11	32	31	100
18 L3 28.3 3.71E+11 32 31 100 19 L4 25.9 3.64E+11 32 31 100 26 R4 25.8 3.59E+11 32 31 100 11 SQ 26.1 8.97E+11 50 20 100 28 O1 59 1.83E+11 22 45 63.17 29 O2 65.8 1.83E+11 22 45 63.18 30 O3 94.9 1.81E+11 22 45 54.99		S 3	26.5		32	31	100
19 L4 25.9 3.64E+11 32 31 100 26 R4 25.8 3.59E+11 32 31 100 11 SQ 26.1 8.97E+11 50 20 100 28 O1 59 1.83E+11 22 45 63.17 29 O2 65.8 1.83E+11 22 45 63.18 30 O3 94.9 1.81E+11 22 45 54.99	17	L2.5	30.1	3.60E+11	32	31	99.98
19 L4 25.9 3.64E+11 32 31 100 26 R4 25.8 3.59E+11 32 31 100 11 SQ 26.1 8.97E+11 50 20 100 28 O1 59 1.83E+11 22 45 63.17 29 O2 65.8 1.83E+11 22 45 63.18 30 O3 94.9 1.81E+11 22 45 54.99	18	L3	28.3	3,71E+11	32	31	100
11 SQ 26.1 8.97E+11 50 20 100 28 O1 59 1.83E+11 22 45 63.17 29 O2 65.8 1.83E+11 22 45 63.18 30 O3 94.9 1.81E+11 22 45 54.99	19	L4	25.9	3.64E+11	32	31	100
11 SQ 26.1 8.97E+11 50 20 100 28 O1 59 1.83E+11 22 45 63.17 29 O2 65.8 1.83E+11 22 45 63.18 30 O3 94.9 1.81E+11 22 45 54.99	26	R4	25.8	3.59E+11	32	31	100
28 O1 59 1.83E+11 22 45 63.17 29 O2 65.8 1.83E+11 22 45 63.18 30 O3 94.9 1.81E+11 22 45 54.99				8.97E+11	50	20	100
29 O2 65.8 1.83E+11 22 45 63.18 30 O3 94.9 1.81E+11 22 45 54.99							63.17
30 O3 94.9 1.81E+11 22 45 54.99							
O1 OT 12010 1101E 111 22 TO 01100	31	04	128.3	1.81E+11	22	45	51.96

Curve	Curve	Estimated Life	Squared Error	Index of	Conformati	Retirement Experience
Number 21	Type R1	28.7	8.57E+11	Variation _ 189	on Index 5	100
22	R1.5	27.5	8.67E+11	190	5	100
23	R2	26.7	8.82E+11	191	5	100
24	R2.5	26.3	8.88E+11	192	5	100
25	R3	26	8.99E+11	193	5	100
26	R4	25.6	9.03E+11	194	5	100
8	S4	25.6	9:18E+11	195	5	100
9	S5	25.8	9.17E+11	195	5	100
10	S6	25.9	9.19E+11	195	5	100
12	·LO	32.9	9.11E#11		5 .	96.11
27	R5	25.8	9.10E+11	195	5 5	100
6	S2.5	25.8	9.28E+11	196	5	100
7	S3	25.8	9.24E+11	196	5	100
13	L0.5	31.1	9.29E+11		5	98.37
20	L5	25.7	9.25E+11	196	5	100
5	S2	26.2	9.35E+11	197	5	100
19	L4	25.8	9.33E+11	197	5	100
1	S0	28.6	9.41E+11	198	5	100
2	S0.5	27.7	9.44E+11	198	5	100
4	S1.5	26.5	9.42E+11	198	5	100
3	S1	26.8	9.51E+11	199	5	100
14	L1	29.5	9.54E+11	199	· 5	99.72
18	L3	26.5	9.56E+11	199	5	100
15	L1.5	28.4	9.60E+11	200	5	99.93
17	L2.5	27.1	9.62E+11	200	5	100
11	SQ	28.2	9.72E+11	201	4	100
16	L2	27.7	9.70E+11	201	4	100
30	O3	48	8.19E+11	184	5	78.83
31	04	62.3	8.16E+11	184	5	72.35
28	01	32.8	8.22E+11	185	5	100
29	02	36.2	8.24E+11	185	5	90.9

Curve Number	Curve Type	Estimated Life	Squared Error	Index of Variation	Conformati on Index	Retirement Experience
12	LO	32	1.22E+11	72	13	86.17
13	L0.5	30.2	1.41E+11	77	12	90.75
14	L1	28.6	1.61E+11	83	12	94.78
1	S0	28	1.73E+11	86	11	99.95
21	R1	28.3	1.82E+11	88	11	99.9
15	L1.5	27.6	1.84E+11	89	11	97.05
2	S0.5	27.2	1.99E+11	92	10	100
16	L2	26.6	2.08E+11	94	10	98.72
22	R1.5	27.5	2.15E+11	96	10	100
3	S1	26.6	2.25E+11	98	10	100
17	L2.5	26.2	2.33E+11	100	10	99.45
4	S1.5	26	2.48E+11	103	9	100
23	R2	26.6	2.47E+11	103	9	100
18	L3	25.4	2.59E+11	105	9	99.97
5	S2	25.4	2.71E+11	107	9	100
24	R2.5	25.9	2.74E+11	108	9	100
6	S2.5	25.1	2.90E+11	111	9	100
25	R3	25.4	2.99E+11	113	8	100
7	S3	24.8	3.08E+11	115	8	100
19	L4	24.6	3.14E+11	116	8	100
26	R4	24.5	3.33E+11	119	8	100
8	S4	24.4	3.44E+11	121	8	100
20	L5	24.2	3.49E+11	122	8	100
27	R5	24.1	3.62E+11	124	8	100
9	S5	24	3.68E+11	125	8	100
10	S6	23.9	3.82E+11	128	7	100
11	SQ	26	4.63E+11	141	7	100
31	04	60.1	7.86E+10	58	17	65.93
30	O3	46.8	8.68E+10	61	16	70.32
29	02	35.3	1.09E+11	68	14	81.36
28	01	31.6	1.12E+11	69	14	87.71

Curve Number	Curve Type	Estimated Life	Squared Error	Index of Variation	Conformati on Index	Retirement Experience
12	LO	10.4	2.48E+09	325	3	100
13	L0.5	10.1	2.62E+09	334	2	100
21	R1	9.6	2.66E+09	336	2	100
1	S0	9.6	2.72E+09	340	2	100
14	L1	9.8	2.77E+09	343	2	100
22	R1.5	9.5	2.84E+09	347	2	100
2	S0.5	9.5	2.87E+09	349	2	100
15	L1.5	9.6	2.92E+09	352	2	100
3	S1	9.4	3.03E+09	359	2	100
23	R2	9.5	3.03E+09	359	2	100
16	L2	9.4	3.08E+09	362	2	100
4	S1.5	9.3	3.17E+09	367	2	100
17	L2.5	9.3	3.20E+09	369	2	100
24	R2.5	9.3	3.20E+09	369	2	100
5	S2	9.2	3.31E+09	375		100
18	L3	9.2	3.34E+09	377	2 2	100
25	R3	9.2	3.38E+09	379	2	100
6	S2.5	9.1	3.42E+09	381	2	100
7	S3	9.1	3.53E+09	387	2	100
19	L4	9	3.60E+09	391	2	100
26	R4	9.1	3.63E+09	393	2	100
8	S4	8.9	3.74E+09	399	2	100
20	L5	8.9	3.79E+09	401	2	100
27	R5	8.9	3.85E+09	405	2	100
9	S5	8.9	3.89E+09	407	2	100
10	S6	8.9	4.02E+09	413	2	100
11	SQ	9.6	4.50E+09	437	2	100
31	04	16.8	2.09E+09	298	3	94.84
30	O3	13.7	2.16E+09	303	3	100
29	02	11.2	2.32E+09	314	3	100
28	01	10	2.36E+09	317	3	100

SIMULATED PLANT RECORD ANALYSIS SIMULATED BALANCE METHOD

Shelby Energy Cooperative

August 2, 2014

CARRIERS -030 Shelby Energy Cooperative 364 Poles, Towers & Fixtures ACCOUNT -

- ACCOUNT CONTROL INFORMATION -

EARLIEST ADDITION = 1939 LATEST ADDITION = 2013 EARLIEST BALANCE = 1944 LATEST BALANCE = 2013 EARLIEST RETIREMENT = 1944 LATEST RETIREMENT = 2013

INPUT = ADD & RET

SIMULATED PLANT RECORD ANALYSIS SIMULATED BALANCE METHOD

Shelby Energy Cooperative August 2, 2014

CARRIERS - 030 Shelby Energy Cooperative ACCOUNT - 364 Poles, Towers & Fixtures

ANALY	SIS BAND =	1944 Т.	HRU 2013		INCREMENT	r = 1	
DISP	MEA	N	SSD		IV	REI	
SO		.3 YRS.	0.1708E	+13	26	100.00	
	ATED BALANC		,		— 		
YEAR ,	BALANCES	YEAR	BALANCES	YEAR	BALANCES YE	EAR BA	LANCES
2013	21917048.	1995	8743236.		2622917.	1959	776698.
2012	21547029.	1994	7796278.	1976	2420895.	1958	743959.
2011	20347255.	1993	7318135.	1975	2198819.	1957	709157.
2010	19099659.	1992	6849084.	1974	2054807.	1956	683746.
2009	18632171.	1991	6382873.	1973	1891422.	1955	659109.
2008	18158891.	1990	5806502.	1972	1736609.	1954	634663.
2007	17599770.	1989	5355818.	1971	1635039.	1953	603638.
2006	16893872.	1988	5130409.	1970	1485463.	1952	565996.
2005	16167183.	1987	4876508.	1969	1386735.	1951	533581.
2004	15351317.	1986	4623953.	1968	1193129.	1950	509596.
2003	14663544.	1985	4417596.	1967	1056710.	1949	484167.
2002	13816498.	1984	4110274.	1966	1031139.	1948	241991.
2001	12861838.	1983	3905189.	1965	991374.	1947	177650.
2000	12237200.	1982	3744266.	1964	969061.	1946	176424.
1999	11641870.	1981	3541069.	1963	931101.	1945	157996.
1998	11138993.	1980	3332762.	1962	894407.	1944	154511.
1997	10417016.	1979	2968535.	1961	849188.	. 0	0.
1996	9460055.	1978	2796693.	1960	810552.	0	0.
DISP	. MEA	N	SSD		IV	REI	
S1	27	.7 YRS.	0.2071E	+13	29	100.00	
SIMUL	ATED BALANC						
YEAR	BALANCES	YEAR	BALANCES	YEAR			LANCES
2013	21832691.	1995	8746511.		2619056.	1959	799224.
2012	21489753.	1994	7798691.		2418055.	1958	765591.
2011	20314274.	1993	7319985.		2197370.	1957	729588.
2010	19087886.	1992	6850576.		2055008.	1956	702704.
2009	18637209.	1991	6384320.		1893520.	1955	676361.
2008	18176077.	1990	5808245.		1740815.	1954	650046.
2007	17625036.	1989	5357828.		1641495.	1953	617072.
2006	16924012.	1988	5132270.		1494333.	1952	577482.
2005	16199645.	1987	4877859.		1398133.	1951	543189.
2004	15384051.	1986	4624528.		1207164.	1950	517485.
2003	14694873.	1985	4417208.	- -	1073262.	1949	490656.
2002	13845388.	1984	4108908.		1049833.	1948	247578.
2001	12887584.	1983	3902767.		1011788.	1947	182511.
2000	12258950.	1982	3740761.		990771.	1946	180542.
1999	11658967.	1981	3536678.		953707.	1945 1944	161358.
1998 1997	11151237.	1980 1979	3327869. 2963686.		917534.	1944	157114.
1997	10425086. 9465188.	1979	2963686. 2792193.		872474. 833633.	0	0. 0.
エカスロ	SADDIDO.	Τ3/Ω	2/92193.	TAOO	033033.	U	υ.

DISP	MEAN		SSD		IV	REI	
S2	26	.0 YRS.	0.2231E	+13	30	100.	00
SIMUL	ATED BALANC						
YEAR	BALANCES	YEAR	BALANCES	YEAR	BALANCES	YEAR	BALANCES
2013	21762751.	1995	8756139.		2596929		817448.
2012	21436509.	1994	7810265.		2398118		782504.
2011	20273866.	1993	7332559.		2180300		744980.
2010	19056769.	1992	6863146.		2041349		716453.
2009	18612445.	1991	6395855.		1883687	-	688435.
2008	18155453.	1990	5817726.		1735072		660482.
2007	17607053.	1989	5364328.		1639945		625974.
2006	16907756.	1988	5135069.		1496925		584994.
2005	16184657.	1987	4876489.		1404649		549477.
2004	15370271.	1986	4618787.		1217237		522718.
2003	14682498.	1985	4407146.		1086400		494979.
2002	13834745.	1984	4094799.		1065484		251083.
2001	12879058.	1983	3885100.	1965	1029388		185246.
2000	12252938.	1982	3720214.	1964	1009748		182572.
1999	11655911.	1981	3514058.		973511		162772.
1998	11151480.	1980	3304058.	1962	937630		158019.
1997	10428759.	1979	2939573.		892367		0.
1996	9472100.	1978	2768649.		852879		0.
DISP			SSD		IV	REI	
s3	25	.1 YRS.	SSD 0.2137E	+13	IV 30	REI 100.	00
S3 SIMUL		.1 YRS.		+13	— ·		00
S3 SIMUL YEAR	25 ATED BALANC BALANCES	.1 YRS. ES YEAR	0.2137E	YEAR	30 BALANCES	100.0	BALANCES
S3 SIMUL YEAR 2013	25 ATED BALANC BALANCES 21781599.	.1 YRS. ES YEAR 1995	0.2137E BALANCES 8780869.	YEAR 1977	30 BALANCES 2572369	100.0 YEAR 1	BALANCES 830801.
S3 SIMUL YEAR 2013 2012	25 ATED BALANC BALANCES 21781599. 21457474.	.1 YRS. ES YEAR 1995 1994	0.2137E BALANCES 8780869. 7839111.	YEAR 1977 1976	30 BALANCES 2572369 2376040	100.0 YEAR 1 . 1959 . 1958	BALANCES 830801. 794588.
S3 SIMUL YEAR 2013 2012 2011	25 ATED BALANC BALANCES 21781599. 21457474. 20292975.	.1 YRS. ES YEAR 1995 1994 1993	0.2137E BALANCES 8780869. 7839111. 7363658.	YEAR 1977 1976 1975	30 BALANCES 2572369 2376040 2162158	100.0 YEAR 1 . 1959 . 1958 . 1957	BALANCES 830801. 794588. 755752.
S3 SIMUL YEAR 2013 2012 2011 2010	25 ATED BALANCES BALANCES 21781599. 21457474. 20292975. 19070293.	.1 YRS. ES YEAR 1995 1994 1993 1992	0.2137E BALANCES 8780869. 7839111. 7363658. 6894996.	YEAR 1977 1976 1975 1974	30 BALANCES 2572369 2376040 2162158 2026762	100.6 YEAR 1 . 1959 . 1958 . 1957 . 1956	BALANCES 830801. 794588. 755752. 725916.
S3 SIMUL YEAR 2013 2012 2011 2010 2009	25 ATED BALANC BALANCES 21781599. 21457474. 20292975. 19070293. 18618574.	.1 YRS. ES YEAR 1995 1994 1993 1992	0.2137E BALANCES 8780869. 7839111. 7363658. 6894996. 6426562.	YEAR 1977 1976 1975 1974 1973	30 BALANCES 2572369 2376040 2162158 2026762 1873360	100.6 YEAR 1959 . 1958 . 1957 . 1956 . 1955	BALANCES 830801. 794588. 755752. 725916. 696622.
S3 SIMUL YEAR 2013 2012 2011 2010 2009 2008	25 ATED BALANCES 21781599. 21457474. 20292975. 19070293. 18618574. 18153632.	.1 YRS. ES YEAR 1995 1994 1993 1992 1991	0.2137E BALANCES 8780869. 7839111. 7363658. 6894996. 6426562. 5845691.	YEAR 1977 1976 1975 1974 1973 1972	30 BALANCES 2572369 2376040 2162158 2026762 1873360 1729366	100.4 YEAR 1959 . 1958 . 1957 . 1956 . 1955	830801. 794588. 755752. 725916. 696622. 667447.
S3 SIMUL YEAR 2013 2012 2011 2010 2009 2008 2007	25 ATED BALANCES 21781599. 21457474. 20292975. 19070293. 18618574. 18153632. 17597454.	.1 YRS. ES YEAR 1995 1994 1993 1992 1991 1990	0.2137E BALANCES 8780869. 7839111. 7363658. 6894996. 6426562. 5845691. 5388045.	YEAR 1977 1976 1975 1974 1973 1972	30 BALANCES 2572369 2376040 2162158 2026762 1873360 1729366 1638697	100.4 YEAR 1959 1958 1957 1956 1955 1954	830801. 794588. 755752. 725916. 696622. 667447. 631783.
S3 SIMUL YEAR 2013 2012 2011 2010 2009 2008 2007 2006	25 ATED BALANCES 21781599. 21457474. 20292975. 19070293. 18618574. 18153632. 17597454. 16891937.	.1 YRS. ES YEAR 1995 1994 1993 1992 1991 1990 1989 1988	0.2137E BALANCES 8780869. 7839111. 7363658. 6894996. 6426562. 5845691. 5388045. 5153399.	YEAR 1977 1976 1975 1974 1973 1972 1971	30 BALANCES 2572369 2376040 2162158 2026762 1873360 1729366 1638697 1499886	100.4 YEAR 1959 1958 1957 1956 1955 1954	830801. 794588. 755752. 725916. 696622. 667447. 631783. 589721.
S3 SIMUL YEAR 2013 2012 2011 2010 2009 2008 2007 2006 2005	25 ATED BALANCES 21781599. 21457474. 20292975. 19070293. 18618574. 18153632. 17597454. 16891937. 16163538.	.1 YRS. ES YEAR 1995 1994 1993 1992 1991 1990 1989 1988 1987	0.2137E BALANCES 8780869. 7839111. 7363658. 6894996. 6426562. 5845691. 5388045. 5153399. 4888575.	YEAR 1977 1976 1975 1974 1973 1972 1971 1970	30 BALANCES 2572369 2376040 2162158 2026762 1873360 1729366 1638697 1499886 1411414	100.4 YEAR 1959 . 1958 . 1957 . 1956 . 1955 . 1954 . 1953 . 1952	830801. 794588. 755752. 725916. 696622. 667447. 631783. 589721. 553210.
S3 SIMUL YEAR 2013 2012 2011 2010 2009 2008 2007 2006 2005 2004	25 ATED BALANCES 21781599. 21457474. 20292975. 19070293. 18618574. 18153632. 17597454. 16891937. 16163538. 15346645.	.1 YRS. ES YEAR 1995 1994 1993 1992 1991 1990 1989 1988 1987 1986	0.2137E BALANCES 8780869. 7839111. 7363658. 6894996. 6426562. 5845691. 5388045. 5153399. 4888575. 4624181.	YEAR 1977 1976 1975 1974 1973 1972 1971 1970 1969 1968	30 BALANCES 2572369 2376040 2162158 2026762 1873360 1729366 1638697 1499886 1411414 1227219	100.4 YEAR 1959 1958 1957 1956 1954 1953 1952 1951	830801. 794588. 755752. 725916. 696622. 667447. 631783. 589721. 553210. 525559.
S3 SIMUL YEAR 2013 2012 2011 2010 2009 2008 2007 2006 2005 2004 2003	25 ATED BALANCES 21781599. 21457474. 20292975. 19070293. 18618574. 18153632. 17597454. 16891937. 16163538. 15346645. 14658910.	.1 YRS. ES YEAR 1995 1994 1993 1992 1991 1990 1989 1988 1987 1986 1985	0.2137E BALANCES 8780869. 7839111. 7363658. 6894996. 6426562. 5845691. 5388045. 5153399. 4888575. 4624181. 4405788.	YEAR 1977 1976 1975 1974 1973 1972 1971 1970 1969 1968 1967	30 BALANCES 2572369 2376040 2162158 2026762 1873360 1729366 1638697 1499886 1411414 1227219 1098953	100.4 YEAR 1959 . 1958 . 1957 . 1956 . 1954 . 1953 . 1952 . 1951 . 1950	830801. 794588. 755752. 725916. 696622. 667447. 631783. 589721. 553210. 525559. 497043.
S3 SIMUL YEAR 2013 2012 2011 2010 2009 2008 2007 2006 2005 2004 2003 2002	25 ATED BALANCES 21781599. 21457474. 20292975. 19070293. 18618574. 18153632. 17597454. 16891937. 16163538. 15346645. 14658910. 13813595.	.1 YRS. ES YEAR 1995 1994 1993 1992 1991 1990 1989 1988 1987 1986 1985	0.2137E BALANCES 8780869. 7839111. 7363658. 6894996. 6426562. 5845691. 5388045. 5153399. 4888575. 4624181. 4405788. 4086991.	YEAR 1977 1976 1975 1974 1973 1972 1971 1970 1969 1968 1967	30 BALANCES 2572369 2376040 2162158 2026762 1873360 1729366 1638697 1499886 1411414 1227219 1098953 1080101	100.4 YEAR 1959 . 1958 . 1957 . 1956 . 1954 . 1953 . 1952 . 1951 . 1950 . 1949	830801. 794588. 755752. 725916. 696622. 667447. 631783. 589721. 553210. 525559. 497043. 252501.
S3 SIMUL YEAR 2013 2012 2011 2010 2009 2008 2007 2006 2005 2004 2003 2002 2001	25 ATED BALANCES 21781599. 21457474. 20292975. 19070293. 18618574. 18153632. 17597454. 16891937. 16163538. 15346645. 14658910. 13813595. 12862214.	.1 YRS. ES YEAR 1995 1994 1993 1992 1991 1990 1989 1988 1987 1986 1985 1984 1983	0.2137E BALANCES 8780869. 7839111. 7363658. 6894996. 6426562. 5845691. 5388045. 5153399. 4888575. 4624181. 4405788. 4086991. 3871438.	YEAR 1977 1976 1975 1974 1973 1972 1971 1970 1969 1968 1967	30 BALANCES 2572369 2376040 2162158 2026762 1873360 1729366 1638697 1499886 1411414 1227219 1098953 1080101 1045330	100.4 YEAR 1959 . 1958 . 1957 . 1956 . 1954 . 1953 . 1952 . 1951 . 1950 . 1949 . 1948	830801. 794588. 755752. 725916. 696622. 667447. 631783. 589721. 553210. 525559. 497043. 252501. 186158.
S3 SIMUL YEAR 2013 2012 2011 2010 2009 2008 2007 2006 2005 2004 2003 2002 2001 2000	25 ATED BALANCES 21781599. 21457474. 20292975. 19070293. 18618574. 18153632. 17597454. 16891937. 16163538. 15346645. 14658910. 13813595. 12862214. 12242324.	.1 YRS. ES YEAR 1995 1994 1993 1992 1991 1990 1989 1988 1987 1986 1985 1984 1983	0.2137E BALANCES 8780869. 7839111. 7363658. 6894996. 6426562. 5845691. 5388045. 5153399. 4888575. 4624181. 4405788. 4086991. 3871438. 3701628.	YEAR 1977 1976 1975 1974 1973 1972 1971 1970 1969 1968 1967 1966 1965	30 BALANCES 2572369 2376040 2162158 2026762 1873360 1729366 1638697 1499886 1411414 1227219 1098953 1080101 1045330 1026185	100.4 YEAR 1959 1958 1957 1956 1955 1954 1953 1952 1951 1950 1949 1948	830801. 794588. 755752. 725916. 696622. 667447. 631783. 589721. 553210. 525559. 497043. 252501. 186158. 183113.
S3 SIMUL YEAR 2013 2012 2011 2010 2009 2008 2007 2006 2005 2004 2003 2002 2001 2000 1999	25 ATED BALANCES 21781599. 21457474. 20292975. 19070293. 18618574. 18153632. 17597454. 16891937. 16163538. 15346645. 14658910. 13813595. 12862214. 12242324. 11652540.	.1 YRS. ES YEAR 1995 1994 1993 1992 1991 1990 1988 1987 1986 1985 1984 1983 1982 1981	0.2137E BALANCES 8780869. 7839111. 7363658. 6894996. 6426562. 5845691. 5388045. 5153399. 4888575. 4624181. 4405788. 4086991. 3871438. 3701628. 3491677.	YEAR 1977 1976 1975 1974 1973 1972 1971 1970 1969 1968 1967 1966 1965 1964	30 BALANCES 2572369 2376040 2162158 2026762 1873360 1729366 1638697 1499886 1411414 1227219 1098953 1080101 1045330 1026185 990069	100.4 YEAR 1959 . 1958 . 1957 . 1956 . 1954 . 1953 . 1952 . 1951 . 1950 . 1949 . 1948 . 1946 . 1945	830801. 794588. 755752. 725916. 696622. 667447. 631783. 589721. 553210. 525559. 497043. 252501. 186158. 183113. 163063.
S3 SIMUL YEAR 2013 2012 2011 2010 2009 2008 2007 2006 2005 2004 2003 2002 2001 2000 1999 1998	25 ATED BALANCES 21781599. 21457474. 20292975. 19070293. 18618574. 18153632. 17597454. 16891937. 16163538. 15346645. 14658910. 13813595. 12862214. 12242324. 11652540. 11155704.	.1 YRS. ES YEAR 1995 1994 1993 1992 1991 1990 1989 1988 1987 1986 1985 1984 1983 1982 1981	0.2137E BALANCES 8780869. 7839111. 7363658. 6894996. 6426562. 5845691. 5388045. 5153399. 488575. 4624181. 4405788. 4086991. 3871438. 3701628. 3491677. 3279172.	YEAR 1977 1976 1975 1974 1973 1972 1971 1970 1969 1968 1967 1966 1965 1964 1963	30 BALANCES 2572369 2376040 2162158 2026762 1873360 1729366 1638697 1499886 1411414 1227219 1098953 1080101 1045330 1026185 990069 953843	100.4 YEAR 1959 1958 1957 1956 1955 1954 1953 1952 1951 1950 1949 1948 1947 1946	830801. 794588. 755752. 725916. 696622. 667447. 631783. 589721. 553210. 525559. 497043. 252501. 186158. 183113. 163063. 158157.
S3 SIMUL YEAR 2013 2012 2011 2010 2009 2008 2007 2006 2005 2004 2003 2002 2001 2000 1999	25 ATED BALANCES 21781599. 21457474. 20292975. 19070293. 18618574. 18153632. 17597454. 16891937. 16163538. 15346645. 14658910. 13813595. 12862214. 12242324. 11652540.	.1 YRS. ES YEAR 1995 1994 1993 1992 1991 1990 1988 1987 1986 1985 1984 1983 1982 1981	0.2137E BALANCES 8780869. 7839111. 7363658. 6894996. 6426562. 5845691. 5388045. 5153399. 4888575. 4624181. 4405788. 4086991. 3871438. 3701628. 3491677.	YEAR 1977 1976 1975 1974 1973 1972 1971 1970 1969 1968 1967 1966 1965 1964	30 BALANCES 2572369 2376040 2162158 2026762 1873360 1729366 1638697 1499886 1411414 1227219 1098953 1080101 1045330 1026185 990069	100.4 YEAR 1959 1958 1957 1956 1954 1953 1952 1951 1950 1949 1948 1947 1946	830801. 794588. 755752. 725916. 696622. 667447. 631783. 589721. 553210. 525559. 497043. 252501. 186158. 183113. 163063.

DISP	MEAN		SSD		IA	REI	
S4	24	.5 YRS.	0.1875	E+13	28	100.	00
SIMULA	ATED BALANC	ES					
YEAR	BALANCES	YEAR	BALANCES	YEAR	BALANCES	YEAR	BALANCES
2013	21860148.	1995	8808651	. 1977	254077	4. 1959	843021.
2012	21526830.	1994	7872951	. 1976	234772	9. 1958	805906.
2011	20346431.	1993	7401926.	1975	213834	3. 1957	765823.
2010	19104732.	1.992	6935368.	1974	200973	37. 1956	734482.
2009	18632851.	1991	6466997.	1973	186340	8. 1955	703558.
2008	18148877.	1990	5883994.	1972	172614	3. 1954	672777.
2007	17576921.	1989	5422308.	. 1971	164151	.5. 1953	635657.
2006	16859524.	1988	5181940.		150749	1. 1952	592376.
2005	16124919.	1987	4910157.	1969	142235	1951	554918.
2004	15305944.	1986	4637948.	1.968	124015	3. 1950	526585.
2003	14620123.	1985	4411304.		111279		
2002	13779983.	1984	4084220.	1966	109397	0. 1948	252794.
2001	12836357.	1983	3860755.	1965	105894	1. 1947	186294.
2000	12225415.	1982	3683712.		103967	7. 1946	183169.
1999	11645345.	1981	3467585.		100334		
1998	11158418.	1980	3250308.	1962	96700	3. 1944	158163.
1997	10452655.	1979	2881646.	1961	92090		
1996	9511458.	1978	2709906.	1960	88016	6. 0	0
DISP	MEAI		SSD		IV	REI	
S 5	24	.1 YRS.	SSD 0.1645E	1+13	IV 26	REI 100.	00
S5 SIMULA	24 ATED BALANCI	.1 YRS. ES	0.1645		26	100.0	
S5 SIMULA YEAR	24 ATED BALANCE BALANCES	.1 YRS. ES YEAR	0.1645E	YEAR	26 BALANCES	100.0	BALANCES
S5 SIMULA YEAR 2013	24 ATED BALANCE BALANCES 21922504.	.1 YRS. ES YEAR 1995	0.1645E BALANCES 8813633	YEAR 1977	26 BALANCES 250845	100.0 YEAR 1	BALANCES 853414.
S5 SIMULA YEAR 2013 2012	24 ATED BALANCE BALANCES 21922504. 21575615.	.1 YRS. ES YEAR 1995 1994	0.1645E BALANCES 8813633. 7885080.	YEAR 1977 1976	26 BALANCES 250845 231442	100.0 YEAR 1 88. 1959 84. 1958	BALANCES 853414. 814686.
S5 SIMULA YEAR 2013 2012 2011	24 ATED BALANCE BALANCES 21922504. 21575615. 20376022.	.1 YRS. ES YEAR 1995 1994 1993	0.1645E BALANCES 8813633. 7885080. 7421584.	YEAR 1977 1976 1975	26 BALANCES 250845 231442 210848	100.6 YEAR 1 88. 1959 44. 1958 11. 1957	BALANCES 853414. 814686. 772410.
S5 SIMULA YEAR 2013 2012 2011 2010	24 ATED BALANCES BALANCES 21922504. 21575615. 20376022. 19112496.	.1 YRS. ES YEAR 1995 1994 1993 1992	0.1645E BALANCES 8813633 7885080 7421584 6961290	YEAR 1977 1976 1975 1974	26 BALANCES 250845 231442 210848 198785	100.0 YEAR 18. 1959 4. 1958 1. 1957	BALANCES 853414. 814686. 772410. 738909.
S5 SIMULA YEAR 2013 2012 2011 2010 2009	24 ATED BALANCES BALANCES 21922504. 21575615. 20376022. 19112496. 18619147.	.1 YRS. ES YEAR 1995 1994 1993 1992	0.1645E BALANCES 8813633 7885080 7421584 6961290 6496254	YEAR 1977 1976 1975 1974 1973	26 BALANCES 250845 231442 210848 198785 185268	YEAR 18. 1959 4. 1958 1. 1957 1. 1956 4. 1955	BALANCES 853414. 814686. 772410. 738909. 706237.
S5 SIMULA YEAR 2013 2012 2011 2010 2009 2008	24 ATED BALANCES BALANCES 21922504. 21575615. 20376022. 19112496. 18619147. 18116665.	.1 YRS. ES YEAR 1995 1994 1993 1992 1991	0.1645E BALANCES 8813633 7885080 7421584 6961290 6496254 5912716	YEAR 1977 1976 1975 1974 1973 1972	26 BALANCES 250845 231442 210848 198785 185268 172722	YEAR 1959 4. 1958 1. 1957 1. 1956 4. 1955 3. 1954	853414. 853414. 814686. 772410. 738909. 706237. 674239.
S5 SIMULA YEAR 2013 2012 2011 2010 2009 2008 2007	24 ATED BALANCES BALANCES 21922504. 21575615. 20376022. 19112496. 18619147. 18116665. 17531042.	1 YRS. ES YEAR 1995 1994 1993 1992 1991 1990 1989	0.1645E BALANCES 8813633 7885080 7421584 6961290 6496254 5912716 5446855	YEAR 1977 1976 1975 1974 1973 1972	26 BALANCES 250845 231442 210848 198785 185268 172722 165213	YEAR 1959 4. 1958 1. 1957 1. 1956 4. 1955 3. 1954 3. 1953	853414. 814686. 772410. 738909. 706237. 674239. 636375.
S5 SIMULA YEAR 2013 2012 2011 2010 2009 2008 2007 2006	24 ATED BALANCES BALANCES 21922504. 21575615. 20376022. 19112496. 18619147. 18116665. 17531042. 16805906.	1 YRS. ES YEAR 1995 1994 1993 1992 1991 1990 1989 1988	0.1645E BALANCES 8813633 7885080 7421584 6961290 6496254 5912716 5446855 5199920	YEAR 1977 1976 1975 1974 1973 1972 1971 1970	26 BALANCES 250845 231442 210848 198785 185268 172722 165213 152321	YEAR 1959 4. 1958 1. 1957 1. 1956 4. 1955 3. 1954 3. 1953 3. 1952	853414. 814686. 772410. 738909. 706237. 674239. 636375. 592692.
S5 SIMULA YEAR 2013 2012 2011 2010 2009 2008 2007 2006 2005	24 ATED BALANCES 21922504. 21575615. 20376022. 19112496. 18619147. 18116665. 17531042. 16805906. 16069580.	.1 YRS. ES YEAR 1995 1994 1993 1992 1991 1990 1989 1988 1987	0.1645E BALANCES 8813633 7885080 7421584 6961290 6496254 5912716 5446855 5199920 4920926	YEAR 1977 1976 1975 1974 1973 1972 1971 1970 1969	26 BALANCES 250845 231442 210848 198785 185268 172722 165213 152321 143813	YEAR 1959 4. 1958 1. 1957 1. 1956 4. 1955 3. 1954 3. 1953 3. 1952 8. 1951	853414. 814686. 772410. 738909. 706237. 674239. 636375. 592692. 555041.
S5 SIMULA YEAR 2013 2012 2011 2010 2009 2008 2007 2006 2005 2004	24 ATED BALANCES 21922504. 21575615. 20376022. 19112496. 18619147. 18116665. 17531042. 16805906. 16069580. 15254109.	1 YRS. YEAR 1995 1994 1993 1992 1991 1990 1989 1988 1987 1986	0.1645E BALANCES 8813633 7885080 7421584 6961290 6496254 5912716 5446855 5199920 4920926 4642356	YEAR 1977 1976 1975 1974 1973 1972 1971 1970 1969	26 BALANCES 250845 231442 210848 198785 185268 172722 165213 152321 143813 125207	YEAR 1959 4. 1958 1. 1957 1. 1956 4. 1955 3. 1954 3. 1953 3. 1952 8. 1951	853414. 814686. 772410. 738909. 706237. 674239. 636375. 592692. 555041.
S5 SIMULA YEAR 2013 2012 2011 2010 2009 2008 2007 2006 2005 2004 2003	24 ATED BALANCES 21922504. 21575615. 20376022. 19112496. 18619147. 18116665. 17531042. 16805906. 16069580. 15254109. 14575520.	1 YRS. YEAR 1995 1994 1993 1992 1991 1990 1989 1988 1987 1986 1985	0.1645E BALANCES 8813633 7885080 7421584 6961290 6496254 5912716 5446855 5199920 4920926 4642356 4410924	YEAR 1977 1976 1975 1974 1973 1972 1971 1970 1969 1968 1967	26 BALANCES 250845 231442 210848 198785 185268 172722 165213 152321 143813 125207	YEAR 1959 4. 1958 1. 1957 1. 1956 4. 1955 3. 1954 3. 1953 3. 1952 8. 1951 10. 1950	853414. 814686. 772410. 738909. 706237. 674239. 636375. 592692. 555041. 526627. 497627.
S5 SIMULA YEAR 2013 2012 2011 2010 2009 2008 2007 2006 2005 2004 2003 2002	24 ATED BALANCES 21922504. 21575615. 20376022. 19112496. 18619147. 18116665. 17531042. 16805906. 16069580. 15254109. 14575520. 13744413.	1 YRS. YEAR 1995 1994 1993 1992 1991 1990 1989 1988 1987 1986 1985 1984	0.1645E BALANCES 8813633 7885080 7421584 6961290 6496254 5912716 5446855 5199920 4920926 4642356 4410924 4080528	YEAR 1977 1976 1975 1974 1973 1972 1971 1970 1969 1968 1967	26 BALANCES 250845 231442 210848 198785 185268 172722 165213 152321 143813 125207 111922	YEAR 1959 4. 1958 1. 1957 1. 1956 4. 1955 3. 1954 3. 1953 3. 1952 8. 1951 0. 1950 3. 1949 2. 1948	853414. 814686. 772410. 738909. 706237. 674239. 636375. 592692. 555041. 526627. 497627. 252797.
S5 SIMULA YEAR 2013 2012 2011 2010 2009 2008 2007 2006 2005 2004 2003 2002 2001	24 ATED BALANCES 21922504. 21575615. 20376022. 19112496. 18619147. 18116665. 17531042. 16805906. 16069580. 15254109. 14575520. 13744413. 12809753.	1 YRS. YEAR 1995 1994 1993 1992 1991 1990 1989 1988 1987 1986 1985 1984 1983	0.1645E BALANCES 8813633 7885080 7421584 6961290 6496254 5912716 5446855 5199920 4920926 4642356 4410924 4080528 3854530	YEAR 1977 1976 1975 1974 1973 1972 1971 1970 1969 1968 1967 1966	26 BALANCES 250845 231442 210848 198785 185268 172722 165213 152321 143813 125207 111922 109572	YEAR 1959 4. 1958 1. 1957 1. 1956 4. 1955 3. 1954 3. 1952 8. 1951 0. 1950 3. 1949 2. 1948	853414. 814686. 772410. 738909. 706237. 674239. 636375. 592692. 555041. 526627. 497627. 252797. 186294.
S5 SIMULA YEAR 2013 2012 2011 2010 2009 2008 2007 2006 2005 2004 2003 2002 2001 2000	24 ATED BALANCES 21922504. 21575615. 20376022. 19112496. 18619147. 18116665. 17531042. 16805906. 16069580. 15254109. 14575520. 13744413. 12809753. 12206416.	1 YRS. YEAR 1995 1994 1993 1992 1991 1990 1989 1988 1987 1986 1985 1984 1983	0.1645E BALANCES 8813633. 7885080. 7421584. 6961290. 6496254. 5912716. 5446855. 5199920. 4920926. 4642356. 4410924. 4080528. 3854530. 3674841.	YEAR 1977 1976 1975 1974 1973 1972 1971 1970 1969 1968 1967 1966 1965	26 BALANCES 250845 231442 210848 198785 185268 172722 165213 152321 143813 125207 111922 109572 105849 103989	YEAR 1959 4. 1958 1. 1957 1. 1956 4. 1955 3. 1954 3. 1952 8. 1951 10. 1950 3. 1949 12. 1948 10. 1946	853414. 814686. 772410. 738909. 706237. 674239. 636375. 592692. 555041. 526627. 497627. 252797. 186294. 183169.
S5 SIMULA YEAR 2013 2012 2011 2010 2009 2008 2007 2006 2005 2004 2003 2002 2001 2000 1999	24 ATED BALANCES 21922504. 21575615. 20376022. 19112496. 18619147. 18116665. 17531042. 16805906. 16069580. 15254109. 14575520. 13744413. 12809753. 12206416. 11632107.	1 YRS. YEAR 1995 1994 1993 1992 1991 1990 1989 1988 1987 1986 1985 1984 1983 1982 1981	0.16456 BALANCES 8813633. 7885080. 7421584. 6961290. 6496254. 5912716. 5446855. 5199920. 4920926. 4642356. 4410924. 4080528. 3854530. 3674841. 3455216.	YEAR 1977 1976 1975 1974 1973 1972 1971 1970 1969 1968 1967 1966 1965 1964	26 BALANCES 250845 231442 210848 198785 185268 172722 165213 152321 143813 125207 111922 109572 105849 103989	YEAR 1959 4. 1958 1. 1957 1. 1956 4. 1955 3. 1954 3. 1952 8. 1951 0. 1950 3. 1949 1. 1946 7. 1945	853414. 814686. 772410. 738909. 706237. 674239. 636375. 592692. 555041. 526627. 497627. 252797. 186294. 183169. 163083.
S5 SIMULA YEAR 2013 2012 2011 2010 2009 2008 2007 2006 2005 2004 2003 2002 2001 2000 1999 1998	24 ATED BALANCES 21922504. 21575615. 20376022. 19112496. 18619147. 18116665. 17531042. 16805906. 16069580. 15254109. 14575520. 13744413. 12809753. 12206416. 11632107. 11149483.	1 YRS. YEAR 1995 1994 1993 1992 1991 1990 1989 1988 1987 1986 1985 1984 1983 1982 1981 1980	0.16456 BALANCES 8813633. 7885080. 7421584. 6961290. 6496254. 5912716. 5446855. 5199920. 4920926. 4642356. 4410924. 4080528. 3854530. 3674841. 3455216. 3233273.	YEAR 1977 1976 1975 1974 1973 1972 1971 1970 1969 1968 1967 1966 1965 1964 1963	26 BALANCES 250845 231442 210848 198785 185268 172722 165213 152321 143813 125207 111922 109572 105849 103989 100634	YEAR 1959 4. 1958 1. 1957 1. 1956 4. 1955 3. 1954 3. 1952 8. 1951 0. 1950 3. 1949 1. 1946 7. 1945 9. 1944	853414. 814686. 772410. 738909. 706237. 674239. 636375. 592692. 555041. 526627. 497627. 252797. 186294. 183169. 163083. 158163.
S5 SIMULA YEAR 2013 2012 2011 2010 2009 2008 2007 2006 2005 2004 2003 2002 2001 2000 1999	24 ATED BALANCES 21922504. 21575615. 20376022. 19112496. 18619147. 18116665. 17531042. 16805906. 16069580. 15254109. 14575520. 13744413. 12809753. 12206416. 11632107.	1 YRS. YEAR 1995 1994 1993 1992 1991 1990 1989 1988 1987 1986 1985 1984 1983 1982 1981	0.16456 BALANCES 8813633. 7885080. 7421584. 6961290. 6496254. 5912716. 5446855. 5199920. 4920926. 4642356. 4410924. 4080528. 3854530. 3674841. 3455216.	YEAR 1977 1976 1975 1974 1973 1972 1971 1970 1969 1968 1967 1966 1965 1964 1963 1962 1961	26 BALANCES 250845 231442 210848 198785 185268 172722 165213 152321 143813 125207 111922 109572 105849 103989	100.6 YEAR 1959 4. 1958 1. 1957 1. 1956 4. 1953 3. 1954 3. 1952 8. 1951 0. 1950 3. 1949 1. 1946 7. 1945 9. 1944	853414. 814686. 772410. 738909. 706237. 674239. 636375. 592692. 555041. 526627. 497627. 252797. 186294. 183169. 163083.

DISP	MEA	N	SSD		IV	REI	
S 6	23	.8 YRS.	0.1525E	+13	25	100.0	0
SIMUL	ATED BALANC	ES					
YEAR	BALANCES	YEAR	BALANCES	YEAR	BALANCES	YEAR B	ALANCES
2013	21889296.	1995	8776641.	1977	2483467	. 1959	860724.
2012	21543382.	1994	7852557.	1976	2281054	. 1958	818964.
2011	20332268.	1993	7400754.	1975	2067584	. 1957	774418.
2010	19053955.	1.992	6956712.	1974	1946321	. 1956	739686.
2009	18550084.	1991	6505059.	1973	1822488	. 1955	706487.
2008	18041151.	1990	5925634.	1972	1717822	. 1954	674305.
2007	17448705.	1989	5454495.	1971	1662509	. 1953	636389.
2006	16715572.	1988	5198153.	1970	1542791	. 1952	592694.
2005	15975426.	1987	4911278.	1969	1454966	. 1951	555041.
2004	15165392.	1986	4628928.	1968	1259342	. 1950	526627.
2003	14499620.	1985	4397310.	1967	1115884	. 1949	497627.
2002	13681670.	1984	4068480.	1966	1084287	. 1948	252797.
2001	12756194.	1983	3844215.	1965	1043472	. 1947	186294.
2000	12159040.	1982	3665555.	1964	1026983	. , 1946	183169.
1999	11590020.	1981	3445833.	1963	1000536	. 1945	163083.
1998	11111540.	1980	3222404.	1962	976290	. 1944	158163.
1997	10411278.	1979	2845189.	1961	938794	. 0	0.
1996	9473880.	1978	2663281.	1960	900454		0.
DISP			SSD		IA	REI	
SQ	25	.9 YRS.	SSD -0.9090E	+13	IV 62	REI 100.0	0
SQ SIMUL	25 ATED BALANC	.9 YRS. ES	0.9090E		62	100.0	
SQ SIMUL YEAR	25 ATED BALANCI BALANCES	.9 YRS. ES YEAR	0.9090E	YEAR	62 BALANCES	100.0 YEAR B	ALANCES
SQ SIMUL YEAR 2013	25 ATED BALANC BALANCES 22851486.	.9 YRS. ES YEAR 1995	0.9090E BALANCES 9107581.	YEAR 1977	62 BALANCES 2569997	100.0 YEAR B . 1959	ALANCES 863481.
SQ SIMUL YEAR 2013 2012	25 ATED BALANCI BALANCES 22851486. 22392331.	.9 YRS. ES YEAR 1995 1994	0.9090E BALANCES 9107581. 8237774.	YEAR 1977 , 1976	62 BALANCES 2569997 2356354	100.0 YEAR B . 1959 . 1958	ALANCES 863481. 819593.
SQ SIMUL YEAR 2013 2012 2011	25 ATED BALANCI BALANCES 22851486. 22392331. 21073657.	.9 YRS. ES YEAR 1995 1994 1993	0.9090E BALANCES 9107581. 8237774. 7787186.	YEAR 1977 , 1976 1975	62 BALANCES 2569997 2356354 2126249	100.0 YEAR B. . 1959 . 1958 . 1957	ALANCES 863481. 819593. 774521.
SQ SIMUL YEAR 2013 2012 2011 2010	25 ATED BALANCES BALANCES 22851486. 22392331. 21073657. 19823644.	.9 YRS. ES YEAR 1995 1994 1993	0.9090E BALANCES 9107581. 8237774. 7787186. 7242026.	YEAR 1977 , 1976 1975 1974	62 BALANCES 2569997 2356354 2126249 2192735	100.0 YEAR B 1959 . 1958 . 1957 . 1956	ALANCES 863481. 819593. 774521. 739698.
SQ SIMUL YEAR 2013 2012 2011 2010 2009	25 ATED BALANCE BALANCES 22851486. 22392331. 21073657. 19823644. 19265503.	.9 YRS. ES YEAR 1995 1994 1993 1992	0.9090E BALANCES 9107581. 8237774. 7787186. 7242026. 6720692.	YEAR 1977 . 1976 1975 1974 1973	62 BALANCES 2569997 2356354 2126249 2192735 2064041	100.0 YEAR B. 1959 . 1958 . 1957 . 1956 . 1955	ALANCES 863481. 819593. 774521. 739698. 706488.
SQ SIMUL YEAR 2013 2012 2011 2010 2009 2008	25 ATED BALANCE BALANCES 22851486. 22392331. 21073657. 19823644. 19265503. 18670826.	.9 YRS. ES YEAR 1995 1994 1993 1992 1991	0.9090E BALANCES 9107581. 8237774. 7787186. 7242026. 6720692. 6078069.	YEAR 1977 , 1976 1975 1974 1973 1972	62 BALANCES 2569997 2356354 2126249 2192735 2064041 1882868	100.0 YEAR B. 1959 . 1958 . 1957 . 1956 . 1955 . 1954	ALANCES 863481. 819593. 774521. 739698. 706488. 674305.
SQ SIMUL YEAR 2013 2012 2011 2010 2009 2008 2007	25 ATED BALANCES BALANCES 22851486. 22392331. 21073657. 19823644. 19265503. 18670826. 18046030.	.9 YRS. ES YEAR 1995 1994 1993 1992 1991 1990 1989	0.9090E BALANCES 9107581. 8237774. 7787186. 7242026. 6720692. 6078069. 5582276.	YEAR 1977 1976 1975 1974 1973 1972	62 BALANCES 2569997 2356354 2126249 2192735 2064041 1882868 1774018	100.0 YEAR B. 1959 . 1958 . 1957 . 1956 . 1955 . 1954 . 1953	ALANCES 863481. 819593. 774521. 739698. 706488. 674305. 636389.
SQ SIMUL YEAR 2013 2012 2011 2010 2009 2008 2007 2006	25 ATED BALANCES 22851486. 22392331. 21073657. 19823644. 19265503. 18670826. 18046030. 17293208.	.9 YRS. ES YEAR 1995 1994 1993 1992 1991 1990 1989 1988	0.9090E BALANCES 9107581. 8237774. 7787186. 7242026. 6720692. 6078069. 5582276. 5315279.	YEAR 1977 1976 1975 1974 1973 1972 1971	62 BALANCES 2569997 2356354 2126249 2192735 2064041 1882868 1774018 1604015	100.0 YEAR B. 1959 . 1958 . 1957 . 1956 . 1955 . 1954 . 1953 . 1952	ALANCES 863481. 819593. 774521. 739698. 706488. 674305. 636389. 592694.
SQ SIMUL YEAR 2013 2012 2011 2010 2009 2008 2007 2006 2005	25 ATED BALANCES 22851486. 22392331. 21073657. 19823644. 19265503. 18670826. 18046030. 17293208. 16689056.	.9 YRS. ES YEAR 1995 1994 1993 1992 1991 1990 1989 1988 1987	0.9090E BALANCES 9107581. 8237774. 7787186. 7242026. 6720692. 6078069. 5582276. 5315279. 5032876.	YEAR 1977 1976 1975 1974 1973 1972 1971 1970	62 BALANCES 2569997 2356354 2126249 2192735 2064041 1882868 1774018 1604015 1484479	100.0 YEAR B. 1959 . 1958 . 1957 . 1956 . 1955 . 1954 . 1953 . 1952 . 1951	ALANCES 863481. 819593. 774521. 739698. 706488. 674305. 636389. 592694. 555041.
SQ SIMUL YEAR 2013 2012 2011 2010 2009 2008 2007 2006 2005 2004	25 ATED BALANCES 22851486. 22392331. 21073657. 19823644. 19265503. 18670826. 18046030. 17293208. 16689056. 15816989.	.9 YRS. ES YEAR 1995 1994 1993 1992 1991 1990 1989 1988 1987 1986	0.9090E BALANCES 9107581. 8237774. 7787186. 7242026. 6720692. 6078069. 5582276. 5315279. 5032876. 4749636.	YEAR 1977 1976 1975 1974 1973 1972 1971 1970 1969 1968	62 BALANCES 2569997 2356354 2126249 2192735 2064041 1882868 1774018 1604015 1484479 1283663	100.0 YEAR B. 1959 . 1958 . 1957 . 1956 . 1955 . 1954 . 1953 . 1952 . 1951	ALANCES 863481. 819593. 774521. 739698. 706488. 674305. 636389. 592694. 555041. 526627.
SQ SIMUL YEAR 2013 2012 2011 2010 2009 2008 2007 2006 2005 2004 2003	25 ATED BALANCES BALANCES 22851486. 22392331. 21073657. 19823644. 19265503. 18670826. 18046030. 17293208. 16689056. 15816989. 15088214.	.9 YRS. ES YEAR 1995 1994 1993 1992 1991 1990 1989 1988 1987 1986 1985	0.9090E BALANCES 9107581. 8237774. 7787186. 7242026. 6720692. 6078069. 5582276. 5315279. 5032876. 4749636. 4512030.	YEAR 1977 1976 1975 1974 1973 1972 1971 1970 1969 1968 1967	62 BALANCES 2569997 2356354 2126249 2192735 2064041 1882868 1774018 1604015 1484479 1283663 1141464	100.0 YEAR B. 1959 . 1958 . 1957 . 1956 . 1955 . 1954 . 1953 . 1952 . 1951 . 1950 . 1949	ALANCES 863481. 819593. 774521. 739698. 706488. 674305. 636389. 592694. 555041. 526627. 497627.
SQ SIMUL YEAR 2013 2012 2011 2010 2009 2008 2007 2006 2005 2004 2003 2002	25 ATED BALANCES BALANCES 22851486. 22392331. 21073657. 19823644. 19265503. 18670826. 18046030. 17293208. 16689056. 15816989. 15088214. 14241402.	9 YRS. ES YEAR 1995 1994 1993 1992 1991 1990 1989 1988 1987 1986 1985 1984	0.9090E BALANCES 9107581. 8237774. 7787186. 7242026. 6720692. 6078069. 5582276. 5315279. 5032876. 4749636. 4512030. 4176456.	YEAR 1977 1976 1975 1974 1973 1972 1971 1970 1969 1968 1967	62 BALANCES 2569997 2356354 2126249 2192735 2064041 1882868 1774018 1604015 1484479 1283663 1141464 1102841	100.0 YEAR B. 1959 . 1958 . 1957 . 1956 . 1955 . 1954 . 1953 . 1952 . 1951 . 1950 . 1949 . 1948	ALANCES 863481. 819593. 774521. 739698. 706488. 674305. 636389. 592694. 555041. 526627. 497627. 252797.
SQ SIMUL YEAR 2013 2012 2011 2010 2009 2008 2007 2006 2005 2004 2003 2002 2001	25 ATED BALANCES BALANCES 22851486. 22392331. 21073657. 19823644. 19265503. 18670826. 18046030. 17293208. 16689056. 15816989. 15088214. 14241402. 13319489.	9 YRS. ES YEAR 1995 1994 1993 1992 1991 1990 1989 1988 1987 1986 1985 1984 1983	0.9090E BALANCES 9107581. 8237774. 7787186. 7242026. 6720692. 6078069. 5582276. 5315279. 5032876. 4749636. 4512030. 4176456. 3948971.	YEAR 1977 1976 1975 1974 1973 1972 1971 1970 1969 1968 1967	62 BALANCES 2569997 2356354 2126249 2192735 2064041 1882868 1774018 1604015 1484479 1283663 1141464 1102841 1097763	100.0 YEAR B. 1959 . 1958 . 1957 . 1956 . 1955 . 1954 . 1953 . 1952 . 1951 . 1950 . 1949 . 1948 . 1947	863481. 819593. 774521. 739698. 706488. 674305. 636389. 592694. 555041. 526627. 497627. 252797.
SQ SIMUL YEAR 2013 2012 2011 2010 2009 2008 2007 2006 2005 2004 2003 2002 2001 2000	25 ATED BALANCES BALANCES 22851486. 22392331. 21073657. 19823644. 19265503. 18670826. 18046030. 17293208. 16689056. 15816989. 15088214. 14241402. 13319489. 12661124.	9 YRS. ES YEAR 1995 1994 1993 1992 1991 1990 1989 1988 1987 1986 1985 1984 1983 1982	0.9090E BALANCES 9107581. 8237774. 7787186. 7242026. 6720692. 6078069. 5582276. 5315279. 5032876. 4749636. 4512030. 4176456. 3948971. 3759844.	YEAR 1977 1976 1975 1974 1973 1972 1971 1970 1969 1968 1967 1966 1965	62 BALANCES 2569997 2356354 2126249 2192735 2064041 1882868 1774018 1604015 1484479 1283663 1141464 1102841 1097763 1125823	100.0 YEAR B. 1959 . 1958 . 1957 . 1956 . 1955 . 1954 . 1953 . 1952 . 1951 . 1950 . 1949 . 1948 . 1947 . 1946	ALANCES 863481. 819593. 774521. 739698. 706488. 674305. 636389. 592694. 555041. 526627. 497627. 252797. 186294. 183169.
SQ SIMUL YEAR 2013 2012 2011 2010 2009 2008 2007 2006 2005 2004 2003 2002 2001 2000 1999	25 ATED BALANCES BALANCES 22851486. 22392331. 21073657. 19823644. 19265503. 18670826. 18046030. 17293208. 16689056. 15816989. 15088214. 14241402. 13319489. 12661124. 12062480.	9 YRS. ES YEAR 1995 1994 1993 1992 1991 1990 1989 1988 1987 1986 1985 1984 1983 1982 1981	0.9090E BALANCES 9107581. 8237774. 7787186. 7242026. 6720692. 6078069. 5582276. 5315279. 5032876. 4749636. 4512030. 4176456. 3948971. 3759844. 3531210.	YEAR 1977 1976 1975 1974 1973 1972 1971 1970 1969 1968 1967 1966 1965 1964	62 BALANCES 2569997 2356354 2126249 2192735 2064041 1882868 1774018 1604015 1484479 1283663 1141464 1102841 1097763 1125823 1071855	100.0 YEAR B. 1959 . 1958 . 1957 . 1956 . 1955 . 1954 . 1953 . 1952 . 1951 . 1950 . 1949 . 1948 . 1947 . 1946 . 1945	ALANCES 863481. 819593. 774521. 739698. 706488. 674305. 636389. 592694. 555041. 526627. 497627. 252797. 186294. 183169. 163083.
SQ SIMUL YEAR 2013 2012 2011 2010 2009 2008 2007 2006 2005 2004 2003 2002 2001 2000 1999 1998	25 ATED BALANCES BALANCES 22851486. 22392331. 21073657. 19823644. 19265503. 18670826. 18046030. 17293208. 16689056. 15816989. 15088214. 14241402. 13319489. 12661124. 12062480. 11558445.	9 YRS. ES YEAR 1995 1994 1993 1992 1991 1990 1989 1988 1987 1986 1985 1984 1983 1982 1981 1980	0.9090E BALANCES 9107581. 8237774. 7787186. 7242026. 6720692. 6078069. 5582276. 5315279. 5032876. 4749636. 4512030. 4176456. 3948971. 3759844. 3531210. 3300715.	YEAR 1977 1976 1975 1974 1973 1972 1971 1970 1968 1967 1966 1965 1964 1963	62 BALANCES 2569997 2356354 2126249 2192735 2064041 1882868 1774018 1604015 1484479 1283663 1141464 1102841 1097763 1125823 1071855 1020190	100.0 YEAR B. 1959 . 1958 . 1957 . 1956 . 1955 . 1954 . 1953 . 1952 . 1951 . 1950 . 1949 . 1948 . 1947 . 1946 . 1945 . 1944	ALANCES 863481. 819593. 774521. 739698. 706488. 674305. 636389. 592694. 555041. 526627. 497627. 252797. 186294. 183169. 163083. 158163.
SQ SIMUL YEAR 2013 2012 2011 2010 2009 2008 2007 2006 2005 2004 2003 2002 2001 2000 1999	25 ATED BALANCES BALANCES 22851486. 22392331. 21073657. 19823644. 19265503. 18670826. 18046030. 17293208. 16689056. 15816989. 15088214. 14241402. 13319489. 12661124. 12062480.	9 YRS. ES YEAR 1995 1994 1993 1992 1991 1990 1989 1988 1987 1986 1985 1984 1983 1982 1981	0.9090E BALANCES 9107581. 8237774. 7787186. 7242026. 6720692. 6078069. 5582276. 5315279. 5032876. 4749636. 4512030. 4176456. 3948971. 3759844. 3531210.	YEAR 1977 1976 1975 1974 1973 1972 1971 1970 1969 1968 1967 1966 1965 1964	62 BALANCES 2569997 2356354 2126249 2192735 2064041 1882868 1774018 1604015 1484479 1283663 1141464 1102841 1097763 1125823 1071855	100.0 YEAR B. 1959 . 1958 . 1957 . 1956 . 1955 . 1954 . 1953 . 1952 . 1951 . 1950 . 1949 . 1948 . 1947 . 1946 . 1945 . 1944	ALANCES 863481. 819593. 774521. 739698. 706488. 674305. 636389. 592694. 555041. 526627. 497627. 252797. 186294. 183169. 163083.

DISP	MEA	N	SSD		IA	REI	
L0	35	.8 YRS.	0.1468E	:+13	25	93.	63
SIMUL	ATED BALANC	ES					
YEAR	BALANCES	YEAR	BALANCES	YEAR	BALANCES	YEAR	BALANCES
2013	21939049.	1995	8723065.		2601585	5. 195 9	756998.
2012	21552842.	1994	7776377.	1976	2400070). 1958	725211.
2011	20339348.	1993	7297831.	1975	2178297	7. 1957	691491.
2010	19079196.	1992	6828301.	1974	2034482	2. 1956	667308.
2009	18601805.	1991	6361426.	1973	1871221	L. 1955	644036.
2008	18121803.	1990	5783922.	1972	1716427	7. 1954	621072.
2007	17558544.	1989	53317,37.	1971	1614853	3. 1953	591609.
2006	16850483.	1988	5105095.	1970	1465191	1. 1952	555574.
2005	16123170.	1987	4850436.	1969	1366287	7. 1951	524780.
2004	15307795.	1986	4597482.	1968	1172282	2. 1950	502403.
2003	14621521.	1985	4391108.	1967	1035245	5. 1949	478508.
2002	13776606.	1984	4083951.	1966	1009169	9. 1948	237334.
2001	12824106.	1983	3879240.	1965	969141	L. 1947	173546.
2000	12202066.	1982	3719053.	1964	946809	5. 1946	172830.
1999	11610021.	1981	3516831.	1963	909039	9. 1945	154920.
1998	11110970.	1980	3309562.	1962	872718	3. 1944	151965.
1997	10392708.	1979	2946065.	1961	828020). 0	0.
1996	9438363.	1978	2774774.	1960	79004	4. 0	0.
DISP	MEA	N	SSD		ÍV	REI	
DISP L1		N .8 YRS.	SSD 0.1858E	:+13	İ V 28	REI 99.	42
L1		.8 YRS.		+13			42
L1	30	.8 YRS.		:+13 YEAR		99.	42 BALANCES
L1 SIMUL	30 ATED BALANC	.8 YRS. ES	0.1858E	YEAR	28	99. YEAR	BALANCES
L1 SIMULA YEAR	30 ATED BALANC BALANCES	.8 YRS. ES YEAR	0.1858E	YEAR 1977	28 BALANCES	99. YEAR 1. 1959	BALANCES 779075.
L1 SIMULA YEAR 2013	30 ATED BALANC BALANCES 21814852.	.8 YRS. ES YEAR 1995	0.1858E BALANCES 8723169.	YEAR 1977 1976	28 BALANCES 2609203	99. YEAR 1. 1959 9. 1958	BALANCES 779075. 746892.
L1 SIMULA YEAR 2013 2012	30 ATED BALANC BALANCES 21814852. 21458963.	.8 YRS. ES YEAR 1995 1994	0.1858E BALANCES 8723169. 7777581.	YEAR 1977 1976 1975	28 BALANCES 2609203 2406659	99. YEAR 1. 1959 9. 1958 5. 1957	BALANCES 779075. 746892. 712427.
L1 SIMULA YEAR 2013 2012 2011	30 ATED BALANC BALANCES 21814852. 21458963. 20273425.	.8 YRS. ES YEAR 1995 1994 1993	0.1858E BALANCES 8723169. 7777581. 7300800.	YEAR 1977 1976 1975 1974	28 BALANCES 2609203 2406659 2184245	99. YEAR 1. 1959 9. 1958 6. 1957 9. 1956 4. 1955	BALANCES 779075. 746892. 712427. 687156. 662476.
L1 SIMULA YEAR 2013 2012 2011 2010	30 ATED BALANCES BALANCES 21814852. 21458963. 20273425. 19038814.	.8 YRS. ES YEAR 1995 1994 1993 1992	0.1858E BALANCES 8723169. 7777581. 7300800. 68333333.	YEAR 1977 1976 1975 1974 1973	28 BALANCES 2609203 2406659 2184249 2040069	99. YEAR 1. 1959 9. 1958 6. 1957 9. 1956 4. 1955	BALANCES 779075. 746892. 712427. 687156. 662476.
L1 SIMULA YEAR 2013 2012 2011 2010 2009	30 ATED BALANCES BALANCES 21814852. 21458963. 20273425. 19038814. 18582337.	.8 YRS. ES YEAR 1995 1994 1993 1992	0.1858E BALANCES 8723169. 7777581. 7300800. 6833333. 6368919.	YEAR 1977 1976 1975 1974 1973 1972	28 BALANCES 2609203 2406659 2184249 2040069 1876774	99. YEAR 1. 1959 9. 1958 6. 1957 9. 1956 4. 1955 6. 1954 7. 1953	BALANCES 779075. 746892. 712427. 687156. 662476. 637835. 606513.
L1 SIMULA YEAR 2013 2012 2011 2010 2009 2008	30 ATED BALANCES BALANCES 21814852. 21458963. 20273425. 19038814. 18582337. 18118126.	.8 YRS. ES YEAR 1995 1994 1993 1992 1991 1990	0.1858E BALANCES 8723169. 7777581. 7300800. 6833333. 6368919. 5794381.	YEAR 1977 1976 1975 1974 1973 1972 1971	28 BALANCES 2609203 2406659 2184245 2040069 1876774 1722309	99. YEAR 1. 1959 9. 1958 6. 1957 9. 1956 4. 1955 6. 1954 7. 1953 8. 1952	BALANCES 779075. 746892. 712427. 687156. 662476. 637835. 606513. 568515.
L1 SIMULA YEAR 2013 2012 2011 2010 2009 2008 2007	30 ATED BALANCES 21814852. 21458963. 20273425. 19038814. 18582337. 18118126. 17566205.	.8 YRS. ES YEAR 1995 1994 1993 1992 1991 1990 1989	0.1858E BALANCES 8723169. 7777581. 7300800. 6833333. 6368919. 5794381. 5345177.	YEAR 1977 1976 1975 1974 1973 1972 1971 1970	28 BALANCES 2609203 2406659 2184245 2040069 1876774 1722309 162135	99. YEAR 1. 1959 9. 1958 6. 1957 9. 1956 4. 1955 6. 1954 7. 1953 8. 1952	BALANCES 779075. 746892. 712427. 687156. 662476. 637835. 606513. 568515.
L1 SIMULA YEAR 2013 2012 2011 2010 2009 2008 2007 2006	30 ATED BALANCES 21814852. 21458963. 20273425. 19038814. 18582337. 18118126. 17566205. 16865870.	.8 YRS. ES YEAR 1995 1994 1993 1992 1991 1990 1989 1988	0.1858E BALANCES 8723169. 7777581. 7300800. 6833333. 6368919. 5794381. 5345177. 5120811.	YEAR 1977 1976 1975 1974 1973 1972 1971 1970 1969	28 BALANCES 2609203 2406659 2184245 2040069 1876774 1722309 162135	99. YEAR 1. 1959 9. 1958 5. 1957 9. 1956 4. 1955 5. 1954 7. 1953 3. 1952 4. 1951 5. 1950	BALANCES 779075. 746892. 712427. 687156. 662476. 637835. 606513. 568515. 535731. 511442.
L1 SIMULA YEAR 2013 2012 2011 2010 2009 2008 2007 2006 2005	30 ATED BALANCES 21814852. 21458963. 20273425. 19038814. 18582337. 18118126. 17566205. 16865870.	.8 YRS. ES YEAR 1995 1994 1993 1992 1991 1990 1989 1988 1987	0.1858E BALANCES 8723169. 7777581. 7300800. 6833333. 6368919. 5794381. 5345177. 5120811. 4867648.	YEAR 1977 1976 1975 1974 1973 1972 1971 1970 1969 1968 1967	28 BALANCES 2609203 2406659 2184245 2040069 1876774 1722309 1621353 1472733 1375264 1183196 1048388	99. YEAR 1. 1959 9. 1956 5. 1957 9. 1956 4. 1955 5. 1954 7. 1953 3. 1952 4. 1951 6. 1950 8. 1949	BALANCES 779075. 746892. 712427. 687156. 662476. 637835. 606513. 568515. 535731. 511442. 485896.
L1 SIMULA YEAR 2013 2012 2011 2010 2009 2008 2007 2006 2005 2004	30 ATED BALANCES 21814852. 21458963. 20273425. 19038814. 18582337. 18118126. 17566205. 16865870. 16143268. 15330177.	.8 YRS. ES YEAR 1995 1994 1993 1992 1991 1990 1989 1988 1987 1986 1985	0.1858E BALANCES 8723169. 7777581. 7300800. 6833333. 6368919. 5794381. 5345177. 5120811. 4867648. 4615507. 4409264. 4101775.	YEAR 1977 1976 1975 1974 1973 1972 1971 1970 1969 1968 1967	28 BALANCES 2609203 2406659 2184245 2040069 1876774 1722309 162135 1472733 1375264 1183196 1048388 1024433	99. YEAR 1. 1959 9. 1956 5. 1956 4. 1953 3. 1952 4. 1951 5. 1954 7. 1953 8. 1949 7. 1948	779075. 746892. 712427. 687156. 662476. 637835. 606513. 568515. 535731. 511442. 485896. 243750.
L1 SIMULA YEAR 2013 2012 2011 2010 2009 2008 2007 2006 2005 2004 2003 2002 2001	30 ATED BALANCES 21814852. 21458963. 20273425. 19038814. 18582337. 18118126. 17566205. 16865870. 16143268. 15330177. 14644067. 13797946. 12843414.	.8 YRS. ES YEAR 1995 1994 1993 1992 1991 1990 1989 1988 1987 1986 1985 1984 1983	0.1858E BALANCES 8723169. 7777581. 7300800. 6833333. 6368919. 5794381. 5345177. 5120811. 4867648. 4615507. 4409264. 4101775. 3896153.	YEAR 1977 1976 1975 1974 1973 1972 1971 1970 1969 1968 1966 1965	28 BALANCES 2609203 2406659 2184245 2040069 1876774 1722309 1621353 1472733 1375264 1183196 1048388 1024433 986309	99. YEAR 1. 1959 9. 1956 6. 1957 9. 1956 4. 1953 3. 1952 4. 1951 6. 1950 3. 1949 7. 1948 5. 1947	BALANCES 779075. 746892. 712427. 687156. 662476. 637835. 606513. 568515. 535731. 511442. 485896. 243750. 179288.
L1 SIMULA YEAR 2013 2012 2011 2010 2009 2008 2007 2006 2005 2004 2003 2002 2001 2000	30 ATED BALANCES 21814852. 21458963. 20273425. 19038814. 18582337. 18118126. 17566205. 16865870. 16143268. 15330177. 14644067. 13797946. 12843414. 12218095.	.8 YRS. ES YEAR 1995 1994 1993 1992 1991 1990 1989 1988 1987 1986 1985 1984 1983	0.1858E BALANCES 8723169. 7777581. 7300800. 6833333. 6368919. 5794381. 5345177. 5120811. 4867648. 4615507. 4409264. 4101775. 3896153. 3734455.	YEAR 1977 1976 1975 1974 1973 1972 1971 1970 1969 1968 1967 1966 1965	28 BALANCES 2609203 2406659 2184245 2040069 1876774 1722309 1621353 1472733 1375264 1183196 1048388 1024433 986309	99. YEAR 1. 1959 9. 1956 6. 1957 9. 1956 4. 1953 3. 1952 4. 1951 6. 1950 3. 1949 7. 1948 6. 1946	BALANCES 779075. 746892. 712427. 687156. 662476. 637835. 606513. 568515. 535731. 511442. 485896. 243750. 179288. 177849.
L1 SIMULA YEAR 2013 2012 2011 2010 2009 2008 2007 2006 2005 2004 2003 2002 2001 2000 1999	30 ATED BALANCES 21814852. 21458963. 20273425. 19038814. 18582337. 18118126. 17566205. 16865870. 16143268. 15330177. 14644067. 13797946. 12843414.	.8 YRS. ES YEAR 1995 1994 1993 1992 1991 1990 1989 1988 1987 1986 1985 1984 1983	0.1858E BALANCES 8723169. 7777581. 7300800. 6833333. 6368919. 5794381. 5345177. 5120811. 4867648. 4615507. 4409264. 4101775. 3896153. 3734455. 3530410.	YEAR 1977 1976 1975 1974 1973 1972 1971 1970 1969 1968 1967 1966 1965 1964 1963	28 BALANCES 2609203 2406659 2184249 2040069 1876774 1722309 162135 1472733 1375264 1183196 1048388 1024433 986309 965579 929122	99. YEAR 1. 1959 9. 1956 6. 1957 9. 1956 4. 1953 3. 1952 4. 1951 6. 1950 3. 1949 7. 1948 5. 1947 6. 1945	BALANCES 779075. 746892. 712427. 687156. 662476. 637835. 606513. 568515. 535731. 511442. 485896. 243750. 179288. 177849. 159160.
L1 SIMULA YEAR 2013 2012 2011 2010 2009 2008 2007 2006 2005 2004 2003 2002 2001 2000 1999 1998	30 ATED BALANCES 21814852. 21458963. 20273425. 19038814. 18582337. 18118126. 17566205. 16865870. 16143268. 15330177. 14644067. 13797946. 12843414. 12218095. 11621724. 11117885.	.8 YRS. ES YEAR 1995 1994 1993 1992 1991 1990 1989 1988 1987 1986 1985 1984 1983 1982 1981 1980	0.1858E BALANCES 8723169. 7777581. 7300800. 6833333. 6368919. 5794381. 5345177. 5120811. 4867648. 4615507. 4409264. 4101775. 3896153. 3734455. 3530410. 3321306.	YEAR 1977 1976 1975 1974 1973 1972 1971 1970 1969 1968 1967 1966 1965 1964 1963	28 BALANCES 2609203 2406659 2184249 2040069 1876774 1722309 162135 1472733 1375264 1183196 1048388 102443 986309 965579 929122	99. YEAR 1. 1959 9. 1956 6. 1957 9. 1956 4. 1953 3. 1952 4. 1951 6. 1948 6. 1947 6. 1948	BALANCES 779075. 746892. 712427. 687156. 662476. 637835. 606513. 568515. 535731. 511442. 485896. 243750. 179288. 177849. 159160.
L1 SIMULA YEAR 2013 2012 2011 2010 2009 2008 2007 2006 2005 2004 2003 2002 2001 2000 1999 1998 1997	30 ATED BALANCES 21814852. 21458963. 20273425. 19038814. 18582337. 18118126. 17566205. 16865870. 16143268. 15330177. 14644067. 13797946. 12843414. 12218095. 11621724. 11117885. 10395612.	.8 YRS. ES YEAR 1995 1994 1993 1992 1991 1990 1988 1987 1986 1985 1984 1983 1982 1981 1980 1979	0.1858E BALANCES 8723169. 7777581. 7300800. 6833333. 6368919. 5794381. 5345177. 5120811. 4867648. 4615507. 4409264. 4101775. 3896153. 3734455. 3530410. 3321306. 2956341.	YEAR 1977 1976 1975 1974 1973 1972 1971 1970 1969 1968 1967 1966 1965 1964 1963 1962	28 BALANCES 2609203 2406659 2184249 2040069 1876774 1722309 162135 1472733 1375264 1183196 1048389 102443 986309 965579 929123 893803 849789	99. YEAR 1. 1959 9. 1956 9. 1956 4. 1955 5. 1954 7. 1953 3. 1952 4. 1951 6. 1949 7. 1948 6. 1946 6. 1946	BALANCES 779075. 746892. 712427. 687156. 662476. 637835. 606513. 568515. 535731. 511442. 485896. 243750. 179288. 177849. 159160. 155371. 0.
L1 SIMULA YEAR 2013 2012 2011 2010 2009 2008 2007 2006 2005 2004 2003 2002 2001 2000 1999 1998	30 ATED BALANCES 21814852. 21458963. 20273425. 19038814. 18582337. 18118126. 17566205. 16865870. 16143268. 15330177. 14644067. 13797946. 12843414. 12218095. 11621724. 11117885.	.8 YRS. ES YEAR 1995 1994 1993 1992 1991 1990 1989 1988 1987 1986 1985 1984 1983 1982 1981 1980	0.1858E BALANCES 8723169. 7777581. 7300800. 6833333. 6368919. 5794381. 5345177. 5120811. 4867648. 4615507. 4409264. 4101775. 3896153. 3734455. 3530410. 3321306.	YEAR 1977 1976 1975 1974 1973 1972 1971 1970 1969 1968 1967 1966 1965 1964 1963 1962	28 BALANCES 2609203 2406659 2184249 2040069 1876774 1722309 162135 1472733 1375264 1183196 1048388 102443 986309 965579 929122	99. YEAR 1. 1959 9. 1956 9. 1956 4. 1955 5. 1954 7. 1953 3. 1952 4. 1951 6. 1949 7. 1948 6. 1946 6. 1946	BALANCES 779075. 746892. 712427. 687156. 662476. 637835. 606513. 568515. 535731. 511442. 485896. 243750. 179288. 177849. 159160. 155371. 0.

DISP	MEAN		SSD		IV	REI	
L2		.9 YRS.	0.2062E	+13	29	100.0	0
	ATED BALANC						
YEAR	BALANCES	YEAR	BALANCES	YEAR	BALANCES	YEAR B	ALANCES
2013	21745393.	1995	8727706.		2598983		801700.
2012	21415163.	1994	7785135.		2396900	-	768210.
2011	20250222.	1993	7311217.		2175757	•	732303.
2010	19032004.	1992	6845948.		2033518		705520.
2009	18587115.	1991	6383004.		1872695		679248.
2008	18129410.	1990	5809323.		1721150		652938.
2007	17579845.	1989	5360367.	1971	1623428	. 1953	619876.
2006	16878895.	1988	5135389.		1478238		580085.
2005	16153909.	1987	4880737.		1384293		545496.
2004	15337682.	1986	4626399.		1195760		519430.
2003	14648313.	1985	4417414.		1064345		492219.
2002	13799385.	1984	4106898.		1043346		248784.
2001	12842992.	1983	3898135.		1007563		183404.
2000	12216712.	1982	3733241.		988536	. 1946	181180.
1999	11620112.	1981	3526165.		953144		161792.
1998	11116666.	1980	3314440.	1962	918252		157390.
1997	10395495.	1979	2947582.		874099		0.
1996	9440956.	1978	2773827.		835818		0.
DISP			SSD		IV	REI	
Г3		.2 YRS.	0.2021E	+13	29	100.0	0
	ATED BALANC						
YEAR	BALANCES	YEAR	BALANCES	YEAR			ALANCES
2013	21804257.	1995	8759515.		2585137		820559.
2012	21482602.	1994	7818701.		2384633		785929.
2011	20320063.	1993	7345693.		2165977		748605.
2010	19099004.	1992	6880421.		2027061		720093.
2009	18647554.	1991	6416521.		1870262		691873.
2008	18181380.	1990	5840856.		1723229		663528.
2007	17622877.	1989	5388846.		1630225		628502.
2006	16913628.	1988	5159817.	_	1489626	-	586957.
2005	16181609.	1987	4900297.		1399800		550908.
2004	15360005.	1986	4640544.		1214616		523708.
2003	14667113.	1985	4425883.		1085608		495632.
2002	13816463.	1984	4109753.		1066037		251497.
2001	12859990.	1983	3895775.		1030809		185501.
2000	10001010		2222122	4074			182727.
	12234949.	1982	3726403.		1011638		
1999	11640549.	1981	3515811.	1963	975636	. 1945	162866.
1998	11640549. 11139938.	1981 1980	3515811. 3301644.	1963 1962	975636 939915	. 1945 . 1944	162866. 158075.
	11640549.	1981	3515811.	1963 1962 1961	975636	. 1945 . 1944 . 0	162866.

DISP	MEA	N	SSD		IA	REI	
L4	25	.0 YRS.	0.1956E	:+13	28	100.0	00
SIMUL	ATED BALANC	ES					
YEAR	BALANCES	YEAR	BALANCES	YEAR	BALANCES	YEAR I	BALANCES
2013	21852633.	1995	8791962.	1977	2559414	1. 1959	837205.
2012	21523876.	1994	7853577.	1976	2361938	3. 1958	800302.
2011	20350321.	1993	7381899.	1975	2148109	9. 1957	760431.
2010	19116415.	1992	6916449.	1974	2015708	3. 1956	729514.
2009	18652285.	1991	6450416.	1973	1866610). 1955	699285.
2008	18175237.	1990	5870292.	1972	1727613	3. 1954	669386.
2007	17608721.	1989	5411561.	1971	1641872	2. 1953	633190.
2006	16894703.	1988	5174245.	1970	1506536	1952	590739.
2005	16161216.	1987	4905954.	1969	1419340). 1951	553938.
2004	15341329.	1986	4637999.	1968	1234448	3. 1950	526067.
2003	14652963.	1985	4416384.	1967	1104349	1949	497380.
2002	13808881.	1984	4094761.	1966	1083427	1. 1948	252708.
2001	12859870.	1983	3876603.	1965	1047408	3. 1947	186271.
2000	12242230.	1982	3704078.		1028317	1946	183166.
1999	11654611.	1981	3491129.	1963	993047	1945	163083.
1998	11159924.	1980	3275,305.		958205	. 1944	158163.
1997	10446840.	1979	2906197.	1961	913558	0	0.
1996	9499402.	1978	2732208.	1960	873836	i. 0	0.
DISP	MEA	N	SSD		IV	REI	
DISP L5		N .4 YRS.	SSD 0.1745E	+13	IV 27	REI 100.0	00
L5 SIMULA	24 ATED BALANC	.4 YRS. ES	0.1745E		27	100.0	
L5 SIMULA YEAR	24 ATED BALANC BALANCES	.4 YRS. ES YEAR	0.1745E	YEAR	27 BALANCES	100.0 YEAR F	BALANCES
L5 SIMULA YEAR 2013	24 ATED BALANC BALANCES 21893367.	.4 YRS. ES YEAR 1995	0.1745E BALANCES 8805603.	YEAR 1977	27 BALANCES 2529333	100.0 YEAR F 3. 1959	BALANCES 847449.
L5 SIMULA YEAR 2013 2012	24 ATED BALANC BALANCES 21893367. 21558062.	.4 YRS. ES YEAR 1995 1994	0.1745E BALANCES 8805603. 7872724.	YEAR 1977 1976	27 BALANCES	100.0 YEAR F 3. 1959). 1958	BALANCES 847449. 809301.
L5 SIMULA YEAR 2013 2012 2011	24 ATED BALANC BALANCES 21893367. 21558062. 20371028.	.4 YRS. ES YEAR 1995 1994 1993	0.1745E BALANCES 8805603. 7872724. 7406319.	YEAR 1977 1976 1975	27 BALANCES	100.0 YEAR F 3. 1959 0. 1958 5. 1957	BALANCES 847449. 809301. 768197.
L5 SIMULA YEAR 2013 2012 2011 2010	24 ATED BALANC BALANCES 21893367. 21558062. 20371028. 19119936.	.4 YRS. ES YEAR 1995 1994 1993 1992	0.1745E BALANCES 8805603. 7872724. 7406319. 6944992.	YEAR 1977 1976 1975 1974	27 BALANCES	100.0 YEAR F 3. 1959 9. 1958 6. 1957 8. 1956	847449. 847449. 809301. 768197. 736091.
L5 SIMULA YEAR 2013 2012 2011 2010 2009	24 ATED BALANC BALANCES 21893367. 21558062. 20371028. 19119936. 18638383.	.4 YRS. ES YEAR 1995 1994 1993 1992 1991	0.1745E BALANCES 8805603. 7872724. 7406319. 6944992. 6480531.	YEAR 1977 1976 1975 1974 1973	27 BALANCES	100.0 YEAR F 3. 1959 3. 1958 5. 1957 3. 1956 4. 1955	847449. 847449. 809301. 768197. 736091. 704645.
L5 SIMULA YEAR 2013 2012 2011 2010 2009	24 ATED BALANC BALANCES 21893367. 21558062. 20371028. 19119936. 18638383. 18145835.	.4 YRS. ES YEAR 1995 1994 1993 1992 1991 1990	0.1745E BALANCES 8805603. 7872724. 7406319. 6944992. 6480531. 5898559.	YEAR 1977 1976 1975 1974 1973 1972	27 BALANCES	YEAR F 3. 1959 9. 1958 6. 1957 6. 1956 1. 1955 7. 1954	847449. 847449. 809301. 768197. 736091. 704645. 673495.
L5 SIMULA YEAR 2013 2012 2011 2010 2009 2008 2007	24 ATED BALANC BALANCES 21893367. 21558062. 20371028. 19119936. 18638383. 18145835. 17566675.	.4 YRS. ES YEAR 1995 1994 1993 1992 1991 1990 1989	0.1745E BALANCES 8805603. 7872724. 7406319. 6944992. 6480531. 5898559. 5434889.	YEAR 1977 1976 1975 1974 1973 1972 1971	27 BALANCES	YEAR F 3. 1959 3. 1958 5. 1957 6. 1956 4. 1955 7. 1954 8. 1953	847449. 847449. 809301. 768197. 736091. 704645. 673495.
L5 SIMULA YEAR 2013 2012 2011 2010 2009 2008 2007 2006	24 ATED BALANC BALANCES 21893367. 21558062. 20371028. 19119936. 18638383. 18145835. 17566675. 16843745.	.4 YRS. ES YEAR 1995 1994 1993 1992 1991 1990 1989 1988	0.1745E BALANCES 8805603. 7872724. 7406319. 6944992. 6480531. 5898559. 5434889. 5190813.	YEAR 1977 1976 1975 1974 1973 1972 1971 1970	27 BALANCES	YEAR F 3. 1959 3. 1958 5. 1957 6. 1956 6. 1955 7. 1954 8. 1953 9. 1952	847449. 809301. 768197. 736091. 704645. 673495. 636101. 592620.
L5 SIMULA YEAR 2013 2012 2011 2010 2009 2008 2007 2006 2005	24 ATED BALANC BALANCES 21893367. 21558062. 20371028. 19119936. 18638383. 18145835. 17566675. 16843745.	.4 YRS. ES YEAR 1995 1994 1993 1992 1991 1990 1989 1988 1987	0.1745E BALANCES 8805603. 7872724. 7406319. 6944992. 6480531. 5898559. 5434889. 5190813. 4915386.	YEAR 1977 1976 1975 1974 1973 1972 1971 1970 1969	27 BALANCES	YEAR F 3. 1959 3. 1958 5. 1957 6. 1956 6. 1955 7. 1954 7. 1953 8. 1952 8. 1951	847449. 809301. 768197. 736091. 704645. 673495. 636101. 592620. 555030.
L5 SIMULA YEAR 2013 2012 2011 2010 2009 2008 2007 2006 2005 2004	24 ATED BALANCES 21893367. 21558062. 20371028. 19119936. 18638383. 18145835. 17566675. 16843745. 16106102. 15287214.	.4 YRS. ES YEAR 1995 1994 1993 1992 1991 1990 1989 1988 1987 1986	0.1745E BALANCES 8805603. 7872724. 7406319. 6944992. 6480531. 5898559. 5434889. 5190813. 4915386. 4640766.	YEAR 1977 1976 1975 1974 1973 1972 1971 1970 1969 1968	27 BALANCES	YEAR F 3. 1959 3. 1958 5. 1957 6. 1956 6. 1955 7. 1954 7. 1953 8. 1952 8. 1951 8. 1950	847449. 809301. 768197. 736091. 704645. 673495. 636101. 592620. 555030.
L5 SIMULA YEAR 2013 2012 2011 2010 2009 2008 2007 2006 2005 2004 2003	24 ATED BALANCES BALANCES 21893367. 21558062. 20371028. 19119936. 18638383. 18145835. 17566675. 16843745. 16106102. 15287214. 14604171.	.4 YRS. ES YEAR 1995 1994 1993 1992 1991 1990 1989 1988 1987 1986 1985	0.1745E BALANCES 8805603. 7872724. 7406319. 6944992. 6480531. 5898559. 5434889. 5190813. 4915386. 4640766. 4413090.	YEAR 1977 1976 1975 1974 1973 1972 1971 1970 1969 1968 1967	27 BALANCES 2529333 2332840 2121996 1995253 1854404 1724797 1647212 1516989 1431514 1245964 1114371	YEAR F 3. 1959 3. 1958 5. 1956 4. 1955 4. 1953 6. 1952 4. 1951 6. 1949	847449. 809301. 768197. 736091. 704645. 673495. 636101. 592620. 555030. 526626. 497627.
L5 SIMULA YEAR 2013 2012 2011 2010 2009 2008 2007 2006 2005 2004 2003 2002	24 ATED BALANCES 21893367. 21558062. 20371028. 19119936. 18638383. 18145835. 17566675. 16843745. 16106102. 15287214. 14604171. 13767976.	.4 YRS. ES YEAR 1995 1994 1993 1992 1991 1990 1989 1988 1987 1986 1985 1984	0.1745E BALANCES 8805603. 7872724. 7406319. 6944992. 6480531. 5898559. 5434889. 5190813. 4915386. 4640766. 4413090. 4085864.	YEAR 1977 1976 1975 1974 1973 1972 1971 1970 1969 1968 1967	27 BALANCES	YEAR F 3. 1959 3. 1958 5. 1956 4. 1955 4. 1953 6. 1952 4. 1951 4. 1950 4. 1949 6. 1948	847449. 809301. 768197. 736091. 704645. 673495. 636101. 592620. 555030. 526626. 497627. 252797.
L5 SIMULA YEAR 2013 2012 2011 2010 2009 2008 2007 2006 2005 2004 2003 2002 2001	24 ATED BALANCES 21893367. 21558062. 20371028. 19119936. 18638383. 18145835. 17566675. 16843745. 16106102. 15287214. 14604171. 13767976. 12827861.	.4 YRS. ES YEAR 1995 1994 1993 1992 1991 1990 1989 1988 1987 1986 1985 1984 1983	0.1745E BALANCES 8805603. 7872724. 7406319. 6944992. 6480531. 5898559. 5434889. 5190813. 4915386. 4640766. 4413090. 4085864. 3862492.	YEAR 1977 1976 1975 1974 1973 1972 1971 1970 1969 1968 1967 1966	27 BALANCES 2529333 2332840 2121996 1995253 1854404 1724797 1647212 1516989 1431514 1245964 1114371 1092232 1055785	YEAR F 3. 1959 3. 1958 5. 1957 6. 1956 6. 1955 7. 1954 7. 1953 7. 1952 7. 1950 7. 1949 7. 1948 7. 1948	847449. 809301. 768197. 736091. 704645. 673495. 636101. 592620. 555030. 526626. 497627. 252797.
L5 SIMULX YEAR 2013 2012 2011 2010 2009 2008 2007 2006 2005 2004 2003 2002 2001 2000	24 ATED BALANCES 21893367. 21558062. 20371028. 19119936. 18638383. 18145835. 17566675. 16843745. 16106102. 15287214. 14604171. 13767976. 12827861. 12219279.	.4 YRS. ES YEAR 1995 1994 1993 1992 1991 1990 1989 1988 1987 1986 1985 1984 1983	0.1745E BALANCES 8805603. 7872724. 7406319. 6944992. 6480531. 5898559. 5434889. 5190813. 4915386. 4640766. 4413090. 4085864. 3862492. 3685248.	YEAR 1977 1976 1975 1974 1973 1972 1971 1970 1969 1968 1967 1966 1965	27 BALANCES 2529333 2332840 2121996 1995253 1854404 1724797 1647212 1516989 1431514 1245964 1114371 1092232 1055785	YEAR F 3. 1959 3. 1958 3. 1957 4. 1956 4. 1953 4. 1953 4. 1952 4. 1951 4. 1949 4. 1948 4. 1947 4. 1946	847449. 809301. 768197. 736091. 704645. 673495. 636101. 592620. 555030. 526626. 497627. 252797. 186294. 183169.
L5 SIMULX YEAR 2013 2012 2011 2010 2009 2008 2007 2006 2005 2004 2003 2002 2001 2000 1999	24 ATED BALANCES 21893367. 21558062. 20371028. 19119936. 18638383. 18145835. 17566675. 16843745. 16106102. 15287214. 14604171. 13767976. 12827861. 12219279. 11640509.	.4 YRS. ES YEAR 1995 1994 1993 1999 1989 1988 1987 1986 1985 1984 1983 1982 1981	0.1745E BALANCES 8805603. 7872724. 7406319. 6944992. 6480531. 5898559. 5434889. 5190813. 4915386. 4640766. 4413090. 4085864. 3862492. 3685248. 3468257.	YEAR 1977 1976 1975 1974 1973 1972 1971 1970 1969 1968 1967 1966 1965 1964 1963	27 BALANCES	YEAR F 3. 1959 3. 1958 3. 1957 4. 1956 4. 1953 4. 1953 4. 1952 4. 1950 4. 1949 4. 1948 4. 1947 4. 1946 4. 1945	847449. 809301. 768197. 736091. 704645. 673495. 636101. 592620. 555030. 526626. 497627. 252797. 186294. 183169. 163083.
L5 SIMULX YEAR 2013 2012 2011 2010 2009 2008 2007 2006 2005 2004 2003 2002 2001 2000 1999 1998	24 ATED BALANCES 21893367. 21558062. 20371028. 19119936. 18638383. 18145835. 17566675. 16843745. 16106102. 15287214. 14604171. 13767976. 12827861. 12219279. 11640509. 11154154.	.4 YRS. ES YEAR 1995 1994 1993 1992 1991 1990 1988 1987 1986 1985 1984 1983 1982 1981	0.1745E BALANCES 8805603. 7872724. 7406319. 6944992. 6480531. 5898559. 5434889. 5190813. 4915386. 4640766. 4413090. 4085864. 3862492. 3685248. 3468257. 3249227.	YEAR 1977 1976 1975 1974 1973 1972 1971 1970 1968 1967 1966 1965 1964 1963 1962	27 BALANCES 2529333 2332840 2121996 1995253 1854404 1724797 1647212 1516989 1431514 1245964 1114371 1092232 1055785 1037161 1002989 969259	YEAR F 3. 1959 3. 1958 5. 1957 6. 1956 6. 1953 7. 1954 7. 1952 7. 1950 7. 1949 7. 1948 7. 1946 7. 1945 7. 1945	847449. 809301. 768197. 736091. 704645. 673495. 636101. 592620. 555030. 526626. 497627. 252797. 186294. 183169. 163083. 158163.
L5 SIMULZ YEAR 2013 2012 2011 2010 2009 2008 2007 2006 2005 2004 2003 2002 2001 2000 1999	24 ATED BALANCES 21893367. 21558062. 20371028. 19119936. 18638383. 18145835. 17566675. 16843745. 16106102. 15287214. 14604171. 13767976. 12827861. 12219279. 11640509.	.4 YRS. ES YEAR 1995 1994 1993 1999 1989 1988 1987 1986 1985 1984 1983 1982 1981	0.1745E BALANCES 8805603. 7872724. 7406319. 6944992. 6480531. 5898559. 5434889. 5190813. 4915386. 4640766. 4413090. 4085864. 3862492. 3685248. 3468257.	YEAR 1977 1976 1975 1974 1973 1972 1971 1969 1968 1967 1966 1965 1964 1963 1962	27 BALANCES	YEAR F 3. 1959 3. 1958 5. 1957 6. 1956 6. 1955 7. 1954 7. 1953 7. 1952 7. 1950 7. 1949 7. 1946 7. 1946 7. 1945 7. 1944 7. 1944	847449. 809301. 768197. 736091. 704645. 673495. 636101. 592620. 555030. 526626. 497627. 252797. 186294. 183169. 163083.

DISP	MEA	N	SSD		IV	REI	
R1	30	.6 YRS.	0.1411E	+13	24	100.	00
SIMUL	ATED BALANC	ES					- *
YEAR	BALANCES	YEAR	BALANCES	YEAR	BALANCES	YEAR	BALANCES
2013	21958656.	1995	8724233.	1977	2620489		
2012	21577457.	1994	7779451.		2420320		
2011	20367976.	1993	7302046.		2199755		
2010	19108099.	1992	6833901.	1974	2056952		
2009	18627758.	1991	6368626.		1894624		650352.
2008	18144116.	1990	5792543.	1972	1740563	. 1954	625941.
2007	17577144.	1989	5341020.		1639576		
2006	16865455.	1988	5114615.	1970	1490407		
2005	16134601.	1987	4860290.	1969	1391833	. 1951	526498.
2004	15315872.	1986	4607707.	1968	1197908	. 1950	503608.
2003	14626609.	1985	4401837.	1967	1060326		
2002	13779395.	1984	4095279.	1966	1033240	. 1948	238605.
2001	12824540.	1983	3891037.	1965	991994		
2000	12199957.	1982	3731540.	1964	968261		
1999	11606164.	1981	3530392.	1963	928997	. 1945	155019.
1998	11106718.	1980	3324562.	1962	891080	. 1944	
1997	10389757.	1979	2962532.		844707	. 0	
1996	9437430.	1978	2792396.	1960	804979	. 0	0.
DISP	MEA		SSD		IV	REI	
R2	27	.6 YRS.	SSD 0.1920E	+13	IV 28	REI 100.	00
R2		.6 YRS.		+13	28		00
R2 SIMULA YEAR	27 ATED BALANCI BALANCES	.6 YRS. ES YEAR	0.1920E BALANCES	YEAR	28 BALANCES	100. YEAR	BALANCES
R2 SIMULA YEAR 2013	27 ATED BALANCES BALANCES 21893509.	.6 YRS. ES YEAR 1995	0.1920E BALANCES 8752386.	YEAR 1977	28 BALANCES 2620393	100. YEAR . 1959	BALANCES 796403.
R2 SIMULA YEAR 2013 2012	27 ATED BALANCI BALANCES 21893509. 21537209.	.6 YRS. ES YEAR 1995 1994	0.1920E BALANCES 8752386. 7802575.	YEAR 1977 1976	28 BALANCES 2620393 2422375	100. YEAR . 1959 . 1958	BALANCES 796403. 761594.
R2 SIMULA YEAR 2013 2012 2011	27 ATED BALANCES BALANCES 21893509.	.6 YRS. ES YEAR 1995 1994 1993	0.1920E BALANCES 8752386. 7802575. 7320954.	YEAR 1977 1976 1975	28 BALANCES 2620393 2422375 2204285	100. YEAR . 1959 . 1958 . 1957	BALANCES 796403. 761594. 724659.
R2 SIMULA YEAR 2013 2012 2011 2010	27 ATED BALANCE BALANCES 21893509. 21537209. 20349522. 19110797.	.6 YRS. ES YEAR 1995 1994 1993 1992	0.1920E BALANCES 8752386. 7802575. 7320954. 6848507.	YEAR 1977 1976 1975 1974	28 BALANCES 2620393 2422375 2204285 2064115	100. YEAR . 1959 . 1958 . 1957 . 1956	BALANCES 796403. 761594. 724659. 697114.
R2 SIMULA YEAR 2013 2012 2011 2010 2009	27 ATED BALANCES BALANCES 21893509. 21537209. 20349522. 19110797. 18649267.	.6 YRS. ES YEAR 1995 1994 1993 1992	0.1920E BALANCES 8752386. 7802575. 7320954. 6848507. 6379073.	YEAR 1977 1976 1975 1974 1973	28 BALANCES 2620393 2422375 2204285 2064115 1904419	100. YEAR . 1959 . 1958 . 1957 . 1956	BALANCES 796403. 761594. 724659. 697114. 670408.
R2 SIMULA YEAR 2013 2012 2011 2010 2009 2008	27 ATED BALANCES BALANCES 21893509. 21537209. 20349522. 19110797. 18649267. 18180205.	.6 YRS. ES YEAR 1995 1994 1993 1992 1991	0.1920E BALANCES 8752386. 7802575. 7320954. 6848507. 6379073. 5799515.	YEAR 1977 1976 1975 1974 1973 1972	28 BALANCES 2620393 2422375 2204285 2064115 1904419 1753011	100. YEAR . 1959 . 1958 . 1957 . 1956 . 1955	BALANCES 796403. 761594. 724659. 697114. 670408. 644019.
R2 SIMULA YEAR 2013 2012 2011 2010 2009 2008 2007	27 ATED BALANCES BALANCES 21893509. 21537209. 20349522. 19110797. 18649267. 18180205. 17623978.	.6 YRS. ES YEAR 1995 1994 1993 1992 1991 1990 1989	0.1920E BALANCES 8752386. 7802575. 7320954. 6848507. 6379073. 5799515. 5345440.	YEAR 1977 1976 1975 1974 1973 1972	28 BALANCES 2620393 2422375 2204285 2064115 1904419 1753011 1654526	100. YEAR . 1959 . 1958 . 1957 . 1956 . 1955 . 1954	BALANCES 796403. 761594. 724659. 697114. 670408. 644019. 611236.
R2 SIMULA YEAR 2013 2012 2011 2010 2009 2008 2007 2006	27 ATED BALANCES BALANCES 21893509. 21537209. 20349522. 19110797. 18649267. 18180205. 17623978. 16919995.	.6 YRS. ES YEAR 1995 1994 1993 1992 1991 1990 1989 1988	0.1920E BALANCES 8752386. 7802575. 7320954. 6848507. 6379073. 5799515. 5345440. 5116785.	YEAR 1977 1976 1975 1974 1973 1972 1971	28 BALANCES 2620393 2422375 2204285 2064115 1904419 1753011 1654526 1507702	100. YEAR . 1959 . 1958 . 1957 . 1956 . 1955 . 1954 . 1953	BALANCES 796403. 761594. 724659. 697114. 670408. 644019. 611236. 572049.
R2 SIMULA YEAR 2013 2012 2011 2010 2009 2008 2007 2006 2005	27 ATED BALANCES 21893509. 21537209. 20349522. 19110797. 18649267. 18180205. 17623978. 16919995.	.6 YRS. ES YEAR 1995 1994 1993 1992 1991 1990 1989 1988 1987	0.1920E BALANCES 8752386. 7802575. 7320954. 6848507. 6379073. 5799515. 5345440. 5116785. 4860267.	YEAR 1977 1976 1975 1974 1973 1972 1971 1970	28 BALANCES 2620393 2422375 2204285 2064115 1904419 1753011 1654526 1507702 1411313	100. YEAR . 1959 . 1957 . 1956 . 1955 . 1954 . 1953 . 1952	796403. 761594. 724659. 697114. 670408. 644019. 611236. 572049. 538335.
R2 SIMULA YEAR 2013 2012 2011 2010 2009 2008 2007 2006 2005 2004	27 ATED BALANCES 21893509. 21537209. 20349522. 19110797. 18649267. 18180205. 17623978. 16919995. 16194377. 15378820.	.6 YRS. ES YEAR 1995 1994 1993 1992 1991 1990 1989 1988 1987 1986	0.1920E BALANCES 8752386. 7802575. 7320954. 6848507. 6379073. 5799515. 5345440. 5116785. 4860267. 4605781.	YEAR 1977 1976 1975 1974 1973 1972 1971 1970 1969	28 BALANCES 2620393 2422375 2204285 2064115 1904419 1753011 1654526 1507702 1411313 1219535	100. YEAR . 1959 . 1957 . 1956 . 1955 . 1954 . 1953 . 1952 . 1951	796403. 761594. 724659. 697114. 670408. 644019. 611236. 572049. 538335. 513363.
R2 SIMULA YEAR 2013 2012 2011 2010 2009 2008 2007 2006 2005 2004 2003	27 ATED BALANCES BALANCES 21893509. 21537209. 20349522. 19110797. 18649267. 18180205. 17623978. 16919995. 16194377. 15378820. 14690740.	.6 YRS. ES YEAR 1995 1994 1993 1992 1991 1990 1989 1988 1987 1986 1985	0.1920E BALANCES 8752386. 7802575. 7320954. 6848507. 6379073. 5799515. 5345440. 5116785. 4860267. 4605781. 4398312.	YEAR 1977 1976 1975 1974 1973 1972 1971 1970 1969 1968 1967	28 BALANCES 2620393 2422375 2204285 2064115 1904419 1753011 1654526 1507702 1411313 1219535 1084180	100. YEAR . 1959 . 1957 . 1956 . 1954 . 1953 . 1952 . 1951 . 1950 . 1949	796403. 761594. 724659. 697114. 670408. 644019. 611236. 572049. 538335. 513363. 487367.
R2 SIMULA YEAR 2013 2012 2011 2010 2009 2008 2007 2006 2005 2004 2003 2002	27 ATED BALANCES 21893509. 21537209. 20349522. 19110797. 18649267. 18180205. 17623978. 16919995. 16194377. 15378820. 14690740. 13842962.	.6 YRS. ES YEAR 1995 1994 1993 1992 1991 1990 1989 1988 1987 1986 1985 1984	0.1920E BALANCES 8752386. 7802575. 7320954. 6848507. 6379073. 5799515. 5345440. 5116785. 4860267. 4605781. 4398312. 4090695.	YEAR 1977 1976 1975 1974 1973 1972 1971 1970 1969 1968 1967	28 BALANCES 2620393 2422375 2204285 2064115 1904419 1753011 1654526 1507702 1411313 1219535 1084180 1058995	100. YEAR . 1959 . 1957 . 1956 . 1954 . 1953 . 1952 . 1951 . 1950 . 1949	796403. 761594. 724659. 697114. 670408. 644019. 611236. 572049. 538335. 513363. 487367. 244787.
R2 SIMULA YEAR 2013 2012 2011 2010 2009 2008 2007 2006 2005 2004 2003 2002 2001	27 ATED BALANCES 21893509. 21537209. 20349522. 19110797. 18649267. 18180205. 17623978. 16919995. 16194377. 15378820. 14690740. 13842962. 12886680.	.6 YRS. ES YEAR 1995 1994 1993 1992 1991 1990 1989 1988 1987 1986 1985 1984 1983	0.1920E BALANCES 8752386. 7802575. 7320954. 6848507. 6379073. 5799515. 5345440. 5116785. 4860267. 4605781. 4398312. 4090695. 3885970.	YEAR 1977 1976 1975 1974 1973 1972 1971 1969 1968 1967 1966	28 BALANCES 2620393 2422375 2204285 2064115 1904419 1753011 1654526 1507702 1411313 1219535 1084180 1058995 1019115	100. YEAR . 1959 . 1956 . 1956 . 1954 . 1952 . 1951 . 1950 . 1949 . 1948	796403. 761594. 724659. 697114. 670408. 644019. 611236. 572049. 538335. 513363. 487367. 244787. 179819.
R2 SIMULA YEAR 2013 2012 2011 2010 2009 2008 2007 2006 2005 2004 2003 2002 2001 2000	27 ATED BALANCES 21893509. 21537209. 20349522. 19110797. 18649267. 18180205. 17623978. 16919995. 16194377. 15378820. 14690740. 13842962. 12886680. 12259478.	.6 YRS. ES YEAR 1995 1994 1993 1992 1991 1990 1989 1988 1987 1986 1985 1984 1983	0.1920E BALANCES 8752386. 7802575. 7320954. 6848507. 6379073. 5799515. 5345440. 5116785. 4860267. 4605781. 4398312. 4090695. 3885970. 3726235.	YEAR 1977 1976 1975 1974 1973 1972 1971 1969 1968 1967 1966 1965	28 BALANCES 2620393 2422375 2204285 2064115 1904419 1753011 1654526 1507702 1411313 1219535 1084180 1058995 1019115 996237	100. YEAR . 1959 . 1958 . 1956 . 1954 . 1953 . 1952 . 1951 . 1950 . 1949 . 1948 . 1947	796403. 761594. 724659. 697114. 670408. 644019. 611236. 572049. 538335. 513363. 487367. 244787. 179819.
R2 SIMULA YEAR 2013 2012 2011 2010 2009 2008 2007 2006 2005 2004 2003 2002 2001 2000 1999	27 ATED BALANCES 21893509. 21537209. 20349522. 19110797. 18649267. 18180205. 17623978. 16919995. 16194377. 15378820. 14690740. 13842962. 12886680. 12259478. 11661185.	.6 YRS. ES YEAR 1995 1994 1993 1992 1991 1990 1989 1988 1987 1986 1985 1984 1983 1982	0.1920E BALANCES 8752386. 7802575. 7320954. 6848507. 6379073. 5799515. 5345440. 5116785. 4860267. 4605781. 4398312. 4090695. 3885970. 3726235. 3525094.	YEAR 1977 1976 1975 1974 1973 1972 1971 1969 1968 1967 1966 1965 1964	28 BALANCES 2620393 2422375 2204285 2064115 1904419 1753011 1654526 1507702 1411313 1219535 1084180 1058995 1019115 996237 957342	100. YEAR . 1959 . 1958 . 1956 . 1954 . 1953 . 1952 . 1951 . 1950 . 1949 . 1948 . 1947 . 1946	796403. 761594. 724659. 697114. 670408. 644019. 611236. 572049. 538335. 513363. 487367. 244787. 179819. 177967.
R2 SIMULA YEAR 2013 2012 2011 2010 2009 2008 2007 2006 2005 2004 2003 2002 2001 2000 1999 1998	27 ATED BALANCES 21893509. 21537209. 20349522. 19110797. 18649267. 18180205. 17623978. 16919995. 16194377. 15378820. 14690740. 13842962. 12886680. 12259478. 11661185. 11155398.	.6 YRS. ES YEAR 1995 1994 1993 1992 1991 1990 1989 1988 1987 1986 1985 1984 1983 1982 1981	0.1920E BALANCES 8752386. 7802575. 7320954. 6848507. 6379073. 5799515. 5345440. 5116785. 4860267. 4605781. 4398312. 4090695. 3885970. 3726235. 3525094. 3319630.	YEAR 1977 1976 1975 1974 1973 1972 1971 1970 1968 1967 1966 1965 1964 1963	28 BALANCES 2620393 2422375 2204285 2064115 1904419 1753011 1654526 1507702 1411313 1219535 1084180 1058995 1019115 996237 957342 919388	100. YEAR . 1959 . 1958 . 1956 . 1954 . 1953 . 1952 . 1951 . 1950 . 1949 . 1948 . 1947 . 1946 . 1944	796403. 761594. 724659. 697114. 670408. 644019. 611236. 572049. 538335. 513363. 487367. 244787. 179819. 177967. 158989.
R2 SIMULA YEAR 2013 2012 2011 2010 2009 2008 2007 2006 2005 2004 2003 2002 2001 2000 1999	27 ATED BALANCES 21893509. 21537209. 20349522. 19110797. 18649267. 18180205. 17623978. 16919995. 16194377. 15378820. 14690740. 13842962. 12886680. 12259478. 11661185.	.6 YRS. ES YEAR 1995 1994 1993 1992 1991 1990 1989 1988 1987 1986 1985 1984 1983 1982	0.1920E BALANCES 8752386. 7802575. 7320954. 6848507. 6379073. 5799515. 5345440. 5116785. 4860267. 4605781. 4398312. 4090695. 3885970. 3726235. 3525094.	YEAR 1977 1976 1975 1974 1973 1972 1971 1969 1968 1967 1966 1965 1964	28 BALANCES 2620393 2422375 2204285 2064115 1904419 1753011 1654526 1507702 1411313 1219535 1084180 1058995 1019115 996237 957342	100. YEAR . 1959 . 1958 . 1956 . 1954 . 1953 . 1952 . 1951 . 1950 . 1949 . 1948 . 1947 . 1946 . 1944	796403. 761594. 724659. 697114. 670408. 644019. 611236. 572049. 538335. 513363. 487367. 244787. 179819. 177967. 158989.

DISP	MEA	N	SSD		IV	REI	
R3	25	.7 YRS.	0.2201E	+13	30	100.00	
SIMUI	ATED BALANC	ES					
YEAR	BALANCES	YEAR	BALANCES	YEAR	BALANCES Y	EAR BAL	ANCES
2013	21789314.	1995	8780331.	1977	2591298.	1959 [.]	818675.
2012	21447168.	1994	7832251.	1976	2397064.	1.958	782681.
2011	20270363.	1993	7350837.	1975	2183330.	⁻ 1957	744312.
2010	19041482.	1992	6876582.	1974	2047784.		715150.
2009	18588571.	1991	6403592.	1973	1892765.	1955	686697.
2008	18126576.	1990	5819261.	1972	1746022.	1954	658490.
2007	17576557.	1989	5359615.	1971	1652078.	1953	623874.
2006	16878582.	1988	5124549.	1970	1509636.	1952	582897.
2005	16159185.	1987	4860935.	1969	1417434.	1951	547463.
2004	15350289.	1986	4599155.	1968	1229664.	1950	520851.
2003	14669245.	1,985	4384543.	1967	1098109.	1949	493300.
2002	13828885.	1984	4070413.	1966	1076220.		249567.
2001	12880623.	1983	3860202.	1965	1038947.	1947	183873.
2000	12261522.	1982	3696119.	1964	1017973.	1946	181383.
1999	11670691.	1981	3492012.	1963	980298.	1945	161797.
1998	11171232.	1980	3285166.	1962	942932.	1944	157265.
1997	10451886.	1979	2924666.	1961	896203.	0	0.
1996	9496707.	1978	2758272.	1960	855340.	0	0.
DISF	MEA	N	SSD		ĬV	REI	
DISF R4		N .8 YRS.	SSD 0.2117E	+13	ÍV 30	REI 100.00	
R4		.8 YRS.		+13			
R4	24	.8 YRS.	0.2117E	YEAR	30	100.00 EAR BAL	ANCES
R4 SIMUL	24 ATED BALANC	.8 YRS. ES YEAR 1995	0.2117E	YEAR 1977	30 BALANCES Y 2559628.	100.00 EAR BAL 1959	834867.
R4 SIMUL YEAR	24 ATED BALANC BALANCES	.8 YRS. ES YEAR	0.2117E BALANCES	YEAR	30 BALANCES Y	100.00 EAR BAL 1959 1958	834867. 797510.
R4 SIMUL YEAR 2013	24 ATED BALANCES BALANCES 21818106. 21474981. 20292819.	.8 YRS. ES YEAR 1995 1994 1993	0.2117E BALANCES 8809155. 7868260. 7391881.	YEAR 1977 1976 1975	30 BALANCES Y 2559628. 2369450. 2161412.	100.00 EAR BAL 1959 1958 1957	834867. 797510. 757698.
R4 SIMUL YEAR 2013 2012	24 ATED BALANCI BALANCES 21818106. 21474981.	.8 YRS. ES YEAR 1995 1994	0.2117E BALANCES 8809155. 7868260.	YEAR 1977 1976 1975 1974	30 BALANCES Y 2559628. 2369450.	100.00 EAR BAL 1959 1958 1957 1956	834867. 797510. 757698. 727053.
R4 SIMUL YEAR 2013 2012 2011	24 ATED BALANCES BALANCES 21818106. 21474981. 20292819.	.8 YRS. ES YEAR 1995 1994 1993	0.2117E BALANCES 8809155. 7868260. 7391881.	YEAR 1977 1976 1975	30 BALANCES Y 2559628. 2369450. 2161412.	100.00 TEAR BAL 1959 1958 1957 1956 1955	834867. 797510. 757698. 727053. 697115.
R4 SIMUL YEAR 2013 2012 2011 2010	24 ATED BALANCE BALANCES 21818106. 21474981. 20292819. 19056386.	.8 YRS. ES YEAR 1995 1994 1993 1992	0.2117E BALANCES 8809155. 7868260. 7391881. 6919979.	YEAR 1977 1976 1975 1974	30 BALANCES Y 2559628. 2369450. 2161412. 2032208.	100.00 TEAR BAL 1959 1958 1957 1956 1955	834867. 797510. 757698. 727053.
R4 SIMUL YEAR 2013 2012 2011 2010 2009	24 ATED BALANCES BALANCES 21818106. 21474981. 20292819. 19056386. 18594860.	.8 YRS. ES YEAR 1995 1994 1993 1992 1991	0.2117E BALANCES 8809155. 7868260. 7391881. 6919979. 6446773.	YEAR 1977 1976 1975 1974 1973	30 BALANCES Y 2559628. 2369450. 2161412. 2032208. 1883126.	100.00 EAR BAL 1959 1958 1957 1956 1955 1954	834867. 797510. 757698. 727053. 697115.
R4 SIMUL YEAR 2013 2012 2011 2010 2009 2008	24 ATED BALANCES 21818106. 21474981. 20292819. 19056386. 18594860. 18124129.	.8 YRS. ES YEAR 1995 1994 1993 1992 1991 1990 1989 1988	0.2117E BALANCES 8809155. 7868260. 7391881. 6919979. 6446773. 5860168.	YEAR 1977 1976 1975 1974 1973 1972	30 BALANCES Y 2559628. 2369450. 2161412. 2032208. 1883126. 1741109. 1650402. 1510148.	100.00 EAR BAL 1959 1958 1957 1956 1955 1954 1953 1952	834867. 797510. 757698. 727053. 697115. 667457. 631461. 589204.
R4 SIMUL YEAR 2013 2012 2011 2010 2009 2008 2007	24 ATED BALANCI BALANCES 21818106. 21474981. 20292819. 19056386. 18594860. 18124129. 17566323.	.8 YRS. ES YEAR 1995 1994 1993 1992 1991 1990 1989	0.2117E BALANCES 8809155. 7868260. 7391881. 6919979. 6446773. 5860168. 5396778.	YEAR 1977 1976 1975 1974 1973 1972	30 BALANCES Y 2559628. 2369450. 2161412. 2032208. 1883126. 1741109. 1650402.	100.00 EAR BAL 1959 1958 1957 1956 1955 1954 1953 1952	834867. 797510. 757698. 727053. 697115. 667457. 631461.
R4 SIMUL YEAR 2013 2012 2011 2010 2009 2008 2007 2006	24 ATED BALANCI BALANCES 21818106. 21474981. 20292819. 19056386. 18594860. 18124129. 17566323. 16862305.	.8 YRS. ES YEAR 1995 1994 1993 1992 1991 1990 1989 1988	0.2117E BALANCES 8809155. 7868260. 7391881. 6919979. 6446773. 5860168. 5396778. 5156841.	YEAR 1977 1976 1975 1974 1973 1972 1971	30 BALANCES Y 2559628. 2369450. 2161412. 2032208. 1883126. 1741109. 1650402. 1510148.	100.00 EAR BAL 1959 1958 1957 1956 1955 1954 1953 1952 1951 1950	834867. 797510. 757698. 727053. 697115. 667457. 631461. 589204. 552611. 524965.
R4 SIMUI YEAR 2013 2012 2011 2010 2009 2008 2007 2006 2005	24 ATED BALANCI BALANCES 21818106. 21474981. 20292819. 19056386. 18594860. 18124129. 17566323. 16862305. 16138968.	.8 YRS. ES YEAR 1995 1994 1993 1992 1991 1990 1989 1988 1987	0.2117E BALANCES 8809155. 7868260. 7391881. 6919979. 6446773. 5860168. 5396778. 5156841. 4887289.	YEAR 1977 1976 1975 1974 1973 1972 1971 1970 1969	30 BALANCES Y 2559628. 2369450. 2161412. 2032208. 1883126. 1741109. 1650402. 1510148. 1419918. 1234524. 1105843.	100.00 EAR BAL 1959 1958 1957 1956 1955 1954 1953 1952 1951 1950 1949	834867. 797510. 757698. 727053. 697115. 667457. 631461. 589204. 552611.
R4 SIMUI YEAR 2013 2012 2011 2010 2009 2008 2007 2006 2005 2004	24 ATED BALANCI BALANCES 21818106. 21474981. 20292819. 19056386. 18594860. 18124129. 17566323. 16862305. 16138968. 15328188.	.8 YRS. ES YEAR 1995 1994 1993 1992 1991 1990 1989 1988 1987 1986	0.2117E BALANCES 8809155. 7868260. 7391881. 6919979. 6446773. 5860168. 5396778. 5156841. 4887289. 4618454.	YEAR 1977 1976 1975 1974 1973 1972 1971 1970 1969 1968	30 BALANCES Y 2559628. 2369450. 2161412. 2032208. 1883126. 1741109. 1650402. 1510148. 1419918. 1234524.	100.00 EAR BAL 1959 1958 1957 1956 1955 1954 1953 1952 1951 1950 1949	834867. 797510. 757698. 727053. 697115. 667457. 631461. 589204. 552611. 524965.
R4 SIMUL YEAR 2013 2012 2011 2010 2009 2008 2007 2006 2005 2004 2003	24 ATED BALANCI BALANCES 21818106. 21474981. 20292819. 19056386. 18594860. 18124129. 17566323. 16862305. 16138968. 15328188. 14647062.	.8 YRS. ES YEAR 1995 1994 1993 1992 1991 1990 1989 1988 1987 1986 1985	0.2117E BALANCES 8809155. 7868260. 7391881. 6919979. 6446773. 5860168. 5396778. 5156841. 4887289. 4618454. 4395659.	YEAR 1977 1976 1975 1974 1973 1972 1971 1970 1969 1968	30 BALANCES Y 2559628. 2369450. 2161412. 2032208. 1883126. 1741109. 1650402. 1510148. 1419918. 1234524. 1105843. 1087089. 1052849.	100.00 EAR BAL 1959 1958 1957 1956 1955 1954 1953 1952 1951 1950 1949 1948 1947	834867. 797510. 757698. 727053. 697115. 667457. 631461. 589204. 552611. 524965. 496513.
R4 SIMUL YEAR 2013 2012 2011 2010 2009 2008 2007 2006 2005 2004 2003 2002	24 ATED BALANCI BALANCES 21818106. 21474981. 20292819. 19056386. 18594860. 18124129. 17566323. 16862305. 16138968. 15328188. 14647062. 13808349.	.8 YRS. ES YEAR 1995 1994 1993 1992 1991 1990 1989 1988 1987 1986 1985 1984	0.2117E BALANCES 8809155. 7868260. 7391881. 6919979. 6446773. 5860168. 5396778. 5156841. 4887289. 4618454. 4395659. 4072535.	YEAR 1977 1976 1975 1974 1973 1972 1971 1970 1969 1968 1967	30 BALANCES Y 2559628. 2369450. 2161412. 2032208. 1883126. 1741109. 1650402. 1510148. 1419918. 1234524. 1105843. 1087089.	100.00 EAR BAL 1959 1958 1957 1956 1955 1954 1953 1952 1951 1950 1949 1948 1947	834867. 797510. 757698. 727053. 697115. 667457. 631461. 589204. 552611. 524965. 496513. 252063.
R4 SIMUL YEAR 2013 2012 2011 2010 2009 2008 2007 2006 2005 2004 2003 2002 2001	24 ATED BALANCI BALANCES 21818106. 21474981. 20292819. 19056386. 18594860. 18124129. 17566323. 16862305. 16138968. 15328188. 14647062. 13808349. 12863592.	.8 YRS. ES YEAR 1995 1994 1993 1992 1991 1990 1989 1988 1987 1986 1985 1984 1983	0.2117E BALANCES 8809155. 7868260. 7391881. 6919979. 6446773. 5860168. 5396778. 5156841. 4887289. 4618454. 4395659. 4072535. 3853129.	YEAR 1977 1976 1975 1974 1973 1972 1971 1970 1969 1968 1967	30 BALANCES Y 2559628. 2369450. 2161412. 2032208. 1883126. 1741109. 1650402. 1510148. 1419918. 1234524. 1105843. 1087089. 1052849.	100.00 EAR BAL 1959 1958 1957 1956 1955 1954 1953 1952 1951 1950 1949 1948 1947 1946	834867. 797510. 757698. 727053. 697115. 667457. 631461. 589204. 552611. 524965. 496513. 252063. 185819. 182869. 162899.
R4 SIMUL YEAR 2013 2012 2011 2010 2009 2008 2007 2006 2005 2004 2003 2002 2001 2000 1999 1998	24 ATED BALANCI BALANCES 21818106. 21474981. 20292819. 19056386. 18594860. 18124129. 17566323. 16862305. 16138968. 15328188. 14647062. 13808349. 12863592. 12249791.	.8 YRS. ES YEAR 1995 1994 1993 1992 1991 1990 1989 1988 1987 1986 1985 1984 1983	0.2117E BALANCES 8809155. 7868260. 7391881. 6919979. 6446773. 5860168. 5396778. 5156841. 4887289. 4618454. 4395659. 4072535. 3853129. 3680355.	YEAR 1977 1976 1975 1974 1973 1972 1971 1970 1969 1968 1967	30 BALANCES Y 2559628. 2369450. 2161412. 2032208. 1883126. 1741109. 1650402. 1510148. 1419918. 1234524. 1105843. 1087089. 1052849. 1034382. 998340. 961587.	100.00 EAR BAL 1959 1958 1957 1956 1955 1954 1953 1952 1951 1950 1949 1948 1947 1946 1945 1944	834867. 797510. 757698. 727053. 697115. 667457. 631461. 589204. 552611. 524965. 496513. 252063. 185819. 182869.
R4 SIMUI YEAR 2013 2012 2011 2010 2009 2008 2007 2006 2005 2004 2003 2002 2001 2000 1999	24 ATED BALANCI BALANCES 21818106. 21474981. 20292819. 19056386. 18594860. 18124129. 17566323. 16862305. 16138968. 15328188. 14647062. 13808349. 12863592. 12249791. 11665735.	.8 YRS. ES YEAR 1995 1994 1993 1992 1991 1990 1989 1988 1987 1986 1985 1984 1983 1982	0.2117E BALANCES 8809155. 7868260. 7391881. 6919979. 6446773. 5860168. 5396778. 5156841. 4887289. 4618454. 4395659. 4072535. 3853129. 3680355. 3468746.	YEAR 1977 1976 1975 1974 1973 1972 1971 1970 1969 1968 1967 1966 1965	30 BALANCES Y 2559628. 2369450. 2161412. 2032208. 1883126. 1741109. 1650402. 1510148. 1419918. 1234524. 1105843. 1087089. 1052849. 1034382. 998340.	100.00 EAR BAL 1959 1958 1957 1956 1955 1954 1953 1952 1951 1950 1949 1948 1947 1946 1945 1944 0	834867. 797510. 757698. 727053. 697115. 667457. 631461. 589204. 552611. 524965. 496513. 252063. 185819. 182869. 162899.

DISE	MEA	N	SSD		IV	REI	
R5	24	.2 YRS.	0.17678	+13	27	100.00)
SIMUL	ATED BALANC					_	
YEAR	BALANCES	YEAR	BALANCES	YEAR	BALANCES Y	EAR BA	LANCES
2013	21887049.	1995	8814170.	1977	2513404.	1959	848992.
2012	21540315.	1994	7885430.	1976	2323018.	1958	810307.
2011	20344924.	1993	7419824.	1975	2120799.	1957	768767.
2010	19088336.	1992	6955708.	1974	2001983.	1956	736288.
2009	18602960.	1991	6486406.	1973	1865312.	1955	704586.
2008	18108836.	1990	5899772.	1972	1735041.	1954	673326.
2007	17531668.	1989	5433087.	1971	1653335.	1953	635933.
2006	16813947.	1988	5187699.	1970	1518292.	1952	592507.
2005	16082714.	1987	4911794.	1969	1429425.	1951	554976.
2004	15269521.	1986	4636706.	1968	1242654.	1950	526609.
2003	14590541.	1985	4408211.	1967	1111938.	1949	497624.
2002	13756985.	1984	4079734.	1966	1092198.	1948	252797.
2001	12818821.	1983	3854653.	1965	1058604.	1947	186294.
2000	12211805.	1982	3675187.	-	1042094.	1946	183169.
1999	11634441.	1981	3455472.	1963	1008576.	1945	163083.
1998	11149724.	1980	3233663.	1962	974158.	1944	158163.
1997	10446841.	1979	2860246.	1961	928702.	0	0.
1996	9510402.	1978	2684307.	1960	887431.	0	0.
DISP	. MEA	N	SSD		ıv	REI	
DISP 01		N .3 YRS.	SSD 0.1209E	+13	IV 22	REI 100.00	
01 SIMUL	36 ATED BALANC	.3 YRS. ES	0.1209E		22	100.00	
O1 SIMUL YEAR	36 ATED BALANC BALANCES	.3 YRS. ES YEAR	0.1209E	YEAR	22 BALANCES Y	100.00 EAR BA	LANCES
O1 SIMUL YEAR 2013	36 ATED BALANC BALANCES 22042318.	.3 YRS. ES YEAR 1995	0.1209E BALANCES 8727711.	YEAR 1977	22 BALANCES Y. 2598492.	100.00 EAR BA 1959	LANCES 746443.
01 SIMUL YEAR 2013 2012	36 ATED BALANC BALANCES 22042318. 21638103.	.3 YRS. ES YEAR 1995 1994	0.1209E BALANCES 8727711. 7782910.	YEAR 1977 1976	22 BALANCES Y. 2598492. 2397755.	100.00 EAR BA 1959 1958	LANCES 746443. 714130.
01 SIMUL YEAR 2013 2012 2011	36 ATED BALANC BALANCES 22042318. 21638103. 20410004.	.3 YRS. ES YEAR 1995 1994 1993	0.1209E BALANCES 8727711. 7782910. 7304305.	YEAR 1977 1976 1975	22 BALANCES Y. 2598492. 2397755. 2176524.	100.00 EAR BA 1959 1958 1957	LANCES 746443. 714130. 680022.
01 SIMUL YEAR 2013 2012 2011 2010	36 ATED BALANC BALANCES 22042318. 21638103. 20410004. 19133135.	.3 YRS. ES YEAR 1995 1994 1993 1992	0.1209E BALANCES 8727711. 7782910. 7304305. 6834880.	YEAR 1977 1976 1975 1974	22 BALANCES Y 2598492. 2397755. 2176524. 2033045.	100.00 EAR BA 1959 1958 1957 1956	LANCES 746443. 714130. 680022. 655613.
01 SIMUL YEAR 2013 2012 2011 2010 2009	36 ATED BALANC BALANCES 22042318. 21638103. 20410004. 19133135. 18638123.	.3 YRS. ES YEAR 1995 1994 1993 1992 1991	0.1209E BALANCES 8727711. 7782910. 7304305. 6834880. 6368123.	YEAR 1977 1976 1975 1974 1973	22 BALANCES Y 2598492. 2397755. 2176524. 2033045. 1870145.	100.00 EAR BA 1959 1958 1957 1956 1955	LANCES 746443. 714130. 680022. 655613. 632349.
01 SIMUL YEAR 2013 2012 2011 2010 2009 2008	36 ATED BALANC BALANCES 22042318. 21638103. 20410004. 19133135. 18638123. 18143839.	.3 YRS. ES YEAR 1995 1994 1993 1992 1991	0.1209E BALANCES 8727711. 7782910. 7304305. 6834880. 6368123. 5789905.	YEAR 1977 1976 1975 1974 1973 1972	22 BALANCES Y. 2598492. 2397755. 2176524. 2033045. 1870145. 1715533.	100.00 EAR BA 1959 1958 1957 1956 1955 1954	TANCES 746443. 714130. 680022. 655613. 632349. 609663.
01 SIMUL YEAR 2013 2012 2011 2010 2009 2008 2007	36 ATED BALANC BALANCES 22042318. 21638103. 20410004. 19133135. 18638123. 18143839. 17569813.	.3 YRS. ES YEAR 1995 1994 1993 1992 1991 1990 1989	0.1209E BALANCES 8727711. 7782910. 7304305. 6834880. 6368123. 5789905. 5335453.	YEAR 1977 1976 1975 1974 1973 1972	22 BALANCES Y. 2598492. 2397755. 2176524. 2033045. 1870145. 1715533. 1614129.	100.00 EAR BA 1959 1958 1957 1956 1955 1954 1953	TANCES 746443. 714130. 680022. 655613. 632349. 609663. 580761.
01 SIMUL YEAR 2013 2012 2011 2010 2009 2008 2007 2006	36 ATED BALANC BALANCES 22042318. 21638103. 20410004. 19133135. 18638123. 18143839. 17569813. 16853845.	.3 YRS. ES YEAR 1995 1994 1993 1992 1991 1990 1989 1988	0.1209E BALANCES 8727711. 7782910. 7304305. 6834880. 6368123. 5789905. 5335453. 5106128.	YEAR 1977 1976 1975 1974 1973 1972 1971 1970	22 BALANCES Y. 2598492. 2397755. 2176524. 2033045. 1870145. 1715533. 1614129. 1464648.	100.00 EAR BA 1959 1958 1957 1956 1955 1954 1953 1952	TANCES 746443. 714130. 680022. 655613. 632349. 609663. 580761. 545519.
01 SIMUL YEAR 2013 2012 2011 2010 2009 2008 2007 2006 2005	36 ATED BALANC BALANCES 22042318. 21638103. 20410004. 19133135. 18638123. 18143839. 17569813. 16853845. 16120765.	.3 YRS. ES YEAR 1995 1994 1993 1992 1991 1990 1989 1988 1987	0.1209E BALANCES 8727711. 7782910. 7304305. 6834880. 6368123. 5789905. 5335453. 5106128. 4849345.	YEAR 1977 1976 1975 1974 1973 1972 1971 1970 1969	22 BALANCES Y. 2598492. 2397755. 2176524. 2033045. 1870145. 1715533. 1614129. 1464648. 1365819.	100.00 EAR BA 1959 1958 1957 1956 1955 1954 1953 1952 1951	TANCES 746443. 714130. 680022. 655613. 632349. 609663. 580761. 545519. 515760.
01 SIMUL YEAR 2013 2012 2011 2010 2009 2008 2007 2006 2005 2004	36 ATED BALANC BALANCES 22042318. 21638103. 20410004. 19133135. 18638123. 18143839. 17569813. 16853845. 16120765.	.3 YRS. ES YEAR 1995 1994 1993 1992 1991 1990 1989 1988 1987	0.1209E BALANCES 8727711. 7782910. 7304305. 6834880. 6368123. 5789905. 5335453. 5106128. 4849345. 4594624.	YEAR 1977 1976 1975 1974 1973 1972 1971 1970 1969 1968	22 BALANCES Y. 2598492. 2397755. 2176524. 2033045. 1870145. 1715533. 1614129. 1464648. 1365819. 1171532.	100.00 EAR BA 1959 1958 1957 1956 1955 1954 1953 1952 1951 1950	TANCES 746443. 714130. 680022. 655613. 632349. 609663. 580761. 545519. 515760. 494785.
01 SIMUL YEAR 2013 2012 2011 2010 2009 2008 2007 2006 2005 2004 2003	36 ATED BALANC BALANCES 22042318. 21638103. 20410004. 19133135. 18638123. 18143839. 17569813. 16853845. 16120765. 15301261. 14612479.	.3 YRS. ES YEAR 1995 1994 1993 1992 1991 1990 1989 1988 1987 1986 1985	0.1209E BALANCES 8727711. 7782910. 7304305. 6834880. 6368123. 5789905. 5335453. 5106128. 4849345. 4594624. 4387001.	YEAR 1977 1976 1975 1974 1973 1972 1971 1970 1969 1968 1967	22 BALANCES Y. 2598492. 2397755. 2176524. 2033045. 1870145. 1715533. 1614129. 1464648. 1365819. 1171532. 1033301.	100.00 EAR BA 1959 1958 1957 1956 1955 1954 1953 1952 1951 1950 1949	TANCES 746443. 714130. 680022. 655613. 632349. 609663. 580761. 545519. 515760. 494785. 472830.
01 SIMUL YEAR 2013 2012 2011 2010 2009 2008 2007 2006 2005 2004 2003 2002	36 ATED BALANC BALANCES 22042318. 21638103. 20410004. 19133135. 18638123. 18143839. 17569813. 16853845. 16120765. 15301261. 14612479. 13766648.	.3 YRS. ES YEAR 1995 1994 1993 1992 1991 1990 1989 1988 1987 1986 1985	0.1209E BALANCES 8727711. 7782910. 7304305. 6834880. 6368123. 5789905. 5335453. 5106128. 4849345. 4594624. 4387001. 4078871.	YEAR 1977 1976 1975 1974 1973 1972 1971 1970 1969 1968 1967	22 BALANCES Y. 2598492. 2397755. 2176524. 2033045. 1870145. 1715533. 1614129. 1464648. 1365819. 1171532. 1033301. 1005672.	100.00 EAR BA 1959 1958 1957 1956 1955 1954 1953 1952 1951 1950 1949 1948	TANCES 746443. 714130. 680022. 655613. 632349. 609663. 580761. 545519. 515760. 494785. 472830. 233161.
01 SIMUL YEAR 2013 2012 2011 2010 2009 2008 2007 2006 2005 2004 2003 2002 2001	36 ATED BALANC BALANCES 22042318. 21638103. 20410004. 19133135. 18638123. 18143839. 17569813. 16853845. 16120765. 15301261. 14612479. 13766648. 12813056.	.3 YRS. ES YEAR 1995 1994 1993 1992 1991 1990 1989 1988 1987 1986 1985 1984 1983	0.1209E BALANCES 8727711. 7782910. 7304305. 6834880. 6368123. 5789905. 5335453. 5106128. 4849345. 4594624. 4387001. 4078871. 3873161.	YEAR 1977 1976 1975 1974 1973 1972 1971 1969 1968 1967 1966 1965	22 BALANCES Y. 2598492. 2397755. 2176524. 2033045. 1870145. 1715533. 1614129. 1464648. 1365819. 1171532. 1033301. 1005672. 964219.	100.00 EAR BA 1959 1958 1957 1956 1955 1954 1953 1952 1951 1950 1949 1948 1947	TANCES 746443. 714130. 680022. 655613. 632349. 609663. 580761. 545519. 515760. 494785. 472830. 233161. 169678.
01 SIMUL YEAR 2013 2012 2011 2010 2009 2008 2007 2006 2005 2004 2003 2002 2001 2000	36 ATED BALANC BALANCES 22042318. 21638103. 20410004. 19133135. 18638123. 18143839. 17569813. 16853845. 16120765. 15301261. 14612479. 13766648. 12813056. 12189896.	.3 YRS. ES YEAR 1995 1994 1993 1992 1991 1990 1989 1988 1987 1986 1985 1984 1983 1982	0.1209E BALANCES 8727711. 7782910. 7304305. 6834880. 6368123. 5789905. 5335453. 5106128. 4849345. 4594624. 4387001. 4078871. 3873161. 3712643.	YEAR 1977 1976 1975 1974 1973 1972 1971 1970 1969 1968 1967 1966 1965	22 BALANCES Y. 2598492. 2397755. 2176524. 2033045. 1870145. 1715533. 1614129. 1464648. 1365819. 1171532. 1033301. 1005672. 964219. 940599.	100.00 EAR BA 1959 1958 1957 1956 1955 1954 1953 1952 1951 1950 1949 1948 1947 1946	TANCES 746443. 714130. 680022. 655613. 632349. 609663. 580761. 545519. 515760. 494785. 472830. 233161. 169678. 169094.
01 SIMUL YEAR 2013 2012 2011 2010 2009 2008 2007 2006 2005 2004 2003 2002 2001 2000 1999	36 ATED BALANC BALANCES 22042318. 21638103. 20410004. 19133135. 18638123. 18143839. 17569813. 16853845. 16120765. 15301261. 14612479. 13766648. 12813056. 12189896. 11598390.	.3 YRS. ES YEAR 1995 1994 1993 1992 1991 1990 1989 1988 1987 1986 1985 1984 1983 1982 1981	0.1209E BALANCES 8727711. 7782910. 7304305. 6834880. 6368123. 5789905. 5335453. 5106128. 4849345. 4594624. 4387001. 4078871. 3873161. 3712643. 3510890.	YEAR 1977 1976 1975 1974 1973 1972 1971 1969 1968 1967 1966 1965 1964	22 BALANCES Y. 2598492. 2397755. 2176524. 2033045. 1870145. 1715533. 1614129. 1464648. 1365819. 1171532. 1033301. 1005672. 964219. 940599. 901746.	100.00 EAR BA 1959 1958 1957 1956 1955 1954 1953 1952 1951 1950 1949 1948 1947 1946 1945	TANCES 746443. 714130. 680022. 655613. 632349. 609663. 580761. 545519. 515760. 494785. 472830. 233161. 169678. 169094. 151389.
01 SIMUL YEAR 2013 2012 2011 2010 2009 2008 2007 2006 2005 2004 2003 2002 2001 2000 1999 1998	36 ATED BALANC BALANCES 22042318. 21638103. 20410004. 19133135. 18638123. 18143839. 17569813. 16853845. 16120765. 15301261. 14612479. 13766648. 12813056. 12189896. 11598390. 11102198.	.3 YRS. ES YEAR 1995 1994 1993 1992 1991 1990 1989 1988 1987 1986 1985 1984 1983 1982 1981	0.1209E BALANCES 8727711. 7782910. 7304305. 6834880. 6368123. 5789905. 5335453. 5106128. 4849345. 4594624. 4387001. 4078871. 3873161. 3712643. 3510890. 3304696.	YEAR 1977 1976 1975 1974 1973 1972 1971 1970 1969 1968 1967 1965 1964 1963 1962	22 BALANCES Y. 2598492. 2397755. 2176524. 2033045. 1870145. 1715533. 1614129. 1464648. 1365819. 1171532. 1033301. 1005672. 964219. 940599. 901746. 864469.	100.00 EAR BA 1959 1958 1957 1956 1955 1954 1953 1952 1951 1950 1948 1947 1946 1945 1944	TANCES 746443. 714130. 680022. 655613. 632349. 609663. 580761. 545519. 515760. 494785. 472830. 233161. 169678. 169094. 151389. 148678.
01 SIMUL YEAR 2013 2012 2011 2010 2009 2008 2007 2006 2005 2004 2003 2002 2001 2000 1999	36 ATED BALANC BALANCES 22042318. 21638103. 20410004. 19133135. 18638123. 18143839. 17569813. 16853845. 16120765. 15301261. 14612479. 13766648. 12813056. 12189896. 11598390.	.3 YRS. ES YEAR 1995 1994 1993 1992 1991 1990 1989 1988 1987 1986 1985 1984 1983 1982 1981	0.1209E BALANCES 8727711. 7782910. 7304305. 6834880. 6368123. 5789905. 5335453. 5106128. 4849345. 4594624. 4387001. 4078871. 3873161. 3712643. 3510890.	YEAR 1977 1976 1975 1974 1973 1972 1971 1969 1968 1967 1966 1965 1964	22 BALANCES Y. 2598492. 2397755. 2176524. 2033045. 1870145. 1715533. 1614129. 1464648. 1365819. 1171532. 1033301. 1005672. 964219. 940599. 901746.	100.00 EAR BA 1959 1958 1957 1956 1955 1954 1953 1952 1951 1950 1949 1948 1947 1946 1945	TANCES 746443. 714130. 680022. 655613. 632349. 609663. 580761. 545519. 515760. 494785. 472830. 233161. 169678. 169094. 151389.

DISP	MEAN		SSD		IV	REI	
02 9	40	.2 YRS.	0.1149E	+13	22	87.80	
	ATED BALANC	ES					
YEAR	BALANCES	YEAR	BALANCES	YEAR	BALANCES Y		LANCES
2013	21998978.	1995	8699949.	1977	2589448.	1959	744425.
2012	21595693.	1994	7756394.	1976	2389401.		712315.
2011	20368023.	1993	7278997.	1975	2168808.		678398.
2010	19090981.	1992	6810780.	1974	2025920.		654171.
2009	18595998.	1991	6345221.	1973	1863569.	1955	631081.
2008	18101998.	1990	5768165.	1972	1709465.	1954	608560.
2007	17528483.	1989	5314834.	1971	1608533.	1953	579814.
2006	16813201.	1988	5086616.	1970	1459489.		544718.
2005	16080949.	1987	. 4830936 .	1969	1361063.		515095.
2004	15262384.	1986	4577304.	1968	1167140.		494247.
2003	14574640.	1985	4370751.	1967	1029231.		472409.
2002	13729925.	1984	4063659.	1966	1001901.		232826.
2001	12777487.	1983	3858950.	1965	960736.		169395.
2000	12155526.	1982	3699406.	1964	937391.	1946	168856.
1999	11565288.	1981	3498595.	1963	898801.	1945	151192.
1998	11070430.	1980	3293300.	1962	861776.	1944	148520.
1997	10358566.	1979	2931493.	1961	816463.	0	0.
1996	9410342.	1978	2761271.	1960	777927.	0	0.
DISP	MEA		SSD		IV	REI	
03	54	.8 YRS.	SSD 0.1075E-	+13	IV 21	REI 74.79	
O3 SIMUL	54 ATED BALANC	.8 YRS. ES	0.1075E-		21	74.79	- 20070
O3 SIMULA YEAR	54 ATED BALANCE BALANCES	.8 YRS. ES YEAR	0.1075E-BALANCES	YEAR	21 BALANCES Y	74.79 EAR BAI	LANCES
O3 SIMULA YEAR 2013	54 ATED BALANCI BALANCES 22061518.	.8 YRS. ES YEAR 1995	0.1075E-BALANCES 8700129.	YEAR 1977	21 BALANCES Y 2579185.	74.79 EAR BAI 1959	737930.
03 SIMULA YEAR 2013 2012	54 ATED BALANCI BALANCES 22061518. 21648754.	.8 YRS. ES YEAR 1995 1994	0.1075E-BALANCES 8700129. 7755506.	YEAR 1977 1976	21 BALANCES Y 2579185. 2379258.	74.79 EAR BAI 1959 1958	737930. 706258.
03 SIMULA YEAR 2013 2012 2011	54 ATED BALANCE BALANCES 22061518. 21648754. 20412794.	.8 YRS. ES YEAR 1995 1994 1993	0.1075E-BALANCES 8700129. 7755506. 7276898.	YEAR 1977 1976 1975	21 BALANCES Y 2579185. 2379258. 2158774.	74.79 EAR BAI 1959 1958 1957	737930. 706258. 672793.
03 SIMULA YEAR 2013 2012 2011 2010	54 ATED BALANCE BALANCES 22061518. 21648754. 20412794. 19128027.	.8 YRS. ES YEAR 1995 1994 1993 1992	0.1075E-BALANCES 8700129. 7755506. 7276898. 6807565.	YEAR 1977 1976 1975 1974	21 BALANCES Y 2579185. 2379258. 2158774. 2015999.	74.79 TEAR BAI 1959 1958 1957 1956	737930. 706258. 672793. 649033.
03 SIMULA YEAR 2013 2012 2011 2010 2009	54 ATED BALANCE BALANCES 22061518. 21648754. 20412794. 19128027. 18626182.	.8 YRS. ES YEAR 1995 1994 1993 1992 1991	0.1075E-BALANCES 8700129. 7755506. 7276898. 6807565. 6340952.	YEAR 1977 1976 1975 1974 1973	21 BALANCES Y 2579185. 2379258. 2158774. 2015999. 1853786.	74.79 TEAR BAI 1959 1958 1957 1956 1955	737930. 706258. 672793. 649033. 626426.
03 SIMULA YEAR 2013 2012 2011 2010 2009 2008	54 ATED BALANCES 22061518. 21648754. 20412794. 19128027. 18626182. 18126543.	.8 YRS. ES YEAR 1995 1994 1993 1992 1991	0.1075E-BALANCES 8700129. 7755506. 7276898. 6807565. 6340952. 5762811.	YEAR 1977 1976 1975 1974 1973 1972	21 BALANCES Y 2579185. 2379258. 2158774. 2015999. 1853786. 1699824.	74.79 TEAR BAI 1959 1958 1957 1956 1955 1954	737930. 706258. 672793. 649033. 626426. 604402.
03 SIMULA YEAR 2013 2012 2011 2010 2009 2008 2007	54 ATED BALANCES 22061518. 21648754. 20412794. 19128027. 18626182. 18126543. 17548473.	.8 YRS. ES YEAR 1995 1994 1993 1992 1991 1990 1989	0.1075E-BALANCES 8700129. 7755506. 7276898. 6807565. 6340952. 5762811. 5308334.	YEAR 1977 1976 1975 1974 1973 1972	21 BALANCES Y 2579185. 2379258. 2158774. 2015999. 1853786. 1699824. 1599059.	74.79 TEAR BAI 1959 1958 1957 1956 1955 1954 1953	737930. 706258. 672793. 649033. 626426. 604402. 576159.
03 SIMULA YEAR 2013 2012 2011 2010 2009 2008 2007 2006	54 ATED BALANCES 22061518. 21648754. 20412794. 19128027. 18626182. 18126543. 17548473. 16829497.	.8 YRS. ES YEAR 1995 1994 1993 1992 1991 1990 1989 1988	0.1075E-BALANCES 8700129. 7755506. 7276898. 6807565. 6340952. 5762811. 5308334. 5079078.	YEAR 1977 1976 1975 1974 1973 1972 1971 1970	21 BALANCES Y 2579185. 2379258. 2158774. 2015999. 1853786. 1699824. 1599059. 1450201.	74.79 TEAR BAI 1959 1958 1957 1956 1955 1954 1953 1952	737930. 706258. 672793. 649033. 626426. 604402. 576159.
03 SIMULA YEAR 2013 2012 2011 2010 2009 2008 2007 2006 2005	54 ATED BALANCES 22061518. 21648754. 20412794. 19128027. 18626182. 18126543. 17548473. 16829497. 16094221.	.8 YRS. ES YEAR 1995 1994 1993 1992 1991 1990 1989 1988 1987	0.1075E-BALANCES 8700129. 7755506. 7276898. 6807565. 6340952. 5762811. 5308334. 5079078. 4822559.	YEAR 1977 1976 1975 1974 1973 1972 1971 1970	21 BALANCES Y 2579185. 2379258. 2158774. 2015999. 1853786. 1699824. 1599059. 1450201. 1351966.	74.79 TEAR BAI 1959 1958 1957 1956 1955 1954 1953 1952 1951	737930. 706258. 672793. 649033. 626426. 604402. 576159. 541559. 512422.
03 SIMULA YEAR 2013 2012 2011 2010 2009 2008 2007 2006 2005 2004	54 ATED BALANCES 22061518. 21648754. 20412794. 19128027. 18626182. 18126543. 17548473. 16829497. 16094221. 15273150.	.8 YRS. ES YEAR 1995 1994 1993 1992 1991 1990 1989 1988 1987 1986	0.1075E-BALANCES 8700129. 7755506. 7276898. 6807565. 6340952. 5762811. 5308334. 5079078. 4822559. 4568249.	YEAR 1977 1976 1975 1974 1973 1972 1971 1970 1969	21 BALANCES Y 2579185. 2379258. 2158774. 2015999. 1853786. 1699824. 1599059. 1450201. 1351966. 1158202.	74.79 TEAR BAI 1959 1958 1957 1956 1955 1954 1953 1952 1951 1950	737930. 706258. 672793. 649033. 626426. 604402. 576159. 541559. 512422. 492057.
03 SIMULA YEAR 2013 2012 2011 2010 2009 2008 2007 2006 2005 2004 2003	54 ATED BALANCES 22061518. 21648754. 20412794. 19128027. 18626182. 18126543. 17548473. 16829497. 16094221. 15273150. 14583356.	.8 YRS. ES YEAR 1995 1994 1993 1992 1991 1990 1989 1988 1987 1986 1985	0.1075E-BALANCES 8700129. 7755506. 7276898. 6807565. 6340952. 5762811. 5308334. 5079078. 4822559. 4568249. 4361181.	YEAR 1977 1976 1975 1974 1973 1972 1971 1970 1969 1968	21 BALANCES Y 2579185. 2379258. 2158774. 2015999. 1853786. 1699824. 1599059. 1450201. 1351966. 1158202. 1020387.	74.79 TEAR BAI 1959 1958 1957 1956 1955 1954 1953 1952 1951 1950 1949	737930. 706258. 672793. 649033. 626426. 604402. 576159. 541559. 512422. 492057. 470699.
03 SIMULA YEAR 2013 2012 2011 2010 2009 2008 2007 2006 2005 2004 2003 2002	54 ATED BALANCES 22061518. 21648754. 20412794. 19128027. 18626182. 18126543. 17548473. 16829497. 16094221. 15273150. 14583356. 13736949.	.8 YRS. ES YEAR 1995 1994 1993 1992 1991 1990 1989 1988 1987 1986 1985 1984	0.1075E-BALANCES 8700129. 7755506. 7276898. 6807565. 6340952. 5762811. 5308334. 5079078. 4822559. 4568249. 4361181. 4053686.	YEAR 1977 1976 1975 1974 1973 1972 1971 1970 1969 1968 1967	21 BALANCES Y 2579185. 2379258. 2158774. 2015999. 1853786. 1699824. 1599059. 1450201. 1351966. 1158202. 1020387. 993169.	74.79 TEAR BAI 1959 1958 1957 1956 1955 1954 1953 1952 1951 1950 1949 1948	737930. 706258. 672793. 649033. 626426. 604402. 576159. 541559. 512422. 492057. 470699. 231464.
03 SIMULA YEAR 2013 2012 2011 2010 2009 2008 2007 2006 2005 2004 2003 2002 2001	54 ATED BALANCES 22061518. 21648754. 20412794. 19128027. 18626182. 18126543. 17548473. 16829497. 16094221. 15273150. 14583356. 13736949. 12782945.	.8 YRS. ES YEAR 1995 1994 1993 1992 1991 1990 1989 1988 1987 1986 1985 1984 1983	0.1075E-BALANCES 8700129. 7755506. 7276898. 6807565. 6340952. 5762811. 5308334. 5079078. 4822559. 4568249. 4361181. 4053686. 3848663.	YEAR 1977 1976 1975 1974 1973 1972 1971 1970 1969 1968 1967	21 BALANCES Y 2579185. 2379258. 2158774. 2015999. 1853786. 1699824. 1599059. 1450201. 1351966. 1158202. 1020387. 993169. 952183.	74.79 TEAR BAI 1959 1958 1957 1956 1955 1954 1953 1952 1951 1950 1949 1948 1947	737930. 706258. 672793. 649033. 626426. 604402. 576159. 541559. 512422. 492057. 470699. 231464. 168216.
03 SIMULA YEAR 2013 2012 2011 2010 2009 2008 2007 2006 2005 2004 2003 2002 2001 2000	54 ATED BALANCES 22061518. 21648754. 20412794. 19128027. 18626182. 18126543. 17548473. 16829497. 16094221. 15273150. 14583356. 13736949. 12782945. 12159592.	.8 YRS. ES YEAR 1995 1994 1993 1992 1991 1990 1989 1988 1987 1986 1985 1984 1983	0.1075E-BALANCES 8700129. 7755506. 7276898. 6807565. 6340952. 5762811. 5308334. 5079078. 4822559. 4568249. 4361181. 4053686. 3848663. 3688958.	YEAR 1977 1976 1975 1974 1973 1972 1971 1970 1969 1968 1967 1966	21 BALANCES Y 2579185. 2379258. 2158774. 2015999. 1853786. 1699824. 1599059. 1450201. 1351966. 1158202. 1020387. 993169. 952183. 929081.	74.79 TEAR BAI 1959 1958 1957 1956 1955 1954 1953 1952 1951 1950 1949 1948 1947 1946	737930. 706258. 672793. 649033. 626426. 604402. 576159. 541559. 512422. 492057. 470699. 231464. 168216. 167832.
03 SIMULA YEAR 2013 2012 2011 2010 2009 2008 2007 2006 2005 2004 2003 2002 2001 2000 1999	54 ATED BALANCES 22061518. 21648754. 20412794. 19128027. 18626182. 18126543. 17548473. 16829497. 16094221. 15273150. 14583356. 13736949. 12782945. 12159592. 11568276.	.8 YRS. ES YEAR 1995 1994 1993 1992 1991 1990 1988 1987 1986 1985 1984 1983 1982	0.1075E-BALANCES 8700129. 7755506. 7276898. 6807565. 6340952. 5762811. 5308334. 5079078. 4822559. 4568249. 4361181. 4053686. 3848663. 3688958. 3488122.	YEAR 1977 1976 1974 1973 1972 1971 1970 1969 1968 1967 1966 1965 1964	21 BALANCES Y 2579185. 2379258. 2158774. 2015999. 1853786. 1699824. 1599059. 1450201. 1351966. 1158202. 1020387. 993169. 952183. 929081. 890789	74.79 TEAR BAI 1959 1958 1957 1956 1955 1954 1953 1952 1951 1950 1949 1948 1947 1946 1945	737930. 706258. 672793. 649033. 626426. 604402. 576159. 541559. 512422. 492057. 470699. 231464. 168216. 167832.
03 SIMULA YEAR 2013 2012 2011 2010 2009 2008 2007 2006 2005 2004 2003 2002 2001 2000 1999 1998	54 ATED BALANCES 22061518. 21648754. 20412794. 19128027. 18626182. 18126543. 17548473. 16829497. 16094221. 15273150. 14583356. 13736949. 12782945. 12159592. 11568276. 11072668.	.8 YRS. ES YEAR 1995 1994 1993 1992 1991 1990 1989 1988 1987 1986 1985 1984 1983 1982 1981	0.1075E-BALANCES 8700129. 7755506. 7276898. 6807565. 6340952. 5762811. 5308334. 5079078. 4822559. 4568249. 4361181. 4053686. 3848663. 3688958. 3488122. 3282892.	YEAR 1977 1976 1974 1973 1972 1971 1970 1969 1968 1967 1966 1965 1964 1963	21 BALANCES Y 2579185. 2379258. 2158774. 2015999. 1853786. 1699824. 1599059. 1450201. 1351966. 1158202. 1020387. 993169. 952183. 929081. 890789. 854103.	74.79 TEAR BAI 1958 1958 1957 1956 1955 1954 1953 1952 1951 1950 1949 1948 1947 1946 1945 1944	737930. 706258. 672793. 649033. 626426. 604402. 576159. 541559. 512422. 492057. 470699. 231464. 168216. 167832. 150322. 147798.
03 SIMULA YEAR 2013 2012 2011 2010 2009 2008 2007 2006 2005 2004 2003 2002 2001 2000 1999	54 ATED BALANCES 22061518. 21648754. 20412794. 19128027. 18626182. 18126543. 17548473. 16829497. 16094221. 15273150. 14583356. 13736949. 12782945. 12159592. 11568276.	.8 YRS. ES YEAR 1995 1994 1993 1992 1991 1990 1988 1987 1986 1985 1984 1983 1982	0.1075E-BALANCES 8700129. 7755506. 7276898. 6807565. 6340952. 5762811. 5308334. 5079078. 4822559. 4568249. 4361181. 4053686. 3848663. 3688958. 3488122.	YEAR 1977 1976 1974 1973 1972 1971 1970 1969 1968 1967 1966 1965 1964	21 BALANCES Y 2579185. 2379258. 2158774. 2015999. 1853786. 1699824. 1599059. 1450201. 1351966. 1158202. 1020387. 993169. 952183. 929081. 890789	74.79 TEAR BAI 1958 1958 1957 1956 1955 1954 1953 1952 1951 1950 1949 1948 1947 1946 1945	737930. 706258. 672793. 649033. 626426. 604402. 576159. 541559. 512422. 492057. 470699. 231464. 168216. 167832. 150322.

DISP	MEA	N	SSD		IV	REI	
04	71	.9 YRS.	0.1043E+	-13	21	68.	92
SIMUI	ATED BALANC	ES					
YEAR	BALANCES	YEAR	BALANCES Y	EAR	BALANCES	YEAR	BALANCES
2013	22085532.	1995	8698254.	. 1977	2575112	2. 1959	734880.
2012	21668440.	1994	7753380.	1976	2375255	5. 1958	703385.
2011	20428692.	1993	7274437.	1975	215481	7. 1957	670113.
2010	19140389.	1992	6804812.	1974	2012082	2. 1956	646558.
2009	18635403.	1991	6337929.	1973	1849906	5. 1955	624167.
2008	18133227.	1990	5759488.	1972	1695976	5. 1954	602372.
2007	17553152.	1989	5304666.	1971	1595247	7. 1953	574364.
2006	16832584.	1988	5075102.	1970	1446423		
2005	16096064.	1987	4818366.	1969	1348224	4. 1951	. 511100.
2004	15274002.	1986	4563901.	1968	1154473		
2003	14583450.	1985	4356746.	1967	1016636		469849.
2002	13736475.	1984	4049202.	1966	989406	5. 1948	
2001	12781956.	1983	3844153.	1965	948440). 1947	167625.
2000	12158190.	1982	3684485.	1964	925393	3. 1946	
1999	11566624.	1981	3483735.	1963	887188	3. 1945	
1998	11070934.	1980	3278617.	1962	850613		147431.
1997	10358550.	1979	2916936.	1961	805800		
1996	9409620.	1978	2746780.	1960	76780	ι. α	0.
		•					
						•	
DISF	MEA	N	SSD		IV	REI	
DISP SO.		N .8 YRS.	SSD 0.1851E+	13	IV 28	REI 100.	00
SO. SIMUL		.8 YRS.	0.1851E+		28		00
SO. SIMUL YEAR	5 28 ATED BALANC BALANCES	.8 YRS. ES YEAR	0.1851E+	EAR	28 BALANCES	100. YEAR	BALANCES
SO. SIMUL YEAR 2013	5 28 ATED BALANC BALANCES 21844743.	.8 YRS. ES YEAR 1995	0.1851E+ BALANCES Y 8732684.	EAR 1977	28 BALANCES 261931	100. YEAR 7. 1959	BALANCES 787107.
50. SIMUL YEAR 2013 2012	5 28 ATED BALANC BALANCES 21844743. 21489795.	.8 YRS. ES YEAR 1995 1994	0.1851E+ BALANCES Y 8732684. 7785996.	EAR 1977 1976	28 BALANCES 261931 241806	100. YEAR 7. 1959	BALANCES 787107. 753951.
S0. SIMUL YEAR 2013 2012 2011	5 28 ATED BALANC BALANCES 21844743. 21489795. 20303572.	.8 YRS. ES YEAR 1995 1994 1993	0.1851E+ BALANCES Y 8732684 7785996. 7308290.	TEAR 1977 1976 1975	28 BALANCES 261931 2418066 219690	100. YEAR 7. 1959 6. 1958 L. 1957	BALANCES 787107. 753951. 718584.
S0. SIMUL YEAR 2013 2012 2011 2010	5 28 ATED BALANC BALANCES 21844743. 21489795. 20303572. 19067872.	.8 YRS. ES YEAR 1995 1994 1993 1992	0.1851E+ BALANCES Y 8732684 7785996. 7308290. 6839778.	TEAR 1977 1976 1975 1974	28 BALANCES 261931 2418066 219690 205388	100. YEAR 7. 1959 6. 1958 L. 1957	BALANCES 787107. 753951. 718584. 6692489.
SO. SIMUL YEAR 2013 2012 2011 2010 2009	5 28 ATED BALANC BALANCES 21844743. 21489795. 20303572. 19067872. 18610076.	.8 YRS. ES YEAR 1995 1994 1993 1992	0.1851E+ BALANCES Y 8732684. 7785996. 7308290. 6839778. 6374259.	TEAR 1977 1976 1975 1974 1973	28 BALANCES 261931 241806 219690 205388 1891586	100. YEAR 7. 1958 6. 1958 L. 1957 7. 1956	BALANCES 787107. 753951. 718584. 6692489.
S0. SIMUI YEAR 2013 2012 2011 2010 2009 2008	5 28 ATED BALANC BALANCES 21844743. 21489795. 20303572. 19067872. 18610076. 18143952.	.8 YRS. ES YEAR 1995 1994 1993 1992 1991	0.1851E+ BALANCES Y 8732684 7785996. 7308290. 6839778. 6374259. 5798718.	TEAR 1977 1976 1975 1974 1973 1972	28 BALANCES 261931 2418066 219690 205388 1891586 1737925	100. YEAR 7. 1959 6. 1957 7. 1956 6. 1955 6. 1955	BALANCES 787107. 753951. 718584. 6692489. 6667058.
S0. SIMUI YEAR 2013 2012 2011 2010 2009 2008 2007	5 28 ATED BALANC BALANCES 21844743. 21489795. 20303572. 19067872. 18610076. 18143952. 17589678.	.8 YRS. ES YEAR 1995 1994 1993 1992 1991 1990 1989	0.1851E+ BALANCES Y 8732684. 7785996. 7308290. 6839778. 6374259. 5798718. 5348836.	TEAR 1977 1976 1975 1974 1973 1972 1971	28 BALANCES 261931 241806 219690 205388 1891586 1737925 163754	100. YEAR 7. 1959 6. 1957 7. 1956 6. 1955 6. 1954 7. 1953	BALANCES 787107. 753951. 718584. 692489. 6667058. 641746. 609820.
SO. SIMUI YEAR 2013 2012 2011 2010 2009 2008 2007 2006	5 28 ATED BALANC BALANCES 21844743. 21489795. 20303572. 19067872. 18610076. 18143952. 17589678. 16886803.	.8 YRS. ES YEAR 1995 1994 1993 1992 1991 1990 1989 1988	0.1851E+ BALANCES Y 8732684. 7785996. 7308290. 6839778. 6374259. 5798718. 5348836. 5124017.	TEAR 1977 1976 1975 1974 1973 1972 1971 1970	28 BALANCES 261931 2418066 2196901 205388 1891586 1737925 163754 1489213	100. YEAR 7. 1959 6. 1958 1. 1956 6. 1956 6. 1955 6. 1954 7. 1953	BALANCES 787107. 753951. 718584. 692489. 667058. 641746. 609820. 571281.
SO. SIMUL YEAR 2013 2012 2011 2010 2009 2008 2007 2006 2005	5 28 ATED BALANC BALANCES 21844743. 21489795. 20303572. 19067872. 18610076. 18143952. 17589678. 16886803. 16161885.	.8 YRS. ES YEAR 1995 1994 1993 1992 1991 1990 1989 1988 1987	0.1851E+ BALANCES Y 8732684.7785996. 7308290. 6839778. 6374259. 5798718. 5348836. 5124017. 4870523.	TEAR 1977 1976 1975 1974 1973 1972 1971 1970	28 BALANCES 261931 2418066 2196903 205388 1891586 1737925 163754 1489213	100. YEAR 7. 1959 6. 1957 7. 1956 6. 1955 6. 1954 7. 1953 6. 1952 6. 1951	BALANCES 787107. 753951. 718584. 692489. 667058. 641746. 609820. 571281. 538000.
SO. SIMUI YEAR 2013 2012 2011 2010 2009 2008 2007 2006 2005 2004	5 28 ATED BALANC BALANCES 21844743. 21489795. 20303572. 19067872. 18610076. 18143952. 17589678. 16886803.	.8 YRS. ES YEAR 1995 1994 1993 1992 1991 1990 1989 1988 1987 1986	0.1851E+ BALANCES Y 8732684.7785996. 7308290. 6839778. 6374259. 5798718. 5348836. 5124017. 4870523. 4618222.	TEAR 1977 1976 1975 1974 1973 1972 1971 1970 1969	28 BALANCES 261931 241806 219690 205388 189158 173792 163754 148921 139175 119944	100. YEAR 7. 1959 6. 1957 7. 1956 6. 1955 6. 1954 7. 1953 1. 1952 7. 1953	BALANCES 787107. 753951. 718584. 692489. 667058. 641746. 609820. 771281. 738000. 733223.
SO. SIMUL YEAR 2013 2012 2011 2010 2009 2008 2007 2006 2005	5 28 ATED BALANC BALANCES 21844743. 21489795. 20303572. 19067872. 18610076. 18143952. 17589678. 16886803. 16161885.	.8 YRS. ES YEAR 1995 1994 1993 1992 1991 1990 1989 1988 1987 1986 1985	0.1851E+ BALANCES Y 8732684.7785996. 7308290. 6839778. 6374259. 5798718. 5348836. 5124017. 4870523. 4618222. 4412012.	TEAR 1977 1976 1975 1974 1973 1972 1971 1970 1969 1968 1967	28 BALANCES 261931 241806 219690 205388 189158 173792 163754 148921 139175 119944 1064256	100. YEAR 7. 1959 6. 1957 7. 1956 6. 1955 6. 1954 7. 1953 1. 1952 6. 1954 7. 1950 0. 1949	BALANCES 787107. 753951. 718584. 692489. 667058. 641746. 609820. 771281. 738000. 738000. 738000. 738000.
SO. SIMUI YEAR 2013 2012 2011 2010 2009 2008 2007 2006 2005 2004 2003 2002	5 28 ATED BALANC BALANCES 21844743. 21489795. 20303572. 19067872. 18610076. 18143952. 17589678. 16886803. 16161885. 15346950. 14659409. 13812198.	.8 YRS. ES YEAR 1995 1994 1993 1992 1991 1990 1989 1988 1987 1986 1985	0.1851E+ BALANCES Y 8732684.7785996. 7308290. 6839778. 6374259. 5798718. 5348836. 5124017. 4870523. 4618222. 4412012. 4104795.	TEAR 1977 1976 1974 1973 1972 1971 1970 1969 1968 1967	28 BALANCES 261931 241806 2196903 205388 1891586 1737925 163754 1489213 1391755 119944 1064256 - 1039715	100. YEAR 7. 1959 6. 1957 7. 1956 6. 1955 6. 1954 7. 1953 1. 1952 6. 1954 6. 1948	BALANCES 787107. 753951. 718584. 692489. 667058. 641746. 609820. 571281. 538000. 0513223. 487151.
SO. SIMUI YEAR 2013 2012 2011 2010 2009 2008 2007 2006 2005 2004 2003 2002 2001	5 28 ATED BALANC BALANCES 21844743. 21489795. 20303572. 19067872. 18610076. 18143952. 17589678. 16886803. 16161885. 15346950. 14659409. 13812198. 12857065.	.8 YRS. ES YEAR 1995 1994 1993 1992 1991 1990 1989 1988 1987 1986 1985 1984 1983	0.1851E+ BALANCES Y 8732684. 7785996. 7308290. 6839778. 6374259. 5798718. 5348836. 5124017. 4870523. 4618222. 4412012. 4104795. 3899754.	TEAR 1977 1976 1973 1972 1971 1970 1969 1968 1966 1965	28 BALANCES 261931 241806 2196903 205388 1891586 1737925 163754 1489213 1391755 119944 1064256 - 1039715	100. YEAR 7. 1959 6. 1956 6. 1956 6. 1954 7. 1953 6. 1951 7. 1953 6. 1954 8. 1948 8. 1947	BALANCES 787107. 753951. 718584. 692489. 667058. 641746. 609820. 571281. 538000. 513223. 487151. 844558.
SO. SIMUI YEAR 2013 2012 2011 2010 2009 2008 2007 2006 2005 2004 2003 2002 2001 2000	5 28 ATED BALANC BALANCES 21844743. 21489795. 20303572. 19067872. 18610076. 18143952. 17589678. 16886803. 16161885. 15346950. 14659409. 13812198. 12857065. 12231564.	.8 YRS. ES YEAR 1995 1994 1993 1992 1991 1990 1989 1988 1987 1986 1985 1984 1983	0.1851E+ BALANCES Y 8732684.7785996. 7308290.6839778.6374259.5798718.5348836.5124017.4870523.4618222.4412012.4104795.3899754.3738831.	TEAR 1977 1976 1974 1973 1972 1971 1970 1969 1968 1967 1966 1965	28 BALANCES 261931 2418066 2196903 205388 1891586 1737925 1637543 1489213 1391755 119944 1064256 1039715 1000776 979083	100. YEAR 7. 1959 6. 1958 6. 1958 6. 1954 7. 1953 6. 1954 7. 1953 6. 1954 8. 1948 8. 1948	BALANCES 787107. 753951. 718584. 692489. 667058. 641746. 609820. 571281. 538000. 513223. 487151. 8 244558. 719879.
SO. SIMUI YEAR 2013 2012 2011 2010 2009 2008 2007 2006 2005 2004 2003 2002 2001 2000 1999	5 28 ATED BALANC BALANCES 21844743. 21489795. 20303572. 19067872. 18610076. 18143952. 17589678. 16886803. 16161885. 15346950. 14659409. 13812198. 12857065. 12231564. 11635002.	.8 YRS. ES YEAR 1995 1994 1993 1992 1991 1990 1988 1987 1986 1985 1984 1983 1982 1981	0.1851E+ BALANCES Y 8732684.7785996. 7308290. 6839778. 6374259. 5798718. 5348836. 5124017. 4870523. 4618222. 4412012. 4104795. 3899754. 3738831. 3535691.	TEAR 1977 1976 1973 1972 1971 1970 1968 1967 1966 1965 1964 1963	28 BALANCES 261931 2418066 2196903 205388 1891586 1737925 1637543 1489213 1391755 119944 1064256 1039715 1000776 979083	100. YEAR 7. 1959 6. 1958 6. 1958 6. 1954 7. 1953 6. 1954 7. 1950 6. 1948 8. 1948 8. 1948	BALANCES 787107. 753951. 718584. 692489. 667058. 641746. 609820. 571281. 538000. 513223. 487151. 8 244558. 717879. 178310. 159533.
SO. SIMUI YEAR 2013 2012 2011 2010 2009 2008 2007 2006 2005 2004 2003 2002 2001 2000 1999 1998	5 28 ATED BALANC BALANCES 21844743. 21489795. 20303572. 19067872. 18610076. 18143952. 17589678. 16886803. 16161885. 15346950. 14659409. 13812198. 12857065. 12231564. 11635002. 11130684.	.8 YRS. ES YEAR 1995 1994 1993 1992 1991 1990 1988 1987 1986 1985 1984 1983 1982 1981	0.1851E+ BALANCES Y 8732684.7785996. 7308290.6839778.6374259.5798718.5348836.5124017.4870523.4618222.4412012.4104795.3899754.3738831.3535691.3327589.	TEAR 1977 1976 1974 1973 1972 1971 1970 1968 1967 1966 1965 1964 1963	28 BALANCES 261931 241806 2196903 205388 1891586 1737925 163754 1489213 1391755 119944 1064256 1039715 1000776 979083 941555	100. YEAR 7. 1959 6. 1958 6. 1959 7. 1959 6. 1954 7. 1950 6. 1949 6. 1948 8. 1948 8. 1948 6. 1948	BALANCES 787107. 753951. 718584. 6692489. 667058. 641746. 669820. 571281. 538000. 513223. 487151. 244558. 779879. 178310. 159533.
SO. SIMUI YEAR 2013 2012 2011 2010 2009 2008 2007 2006 2005 2004 2003 2002 2001 2000 1999	5 28 ATED BALANC BALANCES 21844743. 21489795. 20303572. 19067872. 18610076. 18143952. 17589678. 16886803. 16161885. 15346950. 14659409. 13812198. 12857065. 12231564. 11635002.	.8 YRS. ES YEAR 1995 1994 1993 1992 1991 1990 1988 1987 1986 1985 1984 1983 1982 1981	0.1851E+ BALANCES Y 8732684.7785996. 7308290. 6839778. 6374259. 5798718. 5348836. 5124017. 4870523. 4618222. 4412012. 4104795. 3899754. 3738831. 3535691.	TEAR 1977 1976 1973 1972 1971 1970 1968 1967 1966 1965 1964 1963	28 BALANCES 261931 2418066 2196903 205388 1891586 1737925 1637543 1489213 1391755 119944 1064256 1039715 1000776 979083	100. YEAR 7. 1959 6. 1958 6. 1959 6. 1954 7. 1953 6. 1954 7. 1950 6. 1949 6. 1948 6. 1948 6. 1948 6. 1948	BALANCES 787107. 753951. 718584. 6692489. 667058. 6641746. 6609820. 571281. 538000. 513223. 487151. 244558. 779879. 178310. 159533. 155699.

DISI	P MEA	N	SSD		IV	REI	
S1.	.5 26	.8 YRS.	0.2152	E+13	30	100.00	
SIMUI	LATED BALANC	ES					
YEAR	BALANCES	YEAR	BALANCES	YEAR	BALANCES	YEAR BAI	LANCES
2013	21799026.	1995	8751077.	. 1977	2609114.	. 1959	808100.
2012	21463987.	1994	7803829.	. 1976	2409361.	1958	773782.
2011	20294643.	1993	7325265.	. 1975	2190209.	1957	737007.
2010	19072774.	1992	6855557.	. 1974	2049601.	1956	709304.
2009	18625307.	1991	6388554	. 1973	1890022.	1955	682134.
2008	18166385.	1990	5811294.	. 1972	1739312.	1954	655018.
2007	17616884.	1989	5359312.	. 1971	1641999.	1953	621300.
2006	16916995.	1988	5131930.	1970	1496785.	1952	581037.
2005	16193529.	1987	4875547.	1969	1402396.	1951	546153.
2004	15378789.	1986	4620207.	1968	1213043.	1950	519943.
2003	14690517.	1985	4410968.	1967	1080510.	1949	492677.
2002	13842008.	1984	4100936.	1966	1058173.	1948	249209.
2001	12885230.	1983	3893337.	1965	1020945.		183778.
2000	12257680.	1982	3730222.	1964	1000472.	1946	181479.
1999	11658894.	1981	3525432.	1963	963695.	1945	162008.
1998	11152441.	1980	3316346.	1962	927553.		157529.
1997	10427565.	1979	2952297.	1961	882299.	0	0.
1996	9468834.	1978	2781337.	1960	843069.	. 0	0.
DISE		Ŋ	SSD		IV	REI	
DISE S2.		N .6 YRS.	SSD 0.2197E	E+13	IV 30	REI 100.00	
S2.		.6 YRS.		C+13			
S2.	5 25	.6 YRS.		E+13 YEAR	30	100.00	LANCES
S2. SIMUI	5 25 ATED BALANCI	.6 YRS. ES YEAR 1995	0.2197E	YEAR 1977	30 BALANCES Y 2587919.	100.00 EAR BAI 1959	824386.
S2. SIMUI YEAR 2013 2012	5 25 LATED BALANCI BALANCES. 21798228. 21470767.	.6 YRS. ES YEAR 1995 1994	0.2197E BALANCES 8777059. 7832314.	YEAR 1977 1976	30 BALANCES Y 2587919. 2390388.	100.00 EAR BAI 1959 1958	824386. 788716.
S2. SIMUI YEAR 2013 2012 2011	5 25 ATED BALANCI BALANCES. 21798228.	.6 YRS. ES YEAR 1995 1994 1993	0.2197E BALANCES 8777059. 7832314. 7354903.	YEAR 1977 1976 1975	30 BALANCES Y 2587919. 2390388. 2174236.	100.00 EAR BAI 1959 1958 1957	824386. 788716. 750462.
S2. SIMUI YEAR 2013 2012	5 25 LATED BALANCES BALANCES 21798228. 21470767. 20305077. 19083681.	.6 YRS. ES YEAR 1995 1994 1993 1992	0.2197E BALANCES 8777059. 7832314. 7354903. 6884923.	YEAR 1977 1976 1975 1974	30 BALANCES Y 2587919. 2390388. 2174236. 2037224.	100.00 TEAR BAI 1959 1958 1957 1956	824386. 788716. 750462. 721222.
S2. SIMUI YEAR 2013 2012 2011 2010 2009	5 25 LATED BALANCI BALANCES. 21798228. 21470767. 20305077.	.6 YRS. ES YEAR 1995 1994 1993 1992	0.2197E BALANCES 8777059. 7832314. 7354903.	YEAR 1977 1976 1975 1974 1973	30 BALANCES Y 2587919. 2390388. 2174236.	100.00 TEAR BAI 1959 1958 1957 1956	824386. 788716. 750462.
S2. SIMUI YEAR 2013 2012 2011 2010 2009 2008	5 25 LATED BALANCES BALANCES 21798228. 21470767. 20305077. 19083681.	.6 YRS. ES YEAR 1995 1994 1993 1992 1991	0.2197E BALANCES 8777059. 7832314. 7354903. 6884923. 6416239. 5835973.	YEAR 1977 1976 1975 1974 1973 1972	30 BALANCES Y 2587919. 2390388. 2174236. 2037224. 1881649. 1735149.	100.00 TEAR BAI 1959 1958 1957 1956 1955	824386. 788716. 750462. 721222. 692521. 663926.
S2. SIMUI YEAR 2013 2012 2011 2010 2009	5 25 ATED BALANCE BALANCES. 21798228. 21470767. 20305077. 19083681. 18634407.	.6 YRS. ES YEAR 1995 1994 1993 1992	0.2197E BALANCES 8777059. 7832314. 7354903. 6884923. 6416239.	YEAR 1977 1976 1975 1974 1973 1972	30 BALANCES Y 2587919. 2390388. 2174236. 2037224. 1881649.	100.00 TEAR BAI 1959 1958 1957 1956 1955	824386. 788716. 750462. 721222. 692521.
S2. SIMUI YEAR 2013 2012 2011 2010 2009 2008	5 25 ATED BALANCI BALANCES. 21798228. 21470767. 20305077. 19083681. 18634407. 18172368.	.6 YRS. ES YEAR 1995 1994 1993 1992 1991 1990 1989 1988	0.2197E BALANCES 8777059. 7832314. 7354903. 6884923. 6416239. 5835973.	YEAR 1977 1976 1975 1974 1973 1972 1971	30 BALANCES Y 2587919. 2390388. 2174236. 2037224. 1881649. 1735149.	100.00 TEAR BAI 1959 1958 1957 1956 1955 1954 1953 1952	824386. 788716. 750462. 721222. 692521. 663926. 628822. 587292.
S2. SIMUI YEAR 2013 2012 2011 2010 2009 2008 2007	5 25 ATED BALANCI BALANCES. 21798228. 21470767. 20305077. 19083681. 18634407. 18172368. 17619287.	.6 YRS. ES YEAR 1995 1994 1993 1992 1991 1990 1989	0.2197E BALANCES 8777059. 7832314. 7354903. 6884923. 6416239. 5835973. 5379822.	YEAR 1977 1976 1975 1974 1973 1972 1971	30 BALANCES Y 2587919. 2390388. 2174236. 2037224. 1881649. 1735149. 1642062.	100.00 TEAR BAI 1959 1958 1957 1956 1955 1954 1953 1952	824386. 788716. 750462. 721222. 692521. 663926. 628822. 587292. 551278.
S2. SIMUI YEAR 2013 2012 2011 2010 2009 2008 2007 2006 2005 2004	5 25 ATED BALANCI BALANCES. 21798228. 21470767. 20305077. 19083681. 18634407. 18172368. 17619287. 16916055.	.6 YRS. ES YEAR 1995 1994 1993 1992 1991 1990 1989 1988	0.2197E BALANCES 8777059. 7832314. 7354903. 6884923. 6416239. 5835973. 5379822. 5147356.	YEAR 1977 1976 1975 1974 1973 1972 1971 1970 1969	30 BALANCES Y 2587919. 2390388. 2174236. 2037224. 1881649. 1735149. 1642062. 1500912.	100.00 TEAR BAI 1959 1958 1957 1956 1955 1954 1953 1952 1951	824386. 788716. 750462. 721222. 692521. 663926. 628822. 587292.
S2. SIMUI YEAR 2013 2012 2011 2010 2009 2008 2007 2006 2005	5 25 ATED BALANCI BALANCES. 21798228. 21470767. 20305077. 19083681. 18634407. 18172368. 17619287. 16916055. 16190037.	.6 YRS. ES YEAR 1995 1994 1993 1992 1991 1990 1989 1988 1987	0.2197E BALANCES 8777059. 7832314. 7354903. 6884923. 6416239. 5835973. 5379822. 5147356. 4885292.	YEAR 1977 1976 1975 1974 1973 1972 1971 1970 1969 1968 1967	30 BALANCES Y 2587919. 2390388. 2174236. 2037224. 1881649. 1735149. 1642062. 1500912. 1410268.	100.00 TEAR BAI 1959 1958 1957 1956 1955 1954 1953 1952 1951 1950	824386. 788716. 750462. 721222. 692521. 663926. 628822. 587292. 551278. 524081. 495963.
S2. SIMUI YEAR 2013 2012 2011 2010 2009 2008 2007 2006 2005 2004 2003 2002	5 25 ATED BALANCI BALANCES. 21798228. 21470767. 20305077. 19083681. 18634407. 18172368. 17619287. 16916055. 16190037. 15373910.	.6 YRS. ES YEAR 1995 1994 1993 1992 1991 1990 1989 1988 1987 1986	0.2197E BALANCES 8777059. 7832314. 7354903. 6884923. 6416239. 5835973. 5379822. 5147356. 4885292. 4624008.	YEAR 1977 1976 1975 1974 1973 1972 1971 1970 1969 1968 1967	30 BALANCES Y 2587919. 2390388. 2174236. 2037224. 1881649. 1735149. 1642062. 1500912. 1410268. 1224199. 1094393.	100.00 TEAR BAI 1959 1958 1957 1956 1955 1954 1953 1952 1951 1950 1949 1948	824386. 788716. 750462. 721222. 692521. 663926. 628822. 587292. 551278. 524081. 495963. 251756.
S2. SIMUI YEAR 2013 2012 2011 2010 2009 2008 2007 2006 2005 2004 2003 2002 2001	5 25 ATED BALANCI BALANCES. 21798228. 21470767. 20305077. 19083681. 18634407. 18172368. 17619287. 16916055. 16190037. 15373910. 14685627.	16 YRS. ES YEAR 1995 1994 1993 1992 1991 1990 1989 1988 1987 1986 1985	0.2197E BALANCES 8777059. 7832314. 7354903. 6884923. 6416239. 5835973. 5379822. 5147356. 4885292. 4624008. 4408867.	YEAR 1977 1976 1975 1974 1973 1972 1971 1970 1969 1968 1967	30 BALANCES Y 2587919. 2390388. 2174236. 2037224. 1881649. 1735149. 1642062. 1500912. 1410268. 1224199. 1094393.	100.00 TEAR BAI 1959 1958 1957 1956 1955 1954 1953 1952 1951 1950 1949 1948	824386. 788716. 750462. 721222. 692521. 663926. 628822. 587292. 551278. 524081. 495963. 251756. 185676.
S2. SIMUI YEAR 2013 2012 2011 2010 2009 2008 2007 2006 2005 2004 2003 2002 2001 2000	5 25 ATED BALANCI BALANCES. 21798228. 21470767. 20305077. 19083681. 18634407. 18172368. 17619287. 16916055. 16190037. 15373910. 14685627. 13838536. 12884499. 12260775.	16 YRS. ES YEAR 1995 1994 1993 1992 1991 1990 1989 1988 1987 1986 1985 1984 1983 1982	0.2197E BALANCES 8777059. 7832314. 7354903. 6884923. 6416239. 5835973. 5379822. 5147356. 4885292. 4624008. 4408867. 4093268. 3880713. 3713484.	YEAR 1977 1976 1975 1974 1973 1972 1971 1970 1969 1968 1967 1966 1965	30 BALANCES Y 2587919. 2390388. 2174236. 2037224. 1881649. 1735149. 1642062. 1500912. 1410268. 1224199. 1094393. 1074193. 1038501. 1018977.	100.00 TEAR BAI 1959 1958 1957 1956 1955 1954 1953 1952 1951 1950 1949 1948 1947 1946	824386. 788716. 750462. 721222. 692521. 663926. 628822. 587292. 551278. 524081. 495963. 251756. 185676.
S2. SIMUI YEAR 2013 2012 2011 2010 2009 2008 2007 2006 2005 2004 2003 2002 2001 2000 1999	5 25 ATED BALANCI BALANCES. 21798228. 21470767. 20305077. 19083681. 18634407. 18172368. 17619287. 16916055. 16190037. 15373910. 14685627. 13838536. 12884499.	16 YRS. ES YEAR 1995 1994 1993 1992 1991 1990 1989 1988 1987 1986 1985 1984 1983	0.2197E BALANCES 8777059. 7832314. 7354903. 6884923. 6416239. 5835973. 5379822. 5147356. 4885292. 4624008. 4408867. 4093268. 3880713.	YEAR 1977 1976 1975 1974 1973 1972 1971 1970 1969 1968 1967 1966 1965	30 BALANCES Y 2587919. 2390388. 2174236. 2037224. 1881649. 1735149. 1642062. 1500912. 1410268. 1224199. 1094393. 1074193. 1038501.	100.00 TEAR BAI 1959 1958 1957 1956 1955 1954 1953 1952 1951 1950 1949 1948 1947 1946	824386. 788716. 750462. 721222. 692521. 663926. 628822. 587292. 551278. 524081. 495963. 251756. 185676.
S2. SIMUI YEAR 2013 2012 2011 2010 2009 2008 2007 2006 2005 2004 2003 2002 2001 2000	5 25 ATED BALANCI BALANCES. 21798228. 21470767. 20305077. 19083681. 18634407. 18172368. 17619287. 16916055. 16190037. 15373910. 14685627. 13838536. 12884499. 12260775.	16 YRS. ES YEAR 1995 1994 1993 1992 1991 1990 1989 1988 1987 1986 1985 1984 1983 1982	0.2197E BALANCES 8777059. 7832314. 7354903. 6884923. 6416239. 5835973. 5379822. 5147356. 4885292. 4624008. 4408867. 4093268. 3880713. 3713484.	YEAR 1977 1976 1975 1974 1973 1972 1971 1970 1968 1967 1966 1965 1964 1963	30 BALANCES Y 2587919. 2390388. 2174236. 2037224. 1881649. 1735149. 1642062. 1500912. 1410268. 1224199. 1094393. 1074193. 1038501. 1018977.	100.00 TEAR BAI 1959 1958 1957 1956 1955 1954 1953 1952 1951 1950 1949 1948 1947 1946 1945	824386. 788716. 750462. 721222. 692521. 663926. 628822. 587292. 551278. 524081. 495963. 251756. 185676. 182826. 162908. 158084.
S2. SIMUI YEAR 2013 2012 2011 2010 2009 2008 2007 2006 2005 2004 2003 2002 2001 2000 1999	5 25 ATED BALANCI BALANCES. 21798228. 21470767. 20305077. 19083681. 18634407. 18172368. 17619287. 16916055. 16190037. 15373910. 14685627. 13838536. 12884499. 12260775. 11666593.	1995 1994 1993 1992 1991 1990 1989 1988 1987 1986 1985 1984 1983 1982 1981	0.2197E BALANCES 8777059. 7832314. 7354903. 6884923. 6416239. 5835973. 5379822. 5147356. 4885292. 4624008. 4408867. 4093268. 3880713. 3713484. 3505585.	YEAR 1977 1976 1975 1974 1973 1972 1971 1970 1969 1968 1967 1966 1965 1964 1963	30 BALANCES Y 2587919. 2390388. 2174236. 2037224. 1881649. 1735149. 1642062. 1500912. 1410268. 1224199. 1094393. 1074193. 1038501. 1018977. 982604.	100.00 TEAR BAI 1959 1958 1957 1956 1955 1954 1953 1952 1951 1950 1949 1948 1947 1946 1945 1944	824386. 788716. 750462. 721222. 692521. 663926. 628822. 587292. 551278. 524081. 495963. 251756. 185676. 182826. 162908.

DISE	MEA	N	SSD		IV	REI	
LO.	5 33	.3 YRS.	0.1630E	+13	26	97.16	
SIMUI	ATED BALANC	ES					
YEAR	BALANCES	YEAR	BALANCES	YEAR	BALANCES	YEAR BAI	ANCES
2013	21921208.	1995	8735494.	1977	2608948.	1959	768242.
2012	21546806.	1994	7788697.	1976	2406802.	1958	736105.
2011	.20343948.	1993	7310345.	1975	2184595.	1957	701889.
2010	19093267.	1992	6841153.	1974	2040492.	1956	677062.
2009	18623249.	1991	6374799.	1973	1877109.	1955	653014.
2008	18148335.	1990	5798039.	1972	1722366.	1954	629169.
2007	17588212.	1989	5346612.	1971	1620986.	1,953	598764.
2006	16881757.	1988	,5120425.	1970	1471705.	1952	561755.
2005	16154805.	1987	¹ 4865886.	1969	1373360.	1951	529987.
2004	15338839.	1986	4612760.	1968	1180131.	1950	506688.
2003	14651172.	1985	4405928.	1967	1043985.	1949	482003.
2002	13804394.	1984	4098133.	1966	1018723.	1948	240344.
2001	12849799.	1983	3892559.	1965	979375.	1947	176210.
2000	12225251.	1982	3731286.	1964	957568.	1946	175134.
1999	11630376.	1981	3527891.	1963	920188.	1945	156848.
1998	11128403.	1980	3319489.	1962	884109.	1944	153501.
1997	10407645.	1979	2955058.	1961	839512.	0	0.
1996	9451663.	1978	2782917.	1960	801489.	0	0.
	*						
DISF	MEAI	N.	SSD		IV	REI	
DISE L1.		N .5 YRS.	SSD 0.1941E-	+13	IV 28	REI 99.85	
L1.		.5 YRS.		+13			
L1. SIMUL YEAR	5 29 ATED BALANCI BALANCES	.5 YRS. ES YEAR	0.1941E-BALANCES	YEAR	28 BALANCES Y	99.85 EAR B A I	ANCES
L1. SIMUL YEAR 2013	5 29 ATED BALANCI BALANCES 21856611.	.5 YRS. ES YEAR 1995	0.1941E-BALANCES 8748204.	YEAR 1977	28 BALANCES Y 2611438.	99.85 ZEAR BAI 1959	791156.
L1. SIMUL YEAR 2013 2012	5 29 ATED BALANCI BALANCES 21856611. 21507487.	.5 YRS. ES YEAR 1995 1994	0.1941E-BALANCES 8748204. 7802387.	YEAR 1977 1976	28 BALANCES Y 2611438. 2409019.	99.85 EAR BAI 1959 1958	791156. 758131.
L1. SIMUI YEAR 2013 2012 2011	5 29 ATED BALANCE BALANCES 21856611. 21507487. 20326563.	.5 YRS. ES YEAR 1995 1994 1993	0.1941E-BALANCES 8748204. 7802387. 7325340.	YEAR 1977 1976 1975	28 BALANCES Y 2611438. 2409019. 2187095.	99.85 EAR BAI 1959 1958 1957	791156. 758131. 722792.
L1. SIMUI YEAR 2013 2012 2011 2010	5 29 ATED BALANCE BALANCES 21856611. 21507487. 20326563. 19094844.	.5 YRS. ES YEAR 1995 1994 1993 1992	0.1941E-BALANCES 8748204. 7802387. 7325340. 6857337.	YEAR 1977 1976 1975 1974	28 BALANCES Y 2611438. 2409019. 2187095. 2043698.	99.85 YEAR BAI 1959 1958 1957 1956	791156. 758131. 722792. 696618.
L1. SIMUI YEAR 2013 2012 2011 2010 2009	5 29 ATED BALANCE BALANCES 21856611. 21507487. 20326563. 19094844. 18639311.	.5 YRS. ES YEAR 1995 1994 1993 1992	0.1941E-BALANCES 8748204. 7802387. 7325340. 6857337. 6392120.	YEAR 1977 1976 1975 1974 1973	28 BALANCES Y 2611438. 2409019. 2187095. 2043698. 1881402.	99.85 ZEAR BAI 1959 1958 1957 1956 1955	791156. 758131. 722792. 696618. 671012.
L1. SIMUI YEAR 2013 2012 2011 2010	5 29 ATED BALANCE BALANCES 21856611. 21507487. 20326563. 19094844.	.5 YRS. ES YEAR 1995 1994 1993 1992	0.1941E-BALANCES 8748204. 7802387. 7325340. 6857337. 6392120. 5816574.	YEAR 1977 1976 1975 1974 1973 1972	28 BALANCES Y 2611438. 2409019. 2187095. 2043698. 1881402. 1728110.	99.85 ZEAR BAI 1959 1958 1957 1956 1955 1954	791156. 758131. 722792. 696618. 671012. 645419.
L1. SIMUI YEAR 2013 2012 2011 2010 2009 2008 2007	5 29 ATED BALANCE BALANCES 21856611. 21507487. 20326563. 19094844. 18639311. 18174058. 17619580.	.5 YRS. ES YEAR 1995 1994 1993 1992 1991 1990 1989	0.1941E-BALANCES 8748204. 7802387. 7325340. 6857337. 6392120.	YEAR 1977 1976 1975 1974 1973 1972	28 BALANCES Y 2611438. 2409019. 2187095. 2043698. 1881402.	99.85 ZEAR BAI 1959 1958 1957 1956 1955 1954 1953	791156. 758131. 722792. 696618. 671012. 645419. 613133.
L1. SIMUI YEAR 2013 2012 2011 2010 2009 2008 2007 2006	5 29 ATED BALANCE BALANCES 21856611. 21507487. 20326563. 19094844. 18639311. 18174058. 17619580. 16915798.	.5 YRS. ES YEAR 1995 1994 1993 1992 1991 1990 1989 1988	0.1941E-BALANCES 8748204. 7802387. 7325340. 6857337. 6392120. 5816574. 5366189. 5140344.	YEAR 1977 1976 1975 1974 1973 1972 1971	28 BALANCES Y 2611438. 2409019. 2187095. 2043698. 1881402. 1728110. 1628437. 1481140.	99.85 ZEAR BAI 1959 1958 1957 1956 1955 1954 1953 1952	791156. 758131. 722792. 696618. 671012. 645419. 613133. 574174.
L1. SIMUI YEAR 2013 2012 2011 2010 2009 2008 2007 2006 2005	5 29 ATED BALANCE BALANCES 21856611. 21507487. 20326563. 19094844. 18639311. 18174058. 17619580. 16915798. 16189321.	.5 YRS. ES YEAR 1995 1994 1993 1992 1991 1990 1989 1988 1987	0.1941E-BALANCES 8748204. 7802387. 7325340. 6857337. 6392120. 5816574. 5366189.	YEAR 1977 1976 1975 1974 1973 1972	28 BALANCES Y 2611438. 2409019. 2187095. 2043698. 1881402. 1728110. 1628437. 1481140. 1384991.	99.85 ZEAR BAI 1959 1958 1957 1956 1955 1954 1953 1952 1951	791156. 758131. 722792. 696618. 671012. 645419. 613133. 574174. 540448.
L1. SIMUI YEAR 2013 2012 2011 2010 2009 2008 2007 2006 2005 2004	5 29 ATED BALANCE BALANCES 21856611. 21507487. 20326563. 19094844. 18639311. 18174058. 17619580. 16915798. 16189321. 15372365.	.5 YRS. ES YEAR 1995 1994 1993 1992 1991 1990 1989 1988 1987 1986	0.1941E-BALANCES 8748204. 7802387. 7325340. 6857337. 6392120. 5816574. 5366189. 5140344. 4885394. 4631251.	YEAR 1977 1976 1975 1974 1973 1972 1971 1970 1969	28 BALANCES Y 2611438. 2409019. 2187095. 2043698. 1881402. 1728110. 1628437. 1481140. 1384991. 1194197.	99.85 YEAR BAI 1959 1958 1957 1956 1955 1954 1953 1952 1951 1950	791156. 758131. 722792. 696618. 671012. 645419. 613133. 574174. 540448. 515263.
L1. SIMUI YEAR 2013 2012 2011 2010 2009 2008 2007 2006 2005 2004 2003	5 29 ATED BALANCE BALANCES 21856611. 21507487. 20326563. 19094844. 18639311. 18174058. 17619580. 16915798. 16189321. 15372365. 14682606.	.5 YRS. ES YEAR 1995 1994 1993 1992 1991 1990 1989 1988 1987 1986 1985	0.1941E-BALANCES 8748204. 7802387. 7325340. 6857337. 6392120. 5816574. 5366189. 5140344. 4885394. 4631251. 4422881.	YEAR 1977 1976 1975 1974 1973 1972 1971 1970 1969 1968 1967	28 BALANCES Y 2611438. 2409019. 2187095. 2043698. 1881402. 1728110. 1628437. 1481140. 1384991. 1194197. 1060553.	99.85 YEAR BAI 1959 1958 1957 1956 1955 1954 1953 1952 1951 1950 1949	791156. 758131. 722792. 696618. 671012. 645419. 613133. 574174. 540448. 515263. 488898.
L1. SIMUI YEAR 2013 2012 2011 2010 2009 2008 2007 2006 2005 2004 2003 2002	5 29 ATED BALANCE BALANCES 21856611. 21507487. 20326563. 19094844. 18639311. 18174058. 17619580. 16915798. 16189321. 15372365. 14682606. 13833226.	.5 YRS. ES YEAR 1995 1994 1993 1992 1991 1990 1989 1988 1987 1986 1985 1984	0.1941E-BALANCES 8748204. 7802387. 7325340. 6857337. 6392120. 5816574. 5366189. 5140344. 4885394. 4631251. 4422881. 4113267.	YEAR 1977 1976 1974 1973 1972 1971 1970 1969 1968 1967	28 BALANCES Y 2611438. 2409019. 2187095. 2043698. 1881402. 1728110. 1628437. 1481140. 1384991. 1194197. 1060553. 1037524.	99.85 YEAR BAI 1959 1958 1957 1956 1955 1954 1953 1952 1951 1950 1949 1948	791156. 758131. 722792. 696618. 671012. 645419. 613133. 574174. 540448. 515263. 488898. 246131.
L1. SIMUI YEAR 2013 2012 2011 2010 2009 2008 2007 2006 2005 2004 2003 2002 2001	5 29 ATED BALANCE BALANCES 21856611. 21507487. 20326563. 19094844. 18639311. 18174058. 17619580. 16915798. 16189321. 15372365. 14682606. 13833226. 12876046.	.5 YRS. ES YEAR 1995 1994 1993 1992 1991 1990 1989 1988 1987 1986 1985 1984 1983	0.1941E-BALANCES 8748204. 7802387. 7325340. 6857337. 6392120. 5816574. 5366189. 5140344. 4885394. 4631251. 4422881. 4113267. 3905585.	YEAR 1977 1976 1975 1974 1973 1972 1971 1970 1969 1968 1967	28 BALANCES Y 2611438. 2409019. 2187095. 2043698. 1881402. 1728110. 1628437. 1481140. 1384991. 1194197. 1060553. 1037524. 1000028.	99.85 YEAR BAI 1959 1958 1957 1956 1955 1954 1953 1952 1951 1950 1949 1948 1947	791156. 758131. 722792. 696618. 671012. 645419. 613133. 574174. 540448. 515263. 488898. 246131. 181233.
L1. SIMUI YEAR 2013 2012 2011 2010 2009 2008 2007 2006 2005 2004 2003 2002 2001 2000	5 29 ATED BALANCE BALANCES 21856611. 21507487. 20326563. 19094844. 18639311. 18174058. 17619580. 16915798. 16189321. 15372365. 14682606. 13833226. 12876046. 12248593.	.5 YRS. ES YEAR 1995 1994 1993 1992 1991 1990 1989 1988 1987 1986 1985 1984 1983 1982	0.1941E-BALANCES 8748204. 7802387. 7325340. 6857337. 6392120. 5816574. 5366189. 5140344. 4885394. 4631251. 4422881. 4113267. 3905585. 3741925.	YEAR 1977 1976 1975 1974 1973 1972 1971 1970 1969 1968 1967 1966	28 BALANCES Y 2611438. 2409019. 2187095. 2043698. 1881402. 1728110. 1628437. 1481140. 1384991. 1194197. 1060553. 1037524. 1000028. 979635.	99.85 YEAR BAI 1959 1958 1957 1956 1955 1954 1953 1952 1951 1950 1949 1948 1947 1946	791156. 758131. 722792. 696618. 671012. 645419. 613133. 574174. 540448. 515263. 488898. 246131. 181233. 179422.
L1. SIMUI YEAR 2013 2012 2011 2010 2009 2008 2007 2006 2005 2004 2003 2002 2001 2000 1999	5 29 ATED BALANCE BALANCES 21856611. 21507487. 20326563. 19094844. 18639311. 18174058. 17619580. 16915798. 16189321. 15372365. 14682606. 13833226. 12876046. 12248593. 11650485.	.5 YRS. ES YEAR 1995 1994 1993 1992 1991 1990 1989 1988 1987 1986 1985 1984 1983 1982 1981	0.1941E-BALANCES 8748204. 7802387. 7325340. 6857337. 6392120. 5816574. 5366189. 5140344. 4885394. 4631251. 4422881. 4113267. 3905585. 3741925. 3536101.	YEAR 1977 1976 1975 1974 1973 1972 1971 1970 1969 1968 1967 1966 1965	28 BALANCES Y 2611438. 2409019. 2187095. 2043698. 1881402. 1728110. 1628437. 1481140. 1384991. 1194197. 1060553. 1037524. 1000028. 979635. 943235.	99.85 YEAR BAI 1959 1958 1957 1956 1955 1954 1953 1952 1951 1950 1949 1948 1947 1946 1945	791156. 758131. 722792. 696618. 671012. 645419. 613133. 574174. 540448. 515263. 488898. 246131. 181233. 179422. 160403.
L1. SIMUI YEAR 2013 2012 2011 2010 2009 2008 2007 2006 2005 2004 2003 2002 2001 2000 1999 1998	5 29 ATED BALANCE BALANCES 21856611. 21507487. 20326563. 19094844. 18639311. 18174058. 17619580. 16915798. 16189321. 15372365. 14682606. 13833226. 12876046. 12248593. 11650485. 11145197.	.5 YRS. YEAR 1995 1994 1993 1992 1991 1990 1989 1988 1987 1986 1985 1984 1983 1982 1981 1980	0.1941E-BALANCES 8748204. 7802387. 7325340. 6857337. 6392120. 5816574. 5366189. 5140344. 4885394. 4631251. 4422881. 4113267. 3905585. 3741925. 3536101. 3325508.	YEAR 1977 1976 1975 1974 1973 1972 1971 1970 1969 1968 1967 1966	28 BALANCES Y 2611438. 2409019. 2187095. 2043698. 1881402. 1728110. 1628437. 1481140. 1384991. 1194197. 1060553. 1037524. 1000028. 979635. 943235.	99.85 TEAR BAI 1959 1958 1957 1956 1955 1954 1953 1952 1951 1950 1949 1948 1947 1946 1945 1944	791156. 758131. 722792. 696618. 671012. 645419. 613133. 574174. 540448. 515263. 488898. 246131. 181233. 179422.
L1. SIMUI YEAR 2013 2012 2011 2010 2009 2008 2007 2006 2005 2004 2003 2002 2001 2000 1999	5 29 ATED BALANCE BALANCES 21856611. 21507487. 20326563. 19094844. 18639311. 18174058. 17619580. 16915798. 16189321. 15372365. 14682606. 13833226. 12876046. 12248593. 11650485.	.5 YRS. ES YEAR 1995 1994 1993 1992 1991 1990 1989 1988 1987 1986 1985 1984 1983 1982 1981	0.1941E-BALANCES 8748204. 7802387. 7325340. 6857337. 6392120. 5816574. 5366189. 5140344. 4885394. 4631251. 4422881. 4113267. 3905585. 3741925. 3536101.	YEAR 1977 1976 1975 1974 1973 1972 1971 1970 1969 1968 1967 1966 1965	28 BALANCES Y 2611438. 2409019. 2187095. 2043698. 1881402. 1728110. 1628437. 1481140. 1384991. 1194197. 1060553. 1037524. 1000028. 979635. 943235.	99.85 TEAR BAI 1959 1958 1957 1956 1955 1954 1953 1952 1951 1950 1949 1948 1947 1946 1945 1944	791156. 758131. 722792. 696618. 671012. 645419. 613133. 574174. 540448. 515263. 488898. 246131. 181233. 179422. 160403.

DISP	MEA	N	SSD		ΙV	REI	
L2.5	5 26	.9 YRS.	0.2051F	+13	29	100.	00
SIMULA	ATED BALANC	ES					
YEAR	BALANCES	YEAR	BALANCES	YEAR	BALANCES	YEAR	BALANCES
2.013	21740235.	1995	8733318.	1977	258987	4. 1959	810332.
2012	21415237.	1994	7792038.	1976	238895	3. 1958	776300.
2011	20252671.	1993	7318960.	1975	216937	7. 1957	739700.
2010	19034540.	1992	6854053.	1974	202905	8. 1956	712077.
2009	18588170.	1991	6390990.	1973	187043	5. 1955	684882.
2008	18128257.	1990	5816665.	1972	172124	8. 1954	657633.
2007	17576345.	1989	5366527.	1971	162589	8. 1953	623686.
2006	16873366.	1988	5139894.		148294		
2005	16146896.	1987	4883220.	1969	139095	3. 1951	547895.
2004	15329848.	1986	4626636.	1968	120396	9. 1950	521343.
2003	14640417.	1985	4415313.	1967	107365	6. 1949	493758.
2002	13792127.	1984	4102536.	1966	105331	4. 1948	250013.
2001	12836980.	1983	3891746.	1965	101779	8. 1947	184354.
2000	12212386.	1982	3725193.	1964	99876	1. 1946	
1999	11617751.	1981	3516922.	1963	96317		
1998	11116443.	1980	3304508.	1962	92799	5. 1944	157698.
1997	10397408.	1979	2937465.	1961	88350	6. 0	0.
1996	9444860.	1978	2763990.	1960	84486	8. 0	0.
DISP	MEA		SSD		IV.	REI	
DISP R1.5		N .8 YRS.	SSD 0.1629E	+13	IV 26	REI 100.	00
R1.5 SIMULA	5 28 ATED BALANC	.8 YRS. ES	0.1629E		26	100.	
R1.5 SIMULA YEAR	5 28 ATED BALANC BALANCES	.8 YRS. ES YEAR	0.1629E	YEAR	26 BALANCES	100. YEAR	BALANCES
R1.5 SIMULA YEAR 2013	5 28 ATED BALANC BALANCES 21883710.	.8 YRS. ES YEAR 1995	0.1629E BALANCES 8720961.	YEAR 1977	26 BALANCES 261854	100. YEAR 8. 1959	BALANCES 782217.
R1.5 SIMULA YEAR 2013 2012	5 28 ATED BALANC BALANCES 21883710. 21517770.	.8 YRS. ES YEAR 1995 1994	0.1629E BALANCES 8720961. 7774537.	YEAR 1977 1976	26 BALANCES 261854 241975	100. YEAR 8. 1959 3. 1958	BALANCES 782217. 748082.
R1.5 SIMULA YEAR 2013 2012 2011	5 28 ATED BALANC BALANCES 21883710. 21517770. 20321870.	.8 YRS. ES YEAR 1995 1994 1993	0.1629E BALANCES 8720961. 7774537. 7295900.	YEAR 1977 1976 1975	26 BALANCES 261854 241975 220065	100. YEAR 8. 1959 3. 1958 4. 1957	BALANCES 782217. 748082. 711937.
R1.5 SIMULA YEAR 2013 2012 2011 2010	5 28 ATED BALANC BALANCES 21883710. 21517770. 20321870. 19075030.	.8 YRS. ES YEAR 1995 1994 1993 1992	0.1629E BALANCES 8720961. 7774537. 7295900. 6826511.	YEAR 1977 1976 1975 1974	26 BALANCES 261854 241975 220065 205933	100. YEAR 8. 1959 3. 1958 4. 1957 2. 1956	BALANCES 782217. 748082. 711937. 685291.
R1.5 SIMULA YEAR 2013 2012 2011 2010 2009	E 28 ATED BALANC BALANCES 21883710. 21517770. 20321870. 19075030. 18606340.	.8 YRS. ES YEAR 1995 1994 1993 1992	0.1629E BALANCES 8720961. 7774537. 7295900. 6826511. 6360125.	YEAR 1977 1976 1975 1974 1973	26 BALANCES 261854 241975 220065 205933 189843	100. YEAR 8. 1959 3. 1958 4. 1957 2. 1956 8. 1955	BALANCES 782217. 748082. 711937. 685291. 659578.
R1.5 SIMULA YEAR 2013 2012 2011 2010 2009 2008	E 28 ATED BALANC BALANCES 21883710. 21517770. 20321870. 19075030. 18606340. 18131982.	.8 YRS. ES YEAR 1995 1994 1993 1992 1991	0.1629E BALANCES 8720961. 7774537. 7295900. 6826511. 6360125. 5783321.	YEAR 1977 1976 1975 1974 1973 1972	26 BALANCES 261854 241975 220065 205933 189843 174577	100. YEAR 8. 1959 3. 1958 4. 1957 2. 1956 8. 1955 2. 1954	BALANCES 782217. 748082. 711937. 685291. 659578. 634261.
R1.5 SIMULA YEAR 2013 2012 2011 2010 2009 2008 2007	E 28 ATED BALANC BALANCES 21883710. 21517770. 20321870. 19075030. 18606340. 18131982. 17572108.	.8 YRS. ES YEAR 1995 1994 1993 1992 1991 1990 1989	0.1629E BALANCES 8720961. 7774537. 7295900. 6826511. 6360125. 5783321. 5331588.	YEAR 1977 1976 1975 1974 1973 1972 1971	26 BALANCES 261854 241975 220065 205933 189843 174577 164607	100. YEAR 8. 1959 3. 1958 4. 1957 2. 1956 8. 1955 2. 1954 7. 1953	782217. 782217. 748082. 711937. 685291. 659578. 634261. 602597.
R1.5 SIMULA YEAR 2013 2012 2011 2010 2009 2008 2007 2006	E 28 ATED BALANC BALANCES 21883710. 21517770. 20321870. 19075030. 18606340. 18131982. 17572108. 16865722.	.8 YRS. ES YEAR 1995 1994 1993 1992 1991 1990 1989 1988	0.1629E BALANCES 8720961. 7774537. 7295900. 6826511. 6360125. 5783321. 5331588. 5105166.	YEAR 1977 1976 1975 1974 1973 1972 1971 1970	26 BALANCES 261854 241975 220065 205933 189843 174577 164607 149809	100. YEAR 8. 1959 3. 1958 4. 1957 2. 1956 8. 1955 2. 1954 7. 1953 0. 1952	782217. 748082. 711937. 685291. 659578. 634261. 602597.
R1.5 SIMULA YEAR 2013 2012 2011 2010 2009 2008 2007 2006 2005	E 28 ATED BALANCES BALANCES 21883710. 21517770. 20321870. 19075030. 18606340. 18131982. 17572108. 16865722. 16138747.	.8 YRS. ES YEAR 1995 1994 1993 1992 1991 1990 1989 1988 1987	0.1629E BALANCES 8720961. 7774537. 7295900. 6826511. 6360125. 5783321. 5331588. 5105166. 4850867.	YEAR 1977 1976 1975 1974 1973 1972 1971 1970 1969	26 BALANCES 261854 241975 220065 205933 189843 174577 164607 149809 140059	100. YEAR 8. 1959 3. 1958 4. 1957 2. 1956 8. 1955 2. 1954 7. 1953 0. 1952 9. 1951	782217. 748082. 711937. 685291. 659578. 634261. 602597. 564542. 531952.
R1.5 SIMULA YEAR 2013 2012 2011 2010 2009 2008 2007 2006 2005 2004	E 28 ATED BALANC BALANCES 21883710. 21517770. 20321870. 19075030. 18606340. 18131982. 17572108. 16865722. 16138747. 15322717.	.8 YRS. ES YEAR 1995 1994 1993 1992 1991 1990 1989 1988 1987 1986	0.1629E BALANCES 8720961. 7774537. 7295900. 6826511. 6360125. 5783321. 5331588. 5105166. 4850867. 4598428.	YEAR 1977 1976 1975 1974 1973 1972 1971 1970 1969 1968	26 BALANCES 261854 241975 220065 205933 189843 174577 164607 149809 140059 120771	100. YEAR 8. 1959 3. 1957 4. 1957 2. 1956 8. 1955 2. 1954 7. 1953 0. 1952 9. 1951 8. 1950	782217. 748082. 711937. 685291. 659578. 634261. 602597. 564542. 531952.
R1.5 SIMULA YEAR 2013 2012 2011 2010 2009 2008 2007 2006 2005 2004 2003	EATED BALANCES BALANCES 21883710. 21517770. 20321870. 19075030. 18606340. 18131982. 17572108. 16865722. 16138747. 15322717. 14634996.	.8 YRS. ES YEAR 1995 1994 1993 1992 1991 1990 1989 1988 1987 1986 1985	0.1629E BALANCES 8720961. 7774537. 7295900. 6826511. 6360125. 5783321. 5331588. 5105166. 4850867. 4598428. 4392811.	YEAR 1977 1976 1975 1974 1973 1972 1971 1970 1969 1968 1967	26 BALANCES 261854 241975 220065 205933 189843 174577 164607 149809 140059 120771 107120	100. YEAR 8. 1959 3. 1957 2. 1956 8. 1955 2. 1954 7. 1953 0. 1952 9. 1951 8. 1950 3. 1949	782217. 748082. 711937. 685291. 659578. 634261. 602597. 564542. 531952. 508103. 483223.
R1.5 SIMULA YEAR 2013 2012 2011 2010 2009 2008 2007 2006 2005 2004 2003 2002	EATED BALANCES BALANCES 21883710. 21517770. 20321870. 19075030. 18606340. 18131982. 17572108. 16865722. 16138747. 15322717. 14634996. 13788315.	.8 YRS. ES YEAR 1995 1994 1993 1992 1991 1990 1989 1988 1987 1986 1985 1984	0.1629E BALANCES 8720961. 7774537. 7295900. 6826511. 6360125. 5783321. 5331588. 5105166. 4850867. 4598428. 4392811. 4086694.	YEAR 1977 1976 1975 1974 1973 1972 1971 1970 1969 1968 1967	26 BALANCES 261854 241975 220065 205933 189843 174577 164607 149809 140059 120771 107120 104502	100. YEAR 8. 1959 3. 1957 2. 1956 8. 1955 2. 1954 7. 1953 0. 1952 9. 1951 8. 1950 3. 1949	782217. 748082. 711937. 685291. 659578. 634261. 602597. 564542. 531952. 508103. 483223. 241451.
R1.5 SIMULA YEAR 2013 2012 2011 2010 2009 2008 2007 2006 2005 2004 2003 2002 2001	EATED BALANCES BALANCES 21883710. 21517770. 20321870. 19075030. 18606340. 18131982. 17572108. 16865722. 16138747. 15322717. 14634996. 13788315. 12833419.	.8 YRS. ES YEAR 1995 1994 1993 1992 1991 1990 1989 1988 1987 1986 1985 1984 1983	0.1629E BALANCES 8720961. 7774537. 7295900. 6826511. 6360125. 5783321. 5331588. 5105166. 4850867. 4598428. 4392811. 4086694. 3883098.	YEAR 1977 1976 1975 1974 1973 1972 1971 1970 1969 1968 1967	26 BALANCES 261854 241975 220065 205933 189843 174577 164607 149809 140059 120771 107120 104502 100442	100. YEAR 8. 1959 3. 1957 2. 1956 8. 1955 2. 1954 7. 1953 0. 1952 9. 1951 8. 1950 3. 1949 2. 1948 5. 1947	782217. 748082. 711937. 685291. 659578. 634261. 602597. 564542. 531952. 508103. 483223. 241451. 176917.
R1.5 SIMULA YEAR 2013 2012 2011 2010 2009 2008 2007 2006 2005 2004 2003 2002 2001 2000	ATED BALANCES BALANCES 21883710. 21517770. 20321870. 19075030. 18606340. 18131982. 17572108. 16865722. 16138747. 15322717. 14634996. 13788315. 12833419. 12208195.	.8 YRS. ES YEAR 1995 1994 1993 1992 1991 1990 1989 1988 1987 1986 1985 1984 1983 1982	0.1629E BALANCES 8720961. 7774537. 7295900. 6826511. 6360125. 5783321. 5331588. 5105166. 4850867. 4598428. 4392811. 4086694. 3883098. 3724287.	YEAR 1977 1976 1975 1974 1973 1972 1971 1970 1969 1968 1967 1966 1965	26 BALANCES 261854 241975 220065 205933 189843 174577 164607 149809 140059 120771 107120 104502 100442 98109	100. YEAR 8. 1959 3. 1957 2. 1956 8. 1952 2. 1954 7. 1953 0. 1952 9. 1951 8. 1950 3. 1949 2. 1948 5. 1946	782217. 748082. 711937. 685291. 659578. 634261. 602597. 564542. 531952. 508103. 483223. 241451. 176917.
R1.5 SIMULA YEAR 2013 2012 2011 2010 2009 2008 2007 2006 2005 2004 2003 2002 2001 2000 1999	ATED BALANCES 21883710. 21517770. 20321870. 19075030. 18606340. 18131982. 17572108. 16865722. 16138747. 15322717. 14634996. 13788315. 12833419. 12208195. 11612886.	.8 YRS. ES YEAR 1995 1994 1993 1992 1991 1990 1989 1988 1987 1986 1985 1984 1983 1982	0.1629E BALANCES 8720961. 7774537. 7295900. 6826511. 6360125. 5783321. 5331588. 5105166. 4850867. 4598428. 4392811. 4086694. 3883098. 3724287. 3523865.	YEAR 1977 1976 1975 1974 1973 1972 1971 1970 1969 1968 1967 1966 1965 1964 1963	26 BALANCES 261854 241975 220065 205933 189843 174577 164607 149809 140059 120771 107120 104502 100442 98109 94201	100. YEAR 8. 1959 3. 1957 2. 1956 8. 1954 7. 1953 0. 1952 9. 1951 8. 1950 3. 1949 2. 1948 5. 1945 5. 1945	782217. 748082. 711937. 685291. 659578. 634261. 602597. 564542. 531952. 508103. 483223. 241451. 176917. 175445. 156847.
R1.5 SIMULA YEAR 2013 2012 2011 2010 2009 2008 2007 2006 2005 2004 2003 2002 2001 2000 1999 1998	ATED BALANCES BALANCES 21883710. 21517770. 20321870. 19075030. 18606340. 18131982. 17572108. 16865722. 16138747. 15322717. 14634996. 13788315. 12833419. 12208195. 11612886. 11111093.	.8 YRS. ES YEAR 1995 1994 1993 1992 1991 1990 1989 1988 1987 1986 1985 1984 1983 1982 1981	0.1629E BALANCES 8720961. 7774537. 7295900. 6826511. 6360125. 5783321. 5331588. 5105166. 4850867. 4598428. 4392811. 4086694. 3883098. 3724287. 3523865. 3318854.	YEAR 1977 1976 1975 1974 1973 1972 1971 1970 1969 1968 1967 1966 1965 1964 1963	26 BALANCES 261854 241975 220065 205933 189843 174577 164607 149809 140059 120771 107120 104502 100442 98109 94201 90408	100. YEAR 8. 1959 3. 1956 4. 1957 2. 1956 8. 1953 0. 1952 9. 1951 8. 1950 3. 1949 2. 1948 5. 1946 6. 1944	782217. 748082. 711937. 685291. 659578. 634261. 602597. 564542. 531952. 508103. 483223. 241451. 176917. 175445. 156847. 153255.
R1.5 SIMULA YEAR 2013 2012 2011 2010 2009 2008 2007 2006 2005 2004 2003 2002 2001 2000 1999	ATED BALANCES 21883710. 21517770. 20321870. 19075030. 18606340. 18131982. 17572108. 16865722. 16138747. 15322717. 14634996. 13788315. 12833419. 12208195. 11612886.	.8 YRS. ES YEAR 1995 1994 1993 1992 1991 1990 1989 1988 1987 1986 1985 1984 1983 1982	0.1629E BALANCES 8720961. 7774537. 7295900. 6826511. 6360125. 5783321. 5331588. 5105166. 4850867. 4598428. 4392811. 4086694. 3883098. 3724287. 3523865.	YEAR 1977 1976 1975 1974 1973 1972 1971 1969 1968 1967 1966 1965 1964 1963 1962 1961	26 BALANCES 261854 241975 220065 205933 189843 174577 164607 149809 140059 120771 107120 104502 100442 98109 94201	100. YEAR 8. 1959 3. 1957 2. 1956 8. 1953 0. 1952 9. 1951 8. 1950 3. 1949 2. 1948 5. 1946 5. 1944 8. 0	782217. 748082. 711937. 685291. 659578. 634261. 602597. 564542. 531952. 508103. 483223. 241451. 176917. 175445. 156847. 153255. 0.

D**	.,		0.5-				
DISP			SSD		IV	REI	
R2.5		6 YRS.	0.2072	⊈+13	29	100.	00
	ATED BALANCE						
YEAR		YEAR_	BALANCES		BALANCES		BALANCES
2013	21823133.		8762236.		260604		
2012	21474759.		7812593.				
2011	20293718.		7330420.		219431		
2010	19061361.	1992	6856510.	1974	205652		
2009	18605746.	1991	6384923.	. 1973	189920	0. 1955	678154.
2008	18141880.	1990	5802821.	1972	175014	2. 1954	650896.
2007	17590382.	1989	5345996	. 1971	165393	39. 1953	617240.
2006	16890915.	1988	5114319.	1970	150929	8. 1952	577202.
2005	16169792.	1987	4854541.	1969	141496	0. 1951	542670.
2004	15358801.	1986	4596814.	1968	122510	3. 1950	516917.
2003	14675302.	1985	4386320.		109152	7. 1949	
2002	13832104.	1984	4076106.	1966	106785	1948	247053.
2001	12880484.	1983	3869387.		102912	8. 1947	
2000	12257754.	1982	3708285.		100705		
1999	11663393.	1981	3506492.	_	96863		
1998	11160722.		3301112.			7. 1944	
1997	10438535.		2941059.				
1996	9480759.		2774176.				
	3155,551	1.5.0	2,,,,,,,,		. 01001		•
							4.
S 5	24.1 YRS.	0.1	1645E+13	26	38	100.00	
S6	23.8 YRS.		L525E+13	25	40	100.00	
SQ	25.9 YRS.		9090E+13	62	16	100.00	
U.	20.5 110.	•••	00001110	0.5	10	100.00	
LO	35.8 YRS.	0 1	1468E+13	25	40	93.63	1
L0.5	33.3 YRS.		1630E+13	26	38	97.16	
10.5	55.5 IND.	0.,	20001.10	24	50	21.10	
R1	30.6 YRS.	0.1	1411E+13	24	41	100.00	
R1.5	28.8 YRS.	-	1629E+13	. 24	38	100.00	

Shelby Energy Cooperative August 2, 2014

030 Shelby Energy Cooperative CARRIERS -ACCOUNT 364 Poles, Towers & Fixtures

- ACCOUNT CONTROL INFORMATION -

EARLIEST ADDITION = 1939 LATEST ADDITION = 2013 EARLIEST BALANCE = 1944 LATEST BALANCE = 2013 EARLIEST RETIREMENT = 1944 LATEST RETIREMENT = 2013

INPUT = ADD & RET

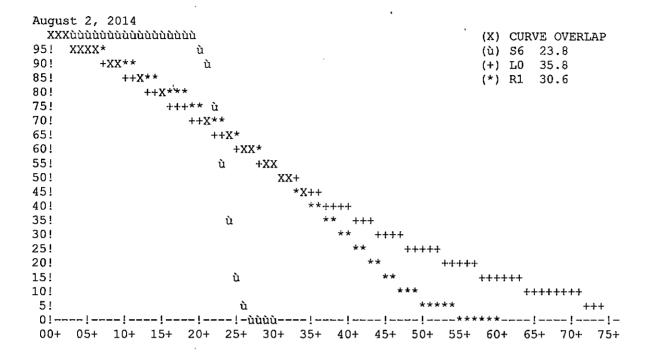
SIMULATED PLANT RECORD ANALYSIS SIMULATED BALANCE METHOD

Shelby Energy Cooperative August 2, 2014

CARRIERS 030 Shelby Energy Cooperative 364 Poles, Towers & Fixtures ACCOUNT

ANALYSIS BAND = 1944 THRU 2013 INCREMENT = 1

CURVE	IV	CI	REI
so - 30.3	26	38	100.00
80.5 - 28.8	28	35	100.00
S1 - 27.7	29	34	100.00
S1.5 - 26.8	30	33	100.00
S2 - 26.0	30	33	100.00
S2.5 - 25.6	30	33	100.00
s3 - 25.1	30	´ 33	100.00
S4 - 24.5	28	35	100.00
S5 - 24.1	26	38	100.00
S6 - 23.8	25	40	100.00
SQ - 25.9	62	16	100.00
L0 - 35.8	25	40	93.63
L0.5 - 33.3	26	38	97.16
L1 - 30.8	28	35	99.42
L1.5 - 29.5	28	35	99.85
L2 - 27.9	29	34	100.00
L2.5 - 26.9		34	100.00
L3 - 26.2	29	34	100.00
L4 - 25.0	28	35	100.00
L5 - 24.4	· 27	37	100.00
R1 - 30.6	24	41	100.00
R1.5 - 28.8	26	38	100.00
R2 - 27.6	28	35	100.00
R2.5 - 26.6	29	34	100.00
R3 - 25.7	30	33	100.00
R4 - 24.8	30	33	100.00
R5 - 24.2	27	37	100.00
01 - 36.3	22	. 45	100.00
01 - 36.3 02 - 40.2	22	45	87.80
03 - 54.8	21	47	74.79
04 - 71.9	21	47	68.92
04 - 11.9	21	47	00.94



Shelby Energy Cooperative August 2, 2014

CARRIERS

ACCOUNT -

030 Shelby Energy Cooperative 365 Overhead Conductor's & Devices

- ACCOUNT CONTROL INFORMATION -

EARLIEST ADDITION = 1941

LATEST ADDITION = 2013

EARLIEST BALANCE = 1946

LATEST BALANCE = 2013

EARLIEST BALANCE = 1946 LATEST BALANCE = 2013 EARLIEST RETIREMENT = 1946 LATEST RETIREMENT = 2013

INPUT = ADD & RET

SIMULATED PLANT RECORD ANALYSIS

SIMULATED BALANCE METHOD

Shelby Energy Cooperative

August 2, 2014

CARRIERS

030 Shelby Energy Cooperative

ACCOUNT

365 Overhead Conductors & Devices

ANALYSIS BAND = 1946 THRU 2013

INCREMENT = 1

DISP	MEA	1	SSD		IV	REI	
S0	35	.2 YRS.	0.64421	E+12	18	100	.00
SIMUL	ATED BALANCI	ES					
YEAR	BALANCES	YEAR	BALANCES	YEAR	BALANCES	YEAR	BALANCES
2013	21049720.	1996	7271663.	. 1979	288997	4. 1962	982603.
2012	20596822.	1995	6672868	1978	272544	6. 1961	L 961493.
2011	19133065.	1994	5969931	. 1977	252983	3. 1960	876895.
2010	17548118.	1993	5704189	. 1976	235525	9.,1959	804913.
2009	17131625.	1992	5438128	. 1975	218299	5. 1958	765215.
2008	16911431.	1991	5155457	. 1974	209708	7. 195	721708.
2007	16303422.	1990	4762849	. 1973	196935	8. 1956	678700.
2006	15527266.	1989	4407865	. 1972	180117	5. 1955	645078.
2005	14611599.	1988	4270302	. 1971	171762	2. 1954	604978.
2004	13668171.	1987	4142657	. 1970	153602	6. 1953	570669.
2003	12977354.	1986	3992704	. 1969	142474	9. 1952	541083.
2002	12024801.	1985	3884847	. 1968	132767	0. 195	L 514221.
2001	10910941.	1984	3736345	. 1967	114786	5. 1950	496113.
2000	10317427.	1983	3606075	. 1966	111111	0. 1949	9 479125.
1999	9611713.	1982	3517977	. 1965	104465	4. 1948	195671.
1998	9159911.	1981	3388417.	. 1964	103266	6. 1947	142427.
1997	,8150105.	1980 .	3218975.	. 1963	100127	3. 1946	141502.

DISP	MEA	N	SSD		IV	REI	
S1	31	.9 YRS.	0.6827E	+12	18	100.00	
SIMUL	ATED BALANC	ES					
YEAR	BALANCĖS	YEAR	BALANCES	YEAR	BALANCES Y	EAR BAI	ANCES
2013	21082146.	1996	7231913.	1979	2904983.	1962	1008700.
2012	20629257.	1995	6637541.	1978	2741713.	1961	986323.
2011	19164210.	1994	5939707.	1977	2547377.	1960	900331.
2010	17576441.	1993	5679117.	1976	2374076.	1959	826826.
2009	17154310.	1992	5418128.	1975	2203039.	1958	785448.
2008	16925964.	1991	5140496.	1974	2118254.	1957	740135.
2007	16308580.	1990	4752903.	1973	1991607.	1956	695225.
2006	15522830.	1989	4402668.	1972	1824511.	1955	659634.
2005	14598017.	1988	4269248.	1971	1741998.	1954	617537.
2004	13646232.	1987	4145081.	1970	1561445.	1953	581246.
2003	12948009.	1986	3997999.	1969	1451132.	1952	549734.
2002	11989519.	1985	3892433.	1968	1354888.	1951	521069.
2001	10871348.	1984	3745742.	1967	1175776.	1950	501359.
2000	10274706.	1983	3616869.	1966	1139385.	1949	483096.
1999	9567197.	1982	3529840.	1965	1072927.	1948	198860.
1998	9115084.	1981	3401216.	1964	1060546.	1947	145016.
1997	8106976.	1980	3232773.	1963	1028412.	1946	143517.
DISP	MEA		SSD		IA	REI	
S2		.0 YRS.	0.7052E	+12	19	100.00	
	ATED BALANC						
YEAR	BALANCES	YEAR		YEAR			ANCES
2013	21136950.	1996	7216441.		2905858.	1962	1031270.
2012	20674932.	1995	6624378.		2745284.	1961	1007126.
2011	19199839.	1994	5928453.		2553807.	1960	919213.
2010	17601483.	1993	5669348.				
2009					2383449.	1959	843686.
2008	17168776.	1992	5409418.	1975	2383449. 2215357.	1959 1958	800238.
2007	16930511.	1992 1991	5409418. 5132454.	1975 1974	2383449. 2215357. 2133448.	1959 1958 1957	800238. 752876.
2007	16930511. 16304348.	1992 1991 1990	5409418. 5132454. 4745187.	1975 1974 1973	2383449. 2215357. 2133448. 2009531.	1959 1958 1957 1956	800238. 752876. 705988.
2006	16930511. 16304348. 15511236.	1992 1991 1990 1989	5409418. 5132454. 4745187. 4394974.	1975 1974 1973 1972	2383449. 2215357. 2133448. 2009531. 1844930.	1959 1958 1957 1956 1955	800238. 752876. 705988. 668538.
2006 2005	16930511. 16304348. 15511236. 14580616.	1992 1991 1990 1989 1988	5409418. 5132454. 4745187. 4394974. 4261393.	1975 1974 1973 1972 1971	2383449. 2215357. 2133448. 2009531. 1844930. 1764608.	1959 1958 1957 1956 1955 1954	800238. 752876. 705988. 668538. 624754.
2006 2005 2004	16930511. 16304348. 15511236. 14580616. 13624599.	1992 1991 1990 1989 1988 1987	5409418. 5132454. 4745187. 4394974. 4261393. 4137039.	1975 1974 1973 1972 1971 1970	2383449. 2215357. 2133448. 2009531. 1844930. 1764608. 1585858.	1959 1958 1957 1956 1955 1954 1953	800238. 752876. 705988. 668538. 624754. 586973.
2006 2005 2004 2003	16930511. 16304348. 15511236. 14580616. 13624599. 12923681.	1992 1991 1990 1989 1988 1987	5409418. 5132454. 4745187. 4394974. 4261393. 4137039. 3989856.	1975 1974 1973 1972 1971 1970	2383449. 2215357. 2133448. 2009531. 1844930. 1764608. 1585858. 1476902.	1959 1958 1957 1956 1955 1954 1953 1952	800238. 752876. 705988. 668538. 624754. 586973. 554192.
2006 2005 2004 2003 2002	16930511. 16304348. 15511236. 14580616. 13624599. 12923681. 11963909.	1992 1991 1990 1989 1988 1987 1986 1985	5409418. 5132454. 4745187. 4394974. 4261393. 4137039. 3989856. 3884415.	1975 1974 1973 1972 1971 1970 1969 1968	2383449. 2215357. 2133448. 2009531. 1844930. 1764608. 1585858. 1476902. 1381542.	1959 1958 1957 1956 1955 1954 1953 1952 1951	800238. 752876. 705988. 668538. 624754. 586973. 554192. 524488.
2006 2005 2004 2003 2002 2001	16930511. 16304348. 15511236. 14580616. 13624599. 12923681. 11963909. 10845653.	1992 1991 1990 1989 1988 1987 1986 1985 1984	5409418. 5132454. 4745187. 4394974. 4261393. 4137039. 3989856. 3884415. 3738178.	1975 1974 1973 1972 1971 1970 1969 1968 1967	2383449. 2215357. 2133448. 2009531. 1844930. 1764608. 1585858. 1476902. 1381542. 1202804.	1959 1958 1957 1956 1955 1954 1953 1952 1951	800238. 752876. 705988. 668538. 624754. 586973. 554192. 524488. 503953.
2006 2005 2004 2003 2002 2001 2000	16930511. 16304348. 15511236. 14580616. 13624599. 12923681. 11963909. 10845653. 10249944.	1992 1991 1990 1989 1988 1987 1986 1985 1984 1983	5409418. 5132454. 4745187. 4394974. 4261393. 4137039. 3989856. 3884415. 3738178. 3610144.	1975 1974 1973 1972 1971 1970 1969 1968 1967	2383449. 2215357. 2133448. 2009531. 1844930. 1764608. 1585858. 1476902. 1381542. 1202804. 1166300.	1959 1958 1957 1956 1955 1954 1953 1952 1951 1950 1949	800238. 752876. 705988. 668538. 624754. 586973. 554192. 524488. 503953. 485049.
2006 2005 2004 2003 2002 2001 2000 1999	16930511. 16304348. 15511236. 14580616. 13624599. 12923681. 11963909. 10845653. 10249944. 9544197.	1992 1991 1990 1989 1988 1987 1986 1985 1984 1983 1982	5409418. 5132454. 4745187. 4394974. 4261393. 4137039. 3989856. 3884415. 3738178. 3610144. 3524398.	1975 1974 1973 1972 1971 1970 1969 1968 1967 1966	2383449. 2215357. 2133448. 2009531. 1844930. 1764608. 1585858. 1476902. 1381542. 1202804. 1166300. 1099289.	1959 1958 1957 1956 1955 1954 1953 1952 1951 1950 1949	800238. 752876. 705988. 668538. 624754. 586973. 554192. 524488. 503953. 485049. 200298.
2006 2005 2004 2003 2002 2001 2000	16930511. 16304348. 15511236. 14580616. 13624599. 12923681. 11963909. 10845653. 10249944.	1992 1991 1990 1989 1988 1987 1986 1985 1984 1983	5409418. 5132454. 4745187. 4394974. 4261393. 4137039. 3989856. 3884415. 3738178. 3610144.	1975 1974 1973 1972 1971 1970 1969 1968 1967 1966	2383449. 2215357. 2133448. 2009531. 1844930. 1764608. 1585858. 1476902. 1381542. 1202804. 1166300.	1959 1958 1957 1956 1955 1954 1953 1952 1951 1950 1949	800238. 752876. 705988. 668538. 624754. 586973. 554192. 524488. 503953. 485049.

DISP	MEAN		SSD ·		IV	REI		
S 3	28	.9 YRS.	0.6873E	+12	18	1	00.00)
SIMUL	ATED BALANC	ES						
YEAR	BALANCES	YEAR	BALANCES	YEAR	BALANCES	YEAR	. BA	ALANCES
2013	21187514.	1996	7230024.	1979	2898	164. 1	962	1047876.
2012	20706248.	1995	6638794.	1978	2740	718. 1	961	1021657.
2011	19213528.	1994	5942492.	1977	2553	176. 1	960	931671.
2010	17600280.	.1993	5681638.	1976	2387	071. 1	959	854164.
2009	17154861.	1992	5418961.	1975	2223	126. 1	958	808879.
2008	16907682.	1991	5138625.	1974	2145	163. 1	957	759866.
2007	16275854.	1990	4747308.	1973	2024	886. 1	956	711529.
2006	15480334.	1989	4392844.	1972	1863	261. 1	955	672849.
2005	14549984.	1988	4255255.	1971	1785	630. 1	954	628036.
2004	13596981.	1987	4127274.	1970	1608	417. 1	953	589416.
2003	12900928.	1986	3977105.	1969	1500	576. 1	952	555964.
2002	11946913.	. 1985	3869513.	1968	1405	648. 1	951	525731.
2001	10835484.	1984	3722027.	1967	1226	746. 1	950	504791.
2000	10246178.	1983	3593727.	1966	1189	511. 1	949	485584.
1999	9546435.	1982	3508708.	1965	11213	308. 1	948	200614.
1998	9101990.	1981	3383447.	1964	1106	404. 1	947	146191.
1997	8099982.	1980	3219624.	1963	10713	152. 1	946	144249.
DISP			SSD		IV		ΕΙ	
S4	28	.2 YRS.	SSD 0.6827E	+12	IV 18		EI 00.00	1
S4 SIMUL	28 ATED BALANCI	.2 YRS. ES	0.6827E		18	1	00.00	
S4 SIMUL YEAR	28 ATED BALANCI BALANCES	.2 YRS. ES YEAR	0.6827E BALANCES	YEAR	18 BALANCES	1 YEAR	00.00 BA	LANCES
S4 SIMUL YEAR 2013	28 ATED BALANCI BALANCES 21223631.	.2 YRS. ES YEAR 1996	0.6827E BALANCES 7261655.	YEAR 1979	18 BALANCES 2880	1 YEAR 246. 1	00.00 BA 962	LANCES 1061029.
S4 SIMUL YEAR 2013 2012	28 ATED BALANCI BALANCES 21223631. 20712283.	.2 YRS. ES YEAR 1996 1995	0.6827E BALANCES 7261655. 6671309.	YEAR 1979 1978	18 BALANCES 28802 2728	1 YEAR 246. 1 742. 1	00.00 BA 962 961	ALANCES 1061029. 1032534.
S4 SIMUL YEAR 2013 2012 2011	28 ATED BALANCI BALANCES 21223631. 20712283. 19194308.	.2 YRS. ES YEAR 1996 1995 1994	0.6827E BALANCES 7261655. 6671309. 5973597.	YEAR 1979 1978 1977	18 BALANCES 28802 2728 25473	1 YEAR 246. 1 742. 1 379. 1	00.00 BA 962 961 960	ALANCES 1061029. 1032534. 940451.
S4 SIMUL YEAR 2013 2012 2011 2010	28 ATED BALANCE BALANCES 21223631. 20712283. 19194308. 17561349.	.2 YRS. ES YEAR 1996 1995 1994 1993	0.6827E BALANCES 7261655. 6671309. 5973597. 5709566.	YEAR 1979 1978 1977 1976	18 BALANCES 28802 2728 25473 23875	1 YEAR 246. 1 742. 1 379. 1	00.00 BA 962 961 960 959	1061029. 1032534. 940451. 861049.
S4 SIMUL YEAR 2013 2012 2011 2010 2009	28 ATED BALANCE BALANCES 21223631. 20712283. 19194308. 17561349. 17103285.	.2 YRS. ES YEAR 1996 1995 1994 1993	0.6827E BALANCES 7261655. 6671309. 5973597. 5709566. 5442123.	YEAR 1979 1978 1977 1976 1975	18 BALANCES 28802 2728 25473 23873 22298	YEAR 246. 1 742. 1 379. 1 556. 1	00.00 BA 962 961 960 959 958	1061029. 1032534. 940451. 861049. 814128.
S4 SIMUL YEAR 2013 2012 2011 2010 2009 2008	28 ATED BALANCE BALANCES 21223631. 20712283. 19194308. 17561349. 17103285. 16849115.	.2 YRS. ES YEAR 1996 1995 1994 1993 1992 1991	0.6827E BALANCES 7261655. 6671309. 5973597. 5709566. 5442123. 5155667.	YEAR 1979 1978 1977 1976 1975	18 BALANCES 28802 2728 25473 23873 22298 21573	YEAR 246. 1 742. 1 379. 1 556. 1 355. 1	962 961 960 959 958 957	1061029. 1032534. 940451. 861049. 814128. 763728.
S4 SIMUL YEAR 2013 2012 2011 2010 2009 2008 2007	28 ATED BALANCE BALANCES 21223631. 20712283. 19194308. 17561349. 17103285. 16849115. 16216058.	.2 YRS. ES YEAR 1996 1995 1994 1993 1992 1991 1990	0.6827E BALANCES 7261655. 6671309. 5973597. 5709566. 5442123. 5155667. 4757656.	YEAR 1979 1978 1977 1976 1975 1974	18 BALANCES 28802 2728 25473 23873 22298 21573 20423	YEAR 246. 1 742. 1 379. 1 556. 1 355. 1 669. 1	BA 962 961 960 959 958 957 956	1061029. 1032534. 940451. 861049. 814128. 763728. 714275.
S4 SIMUL YEAR 2013 2012 2011 2010 2009 2008 2007 2006	28 ATED BALANCES BALANCES 21223631. 20712283. 19194308. 17561349. 17103285. 16849115. 16216058. 15424059.	.2 YRS. ES YEAR 1996 1995 1994 1993 1992 1991 1990 1989	0.6827E BALANCES 7261655. 6671309. 5973597. 5709566. 5442123. 5155667. 4757656. 4396182.	YEAR 1979 1978 1977 1976 1975 1974 1973	18 BALANCES 28802 2728 25473 23873 22298 21573 20423 18843	YEAR 246. 1 742. 1 379. 1 556. 1 355. 1 669. 1 102. 1	BA 962 961 960 959 958 957 956 955	1061029. 1032534. 940451. 861049. 814128. 763728. 714275. 674720.
S4 SIMUL YEAR 2013 2012 2011 2010 2009 2008 2007 2006 2005	28 ATED BALANCES 21223631. 20712283. 19194308. 17561349. 17103285. 16849115. 16216058. 15424059.	.2 YRS. ES YEAR 1996 1995 1994 1993 1992 1991 1990 1989 1988	0.6827E BALANCES 7261655. 6671309. 5973597. 5709566. 5442123. 5155667. 4757656. 4396182. 4251548.	YEAR 1979 1978 1977 1976 1975 1974 1973 1972	18 BALANCES 28802 2728 25473 23873 22298 21573 20423 18843 18093	YEAR 246. 1 742. 1 379. 1 556. 1 355. 1 669. 1 102. 1 381. 1	BA 962 961 960 959 958 957 956 955 954	1061029. 1032534. 940451. 861049. 814128. 763728. 714275. 674720. 629256.
S4 SIMUL YEAR 2013 2012 2011 2010 2009 2008 2007 2006 2005 2004	28 ATED BALANCES BALANCES 21223631. 20712283. 19194308. 17561349. 17103285. 16849115. 16216058. 15424059. 14501181. 13557997.	.2 YRS. ES YEAR 1996 1995 1994 1993 1992 1991 1990 1989 1988 1987	0.6827E BALANCES 7261655. 6671309. 5973597. 5709566. 5442123. 5155667. 4757656. 4396182. 4251548. 4116996.	YEAR 1979 1978 1977 1976 1975 1974 1973 1972 1971	18 BALANCES 28802 2728 25473 23873 22298 21573 20423 18843 18093 16333	YEAR 246. 1 742. 1 379. 1 556. 1 355. 1 669. 1 102. 1 381. 1 192. 1	00.00 BA 962 961 960 959 958 957 956 955 954	1061029. 1032534. 940451. 861049. 814128. 763728. 714275. 674720. 629256. 590172.
S4 SIMUL YEAR 2013 2012 2011 2010 2009 2008 2007 2006 2005 2004 2003	28 ATED BALANCES BALANCES 21223631. 20712283. 19194308. 17561349. 17103285. 16849115. 16216058. 15424059. 14501181. 13557997. 12873281.	.2 YRS. ES YEAR 1996 1995 1994 1993 1992 1991 1990 1989 1988 1987 1986	0.6827E BALANCES 7261655. 6671309. 5973597. 5709566. 5442123. 5155667. 4757656. 4396182. 4251548. 4116996. 3961055.	YEAR 1979 1978 1977 1976 1975 1974 1973 1972 1971 1970	18 BALANCES 28802 2728 25473 23873 22298 21577 20423 18843 18093 16333 15265	YEAR 246. 1 742. 1 379. 1 556. 1 355. 1 669. 1 102. 1 381. 1 192. 1 761. 1	00.00 BA 962 961 960 959 958 957 956 955 954	1061029. 1032534. 940451. 861049. 814128. 763728. 714275. 674720. 629256. 590172. 556407.
S4 SIMUL YEAR 2013 2012 2011 2010 2009 2008 2007 2006 2005 2004 2003 2002	28 ATED BALANCES BALANCES 21223631. 20712283. 19194308. 17561349. 17103285. 16849115. 16216058. 15424059. 14501181. 13557997. 12873281. 11931517.	.2 YRS. ES YEAR 1996 1995 1994 1993 1992 1991 1990 1989 1988 1987 1986 1985	0.6827E BALANCES 7261655. 6671309. 5973597. 5709566. 5442123. 5155667. 4757656. 4396182. 4251548. 4116996. 3961055. 3848798.	YEAR 1979 1978 1977 1976 1975 1974 1973 1972 1971 1970 1969	18 BALANCES 28802 2728 25473 23873 22298 21577 20423 18843 18093 16333 15263 14309	YEAR 246. 1 742. 1 379. 1 556. 1 355. 1 669. 1 102. 1 381. 1 192. 1 761. 1	00.00 BA 962 961 960 959 958 957 956 955 954 953 952	1061029. 1032534. 940451. 861049. 814128. 763728. 714275. 674720. 629256. 590172. 556407. 525974.
S4 SIMUL YEAR 2013 2012 2011 2010 2009 2008 2007 2006 2005 2004 2003 2002 2001	28 ATED BALANCES 21223631. 20712283. 19194308. 17561349. 17103285. 16849115. 16216058. 15424059. 14501181. 13557997. 12873281. 11931517. 10831534.	.2 YRS. ES YEAR 1996 1995 1994 1993 1992 1991 1990 1989 1988 1987 1986 1985 1984	0.6827E BALANCES 7261655. 6671309. 5973597. 5709566. 5442123. 5155667. 4757656. 4396182. 4251548. 4116996. 3961055. 3848798. 3697986.	YEAR 1979 1978 1977 1976 1975 1974 1973 1972 1971 1970 1969 1968	18 BALANCES 28802 2728 25473 23873 22298 21573 20423 18843 18093 16333 15263 14309 12508	YEAR 246. 1 742. 1 379. 1 556. 1 355. 1 669. 1 102. 1 381. 1 192. 1 761. 1 375. 1	00.00 BA 962 961 960 959 958 957 956 955 954 953 952 951 950	1061029. 1032534. 940451. 861049. 814128. 763728. 714275. 674720. 629256. 590172. 556407. 525974.
S4 SIMUL YEAR 2013 2012 2011 2010 2009 2008 2007 2006 2005 2004 2003 2002 2001 2000	28 ATED BALANCES 21223631. 20712283. 19194308. 17561349. 17103285. 16849115. 16216058. 15424059. 14501181. 13557997. 12873281. 11931517. 10831534. 10253127.	.2 YRS. ES YEAR 1996 1995 1994 1993 1992 1991 1990 1989 1988 1987 1986 1985 1984 1983	0.6827E BALANCES 7261655. 6671309. 5973597. 5709566. 5442123. 5155667. 4757656. 4396182. 4251548. 4116996. 3961055. 3848798. 3697986. 3567923.	YEAR 1979 1978 1977 1976 1975 1974 1973 1972 1971 1970 1968 1967	18 BALANCES 28802 2728 25473 23873 22296 21573 20423 18843 18093 1633 15263 14306 12116	YEAR 246. 1 742. 1 379. 1 556. 1 855. 1 669. 1 102. 1 381. 1 192. 1 761. 1 375. 1 393. 1	00.00 BA 962 961 960 959 957 955 954 953 952 951 950 949	1061029. 1032534. 940451. 861049. 814128. 763728. 714275. 674720. 629256. 590172. 556407. 525974. 504915. 485641.
S4 SIMUL YEAR 2013 2012 2011 2010 2009 2008 2007 2006 2005 2004 2003 2002 2001 2000 1999	28 ATED BALANCES 21223631. 20712283. 19194308. 17561349. 17103285. 16849115. 16216058. 15424059. 14501181. 13557997. 12873281. 11931517. 10831534. 10253127. 9562614.	.2 YRS. ES YEAR 1996 1995 1994 1993 1992 1991 1990 1989 1988 1987 1986 1985 1984 1983 1982	0.6827E BALANCES 7261655. 6671309. 5973597. 5709566. 5442123. 5155667. 4757656. 4396182. 4251548. 4116996. 3961055. 3848798. 3697986. 3567923. 3482722.	YEAR 1979 1978 1977 1976 1975 1974 1973 1972 1971 1969 1968 1966 1965	18 BALANCES 28802 2728 25473 23873 22296 21573 20423 18843 18093 1633 15263 14309 12116 11413	YEAR 246. 1 742. 1 379. 1 556. 1 855. 1 669. 1 102. 1 381. 1 192. 1 761. 1 375. 1 393. 1 379. 1	00.00 BA 962 961 960 959 957 955 954 953 952 951 950 949 948	1061029. 1032534. 940451. 861049. 814128. 763728. 714275. 674720. 629256. 590172. 556407. 525974. 504915. 485641. 200638.
S4 SIMUL YEAR 2013 2012 2011 2010 2009 2008 2007 2006 2005 2004 2003 2002 2001 2000	28 ATED BALANCES 21223631. 20712283. 19194308. 17561349. 17103285. 16849115. 16216058. 15424059. 14501181. 13557997. 12873281. 11931517. 10831534. 10253127.	.2 YRS. ES YEAR 1996 1995 1994 1993 1992 1991 1990 1989 1988 1987 1986 1985 1984 1983	0.6827E BALANCES 7261655. 6671309. 5973597. 5709566. 5442123. 5155667. 4757656. 4396182. 4251548. 4116996. 3961055. 3848798. 3697986. 3567923.	YEAR 1979 1978 1977 1976 1975 1974 1973 1972 1971 1970 1968 1967	18 BALANCES 28802 2728 25473 23873 22296 21573 20423 18843 18093 1633 15263 14306 12116	YEAR 246. 1 742. 1 379. 1 556. 1 659. 1 102. 1 381. 1 1993. 1 375. 1 393. 1 379. 1 379. 1	00.00 BA 962 961 960 959 957 955 954 953 952 951 950 949	1061029. 1032534. 940451. 861049. 814128. 763728. 714275. 674720. 629256. 590172. 556407. 525974. 504915. 485641.

DISP	MEAN		SSD		IA	REI	
S5	28	.0 YRS.	0.7527E	:+12	19	100.00	כ
SIMUL	ATED BALANC	ES					
YEAR	BALANCES	YEAR	BALANCES	YEAR	BALANCES	YEAR B	ALANCES
2013	21279429.	1996	7315776.	1979	286953	3. 1962	1068635.
2012	20737901.	1995	6725649.	1978	272362	8. 1961	1037983.
2011	19196575.	1994	6025018.	1977	255007	0. 1960	944085.
2010	17548492.	1993	5754987.		239877	3. 1959	863311.
2009	17083995.	1992	5479256.	1975	224853	6. 1958	815432.
2008	16831212.	1991	5183669.	1974	218149	6. 1957	764428.
2007	16205368.	1990	4777009.	1973	206830	3. 1956	714619.
2006	15423740.	1989	4408511.	1972	191039	3. 1955	674876.
2005	14511793.	1988	4258855.	1971	183336	3. 1954	629319.
2004	13578071.	1987	4121000.	1970	165553	1. 1953	590195.
2003	12900506.	1986	3962754.	1969	154599	5. 1952	556414.
2002	11963649.	1985	3848218.	1968	144898	0. 1951	525976.
2001	10867319.	1984	3694611.	1967	126762	6. 1950	504915.
2000	10292251.	1983	3561056.	1966	122746	0. 1949	485641.
1999	9605584.	1982	3472366.	1965	115563	3. 1948	200638.
1998	9172514.	1981	3346014.	1964	113650	7. 1947	146200.
1997	8180128.	1980	3184800.	1963	109661	5. 1946	144252.
DISP	MEA	N	SSD		IV	REI	
DISP S6		N .9 YRS.	SSD 0.8618E	+12	IV 21	REI 100.00)
S6		.9 YRS.		:+12)
S6 SIMULA YEAR	27. ATED BALANCI BALANCES	.9 YRS. ES YEAR	0.8618E	YEAR	21 BALANCES	100.00 YEAR BA	ALANCES
S6 SIMULA	27. ATED BALANCI	.9 YRS. ES YEAR 1996	,0.8618E	YEAR	21	100.00 YEAR BA	
S6 SIMULA YEAR	27. ATED BALANCI BALANCES	.9 YRS. ES YEAR	0.8618E	YEAR 1979	21 BALANCES	100.00 YEAR BA 3. 1962	ALANCES
S6 SIMULA YEAR 2013	27 ATED BALANCI BALANCES 21287603.	.9 YRS. ES YEAR 1996 1995 1994	,0.8618E BALANCES 7343891.	YEAR 1979 1978 1977	21 BALANCES 284175	100.00 YEAR BA 3. 1962 5. 1961 4. 1960	ALANCES 1070917.
S6 SIMULA YEAR 2013 2012	27 ATED BALANCI BALANCES 21287603. 20721824.	.9 YRS. ES YEAR 1996 1995 1994 1993	0.8618E BALANCES 7343891. 6760919.	YEAR 1979 1978 1977	21 BALANCES 284175: 269912: 253854: 240556	100.00 YEAR BA 3. 1962 5. 1961 4. 1960 0. 1959	ALANCES 1070917. 1039014. 944497. 863453.
S6 SIMULA YEAR 2013 2012 2011 2010 2009	27 ATED BALANCI BALANCES 21287603. 20721824. 19159516. 17497039. 17028485.	.9 YRS. ES YEAR 1996 1995 1994 1993 1992	0.8618E BALANCES 7343891. 6760919. 6061303. 5785022. 5497731.	YEAR 1979 1978 1977 1976 1975	21 BALANCES 284175: 269912: 253854: 240556: 227082:	100.00 YEAR BA 3. 1962 5. 1961 4. 1960 0. 1959 9. 1958	ALANCES 1070917. 1039014. 944497. 863453. 815475.
S6 SIMUL# YEAR 2013 2012 2011 2010 2009 2008	27. ATED BALANCI BALANCES 21287603. 20721824. 19159516. 17497039. 17028485. 16783737.	.9 YRS. ES YEAR 1996 1995 1994 1993 1992 1991	0.8618E BALANCES 7343891. 6760919. 6061303. 5785022. 5497731. 5188980.	YEAR 1979 1978 1977 1976 1975 1974	21 BALANCES 284175: 269912: 253854: 240556: 227082: 220951:	100.00 YEAR BA 3. 1962 5. 1961 4. 1960 0. 1959 9. 1958 2. 1957	ALANCES 1070917. 1039014. 944497. 863453. 815475. 764439.
S6 SIMULA YEAR 2013 2012 2011 2010 2009	27 ATED BALANCI BALANCES 21287603. 20721824. 19159516. 17497039. 17028485.	.9 YRS. ES YEAR 1996 1995 1994 1993 1992 1991 1990	0.8618E BALANCES 7343891. 6760919. 6061303. 5785022. 5497731. 5188980. 4772030.	YEAR 1979 1978 1977 1976 1975 1974 1973	21 BALANCES 284175 269912 253854 240556 227082 2209512	100.00 YEAR BA 3. 1962 5. 1961 4. 1960 0. 1959 9. 1958 2. 1957 8. 1956	ALANCES 1070917. 1039014. 944497. 863453. 815475. 764439. 714621.
S6 SIMUL# YEAR 2013 2012 2011 2010 2009 2008	27. ATED BALANCI BALANCES 21287603. 20721824. 19159516. 17497039. 17028485. 16783737.	.9 YRS. ES YEAR 1996 1995 1994 1993 1992 1991	0.8618E BALANCES 7343891. 6760919. 6061303. 5785022. 5497731. 5188980.	YEAR 1979 1978 1977 1976 1975 1974 1973	21 BALANCES 284175: 269912: 253854: 240556: 227082: 2209512: 209208: 192437:	100.00 YEAR BA 3. 1962 5. 1961 4. 1960 0. 1959 9. 1958 2. 1957 8. 1956 1. 1955	ALANCES 1070917. 1039014. 944497. 863453. 815475. 764439.
S6 SIMULA YEAR 2013 2012 2011 2010 2009 2008 2007	27. ATED BALANCI BALANCES 21287603. 20721824. 19159516. 17497039. 17028485. 16783737. 16175062.	.9 YRS. ES YEAR 1996 1995 1994 1993 1992 1991 1990	0.8618E BALANCES 7343891. 6760919. 6061303. 5785022. 5497731. 5188980. 4772030.	YEAR 1979 1978 1977 1976 1975 1974 1973 1972	21 BALANCES 284175 269912 253854 240556 227082 2209512	YEAR BA 3. 1962 5. 1961 4. 1960 0. 1959 9. 1958 2. 1957 8. 1956 1. 1955 9. 1954	ALANCES 1070917. 1039014. 944497. 863453. 815475. 764439. 714621. 674876. 629319.
S6 SIMULA YEAR 2013 2012 2011 2010 2009 2008 2007 2006 2005 2004	27, ATED BALANCI BALANCES 21287603. 20721824. 19159516. 17497039. 17028485. 16783737. 16175062. 15413269. 14516834. 13590768.	.9 YRS. ES YEAR 1996 1995 1994 1993 1992 1991 1990 1989 1988 1987	0.8618E BALANCES 7343891. 6760919. 6061303. 5785022. 5497731. 5188980. 4772030. 4398754. 4249948. 4116308.	YEAR 1979 1978 1977 1976 1975 1974 1973 1972 1971	21 BALANCES 284175: 269912: 253854: 240556: 227082: 220951: 209208: 192437: 183837: 165652	YEAR BA 3. 1962 5. 1961 4. 1960 0. 1959 9. 1958 2. 1957 8. 1956 1. 1955 9. 1954 6. 1953	ALANCES 1070917. 1039014. 944497. 863453. 815475. 764439. 714621. 674876. 629319. 590195.
S6 SIMULA YEAR 2013 2012 2011 2010 2009 2008 2007 2006 2005 2004 2003	27, ATED BALANCES 21287603. 20721824. 19159516. 17497039. 17028485. 16783737. 16175062. 15413269. 14516834. 13590768. 12912990.	.9 YRS. ES YEAR 1996 1995 1994 1993 1992 1991 1990 1989 1988 1987 1986	0.8618E BALANCES 7343891. 6760919. 6061303. 5785022. 5497731. 5188980. 4772030. 4398754. 4249948. 4116308. 3962527.	YEAR 1979 1978 1977 1976 1975 1974 1973 1972 1971 1970 1969	21 BALANCES 284175: 269912: 253854: 240556: 227082: 220951: 209208: 192437: 183837: 165652: 154836:	YEAR BA 3. 1962 5. 1961 4. 1960 0. 1959 9. 1958 2. 1957 8. 1956 1. 1955 9. 1954 6. 1953 0. 1952	1070917. 1039014. 944497. 863453. 815475. 764439. 714621. 674876. 629319. 590195.
S6 SIMULAYEAR 2013 2012 2011 2010 2009 2008 2007 2006 2005 2004 2003 2002	27, ATED BALANCES 21287603. 20721824. 19159516. 17497039. 17028485. 16783737. 16175062. 15413269. 14516834. 13590768. 12912990. 11971125.	9 YRS. ES YEAR 1996 1995 1994 1993 1992 1991 1990 1989 1988 1987 1986	0.8618E BALANCES 7343891. 6760919. 6061303. 5785022. 5497731. 5188980. 4772030. 4398754. 4249948. 4116308. 3962527. 3850633.	YEAR 1979 1978 1977 1976 1975 1974 1973 1972 1971 1970 1969 1968	21 BALANCES 284175; 269912; 253854; 240556; 227082; 220951; 209208; 192437; 183837; 165652; 154836; 145564	YEAR BA 3. 1962 5. 1961 4. 1960 0. 1959 9. 1958 2. 1957 8. 1956 1. 1955 9. 1954 6. 1953 0. 1952 0. 1951	1070917. 1039014. 944497. 863453. 815475. 764439. 714621. 674876. 629319. 590195. 556414.
S6 SIMULAY YEAR 2013 2012 2011 2010 2009 2008 2007 2006 2005 2004 2003 2002 2001	27, ATED BALANCES 21287603. 20721824. 19159516. 17497039. 17028485. 16783737. 16175062. 15413269. 14516834. 13590768. 12912990. 11971125. 10869147.	9 YRS. ES YEAR 1996 1995 1994 1993 1992 1991 1990 1989 1988 1987 1986 1985 1984	0.8618E BALANCES 7343891. 6760919. 6061303. 5785022. 5497731. 5188980. 4772030. 4398754. 4249948. 4116308. 3962527. 3850633. 3696999.	YEAR 1979 1978 1977 1976 1975 1974 1973 1972 1971 1970 1969 1968 1967	21 BALANCES 284175; 269912; 253854; 240556; 227082; 220951; 209208; 192437; 183837; 165652; 154836; 145564; 127816;	YEAR BA 3. 1962 5. 1961 4. 1960 0. 1959 9. 1958 2. 1957 8. 1956 1. 1955 9. 1954 6. 1953 0. 1952 0. 1951 6. 1950	ALANCES 1070917. 1039014. 944497. 863453. 815475. 764439. 714621. 674876. 629319. 590195. 556414. 525976. 504915.
S6 SIMULA YEAR 2013 2012 2011 2010 2009 2008 2007 2006 2005 2004 2003 2002 2001 2000	27, ATED BALANCES 21287603. 20721824. 19159516. 17497039. 17028485. 16783737. 16175062. 15413269. 14516834. 13590768. 12912990. 11971125. 10869147. 10291433.	.9 YRS. ES YEAR 1996 1995 1994 1993 1992 1991 1990 1989 1988 1987 1986 1985 1984 1983	0.8618E BALANCES 7343891. 6760919. 6061303. 5785022. 5497731. 5188980. 4772030. 4398754. 4249948. 4116308. 3962527. 3850633. 3696999. 3560667.	YEAR 1979 1978 1977 1976 1975 1974 1973 1972 1971 1970 1969 1968 1967	21 BALANCES 284175: 269912: 253854: 2405566 227082: 220951: 209208: 192437: 1838379 165652: 154836: 145564: 127816: 123914:	YEAR BA 3. 1962 5. 1961 4. 1960 0. 1959 9. 1958 2. 1957 8. 1956 1. 1955 9. 1954 6. 1953 0. 1952 0. 1951 6. 1950 3. 1949	ALANCES 1070917. 1039014. 944497. 863453. 815475. 764439. 714621. 674876. 629319. 590195. 556414. 525976. 504915. 485641.
S6 SIMULA YEAR 2013 2012 2011 2010 2009 2008 2007 2006 2005 2004 2003 2002 2001 2000 1999	27, ATED BALANCES 21287603. 20721824. 19159516. 17497039. 17028485. 16783737. 16175062. 15413269. 14516834. 13590768. 12912990. 11971125. 10869147. 10291433. 9606781.	9 YRS. ES YEAR 1996 1995 1994 1993 1992 1991 1990 1989 1988 1987 1986 1985 1984 1983 1982	0.8618E BALANCES 7343891. 6760919. 6061303. 5785022. 5497731. 5188980. 4772030. 4398754. 4249948. 4116308. 3962527. 3850633. 3696999. 3560667. 3466322.	YEAR 1979 1978 1977 1976 1975 1974 1973 1972 1971 1970 1969 1968 1967	21 BALANCES 284175: 269912: 253854: 2405566 227082: 220951: 209208: 192437: 1838379 1656526 154836: 1455644 127816: 123914: 1165826	YEAR BA 3. 1962 5. 1961 4. 1960 0. 1959 9. 1958 2. 1957 8. 1956 1. 1955 9. 1954 6. 1953 0. 1952 0. 1951 6. 1950 3. 1949 4. 1948	ALANCES 1070917. 1039014. 944497. 863453. 815475. 764439. 714621. 674876. 629319. 590195. 556414. 525976. 504915. 485641. 200638.
S6 SIMULA YEAR 2013 2012 2011 2010 2009 2008 2007 2006 2005 2004 2003 2002 2001 2000 1999 1998	27, ATED BALANCES 21287603. 20721824. 19159516. 17497039. 17028485. 16783737. 16175062. 15413269. 14516834. 13590768. 12912990. 11971125. 10869147. 10291433. 9606781. 9180467.	9 YRS. ES YEAR 1996 1995 1994 1993 1992 1991 1990 1989 1988 1987 1986 1985 1984 1983 1982 1981	0.8618E BALANCES 7343891. 6760919. 6061303. 5785022. 5497731. 5188980. 4772030. 4398754. 4249948. 4116308. 3962527. 3850633. 3696999. 3560667. 3466322. 3331920.	YEAR 1979 1978 1977 1976 1975 1974 1973 1972 1971 1970 1969 1968 1967 1966 1965	21 BALANCES 284175: 269912: 253854: 240556: 227082: 220951: 209208: 192437: 183837: 165652: 154836: 145564: 127816: 123914: 116582: 114377:	YEAR BA 3. 1962 5. 1961 4. 1960 0. 1959 9. 1958 2. 1957 8. 1956 1. 1955 9. 1954 6. 1953 0. 1952 0. 1951 6. 1950 3. 1949 4. 1948 4. 1947	ALANCES 1070917. 1039014. 944497. 863453. 815475. 764439. 714621. 674876. 629319. 590195. 556414. 525976. 504915. 485641. 200638. 146200.
S6 SIMULA YEAR 2013 2012 2011 2010 2009 2008 2007 2006 2005 2004 2003 2002 2001 2000 1999	27, ATED BALANCES 21287603. 20721824. 19159516. 17497039. 17028485. 16783737. 16175062. 15413269. 14516834. 13590768. 12912990. 11971125. 10869147. 10291433. 9606781.	9 YRS. ES YEAR 1996 1995 1994 1993 1992 1991 1990 1989 1988 1987 1986 1985 1984 1983 1982	0.8618E BALANCES 7343891. 6760919. 6061303. 5785022. 5497731. 5188980. 4772030. 4398754. 4249948. 4116308. 3962527. 3850633. 3696999. 3560667. 3466322.	YEAR 1979 1978 1977 1976 1975 1974 1973 1972 1971 1970 1969 1968 1967 1966 1965	21 BALANCES 284175: 269912: 253854: 2405566 227082: 220951: 209208: 192437: 1838379 1656526 154836: 1455644 127816: 123914: 1165826	YEAR BA 3. 1962 5. 1961 4. 1960 0. 1959 9. 1958 2. 1957 8. 1956 1. 1955 9. 1954 6. 1953 0. 1952 0. 1951 6. 1950 3. 1949 4. 1948 4. 1947	ALANCES 1070917. 1039014. 944497. 863453. 815475. 764439. 714621. 674876. 629319. 590195. 556414. 525976. 504915. 485641. 200638.

DISP	MEAN		SSD		IV	REI	
SQ	30	.4 YRS.	0.4319E	+13	47	100.00	
SIMUL	ATED BALANC	ES					
YEAR	BALANCES	YEAR	BALANCES	YEAR	BALANCES Y		LANCES
2013	21696157.	1996	7611230.	1979	2865901.	. 1962	1071008.
2012	21076943.	1995	6993143.	1978	2949622.	. 1961	1039028.
2011	19502463.	1994	6221545.	1977	2774225.	. 1960	944498.
2010	17859551.	1993	5910729.	1976	2569736.	1959	863453.
2009	17555475.	1992	5590713.	1975	2382538.	1958	815475.
2008	17294000.	1991	5260189.	1974	2271547.	1957	764439.
2007	16687255.	1990	4886657.	1973	2119637.	. 1956	714621.
2006	15903040.	1989	4541231.	1972	1957614.	1955	674876.
2005	14988596.	1988	4383657.	1971	1852054.	1954	629319.
2004	13971188.	1987	4242403.	1970	1745229.	1953	590195.
2003	13258636.	1986	4080922.	1969	1614959.		556414.
2002	12334901.	1985	3954680.	1968	1500234.	1951	525976.
2001	11174756.	1984	3796799.	1967	1304042.	1950	504915.
2000	10641358.	1983	3653840.	1966	1251919.	1949	485641.
1999	9933427.	1982	3550778.	1965	1171039.	1948	200638.
1998	9472802.	1981	3406011.	1964	1145506.	1947	146200.
1997	8544444.	1980	3215098.	1963	1101453.	1946	144252.
DISP			SSD		IV	REI	
\mathbf{r}_0	42	.5 YRS.	SSD 0.5923E	+12	IV 17	REI 85.28	
LO SIMUL	42 ATED BALANCI	.5 YRS. ES	0.5923E		17	85.28	
LO SIMULI YEAR	42 ATED BALANCI BALANCES	.5 YRS. ES YEAR	0.5923E	YEAR	17 BALANCES Y	85.28 EAR BAI	ANCES
LO SIMUL YEAR 2013	42 ATED BALANCI BALANCES 21047949.	.5 YRS. ES YEAR 1996	0.5923E BALANCES 7273670.	YEAR 1979	17 BALANCES Y 2860535.	85.28 EAR BAI 1962	961974.
L0 SIMUL YEAR 2013 2012	42 ATED BALANCI BALANCES 21047949. 20591681.	.5 YRS. ES YEAR 1996 1995	0.5923E BALANCES 7273670. 6671914.	YEAR 1979 1978	17 BALANCES Y 2860535. 2696455.	85.28 EAR BAI 1962 1961	961974. 942036.
L0 SIMUL YEAR 2013 2012 2011	42 ATED BALANCI BALANCES 21047949. 20591681. 19125180.	.5 YRS. ES YEAR 1996 1995 1994	0.5923E BALANCES 7273670. 6671914. 5965286.	YEAR 1979 1978 1977	17 BALANCES Y 2860535. 2696455. 2501298.	85.28 YEAR BAI 1962 1961 1960	961974. 942036. 858646.
L0 SIMUL YEAR 2013 2012 2011 2010	42 ATED BALANCI BALANCES 21047949. 20591681. 19125180. 17536674.	.5 YRS. ES YEAR 1996 1995 1994 1993	0.5923E BALANCES 7273670. 6671914. 5965286. 5695736.	YEAR 1979 1978 1977 1976	17 BALANCES Y 2860535. 2696455. 2501298. 2327153.	85.28 YEAR BAI 1962 1961 1960	961974. 942036. 858646. 787841.
L0 SIMUL YEAR 2013 2012 2011 2010 2009	42 ATED BALANCI BALANCES 21047949. 20591681. 19125180. 17536674. 17117665.	.5 YRS. ES YEAR 1996 1995 1994 1993 1992	0.5923E BALANCES 7273670. 6671914. 5965286. 5695736. 5426202.	YEAR 1979 1978 1977 1976 1975	17 BALANCES Y 2860535. 2696455. 2501298. 2327153. 2155308.	85.28 YEAR BAI 1962 1961 1960 1959 1958	961974. 942036. 858646. 787841. 749356.
L0 SIMUL YEAR 2013 2012 2011 2010 2009 2008	42 ATED BALANCI BALANCES 21047949. 20591681. 19125180. 17536674. 17117665. 16897517.	.5 YRS. ES YEAR 1996 1995 1994 1993 1992	0.5923E BALANCES 7273670. 6671914. 5965286. 5695736. 5426202. 5140286.	YEAR 1979 1978 1977 1976 1975	17 BALANCES Y 2860535. 2696455. 2501298. 2327153. 2155308. 2069926.	85.28 YEAR BAI 1962 1961 1960 1959 1958	961974. 942036. 858646. 787841. 749356. 707116.
LO SIMUL YEAR 2013 2012 2011 2010 2009 2008 2007	42 ATED BALANCI BALANCES 21047949. 20591681. 19125180. 17536674. 17117665. 16897517. 16291408.	.5 YRS. ES YEAR 1996 1995 1994 1993 1992 1991 1990	0.5923E BALANCES 7273670. 6671914. 5965286. 5695736. 5426202. 5140286. 4744417.	YEAR 1979 1978 1977 1976 1975 1974	17 BALANCES Y 2860535. 2696455. 2501298. 2327153. 2155308. 2069926. 1942815.	85.28 TEAR BAI 1962 1961 1960 1959 1958 1957	961974. 942036. 858646. 787841. 749356. 707116. 665410.
LO SIMUL YEAR 2013 2012 2011 2010 2009 2008 2007 2006	42 ATED BALANCI BALANCES 21047949. 20591681. 19125180. 17536674. 17117665. 16897517. 16291408. 15518018.	.5 YRS. ES YEAR 1996 1995 1994 1993 1992 1991 1990 1989	0.5923E BALANCES 7273670. 6671914. 5965286. 5695736. 5426202. 5140286. 4744417. 4386104.	YEAR 1979 1978 1977 1976 1975 1974 1973	17 BALANCES Y 2860535. 2696455. 2501298. 2327153. 2155308. 2069926. 1942815. 1775204.	85.28 TEAR BAI 1962 1961 1960 1959 1958 1957 1956	961974. 942036. 858646. 787841. 749356. 707116. 665410. 633140.
LO SIMUL YEAR 2013 2012 2011 2010 2009 2008 2007 2006 2005	42 ATED BALANCI BALANCES 21047949. 20591681. 19125180. 17536674. 17117665. 16897517. 16291408. 15518018. 14605300.	.5 YRS. ES YEAR 1996 1995 1994 1993 1992 1991 1990 1989 1988	0.5923E BALANCES 7273670. 6671914. 5965286. 5695736. 5426202. 5140286. 4744417. 4386104. 4245563.	YEAR 1979 1978 1977 1976 1975 1974 1973 1972	17 BALANCES Y 2860535. 2696455. 2501298. 2327153. 2155308. 2069926. 1942815. 1775204. 1692231.	85.28 YEAR BAI 1962 1961 1960 1959 1958 1957 1956 1955 1954	961974. 942036. 858646. 787841. 749356. 707116. 665410. 633140. 594409.
LO SIMUL YEAR 2013 2012 2011 2010 2009 2008 2007 2006 2005 2004	42 ATED BALANCES 21047949. 20591681. 19125180. 17536674. 17117665. 16897517. 16291408. 15518018. 14605300. 13664652.	S YRS. YEAR 1996 1995 1994 1993 1992 1991 1990 1989 1988 1987	0.5923E BALANCES 7273670. 6671914. 5965286. 5695736. 5426202. 5140286. 4744417. 4386104. 4245563. 4115537.	YEAR 1979 1978 1977 1976 1975 1974 1973 1972 1971	17 BALANCES Y 2860535. 2696455. 2501298. 2327153. 2155308. 2069926. 1942815. 1775204. 1692231. 1511140.	85.28 TEAR BAI 1962 1961 1960 1959 1958 1957 1956 1955 1954 1953	961974. 942036. 858646. 787841. 749356. 707116. 665410. 633140. 594409. 561493.
LO SIMUL YEAR 2013 2012 2011 2010 2009 2008 2007 2006 2005 2004 2003	42 ATED BALANCES 21047949. 20591681. 19125180. 17536674. 17117665. 16897517. 16291408. 15518018. 14605300. 13664652. 12976569.	S YRS. YEAR 1996 1995 1994 1993 1992 1991 1990 1989 1988 1987 1986	0.5923E BALANCES 7273670. 6671914. 5965286. 5695736. 5426202. 5140286. 4744417. 4386104. 4245563. 4115537. 3963748.	YEAR 1979 1978 1977 1976 1975 1974 1973 1972 1971 1970	17 BALANCES Y 2860535. 2696455. 2501298. 2327153. 2155308. 2069926. 1942815. 1775204. 1692231. 1511140. 1400276.	85.28 TEAR BAI 1962 1961 1960 1959 1958 1957 1956 1955 1954 1953 1952	961974. 942036. 858646. 787841. 749356. 707116. 665410. 633140. 594409. 561493. 533319.
LO SIMUL YEAR 2013 2012 2011 2010 2009 2008 2007 2006 2005 2004 2003 2002	42 ATED BALANCES 21047949. 20591681. 19125180. 17536674. 17117665. 16897517. 16291408. 15518018. 14605300. 13664652. 12976569. 12026357.	YEAR 1996 1995 1994 1993 1992 1991 1990 1989 1988 1987 1986 1985	0.5923E BALANCES 7273670. 6671914. 5965286. 5695736. 5426202. 5140286. 4744417. 4386104. 4245563. 4115537. 3963748. 3854598.	YEAR 1979 1978 1977 1976 1975 1974 1973 1972 1971 1970 1969	17 BALANCES Y 2860535. 2696455. 2501298. 2327153. 2155308. 2069926. 1942815. 1775204. 1692231. 1511140. 1400276. 1303603.	85.28 TEAR BAI 1962 1961 1960 1959 1958 1957 1956 1955 1954 1953 1952 1951	961974. 942036. 858646. 787841. 749356. 707116. 665410. 633140. 594409. 561493. 533319. 507879.
LO SIMUL YEAR 2013 2012 2011 2010 2009 2008 2007 2006 2005 2004 2003 2002 2001	42 ATED BALANCES 21047949. 20591681. 19125180. 17536674. 17117665. 16897517. 16291408. 15518018. 14605300. 13664652. 12976569. 12026357. 10913777.	YEAR 1996 1995 1994 1993 1992 1991 1990 1989 1988 1987 1986 1985 1984	0.5923E BALANCES 7273670. 6671914. 5965286. 5695736. 5426202. 5140286. 4744417. 4386104. 4245563. 4115537. 3963748. 3854598. 3705306.	YEAR 1979 1978 1977 1976 1975 1974 1972 1971 1970 1969 1968 1967	17 BALANCES Y 2860535. 2696455. 2501298. 2327153. 2155308. 2069926. 1942815. 1775204. 1692231. 1511140. 1400276. 1303603. 1124075.	85.28 TEAR BAI 1962 1961 1960 1959 1958 1957 1956 1955 1954 1953 1952 1951	961974. 942036. 858646. 787841. 749356. 707116. 665410. 633140. 594409. 561493. 533319. 507879. 491181.
LO SIMUL YEAR 2013 2012 2011 2010 2009 2008 2007 2006 2005 2004 2003 2002 2001 2000	42 ATED BALANCES 21047949. 20591681. 19125180. 17536674. 17117665. 16897517. 16291408. 15518018. 14605300. 13664652. 12976569. 12026357. 10913777. 10321048.	YEAR 1996 1995 1994 1993 1992 1991 1990 1989 1988 1987 1986 1985 1984 1983	0.5923E BALANCES 7273670. 6671914. 5965286. 5695736. 5426202. 5140286. 4744417. 4386104. 4245563. 4115537. 3963748. 3854598. 3705306. 3574686.	YEAR 1979 1978 1977 1976 1975 1974 1972 1971 1970 1969 1968 1967	17 BALANCES Y 2860535. 2696455. 2501298. 2327153. 2155308. 2069926. 1942815. 1775204. 1692231. 1511140. 1400276. 1303603. 1124075. 1087614.	85.28 TEAR BAI 1962 1961 1960 1959 1958 1957 1956 1955 1954 1953 1952 1951 1950 1949	961974. 942036. 858646. 787841. 749356. 707116. 665410. 633140. 594409. 561493. 533319. 507879. 491181. 475541.
LO SIMUL YEAR 2013 2012 2011 2010 2009 2008 2007 2006 2005 2004 2003 2002 2001 2000 1999	42 ATED BALANCI BALANCES 21047949. 20591681. 19125180. 17536674. 17117665. 16897517. 16291408. 15518018. 14605300. 13664652. 12976569. 12026357. 10913777. 10321048. 9615922.	YEAR 1996 1995 1994 1993 1992 1991 1990 1989 1988 1987 1986 1985 1984 1983 1982	0.5923E BALANCES 7273670. 6671914. 5965286. 5695736. 5426202. 5140286. 4744417. 4386104. 4245563. 4115537. 3963748. 3854598. 3705306. 3574686. 3486730.	YEAR 1979 1978 1977 1976 1975 1974 1972 1971 1970 1969 1968 1966	17 BALANCES Y 2860535. 2696455. 2501298. 2327153. 2155308. 2069926. 1942815. 1775204. 1692231. 1511140. 1400276. 1303603. 1124075. 1087614. 1021586.	85.28 TEAR BAI 1962 1961 1960 1959 1958 1957 1956 1955 1954 1953 1952 1951 1950 1949	961974. 942036. 858646. 787841. 749356. 707116. 665410. 633140. 594409. 561493. 533319. 507879. 491181. 475541. 192920.
LO SIMUL YEAR 2013 2012 2011 2010 2009 2008 2007 2006 2005 2004 2003 2002 2001 2000 1999 1998	42 ATED BALANCI BALANCES 21047949. 20591681. 19125180. 17536674. 17117665. 16897517. 16291408. 15518018. 14605300. 13664652. 12976569. 12026357. 10913777. 10321048. 9615922. 9164541.	YEAR 1996 1995 1994 1993 1992 1991 1990 1989 1988 1987 1986 1985 1984 1983 1982	0.5923E BALANCES 7273670. 6671914. 5965286. 5695736. 5426202. 5140286. 4744417. 4386104. 4245563. 4115537. 3963748. 3854598. 3705306. 3574686. 3486730. 3357698.	YEAR 1979 1978 1977 1976 1975 1974 1972 1971 1970 1969 1968 1965 1964	17 BALANCES Y 2860535. 2696455. 2501298. 2327153. 2155308. 2069926. 1942815. 1775204. 1692231. 1511140. 1400276. 1303603. 1124075. 1087614. 1021586. 1010211.	85.28 TEAR BAI 1962 1961 1960 1959 1958 1957 1956 1955 1954 1953 1952 1951 1950 1949 1948 1947	961974. 942036. 858646. 787841. 749356. 707116. 665410. 633140. 594409. 561493. 533319. 507879. 491181. 475541. 192920. 140106.
LO SIMUL YEAR 2013 2012 2011 2010 2009 2008 2007 2006 2005 2004 2003 2002 2001 2000 1999	42 ATED BALANCI BALANCES 21047949. 20591681. 19125180. 17536674. 17117665. 16897517. 16291408. 15518018. 14605300. 13664652. 12976569. 12026357. 10913777. 10321048. 9615922.	YEAR 1996 1995 1994 1993 1992 1991 1990 1989 1988 1987 1986 1985 1984 1983 1982	0.5923E BALANCES 7273670. 6671914. 5965286. 5695736. 5426202. 5140286. 4744417. 4386104. 4245563. 4115537. 3963748. 3854598. 3705306. 3574686. 3486730.	YEAR 1979 1978 1977 1976 1975 1974 1972 1971 1970 1969 1968 1966	17 BALANCES Y 2860535. 2696455. 2501298. 2327153. 2155308. 2069926. 1942815. 1775204. 1692231. 1511140. 1400276. 1303603. 1124075. 1087614. 1021586.	85.28 TEAR BAI 1962 1961 1960 1959 1958 1957 1956 1955 1954 1953 1952 1951 1950 1949 1948 1947	961974. 942036. 858646. 787841. 749356. 707116. 665410. 633140. 594409. 561493. 533319. 507879. 491181. 475541. 192920.

DISP	MEA	N	SSD		IV	REI	
L1	36	.0 YRS.	0.6285E	+12	18	96.01	L
SIMUL	ATED BALANC	ES					
YEAR	BALANCES	YEAR	BALANCES	YEAR	BALANCES	YEAR BA	LANCES
2013	21067331.	1996	7248069.	1979	2880383	. 1962	987375.
2012	20618134.	1995	6650501.	1978	2715984	. 1961	966692.
2011	19157111.	1994	5949105.	1977	2520620	. 1960	882405.
2010	17572641.	1993	5684919.	1976	2346392	. 1959	810547.
2009	17153881.	1992	5420598.	1975	2174563	. 1958	770786.
2008	16929759.	1991	5139829.	1974	2089199	. 1957	727060.
2007	16316962.	1990	4749148.		1962214	. 1956	683687.
2006	15535509.	1989	4395827.		1794949	. 1955	649575.
2005	14614329.	1988	4259526.		1712476	. 1954	608889.
2004	13665341.	1987	4132815.	1970	1532153	. 1953	573937.
2003	12969213.	1986	3983465.	1969	1422243	. 1952	543695.
2002	12012050.	1985	3875889.	1968	1326605	. 1951	516224.
2001	10894143.	1984	3727418.	1967	1148211	. 1950	497620.
2000	10297102.	1983	3596956.	1966	1112689.	. 1949	480360.
1999	9588821.	1982	3508567.	1965	1047305	. 1948	196799.
1998	9135626.	1981	3378780.	1964	1036191	. 1947	143338.
1997	8125791.	1980	3209285.	1963	1005502	. 1946	142168.
DISP	MEA		SSD		IV	REI	
L2	32	.2 YRS.	SSD 0.6201E	+12	IV 17	REI 99.58	
L2 SIMUL <i>I</i>	32 ATED BALANC	.2 YRS. ES	0.6201E		17	99.58	
L2 SIMULA YEAR	32 ATED BALANCI BALANCES	.2 YRS. ES YEAR	0.6201E BALANCES	YEAR	17 BALANCES	99.58 EAR BA	LANCES
L2 SIMULA YEAR 2013	32 ATED BALANCES BALANCES 21110105.	.2 YRS. ES YEAR 1996	0.6201E BALANCES 7222109.	YEAR 1979	17 BALANCES 3 2886489.	99.58 YEAR BA . 1962	LANCES 1014968.
L2 SIMULA YEAR 2013 2012	32 ATED BALANCES BALANCES 21110105. 20654409.	.2 YRS. ES YEAR 1996 1995	0.6201E BALANCES 7222109. 6630086.	YEAR 1979 1978	17 BALANCES 12886489. 2723581	99.58 YEAR BA . 1962 . 1961	LANCES 1014968. 992434.
L2 SIMULA YEAR 2013 2012 2011	32 ATED BALANCE BALANCES 21110105. 20654409. 19184867.	.2 YRS. ES YEAR 1996 1995 1994	0.6201E BALANCES 7222109. 6630086. 5934098.	YEAR 1979 1978 1977	17 BALANCES 2886489. 2723581. 2530095.	99.58 YEAR BA . 1962 . 1961 . 1960	LANCES 1014968. 992434. 906081.
L2 SIMULA YEAR 2013 2012 2011 2010	32 ATED BALANCE BALANCES 21110105. 20654409. 19184867. 17591241.	.2 YRS. ES YEAR 1996 1995 1994 1993	0.6201E BALANCES 7222109. 6630086. 5934098. 5674741.	YEAR 1979 1978 1977 1976	17 BALANCES 3 2886489. 2723581. 2530095. 2358068.	99.58 YEAR BA 1962 1961 1960 1959	LANCES 1014968. 992434. 906081. 832108.
L2 SIMULA YEAR 2013 2012 2011 2010 2009	32 ATED BALANCE BALANCES 21110105. 20654409. 19184867. 17591241. 17162389.	.2 YRS. ES YEAR 1996 1995 1994 1993 1992	0.6201E BALANCES 7222109. 6630086. 5934098. 5674741. 5414350.	YEAR 1979 1978 1977 1976 1975	17 BALANCES 2886489. 2723581. 2530095. 2358068. 2188650.	99.58 YEAR BA 1962 1961 1960 1959	LANCES 1014968. 992434. 906081. 832108. 790232.
L2 SIMUL# YEAR 2013 2012 2011 2010 2009 2008	32 ATED BALANCES BALANCES 21110105. 20654409. 19184867. 17591241. 17162389. 16927095.	.2 YRS. ES YEAR 1996 1995 1994 1993 1992	0.6201E BALANCES 7222109. 6630086. 5934098. 5674741. 5414350. 5136710.	YEAR 1979 1978 1977 1976 1975 1974	17 BALANCES 2886489. 2723581. 2530095. 2358068. 2188650. 2105743.	99.58 (EAR BA . 1962 . 1961 . 1960 . 1959 . 1958 . 1957	1014968. 992434. 906081. 832108. 790232. 744415.
L2 SIMULA YEAR 2013 2012 2011 2010 2009 2008 2007	32 ATED BALANCES BALANCES 21110105. 20654409. 19184867. 17591241. 17162389. 16927095. 16303188.	.2 YRS. ES YEAR 1996 1995 1994 1993 1992 1991 1990	0.6201E BALANCES 7222109. 6630086. 5934098. 5674741. 5414350. 5136710. 4748585.	YEAR 1979 1978 1977 1976 1975 1974	17 BALANCES 2886489. 2723581. 2530095. 2358068. 2188650. 2105743. 1981162.	99.58 YEAR BA 1962 1961 1960 1959 1958 1957	1014968. 992434. 906081. 832108. 790232. 744415. 698980.
L2 SIMULA YEAR 2013 2012 2011 2010 2009 2008 2007 2006	32 ATED BALANCES 21110105. 20654409. 19184867. 17591241. 17162389. 16927095. 16303188. 15511804.	.2 YRS. ES YEAR 1996 1995 1994 1993 1992 1991 1990 1989	0.6201E BALANCES 7222109. 6630086. 5934098. 5674741. 5414350. 5136710. 4748585. 4397390.	YEAR 1979 1978 1977 1976 1975 1974 1973	17 BALANCES 2886489. 2723581. 2530095. 2358068. 2188650. 2105743. 1981162. 1816250.	99.58 YEAR BA 1962 1961 1960 1959 1958 1957 1956	1014968. 992434. 906081. 832108. 790232. 744415. 698980. 662846.
L2 SIMULA YEAR 2013 2012 2011 2010 2009 2008 2007 2006 2005	32 ATED BALANCES 21110105. 20654409. 19184867. 17591241. 17162389. 16927095. 16303188. 15511804. 14582506.	.2 YRS. ES YEAR 1996 1995 1994 1993 1992 1991 1990 1989 1988	0.6201E BALANCES 7222109. 6630086. 5934098. 5674741. 5414350. 5136710. 4748585. 4397390. 4262654.	YEAR 1979 1978 1977 1976 1975 1974 1973 1972	17 BALANCES 2886489 2723581 2530095 2358068 2188650 2105743 1981162 1816250 1735975	99.58 YEAR BA 1962 1961 1960 1959 1958 1957 1956	1014968. 992434. 906081. 832108. 790232. 744415. 698980. 662846. 620198.
L2 SIMULA YEAR 2013 2012 2011 2010 2009 2008 2007 2006 2005 2004	32 ATED BALANCES 21110105. 20654409. 19184867. 17591241. 17162389. 16927095. 16303188. 15511804. 14582506. 13627503.	.2 YRS. ES YEAR 1996 1995 1994 1993 1992 1991 1990 1989 1988 1987	0.6201E BALANCES 7222109. 6630086. 5934098. 5674741. 5414350. 5136710. 4748585. 4397390. 4262654. 4136914.	YEAR 1979 1978 1977 1976 1975 1974 1973 1972 1971	17 BALANCES 2886489 2723581 2530095 2358068 2188650 2105743 1981162 1816250 1735975 1557658	99.58 YEAR BA 1962 1961 1960 1959 1958 1957 1956 1955 1954	1014968. 992434. 906081. 832108. 790232. 744415. 698980. 662846. 620198. 583369.
L2 SIMULA YEAR 2013 2012 2011 2010 2009 2008 2007 2006 2005 2004 2003	32 ATED BALANCES 21110105. 20654409. 19184867. 17591241. 17162389. 16927095. 16303188. 15511804. 14582506. 13627503. 12927317.	.2 YRS. ES YEAR 1996 1995 1994 1993 1992 1991 1990 1989 1988 1987 1986	0.6201E BALANCES 7222109. 6630086. 5934098. 5674741. 5414350. 5136710. 4748585. 4397390. 4262654. 4136914. 3988086.	YEAR 1979 1978 1977 1976 1975 1974 1973 1972 1971 1970 1969	17 BALANCES 2886489 2723581 2530095 2358068 2188650 2105743 1981162 1816250 1735975 1557658 1449506	99.58 YEAR BA 1962 1960 1959 1958 1957 1956 1955 1954 1953	1014968. 992434. 906081. 832108. 790232. 744415. 698980. 662846. 620198. 583369. 551362.
L2 SIMULA YEAR 2013 2012 2011 2010 2009 2008 2007 2006 2005 2004 2003 2002	32 ATED BALANCES 21110105. 20654409. 19184867. 17591241. 17162389. 16927095. 16303188. 15511804. 14582506. 13627503. 12927317. 11968057.	.2 YRS. ES YEAR 1996 1995 1994 1993 1992 1991 1990 1989 1988 1987 1986 1985	0.6201E BALANCES 7222109. 6630086. 5934098. 5674741. 5414350. 5136710. 4748585. 4397390. 4262654. 4136914. 3988086. 3880694.	YEAR 1979 1978 1977 1976 1975 1974 1973 1972 1971 1970 1969 1968	17 BALANCES 2886489 2723581 2530095 2358068 2188650 2105743 1981162 1816250 1735975 1557658 1449506 1355276	99.58 (EAR BA . 1962 . 1961 . 1960 . 1959 . 1957 . 1956 . 1955 . 1954 . 1953 . 1952 . 1951	1014968. 992434. 906081. 832108. 790232. 744415. 698980. 662846. 620198. 583369. 551362. 522278.
L2 SIMULA YEAR 2013 2012 2011 2010 2009 2008 2007 2006 2005 2004 2003 2002 2001	32 ATED BALANCES 21110105. 20654409. 19184867. 17591241. 17162389. 16927095. 16303188. 15511804. 14582506. 13627503. 12927317. 11968057. 10850209.	.2 YRS. ES YEAR 1996 1995 1994 1993 1992 1991 1990 1989 1988 1987 1986 1985 1984	0.6201E BALANCES 7222109. 6630086. 5934098. 5674741. 5414350. 5136710. 4748585. 4397390. 4262654. 4136914. 3988086. 3880694. 3732198.	YEAR 1979 1978 1977 1976 1975 1974 1973 1972 1971 1970 1969 1968	17 BALANCES 2886489. 2723581. 2530095. 2358068. 2188650. 2105743. 1981162. 1816250. 1735975. 1557658. 1449506. 1355276. 1177952.	99.58 YEAR BA 1962 1961 1960 1959 1958 1957 1956 1955 1954 1953 1952 1951	1014968. 992434. 906081. 832108. 790232. 744415. 698980. 662846. 620198. 583369. 551362. 522278.
L2 SIMULA YEAR 2013 2012 2011 2010 2009 2008 2007 2006 2005 2004 2003 2002 2001 2000	32 ATED BALANCES 21110105. 20654409. 19184867. 17591241. 17162389. 16927095. 16303188. 15511804. 14582506. 13627503. 12927317. 11968057. 10850209. 10254858.	.2 YRS. ES YEAR 1996 1995 1994 1993 1992 1991 1990 1989 1988 1987 1986 1985 1984	0.6201E BALANCES 7222109. 6630086. 5934098. 5674741. 5414350. 5136710. 4748585. 4397390. 4262654. 4136914. 3988086. 3880694. 3732198.	YEAR 1979 1978 1977 1976 1975 1974 1973 1972 1971 1970 1969 1968 1967	17 BALANCES 2886489. 2723581. 2530095. 2358068. 2188650. 2105743. 1981162. 1816250. 1735975. 1557658. 1449506. 1355276. 1177952. 1143062.	99.58 YEAR BA 1962 1961 1960 1959 1958 1957 1956 1954 1953 1952 1951 1950	1014968. 992434. 906081. 832108. 790232. 744415. 698980. 662846. 620198. 583369. 551362. 522278. 502240. 483736.
L2 SIMULA YEAR 2013 2012 2011 2010 2009 2008 2007 2006 2005 2004 2003 2002 2001 2000 1999	32 ATED BALANCES 21110105. 20654409. 19184867. 17591241. 17162389. 16927095. 16303188. 15511804. 14582506. 13627503. 12927317. 11968057. 10850209. 10254858. 9549407.	.2 YRS. ES YEAR 1996 1995 1994 1993 1992 1991 1990 1989 1988 1987 1986 1985 1984 1983	0.6201E BALANCES 7222109. 6630086. 5934098. 5674741. 5414350. 5136710. 4748585. 4397390. 4262654. 4136914. 3988086. 3880694. 3732198. 3601645. 3513187.	YEAR 1979 1978 1977 1976 1975 1974 1973 1972 1971 1969 1968 1966 1965	17 BALANCES 2886489. 2723581. 2530095. 2358068. 2188650. 2105743. 1981162. 1816250. 1735975. 1557658. 1449506. 1355276. 1177952. 1143062. 1077784.	99.58 YEAR BA 1962 1961 1960 1959 1958 1957 1956 1954 1953 1952 1951 1950 1949	1014968. 992434. 906081. 832108. 790232. 744415. 698980. 662846. 620198. 583369. 551362. 522278. 502240. 483736. 199319.
L2 SIMULA YEAR 2013 2012 2011 2010 2009 2008 2007 2006 2005 2004 2003 2002 2001 2000	32 ATED BALANCES 21110105. 20654409. 19184867. 17591241. 17162389. 16927095. 16303188. 15511804. 14582506. 13627503. 12927317. 11968057. 10850209. 10254858.	.2 YRS. ES YEAR 1996 1995 1994 1993 1992 1991 1990 1989 1988 1987 1986 1985 1984	0.6201E BALANCES 7222109. 6630086. 5934098. 5674741. 5414350. 5136710. 4748585. 4397390. 4262654. 4136914. 3988086. 3880694. 3732198.	YEAR 1979 1978 1977 1976 1975 1974 1973 1972 1971 1970 1969 1968 1967	17 BALANCES 2886489. 2723581. 2530095. 2358068. 2188650. 2105743. 1981162. 1816250. 1735975. 1557658. 1449506. 1355276. 1177952. 1143062.	99.58 (EAR BA . 1962 . 1961 . 1960 . 1959 . 1958 . 1957 . 1956 . 1954 . 1953 . 1952 . 1951 . 1950 . 1949 . 1948 . 1947	1014968. 992434. 906081. 832108. 790232. 744415. 698980. 662846. 620198. 583369. 551362. 522278. 502240. 483736.

DISP	MEA	N	SSD		IV	REI	
L3		.0 YRS.	0.6133E	+12	17	100.00	
SIMUL	ATED BALANC	ES					
YEAR	BALANCES	YEAR	BALANCES	YEAR			ANCES
2013	21158115.	1996	7214432.		2884212.	1962	1036330.
2012	20684936.	1995	6626190.		2724195.	1961	1011777.
2011	19197926.	1994	5933050.	1977	2533953.	1960	923390.
2010	17587891.	1993	5675659.		2365446.	1959	847340.
2009	17144629.	1992	5416378.	1975	2199719.	1958	803348.
2008	16897608.	1991	5139030.	1974	2120566.	1957	755440.
2007	16264963.	1990	4750415.	1973	1999644.	1956	708025.
2006	`15467863.	1989	4398001.	1972	1838104.	1955	670095.
2005	14535755.	1988	4261545.	1971	1760739.	1954	625894.
2004	13580614.	1987	4133846.	1970	1584668.	1953	587769.
2003	12882604.	1986	3983080.	1969	1477993.	1952	554722.
2002	11927316.	1985	3874067.	1968	1384444.	1951	524828.
2001	10814643.	1984	3724491.	1967	1207002.	1950	504171.
2000	10225130.	1983	3593546.	1966	1171317.	1949	485190.
1999	9525734.	1982	3505476.	1965	1104720.	1948	200389.
1998	9082075.	1981	3376940.	1964	1091464.	1947	146079.
1997	8082146.	1980	3209713.	1963	1057897.	1946	144204.
DISP			SSD		IV	REI	
L4	28	.6 YRS.	SSD 0.6569E	+12	IV 18	REI 100.00	
L4 SIMUL	28 ATED BALANC	.6 YRS. ES	0.6569E	+12			
L4 SIMUL YEAR	28 ATED BALANC BALANCES	.6 YRS. ES YEAR	0.6569E	YEAR	18 BALANCES YE	100.00 CAR BAL	ANCES
L4 SIMUL YEAR 2013	28 ATED BALANC BALANCES 21195214.	.6 YRS. ES YEAR 1996	0.6569E BALANCES 7233349.	YEAR 1979	18 BALANCES YE 2879142.	100.00 CAR BAL 1962	1053367.
L4 SIMUL YEAR 2013 2012	28 ATED BALANC BALANCES 21195214. 20698395.	.6 YRS. ES YEAR 1996 1995	0.6569E BALANCES 7233349. 6646180.	YEAR 1979 1978	18 BALANCES YE 2879142. 2723671.	100.00 CAR BAL 1962 1961	1053367. 1026112.
L4 SIMUL YEAR 2013 2012 2011	28 ATED BALANC BALANCES 21195214. 20698395. 19191318.	.6 YRS. ES YEAR 1996 1995 1994	0.6569E BALANCES 7233349. 6646180. 5952366.	YEAR 1979 1978 1977	18 BALANCES YE 2879142. 2723671. 2539137.	100.00 CAR BAL 1962 1961 1960	1053367. 1026112. 935151.
L4 SIMUL YEAR 2013 2012 2011 2010	28 ATED BALANC BALANCES 21195214. 20698395. 19191318. 17565921.	.6 YRS. ES YEAR 1996 1995 1994 1993	0.6569E BALANCES 7233349. 6646180. 5952366. 5692340.	YEAR 1979 1978 1977 1976	18 BALANCES YE 2879142. 2723671. 2539137. 2377047.	100.00 CAR BAI 1962 1961 1960 1959	1053367. 1026112. 935151. 856781.
L4 SIMUL YEAR 2013 2012 2011 2010 2009	28 ATED BALANC BALANCES 21195214. 20698395. 19191318. 17565921. 17112498.	.6 YRS. ES YEAR 1996 1995 1994 1993	0.6569E BALANCES 7233349. 6646180. 5952366. 5692340. 5428652.	YEAR 1979 1978 1977 1976 1975	18 BALANCES YE 2879142. 2723671. 2539137. 2377047. 2217872.	100.00 CAR BAI 1962 1961 1960 1959 1958	1053367. 1026112. 935151. 856781. 810810.
L4 SIMUL YEAR 2013 2012 2011 2010 2009 2008	28 ATED BALANC BALANCES 21195214. 20698395. 19191318. 17565921. 17112498. 16860629.	.6 YRS. ES YEAR 1996 1995 1994 1993 1992	0.6569E BALANCES 7233349. 6646180. 5952366. 5692340. 5428652. 5145702.	YEAR 1979 1978 1977 1976 1975 1974	18 BALANCES YE 2879142. 2723671. 2539137. 2377047. 2217872. 2144539.	100.00 EAR BAI 1962 1961 1960 1959 1958 1957	1053367. 1026112. 935151. 856781. 810810. 761261.
L4 SIMUL YEAR 2013 2012 2011 2010 2009 2008 2007	28 ATED BALANC BALANCES 21195214. 20698395. 19191318. 17565921. 17112498. 16860629. 16227912.	.6 YRS. ES YEAR 1996 1995 1994 1993 1992 1991	0.6569E BALANCES 7233349. 6646180. 5952366. 5692340. 5428652. 5145702. 4751055.	YEAR 1979 1978 1977 1976 1975 1974 1973	18 BALANCES YE 2879142. 2723671. 2539137. 2377047. 2217872. 2144539. 2027840.	100.00 EAR BAL 1962 1961 1960 1959 1958 1957 1956	1053367. 1026112. 935151. 856781. 810810. 761261. 712539.
L4 SIMUL YEAR 2013 2012 2011 2010 2009 2008 2007 2006	28 ATED BALANC BALANCES 21195214. 20698395. 19191318. 17565921. 17112498. 16860629. 16227912. 15434637.	.6 YRS. ES YEAR 1996 1995 1994 1993 1992 1991 1990 1989	0.6569E BALANCES 7233349. 6646180. 5952366. 5692340. 5428652. 5145702. 4751055. 4393124.	YEAR 1979 1978 1977 1976 1975 1974 1973 1972	18 BALANCES YE 2879142. 2723671. 2539137. 2377047. 2217872. 2144539. 2027840. 1868588.	100.00 EAR BAL 1962 1961 1960 1959 1958 1957 1956 1955	1053367. 1026112. 935151. 856781. 810810. 761261. 712539. 673580.
L4 SIMUL YEAR 2013 2012 2011 2010 2009 2008 2007 2006 2005	28 ATED BALANC BALANCES 21195214. 20698395. 19191318. 17565921. 17112498. 16860629. 16227912. 15434637. 14508901.	.6 YRS. ES YEAR 1996 1995 1994 1993 1992 1991 1990 1989 1988	0.6569E BALANCES 7233349. 6646180. 5952366. 5692340. 5428652. 5145702. 4751055. 4393124. 4252259.	YEAR 1979 1978 1977 1976 1975 1974 1973 1972	18 BALANCES YE 2879142. 2723671. 2539137. 2377047. 2217872. 2144539. 2027840. 1868588. 1791715.	100.00 EAR BAL 1962 1961 1960 1959 1958 1957 1956 1955 1954	1053367. 1026112. 935151. 856781. 810810. 761261. 712539. 673580. 628569.
L4 SIMUL YEAR 2013 2012 2011 2010 2009 2008 2007 2006 2005 2004	28 ATED BALANC BALANCES 21195214. 20698395. 19191318. 17565921. 17112498. 16860629. 16227912. 15434637. 14508901. 13561188.	.6 YRS. ES YEAR 1996 1995 1994 1993 1992 1991 1990 1989 1988 1987	0.6569E BALANCES 7233349. 6646180. 5952366. 5692340. 5428652. 5145702. 4751055. 4393124. 4252259. 4121639.	YEAR 1979 1978 1977 1976 1975 1974 1973 1972 1971	18 BALANCES YE 2879142. 2723671. 2539137. 2377047. 2217872. 2144539. 2027840. 1868588. 1791715. 1614973.	100.00 EAR BAI 1962 1961 1960 1959 1958 1957 1956 1955 1954 1953	1053367. 1026112. 935151. 856781. 810810. 761261. 712539. 673580. 628569. 589798.
L4 SIMUL YEAR 2013 2012 2011 2010 2009 2008 2007 2006 2005 2004 2003	28 ATED BALANC BALANCES 21195214. 20698395. 19191318. 17565921. 17112498. 16860629. 16227912. 15434637. 14508901.	.6 YRS. ES YEAR 1996 1995 1994 1993 1992 1991 1990 1989 1988 1987 1986	0.6569E BALANCES 7233349. 6646180. 5952366. 5692340. 5428652. 5145702. 4751055. 4393124. 4252259.	YEAR 1979 1978 1977 1976 1975 1974 1973 1972 1971	18 BALANCES YE 2879142. 2723671. 2539137. 2377047. 2217872. 2144539. 2027840. 1868588. 1791715.	100.00 EAR BAI 1962 1961 1960 1959 1958 1957 1956 1955 1954 1953 1952	1053367. 1026112. 935151. 856781. 810810. 761261. 712539. 673580. 628569. 589798. 556229.
L4 SIMUL YEAR 2013 2012 2011 2010 2009 2008 2007 2006 2005 2004 2003 2002	28 ATED BALANC BALANCES 21195214. 20698395. 19191318. 17565921. 17112498. 16860629. 16227912. 15434637. 14508901. 13561188. 12870543. 11921825.	.6 YRS. ES YEAR 1996 1995 1994 1993 1992 1991 1990 1989 1988 1987 1986 1985	0.6569E BALANCES 7233349. 6646180. 5952366. 5692340. 5428652. 5145702. 4751055. 4393124. 4252259. 4121639. 3969387. 3859987.	YEAR 1979 1978 1977 1976 1975 1974 1973 1972 1971 1970 1969 1968	18 BALANCES YE 2879142. 2723671. 2539137. 2377047. 2217872. 2144539. 2027840. 1868588. 1791715. 1614973. 1507093. 1412262.	100.00 EAR BAI 1962 1961 1960 1959 1958 1957 1956 1955 1954 1953 1952 1951	1053367. 1026112. 935151. 856781. 810810. 761261. 712539. 673580. 628569. 589798. 556229. 525903.
L4 SIMUL YEAR 2013 2012 2011 2010 2009 2008 2007 2006 2005 2004 2003 2002 2001	28 ATED BALANC BALANCES 21195214. 20698395. 19191318. 17565921. 17112498. 16860629. 16227912. 15434637. 14508901. 13561188. 12870543. 11921825. 10814794.	.6 YRS. ES YEAR 1996 1995 1994 1993 1992 1991 1990 1989 1988 1987 1986 1985 1984	0.6569E BALANCES 7233349. 6646180. 5952366. 5692340. 5428652. 5145702. 4751055. 4393124. 4252259. 4121639. 3969387. 3859987. 3710680.	YEAR 1979 1978 1977 1976 1975 1974 1973 1972 1971 1970 1969 1968 1967	18 BALANCES YE 2879142. 2723671. 2539137. 2377047. 2217872. 2144539. 2027840. 1868588. 1791715. 1614973. 1507093. 1412262. 1233640.	100.00 EAR BAI 1962 1961 1960 1959 1958 1957 1956 1955 1954 1953 1952 1951 1950	1053367. 1026112. 935151. 856781. 810810. 761261. 712539. 673580. 628569. 589798. 556229. 525903. 504893.
L4 SIMUL YEAR 2013 2012 2011 2010 2009 2008 2007 2006 2005 2004 2003 2002 2001 2000	28 ATED BALANC BALANCES 21195214. 20698395. 19191318. 17565921. 17112498. 16860629. 16227912. 15434637. 14508901. 13561188. 12870543. 11921825. 10814794. 10230076.	.6 YRS. ES YEAR 1996 1995 1994 1993 1992 1991 1990 1989 1988 1987 1986 1985 1984 1983	0.6569E BALANCES 7233349. 6646180. 5952366. 5692340. 5428652. 5145702. 4751055. 4393124. 4252259. 4121639. 3969387. 3859987. 3710680. 3580420.	YEAR 1979 1978 1977 1976 1975 1974 1973 1972 1971 1970 1969 1968 1967	18 BALANCES YE 2879142. 2723671. 2539137. 2377047. 2217872. 2144539. 2027840. 1868588. 1791715. 1614973. 1507093. 1412262. 1233640. 1196761.	100.00 EAR BAI 1962 1961 1960 1959 1958 1957 1956 1955 1954 1953 1952 1951 1950 1949	1053367. 1026112. 935151. 856781. 810810. 761261. 712539. 673580. 628569. 589798. 556229. 525903. 504893. 485637.
L4 SIMUL YEAR 2013 2012 2011 2010 2009 2008 2007 2006 2005 2004 2003 2002 2001 2000 1999	28 ATED BALANC BALANCES 21195214. 20698395. 19191318. 17565921. 17112498. 16860629. 16227912. 15434637. 14508901. 13561188. 12870543. 11921825. 10814794. 10230076. 9534963.	.6 YRS. ES YEAR 1996 1995 1994 1993 1992 1991 1990 1989 1988 1987 1986 1985 1984 1983	0.6569E BALANCES 7233349. 6646180. 5952366. 5692340. 5428652. 5145702. 4751055. 4393124. 4252259. 4121639. 3969387. 3859987. 3710680. 3580420. 3493327.	YEAR 1979 1978 1977 1976 1975 1974 1973 1972 1971 1970 1969 1968 1967	18 BALANCES YE 2879142. 2723671. 2539137. 2377047. 2217872. 2144539. 2027840. 1868588. 1791715. 1614973. 1507093. 1412262. 1233640. 1196761. 1128652.	100.00 EAR BAI 1962 1961 1960 1959 1958 1957 1956 1955 1954 1953 1952 1951 1950 1949 1948	1053367. 1026112. 935151. 856781. 810810. 761261. 712539. 673580. 628569. 589798. 556229. 525903. 504893. 485637. 200638.
L4 SIMUL YEAR 2013 2012 2011 2010 2009 2008 2007 2006 2005 2004 2003 2002 2001 2000	28 ATED BALANC BALANCES 21195214. 20698395. 19191318. 17565921. 17112498. 16860629. 16227912. 15434637. 14508901. 13561188. 12870543. 11921825. 10814794. 10230076.	.6 YRS. ES YEAR 1996 1995 1994 1993 1992 1991 1990 1989 1988 1987 1986 1985 1984 1983	0.6569E BALANCES 7233349. 6646180. 5952366. 5692340. 5428652. 5145702. 4751055. 4393124. 4252259. 4121639. 3969387. 3859987. 3710680. 3580420.	YEAR 1979 1978 1977 1976 1975 1974 1973 1972 1971 1970 1969 1968 1967	18 BALANCES YE 2879142. 2723671. 2539137. 2377047. 2217872. 2144539. 2027840. 1868588. 1791715. 1614973. 1507093. 1412262. 1233640. 1196761.	100.00 EAR BAI 1962 1961 1960 1959 1958 1957 1956 1955 1954 1953 1952 1951 1950 1949	1053367. 1026112. 935151. 856781. 810810. 761261. 712539. 673580. 628569. 589798. 556229. 525903. 504893. 485637.

DISP	MEA	N	SSD		IV	REI	
L5	28	.2 YRS.	0.6892E	+12	18	100.00	
SIMUL	ATED BALANC	ES					
YEAR	BALANCES	YEAR	BALANCES	YEAR	BALANCES Y	EAR BAL	ANCES
2013	21268260.	1996	7284344.	1979	2871486.	1962	1064096.
2012	20740708.	1995	6696821.	1978	2720843.	1961	1034649.
2011	19208361.	1994	5999819.	1977	2543143.	1960	941913.
2010	17564458.	1993	5733975.	1976	2388958.	1959	862063.
2009	17100064.	1992	5462562.	1975	2236963.	1958	814820.
2008	16844459.	1991	5171029.	1974	2168495.	1957	764177.
2007	16214183.	1990	4768232.	1973	2053952.	1956	714540.
2006	15427393.	1989	4403371.	1972	1894677.	1955	674859.
2005	14509926.	1988	4257187.	1971	1816917.	1954	629317.
2004	13570540.	1987	4122578.		1639506.	1953	590195.
2003	12887263.	1986	3967190.		1531472.	1952	556414.
2002	11945013.	1985	3855131.		1436622.	1951	525976.
2001	10843811.	1984	3703491.		1257413.	1950	504915.
2000	10264776.	1983	3571288.	1966	1218914.	1949	485641.
1999	9575121.	1982	3482852.		1148263.	1948	200638.
1998	9140285.	1981	3355291.	1964	1129997.	1947	146200.
1997	8147590.	1980	3191099.	1963	1090995.	1946	144252.
					•		
DISP	MEA		SSD		ıv .	REI	
R1	36	.2 YRS.	SSD 0.5837E	+12	IV 17	REI 100.00	
R1 SIMUL	36 ATED BALANC	.2 YRS. ES	0.5837E		17	100.00	
R1 SIMUL YEAR	36 ATED BALANC BALANCES	.2 YRS. ES YEAR	0.5837E	YEAR	17 BALANCES YE	100.00 CAR BAL	ANCES
R1 SIMUL YEAR 2013	36 ATED BALANC BALANCES 21097383.	.2 YRS. ES YEAR 1996	0.5837E BALANCES 7308683.	YEAR 1979	17 BALANCES YE 2897461.	100.00 CAR BAL 1962	974874.
R1 SIMUL YEAR 2013 2012	36 ATED BALANC BALANCES 21097383. 20634740.	.2 YRS. ES YEAR 1996 1995	0.5837E BALANCES 7308683. 6710344.	YEAR 1979 1978	17 BALANCES YE 2897461. 2732563.	100.00 CAR BAL 1962 1961	974874. 953204.
R1 SIMUL YEAR 2013 2012 2011	36 ATED BALANCES BALANCES 21097383. 20634740. 19163330.	.2 YRS. ES YEAR 1996 1995 1994	0.5837E BALANCES 7308683. 6710344. 6006251.	YEAR 1979 1978 1977	17 BALANCES YE 2897461. 2732563. 2536559.	100.00 EAR BAL 1962 1961 1960	974874. 953204. 868234.
R1 SIMUL YEAR 2013 2012 2011 2010	36 ATED BALANCE BALANCES 21097383. 20634740. 19163330. 17568122.	.2 YRS. ES YEAR 1996 1995 1994 1993	0.5837E BALANCES 7308683. 6710344. 6006251. 5738228.	YEAR 1979 1978 1977 1976	17 BALANCES YE 2897461. 2732563. 2536559. 2361446.	100.00 EAR BAL 1962 1961 1960 1959	974874. 953204. 868234. 795856.
R1 SIMUL YEAR 2013 2012 2011 2010 2009	36 ATED BALANCE BALANCES 21097383. 20634740. 19163330. 17568122. 17140893.	.2 YRS. ES YEAR 1996 1995 1994 1993	0.5837E BALANCES 7308683. 6710344. 6006251. 5738228. 5470103.	YEAR 1979 1978 1977 1976 1975	17 BALANCES YE 2897461. 2732563. 2536559. 2361446. 2188476.	100.00 EAR BAL 1962 1961 1960 1959 1958	974874. 953204. 868234. 795856. 755839.
R1 SIMUL YEAR 2013 2012 2011 2010 2009 2008	36 ATED BALANCES 21097383. 20634740. 19163330. 17568122. 17140893. 16914204.	.2 YRS. ES YEAR 1996 1995 1994 1993 1992	0.5837E BALANCES 7308683. 6710344. 6006251. 5738228. 5470103. 5185484.	YEAR 1979 1978 1977 1976 1975	17 BALANCES YE 2897461. 2732563. 2536559. 2361446. 2188476. 2101899.	100.00 EAR BAL 1962 1961 1960 1959 1958 1957	974874. 953204. 868234. 795856. 755839. 712185.
R1 SIMUL YEAR 2013 2012 2011 2010 2009 2008 2007	36 ATED BALANCES 21097383. 20634740. 19163330. 17568122. 17140893. 16914204. 16303973.	.2 YRS. ES YEAR 1996 1995 1994 1993 1992 1991	0.5837E BALANCES 7308683. 6710344. 6006251. 5738228. 5470103. 5185484. 4790534.	YEAR 1979 1978 1977 1976 1975 1974	17 BALANCES YE 2897461. 2732563. 2536559. 2361446. 2188476. 2101899. 1973705.	100.00 EAR BAL 1962 1961 1960 1959 1958 1957 1956	974874. 953204. 868234. 795856. 755839. 712185. 669178.
R1 SIMUL YEAR 2013 2012 2011 2010 2009 2008 2007 2006	36 ATED BALANCES 21097383. 20634740. 19163330. 17568122. 17140893. 16914204. 16303973. 15528262.	.2 YRS. ES YEAR 1996 1995 1994 1993 1992 1991 1990 1989	0.5837E BALANCES 7308683. 6710344. 6006251. 5738228. 5470103. 5185484. 4790534. 4432289.	YEAR 1979 1978 1977 1976 1975 1974 1973	17 BALANCES YE 2897461. 2732563. 2536559. 2361446. 2188476. 2101899. 1973705. 1804960.	100.00 EAR BAL 1962 1961 1960 1959 1958 1957 1956 1955	974874. 953204. 868234. 795856. 755839. 712185. 669178. 635728.
R1 SIMUL YEAR 2013 2012 2011 2010 2009 2008 2007 2006 2005	36 ATED BALANCES 21097383. 20634740. 19163330. 17568122. 17140893. 16914204. 16303973. 15528262. 14614645.	.2 YRS. ES YEAR 1996 1995 1994 1993 1992 1991 1990 1989 1988	0.5837E BALANCES 7308683. 6710344. 6006251. 5738228. 5470103. 5185484. 4790534. 4432289. 4291111.	YEAR 1979 1978 1977 1976 1975 1974 1973 1972	17 BALANCES YE 2897461. 2732563. 2536559. 2361446. 2188476. 2101899. 1973705. 1804960. 1720809.	100.00 EAR BAL 1962 1961 1960 1959 1958 1957 1956 1955 1954	974874. 953204. 868234. 795856. 755839. 712185. 669178. 635728.
R1 SIMUL YEAR 2013 2012 2011 2010 2009 2008 2007 2006 2005 2004	36 ATED BALANCES 21097383. 20634740. 19163330. 17568122. 17140893. 16914204. 16303973. 15528262. 14614645. 13674007.	.2 YRS. ES YEAR 1996 1995 1994 1993 1992 1991 1990 1989 1988 1987	0.5837E BALANCES 7308683. 6710344. 6006251. 5738228. 5470103. 5185484. 4790534. 4432289. 4291111. 4160225.	YEAR 1979 1978 1977 1976 1975 1974 1973 1972 1971	17 BALANCES YE 2897461. 2732563. 2536559. 2361446. 2188476. 2101899. 1973705. 1804960. 1720809. 1538534.	100.00 EAR BAL 1962 1961 1960 1959 1958 1957 1956 1955 1954 1953	974874. 953204. 868234. 795856. 755839. 712185. 669178. 635728. 595976. 562183.
R1 SIMUL YEAR 2013 2012 2011 2010 2009 2008 2007 2006 2005 2004 2003	36 ATED BALANCES 21097383. 20634740. 19163330. 17568122. 17140893. 16914204. 16303973. 15528262. 14614645. 13674007. 12987068.	.2 YRS. ES YEAR 1996 1995 1994 1993 1992 1991 1990 1989 1988 1987 1986	0.5837E BALANCES 7308683. 6710344. 6006251. 5738228. 5470103. 5185484. 4790534. 4432289. 4291111. 4160225. 4007386.	YEAR 1979 1978 1977 1976 1975 1974 1973 1972 1971 1970	17 BALANCES YE 2897461. 2732563. 2536559. 2361446. 2188476. 2101899. 1973705. 1804960. 1720809. 1538534. 1426290.	100.00 EAR BAL 1962 1961 1960 1959 1958 1957 1956 1955 1954 1953 1952	974874. 953204. 868234. 795856. 755839. 712185. 669178. 635728. 595976. 562183. 533315.
R1 SIMUL YEAR 2013 2012 2011 2010 2009 2008 2007 2006 2005 2004 2003 2002	36 ATED BALANCES 21097383. 20634740. 19163330. 17568122. 17140893. 16914204. 16303973. 15528262. 14614645. 13674007. 12987068. 12039335.	.2 YRS. ES YEAR 1996 1995 1994 1993 1992 1991 1990 1989 1988 1987 1986 1985	0.5837E BALANCES 7308683. 6710344. 6006251. 5738228. 5470103. 5185484. 4790534. 4432289. 429111. 4160225. 4007386. 3897057.	YEAR 1979 1978 1977 1976 1975 1974 1973 1972 1971 1970 1969 1968	17 BALANCES YE 2897461. 2732563. 2536559. 2361446. 2188476. 2101899. 1973705. 1804960. 1720809. 1538534. 1426290. 1328182.	100.00 EAR BAL 1962 1961 1960 1959 1958 1957 1956 1955 1954 1953 1952 1951	974874. 953204. 868234. 795856. 755839. 712185. 669178. 635728. 595976. 562183. 533315. 507412.
R1 SIMUL YEAR 2013 2012 2011 2010 2009 2008 2007 2006 2005 2004 2003 2002 2001	36 ATED BALANCES 21097383. 20634740. 19163330. 17568122. 17140893. 16914204. 16303973. 15528262. 14614645. 13674007. 12987068. 12039335. 10929344.	.2 YRS. ES YEAR 1996 1995 1994 1993 1992 1991 1990 1989 1988 1987 1986 1985 1984	0.5837E BALANCES 7308683. 6710344. 6006251. 5738228. 5470103. 5185484. 4790534. 4432289. 429111. 4160225. 4007386. 3897057. 3746548.	YEAR 1979 1978 1977 1976 1975 1974 1973 1972 1971 1970 1969 1968	17 BALANCES YE 2897461. 2732563. 2536559. 2361446. 2188476. 2101899. 1973705. 1804960. 1720809. 1538534. 1426290. 1328182. 1147011.	100.00 EAR BAL 1962 1961 1960 1959 1958 1957 1956 1955 1954 1953 1952 1951 1950	974874. 953204. 868234. 795856. 755839. 712185. 669178. 635728. 595976. 562183. 533315. 507412. 490559.
R1 SIMUL YEAR 2013 2012 2011 2010 2009 2008 2007 2006 2005 2004 2003 2002 2001 2000	36 ATED BALANCES 21097383. 20634740. 19163330. 17568122. 17140893. 16914204. 16303973. 15528262. 14614645. 13674007. 12987068. 12039335. 10929344. 10339147.	.2 YRS. ES YEAR 1996 1995 1994 1993 1992 1991 1990 1989 1988 1987 1986 1985 1984 1983	0.5837E BALANCES 7308683. 6710344. 6006251. 5738228. 5470103. 5185484. 4790534. 4432289. 429111. 4160225. 4007386. 3897057. 3746548.	YEAR 1979 1978 1977 1976 1975 1974 1973 1972 1971 1970 1968 1967	17 BALANCES YE 2897461. 2732563. 2536559. 2361446. 2188476. 2101899. 1973705. 1804960. 1720809. 1538534. 1426290. 1328182. 1147011. 1108588.	100.00 EAR BAL 1962 1961 1960 1959 1958 1957 1956 1955 1954 1953 1952 1951 1950 1949	974874. 953204. 868234. 795856. 755839. 712185. 669178. 635728. 595976. 562183. 533315. 507412. 490559. 475212.
R1 SIMUL YEAR 2013 2012 2011 2010 2009 2008 2007 2006 2005 2004 2003 2002 2001 2000 1999	36 ATED BALANCES 21097383. 20634740. 19163330. 17568122. 17140893. 16914204. 16303973. 15528262. 14614645. 13674007. 12987068. 12039335. 10929344. 10339147. 9637339.	.2 YRS. ES YEAR 1996 1995 1994 1993 1992 1991 1990 1989 1988 1987 1986 1985 1984 1983	0.5837E BALANCES 7308683. 6710344. 6006251. 5738228. 5470103. 5185484. 4790534. 4432289. 4291111. 4160225. 4007386. 3897057. 3746548. 3614656. 3525548.	YEAR 1979 1978 1977 1976 1975 1974 1973 1972 1971 1969 1968 1967	17 BALANCES YE 2897461. 2732563. 2536559. 2361446. 2188476. 2101899. 1973705. 1804960. 1720809. 1538534. 1426290. 1328182. 1147011. 1108588. 1040528.	100.00 EAR BAL 1962 1961 1960 1959 1958 1957 1956 1955 1954 1953 1952 1951 1950 1949 1948	974874. 953204. 868234. 795856. 755839. 712185. 669178. 635728. 595976. 562183. 533315. 507412. 490559. 475212. 192938.
R1 SIMUL YEAR 2013 2012 2011 2010 2009 2008 2007 2006 2005 2004 2003 2002 2001 2000	36 ATED BALANCES 21097383. 20634740. 19163330. 17568122. 17140893. 16914204. 16303973. 15528262. 14614645. 13674007. 12987068. 12039335. 10929344. 10339147.	.2 YRS. ES YEAR 1996 1995 1994 1993 1992 1991 1990 1989 1988 1987 1986 1985 1984 1983	0.5837E BALANCES 7308683. 6710344. 6006251. 5738228. 5470103. 5185484. 4790534. 4432289. 429111. 4160225. 4007386. 3897057. 3746548.	YEAR 1979 1978 1977 1976 1975 1974 1973 1972 1971 1970 1968 1967	17 BALANCES YE 2897461. 2732563. 2536559. 2361446. 2188476. 2101899. 1973705. 1804960. 1720809. 1538534. 1426290. 1328182. 1147011. 1108588.	100.00 EAR BAL 1962 1961 1960 1959 1958 1957 1956 1955 1954 1953 1952 1951 1950 1949	974874. 953204. 868234. 795856. 755839. 712185. 669178. 635728. 595976. 562183. 533315. 507412. 490559. 475212.

DISP	MEA	N	SSD		IV	REI	
R2	32	.1 YRS.	0.6739E	+12	18	100.00	
SIMUL	ATED BALANC	-					
YEAR	BALANCES	YEAR		YEAR	BALANCES		LANCES
2013	21109121.	1996	7260751.	1979	2920912		1004265.
2012	20647562.	1995	6664887.		2758192		980854.
2011	19175777.	1994	5964721.	1977	2564125		894036.
2010	17581360.	1993	5701486.		2390755		, 819840.
2009	17154160.	1992	5438169.		2219321		777978.
2008	16924110.	1991	5158464.		2133923	3. 1957	732418.
2007	16307769.	1990	4768833.		2006497		687483.
2006	15524684.	1989	4416488.		1838317		652085.
2005	14603404.	1988	4281264.		1754485		610386.
2004	13655487.	1987	4155915.	1970	1572353		574669.
2003	12961482.	1986	4008205.		1460179		543894.
2002	12007183.	1985	3902544.		1361941		516107.
2001	10892255.	1984	3756221.		1180626		497386.
2000	10298238.	1983	3628068.		1141968		480182.
1999	9593104.	1982	3542117.		1073382		196627.
1998	9143123.	1981	3414822.		1059083		143043.
1997	8136235.	1980	3247728.	1963	1025317	1946	141795.
מפדת	MEA	NT.	ggn		T17	DFT	
DISP	MEAI		SSD 0 7880F	u.10	IV 20	REI	
R3	29	.6 YRS.	SSD 0.7880E	+12	I V 20	REI 100.00	
R3 SIMUL	29 ATED BALANCI	.6 YRS. ES	0.7880E		20	100.00	I.ANCES
R3 SIMUL YEAR	29 ATED BALANCI BALANCES	.6 YRS. ES YEAR	0.7880E	YEAR	20 BALANCES	100.00 YEAR BA	LANCES 1030124
R3 SIMUL YEAR 2013	29 ATED BALANCE BALANCES 21077334.	.6 YRS. ES YEAR 1996	0.7880E BALANCES 7227494.	YEAR 1979	20 BALANCES 2912334	100.00 YEAR BA	1030124.
R3 SIMUL YEAR 2013 2012	29 ATED BALANCI BALANCES 21077334. 20611003.	.6 YRS. ES YEAR 1996 1995	0.7880E BALANCES 7227494. 6631099.	YEAR 1979 1978	20 BALANCES 2912334 2755101	100.00 YEAR BA . 1962 . 1961	1030124. 1004955.
R3 SIMUL YEAR 2013 2012 2011	29 ATED BALANCI BALANCES 21077334. 20611003. 19135397.	.6 YRS. ES YEAR 1996 1995 1994	0.7880E BALANCES 7227494. 6631099. 5930385.	YEAR 1979 1978 1977	20 BALANCES 2912334 2755101 2566390	100.00 YEAR BA 1962 1961 1960	1030124. 1004955. 916275.
R3 SIMUL YEAR 2013 2012 2011 2010	29 ATED BALANCE BALANCES 21077334. 20611003. 19135397. 17539670.	.6 YRS. ES YEAR 1996 1995 1994 1993	0.7880E BALANCES 7227494. 6631099. 5930385. 5666445.	YEAR 1979 1978 1977 1976	20 BALANCES 2912334 2755101 2566390 2398129	100.00 YEAR BA . 1962 . 1961 0. 1960 0. 1959	1030124. 1004955. 916275. 840215.
R3 SIMUL YEAR 2013 2012 2011 2010 2009	29 ATED BALANCE BALANCES 21077334. 20611003. 19135397. 17539670. 17112409.	.6 YRS. ES YEAR 1996 1995 1994 1993	0.7880E BALANCES 7227494. 6631099. 5930385. 5666445. 5401993.	YEAR 1979 1978 1977 1976 1975	20 BALANCES 2912334 2755101 2566390 2398129 2231430	100.00 YEAR BA 1962 1961 1960 1959 1958	1030124. 1004955. 916275. 840215. 796479.
R3 SIMUL YEAR 2013 2012 2011 2010 2009 2008	29 ATED BALANCES BALANCES 21077334. 20611003. 19135397. 17539670. 17112409. 16882000.	.6 YRS. ES YEAR 1996 1995 1994 1993 1992	0.7880E BALANCES 7227494. 6631099. 5930385. 5666445. 5401993. 5121046.	YEAR 1979 1978 1977 1976 1975 1974	20 BALANCES 2912334 2755101 2566390 2398129 2231430 2150231	100.00 YEAR BA 1. 1962 1. 1961 1. 1960 1. 1959 1. 1958 1. 1957	1030124. 1004955. 916275. 840215. 796479. 749031.
R3 SIMUL YEAR 2013 2012 2011 2010 2009 2008 2007	29 ATED BALANCES BALANCES 21077334. 20611003. 19135397. 17539670. 17112409. 16882000. 16265299.	.6 YRS. YEAR 1996 1995 1994 1993 1992 1991 1990	0.7880E BALANCES 7227494. 6631099. 5930385. 5666445. 5401993. 5121046. 4730438.	YEAR 1979 1978 1977 1976 1975 1974 1973	20 BALANCES 2912334 2755101 2566390 2398129 2231430	100.00 YEAR BA 1962 1961 1960 1959 1958 1957	1030124. 1004955. 916275. 840215. 796479.
R3 SIMUL YEAR 2013 2012 2011 2010 2009 2008 2007 2006	29 ATED BALANCE BALANCES 21077334. 20611003. 19135397. 17539670. 17112409. 16882000. 16265299. 15482371.	.6 YRS. YEAR 1996 1995 1994 1993 1992 1991 1990 1989	0.7880E BALANCES 7227494. 6631099. 5930385. 5666445. 5401993. 5121046. 4730438. 4377710.	YEAR 1979 1978 1977 1976 1975 1974 1973 1972	20 BALANCES 2912334 2755101 2566390 2398129 2231430 2150231 2026367	100.00 YEAR BA 1962 1961 1960 1959 1958 1957 1956	1030124. 1004955. 916275. 840215. 796479. 749031. 702232.
R3 SIMUL YEAR 2013 2012 2011 2010 2009 2008 2007 2006 2005	29 ATED BALANCE BALANCES 21077334. 20611003. 19135397. 17539670. 17112409. 16882000. 16265299. 15482371. 14561965.	.6 YRS. YEAR 1996 1995 1994 1993 1992 1991 1990 1989 1988	0.7880E BALANCES 7227494. 6631099. 5930385. 5666445. 5401993. 5121046. 4730438. 4377710. 4242664.	YEAR 1979 1978 1977 1976 1975 1974 1973 1972	20 BALANCES 2912334 2755101 2566390 2398129 2231430 2150231 2026367 1861201 1779795	100.00 YEAR BA . 1962 . 1961 . 1960 . 1959 . 1958 . 1957 . 1956 . 1955	1030124. 1004955. 916275. 840215. 796479. 749031. 702232. 665014. 621551.
R3 SIMUL YEAR 2013 2012 2011 2010 2009 2008 2007 2006 2005 2004	29 ATED BALANCES 21077334. 20611003. 19135397. 17539670. 17112409. 16882000. 16265299. 15482371. 14561965. 13615573.	.6 YRS. YEAR 1996 1995 1994 1993 1992 1991 1990 1989 1988 1987	0.7880E BALANCES 7227494. 6631099. 5930385. 5666445. 5401993. 5121046. 4730438. 4377710. 4242664. 4117976.	YEAR 1979 1978 1977 1976 1975 1974 1973 1972 1971	20 BALANCES 2912334 2755101 2566390 2398129 2231430 2150231 2026367 1861201 1779795 1599520	100.00 YEAR BA 1962 1961 1960 1959 1958 1957 1956 1955 1954	1030124. 1004955. 916275. 840215. 796479. 749031. 702232. 665014. 621551. 584154.
R3 SIMUL YEAR 2013 2012 2011 2010 2009 2008 2007 2006 2005 2004 2003	29 ATED BALANCE BALANCES 21077334. 20611003. 19135397. 17539670. 17112409. 16882000. 16265299. 15482371. 14561965.	.6 YRS. YEAR 1996 1995 1994 1993 1992 1991 1990 1989 1988	0.7880E BALANCES 7227494. 6631099. 5930385. 5666445. 5401993. 5121046. 4730438. 4377710. 4242664.	YEAR 1979 1978 1977 1976 1975 1974 1973 1972 1971 1970 1969	20 BALANCES 2912334 2755101 2566390 2398129 2231430 2150231 2026367 1861201 1779795	100.00 YEAR BA 1962 1961 1960 1959 1958 1957 1956 1955 1954 1953	1030124. 1004955. 916275. 840215. 796479. 749031. 702232. 665014. 621551.
R3 SIMUL YEAR 2013 2012 2011 2010 2009 2008 2007 2006 2005 2004	29 ATED BALANCES 21077334. 20611003. 19135397. 17539670. 17112409. 16882000. 16265299. 15482371. 14561965. 13615573. 12923239.	.6 YRS. YEAR 1996 1995 1994 1993 1992 1991 1990 1989 1988 1987 1986	0.7880E BALANCES 7227494. 6631099. 5930385. 5666445. 5401993. 5121046. 4730438. 4377710. 4242664. 4117976. 3971652.	YEAR 1979 1978 1977 1976 1975 1974 1973 1972 1971 1970 1969 1968	20 BALANCES 2912334 2755101 2566390 2398129 2231430 2150231 2026367 1861201 1779795 1599520 1488723	100.00 YEAR BA 1. 1962 1. 1961 1. 1960 1. 1959 1. 1957 1. 1956 1. 1955 1. 1954 1. 1953 1. 1952 1. 1951	1030124. 1004955. 916275. 840215. 796479. 749031. 702232. 665014. 621551. 584154. 551786.
R3 SIMUL YEAR 2013 2012 2011 2010 2009 2008 2007 2006 2005 2004 2003 2002 2001	29 ATED BALANCES 21077334. 20611003. 19135397. 17539670. 17112409. 16882000. 16265299. 15482371. 14561965. 13615573. 12923239. 11970593.	16 YRS. YEAR 1996 1995 1994 1993 1992 1991 1990 1989 1988 1987 1986 1985 1984	0.7880E BALANCES 7227494. 6631099. 5930385. 5666445. 5401993. 5121046. 4730438. 4377710. 4242664. 4117976. 3971652. 3868158. 3724774.	YEAR 1979 1978 1977 1976 1975 1974 1973 1972 1971 1970 1969 1968 1967	20 BALANCES 2912334 2755101 2566390 2398129 2231430 2150231 2026367 1861201 1779795 1599520 1488723 1391327	100.00 YEAR BA 1. 1962 1. 1961 1. 1960 1. 1959 1. 1957 1. 1956 1. 1955 1. 1954 1. 1953 1. 1952 1. 1950	1030124. 1004955. 916275. 840215. 796479. 749031. 702232. 665014. 621551. 584154. 551786. 522493.
R3 SIMUL YEAR 2013 2012 2011 2010 2009 2008 2007 2006 2005 2004 2003 2002	29 ATED BALANCES 21077334. 20611003. 19135397. 17539670. 17112409. 16882000. 16265299. 15482371. 14561965. 13615573. 12923239. 11970593.	16 YRS. YEAR 1996 1995 1994 1993 1992 1991 1990 1989 1988 1987 1986	0.7880E BALANCES 7227494. 6631099. 5930385. 5666445. 5401993. 5121046. 4730438. 4377710. 4242664. 4117976. 3971652. 3868158.	YEAR 1979 1978 1977 1976 1975 1974 1973 1972 1971 1970 1968 1967 1966	20 BALANCES 2912334 2755101 2566390 2398129 2231430 2150231 2026367 1861201 1779795 1599520 1488723 1391327	100.00 YEAR BA . 1962 . 1961 . 1960 . 1959 . 1958 . 1957 . 1956 . 1955 . 1954 . 1953 3. 1952 . 1951 . 1950 . 1949	1030124. 1004955. 916275. 840215. 796479. 749031. 702232. 665014. 621551. 584154. 551786. 522493. 502356.
R3 SIMUL YEAR 2013 2012 2011 2010 2009 2008 2007 2006 2005 2004 2003 2002 2001 2000	29 ATED BALANCES 21077334. 20611003. 19135397. 17539670. 17112409. 16882000. 16265299. 15482371. 14561965. 13615573. 12923239. 11970593. 10857614. 10265277.	1996 1995 1994 1993 1992 1991 1990 1989 1988 1987 1986 1985 1984 1983	0.7880E BALANCES 7227494. 6631099. 5930385. 5666445. 5401993. 5121046. 4730438. 4377710. 4242664. 4117976. 3971652. 3868158. 3724774. 3600335.	YEAR 1979 1978 1977 1976 1975 1974 1972 1971 1970 1969 1968 1967	20 BALANCES 2912334 2755101 2566390 2398129 2231430 2150231 2026367 1861201 1779795 1599520 1488723 1391327 1210451 1171835	100.00 YEAR BA . 1962 . 1961 . 1960 . 1959 . 1958 . 1957 . 1956 . 1955 . 1954 . 1953 3. 1952 . 1951 . 1950 . 1949	1030124. 1004955. 916275. 840215. 796479. 749031. 702232. 665014. 621551. 584154. 551786. 522493. 502356. 483820.
R3 SIMUL YEAR 2013 2012 2011 2010 2009 2008 2007 2006 2005 2004 2003 2002 2001 2000 1999	29 ATED BALANCES 21077334. 20611003. 19135397. 17539670. 17112409. 16882000. 16265299. 15482371. 14561965. 13615573. 12923239. 11970593. 10857614. 10265277. 9561015.	YEAR 1996 1995 1994 1993 1992 1991 1990 1989 1988 1987 1986 1985 1984 1983 1982	0.7880E BALANCES 7227494. 6631099. 5930385. 5666445. 5401993. 5121046. 4730438. 4377710. 4242664. 4117976. 3971652. 3868158. 3724774. 3600335. 3518636.	YEAR 1979 1978 1977 1976 1975 1974 1972 1971 1970 1969 1968 1967 1966 1965	20 BALANCES 2912334 2755101 2566390 2398129 2231430 2150231 2026367 1861201 1779795 1599520 1488723 1391327 1210451 1171835 1102823	100.00 YEAR BA . 1962 . 1961 . 1960 . 1959 . 1958 . 1957 . 1956 . 1955 . 1954 . 1953 . 1952 . 1951 . 1950 . 1949 . 1948 . 1947	1030124. 1004955. 916275. 840215. 796479. 749031. 702232. 665014. 621551. 584154. 551786. 522493. 502356. 483820. 199338.

DISP	MEA:	N	SSD		IV	REI	
R4	28	.6 YRS.	0.7671E	+12	19	100.00)
SIMUL	ATED BALANC	ES					
YEAR	BALANCES	YEAR	BALANCES	YEAR	BALANCES	YEAR BA	ALANCES
2013	21139047.	1996	7252277.	1979	2898367	. 1962	1049420.
2012	20650544.	1995	6656573.	1978	2747131	. 1961	1022302.
2011	19156007.	1994	5954643.	1977	2564527	. 1960	931672.
2010	17545318.	1993	5687942.	1976	2401816	. 1959	853722.
2009	17106908.	1992	5419622.	1975	2239731	. 1958	808172.
2008	16868615.	1991	5134074.	1974	2162208	. 1957	759021.
2007	16246879.	1990	4738442.	1973	2041442	. 1956	710649.
2006	15461412.	1989	4380458.	1972	1879209		672001.
2005	14540658.	1988	4240004.	1971	1800621.	. 1954	627265.
2004	13596040.	1987	4109923.	1970	1622840	. 1953	588748.
2003	12907464.	1986	3958418.	1969	1513904	. 1952	555410.
2002	11960297.	1985	3850298.	1968	1417520	. 1951	525291.
2001	10854145.	1984	3703305.	1967	1236792	. 1950	504457.
2000	10269239.	1983	3576668.	1966	1197537.	1949	485342.
1999	9572182.	1982	3494555.	1965	1127313.	1948	200445.
1998	9128284.	1981	3373455.	1964	1110614	. 1947	146077.
1997	8125428.	1980	3214796.	1963	1073872	. 1946	144175.
DISP			SSD		IV	REI	
R5	28	.1 YRS.	SSD 0.7533E	+12	IV 19	REI 100.00)
R5 SIMUL	28 ATED BALANC	.1 YRS. ES	0.7533E		19	100.00	•
R5 SIMUL YEAR	28 ATED BALANC BALANCES	.1 YRS. ES YEAR	0.7533E BALANCES	YEAR	19 BALANCES	100.00 EAR B	ALANCES
R5 SIMUL YEAR 2013	28 ATED BALANC BALANCES 21250717.	.1 YRS. ES YEAR 1996	0.7533E BALANCES 7309405.	YEAR 1979	19 BALANCES 3 2879646	100.00 (EAR BA	ALANCES 1064942.
R5 SIMUL YEAR 2013 2012	28 ATED BALANC BALANCES 21250717. 20721554.	.1 YRS. ES YEAR 1996 1995	0.7533E BALANCES 7309405. 6715334.	YEAR 1979 1978	19 BALANCES 19 2879646. 2735461.	100.00 YEAR BA 1962 1961	ALANCES 1064942. 1035147.
R5 SIMUL YEAR 2013 2012 2011	28 ATED BALANC BALANCES 21250717. 20721554. 19193125.	.1 YRS. ES YEAR 1996 1995 1994	0.7533E BALANCES 7309405. 6715334. 6011312.	YEAR 1979 1978 1977	19 BALANCES 2879646. 2735461. 2560938	100.00 (EAR BA . 1962 . 1961 . 1960	ALANCES 1064942. 1035147. 942099.
R5 SIMUL YEAR 2013 2012 2011 2010	28 ATED BALANCE BALANCES 21250717. 20721554. 19193125. 17557064.	.1 YRS. ES YEAR 1996 1995 1994 1993	0.7533E BALANCES 7309405. 6715334. 6011312. 5739648.	YEAR 1979 1978 1977 1976	19 BALANCES 2879646. 2735461. 2560938. 2406098.	100.00 (EAR BA 1962 1961 1960	ALANCES 1064942. 1035147. 942099. 862042.
R5 SIMUL YEAR 2013 2012 2011 2010 2009	28 ATED BALANCE BALANCES 21250717. 20721554. 19193125. 17557064. 17101936.	.1 YRS. ES YEAR 1996 1995 1994 1993 1992	0.7533E BALANCES 7309405. 6715334. 6011312. 5739648. 5464645.	YEAR 1979 1978 1977 1976 19 7 5	19 BALANCES 2879646 2735461 2560938 2406098 2250812	100.00 (EAR BA 1962 1961 1960 1959	ALANCES 1064942. 1035147. 942099. 862042. 814697.
R5 SIMUL YEAR 2013 2012 2011 2010 2009 2008	28 ATED BALANCE BALANCES 21250717. 20721554. 19193125. 17557064. 17101936. 16854570.	.1 YRS. ES YEAR 1996 1995 1994 1993 1992 1991	0.7533E BALANCES 7309405. 6715334. 6011312. 5739648. 5464645. 5171825.	YEAR 1979 1978 1977 1976 1975 1974	19 BALANCES 2879646. 2735461. 2560938. 2406098. 2250812. 2178634.	100.00 ZEAR BA 1962 1961 1960 1959 1958 1957	ALANCES 1064942. 1035147. 942099. 862042. 814697. 764042.
R5 SIMUL YEAR 2013 2012 2011 2010 2009 2008 2007	28 ATED BALANCE BALANCES 21250717. 20721554. 19193125. 17557064. 17101936. 16854570. 16229551.	.1 YRS. ES YEAR 1996 1995 1994 1993 1992 1991	0.7533E BALANCES 7309405. 6715334. 6011312. 5739648. 5464645. 5171825. 4769201.	YEAR 1979 1978 1977 1976 1975 1974	19 BALANCES 2879646. 2735461. 2560938. 2406098. 2250812. 2178634. 2061972.	100.00 ZEAR BA 1962 1961 1960 1959 1958 1957 1956	ALANCES 1064942. 1035147. 942099. 862042. 814697. 764042. 714439.
R5 SIMUL YEAR 2013 2012 2011 2010 2009 2008 2007 2006	28 ATED BALANCES 21250717. 20721554. 19193125. 17557064. 17101936. 16854570. 16229551. 15444882.	.1 YRS. ES YEAR 1996 1995 1994 1993 1992 1991 1990 1989	0.7533E BALANCES 7309405. 6715334. 6011312. 5739648. 5464645. 5171825. 4769201. 4404786.	YEAR 1979 1978 1977 1976 1975 1974 1973	19 BALANCES 2879646. 2735461. 2560938. 2406098. 2250812. 2178634. 2061972. 1902561.	100.00 ZEAR BA 1962 1961 1960 1959 1958 1957 1956 1955	ALANCES 1064942. 1035147. 942099. 862042. 814697. 764042. 714439. 674802.
R5 SIMUL YEAR 2013 2012 2011 2010 2009 2008 2007 2006 2005	28 ATED BALANCES 21250717. 20721554. 19193125. 17557064. 17101936. 16854570. 16229551. 15444882. 14527435.	.1 YRS. ES YEAR 1996 1995 1994 1993 1992 1991 1990 1989 1988	0.7533E BALANCES 7309405. 6715334. 6011312. 5739648. 5464645. 5171825. 4769201. 4404786. 4258385.	YEAR 1979 1978 1977 1976 1975 1974 1973 1972	19 BALANCES 2879646 2735461 2560938 2406098 2250812 2178634 2061972 1902561 1825880	100.00 ZEAR BA 1962 1960 1959 1958 1957 1956 1955 1954	1064942. 1035147. 942099. 862042. 814697. 764042. 714439. 674802. 629294.
R5 SIMUL YEAR 2013 2012 2011 2010 2009 2008 2007 2006 2005 2004	28 ATED BALANCES 21250717. 20721554. 19193125. 17557064. 17101936. 16854570. 16229551. 15444882. 14527435. 13587671.	.1 YRS. ES YEAR 1996 1995 1994 1993 1992 1991 1990 1989 1988 1987	0.7533E BALANCES 7309405. 6715334. 6011312. 5739648. 5464645. 5171825. 4769201. 4404786. 4258385. 4122394.	YEAR 1979 1978 1977 1976 1975 1974 1973 1972 1971	19 BALANCES 2879646 2735461 2560938 2406098 2250812 2178634 2061972 1902561 1825880 1649252	100.00 (EAR BA 1962 1961 1960 1959 1958 1957 1956 1955 1954 1953	ALANCES 1064942. 1035147. 942099. 862042. 814697. 764042. 714439. 674802. 629294. 590188.
R5 SIMUL YEAR 2013 2012 2011 2010 2009 2008 2007 2006 2005 2004 2003	28 ATED BALANCES 21250717. 20721554. 19193125. 17557064. 17101936. 16854570. 16229551. 15444882. 14527435. 13587671. 12905131.	.1 YRS. ES YEAR 1996 1995 1994 1993 1992 1991 1990 1989 1988 1987 1986	0.7533E BALANCES 7309405. 6715334. 6011312. 5739648. 5464645. 5171825. 4769201. 4404786. 4258385. 4122394. 3964560.	YEAR 1979 1978 1977 1976 1975 1974 1973 1972 1971 1970	19 BALANCES 2879646 2735461 2560938 2406098 2250812 2178634 2061972 1902561 1825880 1649252 1540939	100.00 (EAR BA) 1962 1961 1960 1958 1958 1957 1956 1955 1954 1953	1064942. 1035147. 942099. 862042. 814697. 764042. 714439. 674802. 629294. 590188. 556413.
R5 SIMUL YEAR 2013 2012 2011 2010 2009 2008 2007 2006 2005 2004 2003 2002	28 ATED BALANCES 21250717. 20721554. 19193125. 17557064. 17101936. 16854570. 16229551. 15444882. 14527435. 13587671. 12905131. 11965109.	.1 YRS. ES YEAR 1996 1995 1994 1993 1992 1991 1990 1989 1988 1987 1986 1985	0.7533E BALANCES 7309405. 6715334. 6011312. 5739648. 5464645. 5171825. 4769201. 4404786. 4258385. 4122394. 3964560. 3849607.	YEAR 1979 1978 1977 1976 1975 1974 1973 1972 1971 1970 1969	19 BALANCES 2879646 2735461 2560938 2406098 2250812 2178634 2061972 1902561 1825880 1649252 1540939 1444630	100.00 (EAR BA) 1962 1961 1960 1959 1958 1957 1956 1955 1954 1953 1952	ALANCES 1064942. 1035147. 942099. 862042. 814697. 764042. 714439. 674802. 629294. 590188. 556413. 525976.
R5 SIMUL YEAR 2013 2012 2011 2010 2009 2008 2007 2006 2005 2004 2003 2002 2001	28 ATED BALANCES 21250717. 20721554. 19193125. 17557064. 17101936. 16854570. 16229551. 15444882. 14527435. 13587671. 12905131. 11965109. 10867388.	.1 YRS. ES YEAR 1996 1995 1994 1993 1992 1991 1990 1989 1988 1987 1986 1985 1984	0.7533E BALANCES 7309405. 6715334. 6011312. 5739648. 5464645. 5171825. 4769201. 4404786. 4258385. 4122394. 3964560. 3849607. 3695432.	YEAR 1979 1978 1977 1976 1975 1974 1972 1971 1970 1969 1968	19 BALANCES 2879646 2735461 2560938 2406098 2250812 2178634 2061972 1902561 1825880 1649252 1540939 1444630 1263387	100.00 (EAR BA) 1962 1961 1960 1959 1958 1957 1956 1955 1954 1953 1952 1951	ALANCES 1064942. 1035147. 942099. 862042. 814697. 764042. 714439. 674802. 629294. 590188. 556413. 525976. 504915.
R5 SIMUL YEAR 2013 2012 2011 2010 2009 2008 2007 2006 2005 2004 2003 2002 2001 2000	28 ATED BALANCE BALANCES 21250717. 20721554. 19193125. 17557064. 17101936. 16854570. 16229551. 15444882. 14527435. 13587671. 12905131. 11965109. 10867388. 10292266.	.1 YRS. ES YEAR 1996 1995 1994 1993 1992 1991 1990 1989 1988 1987 1986 1985 1984	0.7533E BALANCES 7309405. 6715334. 6011312. 5739648. 5464645. 5171825. 4769201. 4404786. 4258385. 4122394. 3964560. 3849607. 3695432. 3561555.	YEAR 1979 1978 1977 1976 1975 1974 1972 1971 1970 1969 1968 1967	19 BALANCES 2879646 2735461 2560938 2406098 2250812 2178634 2061972 1902561 1825880 1649252 1540939 1444630 1263387 1222937	100.00 (EAR BA . 1962 . 1961 . 1960 . 1958 . 1957 . 1956 . 1955 . 1954 . 1953 . 1952 . 1951 . 1950 . 1949	ALANCES 1064942. 1035147. 942099. 862042. 814697. 764042. 714439. 674802. 629294. 590188. 556413. 525976. 504915. 485641.
R5 SIMUL YEAR 2013 2012 2011 2010 2009 2008 2007 2006 2005 2004 2003 2002 2001 2000 1999	28 ATED BALANCE BALANCES 21250717. 20721554. 19193125. 17557064. 17101936. 16854570. 16229551. 15444882. 14527435. 13587671. 12905131. 11965109. 10867388. 10292266. 9605641.	.1 YRS. ES YEAR 1996 1995 1994 1993 1992 1991 1990 1989 1988 1987 1986 1985 1984 1983	0.7533E BALANCES 7309405. 6715334. 6011312. 5739648. 5464645. 5171825. 4769201. 4404786. 4258385. 4122394. 3964560. 3849607. 3695432. 3561555. 3473338.	YEAR 1979 1978 1977 1976 1975 1974 1972 1971 1970 1969 1968 1966 1965	19 BALANCES 2879646 2735461 2560938 2406098 2250812 2178634 2061972 1902561 1825880 1649252 1540939 1444630 1263387 1222937	100.00 (EAR BA . 1962 . 1961 . 1960 . 1959 . 1958 . 1957 . 1956 . 1954 . 1953 . 1952 . 1951 . 1950 . 1949	ALANCES 1064942. 1035147. 942099. 862042. 814697. 764042. 714439. 674802. 629294. 590188. 556413. 525976. 504915. 485641. 200638.
R5 SIMUL YEAR 2013 2012 2011 2010 2009 2008 2007 2006 2005 2004 2003 2002 2001 2000	28 ATED BALANCE BALANCES 21250717. 20721554. 19193125. 17557064. 17101936. 16854570. 16229551. 15444882. 14527435. 13587671. 12905131. 11965109. 10867388. 10292266.	.1 YRS. ES YEAR 1996 1995 1994 1993 1992 1991 1990 1989 1988 1987 1986 1985 1984	0.7533E BALANCES 7309405. 6715334. 6011312. 5739648. 5464645. 5171825. 4769201. 4404786. 4258385. 4122394. 3964560. 3849607. 3695432. 3561555.	YEAR 1979 1978 1977 1976 1975 1974 1972 1971 1970 1969 1968 1967	19 BALANCES 2879646 2735461 2560938 2406098 2250812 2178634 2061972 1902561 1825880 1649252 1540939 1444630 1263387 1222937	100.00 (EAR BA . 1962 . 1961 . 1960 . 1959 . 1958 . 1957 . 1956 . 1954 . 1953 . 1952 . 1951 . 1950 . 1949 . 1948 . 1947	ALANCES 1064942. 1035147. 942099. 862042. 814697. 764042. 714439. 674802. 629294. 590188. 556413. 525976. 504915. 485641.

DISP	MEA	N	SSD		IV	REI	
01	43	.7 YRS.	0.5107E	C+12	16	82.1	87
SIMUL	ATED BALANC	ES					
YEAR	BALANCES	YEAR	BALANCES	YEAR	BALANCES	YEAR I	BALANCES
2013	21077441.	1996	7301718.	1979	2852097		948612.
2012	20613573.	1995	6700066.	1978	2687975	. 1961	928691.
2011	19141756.	1994	5991700.	1977	2492835	. 1960	845498.
2010	17544136.	1993	5719012.	1976	2318600	. 1959	774785.
2009	17114411.	1992	5446701.	1975	2146526	. 1958	736403.
2008	16887988.	1991	5158273.	1974	2061005	. 1957	694397.
2007	16280315.	1990	4759539.	1973	1934092	. 1956	653032.
2006	15508127.	1989	4397284.	1972	1766628	. 1955	621228.
2005	14598162.	1988	4252335.	1971	1683807	. 1954	583125.
2004	13660747.	1987	4118375.	1970	1502843	. 1953	550971.
2003	12976907.	1986	3963099.	1969	1391778	. 1952	523743.
2002	12031982.	1985	3850979.	1968	1294857	. 1951	499491.
2001	10923379.	1984	3699297.	1967	1114692	. 1950	484322.
2000	10333703.	1983	3566766.	1966	1077177	. 1949	470709.
1999	9632296.	1982	3477652.	1965	1010145	. 1948	189628.
1998	9185662.	1981	3348393.	1964	997852	. 1947	137173.
1997	8180113.	1980	3180152.	1963	966641	. 1946	136885.
DISP			SSD		IV	REI	
02		.3 YRS.	0.5032E	+12	16	78.1	1.4
	ATED BALANC						
YEAR	BALANCES	YEAR		YEAR			BALANCES
YEAR 2013	BALANCES 21107596.	YEAR 1996	7307093.	1979	2853575	. 1962	948989.
YEAR 2013 2012	BALANCES 21107596. 20640865.	YEAR 1996 1995	7307093. 6704982.	1979 1978	2853575 2689342	. 1962 . 1961	948989. 929033.
YEAR 2013 2012 2011	BALANCES 21107596. 20640865. 19166432.	YEAR 1996 1995 1994	7307093. 6704982. 5996217.	1979 1978 1977	2853575 2689342 2494100	. 1962 . 1961 . 1960	948989. 929033. 845806.
YEAR 2013 2012 2011 2010	BALANCES 21107596. 20640865. 19166432. 17566461.	YEAR 1996 1995 1994 1993	7307093. 6704982. 5996217. 5723177.	1979 1978 1977 1976	2853575 2689342 2494100 2319771	. 1962 . 1961 . 1960 . 1959	948989. 929033. 845806. 775064.
YEAR 2013 2012 2011 2010 2009	BALANCES 21107596. 20640865. 19166432. 17566461. 17134609.	YEAR 1996 1995 1994 1993 1992	7307093. 6704982. 5996217. 5723177. 5450548.	1979 1978 1977 1976 1975	2853575 2689342 2494100 2319771 2147609	. 1962 . 1961 . 1960 . 1959 . 1958	948989. 929033. 845806. 775064. 736654.
YEAR 2013 2012 2011 2010 2009 2008	BALANCES 21107596. 20640865. 19166432. 17566461. 17134609. 16906233.	YEAR 1996 1995 1994 1993 1992 1991	7307093. 6704982. 5996217. 5723177. 5450548. 5161829.	1979 1978 1977 1976 1975 1974	2853575 2689342 2494100 2319771 2147609 2062006	1962 1961 1960 1959 1958	948989. 929033. 845806. 775064. 736654. 694621.
YEAR 2013 2012 2011 2010 2009 2008 2007	BALANCES 21107596. 20640865. 19166432. 17566461. 17134609. 16906233. 16296768.	YEAR 1996 1995 1994 1993 1992 1991 1990	7307093. 6704982. 5996217. 5723177. 5450548. 5161829. 4762836.	1979 1978 1977 1976 1975 1974 1973	2853575 2689342 2494100 2319771 2147609 2062006 1935015	1962 1961 1960 1959 1958 1957	948989. 929033. 845806. 775064. 736654. 694621. 653232.
YEAR 2013 2012 2011 2010 2009 2008 2007 2006	BALANCES 21107596. 20640865. 19166432. 17566461. 17134609. 16906233. 16296768. 15522950.	YEAR 1996 1995 1994 1993 1992 1991 1990 1989	7307093. 6704982. 5996217. 5723177. 5450548. 5161829. 4762836. 4400352.	1979 1978 1977 1976 1975 1974 1973 1972	2853575 2689342 2494100 2319771 2147609 2062006 1935015 1767478	1962 1961 1960 1959 1958 1957 1956	948989. 929033. 845806. 775064. 736654. 694621. 653232. 621405.
YEAR 2013 2012 2011 2010 2009 2008 2007 2006 2005	BALANCES 21107596. 20640865. 19166432. 17566461. 17134609. 16906233. 16296768. 15522950. 14611510.	YEAR 1996 1995 1994 1993 1992 1991 1990 1989 1988	7307093. 6704982. 5996217. 5723177. 5450548. 5161829. 4762836. 4400352. 4255197.	1979 1978 1977 1976 1975 1974 1973 1972	2853575 2689342 2494100 2319771 2147609 2062006 1935015 1767478 1684589	1962 1961 1960 1959 1958 1957 1956 1955	948989. 929033. 845806. 775064. 736654. 694621. 653232. 621405. 583280.
YEAR 2013 2012 2011 2010 2009 2008 2007 2006 2005 2004	BALANCES 21107596. 20640865. 19166432. 17566461. 17134609. 16906233. 16296768. 15522950. 14611510. 13672768.	YEAR 1996 1995 1994 1993 1992 1991 1990 1989 1988 1987	7307093. 6704982. 5996217. 5723177. 5450548. 5161829. 4762836. 4400352. 4255197. 4121045.	1979 1978 1977 1976 1975 1974 1973 1972 1971	2853575 2689342 2494100 2319771 2147609 2062006 1935015 1767478 1684589 1503563	1962 1961 1960 1959 1958 1957 1956 1955 1954	948989. 929033. 845806. 775064. 736654. 694621. 653232. 621405. 583280. 551104.
YEAR 2013 2012 2011 2010 2009 2008 2007 2006 2005 2004 2003	BALANCES 21107596. 20640865. 19166432. 17566461. 17134609. 16906233. 16296768. 15522950. 14611510. 13672768. 12987734.	YEAR 1996 1995 1994 1993 1992 1991 1990 1989 1988 1987 1986	7307093. 6704982. 5996217. 5723177. 5450548. 5161829. 4762836. 4400352. 4255197. 4121045. 3965590.	1979 1978 1977 1976 1975 1974 1973 1972 1971 1970	2853575 2689342 2494100 2319771 2147609 2062006 1935015 1767478 1684589 1503563	1962 1961 1960 1959 1958 1957 1956 1955 1954 1953	948989. 929033. 845806. 775064. 736654. 694621. 653232. 621405. 583280. 551104. 523856.
YEAR 2013 2012 2011 2010 2009 2008 2007 2006 2005 2004 2003 2002	BALANCES 21107596. 20640865. 19166432. 17566461. 17134609. 16906233. 16296768. 15522950. 14611510. 13672768. 12987734. 12041734.	YEAR 1996 1995 1994 1993 1992 1991 1990 1989 1988 1987 1986 1985	7307093. 6704982. 5996217. 5723177. 5450548. 5161829. 4762836. 4400352. 4255197. 4121045. 3965590. 3853302.	1979 1978 1977 1976 1975 1974 1973 1972 1971 1970 1969 1968	2853575 2689342 2494100 2319771 2147609 2062006 1935015 1767478 1684589 1503563 1392441 1295467	1962 1961 1960 1959 1958 1957 1956 1955 1954 1953 1952	948989. 929033. 845806. 775064. 736654. 694621. 653232. 621405. 583280. 551104. 523856. 499585.
YEAR 2013 2012 2011 2010 2009 2008 2007 2006 2005 2004 2003 2002 2001	BALANCES 21107596. 20640865. 19166432. 17566461. 17134609. 16906233. 16296768. 15522950. 14611510. 13672768. 12987734. 12041734. 10932180.	YEAR 1996 1995 1994 1993 1992 1991 1990 1989 1988 1987 1986 1985 1984	7307093. 6704982. 5996217. 5723177. 5450548. 5161829. 4762836. 4400352. 4255197. 4121045. 3965590. 3853302. 3701460.	1979 1978 1977 1976 1975 1974 1973 1972 1971 1970 1969 1968 1967	2853575 2689342 2494100 2319771 2147609 2062006 1935015 1767478 1684589 1503563 1392441 1295467	1962 1961 1960 1959 1958 1957 1956 1955 1954 1953 1952 1951	948989. 929033. 845806. 775064. 736654. 694621. 653232. 621405. 583280. 551104. 523856. 499585. 484395.
YEAR 2013 2012 2011 2010 2009 2008 2007 2006 2005 2004 2003 2002 2001 2000	BALANCES 21107596. 20640865. 19166432. 17566461. 17134609. 16906233. 16296768. 15522950. 14611510. 13672768. 12987734. 12041734. 10932180. 10341658.	YEAR 1996 1995 1994 1993 1992 1991 1990 1989 1988 1987 1986 1985 1984 1983	7307093. 6704982. 5996217. 5723177. 5450548. 5161829. 4762836. 4400352. 4255197. 4121045. 3965590. 3853302. 3701460. 3568780.	1979 1978 1977 1976 1975 1974 1973 1972 1971 1970 1969 1968 1967	2853575 2689342 2494100 2319771 2147609 2062006 1935015 1767478 1684589 1503563 1392441 1295467 1115256	1962 1961 1960 1959 1958 1957 1956 1955 1954 1953 1952 1951	948989. 929033. 845806. 775064. 736654. 694621. 653232. 621405. 583280. 551104. 523856. 499585. 484395. 470762.
YEAR 2013 2012 2011 2010 2009 2008 2007 2006 2005 2004 2003 2002 2001 2000 1999	BALANCES 21107596. 20640865. 19166432. 17566461. 17134609. 16906233. 16296768. 15522950. 14611510. 13672768. 12987734. 12041734. 10932180. 10341658. 9639493.	YEAR 1996 1995 1994 1993 1992 1991 1990 1989 1988 1987 1986 1985 1984 1983 1982	7307093. 6704982. 5996217. 5723177. 5450548. 5161829. 4762836. 4400352. 4255197. 4121045. 3965590. 3853302. 3701460. 3568780. 3479523.	1979 1978 1977 1976 1975 1974 1973 1972 1971 1970 1969 1968 1967	2853575 2689342 2494100 2319771 2147609 2062006 1935015 1767478 1684589 1503563 1392441 1295467 1115256 1077701	1962 1961 1960 1959 1958 1957 1956 1955 1954 1953 1952 1951 1950	948989. 929033. 845806. 775064. 736654. 694621. 653232. 621405. 583280. 551104. 523856. 499585. 484395. 470762. 189666.
YEAR 2013 2012 2011 2010 2009 2008 2007 2006 2005 2004 2003 2002 2001 2000	BALANCES 21107596. 20640865. 19166432. 17566461. 17134609. 16906233. 16296768. 15522950. 14611510. 13672768. 12987734. 12041734. 10932180. 10341658.	YEAR 1996 1995 1994 1993 1992 1991 1990 1989 1988 1987 1986 1985 1984 1983	7307093. 6704982. 5996217. 5723177. 5450548. 5161829. 4762836. 4400352. 4255197. 4121045. 3965590. 3853302. 3701460. 3568780.	1979 1978 1977 1976 1975 1974 1973 1972 1971 1969 1968 1967 1966 1965	2853575 2689342 2494100 2319771 2147609 2062006 1935015 1767478 1684589 1503563 1392441 1295467 1115256	1962 1961 1960 1959 1958 1957 1956 1955 1954 1953 1952 1951 1950 1949	948989. 929033. 845806. 775064. 736654. 694621. 653232. 621405. 583280. 551104. 523856. 499585. 484395. 470762.

DISP	MEA	N	SSD		IV	REI	
03	68	.0 YRS.	0.4894E	+12	15	66.55	
SIMUL	ATED BALANC	ES					
YEAR	BALANCES	YEAR	BALANCES	YEAR	BALANCES Y	EAR BAL	ANCES
2013	21112504.	1996	7297939.	1979	2840146.	1962	942905.
2012	20643472.	1995	6695005.	1978	2676378.	1961	923408.
2011	19167082.	1994	5985301.	1977	2481606.	1960	840636.
2010	17564973.	1993	5711320.		2307740.	1959	770321.
2009	17131152.	1992	5437898.	1,975	2136029.	1958	732323.
2008	16901499.	1991	5148521.		2050898.	1957	690700.
2007	16291329.	1990	4748923.	1973	1924401.	1956	649709.
2006	15517113.	1989	4385844.		1757348.		618275.
2005	14605408.	1988	4240184.	1971	1674935.	1954	580533.
2004	13666424.	1987	4105700.	1970	1494369.		548732.
2003	12981214.	1986	3950064.	1969	1383668.	1952	521848.
2002	12035066.	1985	3837742.	1968	1287107.		497936.
2001	10925173.	1984	3686001.	1967	1107263.	1950	483102.
2000	10334227.	1983	3553534.	1966	1070048.	1949	469825.
1999	9631685.	1982	3464615.	1965	1003332.	1948	188975.
1998	9184066.	1981	3335672.	1964	991378.	1947	136628.
1997	8177529.	1980	3167823.	1963	960537.	1946	136432.
DISP			SSD		IV	REI	
04	90	.0 YRS.	SSD 0.4887E	J+12	I V 15	REI 62.10	
04 SIMUL	90 ATED BALANC	.0 YRS. ES	0.4887E		15	62.10	
04 SIMUL YEAR	90 ATED BALANCI BALANCES	.0 YRS. ES YEAR	0.4887E	YEAR	15 BALANCES Y	62.10 EAR BAL	ANCES
04 SIMUL YEAR 2013	90 ATED BALANCES BALANCES 21130367.	.0 YRS. ES YEAR 1996	0.4887E BALANCES 7300862.	YEAR 1979	15 BALANCES Y 2836836.	62.10 EAR BAL 1962	940640.
04 SIMUL YEAR 2013 2012	90 ATED BALANCI BALANCES 21130367. 20659440.	.0 YRS. ES YEAR 1996 1995	0.4887E BALANCES 7300862. 6697266.	YEAR 1979 1978	15 BALANCES Y 2836836. 2673078.	62.10 EAR BAL 1962 1961	940640. 921286.
04 SIMUL YEAR 2013 2012 2011	90 ATED BALANCE BALANCES 21130367. 20659440. 19181374.	.0 YRS. ES YEAR 1996 1995 1994	0.4887E BALANCES 7300862. 6697266. 5986858.	YEAR 1979 1978 1977	15 BALANCES Y 2836836. 2673078. 2478328.	62.10 EAR BAL 1962 1961 1960	940640. 921286. 838662.
04 SIMUL YEAR 2013 2012 2011 2010	90 ATED BALANCE BALANCES 21130367. 20659440. 19181374. 17577572.	.0 YRS. ES YEAR 1996 1995 1994 1993	0.4887E BALANCES 7300862. 6697266. 5986858. 5712173.	YEAR 1979 1978 1977 1976	15 BALANCES Y 2836836. 2673078. 2478328. 2304486.	62.10 EAR BAL 1962 1961 1960 1959	940640. 921286. 838662. 768487.
04 SIMUL YEAR 2013 2012 2011 2010 2009	90 ATED BALANCE BALANCES 21130367. 20659440. 19181374. 17577572. 17142203.	.0 YRS. ES YEAR 1996 1995 1994 1993	0.4887E BALANCES 7300862. 6697266. 5986858. 5712173. 5438124.	YEAR 1979 1978 1977 1976 1975	15 BALANCES Y 2836836. 2673078. 2478328. 2304486. 2132805.	62.10 EAR BAL 1962 1961 1960 1959 1958	940640. 921286. 838662. 768487. 730630.
04 SIMUL YEAR 2013 2012 2011 2010 2009 2008	90 ATED BALANCES 21130367. 20659440. 19181374. 17577572. 17142203. 16911350.	.0 YRS. ES YEAR 1996 1995 1994 1993 1992	0.4887E BALANCES 7300862. 6697266. 5986858. 5712173. 5438124. 5148174.	YEAR 1979 1978 1977 1976 1975 1974	15 BALANCES Y 2836836. 2673078. 2478328. 2304486. 2132805. 2047716.	62.10 EAR BAL 1962 1961 1960 1959 1958 1957	940640. 921286. 838662. 768487. 730630. 689149.
04 SIMUL YEAR 2013 2012 2011 2010 2009 2008 2007	90 ATED BALANCES 21130367. 20659440. 19181374. 17577572. 17142203. 16911350. 16300285.	.0 YRS. ES YEAR 1996 1995 1994 1993 1992 1991	0.4887E BALANCES 7300862. 6697266. 5986858. 5712173. 5438124. 5148174. 4748037.	YEAR 1979 1978 1977 1976 1975 1974	15 BALANCES Y 2836836. 2673078. 2478328. 2304486. 2132805. 2047716. 1921286.	62.10 EAR BAL 1962 1961 1960 1959 1958 1957 1956	940640. 921286. 838662. 768487. 730630. 689149. 648303.
04 SIMUL YEAR 2013 2012 2011 2010 2009 2008 2007 2006	90 ATED BALANCES 21130367. 20659440. 19181374. 17577572. 17142203. 16911350. 16300285. 15525350.	.0 YRS. ES YEAR 1996 1995 1994 1993 1992 1991 1990 1989	0.4887E BALANCES 7300862. 6697266. 5986858. 5712173. 5438124. 5148174. 4748037. 4384427.	YEAR 1979 1978 1977 1976 1975 1974 1973 1972	15 BALANCES Y 2836836. 2673078. 2478328. 2304486. 2132805. 2047716. 1921286. 1754298.	62.10 EAR BAL 1962 1961 1960 1959 1958 1957 1956 1955	940640. 921286. 838662. 768487. 730630. 689149. 648303. 617013.
04 SIMUL YEAR 2013 2012 2011 2010 2009 2008 2007 2006 2005	90 ATED BALANCES 21130367. 20659440. 19181374. 17577572. 17142203. 16911350. 16300285. 15525350. 14613027.	.0 YRS. ES YEAR 1996 1995 1994 1993 1992 1991 1990 1989	0.4887E BALANCES 7300862. 6697266. 5986858. 5712173. 5438124. 5148174. 4748037. 4384427. 4238285.	YEAR 1979 1978 1977 1976 1975 1974 1973 1972 1971	15 BALANCES Y 2836836. 2673078. 2478328. 2304486. 2132805. 2047716. 1921286. 1754298. 1671959.	62.10 EAR BAL 1962 1961 1960 1959 1958 1957 1956 1955	940640. 921286. 838662. 768487. 730630. 689149. 648303. 617013. 579416.
04 SIMUL YEAR 2013 2012 2011 2010 2009 2008 2007 2006 2005 2004	90 ATED BALANCES 21130367. 20659440. 19181374. 17577572. 17142203. 16911350. 16300285. 15525350. 14613027. 13673465.	.0 YRS. ES YEAR 1996 1995 1994 1993 1992 1991 1990 1989 1988 1987	0.4887E BALANCES 7300862. 6697266. 5986858. 5712173. 5438124. 5148174. 4748037. 4384427. 4238285. 4103396.	YEAR 1979 1978 1977 1976 1975 1974 1973 1972 1971	15 BALANCES Y 2836836. 2673078. 2478328. 2304486. 2132805. 2047716. 1921286. 1754298. 1671959. 1491469.	62.10 EAR BAL 1962 1960 1959 1958 1957 1956 1955 1954 1953	940640. 921286. 838662. 768487. 730630. 689149. 648303. 617013. 579416. 547759.
04 SIMUL YEAR 2013 2012 2011 2010 2009 2008 2007 2006 2005 2004 2003	90 ATED BALANCES 21130367. 20659440. 19181374. 17577572. 17142203. 16911350. 16300285. 15525350. 14613027. 13673465. 12987742.	.0 YRS. ES YEAR 1996 1995 1994 1993 1992 1991 1990 1989 1988 1987 1986	0.4887E BALANCES 7300862. 6697266. 5986858. 5712173. 5438124. 5148174. 4748037. 4384427. 4238285. 4103396. 3947427.	YEAR 1979 1978 1977 1976 1975 1974 1972 1971 1970 1969	15 BALANCES Y 2836836. 2673078. 2478328. 2304486. 2132805. 2047716. 1921286. 1754298. 1671959. 1491469. 1380837.	62.10 EAR BAL 1962 1961 1960 1959 1958 1957 1956 1955 1954 1953 1952	940640. 921286. 838662. 768487. 730630. 689149. 648303. 617013. 579416. 547759. 521022.
04 SIMUL YEAR 2013 2012 2011 2010 2009 2008 2007 2006 2005 2004 2003 2002	90 ATED BALANCES 21130367. 20659440. 19181374. 17577572. 17142203. 16911350. 16300285. 15525350. 14613027. 13673465. 12987742. 12041117.	.0 YRS. ES YEAR 1996 1995 1994 1993 1992 1991 1990 1989 1988 1987 1986 1985	0.4887E BALANCES 7300862. 6697266. 5986858. 5712173. 5438124. 5148174. 4748037. 4384427. 4238285. 4103396. 3947427. 3834841.	YEAR 1979 1978 1977 1976 1975 1974 1972 1971 1970 1969 1968	15 BALANCES Y 2836836. 2673078. 2478328. 2304486. 2132805. 2047716. 1921286. 1754298. 1671959. 1491469. 1380837. 1284347.	62.10 EAR BAL 1962 1961 1960 1959 1958 1957 1956 1955 1954 1953 1952 1951	940640. 921286. 838662. 768487. 730630. 689149. 648303. 617013. 579416. 547759. 521022. 497254.
04 SIMUL YEAR 2013 2012 2011 2010 2009 2008 2007 2006 2005 2004 2003 2002 2001	90 ATED BALANCES 21130367. 20659440. 19181374. 17577572. 17142203. 16911350. 16300285. 15525350. 14613027. 13673465. 12987742. 12041117. 10930693.	.0 YRS. ES YEAR 1996 1995 1994 1993 1992 1991 1990 1989 1988 1987 1986 1985 1984	0.4887E BALANCES 7300862. 6697266. 5986858. 5712173. 5438124. 5148174. 4748037. 4384427. 4238285. 4103396. 3947427. 3834841. 3682901.	YEAR 1979 1978 1977 1976 1975 1974 1972 1971 1970 1969 1968 1967	15 BALANCES Y 2836836. 2673078. 2478328. 2304486. 2132805. 2047716. 1921286. 1754298. 1671959. 1491469. 1380837. 1284347. 1104562.	62.10 EAR BAL 1962 1961 1960 1959 1958 1957 1956 1955 1954 1953 1952 1951	940640. 921286. 838662. 768487. 730630. 689149. 648303. 617013. 579416. 547759. 521022. 497254. 482567.
04 SIMUL YEAR 2013 2012 2011 2010 2009 2008 2007 2006 2005 2004 2003 2002 2001 2000	90 ATED BALANCES 21130367. 20659440. 19181374. 17577572. 17142203. 16911350. 16300285. 15525350. 14613027. 13673465. 12987742. 12041117. 10930693. 10339200.	.0 YRS. ES YEAR 1996 1995 1994 1993 1992 1991 1990 1989 1988 1987 1986 1985 1984 1983	0.4887E BALANCES 7300862. 6697266. 5986858. 5712173. 5438124. 5148174. 4748037. 4384427. 4238285. 4103396. 3947427. 3834841. 3682901. 3550290.	YEAR 1979 1978 1977 1976 1975 1974 1972 1971 1970 1969 1968 1967	15 BALANCES Y 2836836. 2673078. 2478328. 2304486. 2132805. 2047716. 1921286. 1754298. 1671959. 1491469. 1380837. 1284347. 1104562. 1067402.	62.10 EAR BAL 1962 1961 1960 1959 1958 1957 1956 1955 1954 1953 1952 1951 1950 1949	940640. 921286. 838662. 768487. 730630. 689149. 648303. 617013. 579416. 547759. 521022. 497254. 482567. 469437.
04 SIMUL YEAR 2013 2012 2011 2010 2009 2008 2007 2006 2005 2004 2003 2002 2001 2000 1999	90 ATED BALANCES 21130367. 20659440. 19181374. 17577572. 17142203. 16911350. 16300285. 15525350. 14613027. 13673465. 12987742. 12041117. 10930693. 10339200. 9636149.	.0 YRS. ES YEAR 1996 1995 1994 1993 1992 1991 1990 1989 1988 1987 1986 1985 1984 1983	0.4887E BALANCES 7300862. 6697266. 5986858. 5712173. 5438124. 5148174. 4748037. 4384427. 4238285. 4103396. 3947427. 3834841. 3682901. 3550290. 3461292.	YEAR 1979 1978 1977 1976 1975 1974 1972 1971 1970 1969 1968 1966 1965	15 BALANCES Y 2836836. 2673078. 2478328. 2304486. 2132805. 2047716. 1921286. 1754298. 1671959. 1491469. 1380837. 1284347. 1104562. 1067402. 1000754.	62.10 EAR BAL 1962 1961 1960 1959 1958 1957 1956 1955 1954 1953 1952 1951 1950 1949	940640. 921286. 838662. 768487. 730630. 689149. 648303. 617013. 579416. 547759. 521022. 497254. 482567. 469437. 188688.
04 SIMUL YEAR 2013 2012 2011 2010 2009 2008 2007 2006 2005 2004 2003 2002 2001 2000	90 ATED BALANCES 21130367. 20659440. 19181374. 17577572. 17142203. 16911350. 16300285. 15525350. 14613027. 13673465. 12987742. 12041117. 10930693. 10339200.	.0 YRS. ES YEAR 1996 1995 1994 1993 1992 1991 1990 1989 1988 1987 1986 1985 1984 1983	0.4887E BALANCES 7300862. 6697266. 5986858. 5712173. 5438124. 5148174. 4748037. 4384427. 4238285. 4103396. 3947427. 3834841. 3682901. 3550290.	YEAR 1979 1978 1977 1976 1975 1974 1972 1971 1970 1969 1968 1967 1966 1965	15 BALANCES Y 2836836. 2673078. 2478328. 2304486. 2132805. 2047716. 1921286. 1754298. 1671959. 1491469. 1380837. 1284347. 1104562. 1067402.	62.10 EAR BAL 1962 1961 1960 1959 1958 1957 1956 1955 1954 1953 1952 1951 1950 1949	940640. 921286. 838662. 768487. 730630. 689149. 648303. 617013. 579416. 547759. 521022. 497254. 482567. 469437.

DIS			SSD		IV	REI	
SO.		.3 YRS.	0.6619E	+12	_ 18	100.0	00
SIMUI	LATED BALANC						
YEAR	BALANCES	YEAR	BALANCES	YEAR			BALANCES
2013	21039759.	1996	7245496.		2896414	. 1962	994656.
2012	20587839.	1995	6649517.	1978	2732615	. 1961	972942.
2011	19124518.	1994	5949649.	1977	2537717	. 1960	887682.
2010	17539282.	1993	5686949.	1976	2363834	. 1959	814980.
2009	17121167.	1992	5423847.	1975	2192221	. 1958	774494.
2008	16898184.	1991	5144070.	1974	2106898	. 1957	730146.
2007	16286810.	1990	4754295.	1973	1979719	. 1956	686256.
2006	15507231.	1989	4401978.	1972	1812073	. 1955	651725.
2005	14588400.	1988	4266765.	1971	1729021	. 1954	610705.
2004	13642207.	1987	4141127.		1547915		575486.
2003	12949080.	1986	3992869.		1437080		545016.
2002	11994883.	1985	3886408.		1340376		517332.
2001	10880099.	1984	3739052.		1160871		498496.
2000	10286183.	1983	3609708.		1124261		480930.
1999	9580648.	1982	3522360.		1057780		197118.
1998	9129664.	1981	3393462.		1045585		143600.
1997	8121542.	1980	3224684.		1013827		142413.
	02220121		020.00.0		-0-00-		
DISE	e MEAI	Ŋ	SSD		IV	REI	
S1.	.5 31	.0 YRS.	0.7017E	+12	19	100.0	0
S1. SIMUI		.0 YRS. ES	0.7017E	+12	19	100.0	0
	.5 31 LATED BALANCI BALANCES	ES		+12 YEAR			0 ALANCES
SIMUI YEAR	LATED BALANCI BALANCES	es Year	BALANCES	YEAR	BALANCES	YEAR B	ALANCES
SIMUI YEAR 2013	LATED BALANCI BALANCES 21144833.	ES YEAR 1996	BALANCES 7237927.	YEAR 1979	BALANCES 2912007	YEAR B	ALANCES 1020306.
SIMUI YEAR 2013 2012	LATED BALANCES 21144833. 20685298.	ES YEAR 1996 1995	BALANCES 7237927. 6643879.	YEAR 1979 1978	BALANCES 2912007 2749705	YEAR B . 1962 . 1961	ALANCES 1020306. 996909.
SIMUI YEAR 2013 2012 2011	LATED BALANC! BALANCES 21144833. 20685298. 19213405.	ES YEAR 1996 1995 1994	BALANCES 7237927. 6643879. 5946248.	YEAR 1979 1978 1977	BALANCES 2912007 2749705 2556397	YEAR B . 1962 . 1961 . 1960	ALANCES 1020306. 996909. 909849.
SIMUI YEAR 2013 2012 2011 2010	ATED BALANCES 21144833. 20685298. 19213405. 17618717.	ES YEAR 1996 1995 1994 1993	BALANCES 7237927. 6643879. 5946248. 5685726.	YEAR 1979 1978 1977 1976	BALANCES 2912007 2749705	YEAR B . 1962 . 1961 . 1960 . 1959	ALANCES 1020306. 996909. 909849. 835248.
SIMUI YEAR 2013 2012 2011 2010 2009	ATED BALANCE BALANCES 21144833. 20685298. 19213405. 17618717. 17189818.	ES YEAR 1996 1995 1994 1993 1992	BALANCES 7237927. 6643879. 5946248. 5685726. 5424672.	YEAR 1979 1978 1977 1976 1975	BALANCES 2912007 2749705 2556397 2384143 2214141	YEAR B . 1962 . 1961 . 1960 . 1959 . 1958	ALANCES 1020306. 996909. 909849. 835248. 792781.
SIMUI YEAR 2013 2012 2011 2010 2009 2008	ATED BALANCE BALANCES 21144833. 20685298. 19213405. 17618717. 17189818. 16955139.	YEAR 1996 1995 1994 1993 1992	BALANCES 7237927. 6643879. 5946248. 5685726. 5424672. 5146854.	YEAR 1979 1978 1977 1976 1975	BALANCES 2912007 2749705 2556397 2384143 2214141 2130341	YEAR B . 1962 . 1961 . 1960 . 1959 . 1958 . 1957	ALANCES 1020306. 996909. 909849. 835248. 792781. 746411.
SIMUI YEAR 2013 2012 2011 2010 2009 2008 2007	ATED BALANCE BALANCES 21144833. 20685298. 19213405. 17618717. 17189818. 16955139. 16332076.	YEAR 1996 1995 1994 1993 1992 1991	BALANCES 7237927. 6643879. 5946248. 5685726. 5424672. 5146854. 4758969.	YEAR 1979 1978 1977 1976 1975 1974	BALANCES 2912007 2749705 2556397 2384143 2214141 2130341 2004604	YEAR B . 1962 . 1961 . 1960 . 1959 . 1958 . 1957 . 1956	ALANCES 1020306. 996909. 909849. 835248. 792781. 746411. 700497.
SIMUI YEAR 2013 2012 2011 2010 2009 2008 2007 2006	ATED BALANCE BALANCES 21144833. 20685298. 19213405. 17618717. 17189818. 16955139. 16332076. 15541424.	YEAR 1996 1995 1994 1993 1992 1991 1990 1989	BALANCES 7237927. 6643879. 5946248. 5685726. 5424672. 5146854. 4758969. 4408360.	YEAR 1979 1978 1977 1976 1975 1974 1973 1972	BALANCES 2912007 2749705 2556397 2384143 2214141 2130341 2004604 1838300	YEAR B . 1962 . 1961 . 1960 . 1959 . 1958 . 1957 . 1956 . 1955	1020306. 996909. 909849. 835248. 792781. 746411. 700497. 663973.
SIMUI YEAR 2013 2012 2011 2010 2009 2008 2007 2006 2005	ATED BALANCE BALANCES 21144833. 20685298. 19213405. 17618717. 17189818. 16955139. 16332076. 15541424. 14612530.	YEAR 1996 1995 1994 1993 1992 1991 1990 1989 1988	BALANCES 7237927. 6643879. 5946248. 5685726. 5424672. 5146854. 4758969. 4408360. 4274524.	YEAR 1979 1978 1977 1976 1975 1974 1973 1972	BALANCES 2912007 2749705 2556397 2384143 2214141 2130341 2004604 1838300 1756431	YEAR B . 1962 . 1961 . 1960 . 1959 . 1958 . 1957 . 1956 . 1955	1020306. 996909. 909849. 835248. 792781. 746411. 700497. 663973. 621036.
SIMUI YEAR 2013 2012 2011 2010 2009 2008 2007 2006 2005 2004	ATED BALANCE BALANCES 21144833. 20685298. 19213405. 17618717. 17189818. 16955139. 16332076. 15541424. 14612530. 13657495.	YEAR 1996 1995 1994 1993 1992 1991 1990 1989 1988 1987	BALANCES 7237927. 6643879. 5946248. 5685726. 5424672. 5146854. 4758969. 4408360. 4274524. 4149959.	YEAR 1979 1978 1977 1976 1975 1974 1973 1972 1971	BALANCES 2912007 2749705 2556397 2384143 2214141 2130341 2004604 1838300 1756431 1576348	YEAR B . 1962 . 1961 . 1960 . 1959 . 1958 . 1957 . 1956 . 1955 . 1954	1020306. 996909. 909849. 835248. 792781. 746411. 700497. 663973. 621036. 584010.
SIMUI YEAR 2013 2012 2011 2010 2009 2008 2007 2006 2005 2004 2003	ATED BALANCE BALANCES 21144833. 20685298. 19213405. 17618717. 17189818. 16955139. 16332076. 15541424. 14612530. 13657495. 12956810.	YEAR 1996 1995 1994 1993 1992 1991 1990 1989 1988 1987 1986	BALANCES 7237927. 6643879. 5946248. 5685726. 5424672. 5146854. 4758969. 4408360. 4274524. 4149959. 4002558.	YEAR 1979 1978 1977 1976 1975 1974 1973 1972 1971 1970	BALANCES 2912007 2749705 2556397 2384143 2214141 2130341 2004604 1838300 1756431 1576348 1466305	YEAR B . 1962 . 1961 . 1960 . 1959 . 1958 . 1957 . 1956 . 1955 . 1954 . 1953 . 1952	1020306. 996909. 909849. 835248. 792781. 746411. 700497. 663973. 621036. 584010.
SIMUI YEAR 2013 2012 2011 2010 2009 2008 2007 2006 2005 2004 2003 2002	ATED BALANCE BALANCES 21144833. 20685298. 19213405. 17618717. 17189818. 16955139. 16332076. 15541424. 14612530. 13657495. 12956810. 11996573.	YEAR 1996 1995 1994 1993 1992 1991 1990 1989 1988 1987 1986 1985	BALANCES 7237927. 6643879. 5946248. 5685726. 5424672. 5146854. 4758969. 4408360. 4274524. 4149959. 4002558. 3896797.	YEAR 1979 1978 1977 1976 1975 1974 1973 1972 1971 1970 1969 1968	BALANCES 2912007 2749705 2556397 2384143 2214141 2130341 2004604 1838300 1756431 1576348 1466305 1370115	YEAR B . 1962 . 1961 . 1960 . 1959 . 1958 . 1957 . 1956 . 1955 . 1954 . 1953 . 1952 . 1951	1020306. 996909. 909849. 835248. 792781. 746411. 700497. 663973. 621036. 584010. 551877. 522706.
SIMUI YEAR 2013 2012 2011 2010 2009 2008 2007 2006 2005 2004 2003 2002 2001	ATED BALANCE BALANCES 21144833. 20685298. 19213405. 17618717. 17189818. 16955139. 16332076. 15541424. 14612530. 13657495. 12956810. 11996573. 10877264.	YEAR 1996 1995 1994 1993 1992 1991 1990 1989 1988 1987 1986 1985 1984	BALANCES 7237927. 6643879. 5946248. 5685726. 5424672. 5146854. 4758969. 4408360. 4274524. 4149959. 4002558. 3896797. 3750076.	YEAR 1979 1978 1977 1976 1975 1974 1973 1972 1971 1970 1969 1968	BALANCES 2912007 2749705 2556397 2384143 2214141 2130341 2004604 1838300 1756431 1576348 1466305 1370115 1190835	YEAR B . 1962 . 1961 . 1960 . 1959 . 1958 . 1957 . 1956 . 1955 . 1954 . 1953 . 1952 . 1951	1020306. 996909. 909849. 835248. 792781. 746411. 700497. 663973. 621036. 584010. 551877. 522706.
SIMUI YEAR 2013 2012 2011 2010 2009 2008 2007 2006 2005 2004 2003 2002 2001 2000	ATED BALANCE BALANCES 21144833. 20685298. 19213405. 17618717. 17189818. 16955139. 16332076. 15541424. 14612530. 13657495. 12956810. 11996573. 10877264. 10280011.	YEAR 1996 1995 1994 1993 1992 1991 1990 1989 1988 1987 1986 1985 1984 1983	BALANCES 7237927. 6643879. 5946248. 5685726. 5424672. 5146854. 4758969. 4408360. 4274524. 4149959. 4002558. 3896797. 3750076. 3621358.	YEAR 1979 1978 1977 1976 1975 1974 1973 1972 1971 1970 1968 1967	BALANCES 2912007 2749705 2556397 2384143 2214141 2130341 2004604 1838300 1756431 1576348 1466305 1370115 1190835 1154070	YEAR B . 1962 . 1961 . 1960 . 1959 . 1958 . 1957 . 1956 . 1955 . 1954 . 1953 . 1952 . 1951 . 1950 . 1949	1020306. 996909. 909849. 835248. 792781. 746411. 700497. 663973. 621036. 584010. 551877. 522706. 502596. 484023.
SIMUI YEAR 2013 2012 2011 2010 2009 2008 2007 2006 2005 2004 2003 2002 2001 2000 1999	ATED BALANCE BALANCES 21144833. 20685298. 19213405. 17618717. 17189818. 16955139. 16332076. 15541424. 14612530. 13657495. 12956810. 11996573. 10877264. 10280011. 9572331.	YEAR 1996 1995 1994 1993 1992 1991 1990 1989 1988 1987 1986 1985 1984 1983	BALANCES 7237927. 6643879. 5946248. 5685726. 5424672. 5146854. 4758969. 4408360. 4274524. 4149959. 4002558. 3896797. 3750076. 3621358. 3534691.	YEAR 1979 1978 1977 1976 1975 1974 1973 1972 1971 1970 1969 1968 1966	BALANCES 2912007 2749705 2556397 2384143 2214141 2130341 2004604 1838300 1756431 1576348 1466305 1370115 1190835 1154070 1087055	YEAR B . 1962 . 1961 . 1959 . 1958 . 1957 . 1956 . 1955 . 1954 . 1953 . 1952 . 1951 . 1950 . 1949 . 1948	1020306. 996909. 909849. 835248. 792781. 746411. 700497. 663973. 621036. 584010. 551877. 522706. 502596. 484023. 199539.
SIMUI YEAR 2013 2012 2011 2010 2009 2008 2007 2006 2005 2004 2003 2002 2001 2000	ATED BALANCE BALANCES 21144833. 20685298. 19213405. 17618717. 17189818. 16955139. 16332076. 15541424. 14612530. 13657495. 12956810. 11996573. 10877264. 10280011.	YEAR 1996 1995 1994 1993 1992 1991 1990 1989 1988 1987 1986 1985 1984 1983	BALANCES 7237927. 6643879. 5946248. 5685726. 5424672. 5146854. 4758969. 4408360. 4274524. 4149959. 4002558. 3896797. 3750076. 3621358.	YEAR 1979 1978 1977 1976 1975 1974 1973 1972 1971 1970 1968 1967	BALANCES 2912007 2749705 2556397 2384143 2214141 2130341 2004604 1838300 1756431 1576348 1466305 1370115 1190835 1154070	YEAR B . 1962 . 1961 . 1960 . 1959 . 1958 . 1957 . 1956 . 1954 . 1953 . 1952 . 1951 . 1950 . 1949 . 1948 . 1947	1020306. 996909. 909849. 835248. 792781. 746411. 700497. 663973. 621036. 584010. 551877. 522706. 502596. 484023.

DIS	P MEA	N	SSD		IV	REI	
S2.	.5 29	.4 YRS.	0.7010E	+12	19	100.00	
SIMU	LATED BALANC	ES					
YEAR	BALANCES	YEAR	BALANCES	YEAR	BALANCES Y	EAR BAI	ANCES
2013	21142105.	1996	7216615.	1979	2900065.	1962	1038985.
2012	20671934.	1995	6625140.	1978	2741544.	1961	1013868.
2011	19189530.	1994	5929126.	1977	2552259.	1960	924988.
2010	17585041.	1.993	5669326.		2384123.	1959	848538.
2009	17147620.	1992	5408220.	1975	2218207.	1958	804235.
2008	16906204.	1991	5129745.	1974	2138329.	1957	756106.
2007	16278437.	1990	4740751.	1973	2016227.	1956	708545.
2006	15485196.	1989	4388786.		1853182.	1 9 55	670524.
2005	14555740.	1988	4253560.		1774086.	1954	626265.
2004	13601937.	1987	4127773.		1596241.	1953	588095.
2003	12904015.	1986	3979509.	1969	1487855.	1952	555005.
2002	11947695.	1985	3873385.	1968	1392724.	1951	525057.
2001	10833076.	1984	3726918.	1967	1213934.	1950	504336.
2000	10240909.	1983	3599137.	· 1966	1177098.	1949	485294.
1999	9538355.	1982	3514104.	1965	1109528.	1948	200441.
1998	9091261.	1981	3388355.	1964	1095466.	1947	146098.
1997	8087790.	1980	3223568.	1963	1061184.	1946	144204.
DIS			SSD		IV	REI	
LO.	.5 38	.9 YRS.	SSD 0.6029E	+12	IV 17	REI 91.36	
LO. SIMUI	.5 38 LATED BALANC	.9 YRS. ES	0.6029E		17	91.36	
LO. SIMUI YEAR	.5 38 LATED BALANCI BALANCES	.9 YRS. ES YEAR	0.6029E	YEAR	17 BALANCES Y	91.36 EAR BAL	ANCES
LO. SIMUI YEAR 2013	.5 38 LATED BALANCI BALANCES 21045989.	.9 YRS. ES YEAR 1996	0.6029E BALANCES 7260302.	YEAR 1979	17 BALANCES YI 2869637.	91.36 EAR BAL 1962	973706.
L0. SIMUI YEAR 2013 2012	.5 38 LATED BALANCI BALANCES 21045989. 20593138.	.9 YRS. ES YEAR 1996 1995	0.6029E BALANCES 7260302. 6660799.	YEAR 1979 1978	17 BALANCES YI 2869637. 2705511.	91.36 EAR BAL 1962 1961	973706. 953355.
L0. SIMUI YEAR 2013 2012 2011	.5 38 LATED BALANCI BALANCES 21045989. 20593138. 19129269.	.9 YRS. ES YEAR 1996 1995 1994	0.6029E BALANCES 7260302. 6660799. 5956818.	YEAR 1979 1978 1977	17 BALANCES YI 2869637. 2705511. 2510349.	91.36 EAR BAL 1962 1961 1960	973706. 953355. 869480.
LO. SIMUI YEAR 2013 2012 2011 2010	.5 38 LATED BALANCI BALANCES 21045989. 20593138. 19129269. 17542744.	.9 YRS. ES YEAR 1996 1995 1994 1993	0.6029E BALANCES 7260302. 6660799. 5956818. 5689918.	YEAR 1979 1978 1977 1976	17 BALANCES YI 2869637. 2705511. 2510349. 2336255.	91.36 EAR BAL 1962 1961 1960 1959	973706. 953355. 869480. 798132.
LO. SIMUI YEAR 2013 2012 2011 2010 2009	.5 38 LATED BALANCES BALANCES 21045989. 20593138. 19129269. 17542744. 17124057.	.9 YRS. ES YEAR 1996 1995 1994 1993	0.6029E BALANCES 7260302. 6660799. 5956818. 5689918. 5422923.	YEAR 1979 1978 1977 1976 1975	17 BALANCES YI 2869637. 2705511. 2510349. 2336255. 2164495.	91.36 EAR BAL 1962 1961 1960 1959	973706. 953355. 869480. 798132. 759006.
LO. SIMUI YEAR 2013 2012 2011 2010 2009 2008	.5 38 LATED BALANCES BALANCES 21045989. 20593138. 19129269. 17542744. 17124057. 16902485.	.9 YRS. ES YEAR 1996 1995 1994 1993 1992	0.6029E BALANCES 7260302. 6660799. 5956818. 5689918. 5422923. 5139469.	YEAR 1979 1978 1977 1976 1975 1974	17 BALANCES YI	91.36 EAR BAL 1962 1961 1960 1959 1958	973706. 953355. 869480. 798132. 759006. 716044.
L0. SIMUI YEAR 2013 2012 2011 2010 2009 2008 2007	.5 38 LATED BALANCES 21045989. 20593138. 19129269. 17542744. 17124057. 16902485. 16293839.	.9 YRS. ES YEAR 1996 1995 1994 1993 1992 1991	0.6029E BALANCES 7260302. 6660799. 5956818. 5689918. 5422923. 5139469. 4746032.	YEAR 1979 1978 1977 1976 1975 1974 1973	17 BALANCES YI 2869637. 2705511. 2510349. 2336255. 2164495. 2079202. 1952218.	91.36 EAR BAL 1962 1961 1960 1959 1958 1957	973706. 953355. 869480. 798132. 759006. 716044. 673545.
LO. SIMUI YEAR 2013 2012 2011 2010 2009 2008 2007 2006	.5 38 LATED BALANCI BALANCES 21045989. 20593138. 19129269. 17542744. 17124057. 16902485. 16293839. 15517380.	.9 YRS. ES YEAR 1996 1995 1994 1993 1992 1991 1990 1989	0.6029E BALANCES 7260302. 6660799. 5956818. 5689918. 5422923. 5139469. 4746032. 4390016.	YEAR 1979 1978 1977 1976 1975 1974 1973 1972	17 BALANCES YI 2869637. 2705511. 2510349. 2336255. 2164495. 2079202. 1952218. 1784825.	91.36 EAR BAL 1962 1961 1960 1959 1958 1957 1956	973706. 953355. 869480. 798132. 759006. 716044. 673545. 640414.
LO. SIMUI YEAR 2013 2012 2011 2010 2009 2008 2007 2006 2005	.5 38 LATED BALANCI BALANCES 21045989. 20593138. 19129269. 17542744. 17124057. 16902485. 16293839. 15517380. 14601492.	.9 YRS. ES YEAR 1996 1995 1994 1993 1992 1991 1990 1989	0.6029E BALANCES 7260302. 6660799. 5956818. 5689918. 5422923. 5139469. 4746032. 4390016. 4251416.	YEAR 1979 1978 1977 1976 1975 1974 1973 1972	17 BALANCES YI 2869637. 2705511. 2510349. 2336255. 2164495. 2079202. 1952218. 1784825. 1702133.	91.36 EAR BAL 1962 1961 1960 1959 1958 1957 1956 1955	973706. 953355. 869480. 798132. 759006. 716044. 673545. 640414. 600793.
LO. SIMUI YEAR 2013 2012 2011 2010 2009 2008 2007 2006 2005 2004	.5 38 LATED BALANCES 21045989. 20593138. 19129269. 17542744. 17124057. 16902485. 16293839. 15517380. 14601492. 13657760.	.9 YRS. ES YEAR 1996 1995 1994 1993 1992 1991 1990 1989 1988	0.6029E BALANCES 7260302. 6660799. 5956818. 5689918. 5422923. 5139469. 4746032. 4390016. 4251416. 4122899.	YEAR 1979 1978 1977 1976 1975 1974 1973 1972 1971	17 BALANCES YI 2869637. 2705511. 2510349. 2336255. 2164495. 2079202. 1952218. 1784825. 1702133. 1521413.	91.36 EAR BAL 1962 1961 1960 1959 1958 1957 1956 1955 1954 1953	973706. 953355. 869480. 798132. 759006. 716044. 673545. 640414. 600793. 566957.
LO. SIMUI YEAR 2013 2012 2011 2010 2009 2008 2007 2006 2005 2004 2003	.5 38 LATED BALANCES 21045989. 20593138. 19129269. 17542744. 17124057. 16902485. 16293839. 15517380. 14601492. 13657760. 12966820.	.9 YRS. ES YEAR 1996 1995 1994 1993 1992 1991 1990 1989 1988 1987	0.6029E BALANCES 7260302. 6660799. 5956818. 5689918. 5422923. 5139469. 4746032. 4390016. 4251416. 4122899. 3972231.	YEAR 1979 1978 1977 1976 1975 1974 1973 1972 1971 1970 1969	17 BALANCES YI 2869637. 2705511. 2510349. 2336255. 2164495. 2079202. 1952218. 1784825. 1702133. 1521413. 1410975.	91.36 EAR BAL 1962 1961 1960 1959 1958 1957 1956 1955 1954 1953 1952	973706. 953355. 869480. 798132. 759006. 716044. 673545. 640414. 600793. 566957. 537859.
LO. SIMUI YEAR 2013 2012 2011 2010 2009 2008 2007 2006 2005 2004 2003 2002	.5 38 LATED BALANCES 21045989. 20593138. 19129269. 17542744. 17124057. 16902485. 16293839. 15517380. 14601492. 13657760. 12966820. 12014234.	.9 YRS. YEAR 1996 1995 1994 1993 1992 1991 1990 1989 1988 1987 1986 1985	0.6029E BALANCES 7260302. 6660799. 5956818. 5689918. 5422923. 5139469. 4746032. 4390016. 4251416. 4122899. 3972231. 3863827.	YEAR 1979 1978 1977 1976 1975 1974 1973 1972 1971 1970 1969 1968	17 BALANCES YI 2869637. 2705511. 2510349. 2336255. 2164495. 2079202. 1952218. 1784825. 1702133. 1521413. 1410975. 1314727.	91.36 EAR BAL 1962 1961 1960 1959 1958 1957 1956 1955 1954 1953 1952	973706. 953355. 869480. 798132. 759006. 716044. 673545. 640414. 600793. 566957. 537859. 511518.
LO. SIMUI YEAR 2013 2012 2011 2010 2009 2008 2007 2006 2005 2004 2003 2002 2001	.5 38 LATED BALANCES 21045989. 20593138. 19129269. 17542744. 17124057. 16902485. 16293839. 15517380. 14601492. 13657760. 12966820. 12014234. 10900016.	.9 YRS. ES YEAR 1996 1995 1994 1993 1992 1991 1990 1989 1988 1987 1986 1985 1984	0.6029E BALANCES 7260302. 6660799. 5956818. 5689918. 5422923. 5139469. 4746032. 4390016. 4251416. 4122899. 3972231. 3863827. 3714951.	YEAR 1979 1978 1977 1976 1975 1974 1973 1972 1971 1970 1969 1968 1967	17 BALANCES YI 2869637. 2705511. 2510349. 2336255. 2164495. 2079202. 1952218. 1784825. 1702133. 1521413. 1410975. 1314727. 1135644.	91.36 EAR BAL 1962 1961 1960 1959 1958 1957 1956 1955 1954 1953 1952 1951	973706. 953355. 869480. 798132. 759006. 716044. 673545. 640414. 600793. 566957. 537859. 511518. 493988.
LO. SIMUI YEAR 2013 2012 2011 2010 2009 2008 2007 2006 2005 2004 2003 2002 2001 2000	.5 38 LATED BALANCES 21045989. 20593138. 19129269. 17542744. 17124057. 16902485. 16293839. 15517380. 14601492. 13657760. 12966820. 12014234. 10900016. 10306075.	.9 YRS. YEAR 1996 1995 1994 1993 1992 1991 1990 1989 1988 1987 1986 1985 1984 1983	0.6029E BALANCES 7260302. 6660799. 5956818. 5689918. 5422923. 5139469. 4746032. 4390016. 4251416. 4122899. 3972231. 3863827. 3714951. 3584478.	YEAR 1979 1978 1977 1976 1975 1974 1973 1972 1971 1970 1969 1968 1967	17 BALANCES YI 2869637. 2705511. 2510349. 2336255. 2164495. 2079202. 1952218. 1784825. 1702133. 1521413. 1410975. 1314727. 1135644. 1099528.	91.36 EAR BAL 1962 1960 1959 1958 1957 1956 1955 1954 1953 1952 1951 1950 1949	973706. 953355. 869480. 798132. 759006. 716044. 673545. 640414. 600793. 566957. 537859. 511518. 493988. 477639.
LO. SIMUI YEAR 2013 2012 2011 2010 2009 2008 2007 2006 2005 2004 2003 2002 2001 2000 1999	.5 38 LATED BALANCI BALANCES 21045989. 20593138. 19129269. 17542744. 17124057. 16902485. 16293839. 15517380. 14601492. 13657760. 12966820. 12014234. 10900016. 10306075. 9600225.	.9 YRS. YEAR 1996 1995 1994 1993 1992 1991 1990 1989 1988 1987 1986 1985 1984 1983 1982	0.6029E BALANCES 7260302. 6660799. 5956818. 5689918. 5422923. 5139469. 4746032. 4390016. 4251416. 4122899. 3972231. 3863827. 3714951. 3584478. 3496413.	YEAR 1979 1978 1977 1976 1975 1974 1972 1971 1970 1969 1968 1967	17 BALANCES YI 2869637. 2705511. 2510349. 2336255. 2164495. 2079202. 1952218. 1784825. 1702133. 1521413. 1410975. 1314727. 1135644. 1099528. 1033704.	91.36 EAR BAL 1962 1960 1959 1958 1957 1956 1955 1954 1953 1952 1951 1950 1949	973706. 953355. 869480. 798132. 759006. 716044. 673545. 640414. 600793. 566957. 537859. 511518. 493988. 477639. 194604.
LO. SIMUI YEAR 2013 2012 2011 2010 2009 2008 2007 2006 2005 2004 2003 2002 2001 2000	.5 38 LATED BALANCES 21045989. 20593138. 19129269. 17542744. 17124057. 16902485. 16293839. 15517380. 14601492. 13657760. 12966820. 12014234. 10900016. 10306075.	.9 YRS. YEAR 1996 1995 1994 1993 1992 1991 1990 1989 1988 1987 1986 1985 1984 1983	0.6029E BALANCES 7260302. 6660799. 5956818. 5689918. 5422923. 5139469. 4746032. 4390016. 4251416. 4122899. 3972231. 3863827. 3714951. 3584478.	YEAR 1979 1978 1977 1976 1975 1974 1972 1971 1970 1969 1968 1967 1966 1965	17 BALANCES YI 2869637. 2705511. 2510349. 2336255. 2164495. 2079202. 1952218. 1784825. 1702133. 1521413. 1410975. 1314727. 1135644. 1099528.	91.36 EAR BAL 1962 1960 1959 1958 1957 1956 1955 1954 1953 1952 1951 1950 1949	973706. 953355. 869480. 798132. 759006. 716044. 673545. 640414. 600793. 566957. 537859. 511518. 493988. 477639.

DIS		N	SSD		IV	REI	
L1	.5 34	.1 YRS.	0.6235E	+12	17	98.22	
SIMU	LATED BALANC	ES					
YEAR	BALANCES	YEAR	BALANCES	YEAR	BALANCES	YEAR BAI	LANCES
2013	21108486.	1996	7246984.	1979	2888400	. 1962	1000889.
2012	20654273.	1995	6651263.	1978	2724650	. 1961	979148.
2011	19187667.	1994	5951648.	1977	2530077	. 1960	893754.
2010	17597707.	1993	5688999.	1976	2356746	. 1959	820811.
2009	17173393.	1992	5425847.	1975	2185868.	. 1958	779992.
2008	16943542.	1991	5145939.		2101433.	. 1957	735227.
2007	16325286.	1990	4755929.		1975316	. 1956	690839.
2006	15539058.	1989	4403148.		1808860.	. 1955	655742.
2005	14614010.	1988	4267198.		1727096.		614117.
2004	13662128.	1987	4140629.		1547360.		578279.
2003	12963984.	1986	3991278.	1969	1437896.	. 1952	547216.
2002	12005655.	1985	3883608.	1968	1342536.		519003.
2001	10887502.	1984	3734999.	1967	1164267.		499744.
2000	10290873.	1983	3604419.	1966	1128682.	. 1949	481913.
1999	9583427.	1982	3515956.	1965	1063004.		197959.
1998	9131341.	1981	3386189.	1964	1051364.		144257.
1997	8122934.	1980	3216874.	1963	1019936.	. 1946	142886.
DTO	n Mena	A.T	aan		77.77	557	
DISI			SSD	. 1 0	IV	REI	
L2.	.5 31	.1 YRS.	SSD 0.6147E	+12	IV 17	REI 99.89	
L2. SIMUI	.5 31 LATED BALANC	.1 YRS. ES	0.6147E		17	99.89	ANCES
L2. SIMUI YEAR	.5 31 LATED BALANCE BALANCES	.1 YRS. ES YEAR	0.6147E	YEAR	17 BALANCES Y	99.89 YEAR BAI	LANCES 1025324
L2. SIMUI YEAR 2013	.5 31 LATED BALANCE BALANCES 21145110.	.1 YRS. ES YEAR 1996	0.6147E BALANCES 7226207.	YEAR 1979	17 BALANCES Y 2889635.	99.89 YEAR BAI 1962	1025324.
L2. SIMUI YEAR 2013 2012	.5 31 LATED BALANCE BALANCES 21145110. 20680149.	.1 YRS. ES YEAR 1996 1995	0.6147E BALANCES 7226207. 6635268.	YEAR 1979 1978	17 BALANCES 12889635. 2728127.	99.89 YEAR BAI 1962 1961	1025324. 1001739.
L2. SIMUI YEAR 2013 2012 2011	.5 31 LATED BALANCE BALANCES 21145110. 20680149. 19201813.	.1 YRS. ES YEAR 1996 1995 1994	0.6147E BALANCES 7226207. 6635268. 5939961.	YEAR 1979 1978 1977	17 BALANCES Y 2889635. 2728127. 2536163.	99.89 YEAR BAI 1962 1961 1960	1025324. 1001739. 914335.
L2. SIMUI YEAR 2013 2012 2011 2010	.5 31 LATED BALANCES BALANCES 21145110. 20680149. 19201813. 17600275.	.1 YRS. ES YEAR 1996 1995 1994 1993	0.6147E BALANCES 7226207. 6635268. 5939961. 5680910.	YEAR 1979 1978 1977 1976	17 BALANCES 3 2889635. 2728127. 2536163. 2365728.	99.89 YEAR BAI 1962 1961 1960 1959	1025324. 1001739. 914335. 839300.
L2. SIMUI YEAR 2013 2012 2011 2010 2009	.5 31 LATED BALANCES BALANCES 21145110. 20680149. 19201813. 17600275. 17164729.	.1 YRS. ES YEAR 1996 1995 1994 1993	0.6147E BALANCES 7226207. 6635268. 5939961. 5680910. 5420477.	YEAR 1979 1978 1977 1976 1975	17 BALANCES 3 2889635. 2728127. 2536163. 2365728. 2197925.	99.89 YEAR BAI 1962 1961 1960 1959 1958	1025324. 1001739. 914335. 839300. 796367.
12. SIMUI YEAR 2013 2012 2011 2010 2009 2008	.5 31 LATED BALANCES 21145110. 20680149. 19201813. 17600275. 17164729. 16924143.	.1 YRS. ES YEAR 1996 1995 1994 1993 1992	0.6147E BALANCES 7226207. 6635268. 5939961. 5680910. 5420477. 5142467.	YEAR 1979 1978 1977 1976 1975	17 BALANCES 3 2889635. 2728127. 2536163. 2365728. 2197925. 2116594.	99.89 YEAR BAI 1962 1961 1960 1959 1958	1025324. 1001739. 914335. 839300. 796367. 749531.
12. SIMUI YEAR 2013 2012 2011 2010 2009 2008 2007	.5 31 LATED BALANCE BALANCES 21145110. 20680149. 19201813. 17600275. 17164729. 16924143. 16296388.	.1 YRS. ES YEAR 1996 1995 1994 1993 1992 1991	0.6147E BALANCES 7226207. 6635268. 5939961. 5680910. 5420477. 5142467. 4753668.	YEAR 1979 1978 1977 1976 1975 1974 1973	17 BALANCES 3 2889635. 2728127. 2536163. 2365728. 2197925. 2116594. 1993472.	99.89 YEAR BAI 1962 1961 1960 1959 1958 1957 1956	1025324. 1001739. 914335. 839300. 796367. 749531. 703155.
L2. SIMUI YEAR 2013 2012 2011 2010 2009 2008 2007 2006	.5 31 LATED BALANCE BALANCES 21145110. 20680149. 19201813. 17600275. 17164729. 16924143. 16296388. 15502557.	.1 YRS. ES YEAR 1996 1995 1994 1993 1992 1991 1990 1989	0.6147E BALANCES 7226207. 6635268. 5939961. 5680910. 5420477. 5142467. 4753668. 4401558.	YEAR 1979 1978 1977 1976 1975 1974 1973	17 BALANCES 3 2889635. 2728127. 2536163. 2365728. 2197925. 2116594. 1993472. 1829818.	99.89 YEAR BAI 1962 1961 1960 1959 1958 1957 1956	1025324. 1001739. 914335. 839300. 796367. 749531. 703155. 666183.
L2. SIMUI YEAR 2013 2012 2011 2010 2009 2008 2007 2006 2005	.5 31 LATED BALANCES 21145110. 20680149. 19201813. 17600275. 17164729. 16924143. 16296388. 15502557. 14572112.	.1 YRS. ES YEAR 1996 1995 1994 1993 1992 1991 1990 1989 1988	0.6147E BALANCES 7226207. 6635268. 5939961. 5680910. 5420477. 5142467. 4753668. 4401558. 4265772.	YEAR 1979 1978 1977 1976 1975 1974 1973 1972	17 BALANCES 3 2889635. 2728127. 2536163. 2365728. 2197925. 2116594. 1993472. 1829818. 1750526.	99.89 YEAR BAI 1962 1961 1960 1959 1958 1957 1956 1955	1025324. 1001739. 914335. 839300. 796367. 749531. 703155. 666183. 622820.
L2. SIMUI YEAR 2013 2012 2011 2010 2009 2008 2007 2006	.5 31 LATED BALANCE BALANCES 21145110. 20680149. 19201813. 17600275. 17164729. 16924143. 16296388. 15502557.	.1 YRS. ES YEAR 1996 1995 1994 1993 1992 1991 1990 1989	0.6147E BALANCES 7226207. 6635268. 5939961. 5680910. 5420477. 5142467. 4753668. 4401558.	YEAR 1979 1978 1977 1976 1975 1974 1973	17 BALANCES 3 2889635. 2728127. 2536163. 2365728. 2197925. 2116594. 1993472. 1829818.	99.89 ZEAR BAI 1962 1961 1960 1959 1958 1957 1956 1955 1954 1953	1025324. 1001739. 914335. 839300. 796367. 749531. 703155. 666183.
L2. SIMUI YEAR 2013 2012 2011 2010 2009 2008 2007 2006 2005 2004	.5 31 LATED BALANCES 21145110. 20680149. 19201813. 17600275. 17164729. 16924143. 16296388. 15502557. 14572112. 13617110.	.1 YRS. ES YEAR 1996 1995 1994 1993 1992 1991 1990 1989 1988 1987	0.6147E BALANCES 7226207. 6635268. 5939961. 5680910. 5420477. 5142467. 4753668. 4401558. 4265772. 4138974. 3989203.	YEAR 1979 1978 1977 1976 1975 1974 1973 1972 1971	17 BALANCES 2889635. 2728127. 2536163. 2365728. 2197925. 2116594. 1993472. 1829818. 1750526. 1572862. 1464995.	99.89 ZEAR BAI 1962 1961 1960 1959 1958 1957 1956 1955 1954 1953 1952	1025324. 1001739. 914335. 839300. 796367. 749531. 703155. 666183. 622820. 585399. 552919.
L2. SIMUI YEAR 2013 2012 2011 2010 2009 2008 2007 2006 2005 2004 2003	.5 31 LATED BALANCES 21145110. 20680149. 19201813. 17600275. 17164729. 16924143. 16296388. 15502557. 14572112. 13617110. 12917871. 11960246.	.1 YRS. ES YEAR 1996 1995 1994 1993 1992 1991 1990 1989 1988 1987 1986	0.6147E BALANCES 7226207. 6635268. 5939961. 5680910. 5420477. 5142467. 4753668. 4401558. 4265772. 4138974.	YEAR 1979 1978 1977 1976 1975 1974 1973 1972 1971 1970	17 BALANCES 2889635. 2728127. 2536163. 2365728. 2197925. 2116594. 1993472. 1829818. 1750526. 1572862. 1464995. 1370683.	99.89 ZEAR BAI 1962 1961 1960 1959 1958 1957 1956 1955 1954 1953 1952	1025324. 1001739. 914335. 839300. 796367. 749531. 703155. 666183. 622820. 585399. 552919. 523461.
L2. SIMUI YEAR 2013 2012 2011 2010 2009 2008 2007 2006 2005 2004 2003 2002	.5 31 LATED BALANCES 21145110. 20680149. 19201813. 17600275. 17164729. 16924143. 16296388. 15502557. 14572112. 13617110. 12917871.	.1 YRS. ES YEAR 1996 1995 1994 1993 1992 1991 1990 1989 1988 1987 1986 1985	0.6147E BALANCES 7226207. 6635268. 5939961. 5680910. 5420477. 5142467. 4753668. 4401558. 4265772. 4138974. 3989203. 3881094.	YEAR 1979 1978 1977 1976 1975 1974 1973 1972 1971 1969 1968	17 BALANCES 2889635. 2728127. 2536163. 2365728. 2197925. 2116594. 1993472. 1829818. 1750526. 1572862. 1464995. 1370683. 1192953.	99.89 ZEAR BAI 1962 1961 1960 1959 1958 1957 1956 1955 1954 1953 1952 1951	1025324. 1001739. 914335. 839300. 796367. 749531. 703155. 666183. 622820. 585399. 552919.
L2. SIMUI YEAR 2013 2012 2011 2010 2009 2008 2007 2006 2005 2004 2003 2002 2001	.5 31 LATED BALANCES 21145110. 20680149. 19201813. 17600275. 17164729. 16924143. 16296388. 15502557. 14572112. 13617110. 12917871. 11960246. 10844438.	.1 YRS. ES YEAR 1996 1995 1994 1993 1992 1991 1990 1989 1988 1987 1986 1985 1984	0.6147E BALANCES 7226207. 6635268. 5939961. 5680910. 5420477. 5142467. 4753668. 4401558. 4265772. 4138974. 3989203. 3881094. 3732190.	YEAR 1979 1978 1977 1976 1975 1974 1973 1972 1971 1969 1968 1967	17 BALANCES 2889635. 2728127. 2536163. 2365728. 2197925. 2116594. 1993472. 1829818. 1750526. 1572862. 1464995. 1370683. 1192953.	99.89 ZEAR BAI 1962 1961 1960 1959 1958 1957 1956 1955 1954 1953 1952 1951 1950 1949	1025324. 1001739. 914335. 839300. 796367. 749531. 703155. 666183. 622820. 585399. 552919. 523461. 503134.
L2. SIMUI YEAR 2013 2012 2011 2010 2009 2008 2007 2006 2005 2004 2003 2002 2001 2000	.5 31 LATED BALANCES BALANCES 21145110. 20680149. 19201813. 17600275. 17164729. 16924143. 16296388. 15502557. 14572112. 13617110. 12917871. 11960246. 10844438. 10251300.	.1 YRS. ES YEAR 1996 1995 1994 1993 1992 1991 1990 1989 1988 1987 1986 1985 1984 1983	0.6147E BALANCES 7226207. 6635268. 5939961. 5680910. 5420477. 5142467. 4753668. 4401558. 4265772. 4138974. 3989203. 3881094. 3732190. 3601591.	YEAR 1979 1978 1977 1976 1975 1974 1973 1972 1971 1970 1969 1968	17 BALANCES 2889635. 2728127. 2536163. 2365728. 2197925. 2116594. 1993472. 1829818. 1750526. 1572862. 1464995. 1370683. 1192953.	99.89 ZEAR BAI 1962 1961 1960 1959 1958 1957 1956 1955 1954 1953 1952 1951 1950 1949	1025324. 1001739. 914335. 839300. 796367. 749531. 703155. 666183. 622820. 585399. 552919. 523461. 503134. 484406.

SIMULATED BALANCES YEAR BALANCES YEAR BALANCES YEAR BALANCES YEAR SALANCES YEAR	DISP R1.		N .1 YRS.	SSD 0.6176	F+12	IV 17	REI	00
Year Balances Year Balances Year Balances Year Balances Year Balances Year Balances Year Balances Year Balances Year Balances Year Balances Year Ye				0.0170	10112	17	100.	.00
2013 2109606. 1996 7289033. 1979 2912722. 1962 98887. 2012 20646730. 1995 6692326. 1978 2746517. 1961 966426. 2011 19174313. 1994 5990539. 1977 2553086. 1960 880525. 2010 17578605. 1993 5725203. 1976 2378456. 1959 807241. 2009 17150558. 1992 5459738. 1975 2205880. 1958 766316. 2008 16921578. 1991 5177779. 1974 2119542. 1957 721735. 2007 16307932. 1990 4785616. 1973 1991410. 1956 677797. 2006 15528355. 1988 4430363. 1972 1822649. 1955 643414. 2005 14610845. 1988 4292129. 1971 1738385. 1954 602735. 2004 13666575. 1987 4163919. 1970 1555937. 1953 2003 12976188. 1986 4013493. 1969 1443507. 1952 538265. 2002 12025333. 1985 3905294. 1968 1345140. 1951 511475. 2001 10913085. 1984 3756626. 1967 1163723. 1950 493747. 2000 10321264. 1983 3626310. 1966 1125031. 1949 477532. 1999 9618171. 1982 3538457. 1965 1055585. 1948 194659. 1998 9170086. 1981 3409534. 1964 1042604. 1947 141399. 1997 8164474. 1980 3241003. 1963 1009354. 1946 140430. DISP MEAN SDA YRS. 0.73422+12 19 100.00 SIMULATED BALANCES VEAR BALANCES YEAR BALANCES YEAR BALANCES 2013 21086836. 1996 7240715. 1979 2919482. 1962 1016649. 2012 20624412. 1995 6644393. 1978 2759379. 1961 992362. 2009 1732168. 1994 5943907. 1977 2567785. 1960 904630. 2010 17558305. 1993 5680405. 1976 2396712. 1959 829532. 2009 1732168. 1999 5446746. 1975 227357. 1955 740301. 2006 15504639. 1999 4395254. 1972 1850783. 1955 658213. 2007 1636590. 1987 4396549. 1971 1767863. 1954 615677. 2006 15504639. 1989 4395254. 1972 1850783. 1955 658213. 2007 1732168. 1999 4395254. 1972 1850783. 1955 658213. 2009 1732168. 1999 35680405. 1976 2396712. 1959 829532. 2009 1732168. 1999 35680405. 1976 2396712. 1959 829532. 2009 1732168. 1999 35680405. 1976 186969. 1957 740301. 2007 16387136. 1999 4395254. 1972 1850783. 1955 658213. 2005 14583979. 1988 4260846. 1971 1767863. 1954 615677. 2006 15504639. 1989 3366464. 1969 1474654. 1952 547633. 2001 10874447. 1984 3742285. 1967 1195362. 1950 499742. 2000 10280527. 1983 3616464. 1966 1155684. 1949 481905. 2003 12943134. 1986 3990378. 1969 1474659. 1947 144088. 2				BAT.ANCES	YEAD	BALANCES	VEAD	DATAMORG
2012 20646730. 1995 6692326. 1978 2748517. 1961 966426. 2011 19174313. 1994 5990539. 1977 2553086. 1960 880525. 2010 17578605. 1993 5725203. 1976 2378456. 1959 807241. 2009 17150558. 1992 5459738. 1975 2205880. 1958 766316. 2008 16921578. 1991 5177779. 1974 2119542 1957 721735. 2007 16307932. 1990 4786616. 1973 1991410. 1956 677797. 2006 15528355. 1989 4430363. 1972 1822649. 1955 643414. 2005 14610845. 1988 4292129. 1971 1738385. 1954 602735. 2004 13666575. 1987 4163919. 1970 1555937. 1953 568032. 2003 12976188. 1986 4013493. 1968 1345140. 1951 511475. 2001 10913085. 1984 3756626. 1967 1163723. 1950 493747. 2000 10321264. 1983 3626310. 1966 1125031. 1949 477532. 1999 9618171. 1982 3538457. 1965 1056585. 1948 194659. 1998 9170086. 1981 3409534. 1964 1042604. 1947 141399. 1997 8164474. 1980 3241003. 1963 1009354. 1946 140430. **DISP** MEAN RS.** SDD** IV REI SIMULATED BALANCES** YEAR BALANCES** YEAR BALANCES** YEAR BALANCES** YEAR BALANCES** YEAR BALANCES** YEAR BALANCES** 2013 21066836. 1996 7240715. 1979 2919482. 1962 1016649. 2012 20624412. 1995 66644393. 1976 2757785. 1960 904630. 2010 17558305. 1993 5680405. 1976 2396712. 1959 829532. 2009 17132168. 1992 5416746. 1975 2227357. 1958 786766. 2008 16902894. 1991 5136769. 1974 2143742. 1957 740301. 2007 16287136. 1990 4747151. 1973 2017772. 1956 694476. 2008 16902894. 1991 5136769. 1974 2143742. 1957 740301. 2006 15504639. 1986 3990378. 1969 1474654. 1952 547633. 2000 17589305. 1988 4260846. 1971 1767863. 1954 497912. 2001 1074447. 1984 3742285. 1967 1195362. 1950 499742. 2002 1199909. 1985 3865519. 1968 1376625. 1951 519134. 2001 1074447. 1984 3742285. 1967 1195362. 1950 499742. 2002 12943134. 1986 3990378. 1969 1474654. 1952 547633. 2005 146639. 1989 335294. 1965 1087680. 1948 19910. 1999 9575103. 1982 3532984. 1965 1087680. 1948 199910. 1999 9575103. 1982 3532984. 1965 1087680. 1948 199910. 1999 9575103. 1982 3532984. 1965 1087680. 1947 144088. 2001 10874447. 1980 366619812 18 55 100.00 ********************************					•			
2011 19174313. 1994 5990539. 1977 2553086. 1960 880525. 2010 17578605. 1993 5725203. 1976 2378456. 1959 807241. 2009 17150558. 1992 5459738. 1975 2205880. 1958 766316. 2008 16921578. 1991 5177779. 1974 2119542. 1957 721735. 2007 16307932. 1990 4785616. 1973 1991410. 1956 677797. 2006 15528355. 1989 4430363. 1972 1822649. 1955 643414. 2005 14610845. 1988 4292129. 1971 1738385. 1954 602735. 2004 13666575. 1987 4163919. 1970 1555937. 1953 568032. 2003 12976188. 1986 4013493. 1969 1443507. 1952 532265. 2002 12025333. 1985 3905294. 1968 1345140. 1951 511475. 2001 10913085. 1984 3756626. 1967 1163723. 1950 493747. 2000 10321264. 1983 3626310. 1966 1125031. 1949 477532. 1999 9618171. 1982 3538457. 1965 1055858. 1948 194659. 1998 9170086. 1981 3409534. 1964 1042604. 1947 141399. 1997 8164474. 1980 3241003. 1963 1009354. 1946 140430. DISP MEAN SSD IV REI R2.5 30.8 YRS. 0.73422+12 19 100.00 DISP MEAN SDD IV REI C2011 19152136. 1994 5943907. 1978 2759379. 1961 992362. 2013 21086636. 1996 7240715. 1979 2919482. 1962 1016649. 2012 20624412. 1995 6644393. 1978 2759379. 1961 992362. 2011 19152136. 1994 5943907. 1977 2567785. 1960 904630. 2010 17558305. 1993 5680405. 1976 2396712. 1959 829532. 2009 17132168. 1999 4747151. 1973 2273757. 1958 786766. 2008 16902894 1991 5136769. 1974 2143742. 1957 740301. 2007 16287136. 1990 4747151. 1973 2217772. 1956 694476. 2006 15504639. 1998 4395254. 1972 1850783. 1955 658213. 2009 17132168. 1999 4395254. 1972 1850783. 1955 658213. 2001 10874447. 1984 3742285. 1967 1155362. 1950 498742. 2002 11989090. 1985 386519. 1968 1376625. 1951 519134. 2001 1087090. 1985 386519. 1968 1376625. 1951 519134. 2001 10870447. 1984 3742285. 1967 115362. 1950 498742. 2003 12943134. 1986 33616464. 1971 1767863. 1954 615677. 2004 13636690. 1987 4136615. 1970 1586387. 1953 579162. 2003 12943134. 1986 33616464. 1966 1155884. 1959 481905. 2009 17999 9575103. 1982 3532984. 1965 1007680. 1948 197910. 2000 10280527. 1983 3616464. 1966 1155884. 1949 481905. 2005 33.3 YRS. 0.6619812 18 8 55 100.00 2006 1506000000000000								
2010								
2009 17150558. 1992 5459738. 1975 2205880. 1958 766316. 2008 16921578. 1991 5177779. 1974 2119542. 1957 721735. 2007 16307932. 1990 4785616. 1973 1991410. 1956 677797. 2006 15528355. 1989 4430363. 1972 1822649. 1955 643414. 2005 14610845. 1988 4292129. 1971 1738385. 1954 602735. 2004 13666575. 1987 4163919. 1970 1555937. 1953 568032. 2004 13666575. 1987 4163919. 1970 1555937. 1953 568032. 2002 12025333. 1985 3905294. 1968 1345140. 1951 511475. 2001 10913085. 1984 3755626. 1967 1163723. 1950 493747. 2000 10321264. 1983 3626310. 1966 1125031. 1949 477532. 1999 9618171. 1982 3538457. 1965 1056585. 1948 194659. 1998 9170086. 1981 3409534. 1964 1042504. 1947 141399. 1997 8164474. 1980 3241003. 1963 1009354. 1946 140430. 2013 21086836. 1996 7240715. 1979 2919482. 1962 1016649. 2013 21086836. 1996 7240715. 1979 2919482. 1962 1016649. 2013 21086836. 1996 7240715. 1979 2919482. 1962 1016649. 2012 20624412. 1995 6644393. 1978 2759379. 1961 992362. 2019 1715268305. 1993 5660405. 1976 2396712. 1959 829532. 2009 17132168. 1992 5416746. 1975 2227357. 1958 786766. 2008 16902894. 1991 5136769. 1974 2143742. 1957 740301. 2007 16287136. 1990 4747151. 1973 2017772. 1956 694476. 2006 15504639. 1989 4395254. 1972 1850783. 1955 658213. 2005 14583979. 1988 4260846. 1971 1767863. 1954 615677. 2004 13636690. 1987 4136615. 1970 1586387. 1955 658213. 2005 14583979. 1988 4260846. 1971 1767863. 1954 615677. 2004 13636690. 1987 4136615. 1970 1586387. 1955 547633. 2002 11989090. 1985 3866519. 1968 1376625. 1951 519134. 2001 10874447. 1984 3742285. 1966 1156584. 1954 941991 2000 10280527. 1983 3616464. 1966 1156584. 1954 941991 2000 10280527. 1983 3616464. 1966 1156584. 1954 941991 2000 10280527. 1983 3616464. 1966 1156584. 1954 941991 2000 10280527. 1983 3616464. 1966 1156584. 1954 941991 2000 10280527. 1983 3616464. 1966 1156584. 1954 9419910. 1998 9124400. 1981 3408215. 1964 1072890. 1947 140688. 1999 9575103. 1982 3532984. 1965 1087680. 1948 197910. 1999 9575103. 1982 3532984. 1965 1087680. 1948 197910. 140686. 1990 3243675. 1963 1038477.								
2008								
2007								
2006 15528355. 1989				-				
2005 14610845. 1988 4292129. 1971 1738385. 1954 602735. 2004 13666575. 1987 4163919. 1970 1555937. 1953 568032. 2003 12976188. 1986 4013493. 1969 1443507. 1952 538265. 2002 12025333. 1985 3905294. 1968 1345140. 1951 511475. 2001 10913085. 1984 3756626. 1967 1163723. 1950 493747. 2000 10321264. 1983 3626310. 1966 1125031. 1949 477532. 1999 9618171. 1982 3538457. 1965 1056585. 1948 194659. 1998 9170086. 1981 3409534. 1965 1056585. 1948 194659. 1997 8164474. 1980 3241003. 1963 1009354. 1946 140430. DISP MEAN SSD TV REI R2.5 30.8 YRS. 0.7342E+12 19 100.00 SIMULATED BALANCES YEAR BALANCES YEAR BALANCES YEAR BALANCES YEAR BALANCES 2013 21086836. 1996 7240715. 1979 2919482. 1962 1016649. 2012 20624412. 1995 6644393. 1978 2759379. 1961 992362. 2011 19152136. 1994 5943907. 1977 2567785. 1960 904630. 2010 17558305. 1993 5680405. 1976 2396712. 1959 829532. 2009 17132168. 1992 5416746. 1975 2227357. 1958 786766. 2008 16902894. 1991 5136769. 1974 2143742. 1957 740301. 2007 16287136. 1990 4747151. 1973 2017772. 1956 694476. 2006 15504639. 1989 4395254. 1972 1850783. 1955 658213. 2005 14583979. 1988 4260846. 1971 1767863. 1954 615677. 2004 13636690. 1987 4136615. 1970 1586387. 1953 579162. 2003 12943134. 1986 3990378. 1969 1474654. 1952 547633. 2002 11989090. 1985 3886519. 1968 1376625. 1951 19134. 2001 10874447. 1984 3742285. 1967 1195362. 1950 499742. 2000 10280527. 1983 3616464. 1966 1156584. 1949 481905. 80 35.2 YRS. 0.6619E+12 18 55 100.00 80.5 38.9 YRS. 0.6619E+12 18 55 100.00 80.5 38.9 YRS. 0.66029E+12 17 58 91.36 81 36.2 YRS. 0.5923E+12 17 58 91.36 81 36.2 YRS. 0.5933E+12 17 58 91.36								
2004 13666575. 1987 4163919. 1970 1555937. 1953 560032. 2003 12976188. 1986 4013493. 1969 1443507. 1952 538265. 2002 12025333. 1985 3905294. 1968 1345140. 1951 511475. 2001 10913085. 1984 3756626. 1967 1163723. 1950 493747. 2000 10321264. 1983 3626310. 1966 1125031. 1949 4777532. 1999 9618171. 1982 3538457. 1965 1056595. 1948 194659. 1998 9170086. 1981 3409534. 1964 1042604. 1947 141399. 1997 8164474. 1980 3241003. 1963 1009354. 1946 140430. 1982 1016649. 2012 20624412. 1995 6644393. 1978 2759379. 1961 992362. 2011 19152136. 1994 5943907. 1977 2567785. 1960 904630. 2010 17558305. 1993 5680405. 1976 2396712. 1959 829532. 2009 17132168. 1992 5416746. 1975 2327357. 1988 786766. 2008 16902894. 1991 5136769. 1974 2143742. 1957 740301. 2007 16287136. 1990 4747151. 1973 2017772. 1956 694476. 2006 15504639. 1989 4395254. 1972 1850783. 1955 658213. 2005 14583979. 1988 4260846. 1971 1767863. 1954 615677. 2004 13636690. 1987 4136615. 1970 1586387. 1955 658213. 2005 14583979. 1988 4260846. 1971 1767863. 1954 615677. 2004 13636690. 1987 4136615. 1970 1586387. 1955 658213. 2005 14583979. 1988 4260846. 1971 1767863. 1954 615677. 2004 13636690. 1987 4136615. 1970 1586387. 1955 658213. 2005 14583979. 1988 4260846. 1971 1767863. 1954 615677. 2004 13636690. 1987 4136615. 1970 1586387. 1955 658213. 2005 14583979. 1988 37646644. 1969 1474654. 1952 547633. 2002 11989090. 1985 3886519. 1969 1474654.								
2003 12976188 1986								
2002 12025333 1985 3905294 1968 1345140 1951 511475 2001 10913085 1984 3756626 1967 1163723 1950 493747 1999 9618171 1982 3538457 1965 1056585 1948 194659 1998 9170086 1981 3409534 1964 1042604 1947 141399 1997 8164474 1980 3241003 1963 1009354 1946 140430 1945 1945 1945 1945 1945 1946 1042604 1947 141399 1958 1948 194659 1997								
2001 10913085. 1984 3756626. 1967 1163723. 1950 493747.								
2000 10321264. 1983 3626310. 1966 1125031. 1949 477532. 1999 9618171. 1982 3538457. 1965 1056585. 1948 1946591998 9170086. 1981 3409534. 1964 1042604. 1947 141399. 1997 8164474. 1980 3241003. 1963 1009354. 1946 140430. DISP MEAN SSD IV REI R2.5 30.8 YRS. 0.7342E+12 19 100.00 STRIMULATED BALANCES YEAR BALANCES YEAR BALANCES YEAR BALANCES YEAR BALANCES 2013 21086836. 1996 7240715. 1979 2919482. 1962 1016649. 2012 20624412. 1995 66644393. 1978 2759379. 1961 992362. 2011 19152136. 1994 5943907. 1977 2567785. 1960 904630. 2010 17558305. 1993 5680405. 1976 2396712. 1959 829532. 2009 17132168. 1992 5416746. 1975 2227357. 1958 786766. 2008 16902894. 1991 5136769. 1974 2143742. 1957 740301. 2007 16287136. 1990 4747151. 1973 2017772. 1956 694476. 2006 15504639. 1989 4395254. 1972 1850783. 1955 658213. 2005 14583979. 1988 4260846. 1971 1767863. 1954 615677. 2004 13636690. 1987 413615. 1970 1586387. 1953 579162. 2003 12943134. 1986 3990378. 1969 1474654. 1952 547633. 2002 11989090. 1985 3886519. 1968 1376625. 1951 519134. 2001 10874447. 1984 3742285. 1967 1195362. 1950 499742. 2001 10874447. 1984 3742285. 1967 1195362. 1950 499742. 2000 10280527. 1983 3616464. 1966 1156584. 1949 481905. 1999 9575103. 1982 3532984. 1965 1087680. 1948 197910. 1999 9575103. 1982 3532984. 1965 1087680. 1948 197910. 1999 97575103. 1982 3532984. 1965 1087680. 1948 197910. 1999 97575103. 1982 3532984. 1965 1087680. 1948 197910. 1999 97575103. 1982 3532984. 1965 1087680. 1948 197910. 1999 97575103. 1982 3532984. 1965 1087680. 1948 197910. 1999 97575103. 1982 3532984. 1965 1087680. 1948 197910. 1999 97575103. 1982 3532984. 1965 1087680. 1948 197910. 1999 97575103. 1982 3532984. 1965 1087680. 1948 197910. 1980 3243675. 1963 1038477. 1946 142636.								
1999 9618171. 1982 3538457. 1965 1056585. 1948 194659. 1998 9170086. 1981 3409534. 1964 1042604. 1947 141399. 1997 8164474. 1980 3241003. 1963 1009354. 1946 140430. DISP MEAN SSD IV REI R2.5 30.8 YRS. 0.7342E+12 19 100.00 SIMULATED BALANCES YEAR BALANCES YEAR BALANCES YEAR BALANCES YEAR BALANCES 2013 21086836. 1996 7240715. 1979 2919482. 1962 1016649. 2012 20624412. 1995 6644393. 1978 2759379. 1961 992362. 2011 19152136. 1994 5943907. 1977 2567785. 1960 904630. 2010 17558305. 1993 5680405. 1976 2396712. 1959 829532. 2009 17132168. 1992 5416746. 1975 2227357. 1958 786766. 2008 16902894. 1991 5136769. 1974 2143742. 1957 740301. 2007 16287136. 1990 4747151. 1973 2017772. 1956 694476. 2006 15504639. 1989 4395254. 1972 1850783. 1955 658213. 2005 14583979. 1988 4260846. 1971 1767863. 1954 615677. 2004 13636690. 1987 4136615. 1970 1586387. 1953 579162. 2003 12943134. 1986 3990378. 1969 1474654. 1952 547633. 2002 11989090. 1985 3886519. 1968 1376625. 1951 519134. 2001 10874447. 1984 3742285. 1967 1195362. 1950 499742. 2000 10280527. 1983 3616464. 1966 1156584. 1949 481905. 1999 9575103. 1982 3532984. 1965 1087680. 1948 197910. 1999 9575103. 1981 3408215. 1964 1072890. 1947 144088. 1997 8116760. 1980 3243675. 1963 1038477. 1946 142636. 80 35.2 YRS. 0.6442E+12 18 55 100.00 L0 42.5 YRS. 0.5923E+12 17 58 85.28 L0.5 38.9 YRS. 0.6029E+12 17 58 91.36								
1998 9170086. 1981 3409534. 1964 1042604. 1947 141399. 1997 8164474. 1980 3241003. 1963 1009354. 1946 140430. DISP MEAN SSD IV REI 100.00 SIMULATED BALANCES YEAR BALANC								
DISP MEAN SSD IV REI R2.5 30.8 YRS 0.7342E+12 19 100.00		9618171.	1982			-		
DISP MEAN SSD TV REI R2.5 30.8 YRS 0.7342E+12 19 100.00	1998	9170086.	1981	3409534	. 1964	1042604	1. 1947	141399.
R2.5 30.8 YRS. 0.7342E+12 19 100.00 SIMULATED BALANCES YEAR BALANCES YEAR BALANCES YEAR BALANCES 2013 21086836. 1996 7240715. 1979 2919482. 1962 1016649. 2012 20624412. 1995 6644393. 1978 2759379. 1961 992362. 2011 19152136. 1994 5943907. 1977 2567785. 1960 904630. 2010 17558305. 1993 5680405. 1976 2396712. 1959 829532. 2009 17132168. 1992 5416746. 1975 2227357. 1958 786766. 2008 16902894. 1991 5136769. 1974 2143742. 1957 740301. 2007 16287136. 1990 4747151. 1973 2017772. 1956 694476. 2006 15504639. 1989 4395254. 1972 1850783. 1955 658213. 2005 14583979. 1988 4260846. 1971 1767863. 1954 615677. 2004 13636690. 1987 4136615. 1970 1586387. 1953 579162. 2003 12943134. 1986 3990378. 1969 1474654. 1952 547633. 2002 11989090. 1985 3886519. 1968 1376625. 1951 519134. 2001 10874447. 1984 3742285. 1967 1195362. 1950 499742. 2000 10280527. 1983 3616464. 1966 1156584. 1949 481905. 1999 9575103. 1982 3532984. 1965 1087680. 1948 197910. 1998 9124440. 1981 3408215. 1964 1072890. 1947 144088. 1997 8116760. 1980 3243675. 1963 1038477. 1946 142636. 80 35.2 YRS. 0.6942E+12 18 55 100.00 LO 42.5 YRS. 0.5923E+12 17 58 85.28 LO.5 38.9 YRS. 0.6029E+12 17 58 91.36 R1 36.2 YRS. 0.5837E+12 17 58 100.00	1997	8164474.	1980	3241003	. 1963	1009354	1. 1946	140430.
R2.5 30.8 YRS. 0.7342E+12 19 100.00 SIMULATED BALANCES YEAR BALANCES YEAR BALANCES YEAR BALANCES 2013 21086836. 1996 7240715. 1979 2919482. 1962 1016649. 2012 20624412. 1995 6644393. 1978 2759379. 1961 992362. 2011 19152136. 1994 5943907. 1977 2567785. 1960 904630. 2010 17558305. 1993 5680405. 1976 2396712. 1959 829532. 2009 17132168. 1992 5416746. 1975 2227357. 1958 786766. 2008 16902894. 1991 5136769. 1974 2143742. 1957 740301. 2007 16287136. 1990 4747151. 1973 2017772. 1956 694476. 2006 15504639. 1989 4395254. 1972 1850783. 1955 658213. 2005 14583979. 1988 4260846. 1971 1767863. 1954 615677. 2004 13636690. 1987 4136615. 1970 1586387. 1953 579162. 2003 12943134. 1986 3990378. 1969 1474654. 1952 547633. 2002 11989090. 1985 3886519. 1968 1376625. 1951 519134. 2001 10874447. 1984 3742285. 1967 1195362. 1950 499742. 2000 10280527. 1983 3616464. 1966 1156584. 1949 481905. 1999 9575103. 1982 3532984. 1965 1087680. 1948 197910. 1998 9124440. 1981 3408215. 1964 1072890. 1947 144088. 1997 8116760. 1980 3243675. 1963 1038477. 1946 142636. 80 35.2 YRS. 0.6942E+12 18 55 100.00 LO 42.5 YRS. 0.5923E+12 17 58 85.28 LO.5 38.9 YRS. 0.6029E+12 17 58 91.36 R1 36.2 YRS. 0.5837E+12 17 58 100.00	DISP	MEA	N	SSD		TV	RET	
SIMULATED BALANCES YEAR BALANCES YEAR BALANCES YEAR BALANCES YEAR BALANCES YEAR BALANCES YEAR BALANCES PEAR DALANCES PEAR BALANCES PEAR DALANCES PEAR <					E±12 .			00
YEAR BALANCES YEAR BALANCES YEAR BALANCES YEAR BALANCES PARR BALANCES PARR BALANCES PARR BALANCES PARR BALANCES PARR BALANCES 1994 1964 1975 2919482 1962 1016649 2012 2012 1962 1912 1961 992362 2011 19152136 1994 5943907 1977 2567785 1960 904630 2010 17558305 1993 5680405 1976 2396712 1959 829532 2009 17132168 1992 5416746 1975 2227357 1958 786766 2008 16902894 1991 5136769 1974 2143742 1957 740301 2007 16287136 1990 4747151 1973 20177772 1956 694476 2007 16287136 1990 4747151 1973 20177772 1956 694476 2002 14583979 1988 4260846 1971 1767863 1954 615677 2				0.7542	D:12	19	100.	00
2013				RATANCES	VEAR	RATANCES	YEAR	RATANCES
2012 20624412. 1995 6644393. 1978 2759379. 1961 992362. 2011 19152136. 1994 5943907. 1977 2567785. 1960 904630. 2010 17558305. 1993 5680405. 1976 2396712. 1959 829532. 2009 17132168. 1992 5416746. 1975 2227357. 1958 786766. 2008 16902894. 1991 5136769. 1974 2143742. 1957 740301. 2007 16287136. 1990 4747151. 1973 2017772. 1956 694476. 2006 15504639. 1989 4395254. 1972 1850783. 1955 658213. 2005 14583979. 1988 4260846. 1971 1767863. 1954 615677. 2004 13636690. 1987 4136615. 1970 1586387. 1953 579162. 2003 12943134. 1986 3990378. 1969 1474654. 1952 547633. 2002 11989090. 1985 3886519. 1968 1376625. 1951 519134. 2001 10874447. 1984 3742285. 1967 1195362. 1950 499742. 2000 10280527. 1983 3616464. 1966 1156584. 1949 481905. 1999 9575103. 1982 3532984. 1965 1087680. 1948 197910. 1998 9124440. 1981 3408215. 1964 1072890. 1947 144088. 1997 8116760. 1980 3243675. 1963 1038477. 1946 142636. 80 35.2 YRS. 0.6619E+12 18 55 100.00 L0 42.5 YRS. 0.5923E+12 17 58 85.28 L0.5 38.9 YRS. 0.6029E+12 17 58 91.36 R1 36.2 YRS. 0.5837E+12 17 58 100.00								
2011 19152136. 1994 5943907. 1977 2567785. 1960 904630. 2010 17558305. 1993 5680405. 1976 2396712. 1959 829532. 2009 17132168. 1992 5416746. 1975 2227357. 1958 786766. 2008 16902894. 1991 5136769. 1974 2143742. 1957 740301. 2007 16287136. 1990 4747151. 1973 2017772. 1956 694476. 2006 15504639. 1989 4395254. 1972 1850783. 1955 658213. 2005 14583979. 1988 4260846. 1971 1767863. 1954 615677. 2004 13636690. 1987 4136615. 1970 1586387. 1953 579162. 2003 12943134. 1986 3990378. 1969 1474654. 1952 547633. 2002 11989090. 1985 3886519. 1968 1376625. 1951 519134. 2001 10874447. 1984 3742285. 1967 1195362. 1950 499742. 2001 10280527. 1983 3616464. 1966 1156584. 1949 481905. 1999 9575103. 1982 3532984. 1965 1087680. 1948 197910. 1998 9124440. 1981 3408215. 1964 1072890. 1947 144088. 1997 8116760. 1980 3243675. 1963 1038477. 1946 142636. 80 38.9 YRS. 0.6029E+12 17 58 91.36 R1 36.2 YRS. 0.5923E+12 17 58 91.36 R1 36.2 YRS. 0.5837E+12 17 58 100.00								
2010 17558305. 1993 5680405. 1976 2396712. 1959 829532. 2009 17132168. 1992 5416746. 1975 2227357. 1958 786766. 2008 16902894. 1991 5136769. 1974 2143742. 1957 740301. 2007 16287136. 1990 4747151. 1973 2017772. 1956 694476. 2006 15504639. 1989 4395254. 1972 1850783. 1955 658213. 2005 14583979. 1988 4260846. 1971 1767863. 1954 615677. 2004 13636690. 1987 4136615. 1970 1586387. 1953 579162. 2003 12943134. 1986 3990378. 1969 1474654. 1952 547633. 2002 11989090. 1985 3886519. 1968 1376625. 1951 519134. 2001 10874447. 1984 3742285. 1967 1195362. 1950 499742. 2000 10280527. 1983 3616464. 1966 1156584. 1949 481905. 1999 9575103. 1982 3532984. 1965 1087680. 1948 197910. 1998 9124440. 1981 3408215. 1964 1072890. 1947 144088. 1997 8116760. 1980 3243675. 1963 1038477. 1946 142636. S0 35.2 YRS. 0.6442E+12 18 55 100.00 S0.5 33.3 YRS. 0.6619E+12 18 55 100.00 S0.5 38.9 YRS. 0.5923E+12 17 58 85.28 LO.5 38.9 YRS. 0.6029E+12 17 58 91.36 R1 36.2 YRS. 0.5837E+12 17 58 100.00								
2009 17132168. 1992 5416746. 1975 2227357. 1958 786766. 2008 16902894. 1991 5136769. 1974 2143742. 1957 740301. 2007 16287136. 1990 4747151. 1973 2017772. 1956 694476. 2006 15504639. 1989 4395254. 1972 1850783. 1955 658213. 2005 14583979. 1988 4260846. 1971 1767863. 1954 615677. 2004 13636690. 1987 4136615. 1970 1586387. 1953 579162. 2003 12943134. 1986 3990378. 1969 1474654. 1952 547633. 2002 11989090. 1985 3886519. 1968 1376625. 1951 519134. 2001 10874447. 1984 3742285. 1967 1195362. 1950 499742. 2000 10280527. 1983 3616464. 1966 1156584. 1949 481905. 1999 9575103. 1982 3532984. 1965 1087680. 1948 197910. 1998 9124440. 1981 3408215. 1964 1072890. 1947 144088. 1997 8116760. 1980 3243675. 1963 1038477. 1946 142636. 80 35.2 YRS. 0.5923E+12 17 58 85.28 L0.5 38.9 YRS. 0.6029E+12 17 58 91.36 R1 36.2 YRS. 0.5837E+12 17 58 100.00								
2008 16902894. 1991 5136769. 1974 2143742. 1957 740301. 2007 16287136. 1990 4747151. 1973 2017772. 1956 694476. 2006 15504639. 1989 4395254. 1972 1850783. 1955 658213. 2005 14583979. 1988 4260846. 1971 1767863. 1954 615677. 2004 13636690. 1987 4136615. 1970 1586387. 1953 579162. 2003 12943134. 1986 3990378. 1969 1474654. 1952 547633. 2002 11989090. 1985 3886519. 1968 1376625. 1951 519134. 2001 10874447. 1984 3742285. 1967 1195362. 1950 499742. 2000 10280527. 1983 3616464. 1966 1156584. 1949 481905. 1999 9575103. 1982 3532984. 1965 1087680. 1948 197910. 1998 9124440. 1981 3408215. 1964 1072890. 1947 144088. 1997 8116760. 1980 3243675. 1963 1038477. 1946 142636. 80 35.2 YRS. 0.6442E+12 18 55 100.00 80.5 38.9 YRS. 0.6029E+12 17 58 85.28 L0.5 38.9 YRS. 0.6029E+12 17 58 91.36 R1 36.2 YRS. 0.5837E+12 17 58 100.00								
2007 16287136. 1990 4747151. 1973 2017772. 1956 694476. 2006 15504639. 1989 4395254. 1972 1850783. 1955 658213. 2005 14583979. 1988 4260846. 1971 1767863. 1954 615677. 2004 13636690. 1987 4136615. 1970 1586387. 1953 579162. 2003 12943134. 1986 3990378. 1969 1474654. 1952 547633. 2002 11989090. 1985 3886519. 1968 1376625. 1951 519134. 2001 10874447. 1984 3742285. 1967 1195362. 1950 499742. 2000 10280527. 1983 3616464. 1966 1156584. 1949 481905. 1999 9575103. 1982 3532984. 1965 1087680. 1948 197910. 1998 9124440. 1981 3408215. 1964 1072890. 1947 144088. 1997 8116760. 1980 3243675. 1963 1038477. 1946 142636. S0 35.2 YRS. 0.6442E+12 18 55 100.00 L0 42.5 YRS. 0.5923E+12 17 58 85.28 L0.5 38.9 YRS. 0.6029E+12 17 58 91.36 R1 36.2 YRS. 0.5837E+12 17 58 100.00								
2006 15504639. 1989 4395254. 1972 1850783. 1955 658213. 2005 14583979. 1988 4260846. 1971 1767863. 1954 615677. 2004 13636690. 1987 4136615. 1970 1586387. 1953 579162. 2003 12943134. 1986 3990378. 1969 1474654. 1952 547633. 2002 11989090. 1985 3886519. 1968 1376625. 1951 519134. 2001 10874447. 1984 3742285. 1967 1195362. 1950 499742. 2000 10280527. 1983 3616464. 1966 1156584. 1949 481905. 1999 9575103. 1982 3532984. 1965 1087680. 1948 197910. 1998 9124440. 1981 3408215. 1964 1072890. 1947 144088. 1997 8116760. 1980 3243675. 1963 1038477. 1946 142636. S0 35.2 YRS. 0.66442E+12 18 55 100.00 L0 42.5 YRS. 0.5923E+12 17 58 85.28 L0.5 38.9 YRS. 0.6029E+12 17 58 91.36 R1 36.2 YRS. 0.5837E+12 17 58 100.00								
2005								
2004 13636690. 1987 4136615. 1970 1586387. 1953 579162. 2003 12943134. 1986 3990378. 1969 1474654. 1952 547633. 2002 11989090. 1985 3886519. 1968 1376625. 1951 519134. 2001 10874447. 1984 3742285. 1967 1195362. 1950 499742. 2000 10280527. 1983 3616464. 1966 1156584. 1949 481905. 1999 9575103. 1982 3532984. 1965 1087680. 1948 197910. 1998 9124440. 1981 3408215. 1964 1072890. 1947 144088. 1997 8116760. 1980 3243675. 1963 1038477. 1946 142636. S0 35.2 YRS. 0.6442E+12 18 55 100.00 S0.5 33.3 YRS. 0.6619E+12 18 55 100.00 L0 42.5 YRS. 0.5923E+12 17 58 85.28 L0.5 38.9 YRS. 0.6029E+12 17 58 91.36 R1 36.2 YRS. 0.5837E+12 17 58 100.00								
2003 12943134. 1986 3990378. 1969 1474654. 1952 547633. 2002 11989090. 1985 3886519. 1968 1376625. 1951 519134. 2001 10874447. 1984 3742285. 1967 1195362. 1950 499742. 2000 10280527. 1983 3616464. 1966 1156584. 1949 481905. 1999 9575103. 1982 3532984. 1965 1087680. 1948 197910. 1998 9124440. 1981 3408215. 1964 1072890. 1947 144088. 1997 8116760. 1980 3243675. 1963 1038477. 1946 142636. S0 35.2 YRS. 0.6442E+12 18 55 100.00 L0 42.5 YRS. 0.5923E+12 17 58 85.28 L0.5 38.9 YRS. 0.6029E+12 17 58 91.36 R1 36.2 YRS. 0.5837E+12 17 58 100.00								
2002 11989090. 1985 3886519. 1968 1376625. 1951 519134. 2001 10874447. 1984 3742285. 1967 1195362. 1950 499742. 2000 10280527. 1983 3616464. 1966 1156584. 1949 481905. 1999 9575103. 1982 3532984. 1965 1087680. 1948 197910. 1998 9124440. 1981 3408215. 1964 1072890. 1947 144088. 1997 8116760. 1980 3243675. 1963 1038477. 1946 142636. S0 35.2 YRS. 0.6442E+12 18 55 100.00 S0.5 33.3 YRS. 0.6619E+12 18 55 100.00 L0 42.5 YRS. 0.5923E+12 17 58 85.28 L0.5 38.9 YRS. 0.6029E+12 17 58 91.36 R1 36.2 YRS. 0.5837E+12 17 58 100.00								
2001 10874447. 1984 3742285. 1967 1195362. 1950 499742. 2000 10280527. 1983 3616464. 1966 1156584. 1949 481905. 1999 9575103. 1982 3532984. 1965 1087680. 1948 197910. 1998 9124440. 1981 3408215. 1964 1072890. 1947 144088. 1997 8116760. 1980 3243675. 1963 1038477. 1946 142636. S0 35.2 YRS. 0.6442E+12 18 55 100.00 S0.5 33.3 YRS. 0.6619E+12 18 55 100.00 L0 42.5 YRS. 0.5923E+12 17 58 85.28 L0.5 38.9 YRS. 0.6029E+12 17 58 91.36 R1 36.2 YRS. 0.5837E+12 17 58 100.00								
2000 10280527. 1983 3616464. 1966 1156584. 1949 481905. 1999 9575103. 1982 3532984. 1965 1087680. 1948 197910. 1998 9124440. 1981 3408215. 1964 1072890. 1947 144088. 1997 8116760. 1980 3243675. 1963 1038477. 1946 142636. S0 35.2 YRS. 0.6442E+12 18 55 100.00 S0.5 33.3 YRS. 0.6619E+12 18 55 100.00 L0 42.5 YRS. 0.5923E+12 17 58 85.28 L0.5 38.9 YRS. 0.6029E+12 17 58 91.36 R1 36.2 YRS. 0.5837E+12 17 58 100.00								
1999 9575103. 1982 3532984. 1965 1087680. 1948 197910. 1998 9124440. 1981 3408215. 1964 1072890. 1947 144088. 1997 8116760. 1980 3243675. 1963 1038477. 1946 142636. S0 35.2 YRS. 0.6442E+12 18 55 100.00 S0.5 33.3 YRS. 0.6619E+12 18 55 100.00 L0 42.5 YRS. 0.5923E+12 17 58 85.28 L0.5 38.9 YRS. 0.6029E+12 17 58 91.36 R1 36.2 YRS. 0.5837E+12 17 58 100.00								
1998 9124440. 1981 3408215. 1964 1072890. 1947 144088. 1997 8116760. 1980 3243675. 1963 1038477. 1946 142636. S0 35.2 YRS. 0.6442E+12 18 55 100.00 S0.5 33.3 YRS. 0.6619E+12 18 55 100.00 L0 42.5 YRS. 0.5923E+12 17 58 85.28 L0.5 38.9 YRS. 0.6029E+12 17 58 91.36 R1 36.2 YRS. 0.5837E+12 17 58 100.00								
1997 8116760. 1980 3243675. 1963 1038477. 1946 142636. S0 35.2 YRS. 0.6442E+12 18 55 100.00 S0.5 33.3 YRS. 0.6619E+12 18 55 100.00 L0 42.5 YRS. 0.5923E+12 17 58 85.28 L0.5 38.9 YRS. 0.6029E+12 17 58 91.36 R1 36.2 YRS. 0.5837E+12 17 58 100.00			1982					
S0 35.2 YRS. 0.6442E+12 18 55 100.00 S0.5 33.3 YRS. 0.6619E+12 18 55 100.00 L0 42.5 YRS. 0.5923E+12 17 58 85.28 L0.5 38.9 YRS. 0.6029E+12 17 58 91.36 R1 36.2 YRS. 0.5837E+12 17 58 100.00	1998	9124440.	1981	3408215	. 1964	1072890). 1947	
S0.5 33.3 YRS. 0.6619E+12 18 55 100.00 L0 42.5 YRS. 0.5923E+12 17 58 85.28 L0.5 38.9 YRS. 0.6029E+12 17 58 91.36 R1 36.2 YRS. 0.5837E+12 17 58 100.00	1997	8116760.	1980	3243675	. 1963	1038477	7. 1946	142636.
S0.5 33.3 YRS. 0.6619E+12 18 55 100.00 L0 42.5 YRS. 0.5923E+12 17 58 85.28 L0.5 38.9 YRS. 0.6029E+12 17 58 91.36 R1 36.2 YRS. 0.5837E+12 17 58 100.00						·		
S0.5 33.3 YRS. 0.6619E+12 18 55 100.00 L0 42.5 YRS. 0.5923E+12 17 58 85.28 L0.5 38.9 YRS. 0.6029E+12 17 58 91.36 R1 36.2 YRS. 0.5837E+12 17 58 100.00								
S0.5 33.3 YRS. 0.6619E+12 18 55 100.00 L0 42.5 YRS. 0.5923E+12 17 58 85.28 L0.5 38.9 YRS. 0.6029E+12 17 58 91.36 R1 36.2 YRS. 0.5837E+12 17 58 100.00	S0	35.2 YRS	. 0.	6442E+12	18	55	100.00)
LO.5 38.9 YRS. 0.6029E+12 17 58 91.36 R1 36.2 YRS. 0.5837E+12 17 58 100.00	S 0.5	33.3 YRS	. 0.	6619E+12	18	55	100.00)
LO.5 38.9 YRS. 0.6029E+12 17 58 91.36 R1 36.2 YRS. 0.5837E+12 17 58 100.00	T 0	40 5 275	^	E002E, 10	4 173	50	05 00	
R1 36.2 YRS. 0.5837E+12 17 58 100.00								
	₽0.2	38.9 YKS	. 0.	0UZ 3E+1Z	Τ/	38	91.36	1
	R1	36.2 YRS	. 0.	5837E+12	17	58	100.00)
				6176E+12		58	100.00)

Shelby Energy Cooperative August 2, 2014

CARRIERS 030 Shelby Energy Cooperative ACCOUNT 365 Overhead Conductors & Devices

- ACCOUNT CONTROL INFORMATION -

EARLIEST ADDITION = 1941 LATEST ADDITION = 2013

EARLIEST BALANCE = 1946 LATEST BALANCE = 2013 EARLIEST RETIREMENT = 1946 LATEST RETIREMENT = 2013

INPUT = ADD & RET

SIMULATED PLANT RECORD ANALYSIS SIMULATED BALANCE METHOD

Shelby Energy Cooperative August 2, 2014

CARRIERS 030 Shelby Energy Cooperative

ACCOUNT 365 Overhead Conductors & Devices

ANALYSIS BAND = 1946 THRU 2013 INCREMENT = 1

CII	n tre	IV	CI	REI
S0	RVE - 35.2	18	55	100.00
	- 33.3.	18	55	100.00
\$0.5 \$1	- 31.9	18	55	100.00
S1.5	- 31.0	19	52	100.00
S2.5	- 30.0	19	52	100.00
S2.5	- 29.4	19	52	100.00
S2.3	- 28.9	18	55	100.00
S4	- 28.2	18	55	100.00
S5	- 28.0	19	52	100.00
S6	- 27.9	21	47	100.00
SQ	- 30.4	47	21	100.00
ΔŲ	- 50.4	47	21	100.00
F0	- 42.5	17	58	85.28
L0.5	- 38.9	17	58	91.36
L1	- 36.0	18	55	96.01
L1.5	- 34.1	17	58	98.22
L2	- 32.2	17	58	99.58
L2.5	- 31.1	17	58	99.89
L3	- 30.0	17	58	100.00
L4	- 28.6	18	55	100.00
L 5	- 28.2	18	55	100.00
R1	- 36.2	17	58	100.00
R1.5	- 34.1	17	58	100.00
R2	- 32.1	18	55	100.00
R2.5	- 30.8	19	52	100.00
R3	- 29.6	20	50	100.00
R4	- 28.6	19	52	100.00
R5	- 28.1	19	52	100.00
01	- 43.7	16	62	82.87
02	- 49.3	16	62	78.14
03	- 68.0	15	66	66.55
04	- 90.0	15	66	62.10
- •	55.0			52.10

```
August 2, 2014
 XXù
                                                (X) CURVE OVERLAP
                                               (ù) SO 35.2
95! XXXù
                                                     42.5
90!
    +XX
                                                (+) LO
85!
      +XX
                                               (*) R1
                                                     36.2
80!
        +XX
75!
         +X*
70!
           X**
65!
           XX*
60!
             XX
55!
              ùX+
50!
               ùXX
45!
                ùX+
40!
                 ù*++
35!
                  ù* +++
30!
                   ùΧ
25!
                    х*
                     ùΧ
20!
15!
10!
                       XX
5!
                         XXX
00+ 10+ 20+ 30+ 40+ 50+ 60+ 70+ 80+ 90+ 100+ 110+ 120+ 130+ 140+ 150+
```

Shelby Energy Cooperative August 2, 2014

030 Shelby Energy Cooperative CARRIERS

ACCOUNT 366 Underground Conduit

- ACCOUNT CONTROL INFORMATION -

EARLIEST	ADDITION	= 1971	LATEST	ADDITION	= 2002
EARLIEST	BALANCE	= 1978	LATEST	BALANCE	= 2013

EARLIEST RETIREMENT = 1978 LATEST RETIREMENT = 2001 INPUT = ADD & RET

SIMULATED PLANT RECORD ANALYSIS

Shelby Energy Cooperative August 2, 2014

SIMULATED BALANCE METHOD

CARRIERS 030 Shelby Energy Cooperative 366 Underground Conduit ACCOUNT

INCREMENT = 1 ANALYSIS BAND = 1978 THRU 2013

			•				
DISP	MEAN	1	SSD		IV	REI	
S0	86.	.5 YRS.	0.1457E	+10	31	16	.96
SIMUL	ATED BALANCE	ES					
YEAR	BALANCES	YEAR	BALANCES	YEAR	BALANCES	YEAR	BALANCES
2013	299899.	2004	310990.	1995	2648	67. 198	6 56147.
2012	301308.	2003	311980.	1994	2550	95. 198	5 46330.
2011	302676.	2002	312916.	1993	2468	77. 198	4 45263.
2010	304001.	2001	313108.	1992	2110	89. 198	3 32616.
2009	305283.	2000	305436.	1991	1916	76. 198	2 32018.
2008	306519.	1999	292642	1990	1717	94. 198	1 30860.
2007	307710.	1998	285022.		1167	62. 198	0 20793.
2006	308853.	1997	273457.	1988	736	54. 197	9 15728.
2005	309947.	1996	267467.	1987	727	91. 197	8 14216.
DISP	MEAN	1	SSD		IV	REI	
DISP S1		N .7 YRS.	SSD 0.1857E	:+10	IV 35		.06
S1		.7 YRS.		+10			
S1	58.	.7 YRS.		YEAR	35 BALANCES	26 YEAR	.06 BALANCES
S1 SIMUL	58. ATED BALANCE	.7 YRS. ES YEAR	0.1857E	YEAR	35 BALANCES 2660	26 YEAR 43. 198	.06 BALANCES 6 56367.
S1 SIMUL YEAR	58. ATED BA L ANCE BALANCES	.7 YRS. ES YEAR	0.1857E	YEAR 1995	35 BALANCES	26 YEAR 43. 198	.06 BALANCES 6 56367.
S1 SIMUL YEAR 2013	58. ATED BALANCE BALANCES 298758.	.7 YRS. ES YEAR 2004 2003 2002	0.1857E BALANCES 313090. 314111. 315029.	YEAR 1995 1994 1993	35 BALANCES 2660	26 YEAR 43. 198 91. 198	BALANCES 56367. 5 46512. 4 45411.
S1 SIMUL YEAR 2013 2012	58. ATED BALANCE BALANCES 298758. 300830.	.7 YRS. ES YEAR 2004 2003	0.1857E BALANCES 313090. 314111.	YEAR 1995 1994 1993	35 BALANCES 2660- 2560	26 YEAR 43. 198 91. 198 04. 198	BALANCES 6 56367. 5 46512. 4 45411. 3 32735.
S1 SIMUL YEAR 2013 2012 2011	58. ATED BALANCE BALANCES 298758. 300830. 302779.	.7 YRS. ES YEAR 2004 2003 2002	0.1857E BALANCES 313090. 314111. 315029.	YEAR 1995 1994 1993 1992 1991	35 BALANCES 2660 2560 2477 2117 1922	YEAR 43. 198 91. 198 04. 198 66. 198 26. 198	BALANCES 6 56367. 5 46512. 4 45411. 3 32735. 2 32111.
S1 SIMUL YEAR 2013 2012 2011 2010	58. ATED BALANCE BALANCES 298758. 300830. 302779. 304608.	7 YRS. ES YEAR 2004 2003 2002 2001	0.1857E BALANCES 313090. 314111. 315029. 315160.	YEAR 1995 1994 1993 1992 1991 1990	35 BALANCES 2660 2560 2477 2117	YEAR 43. 198 91. 198 04. 198 66. 198 26. 198	BALANCES 6 56367. 5 46512. 4 45411. 3 32735. 2 32111. 1 30930.
S1 SIMUL YEAR 2013 2012 2011 2010 2009 2008 2007	58. ATED BALANCE BALANCES 298758. 300830. 302779. 304608. 306315. 307901. 309370.	.7 YRS. ES YEAR 2004 2003 2002 2001 2000	0.1857E BALANCES 313090. 314111. 315029. 315160. 307396. 294480. 286716.	YEAR 1995 1994 1993 1992 1991 1990 1989	35 BALANCES 2660 2560 2477 2117 1922 1722 1171	YEAR 43. 198 91. 198 04. 198 66. 198 26. 198 40. 198 31. 198	BALANCES 6 56367. 5 46512. 4 45411. 3 32735. 2 32111. 1 30930. 0 20845.
S1 SIMUL YEAR 2013 2012 2011 2010 2009 2008	58. ATED BALANCE BALANCES 298758. 300830. 302779. 304608. 306315. 307901.	7 YRS. ES YEAR 2004 2003 2002 2001 2000 1999	0.1857E BALANCES 313090. 314111. 315029. 315160. 307396. 294480.	YEAR 1995 1994 1993 1992 1991 1990 1989	35 BALANCES 2660 2560 2477 2117 1922 1722	YEAR 43. 198 91. 198 04. 198 66. 198 40. 198 31. 198 65. 197	BALANCES 6 56367. 5 46512. 4 45411. 3 32735. 2 32111. 1 30930. 0 20845. 9 15766.

DISP			SSD		IV	REI	
52		.4 YRS.	0.2216	E+10	39	40	.17
-	ATED BALANC		_				
YEAR	BALANCES	YEAR	BALANCES	YEAR	BALANCES	YEAR	BALANCES
2013	298348.	2004	315196		2667		
2012	301151.	2003	316112	_	25668		
2011	303693.	2002	316893		24819		
2010	305984.	2001	316865		21216		
2009	308036.	2000	308926		1925		
2008	309862.	1999	295832		17251		
2007	311476.	1998	287892		11735		
2006	312893.	1997	275997		7414		-
2005	314128.	1996	269675	. 1987	7320	01. 197	8 14249.
DISP	MEA	N	SSD	,	IA	REI	
S3	39	.9 YRS.	0.2483	E+10	41	60	.23
SIMUL	ATED BALANCI	ES					
YEAR	BALANCES	YEAR	BALANCES	YEAR	BALANCES	YEAR	BALANCES
2013	297596.	2004	316544	. 1995	26712	23. 198	6 56524.
2012	301173.	2003	317342	. 1994	25698	36. 198	5 46631.
2011	304297.	2002	317994	. 1993	24844	41. 198	4 45499.
2010	307003.	2001	317835	. 1992	21237	71. 198	3 32798.
2009	309328.	2000	309771	. 1991	19272	20. 198	2 32155.
2008	311311.	1999	296560	. 1990	17264	42. 198	1 30961.
2007	312989.	1998	288512	. 1989	11745	55. 198	0 20865.
2006	314398.	1997	276522	. 1988	7422	24. 197	9 15779.
2005	315572.	1996	270117	. 1987	7325	56. 197	8 14250.
DISP	MEA	N	SSD		IV	REI	
S4	35	.7 YRS.	SSD 0.2699	E+10	IV 43		.10
S4	35 ATED BALANCI	.7 YRS.		E+10			
S4	35	.7 YRS.		E+10 YEAR		86 YEAR	.10 BALANCES
S4 SIMUL	35 ATED BALANCI	.7 YRS. ES	0.2699	YEAR	43	86 YEAR	.10 BALANCES
S4 SIMUL YEAR	35 ATED BALANCI BALANCES	.7 YRS. ES YEAR	0.2699	YEAR 1995	43 BALANCES	86 YEAR 34. 198	BALANCES 6 56533.
S4 SIMUL YEAR 2013	35 ATED BALANCI BALANCES 297238.	.7 YRS. ES YEAR 2004	0.2699 BALANCES 317553	YEAR . 1995 . 1994	43 BALANCES 26738	86 YEAR 34. 198 38. 198	BALANCES 6 56533. 5 46636.
S4 SIMUL YEAR 2013 2012	35 ATED BALANCI BALANCES 297238. 301452.	.7 YRS. ES YEAR 2004 2003	0.2699 BALANCES 317553 318274	YEAR . 1995 . 1994 . 1993	43 BALANCES 26738 25718	86 YEAR 34. 198 38. 198 93. 198	BALANCES 6 56533. 5 46636. 4 45502.
S4 SIMUL YEAR 2013 2012 2011	35 ATED BALANCI BALANCES 297238. 301452. 304992.	.7 YRS. ES YEAR 2004 2003 2002	0.2699 BALANCES 317553 318274 318842	YEAR . 1995 . 1994 . 1993 . 1992	43 BALANCES 26738 25718 24859	86 YEAR 84. 198 38. 198 93. 198	BALANCES 6 56533. 5 46636. 4 45502. 3 32800.
S4 SIMUL YEAR 2013 2012 2011 2010	35 ATED BALANCI BALANCES 297238. 301452. 304992. 307953.	.7 YRS. ES YEAR 2004 2003 2002 2001	0.2699 BALANCES 317553 318274 318842 318594	YEAR . 1995 . 1994 . 1993 . 1992 . 1991	43 BALANCES 26738 25718 24859 21248	YEAR 34. 198 38. 198 93. 198 93. 198 90. 198	BALANCES 6 56533. 5 46636. 4 45502. 3 32800. 2 32156.
S4 SIMUL YEAR 2013 2012 2011 2010 2009	35 ATED BALANCI BALANCES 297238. 301452. 304992. 307953. 310419.	.7 YRS. ES YEAR 2004 2003 2002 2001 2000	0.2699 BALANCES 317553 318274 318842 318594 310439	YEAR . 1995 . 1994 . 1993 . 1992 . 1991 . 1990	43 BALANCES 26738 25718 24859 21248 19280	YEAR 34. 198 38. 198 93. 198 93. 198 90. 198	BALANCES 6 56533. 5 46636. 4 45502. 3 32800. 2 32156. 1 30961.
S4 SIMUL YEAR 2013 2012 2011 2010 2009 2008	35 ATED BALANCI BALANCES 297238. 301452. 304992. 307953. 310419. 312461.	.7 YRS. ES YEAR 2004 2003 2002 2001 2000 1999	0.2699 BALANCES 317553 318274 318842 318594 310439 297137	YEAR . 1995 . 1994 . 1993 . 1992 . 1991 . 1990 . 1989	43 BALANCES 26738 25718 24859 21248 19280 17269	YEAR 34. 198 38. 198 93. 198 93. 198 97. 198 93. 198	BALANCES 6 56533. 5 46636. 4 45502. 3 32800. 2 32156. 1 30961. 0 20865. 9 15779.
S4 SIMUL YEAR 2013 2012 2011 2010 2009 2008 2007	35 ATED BALANCI BALANCES 297238. 301452. 304992. 307953. 310419. 312461. 314145.	.7 YRS. ES YEAR 2004 2003 2002 2001 2000 1999 1998	0.2699 BALANCES 317553 318274 318842 318594 310439 297137 289001	YEAR . 1995 . 1994 . 1993 . 1992 . 1991 . 1990 . 1989 . 1988	43 BALANCES 26738 25718 24859 21248 19280 17269 11749	YEAR 34. 198 38. 198 33. 198 30. 198 97. 198 93. 198 48. 197	BALANCES 6 56533. 5 46636. 4 45502. 3 32800. 2 32156. 1 30961. 0 20865. 9 15779.
S4 SIMUL YEAR 2013 2012 2011 2010 2009 2008 2007 2006 2005	35 ATED BALANCI BALANCES 297238. 301452. 304992. 307953. 310419. 312461. 314145. 315525.	.7 YRS. ES YEAR 2004 2003 2002 2001 2000 1999 1998 1997 1996	0.2699 BALANCES 317553 318274 318842 318594 310439 297137 289001 276927 270446	YEAR . 1995 . 1994 . 1993 . 1992 . 1991 . 1990 . 1988	43 BALANCES 26738 25718 24859 21248 19280 17269 11749 7424 7320	YEAR 34. 198 38. 198 33. 198 30. 198 97. 198 93. 198 48. 197 72. 197	BALANCES 6 56533. 5 46636. 4 45502. 3 32800. 2 32156. 1 30961. 0 20865. 9 15779. 8 14250.
S4 SIMUL YEAR 2013 2012 2011 2010 2009 2008 2007 2006 2005	35 ATED BALANCI BALANCES 297238. 301452. 304992. 307953. 310419. 312461. 314145. 315525. 316647.	.7 YRS. ES YEAR 2004 2003 2002 2001 2000 1999 1998 1997 1996	0.2699 BALANCES 317553 318274 318842 318594 310439 297137 289001 276927 270446 SSD	YEAR . 1995 . 1994 . 1993 . 1992 . 1991 . 1990 . 1989 . 1988	43 BALANCES 26738 25718 24859 21248 19280 17269 11749 7424 7320	YEAR 34. 198 38. 198 33. 198 33. 198 97. 198 93. 198 48. 197 72. 197	BALANCES 6 56533. 5 46636. 4 45502. 3 32800. 2 32156. 1 30961. 0 20865. 9 15779. 8 14250.
S4 SIMUL YEAR 2013 2012 2011 2010 2009 2008 2007 2006 2005 DISP S5	35 ATED BALANCI BALANCES 297238. 301452. 304992. 307953. 310419. 312461. 314145. 315525. 316647. MEAN 33	.7 YRS. ES YEAR 2004 2003 2002 2001 2000 1999 1998 1997 1996	0.2699 BALANCES 317553 318274 318842 318594 310439 297137 289001 276927 270446	YEAR . 1995 . 1994 . 1993 . 1992 . 1991 . 1990 . 1989 . 1988	43 BALANCES 26738 25718 24859 21248 19280 17269 11749 7424 7320	YEAR 34. 198 38. 198 33. 198 33. 198 97. 198 93. 198 48. 197 72. 197	BALANCES 6 56533. 5 46636. 4 45502. 3 32800. 2 32156. 1 30961. 0 20865. 9 15779. 8 14250.
\$4 \$SIMUL YEAR 2013 2012 2011 2010 2009 2008 2007 2006 2005 DISP \$5 \$SIMUL	35 ATED BALANCI BALANCES 297238. 301452. 304992. 307953. 310419. 312461. 314145. 315525. 316647. MEAN 33 ATED BALANCI	.7 YRS. ES YEAR 2004 2003 2002 2001 2000 1999 1998 1997 1996	0.2699 BALANCES 317553 318274 318842 318594 310439 297137 289001 276927 270446 SSD 0.2829	YEAR . 1995 . 1994 . 1993 . 1992 . 1991 . 1990 . 1988 . 1987	43 BALANCES 26738 25718 24859 21248 19280 17269 11749 7424 7320	YEAR 34. 198 38. 198 33. 198 33. 198 30. 198 97. 198 93. 197 72. 197	BALANCES 6 56533. 5 46636. 4 45502. 3 32800. 2 32156. 1 30961. 0 20865. 9 15779. 8 14250.
\$4 \$SIMUL YEAR 2013 2012 2011 2010 2009 2008 2007 2006 2005 DISP \$5 \$SIMUL YEAR	35 ATED BALANCI BALANCES 297238. 301452. 304992. 307953. 310419. 312461. 314145. 315525. 316647. MEAN 33 ATED BALANCI BALANCES	.7 YRS. ES YEAR 2004 2003 2002 2001 2000 1999 1998 1997 1996 N. .7 YRS. ES	0.2699 BALANCES 317553 318274 318842 318594 310439 297137 289001 276927 270446 SSD 0.2829 BALANCES	YEAR . 1995 . 1994 . 1993 . 1992 . 1991 . 1990 . 1988 . 1987 E+10	43 BALANCES 26738 25718 24859 21248 19280 17269 11749 7424 7320 IV 44 BALANCES	YEAR YEAR YEAR YEAR YEAR YEAR	BALANCES 6 56533. 5 46636. 4 45502. 3 32800. 2 32156. 1 30961. 0 20865. 9 15779. 8 14250.
S4 SIMUL YEAR 2013 2012 2011 2010 2009 2008 2007 2006 2005 DISP S5 SIMUL YEAR 2013	35 ATED BALANCI BALANCES 297238. 301452. 304992. 307953. 310419. 312461. 314145. 315525. 316647. MEAR 33 ATED BALANCI BALANCES 297110.	7 YRS. ES YEAR 2004 2003 2002 2001 2000 1999 1998 1997 1996 N .7 YRS. ES YEAR 2004	0.2699 BALANCES 317553 318274 318842 318594 310439 297137 289001 276927 270446 SSD 0.2829 BALANCES 318224	YEAR . 1995 . 1994 . 1992 . 1991 . 1990 . 1988 . 1987 E+10 YEAR . 1995	43 BALANCES 26738 25718 24859 21248 19280 17269 11749 7424 7320 IV 44 BALANCES 26747	YEAR 34. 198 38. 198 33. 198 33. 198 33. 198 37. 198 48. 197 72. 197 REI 98 YEAR 73. 198	BALANCES 6 56533. 5 46636. 4 45502. 3 32800. 2 32156. 1 30961. 0 20865. 9 15779. 8 14250. .69 BALANCES 6 56533.
S4 SIMUL YEAR 2013 2012 2011 2010 2009 2008 2007 2006 2005 DISP S5 SIMUL YEAR 2013 2012	35 ATED BALANCI BALANCES 297238. 301452. 304992. 307953. 310419. 312461. 314145. 315525. 316647. MEAN 33 ATED BALANCI BALANCES 297110. 301292.	7 YRS. ES YEAR 2004 2003 2002 2001 2000 1999 1998 1997 1996 N .7 YRS. ES YEAR 2004 2003	0.2699 BALANCES 317553 318274 318842 318594 310439 297137 289001 276927 270446 SSD 0.2829 BALANCES 318224 318939	YEAR . 1995 . 1994 . 1992 . 1991 . 1990 . 1988 . 1987 E+10 YEAR . 1995 . 1994	43 BALANCES 26738 25718 24859 21248 19280 17269 11749 7424 7327 IV 44 BALANCES 26747 25724	YEAR 34. 198 38. 198 33. 198 33. 198 33. 198 37. 198 48. 197 72. 197 REI 98 YEAR 73. 198 44. 198	BALANCES 6 56533. 5 46636. 4 45502. 3 32800. 2 32156. 1 30961. 0 20865. 9 15779. 8 14250. .69 BALANCES 6 56533. 5 46636.
S4 SIMUL YEAR 2013 2012 2011 2010 2009 2008 2007 2006 2005 DISP S5 SIMUL YEAR 2013 2012 2011	35 ATED BALANCI BALANCES 297238. 301452. 304992. 307953. 310419. 312461. 314145. 315525. 316647. MEAN 33 ATED BALANCI BALANCES 297110. 301292. 304854.	7 YRS. ES YEAR 2004 2002 2001 2000 1999 1998 1997 1996 N. 7 YRS. ES YEAR 2004 2003 2002	0.2699 BALANCES 317553 318274 318842 318594 310439 297137 289001 276927 270446 SSD 0.2829 BALANCES 318224 318939 319461	YEAR . 1995 . 1994 . 1992 . 1991 . 1990 . 1988 . 1987 E+10 YEAR . 1995 . 1994 . 1993	43 BALANCES 26738 25718 24859 21248 19280 17269 11749 7424 7327 IV 44 BALANCES 26747 25724 24862	YEAR 34. 198 38. 198 33. 198 33. 198 33. 198 33. 198 48. 197 72. 197 REI 98 YEAR 73. 198 44. 198 26. 198	BALANCES 6 56533. 5 46636. 4 45502. 3 32800. 2 32156. 1 30961. 0 20865. 9 15779. 8 14250. .69 BALANCES 6 56533. 5 46636. 4 45502.
S4 SIMUL YEAR 2013 2012 2011 2010 2009 2008 2007 2006 2005 DISP S5 SIMUL YEAR 2013 2012 2011 2010	35 ATED BALANCI BALANCES 297238. 301452. 304992. 307953. 310419. 312461. 314145. 315525. 316647. MEAN 33 ATED BALANCI BALANCES 297110. 301292. 304854. 307901.	7 YRS. ES YEAR 2004 2003 2002 2001 2000 1999 1998 1997 1996 N .7 YRS. ES YEAR 2004 2003 2002 2001	0.2699 BALANCES 317553 318274 318842 318594 310439 297137 289001 276927 270446 SSD 0.2829 BALANCES 318224 318939 319461 319140	YEAR . 1995 . 1994 . 1992 . 1991 . 1990 . 1988 . 1987 E+10 YEAR . 1995 . 1994 . 1993 . 1992	43 BALANCES 26738 25718 24859 21248 19280 17269 11749 7424 7327 IV 44 BALANCES 26747 25724 24862 21250	YEAR 34. 198 38. 198 33. 198 33. 198 33. 198 34. 197 72. 197 REI 98 YEAR 73. 198 44. 198 26. 198 01. 198	BALANCES 6 56533. 5 46636. 4 45502. 3 32800. 2 32156. 1 30961. 0 20865. 9 15779. 8 14250. .69 BALANCES 6 56533. 5 46636. 4 45502. 3 32800.
S4 SIMUL YEAR 2013 2012 2011 2010 2009 2008 2007 2006 2005 DISP SS SIMUL YEAR 2013 2012 2011 2010 2009	35 ATED BALANCIS BALANCES 297238. 301452. 304992. 307953. 310419. 312461. 314145. 315525. 316647. MEAN 33 ATED BALANCIS BALANCES 297110. 301292. 304854. 307901. 310503.	7 YRS. ES YEAR 2004 2002 2001 2000 1999 1998 1997 1996 N 7 YRS. ES YEAR 2004 2003 2002 2001 2000	0.2699 BALANCES 317553 318274 318842 318594 310439 297137 289001 276927 270446 SSD 0.2829 BALANCES 318224 318939 319461 319140 310894	YEAR . 1995 . 1994 . 1992 . 1991 . 1989 . 1987 E+10 YEAR . 1995 . 1994 . 1993 . 1992 . 1991	43 BALANCES 26738 25718 24859 21248 19280 17269 11749 7424 7327 IV 44 BALANCES 26747 25724 24862 21250 19283	YEAR 34. 198 38. 198 33. 198 33. 198 33. 198 37. 198 48. 197 72. 197 REI 98 YEAR 73. 198 44. 198 26. 198 01. 198	BALANCES 6 56533. 5 46636. 4 45502. 3 32800. 2 32156. 1 30961. 0 20865. 9 15779. 8 14250. BALANCES 6 56533. 5 46636. 4 45502. 3 32800. 2 32156.
S4 SIMUL YEAR 2013 2012 2011 2010 2009 2008 2007 2006 2005 DISP S5 SIMUL YEAR 2013 2012 2011 2010 2009 2008	35 ATED BALANCIS BALANCES 297238. 301452. 304992. 307953. 310419. 312461. 314145. 315525. 316647. MEAN 33 ATED BALANCIS BALANCES 297110. 301292. 304854. 307901. 310503. 312708.	7 YRS. ES YEAR 2004 2003 2002 2001 2000 1999 1998 1997 1996 N .7 YRS. ES YEAR 2004 2003 2002 2001 2000 1999	0.2699 BALANCES 317553 318274 318842 318594 310439 297137 289001 276927 270446 SSD 0.2829 BALANCES 318224 318939 319461 319140 310894 297499	YEAR . 1995 . 1994 . 1992 . 1991 . 1988 . 1987 E+10 YEAR . 1995 . 1994 . 1993 . 1992 . 1991 . 1990	43 BALANCES 26738 25718 24859 21248 19280 17269 11749 7424 7327 IV 44 BALANCES 26747 25724 24862 21250 19283 17270	YEAR 34. 198 38. 198 33. 198 33. 198 33. 198 34. 197 72. 197 REI 98 YEAR 73. 198 44. 198 26. 198 01. 198 10. 198	BALANCES 6 56533. 5 46636. 4 45502. 3 32800. 2 32156. 1 30961. 0 20865. 9 15779. 8 14250. BALANCES 6 56533. 5 46636. 4 45502. 3 32800. 2 32156. 1 30961.
S4 SIMUL YEAR 2013 2012 2011 2010 2009 2008 2007 2006 2005 DISP SS SIMUL YEAR 2013 2012 2011 2010 2009 2008 2007	35 ATED BALANCIS BALANCES 297238. 301452. 304992. 307953. 310419. 312461. 314145. 315525. 316647. MEAN 33 ATED BALANCIS BALANCES 297110. 301292. 304854. 307901. 310503. 312708. 314551.	7 YRS. ES YEAR 2004 2002 2001 2000 1999 1998 1997 1996 N 7 YRS. ES YEAR 2004 2003 2002 2001 2000 1999 1998	0.2699 BALANCES 317553 318274 318842 318594 310439 297137 289001 276927 270446 SSD 0.2829 BALANCES 318224 318939 319461 319140 310894 297499 289275	YEAR . 1995 . 1994 . 1992 . 1991 . 1989 . 1987 E+10 YEAR . 1995 . 1994 . 1993 . 1992 . 1991 . 1990 . 1989	43 BALANCES 26738 25718 24859 21248 19280 17269 11749 7424 7327 IV 44 BALANCES 26747 25724 24862 21250 19283 17270 11749	YEAR 34. 198 38. 198 33. 198 33. 198 33. 198 34. 197 72. 197 REI 98 YEAR 73. 198 44. 198 26. 198 10. 198 10. 198 10. 198	BALANCES 6 56533. 5 46636. 4 45502. 3 32800. 2 32156. 1 30961. 0 20865. 9 15779. 8 14250. BALANCES 6 56533. 5 46636. 4 45502. 3 32800. 2 32156. 1 30961. 0 20865.
S4 SIMUL YEAR 2013 2012 2011 2010 2009 2008 2007 2006 2005 DISP S5 SIMUL YEAR 2013 2012 2011 2010 2009 2008	35 ATED BALANCIS BALANCES 297238. 301452. 304992. 307953. 310419. 312461. 314145. 315525. 316647. MEAN 33 ATED BALANCIS BALANCES 297110. 301292. 304854. 307901. 310503. 312708.	7 YRS. ES YEAR 2004 2003 2002 2001 2000 1999 1998 1997 1996 N .7 YRS. ES YEAR 2004 2003 2002 2001 2000 1999	0.2699 BALANCES 317553 318274 318842 318594 310439 297137 289001 276927 270446 SSD 0.2829 BALANCES 318224 318939 319461 319140 310894 297499	YEAR . 1995 . 1994 . 1992 . 1991 . 1988 . 1987 E+10 YEAR . 1995 . 1994 . 1993 . 1992 . 1991 . 1990 . 1988	43 BALANCES 26738 25718 24859 21248 19280 17269 11749 7424 7327 IV 44 BALANCES 26747 25724 24862 21250 19283 17270	YEAR 34. 198 38. 198 33. 198 33. 198 30. 198 97. 198 93. 197 72. 197 REI 98 YEAR 73. 198 44. 198 26. 198 10. 198 10. 198 10. 198 10. 198 49. 197	BALANCES 6 56533. 5 46636. 4 45502. 3 32800. 2 32156. 1 30961. 0 20865. 9 15779. 8 14250. BALANCES 6 56533. 5 46636. 4 45502. 3 32800. 2 32156. 1 30961. 0 20865. 9 15779.

S6	MEA: 32	N .9 YRS.	SSD 0.2936	E+10	IV 45	RE:	I D.00	
SIMUL	ATED BALANCI	ES						
YEAR	BALANCES	YEAR	BALANCES	YEAR	BALANCES	YEAR	BAL	ANCES
2013	296456.	2004	318807	. 1995	26748	4. 19		56533.
2012	300623.	2003	319512		25724		-	46636.
2011	304306.	2002	319958		24862			45502.
2010	307520.	2001	319525		21250			32800.
2009	310303.	2000	311163		19281			32156.
2008	312698.	1999	297669		17270		31	30961.
2007	314740.	1998	289373		11749			20865.
2006	316439.	1997	277176		7424			15779.
2005	317792.	1996	270606	. 1987	7327			14250.
DISP	MEA	,	SSD		IV	RE		
SQ	35.	.5 YRS.	0.3267	E+10	47	100	00.0	
SIMULA	ATED BALANCI	ES						
YEAR	BALANCES	YEAR	BALANCES	YEAR	BALANCES	YEAR	BALA	ANCES
2013	306180.	2004	320430		26748			56533.
2012	308639.	2003	320430	. 1994	25724	8. 198	35	46636.
2011	310766.	2002	320430	. 1993	24862	8. 198	34	45502.
2010	314630.	2001	319743	. 1992	21250	2. 198	33	32800.
2009	315939.	2000	311253	. 1991	19281	0. 198	32	32156.
2008	317235.	1999	297701	. 1990	17270	2. 198	31	30961.
2007	319523.	1998	289383	1989	11749	5. 198	30	20865.
2006	320152.	1997	277179	. 1988	7424	9. 197	19	15779.
2005	320430.	1996	270607	. 1987	7327	2. 197	8	14250.
DISP	MEAN		SSD		IV	RE]		
r_0	134	.0 YRS.	SSD 0.1265	E+10	IV 29		.06	
LO SIMULA	134. ATED BALANCE	.0 YRS. ES	0.1265		29	14	.06	
LO SIMULA YEAR	134. ATED BALANCE BALANCES	.0 YRS. ES YEAR	0.1265	YEAR	29 BALANCES	14 YEAR	.06 BALA	ANCES
LO SIMULA YEAR 2013	134. ATED BALANCE BALANCES 300428.	.0 YRS. ES YEAR 2004	0.1265 BALANCES 310025	YEAR . 1995	29 BALANCES 26409	14 YEAR 7. 198	BALA	56000.
L0 SIMULA YEAR 2013 2012	134. ATED BALANCE BALANCES 300428. 301580.	.0 YRS. SS YEAR 2004 2003	0.1265 BALANCES 310025 310966	YEAR . 1995 . 1994	29 BALANCES 26409 25441	14 YEAR 7. 198 5. 198	BALA 6 55	56000. 46204.
L0 SIMULA YEAR 2013 2012 2011	134. ATED BALANCE BALANCES 300428. 301580. 302713.	.0 YRS. ES YEAR 2004 2003 2002	0.1265 BALANCES 310025 310966 311874	YEAR . 1995 . 1994 . 1993	29 BALANCES 26409 25441 24629	14 YEAR 7. 198 5. 198 3. 198	BALF 86 85	56000. 46204. 45156.
L0 SIMULA YEAR 2013 2012 2011 2010	134. ATED BALANCE BALANCES 300428. 301580. 302713. 303826.	.0 YRS. SS YEAR 2004 2003 2002 2001	0.1265 BALANCES 310025 310966 311874 312059	YEAR . 1995 . 1994 . 1993 . 1992	29 BALANCES 26409 25441 24629 21060	YEAR 7. 198 5. 198 3. 198 4. 198	BALA 86 85 84	56000. 46204. 45156. 32528.
L0 SIMULA YEAR 2013 2012 2011 2010 2009	134. ATED BALANCES 300428. 301580. 302713. 303826. 304918.	O YRS. SS YEAR 2004 2003 2002 2001 2000	0.1265 BALANCES 310025 310966 311874 312059 304400	YEAR . 1995 . 1994 . 1993 . 1992 . 1991	29 BALANCES 26409 25441 24629 21060 19128	YEAR 7. 198 5. 198 3. 198 4. 198 3. 198	BALF 86 85 84 83	56000. 46204. 45156. 32528. 31945.
L0 SIMULA YEAR 2013 2012 2011 2010 2009 2008	134. ATED BALANCES 300428. 301580. 302713. 303826. 304918. 305988.	.0 YRS. SS YEAR 2004 2003 2002 2001 2000 1999	0.1265 BALANCES 310025 310966 311874 312059 304400 291634	YEAR . 1995 . 1994 . 1993 . 1992 . 1991 . 1990	29 BALANCES 26409 25441 24629 21060 19128 17148	YEAR 7. 198 5. 198 3. 198 4. 198 3. 198 3. 198	BALF 86 85 84 83 82	56000. 46204. 45156. 32528. 31945. 30803.
L0 SIMULA YEAR 2013 2012 2011 2010 2009 2008 2007	134. ATED BALANCES 300428. 301580. 302713. 303826. 304918. 305988. 307035.	.0 YRS. SS YEAR 2004 2003 2002 2001 2000 1999 1998	0.1265 BALANCES 310025 310966 311874 312059 304400 291634 284053	YEAR . 1995 . 1994 . 1993 . 1992 . 1991 . 1990 . 1989	29 BALANCES 26409 25441 24629 21060 19128 17148 11651	YEAR 7. 198 5. 198 3. 198 4. 198 3. 198 3. 198 8. 198	BALF 86 85 84 83 82 81	56000. 46204. 45156. 32528. 31945. 30803. 20749.
L0 SIMULA YEAR 2013 2012 2011 2010 2009 2008 2007 2006	134. ATED BALANCES 300428. 301580. 302713. 303826. 304918. 305988. 307035. 308058.	.0 YRS. GS YEAR 2004 2003 2002 2001 2000 1999 1998 1997	0.1265 BALANCES 310025 310966 311874 312059 304400 291634 284053 272540	YEAR . 1995 . 1994 . 1993 . 1992 . 1991 . 1990 . 1989	29 BALANCES 26409 25441 24629 21060 19128 17148 11651 7345	YEAR 7. 198 5. 198 3. 198 4. 198 3. 198 3. 198 8. 198 1. 197	BALZ 366 35 34 33 32 31 30	56000. 46204. 45156. 32528. 31945. 30803. 20749. 15694.
L0 SIMULA YEAR 2013 2012 2011 2010 2009 2008 2007	134. ATED BALANCES 300428. 301580. 302713. 303826. 304918. 305988. 307035.	.0 YRS. SS YEAR 2004 2003 2002 2001 2000 1999 1998	0.1265 BALANCES 310025 310966 311874 312059 304400 291634 284053	YEAR . 1995 . 1994 . 1993 . 1992 . 1991 . 1990 . 1989	29 BALANCES 26409 25441 24629 21060 19128 17148 11651	YEAR 7. 198 5. 198 3. 198 4. 198 3. 198 3. 198 8. 198 1. 197	BALZ 366 35 34 33 32 31 30	56000. 46204. 45156. 32528. 31945. 30803. 20749.
L0 SIMULA YEAR 2013 2012 2011 2010 2009 2008 2007 2006	134. ATED BALANCES 300428. 301580. 302713. 303826. 304918. 305988. 307035. 308058.	.0 YRS. SS YEAR 2004 2003 2002 2001 2000 1999 1998 1997 1996	0.1265 BALANCES 310025 310966 311874 312059 304400 291634 284053 272540	YEAR . 1995 . 1994 . 1993 . 1992 . 1991 . 1990 . 1989	29 BALANCES 26409 25441 24629 21060 19128 17148 11651 7345	YEAR 7. 198 5. 198 3. 198 4. 198 3. 198 3. 198 8. 198 1. 197	BALF 36 35 34 33 32 31 30 99	56000. 46204. 45156. 32528. 31945. 30803. 20749. 15694.
L0 SIMULA YEAR 2013 2012 2011 2010 2009 2008 2007 2006 2005	134. ATED BALANCES 300428. 301580. 302713. 303826. 304918. 305988. 307035. 308058. 309055.	.0 YRS. SS YEAR 2004 2003 2002 2001 2000 1999 1998 1997 1996	0.1265 BALANCES 310025 310966 311874 312059 304400 291634 284053 272540 266616	YEAR . 1995 . 1994 . 1993 . 1992 . 1991 . 1990 . 1988 . 1987	29 BALANCES 26409 25441 24629 21060 19128 17148 11651 7345 7261	YEAR 7. 198 5. 198 3. 198 4. 198 3. 198 8. 198 1. 197 6. 197	BALF 36 35 34 33 32 31 30 99	56000. 46204. 45156. 32528. 31945. 30803. 20749. 15694.
L0 SIMULA YEAR 2013 2012 2011 2010 2009 2008 2007 2006 2005	134. ATED BALANCES 300428. 301580. 302713. 303826. 304918. 305988. 307035. 308058. 309055.	.0 YRS. SS YEAR 2004 2003 2002 2001 2000 1999 1998 1997 1996	0.1265 BALANCES 310025 310966 311874 312059 304400 291634 284053 272540 266616	YEAR . 1995 . 1994 . 1993 . 1992 . 1991 . 1990 . 1988 . 1987	29 BALANCES 26409 25441 24629 21060 19128 17148 11651 7345 7261	YEAR 7. 198 5. 198 3. 198 4. 198 3. 198 8. 198 1. 197 6. 197	BALF 36 35 34 33 32 31 30 78	56000. 46204. 45156. 32528. 31945. 30803. 20749. 15694.
LO SIMULA YEAR 2013 2012 2011 2010 2009 2008 2007 2006 2005 DISP L1 SIMULA	134 ATED BALANCES 300428. 301580. 302713. 303826. 304918. 305988. 307035. 308058. 309055.	.0 YRS. SS YEAR 2004 2003 2002 2001 2000 1999 1998 1997 1996	0.1265 BALANCES 310025 310966 311874 312059 304400 291634 284053 272540 266616	YEAR . 1995 . 1994 . 1993 . 1992 . 1991 . 1990 . 1988 . 1987	29 BALANCES 26409 25441 24629 21060 19128 17148 11651 7345 7261	YEAR 7. 198 5. 198 3. 198 4. 198 3. 198 8. 198 1. 197 6. 197	BALF 36 35 34 33 32 31 30 99 88	56000. 46204. 45156. 32528. 31945. 30803. 20749. 15694.
LO SIMULA YEAR 2013 2012 2011 2010 2009 2008 2007 2006 2005 DISP L1 SIMULA	134. ATED BALANCES 300428. 301580. 302713. 303826. 304918. 305988. 307035. 308058. 309055. MEAN 80. ATED BALANCE	.0 YRS. SS YEAR 2004 2003 2002 2001 2000 1999 1998 1997 1996	0.1265 BALANCES 310025 310966 311874 312059 304400 291634 284053 272540 266616 SSD 0.1509	YEAR . 1995 . 1994 . 1993 . 1991 . 1990 . 1989 . 1988 . 1987 E+10	29 BALANCES 26409 25441 24629 21060 19128 17148 11651 7345 7261 IV 32	YEAR 7. 198 5. 198 5. 198 4. 198 3. 198 8. 198 1. 197 6. 197 REI 20	BALF 36 35 34 33 32 31 30 99 88	56000. 46204. 45156. 32528. 31945. 30803. 20749. 15694. 14190.
LO SIMULA YEAR 2013 2012 2011 2010 2009 2008 2007 2006 2005 DISP L1 SIMULA YEAR	134. ATED BALANCES 300428. 301580. 302713. 303826. 304918. 305988. 307035. 308058. 309055. MEAN 80. ATED BALANCES	.0 YRS. ES YEAR 2004 2003 2002 2001 2000 1999 1998 1997 1996	0.1265 BALANCES 310025 310966 311874 312059 304400 291634 284053 272540 266616 SSD 0.1509	YEAR . 1995 . 1994 . 1992 . 1991 . 1990 . 1988 . 1987 E+10 YEAR . 1995	29 BALANCES 26409 25441 24629 21060 19128 17148 11651 7345 7261 IV 32 BALANCES	YEAR 7. 198 5. 198 5. 198 4. 198 3. 198 8. 198 1. 197 6. 197 YEAR 1. 198	BALF 36 35 36 36 37 37 38 38 39 38 39 38 30 30 30 30 30 30 30 30 30 30 30 30 30	56000. 46204. 45156. 32528. 31945. 30803. 20749. 15694. 14190.
LO SIMULA YEAR 2013 2012 2011 2010 2009 2008 2007 2006 2005 DISP L1 SIMULA YEAR 2013	134. ATED BALANCES 300428. 301580. 302713. 303826. 304918. 305988. 307035. 308058. 309055. MEAN 80. ATED BALANCES 299726.	.0 YRS. ES YEAR 2004 2003 2002 2001 2000 1999 1998 1997 1996 V. 2 YRS. ES YEAR 2004	0.1265 BALANCES 310025 310966 311874 312059 304400 291634 284053 272540 266616 SSD 0.1509 BALANCES 311603	YEAR . 1995 . 1994 . 1992 . 1991 . 1990 . 1988 . 1987 E+10 YEAR . 1995 . 1994	29 BALANCES 26409 25441 24629 21060 19128 17148 11651 7345 7261 IV 32 BALANCES 26497	YEAR 7. 198 5. 198 3. 198 4. 198 3. 198 8. 198 1. 197 6. 197 YEAR 1. 198 6. 198	BALF 36 35 36 36 37 38 38 38 38 38 38 38 38 38 38 38 38 38	56000. 46204. 45156. 32528. 31945. 30803. 20749. 15694. 14190.
LO SIMULA YEAR 2013 2012 2011 2010 2009 2008 2007 2006 2005 DISP L1 SIMULA YEAR 2013 2012	134. ATED BALANCES 300428. 301580. 302713. 303826. 304918. 305988. 307035. 308058. 309055. MEAN 80. ATED BALANCES 299726. 301349.	O YRS. SS YEAR 2004 2003 2002 2001 2000 1999 1998 1997 1996 V. 2 YRS. ES YEAR 2004 2003	0.1265 BALANCES 310025 310966 311874 312059 304400 291634 284053 272540 266616 SSD 0.1509 BALANCES 311603 312560	YEAR . 1995 . 1994 . 1990 . 1989 . 1988 . 1987 E+10 YEAR . 1995 . 1994 . 1993	29 BALANCES 26409 25441 24629 21060 19128 17148 11651 7345 7261 IV 32 BALANCES 26497 25515	YEAR 7. 198 5. 198 3. 198 4. 198 3. 198 8. 198 1. 197 6. 197 YEAR 1. 198 6. 198 1. 198	BALF 36 35 36 36 37 38 38 38 38 38 38 38 38 38 38 38 38 38	56000. 46204. 45156. 32528. 31945. 30803. 20749. 15694. 14190.
LO SIMULA YEAR 2013 2012 2011 2010 2005 DISP L1 SIMULA YEAR 2013 2012 2011 2010 2009	134. ATED BALANCES 300428. 301580. 302713. 303826. 304918. 305988. 307035. 308058. 309055. MEAN 80. ATED BALANCES 299726. 301349. 302895.	O YRS. SS YEAR 2004 2003 2002 2001 2000 1999 1998 1997 1996 V. 2 YRS. ES YEAR 2004 2003 2002 2001 2000	0.1265 BALANCES 310025 310966 311874 312059 304400 291634 284053 272540 266616 SSD 0.1509 BALANCES 311603 312560 313450	YEAR . 1995 . 1994 . 1992 . 1990 . 1988 . 1987 E+10 YEAR . 1995 . 1994 . 1993 . 1992 . 1991	29 BALANCES 26409 25441 24629 21060 19128 17148 11651 7345 7261 IV 32 BALANCES 26497 25515 24691	YEAR 7. 198 5. 198 4. 198 3. 198 4. 198 6. 197 YEAR 1. 198 6. 198 1. 198 8. 198 8. 198	BALF 36 35 36 37 38 38 38 38 38 38 38 38 38 38 38 38 38	56000. 46204. 45156. 32528. 31945. 30803. 20749. 15694. 14190.
LO SIMULA YEAR 2013 2012 2011 2010 2009 2008 2007 2006 2005 DISP L1 SIMULA YEAR 2013 2012 2011 2010	134. ATED BALANCES 300428. 301580. 302713. 303826. 304918. 305988. 307035. 308058. 309055. MEAN 80. ATED BALANCES 299726. 301349. 302895. 304363.	O YRS. SS YEAR 2004 2003 2002 2001 2000 1999 1998 1997 1996 V. 2 YRS. ES YEAR 2004 2003 2002 2001	0.1265 BALANCES 310025 310966 311874 312059 304400 291634 284053 272540 266616 SSD 0.1509 BALANCES 311603 312560 313450 313588	YEAR . 1995 . 1994 . 1992 . 1990 . 1988 . 1987 E+10 YEAR . 1995 . 1994 . 1993 . 1992 . 1991	29 BALANCES 26409 25441 24629 21060 19128 17148 11651 7345 7261 IV 32 BALANCES 26497 25515 24691 21110	YEAR 7. 198 5. 198 3. 198 4. 198 3. 198 8. 198 1. 197 6. 197 YEAR 1. 198 6. 198 1. 198 0. 198	BALF 36 35 36 37 38 38 38 38 38 38 38 38 38 38 38 38 38	56000. 46204. 45156. 32528. 31945. 30803. 20749. 15694. 14190.
LO SIMULA YEAR 2013 2012 2011 2010 2005 DISP L1 SIMULA YEAR 2013 2012 2011 2010 2009	134. ATED BALANCES 300428. 301580. 302713. 303826. 304918. 305988. 307035. 308058. 309055. MEAN 80. ATED BALANCES 299726. 301349. 302895. 304363. 305755.	O YRS. SS YEAR 2004 2003 2002 2001 2000 1999 1998 1997 1996 V. 2 YRS. ES YEAR 2004 2003 2002 2001 2000	0.1265 BALANCES 310025 310966 311874 312059 304400 291634 284053 272540 266616 SSD 0.1509 BALANCES 311603 312560 313588 305859	YEAR . 1995 . 1994 . 1990 . 1989 . 1988 . 1987 E+10 YEAR . 1995 . 1994 . 1993 . 1992 . 1991 . 1990	29 BALANCES 26409 25441 24629 21060 19128 17148 11651 7345 7261 IV 32 BALANCES 26497 25515 24691 21110 19169	YEAR 7. 198 5. 198 4. 198 3. 198 4. 198 6. 197 6. 197 YEAR 1. 198 6. 198 1. 198 6. 198 6. 198 6. 198 6. 198 6. 198 6. 198 6. 198 6. 198 6. 198 6. 198	BALF 36 35 36 37 38 38 38 38 38 38 38 38 38 38 38 38 38	56000. 46204. 45156. 32528. 31945. 30803. 20749. 15694. 14190. ANCES 56163. 46339. 45267. 32616. 32014. 30855. 20788.
LO SIMULA YEAR 2013 2012 2011 2010 2005 DISP L1 SIMULA YEAR 2013 2012 2011 2010 2009 2008	134. ATED BALANCES 300428. 301580. 302713. 303826. 304918. 305988. 307035. 308058. 309055. MEAN 80. ATED BALANCES 299726. 301349. 302895. 304363. 305755. 307072.	O YRS. SS YEAR 2004 2003 2002 2001 2000 1999 1998 1997 1996 V 2 YRS. ES YEAR 2004 2003 2002 2001 2000 1999	0.1265 BALANCES 310025 310966 311874 312059 304400 291634 284053 272540 266616 SSD 0.1509 BALANCES 311603 312560 313450 313588 305859 293001	YEAR . 1995 . 1994 . 1990 . 1989 . 1988 . 1987 E+10 YEAR . 1995 . 1994 . 1993 . 1992 . 1991 . 1990 . 1989	29 BALANCES 26409 25441 24629 21060 19128 17148 11651 7345 7261 IV 32 BALANCES 26497 25515 24691 21110 19169 17181	YEAR 7. 198 5. 198 4. 198 3. 198 4. 198 6. 197 6. 197 REI 20 YEAR 1. 198 6. 198	BALZ 36 35 36 37 38 38 38 38 38 38 38 38 38 38 38 38 38	56000. 46204. 45156. 32528. 31945. 30803. 20749. 15694. 14190. ANCES 56163. 46339. 45267. 32616. 32014. 30855.

DISP L2		N .9 YRS.	SSD 0.1932	E.10	IV	REI	r.e
	ATED BALANC		0.1932	E+10	36	32	.55
YEAR	BALANCES	YEAR	BALANCES	YEAR	BALANCES	YEAR	DATAMORO
2013	298791.	2004	313646		26622		BALANCES
2013	301082.	2004	314631				
	303186:				25623		
2011		2002	315508		24782		
2010.	305117.	2001	315596		21186		
2009	306887.	2000	307785		19230		
2008	308505.	1999	294825		17230		
2007	309982.	1998	287016		11718		
2006	311326.	1997	275246		7400		
2005	312546.	1996	269040	. 1987	7308	4. 197	8 14244.
DISP	MEA	N	SSD		IV	REI	
L3	44	.6 YRS.	0.2277	E+10	39	50	.33
SIMUL	ATED BALANC	ES					
YEAR	BALANCES	YEAR	BALANCES	YEAR	BALANCES	YEAR	BALANCES
2013	297971.	2004	315464	. 1995	26684	1. 1986	6 56491.
2012	301002.	2003	316371	. 1994	25674	7. 1989	5 46608.
2011	303702.	2002	317139	. 1993	24824		
2010	306101.	2001	317094		21220		
2009	308223.	2000	309135		19258		
2008	310091.	1999	296018		17253		
2007	311730.	1998	288052		11737		
2006	313160.	1997	276131		7416		
2005	314399.	1996	269785		7321		
2000	311333.	1330	205.00	. 150,	,521	0. 257	112501
DISP	MEA	N	SSD		IV	REI	
DISP L4		N .3 YRS.	SSD 0.257 7 1	E+10	IV 42		.05
L4		.3 YRS.		E+10			
L4	38	.3 YRS.		YEAR		72. YEAR	BALANCES
L4 SIMUL	38 ATED BALANC	.3 YRS. ES	0.2577	YEAR	42	72. YEAR	BALANCES
L4 SIMUL YEAR	38 ATED BALANCI BALANCES	.3 YRS. ES YEAR	0.25771	YEAR . 1995	42 BALANCES	72. YEAR 5. 1986	BALANCES 56530.
L4 SIMUL YEAR 2013	38 ATED BALANC BALANCES 297199.	.3 YRS. ES YEAR 2004	0.25771 BALANCES 317018	YEAR . 1995 . 1994	42 BALANCES 26720	72 YEAR 5. 1986 2. 1985	BALANCES 6 56530. 5 46635.
L4 SIMUL YEAR 2013 2012	38 ATED BALANC BALANCES 297199. 301019.	.3 YRS. ES YEAR 2004 2003	0.25771 BALANCES 317018 317762	YEAR . 1995 . 1994 . 1993	42 BALANCES 26720 25705	72. YEAR 5. 1986 2. 1985 4. 1984	BALANCES 6 56530. 5 46635. 4 45502.
L4 SIMUL YEAR 2013 2012 2011	38 ATED BALANCES 297199. 301019. 304355.	.3 YRS. ES YEAR 2004 2003 2002	0.2577 BALANCES 317018 317762 318352	YEAR . 1995 . 1994 . 1993 . 1992	42 BALANCES 26720 25705 24849	72. YEAR 5. 1986 2. 1989 4. 1984 3. 1983	BALANCES 5 56530. 5 46635. 4 45502. 3 32800.
L4 SIMUL YEAR 2013 2012 2011 2010	38 ATED BALANCES BALANCES 297199. 301019. 304355. 307236.	.3 YRS. ES YEAR 2004 2003 2002 2001	0.2577 BALANCES 317018 317762 318352 318132	YEAR . 1995 . 1994 . 1993 . 1992 . 1991	42 BALANCES 26720 25705 24849 21241	72. YEAR 5. 1986 2. 1983 4. 1984 3. 1983 3. 1983	BALANCES 5 56530. 4 46635. 4 45502. 3 32800. 2 32156.
L4 SIMUL YEAR 2013 2012 2011 2010 2009	38 ATED BALANCES BALANCES 297199. 301019. 304355. 307236. 309696.	.3 YRS. ES YEAR 2004 2003 2002 2001 2000	0.2577 BALANCES 317018 317762 318352 318132 310012	YEAR . 1995 . 1994 . 1993 . 1992 . 1991 . 1990	42 BALANCES 26720 25705 24849 21241 19275	72 YEAR 5. 1986 2. 1983 4. 1984 3. 1983 3. 1982 7. 1983	BALANCES 5 56530. 5 46635. 4 45502. 3 32800. 2 32156. 1 30961.
L4 SIMUL YEAR 2013 2012 2011 2010 2009 2008	38 ATED BALANCES 297199. 301019. 304355. 307236. 309696. 311773.	.3 YRS. ES YEAR 2004 2003 2002 2001 2000 1999	0.2577 BALANCES 317018 317762 318352 318132 310012 296754	YEAR . 1995 . 1994 . 1993 . 1992 . 1991 . 1990 . 1989	42 BALANCES 26720 25705 24849 21241 19275 17266	72 YEAR 5. 1986 2. 1983 4. 1983 3. 1983 3. 1982 7. 1983 5. 1986	BALANCES 5 56530. 4 46635. 4 45502. 3 32800. 2 32156. 1 30961. 0 20865.
L4 SIMUL YEAR 2013 2012 2011 2010 2009 2008 2007	38 ATED BALANCES 297199. 301019. 304355. 307236. 309696. 311773. 313504.	.3 YRS. ES YEAR 2004 2003 2002 2001 2000 1999 1998	0.2577 BALANCES 317018 317762 318352 318132 310012 296754 288668	YEAR . 1995 . 1994 . 1993 . 1992 . 1991 . 1989 . 1988	42 BALANCES 26720 25705 24849 21241 19275 17266 11747	72 YEAR 5. 1986 2. 1983 4. 1983 3. 1983 7. 1983 5. 1986 8. 1979	BALANCES 5 56530. 46635. 4 45502. 3 32800. 2 32156. 1 30961. 0 20865.
L4 SIMUL YEAR 2013 2012 2011 2010 2009 2008 2007 2006 2005	38 ATED BALANCES 297199. 301019. 304355. 307236. 309696. 311773. 313504. 314929. 316087.	.3 YRS. ES YEAR 2004 2003 2002 2001 2000 1999 1998 1997 1996	0.2577 BALANCES 317018 317762 318352 318132 310012 296754 288668 276647 270218	YEAR . 1995 . 1994 . 1993 . 1992 . 1991 . 1990 . 1989 . 1988	42 BALANCES 26720 25705 24849 21241 19275 17266 11747 7423 7326	72 YEAR 5. 1988 2. 1988 4. 1983 3. 1983 7. 1983 5. 1986 8. 1978 6. 1978	BALANCES 5 56530. 46635. 4 45502. 3 32800. 2 32156. 1 30961. 0 20865.
L4 SIMUL YEAR 2013 2012 2011 2010 2009 2008 2007 2006 2005	38 ATED BALANCES 297199. 301019. 304355. 307236. 309696. 311773. 313504. 314929. 316087.	.3 YRS. ES YEAR 2004 2003 2002 2001 2000 1999 1998 1997 1996	0.2577 BALANCES 317018 317762 318352 318132 310012 296754 288668 276647 270218	YEAR . 1995 . 1994 . 1993 . 1992 . 1991 . 1990 . 1989 . 1988 . 1987	42 BALANCES 26720 25705 24849 21241 19275 17266 11747 7423 7326	72 YEAR 5. 1986 2. 1983 4. 1983 3. 1983 7. 1983 5. 1986 8. 1978 6. 1978	BALANCES 5 56530. 46635. 4 45502. 3 2800. 2 32156. 1 30961. 2 20865. 9 15779. 3 14250.
L4 SIMUL YEAR 2013 2012 2011 2010 2009 2008 2007 2006 2005 DISP L5	38 ATED BALANCES 297199. 301019. 304355. 307236. 309696. 311773. 313504. 314929. 316087.	.3 YRS. ES YEAR 2004 2003 2002 2001 2000 1999 1998 1997 1996	0.2577 BALANCES 317018 317762 318352 318132 310012 296754 288668 276647 270218	YEAR . 1995 . 1994 . 1993 . 1992 . 1991 . 1990 . 1989 . 1988 . 1987	42 BALANCES 26720 25705 24849 21241 19275 17266 11747 7423 7326	72 YEAR 5. 1986 2. 1983 4. 1983 3. 1983 7. 1983 5. 1986 8. 1978 6. 1978	BALANCES 5 56530. 46635. 4 45502. 3 32800. 2 32156. 1 30961. 0 20865.
L4 SIMUL YEAR 2013 2012 2011 2010 2009 2008 2007 2006 2005 DISP L5 SIMUL	38 ATED BALANCES 297199. 301019. 304355. 307236. 309696. 311773. 313504. 314929. 316087. MEAI 35 ATED BALANCI	.3 YRS. ES YEAR 2004 2003 2002 2001 2000 1999 1998 1997 1996	0.2577 BALANCES 317018 317762 318352 318132 310012 296754 288668 276647 270218 SSD 0.27631	YEAR . 1995 . 1994 . 1993 . 1992 . 1991 . 1989 . 1988 . 1987	42 BALANCES 26720 25705 24849 21241 19275 17266 11747 7423 7326 IV 43	72 YEAR 5. 1986 2. 1983 4. 1983 3. 1983 7. 1985 5. 1986 8. 1975 6. 1976 REI 90	BALANCES 6 56530. 5 46635. 4 45502. 3 32800. 2 32156. 1 30961. 0 20865. 9 15779. 3 14250.
L4 SIMUL YEAR 2013 2012 2011 2010 2009 2008 2007 2006 2005 DISP L5 SIMUL YEAR	38 ATED BALANCES 297199. 301019. 304355. 307236. 309696. 311773. 313504. 314929. 316087. MEAI 35 ATED BALANCES	.3 YRS. ES YEAR 2004 2003 2002 2001 2000 1999 1998 1997 1996 N .0 YRS. ES	0.2577 BALANCES 317018 317762 318352 318132 310012 296754 288668 276647 270218 SSD 0.27631 BALANCES	YEAR . 1995 . 1994 . 1993 . 1992 . 1991 . 1989 . 1988 . 1987 E+10	42 BALANCES 26720 25705 24849 21241 19275 17266 11747 7423 7326 IV 43 BALANCES	72 YEAR 5. 1986 2. 1983 4. 1983 3. 1983 7. 1985 5. 1986 8. 1975 6. 1976 REI 90	BALANCES 6 56530. 5 46635. 4 45502. 3 32800. 2 32156. 1 30961. 0 20865. 9 15779. 3 14250.
L4 SIMUL YEAR 2013 2012 2011 2010 2009 2008 2007 2006 2005 DISP L5 SIMUL YEAR 2013	38 ATED BALANCES 297199. 301019. 304355. 307236. 309696. 311773. 313504. 314929. 316087. MEAI 35 ATED BALANCES 296873.	3 YRS. ES YEAR 2004 2002 2001 2000 1999 1998 1997 1996 N 0 YRS. ES YEAR 2004	0.2577 BALANCES 317018 317762 318352 318132 310012 296754 288668 276647 270218 SSD 0.27631 BALANCES 317852	YEAR . 1995 . 1994 . 1993 . 1991 . 1990 . 1989 . 1988 . 1987 E+10 YEAR . 1995	42 BALANCES 26720 25705 24849 21241 19275 17266 11747 7423 7326 IV 43 BALANCES 26742	72 YEAR 5. 1986 2. 1983 4. 1983 3. 1983 7. 1985 5. 1986 8. 1976 6. 1978 REI 90 YEAR 3. 1986	BALANCES 6 56530. 5 46635. 4 45502. 3 32800. 2 32156. 1 30961. 0 20865. 9 15779. 3 14250. BALANCES 6 56533.
L4 SIMUL YEAR 2013 2012 2011 2010 2009 2008 2007 2006 2005 DISP L5 SIMUL YEAR 2013 2012	38 ATED BALANCES 297199. 301019. 304355. 307236. 309696. 311773. 313504. 314929. 316087. MEAI 35 ATED BALANCES 296873. 301218.	3 YRS. ES YEAR 2004 2002 2001 2000 1999 1998 1997 1996 N O YRS. ES YEAR 2004 2003	0.2577 BALANCES 317018 317762 318352 318132 310012 296754 288668 276647 270218 SSD 0.27631 BALANCES 317852 318555	YEAR . 1995 . 1994 . 1992 . 1991 . 1990 . 1988 . 1987 E+10 YEAR . 1995 . 1994	42 BALANCES 26720 25705 24849 21241 19275 17266 11747 7423 7326 IV 43 BALANCES 26742 25721	72 YEAR 5. 1986 2. 1983 4. 1983 3. 1983 7. 1985 5. 1986 8. 1975 6. 1976 REI 90 YEAR 3. 1986 6. 1985	BALANCES 6 56530. 5 46635. 4 45502. 3 32800. 2 32156. 1 30961. 0 20865. 9 15779. 3 14250. BALANCES 6 56533. 5 46636.
L4 SIMUL YEAR 2013 2012 2011 2010 2009 2008 2007 2006 2005 DISP L5 SIMUL YEAR 2013 2012 2011	38 ATED BALANCES 297199. 301019. 304355. 307236. 309696. 311773. 313504. 314929. 316087. MEAI 35 ATED BALANCES 296873. 301218. 304884.	3 YRS. ES YEAR 2004 2002 2001 2000 1999 1998 1997 1996 N O YRS. ES YEAR 2004 2003 2002	0.2577 BALANCES 317018 317762 318352 318132 310012 296754 288668 276647 270218 SSD 0.27631 BALANCES 317852 318555 319090	YEAR . 1995 . 1994 . 1992 . 1991 . 1990 . 1988 . 1987 E+10 YEAR . 1995 . 1994 . 1993	42 BALANCES 26720 25705 24849 21241 19275 17266 11747 7423 7326 IV 43 BALANCES 26742 25721 24861	72 YEAR 5. 1986 2. 1983 4. 1983 3. 1983 7. 1985 5. 1986 8. 1975 6. 1976 REI 90 YEAR 3. 1986 6. 1983 3. 1984	BALANCES 6 56530. 5 46635. 4 45502. 3 32800. 2 32156. 1 30961. 0 20865. 9 15779. 3 14250. BALANCES 6 56533. 5 46636. 4 45502.
L4 SIMUL YEAR 2013 2012 2011 2010 2009 2008 2007 2006 2005 DISP L5 SIMUL YEAR 2013 2012 2011 2010	38 ATED BALANCES 297199. 301019. 304355. 307236. 309696. 311773. 313504. 314929. 316087. MEAI 35 ATED BALANCES 296873. 301218. 304884. 307954.	3 YRS. ES YEAR 2004 2002 2001 2000 1999 1998 1997 1996 N O YRS. ES YEAR 2004 2003 2002 2001	0.25777 BALANCES 317018 317762 318352 318132 310012 296754 288668 276647 270218 SSD 0.27631 BALANCES 317852 318555 319090 318801	YEAR . 1995 . 1994 . 1992 . 1991 . 1990 . 1988 . 1987 E+10 YEAR . 1995 . 1994 . 1993 . 1992	42 BALANCES 26720 25705 24849 21241 19275 17266 11747 7423 7326 IV 43 BALANCES 26742 25721 24861 21249	72 YEAR 5. 1986 2. 1983 4. 1983 3. 1983 7. 1983 5. 1986 8. 1973 6. 1975 REI 907 YEAR 3. 1986 6. 1983 3. 1984 5. 1983	BALANCES 6 56530. 5 46635. 4 45502. 3 32800. 2 32156. 1 30961. 0 20865. 9 15779. 3 14250. BALANCES 6 56533. 5 46636. 4 45502. 3 32800.
L4 SIMUL YEAR 2013 2012 2011 2010 2009 2008 2007 2006 2005 DISP L5 SIMUL YEAR 2013 2012 2011 2010 2009	38 ATED BALANCES 297199. 301019. 304355. 307236. 309696. 311773. 313504. 314929. 316087. MEAI 35 ATED BALANCES 296873. 301218. 304884. 307954. 310509.	3 YRS. ES YEAR 2004 2002 2001 2000 1999 1998 1997 1996 N O YRS. ES YEAR 2004 2003 2002 2001 2000	0.25777 BALANCES 317018 317762 318352 318132 310012 296754 288668 276647 270218 SSD 0.27631 BALANCES 317852 318555 319090 318801 310604	YEAR . 1995 . 1994 . 1992 . 1991 . 1990 . 1988 . 1987 E+10 YEAR . 1995 . 1994 . 1993 . 1992 . 1991	42 BALANCES 26720 25705 24849 21241 19275 17266 11747 7423 7326 IV 43 BALANCES 26742 25721 24861 21249 19280	72 YEAR 5. 1986 2. 1983 4. 1983 3. 1983 5. 1986 8. 1975 6. 1976 YEAR 3. 1986 6. 1983 3. 1984 5. 1983 8. 1984	BALANCES 6 56530. 5 46635. 4 45502. 3 32800. 2 32156. 1 30961. 0 20865. 9 15779. 3 14250. BALANCES 6 56533. 5 46636. 4 45502. 3 32800. 2 32156.
L4 SIMUL YEAR 2013 2012 2011 2010 2009 2008 2007 2006 2005 DISP L5 SIMUL YEAR 2013 2012 2011 2010 2009 2008	38 ATED BALANCES 297199. 301019. 304355. 307236. 309696. 311773. 313504. 314929. 316087. MEAI 35 ATED BALANCES 296873. 301218. 304884. 307954. 310509. 312626.	3 YRS. ES YEAR 2004 2002 2001 2000 1999 1998 1997 1996 N 0 YRS. ES YEAR 2004 2003 2002 2001 2000 1999	0.25777 BALANCES 317018 317762 318352 318132 310012 296754 288668 276647 270218 SSD 0.27631 BALANCES 317852 318555 319090 318801 310604 297264	YEAR . 1995 . 1994 . 1992 . 1991 . 1990 . 1988 . 1987 E+10 YEAR . 1995 . 1994 . 1993 . 1992 . 1991 . 1990	42 BALANCES 26720 25705 24849 21241 19275 17266 11747 7423 7326 IV 43 BALANCES 26742 25721 24861 21249 19280 17270	72 YEAR 5. 1986 2. 1983 4. 1983 3. 1983 7. 1983 5. 1986 8. 1973 6. 1975 REI 907 YEAR 3. 1986 6. 1983 3. 1984 5. 1983 8. 1982 1. 1983	BALANCES 6 56530. 5 46635. 4 45502. 3 32800. 2 32156. 1 30961. 0 20865. 9 15779. 3 14250. BALANCES 6 56533. 4 4636. 4 45502. 3 32800. 2 32156. 1 30961.
L4 SIMUL YEAR 2013 2012 2011 2010 2009 2008 2007 2006 2005 DISP L5 SIMUL YEAR 2013 2012 2011 2010 2009 2008 2007	38 ATED BALANCES 297199. 301019. 304355. 307236. 309696. 311773. 313504. 314929. 316087. MEAI 35 ATED BALANCES 296873. 301218. 304884. 307954. 310509. 312626. 314370.	3 YRS. ES YEAR 2004 2002 2001 2000 1999 1998 1997 1996 N O YRS. ES YEAR 2004 2003 2002 2001 2000 1999 1998	0.25777 BALANCES 317018 317762 318352 318132 310012 296754 288668 276647 270218 SSD 0.27631 BALANCES 317852 318555 319090 318801 310604 297264 289097	YEAR . 1995 . 1994 . 1992 . 1991 . 1990 . 1988 . 1987 E+10 YEAR . 1995 . 1994 . 1993 . 1992 . 1991 . 1990 . 1989	42 BALANCES 26720 25705 24849 21241 19275 17266 11747 7423 7326 IV 43 BALANCES 26742 25721 24861 21249 19280 17270 11749	72 YEAR 5. 1986 2. 1983 4. 1983 3. 1982 7. 1983 5. 1986 8. 1976 REI 900 YEAR 3. 1986 6. 1983 3. 1984 5. 1983 5. 1985 5. 1985	BALANCES 6 56530. 5 46635. 4 45502. 3 32800. 2 32156. 1 30961. 0 20865. 9 15779. 3 14250. BALANCES 6 56533. 5 46636. 4 45502. 3 32800. 2 32156. 1 30961. 0 20865.
L4 SIMUL YEAR 2013 2012 2011 2010 2009 2008 2007 2006 2005 DISP L5 SIMUL YEAR 2013 2012 2011 2010 2009 2008 2007 2006	38 ATED BALANCES 297199. 301019. 304355. 307236. 309696. 311773. 313504. 314929. 316087. MEAI 35 ATED BALANCES 296873. 301218. 304884. 307954. 310509. 312626. 314370. 315795.	3 YRS. ES YEAR 2004 2003 2002 2001 2000 1999 1998 1997 .0 YRS. ES YEAR 2004 2003 2002 2001 2000 1999 1998	0.25777 BALANCES 317018 317762 318352 318132 310012 296754 288668 276647 270218 SSD 0.27630 BALANCES 317852 318555 319090 318801 310604 297264 289097 276999	YEAR . 1995 . 1994 . 1992 . 1991 . 1988 . 1987 E+10 YEAR . 1995 . 1994 . 1993 . 1992 . 1991 . 1990 . 1988	42 BALANCES 26720 25705 24849 21241 19275 17266 11747 7423 7326 IV 43 BALANCES 26742 25721 24861 21249 19280 17270 11749 7424	YEAR 5. 1986 2. 1983 4. 1983 3. 1982 7. 1983 5. 1986 8. 1973 6. 1978 YEAR 3. 1986 6. 1983 3. 1984 5. 1983 8. 1982 1. 1983 9. 1973	BALANCES 6 56530. 6 46635. 4 45502. 3 32800. 2 32156. 1 30961. 0 20865. 9 15779. 8 14250. BALANCES 6 56533. 6 4636. 4 45502. 3 32800. 2 32156. 1 30961. 0 20865. 1 5779.
L4 SIMUL YEAR 2013 2012 2011 2010 2009 2008 2007 2006 2005 DISP L5 SIMUL YEAR 2013 2012 2011 2010 2009 2008 2007	38 ATED BALANCES 297199. 301019. 304355. 307236. 309696. 311773. 313504. 314929. 316087. MEAI 35 ATED BALANCES 296873. 301218. 304884. 307954. 310509. 312626. 314370.	3 YRS. ES YEAR 2004 2002 2001 2000 1999 1998 1997 1996 N O YRS. ES YEAR 2004 2003 2002 2001 2000 1999 1998	0.25777 BALANCES 317018 317762 318352 318132 310012 296754 288668 276647 270218 SSD 0.27631 BALANCES 317852 318555 319090 318801 310604 297264 289097	YEAR . 1995 . 1994 . 1992 . 1991 . 1998 . 1988 . 1987 E+10 YEAR . 1995 . 1994 . 1993 . 1992 . 1991 . 1990 . 1988	42 BALANCES 26720 25705 24849 21241 19275 17266 11747 7423 7326 IV 43 BALANCES 26742 25721 24861 21249 19280 17270 11749	YEAR 5. 1986 2. 1983 4. 1983 3. 1982 7. 1983 5. 1986 8. 1973 6. 1978 YEAR 3. 1986 6. 1983 3. 1984 5. 1983 8. 1982 1. 1983 9. 1973	BALANCES 6 56530. 4 4635. 4 45502. 3 32800. 2 32156. 1 30961. 0 20865. 9 15779. 3 14250. BALANCES 6 56533. 4 4636. 4 45502. 3 32800. 2 32156. 1 30961. 0 20865. 9 15779.

DISF R1		N .5 YRS.	SSD 0.1062	E-10	IV 27	REI 12.	22
	ATED BALANC		0.1002	ETIU	21	12.	23
YEAR	BALANCES	YEAR	BALANCES	YEAR	BALANCES	YEAR	BALANCES
2013	300986.	2004	309082		26309		
2012	301922.	2003	309936		25350		
2011	302848.	2002	310782		24549		
2010	303766.	2001	310930		20993		
2009	304674.	2000	303255		19072		
2008	305574.	1999	290485		17105		
2007	306464.	1998	282916		11619		
2006	307346.	1997	271429		7318		
2005	308218.	1996	265544		7238		
2000	550210.	1330	200011		7250	7. 15/0	Taras.
DISP	MEA	N	SSD		IV	REI	
R2		.1 YRS.	0.1278	E+10	29	17.	65
SIMUL	ATED BALANC						
YEAR	BALANCES	YEAR	BALANCES	YEAR	BALANCES	YEAR	BALANCES
2013	300545.	2004	310558		26412		
2012	301851.	2003	311450		25440		
2011	303106.	2002	312304		. 24627		
2010	304309.	2001	312433		21057		
2009	305465.	2000	304717		19125		
2008	306572.	1999	291888		17147		
2007	307634.	1998	284246		11652		
2006	308651.	1997	272674		7345		
2005	309625.	1996	266691		7261		
DISP	MEA	N	SSD		IV	REI	
DISP R3		N .0 YRS.	SSD 0.1799	E+10	IV 3 5	REI 35.	03
R3		.0 YRS.		E+10			03
R3	46	.0 YRS.		E+10 YEAR	35 BALANCES	35. YEAR	03 BALANCES
R3 SIMUL	46 ATED BALANCI	.0 YRS. ES	0.1799	YEAR	3 5	35. YEAR	BALANCES
R3 SIMUL YEAR	46 ATED BALANCI BALANCES	.0 YRS. ES YEAR	0.1799	YEAR 1995	35 BALANCES	35. YEAR 9. 1986	BALANCES 56309.
R3 SIMUL YEAR 2013 2012 2011	46 ATED BALANCI BALANCES 299074.	.0 YRS. ES YEAR 2004	0.1799 BALANCES 313270	YEAR . 1995 . 1994	35 BALANCES 26579	35. YEAR 9. 1986 5. 1985	BALANCES 56309. 46460.
R3 SIMUL YEAR 2013 2012 2011 2010	46 ATED BALANCI BALANCES 299074. 301289.	.0 YRS. ES YEAR 2004 2003	0.1799 BALANCES 313270 314201	YEAR 1995 1994 1993	35 BALANCES 26579 25586	35. YEAR 9. 1986 5. 1985 6. 1984	BALANCES 56309. 46460. 45365.
R3 SIMUL YEAR 2013 2012 2011 2010 2009	46 ATED BALANCI BALANCES 299074. 301289. 303319.	.0 YRS. ES YEAR 2004 2003 2002 2001 2000	0.1799 BALANCES 313270 314201 315035	YEAR 1995 1994 1993	35 BALANCES 26579 25586 24750	35. YEAR 9. 1986 5. 1985 6. 1984 1. 1983	BALANCES 56309. 46460. 45365. 32695.
R3 SIMUL YEAR 2013 2012 2011 2010 2009 2008	46 ATED BALANCI BALANCES 299074. 301289. 303319. 305176.	O YRS. ES YEAR 2004 2003 2002 2001 2000 1999	0.1799 BALANCES 313270 314201 315035 315094	YEAR - 1995 - 1994 - 1993 - 1992 - 1991 - 1990	35 BALANCES 26579 25586 24750 21160	35. YEAR 9. 1986 5. 1985 6. 1984 1. 1983 2. 1982	BALANCES 56309. 46460. 45365. 32695. 32076.
R3 SIMUL YEAR 2013 2012 2011 2010 2009 2008 2007	46 ATED BALANCE BALANCES 299074. 301289. 303319. 305176. 306871. 308414. 309816.	O YRS. ES YEAR 2004 2003 2002 2001 2000 1999 1998	0.1799 BALANCES 313270 314201 315035 315094 307267 294302 286500	YEAR - 1995 - 1994 - 1993 - 1992 - 1991 - 1990 - 1989	35 BALANCES 26579 25586 24750 21160 19209 17213 11705	35. YEAR 9. 1986 5. 1984 1. 1983 2. 1982 7. 1981 0. 1980	BALANCES 56309. 46460. 45365. 32695. 32076. 30902. 20823.
R3 SIMUL YEAR 2013 2012 2011 2010 2009 2008 2007 2006	46 ATED BALANCI BALANCES 299074. 301289. 303319. 305176. 306871. 308414. 309816. 311087.	YEAR 2004 2003 2002 2001 2000 1999 1998 1997	0.1799 BALANCES 313270 314201 315035 315094 307267 294302 286500 274750	YEAR 1995 1994 1993 1992 1991 1990 1989 1988	35 BALANCES 26579 25586 24750 21160 19209 17213 11705 7389	35. YEAR 9. 1986 5. 1984 1. 1983 2. 1982 7. 1981 0. 1980 4. 1979	BALANCES 56309. 46460. 45365. 32695. 32076. 30902. 20823. 15749.
R3 SIMUL YEAR 2013 2012 2011 2010 2009 2008 2007	46 ATED BALANCE BALANCES 299074. 301289. 303319. 305176. 306871. 308414. 309816.	O YRS. ES YEAR 2004 2003 2002 2001 2000 1999 1998	0.1799 BALANCES 313270 314201 315035 315094 307267 294302 286500	YEAR 1995 1994 1993 1992 1991 1990 1989 1988	35 BALANCES 26579 25586 24750 21160 19209 17213 11705	35. YEAR 9. 1986 5. 1984 1. 1983 2. 1982 7. 1981 0. 1980 4. 1979	BALANCES 56309. 46460. 45365. 32695. 32076. 30902. 20823. 15749.
R3 SIMUL YEAR 2013 2012 2011 2010 2009 2008 2007 2006	46 ATED BALANCI BALANCES 299074. 301289. 303319. 305176. 306871. 308414. 309816. 311087. 312235.	YEAR 2004 2003 2002 2001 2000 1999 1998 1997 1996	0.1799 BALANCES 313270 314201 315035 315094 307267 294302 286500 274750 268575	YEAR 1995 1994 1993 1992 1991 1990 1989 1988	35 BALANCES 26579 25586 24750 21160 19209 17213 11705 7389 7298	35. YEAR 9. 1986 5. 1984 1. 1983 2. 1982 7. 1981 0. 1980 4. 1979 9. 1978	BALANCES 56309. 46460. 45365. 32695. 32076. 30902. 20823. 15749.
R3 SIMUL YEAR 2013 2012 2011 2010 2009 2008 2007 2006 2005	46 ATED BALANCI BALANCES 299074. 301289. 303319. 305176. 306871. 308414. 309816. 311087. 312235.	O YRS. ES YEAR 2004 2003 2002 2001 2000 1999 1998 1997 1996	0.1799 BALANCES 313270 314201 315035 315094 307267 294302 286500 274750 268575	YEAR - 1995 - 1994 - 1992 - 1991 - 1990 - 1989 - 1988 - 1987	35 BALANCES 26579 25586 24750 21160 19209 17213 11705 7389 7298	35. YEAR 9. 1986 5. 1984 1. 1983 2. 1982 7. 1981 0. 1980 4. 1979 9. 1978	BALANCES 56309. 46460. 45365. 32695. 32076. 30902. 20823. 15749. 14229.
R3 SIMUL YEAR 2013 2012 2011 2010 2009 2008 2007 2006 2005 DISP R4	46 ATED BALANCI BALANCES 299074. 301289. 303319. 305176. 306871. 308414. 309816. 311087. 312235. MEAN	O YRS. ES YEAR 2004 2003 2002 2001 2000 1999 1998 1997 1996	0.1799 BALANCES 313270 314201 315035 315094 307267 294302 286500 274750 268575	YEAR - 1995 - 1994 - 1992 - 1991 - 1990 - 1989 - 1988 - 1987	35 BALANCES 26579 25586 24750 21160 19209 17213 11705 7389 7298	35. YEAR 9. 1986 5. 1984 1. 1983 2. 1982 7. 1981 0. 1980 4. 1979 9. 1978	BALANCES 56309. 46460. 45365. 32695. 32076. 30902. 20823. 15749. 14229.
R3 SIMUL YEAR 2013 2012 2011 2010 2009 2008 2007 2006 2005 DISP R4 SIMUL	46 ATED BALANCI BALANCES 299074. 301289. 303319. 305176. 306871. 308414. 309816. 311087. 312235. MEAN ATED BALANCI	O YRS. ES YEAR 2004 2003 2002 2001 2000 1999 1998 1997 1996	0.1799 BALANCES 313270 314201 315035 315094 307267 294302 286500 274750 268575 SSD 0.23331	YEAR 1995 1994 1993 1992 1991 1990 1989 1988 1987	35 BALANCES 26579 25586 24750 21160 19209 17213 11705 7389 7298 IV 40	35. YEAR 9. 1986 5. 1985 6. 1984 1. 1983 2. 1982 7. 1981 0. 1980 4. 1979 9. 1978 REI 66.	BALANCES 56309. 46460. 45365. 32695. 32076. 30902. 20823. 15749. 14229.
R3 SIMUL YEAR 2013 2012 2011 2010 2009 2008 2007 2006 2005 DISP R4 SIMUL YEAR	46 ATED BALANCI BALANCES 299074. 301289. 303319. 305176. 306871. 308414. 309816. 311087. 312235. MEAN ATED BALANCI BALANCES	O YRS. ES YEAR 2004 2003 2002 2001 2000 1999 1998 1997 1996 N .5 YRS. ES YEAR	0.1799 BALANCES 313270 314201 315035 315094 307267 294302 286500 274750 268575 SSD 0.23331 BALANCES	YEAR 1995 1994 1993 1992 1991 1990 1989 1988 1987 E+10	35 BALANCES 26579 25586 24750 21160 19209 17213 11705 7389 7298 IV 40 BALANCES	35. YEAR 9. 1986 5. 1985 6. 1984 1. 1983 2. 1982 7. 1981 0. 1980 4. 1979 9. 1978 REI 66. YEAR	BALANCES 56309. 46460. 45365. 32695. 32076. 30902. 20823. 15749. 14229.
R3 SIMUL YEAR 2013 2012 2011 2010 2009 2008 2007 2006 2005 DISP R4 SIMUL YEAR 2013	46 ATED BALANCI BALANCES 299074. 301289. 303319. 305176. 306871. 308414. 309816. 311087. 312235. MEAN ATED BALANCI BALANCES 297980.	YEAR 2004 2003 2002 2001 2000 1999 1998 1997 1996 N .5 YRS. ES YEAR 2004	0.1799 BALANCES 313270 314201 315035 315094 307267 294302 286500 274750 268575 SSD 0.23331 BALANCES 315916	YEAR 1995 1994 1993 1992 1991 1990 1988 1988 1987 E+10 YEAR 1995	35 BALANCES 26579 25586 24750 21160 19209 17213 11705 7389 7298 IV 40 BALANCES 26688	35. YEAR 9. 1986 5. 1985 6. 1984 1. 1983 2. 1982 7. 1981 0. 1980 4. 1979 9. 1978 REI 66. YEAR 1. 1986	BALANCES 56309. 46460. 45365. 32695. 32076. 30902. 20823. 15749. 14229. 54 BALANCES 56486.
R3 SIMUL YEAR 2013 2012 2011 2010 2009 2008 2007 2006 2005 DISP R4 SIMUL YEAR 2013 2012	46 ATED BALANCI BALANCES 299074. 301289. 303319. 305176. 306871. 308414. 309816. 311087. 312235. MEAN ATED BALANCI BALANCES 297980. 301311.	YEAR 2004 2003 2002 2001 2000 1999 1998 1997 1996 N .5 YRS. ES YEAR 2004 2003	0.1799 BALANCES 313270 314201 315035 315094 307267 294302 286500 274750 268575 SSD 0.23333 BALANCES 315916 316739	YEAR 1994 1993 1992 1991 1990 1989 1988 1987 E+10 YEAR 1995 1994	35 BALANCES 26579 25586 24750 21160 19209 17213 11705 7389 7298 IV 40 BALANCES 26688 25678	35. YEAR 9. 1986 5. 1985 6. 1984 1. 1983 2. 1982 7. 1981 0. 1980 4. 1979 9. 1978 REI 66. YEAR 1. 1986 1. 1985	BALANCES 56309. 46460. 45365. 32695. 32076. 30902. 20823. 15749. 14229. 54 BALANCES 56486. 46602.
R3 SIMUL YEAR 2013 2012 2011 2010 2009 2008 2007 2006 2005 DISP R4 SIMUL YEAR 2013 2012 2011	46 ATED BALANCI BALANCES 299074. 301289. 303319. 305176. 306871. 308414. 309816. 311087. 312235. MEAN ATED BALANCI BALANCES 297980. 301311. 304222.	YEAR 2004 2002 2001 2000 1999 1998 1997 1996 N. 5 YRS. ES YEAR 2004 2003 2002	0.17996 BALANCES 313270 314201 315035 315094 307267 294302 286500 274750 268575 SSD 0.23330 BALANCES 315916 316739 317428	YEAR 1995 1994 1992 1991 1990 1988 1988 1987 E+10 YEAR 1995 1994	35 BALANCES 26579 25586 24750 21160 19209 17213 11705 7389 7298 IV 40 BALANCES 26688 25678 24826	35. YEAR 9. 1986 5. 1985 6. 1984 1. 1983 2. 1981 0. 1980 4. 1979 9. 1978 REI 66. YEAR 1. 1986 1. 1985 9. 1984	BALANCES 56309. 46460. 45365. 32695. 32076. 30902. 20823. 15749. 14229. 54 BALANCES 56486. 46602. 45478.
R3 SIMUL YEAR 2013 2012 2011 2010 2009 2008 2007 2006 2005 DISP R4 SIMUL YEAR 2013 2012 2011 2010	46 ATED BALANCI BALANCES 299074. 301289. 303319. 305176. 306871. 308414. 309816. 311087. 312235. MEAN 38 ATED BALANCI BALANCES 297980. 301311. 304222. 306750.	O YRS. ES YEAR 2004 2003 2002 2001 2000 1999 1998 1997 1996 N .5 YRS. ES YEAR 2004 2003 2002 2001	0.17996 BALANCES 313270 314201 315035 315094 307267 294302 286500 274750 268575 SSD 0.23330 BALANCES 315916 316739 317428 317315	YEAR 1995 1994 1992 1990 1989 1988 1987 E+10 YEAR 1995 1994 1993	35 BALANCES 26579 25586 24750 21160 19209 17213 11705 7389 7298 IV 40 BALANCES 26688 25678 24826 21222	35. YEAR 9. 1986 5. 1985 6. 1984 1. 1983 2. 1981 0. 1980 4. 1979 9. 1978 REI 66. YEAR 1. 1986 1. 1985 9. 1984 8. 1983	BALANCES 56309. 46460. 45365. 32695. 32076. 30902. 20823. 15749. 14229. 54 BALANCES 56486. 46602. 45478. 32783.
R3 SIMUL YEAR 2013 2012 2011 2010 2009 2008 2007 2006 2005 DISP R4 SIMUL YEAR 2013 2012 2011 2010 2009	46 ATED BALANCI BALANCES 299074. 301289. 303319. 305176. 306871. 308414. 309816. 311087. 312235. MEAN 38 ATED BALANCI BALANCES 297980. 301311. 304222. 306750. 308933.	YEAR 2004 2000 1999 1998 1997 1996 N. 5 YRS. ES YEAR 2004 2003 2002 2001 2000	0.17996 BALANCES 313270 314201 315035 315094 307267 294302 286500 274750 268575 SSD 0.23330 BALANCES 315916 316739 317428 317315 309300	YEAR 1995 1994 1992 1990 1989 1988 1987 E+10 YEAR 1995 1994 1993 1992	35 BALANCES 26579 25586 24750 21160 19209 17213 11705 7389 7298 IV 40 BALANCES 26688 25678 24826 21222 19260	35. YEAR 9. 1986 5. 1984 1. 1983 2. 1982 7. 1981 0. 1980 4. 1979 9. 1978 REI 66. YEAR 1. 1986 1. 1985 9. 1984 8. 1983 2. 1982	54 BALANCES 56309. 46460. 45365. 32695. 32076. 30902. 20823. 15749. 14229. 54 BALANCES 56486. 46602. 45478. 32783. 32144.
R3 SIMUL YEAR 2013 2012 2011 2010 2009 2008 2007 2006 2005 DISP R4 SIMUL YEAR 2013 2012 2011 2010 2009 2008	46 ATED BALANCI BALANCES 299074. 301289. 303319. 305176. 306871. 308414. 309816. 311087. 312235. MEAN ATED BALANCI BALANCES 297980. 301311. 304222. 306750. 308933. 310809.	YEAR 2004 2002 2001 2000 1999 1998 1997 1996 N .5 YRS. ES YEAR 2004 2003 2002 2001 2000 1999	0.17996 BALANCES 313270 314201 315035 315094 307267 294302 286500 274750 268575 SSD 0.23330 BALANCES 315916 316739 317428 317315 309300 296138	YEAR 1995 1994 1993 1992 1990 1988 1988 1987 E+10 YEAR 1995 1994 1993 1992 1991	35 BALANCES 26579 25586 24750 21160 19209 17213 11705 7389 7298 IV 40 BALANCES 26688 25678 24826 21222 19260 17254	35. YEAR 9. 1986 5. 1984 1. 1983 2. 1981 0. 1980 4. 1979 9. 1978 REI 66. YEAR 1. 1986 1. 1985 9. 1984 8. 1983 2. 1982 6. 1981	54 BALANCES 56309. 46460. 45365. 32695. 32076. 30902. 20823. 15749. 14229. 54 BALANCES 56486. 46602. 45478. 32783. 32144. 30953.
R3 SIMUL YEAR 2013 2012 2011 2010 2009 2008 2007 2006 2005 DISP R4 SIMUL YEAR 2013 2012 2011 2010 2009 2008 2007	46 ATED BALANCI BALANCES 299074. 301289. 303319. 305176. 306871. 308414. 309816. 311087. 312235. MEAN 38 ATED BALANCI BALANCES 297980. 301311. 304222. 306750. 308933. 310809. 312413.	YEAR 2004 2002 2001 2000 1999 1998 1997 1996 N 5 YRS. ES YEAR 2004 2003 2002 2001 2000 1999 1998	0.17996 BALANCES 313270 314201 315035 315094 307267 294302 286500 274750 268575 SSD 0.23330 BALANCES 315916 316739 317428 317315 309300 296138 288140	YEAR 1995 1994 1992 1990 1989 1988 1987 E+10 YEAR 1995 1994 1993 1992 1991 1990 1989	35 BALANCES 26579 25586 24750 21160 19209 17213 11705 7389 7298 IV 40 BALANCES 26688 25678 24826 21222 19260 17254 11737	35. YEAR 9. 1986 5. 1984 1. 1983 2. 1982 7. 1981 0. 1980 4. 1979 9. 1978 REI 66. YEAR 1. 1986 1. 1985 9. 1984 8. 1983 2. 1982 6. 1981 8. 1980	56309. 46460. 45365. 32695. 32076. 30902. 20823. 15749. 14229. 54 BALANCES 56486. 46602. 45478. 32783. 32144. 30953. 20860.
R3 SIMUL YEAR 2013 2012 2011 2010 2009 2008 2007 2006 2005 DISP R4 SIMUL YEAR 2013 2012 2011 2010 2009 2008 2007 2006	46 ATED BALANCI BALANCES 299074. 301289. 303319. 305176. 306871. 308414. 309816. 311087. 312235. MEAN 38 ATED BALANCI BALANCES 297980. 301311. 304222. 306750. 308933. 310809. 312413. 313778.	O YRS. ES YEAR 2004 2002 2001 2000 1999 1998 1997 1906 N .5 YRS. ES YEAR 2004 2003 2002 2001 2000 1999 1998 1997	0.17996 BALANCES 313270 314201 315035 315094 307267 294302 286500 274750 268575 SSD 0.23330 BALANCES 315916 316739 317428 317315 309300 296138 288140 276196	YEAR 1995 1994 1993 1992 1990 1988 1988 1987 E+10 YEAR 1995 1994 1993 1992 1991 1990 1988	35 BALANCES 26579 25586 24750 21160 19209 17213 11705 7389 7298 IV 40 BALANCES 26688 25678 24826 21222 19260 17254 11737 7416	35. YEAR 9. 1986 5. 1984 1. 1983 2. 1982 6. 1980 4. 1979 9. 1978 REI 66. YEAR 1. 1986 1. 1985 9. 1984 8. 1983 2. 1982 6. 1981 8. 1980 2. 1979	56309. 46460. 45365. 32695. 32076. 30902. 20823. 15749. 14229. 54 BALANCES 56486. 46602. 45478. 32783. 32144. 30953. 20860. 15775.
R3 SIMUL YEAR 2013 2012 2011 2010 2009 2008 2007 2006 2005 DISP R4 SIMUL YEAR 2013 2012 2011 2010 2009 2008 2007	46 ATED BALANCI BALANCES 299074. 301289. 303319. 305176. 306871. 308414. 309816. 311087. 312235. MEAN 38 ATED BALANCI BALANCES 297980. 301311. 304222. 306750. 308933. 310809. 312413.	YEAR 2004 2002 2001 2000 1999 1998 1997 1996 N 5 YRS. ES YEAR 2004 2003 2002 2001 2000 1999 1998	0.17996 BALANCES 313270 314201 315035 315094 307267 294302 286500 274750 268575 SSD 0.23330 BALANCES 315916 316739 317428 317315 309300 296138 288140	YEAR 1995 1994 1993 1992 1990 1988 1988 1987 E+10 YEAR 1995 1994 1993 1992 1991 1990 1988	35 BALANCES 26579 25586 24750 21160 19209 17213 11705 7389 7298 IV 40 BALANCES 26688 25678 24826 21222 19260 17254 11737	35. YEAR 9. 1986 5. 1984 1. 1983 2. 1981 0. 1980 4. 1979 9. 1978 REI 66. YEAR 1. 1986 1. 1985 9. 1984 8. 1983 2. 1982 6. 1981 8. 1980 2. 1979	56309. 46460. 45365. 32695. 32076. 30902. 20823. 15749. 14229. 54 BALANCES 56486. 46602. 45478. 32783. 32144. 30953. 20860. 15775.

DISP			SSD		IV	REI	
R5		.5 YRS.	0.2768	E+10	43	97	50
	ATED BALANCI						
YEAR	BALANCES	YEAR	BALANCES	YEAR	BALANCES		BALANCES
2013	297016.	2004	317929		26740		56533.
2012	301336.	2003	318598		25720		46636.
2011	305010.	2002	319107		24860		45502.
2010	308107.	2001	318802		21248		32800.
2009	310691.	2000	310594		19280		, 32156.
2008	312822.	1999	297248		17269		30961.
2007	314558.	1998	289078		11749		20865.
2006	315954.	1997	276978		7424		15779.
2005	317062.	1996	270479	. 1987	7327	2. 1978	14250.
DISP	MEAI	N	SSD		īv	REI	
01	192	.7 YRS.	0.1002	E+10	26	11.0	03
SIMUL	ATED BALANCI	ES					
YEAR	BALANCES	YEAR	BALANCES	YEAR	BALANCES	YEAR I	BALANCES
2013	301233.	2004	308715	. 1995	26277	7. 1986	55746.
2012	302064.	2003	309547	. 1994	25322	1. 1985	45983.
2011	302896.	2002	310378	. 1993	24525	8. 1984	44968.
2010	303727.	2001	310522	. 1992	20973	0. 1983	32368.
2009	304558.	2000	302850		19056		31808.
2008	305390.	1999	290088	. 1990	17093	0. 1981	30695.
2007	306221.	1998	282532	. 1989	11609	9. 1980	20666.
2006	307053.	1997	271063	. 1988	7310	2. 1979	15628.
2005	307884.	1996	265202	. 1987	7231	7. 1978	14138.
DTGD	MEAN	NI	ass		TV	· PET	
DISP			SSD 0 1003	∓ 10	IV 26	REI	3 a
02	217	.3 YRS.	SSD 0.1003	E+10	IV 26	REI 10.9	99
O2 SIMUL	217. ATED BALANCI	.3 YRS. ES	0.1003		26	10.9	
O2 SIMUL YEAR	217. ATED BALANCI BALANCES	.3 YRS. ES YEAR	0.1003	YEAR	26 BALANCES	10.9 YEAR	BALANCES
O2 SIMUL YEAR 2013	217 ATED BALANCE BALANCES 301301.	.3 YRS. ES YEAR 2004	0.1003 BALANCES 308760	YEAR . 1995	26 BALANCES 26279	10.9 YEAR I	BALANCES 55749.
O2 SIMUL YEAR 2013 2012	217. ATED BALANCE BALANCES 301301. 302130.	.3 YRS. ES YEAR 2004 2003	0.1003 BALANCES 308760 309589	YEAR . 1995 . 1994	26 BALANCES 26279 25323	10.9 YEAR 1 6. 1986 8. 1985	BALANCES 55749. 45986.
O2 SIMUL YEAR 2013 2012 2011	217. ATED BALANCE BALANCES 301301. 302130. 302959.	.3 YRS. ES YEAR 2004 2003 2002	0.1003 BALANCES 308760 309589 310418	YEAR . 1995 . 1994 . 1993	26 BALANCES 26279 25323 24527	YEAR 16. 1986 8. 1985 2. 1984	BALANCES 55749. 45986. 44971.
O2 SIMUL YEAR 2013 2012 2011 2010	217. ATED BALANCE BALANCES 301301. 302130. 302959. 303788.	.3 YRS. ES YEAR 2004 2003 2002 2001	0.1003 BALANCES 308760 309589 310418 310558	YEAR . 1995 . 1994 . 1993 . 1992	26 BALANCES 26279 25323	YEAR 16. 1986 8. 1985 2. 1984 2. 1983	BALANCES 55749. 45986. 44971. 32370.
O2 SIMUL YEAR 2013 2012 2011 2010 2009	217. ATED BALANCE BALANCES 301301. 302130. 302959.	.3 YRS. ES YEAR 2004 2003 2002 2001 2000	0.1003 BALANCES 308760 309589 310418 310558 302884	YEAR . 1995 . 1994 . 1993 . 1992 . 1991	26 BALANCES 26279 25323 24527 20974 19057	YEAR 16. 1986 8. 1985 2. 1984 2. 1983 3. 1982	55749. 55749. 45986. 44971. 32370. 31810.
O2 SIMUL YEAR 2013 2012 2011 2010	217. ATED BALANCE BALANCES 301301. 302130. 302959. 303788. 304617. 305446.	.3 YRS. ES YEAR 2004 2003 2002 2001 2000 1999	0.1003 BALANCES 308760 309589 310418 310558 302884 290119	YEAR . 1995 . 1994 . 1993 . 1992 . 1991 . 1990	26 BALANCES 26279 25323 24527 20974 19057 17093	YEAR 16. 1986 8. 1985 2. 1984 2. 1983 3. 1982 7. 1981	55749. 55749. 45986. 44971. 32370. 31810. 30696.
O2 SIMUL YEAR 2013 2012 2011 2010 2009 2008 2007	217. ATED BALANCES	.3 YRS. ES YEAR 2004 2003 2002 2001 2000 1999 1998	0.1003 BALANCES 308760 309589 310418 310558 302884 290119 282560	YEAR . 1995 . 1994 . 1993 . 1992 . 1991 . 1990 . 1989	26 BALANCES 26279 25323 24527 20974 19057 17093 11610	YEAR 1 6. 1986 8. 1985 2. 1984 2. 1983 3. 1982 7. 1981 5. 1980	55749. 55749. 45986. 44971. 32370. 31810. 30696. 20667.
O2 SIMUL YEAR 2013 2012 2011 2010 2009 2008	217. ATED BALANCE BALANCES 301301. 302130. 302959. 303788. 304617. 305446.	.3 YRS. ES YEAR 2004 2003 2002 2001 2000 1999	0.1003 BALANCES 308760 309589 310418 310558 302884 290119	YEAR . 1995 . 1994 . 1993 . 1992 . 1991 . 1990 . 1988	26 BALANCES 26279 25323 24527 20974 19057 17093 11610	YEAR 1 6. 1986 8. 1985 2. 1984 2. 1983 3. 1982 7. 1981 5. 1980 7. 1979	55749. 55749. 45986. 44971. 32370. 31810. 30696.
O2 SIMUL YEAR 2013 2012 2011 2010 2009 2008 2007 2006 2005	217 ATED BALANCES 301301. 302130. 302959. 303788. 304617. 305446. 306274. 307103. 307932.	.3 YRS. ES YEAR 2004 2003 2002 2001 2000 1999 1998 1997 1996	0.1003 BALANCES 308760 309589 310418 310558 302884 290119 282560 271088 265224	YEAR . 1995 . 1994 . 1993 . 1992 . 1991 . 1990 . 1988	26 BALANCES 26279 25323 24527 20974 19057 17093 11610 7310 7232	YEAR 1 6. 1986 8. 1985 2. 1984 2. 1983 3. 1982 7. 1981 5. 1980 7. 1979 1. 1978	55749. 45986. 44971. 32370. 31810. 30696. 20667. 15628.
O2 SIMUL YEAR 2013 2012 2011 2010 2009 2008 2007 2006 2005	217 ATED BALANCES 301301. 302130. 302959. 303788. 304617. 305446. 306274. 307103. 307932.	.3 YRS. ES YEAR 2004 2003 2002 2001 2000 1999 1998 1997 1996	0.1003 BALANCES 308760 309589 310418 310558 302884 290119 282560 271088 265224	YEAR . 1995 . 1994 . 1993 . 1992 . 1991 . 1990 . 1989 . 1988 . 1987	26 BALANCES 26279 25323 24527 20974 19057 17093 11610 7310 7232	YEAR 1 6. 1986 8. 1985 2. 1984 2. 1983 3. 1982 7. 1981 5. 1980 7. 1979 1. 1978	55749. 45986. 44971. 32370. 31810. 30696. 20667. 15628. 14138.
O2 SIMUL YEAR 2013 2012 2011 2010 2009 2008 2007 2006 2005 DISP O3	217 ATED BALANCES 301301. 302130. 302959. 303788. 304617. 305446. 306274. 307103. 307932. MEAN	.3 YRS. ES YEAR 2004 2003 2002 2001 2000 1999 1998 1997 1996	0.1003 BALANCES 308760 309589 310418 310558 302884 290119 282560 271088 265224	YEAR . 1995 . 1994 . 1993 . 1992 . 1991 . 1990 . 1989 . 1988 . 1987	26 BALANCES 26279 25323 24527 20974 19057 17093 11610 7310 7232	YEAR 1 6. 1986 8. 1985 2. 1984 2. 1983 3. 1982 7. 1981 5. 1980 7. 1979 1. 1978	55749. 45986. 44971. 32370. 31810. 30696. 20667. 15628. 14138.
O2 SIMUL YEAR 2013 2012 2011 2010 2009 2008 2007 2006 2005 DISP O3 SIMUL	217 ATED BALANCES 301301. 302130. 302959. 303788. 304617. 305446. 306274. 307103. 307932. MEAN 316. ATED BALANCE	.3 YRS. ES YEAR 2004 2003 2002 2001 2000 1999 1998 1997 1996	0.1003 BALANCES 308760 309589 310418 310558 302884 290119 282560 271088 265224 SSD 0.10001	YEAR . 1995 . 1994 . 1993 . 1992 . 1991 . 1989 . 1988 . 1987	26 BALANCES 26279 25323 24527 20974 19057 17093 11610 7310 7232 IV 26	YEAR 1 6. 1986 8. 1985 2. 1984 2. 1983 3. 1982 7. 1981 5. 1980 7. 1979 1. 1978	55749. 45986. 44971. 32370. 31810. 30696. 20667. 15628. 14138.
O2 SIMUL YEAR 2013 2012 2011 2010 2009 2008 2007 2006 2005 DISP O3 SIMUL YEAR	217 ATED BALANCES 301301. 302130. 302959. 303788. 304617. 305446. 306274. 307103. 307932. MEAN 316. ATED BALANCES	.3 YRS. ES YEAR 2004 2003 2002 2001 2000 1999 1998 1997 1996 N .5 YRS. ES	0.1003 BALANCES 308760 309589 310418 310558 302884 290119 282560 271088 265224 SSD 0.1000	YEAR . 1995 . 1994 . 1993 . 1992 . 1991 . 1989 . 1988 . 1987 E+10	26 BALANCES 26279 25323 24527 20974 19057 17093 11610 7310 7232 IV 26 BALANCES	YEAR 1 6. 1986 8. 1985 2. 1984 2. 1983 3. 1982 7. 1981 5. 1980 7. 1979 1. 1978 REI 11.0	55749. 45986. 44971. 32370. 31810. 30696. 20667. 15628. 14138.
O2 SIMUL YEAR 2013 2012 2011 2010 2009 2008 2007 2006 2005 DISP O3 SIMUL YEAR 2013	217 ATED BALANCES 301301. 302130. 302959. 303788. 304617. 305446. 306274. 307103. 307932. MEAN 316 ATED BALANCES 301150.	.3 YRS. ES YEAR 2004 2003 2002 2001 2000 1999 1998 1997 1996 N .5 YRS. ES YEAR 2004	0.1003 BALANCES 308760 309589 310418 310558 302884 290119 282560 271088 265224 SSD 0.10000 BALANCES 308641	YEAR . 1995 . 1994 . 1993 . 1992 . 1991 . 1989 . 1988 . 1987 E+10 YEAR . 1995	26 BALANCES 26279 25323 24527 20974 19057 17093 11610 7310 7232 IV 26 BALANCES 26274	YEAR 1 6. 1986 8. 1985 2. 1984 2. 1983 3. 1982 7. 1981 5. 1980 7. 1979 1. 1978 REI 11.0	55749. 45986. 44971. 32370. 31810. 30696. 20667. 15628. 14138.
O2 SIMUL YEAR 2013 2012 2011 2010 2009 2008 2007 2006 2005 DISP O3 SIMUL YEAR 2013 2012	217 ATED BALANCES 301301. 302130. 302959. 303788. 304617. 305446. 306274. 307103. 307932. MEAN 316 ATED BALANCES 301150. 301980.	.3 YRS. ES YEAR 2004 2003 2002 2001 2000 1999 1998 1997 1996 N .5 YRS. ES YEAR 2004 2003	0.1003 BALANCES 308760 309589 310418 310558 302884 290119 282560 271088 265224 SSD 0.10000 BALANCES 308641 309476	YEAR . 1995 . 1994 . 1992 . 1991 . 1990 . 1988 . 1987 E+10 YEAR . 1995 . 1994	26 BALANCES 26279 25323 24527 20974 19057 17093 11610 7310 7232 IV 26 BALANCES 26274 25319	YEAR 1 1 6. 1986 8. 1985 2. 1984 2. 1983 3. 1982 7. 1981 5. 1980 7. 1978 REI 11.0 YEAR 1 0. 1986 0. 1985	55749. 45986. 44971. 32370. 31810. 30696. 20667. 15628. 14138.
O2 SIMUL YEAR 2013 2012 2011 2010 2009 2008 2007 2006 2005 DISP O3 SIMUL YEAR 2013 2012 2011	217 ATED BALANCES 301301. 302130. 302959. 303788. 304617. 305446. 306274. 307103. 307932. MEAN 316. ATED BALANCES 301150. 301980. 302811.	.3 YRS. ES YEAR 2004 2003 2002 2001 2000 1999 1998 1997 1996 N .5 YRS. ES YEAR 2004 2003 2002	0.1003 BALANCES 308760 309589 310418 310558 302884 290119 282560 271088 265224 SSD 0.10000 BALANCES 308641 309476 310311	YEAR . 1995 . 1994 . 1992 . 1991 . 1989 . 1988 . 1987 E+10 YEAR . 1995 . 1994 . 1993	26 BALANCES 26279 25323 24527 20974 19057 17093 11610 7310 7232 IV 26 BALANCES 26274 25319 24523	YEAR 1 1 6. 1986 8. 1985 2. 1984 2. 1983 3. 1982 7. 1981 5. 1980 7. 1978 REI 11.0 YEAR 1 0. 1986 0. 1985 1. 1984	55749. 45986. 44971. 32370. 31810. 30696. 20667. 15628. 14138.
O2 SIMUL YEAR 2013 2012 2011 2010 2009 2008 2007 2006 2005 DISP O3 SIMUL YEAR 2013 2012 2011 2010	217 ATED BALANCES 301301. 302130. 302959. 303788. 304617. 305446. 306274. 307103. 307932. MEAN 316. ATED BALANCES 301150. 301980. 302811. 303643.	.3 YRS. ES YEAR 2004 2003 2002 2001 2000 1999 1998 1997 1996 N .5 YRS. ES YEAR 2004 2003 2002 2001	0.1003 BALANCES 308760 309589 310418 310558 302884 290119 282560 271088 265224 SSD 0.1000 BALANCES 308641 309476 310311 310458	YEAR . 1995 . 1994 . 1992 . 1991 . 1989 . 1988 . 1987 E+10 YEAR . 1995 . 1994 . 1993 . 1992	26 BALANCES 26279 25323 24527 20974 19057 17093 11610 7310 7232 IV 26 BALANCES 26274 25319 24523 20970	YEAR 1 1 6. 1986 8. 1985 2. 1984 2. 1983 3. 1982 7. 1981 5. 1980 7. 1978 REI 11.0 YEAR 0. 1986 0. 1985 1. 1984 8. 1983	55749. 45986. 44971. 32370. 31810. 30696. 20667. 15628. 14138. D2 BALANCES 55740. 45977. 44964. 32364.
O2 SIMUL YEAR 2013 2012 2011 2010 2009 2008 2007 2006 2005 DISP O3 SIMUL YEAR 2013 2012 2011 2010 2009	217 ATED BALANCES 301301. 302130. 302959. 303788. 304617. 305446. 306274. 307103. 307932. MEAN 316. ATED BALANCES 301150. 301980. 302811. 303643. 304475.	3 YRS. ES YEAR 2004 2003 2002 2001 2000 1999 1998 1997 1996 N .5 YRS. ES YEAR 2004 2003 2002 2001 2000	0.1003 BALANCES 308760 309589 310418 310558 302884 290119 282560 271088 265224 SSD 0.1000 BALANCES 308641 309476 310311 310458 302791	YEAR . 1995 . 1994 . 1992 . 1990 . 1989 . 1988 . 1987 E+10 YEAR . 1995 . 1994 . 1993 . 1992 . 1991	26 BALANCES 26279 25323 24527 20974 19057 17093 11610 7310 7232 IV 26 BALANCES 26274 25319 24523 20970 19054	YEAR 1 1 6. 1986 8. 1985 2. 1984 2. 1983 3. 1982 7. 1981 5. 1980 7. 1978 REI 11.0 YEAR 1 0. 1986 0. 1985 1. 1984 8. 1983 6. 1982	55749. 45986. 44971. 32370. 31810. 30696. 20667. 15628. 14138. D2 BALANCES 55740. 45977. 44964. 32364. 31805.
O2 SIMUL YEAR 2013 2012 2011 2010 2009 2008 2007 2006 2005 DISP O3 SIMUL YEAR 2013 2012 2011 2010 2009 2008	217 ATED BALANCES 301301. 302130. 302959. 303788. 304617. 305446. 306274. 307103. 307932. MEAN 316. ATED BALANCES 301150. 301980. 302811. 303643. 304475. 305307.	3 YRS. ES YEAR 2004 2003 2002 2001 2000 1999 1998 1997 1996 N .5 YRS. ES YEAR 2004 2003 2002 2001 2000 1999	0.1003 BALANCES 308760 309589 310418 310558 302884 290119 282560 271088 265224 SSD 0.1000 BALANCES 308641 309476 310311 310458 302791 290034	YEAR . 1995 . 1994 . 1992 . 1991 . 1988 . 1987 E+10 YEAR . 1995 . 1994 . 1993 . 1992 . 1991 . 1990	26 BALANCES 26279 25323 24527 20974 19057 17093 11610 7310 7232 IV 26 BALANCES 26274 25319 24523 20970 19054 17091	YEAR 1 1 6. 1986 8. 1985 2. 1984 2. 1983 3. 1982 7. 1981 5. 1980 7. 1978 REI 11.0 YEAR 1 0. 1986 0. 1985 1. 1984 8. 1983 6. 1982 6. 1981	55749. 45986. 44971. 32370. 31810. 30696. 20667. 15628. 14138. D2 BALANCES 55740. 45977. 44964. 32364. 31805. 30693.
O2 SIMUL YEAR 2013 2012 2011 2010 2009 2008 2007 2006 2005 DISP O3 SIMUL YEAR 2013 2012 2011 2010 2009 2008 2007	217 ATED BALANCES 301301. 302130. 302959. 303788. 304617. 305446. 306274. 307103. 307932. MEAN 316. ATED BALANCES 301150. 301980. 302811. 303643. 304475. 305307. 306140.	3 YRS. ES YEAR 2004 2003 2002 2001 2000 1999 1998 1997 1996 N .5 YRS. ES YEAR 2004 2003 2002 2001 2000 1999 1998	0.1003 BALANCES 308760 309589 310418 310558 302884 290119 282560 271088 265224 SSD 0.1000 BALANCES 308641 309476 310311 310458 302791 290034 282482	YEAR . 1995 . 1994 . 1992 . 1991 . 1988 . 1987 E+10 YEAR . 1995 . 1994 . 1993 . 1992 . 1991 . 1990 . 1989	26 BALANCES 26279 25323 24527 20974 19057 17093 11610 7310 7232 IV 26 BALANCES 26274 25319 24523 20970 19054 17091 11608	YEAR 1 1 6. 1986 8. 1985 2. 1984 2. 1983 3. 1982 7. 1981 5. 1980 7. 1978 REI 11.0 YEAR 1 0. 1986 0. 1985 1. 1984 8. 1983 6. 1982 6. 1981 8. 1980	55749. 45986. 44971. 32370. 31810. 30696. 20667. 15628. 14138. D2 BALANCES 55740. 45977. 44964. 32364. 31805. 30693. 20665.
O2 SIMUL YEAR 2013 2012 2011 2010 2009 2008 2007 2006 2005 DISP O3 SIMUL YEAR 2013 2012 2011 2010 2009 2008	217 ATED BALANCES 301301. 302130. 302959. 303788. 304617. 305446. 306274. 307103. 307932. MEAN 316. ATED BALANCES 301150. 301980. 302811. 303643. 304475. 305307.	3 YRS. ES YEAR 2004 2003 2002 2001 2000 1999 1998 1997 1996 N .5 YRS. ES YEAR 2004 2003 2002 2001 2000 1999	0.1003 BALANCES 308760 309589 310418 310558 302884 290119 282560 271088 265224 SSD 0.1000 BALANCES 308641 309476 310311 310458 302791 290034	YEAR . 1995 . 1994 . 1992 . 1991 . 1988 . 1987 E+10 YEAR . 1995 . 1994 . 1993 . 1992 . 1991 . 1990 . 1988	26 BALANCES 26279 25323 24527 20974 19057 17093 11610 7310 7232 IV 26 BALANCES 26274 25319 24523 20970 19054 17091	YEAR 1 1 6. 1986 8. 1985 2. 1984 2. 1983 3. 1982 7. 1979 1. 1978 REI 11.0 YEAR 1 0. 1986 0. 1985 1. 1984 8. 1983 6. 1982 6. 1981 8. 1980 3. 1979	55749. 45986. 44971. 32370. 31810. 30696. 20667. 15628. 14138. D2 BALANCES 55740. 45977. 44964. 32364. 31805. 30693.

Column	DISE O4			SSD	B . O O	IV	RE		
Mean				0.9900	たてひタ	26	1	.0.94	•
2013 301236 2004 308682 1995 262753 1986 55742				BALANCES	YEAR	BATANCES	VEAD	באד.	ANCEC
2012 302060 2003 309513 1994 252201 1995 45979 2011 302866 2002 310344 1993 245240 1984 44965 2009 304539 2000 302818 1991 190552 1982 318066 2006 305366 1999 290057 1990 170921 1981 30693 2007 306194 1998 282502 1989 116092 1980 20665 2006 307023 1997 271035 1988 73096 1979 16627 2005 307852 1996 265176 1987 72311 1978 14137 2005 307852 1996 265176 1987 72311 1978 14137 2005 307852 1996 265176 1987 72311 1978 14137 2005 307852 1996 265176 1987 72311 1978 14137 2005 307852 1996 265176 1987 72311 1978 14137 2001 3029379 2004 311574 1995 265210 1986 56212 2012 301010 2003 312580 1994 255385 1985 46384 2011 302574 2002 313516 1993 247118 1984 45307 2010 304068 2001 313695 1992 211287 1983 32651 2009 305493 2000 305999 1991 191837 1982 32045 2006 309351 1997 273902 1986 73745 1991 30885 2005 310497 1996 265812 1989 116871 1980 20888 2005 310497 1996 267861 1987 72868 1978 14224 2012 300757 2003 315569 1992 211287 1983 32750 2005 310497 2005 313709 1995 266258 1986 56402 2012 300757 2003 313569 1992 211287 1983 32750 2005 312592 1996 237522 1988 74020 1979 15739 2005 312592 1996 287659 1999 172322 1981 30936 2007 309462 1998 287669 1999 211287 1983 32750 2005 312350 1999 294885 1990 172322 1981 30936 2007 309462 1998 287669 1999 211287 1983 32750 2005 312352 1996 287659 1991 172322 1981 30936 2007 309462 1998 287669 1999 172322 1981 30936 2007 309462 1998 287669 1999 172322 1981 30936 2007 309462 1998 287669 1999 172322 1981 30936 2007 309462 1998 287669 1999 172322 1986 56402 1986 56402 1986 56402 1986									
2011 302886 2002 310344 1993 245240 1984 49656 2010 303712 2001 310488 1992 209715 1983 32365 2009 304539 2000 302818 1991 190552 1982 31806 2008 305366 1999 290057 1990 170921 1981 30693 2006 307023 1997 271035 1988 73096 1979 15627 2005 307852 1996 265176 1987 72311 1978 14137 2005 307852 1997 271035 1988 73096 1979 15627 2005 307852 1997 271035 1988 73096 1979 15627 2005 307852 1997 265176 1987 72311 1978 14137 2005 30818 299379 2004 311574 1995 265210 1986 56212 2013 299379 2004 311574 1995 265210 1986 56212 2013 299379 2004 311574 1995 265210 1986 56212 2013 302574 2002 312580 1994 255385 1995 46394 2011 302574 2002 313516 1993 247118 1984 45307 2009 305493 2000 305999 1991 191837 1982 32045 2006 309351 1997 233172 1990 171925 1981 30881 2005 310497 1996 267861 1987 72868 1978 14224 2012 300757 2003 314703 1994 256258 1986 56402 2012 300757 2003 314703 1995 267861 1987 72868 1978 14224 2012 300757 2003 314703 1995 266258 1986 56402 2012 300757 2003 314703 1994 256265 1986 56402 2012 300757 2003 314703 1994 256265 1986 56402 2006 311345 1997 275292 1988 74020 1979 15770 2005 312592 1998 287506 1999 171925 1991 304062 1998 247669 1999 171925 1991 304062 1998 247669 1998 17199 1997 15770 2005 312592 1998 247669 1999 171925 1998 32750 2006 311345 1997 275292 1988 74020 1979 15770 2005 312592 1998 287669 1999 171925 1998 324766 1998 32750 2006 311345 1997 275292 1988 74020 1979 15770 2005 312592 1998 287669 1999 172556 1998 32496 1998 24826 1996 56496 2001 306467 1999 266902 1990 172556 1991 30957									
2010 303712. 2001 310488. 1992 209715. 1983 32365. 2009 304539. 2000 302818. 1991 190552. 1982 31806. 2008 305366. 1999 290057. 1990 170921. 1980 20655. 2006 307023. 1997 271035. 1988 73096. 1979 16627. 2005 3070852. 1996 265576. 1987 72311. 1978 14137. DISY MEAN SOLS 70.9 YRS. 0.1569E+10 33 20.16 SIMULATED BALANCES YEAR BALANCES YEAR BALANCES YEAR BALANCES YEAR BALANCES 2013 299379. 2004 311574. 1995 265210. 1986 56212. 2012 301010. 2003 312580. 1994 255385. 1985 46384. 2011 302574. 2002 313516. 1993 247118. 1984 45307. 2010 304068. 2001 313695. 1992 211287. 1983 32651. 2008 306849. 1999 293172. 1990 171925. 1981 30891. 2006 309351. 1997 2273902. 1988 73745. 1979 15739. 2005 310497. 1996 267861. 1987 72868. 1979 15739. 2011 302923. 2002 315583. 1997 72868. 1979 15739. 2011 302923. 2002 315583. 1997 2666258. 1985 46539. 2013 298419. 2004 313709. 1995 2662258. 1985 46539. 2011 302923. 2002 315583. 1993 24718. 1984 45307. 2012 300757. 2003 314703. 1994 256269. 1988 73745. 1979 15739. 2011 302923. 2002 315583. 1997 72868. 1979 15739. 2011 302923. 2002 315583. 1997 72868. 1979 15739. 2011 302923. 2002 315583. 1999 1991 11887. 1980 20808. 2012 300755. 2000 307853. 1991 1995 266258. 1986 56402. 2013 298419. 2004 313709. 1995 266258. 1986 56402. 2012 300757. 2003 315789. 1999 211887. 1983 32750. 2009 306755. 2000 307853. 1991 192326. 1982 32122. 2008 308434. 1999 294885. 1990 17199. 1980 20850. 2006 311345. 1997 275292. 1988 74020. 1979 15770. 2009 306755. 2000 307858. 1991 192326. 1982 32122. 2010 304920. 2001 315669. 1999 211887. 1983 32750. 2005 311455. 1997 275292. 1988 74020. 1979 15770. 2006 311345. 1997 275292. 1988 74020. 1979 15770. 2012 301341. 2003 316565. 1994 256269. 1985 46539. 2013 298490. 2004 315698. 1999 172322. 1981 30938. 2013 298490. 2004 315698. 1999 172322. 1981 32902. 1980 20808. 2012 301341. 2003 316565. 1994 256766. 1985 46612. 2010 306472. 2001 317255. 1999 212236. 1988 32790. 2009 306596. 2000 309229. 1990 1725556. 1981 30905. 2009 306596. 2000 309229. 1990 1725556. 1981 30905. 2009 3065									
2009 304539. 2000 302818. 1991 190552. 1982 318065. 2007 306194. 1998 282502. 1988 116092. 1981 30693. 2006 307023. 1997 271035. 1988 73096. 1979 15627. 2005 307852. 1996 265176. 1987 72311. 1978 14137.									
2008									
DISP									
DISP MEAN SD 1993 271035 1986 73096 1979 15627									
DISF MEAN SSD IV REI SOD SAD SOD									
DISP									
SO.5 TO.9 YRS O.1569E+10 33 ZO.16	2000	301032.	1330	203170	. 1501	7231		70	14101.
SO.5 TO.9 YRS O.1569E+10 33 ZO.16	DISE	MEAI	Ŋ	SSD		ΙV	RE	I	
SIMULATED BALANCES					E+10				
YEAR BALANCES YEAR BALANCES YEAR BALANCES YEAR BALANCES YEAR BALANCES YEAR BALANCES YEAR BALANCES YEAR BALANCES SC5211. 1986 56212. 2011 300100. 2003 312580. 1993 2247118. 1984 45307. 2010 304068. 2001 313695. 1992 2211287. 1983 32651. 2009 305493. 2000 305999. 1991 191837. 1982 320451. 2008 306849. 1999 293172. 1990 171925. 1981 30881. 2007 308155. 1998 285512. 1989 116871. 1980 20808. 2006 309351. 1997 267861. 1987 72868. 1978 14224. DISF MEAN 80.1966. 1987 73745. 1979 15739. 2015 31.0497. 1996 267861. 1987 72868.							_		
2013				BALANCES	YEAR	BALANCES	YEAR	BAL	ANCES
2012 301010 2003 312580 1994 255385 1985 46384 2011 302574 2002 313516 1993 247118 1994 45307 2010 304068 2001 313695 1992 211287 1983 32651 2009 305493 2000 305999 1991 191837 1982 32045 2008 306849 1999 293172 1990 171925 1981 30881 2007 308135 1998 285512 1989 116871 1980 20808 2006 309351 1997 273902 1988 73745 1979 15739 2005 310497 1996 267861 1987 72868 1978 14224 2005 310497 1996 267861 1987 72868 1978 14224 2012 300757 2003 314703 1994 256269 1985 46539 2011 302923 2002 315569 1992 211887 1984 45432 2010 304920 2001 315669 1992 211887 1983 32750 2008 308434 1999 294885 1990 172322 1981 30938 2007 309622 1998 287069 1989 117199 1980 20850 2006 311345 1997 275292 1988 74020 1979 15770 2005 312592 1996 269080 1987 73098 1978 14245 2012 300341 2003 315698 1997 275292 1988 74020 1979 15770 2005 312592 1996 269080 1987 73098 1978 14245 2012 301341 2003 315698 1995 266882 1986 56496 2012 301341 2003 315698 1995 266882 1986 56496 2012 301341 2003 315698 1995 266882 1986 56496 2012 301341 2003 315698 1995 266882 1986 56496 2012 301341 2003 315698 1995 266882 1986 56496 2012 301341 2003 315698 1995 266882 1986 56496 2012 301341 2003 315698 1995 266882 1986 56496 2010 306472 2001 317216 1992 21236 1983 32790 2009 308596 2000 309229 1991 192612 1982 32150 2008 310457 1999 296092 1990 172556 1981 30957 2006 313473 1997 276181 1989 171389 1980 20865 2006 313473 1997 276181 1988 74173 1979 15778 2006 313473 1997 276181 1988 74173 1979 15778 2006 313473 1997 276181 1988 74173 1979 15778 2006 313473 1997	2013	299379.	2004						
2011 302574 2002 313516 1993 247118 1984 45307 2010 304068 2001 313695 1992 211287 1983 32651 2009 305493 2000 305999 1991 191837 1982 32045 2006 305849 1999 293172 1990 171925 1981 30881 2007 308135 1998 285512 1989 116871 1980 20808 2006 309351 1997 273902 1988 73745 1979 15739 2005 310497 1996 267861 1987 72868 1978 14224	2012	301010.	2003	312580	. 1994				
2010	2011			313516			-		-
2009 305493 2000 305999 1991 191837 1982 32045 2008 306849 1999 293172 1990 171925 1981 30881 2007 308135 1998 285512 1989 116871 1980 20808 2006 309351 1997 273902 1988 73745 1979 15739 2005 310497 1996 267861 1987 72868 1978 14224			2001						
2008 306849 1999 293172 1990 171925 1981 30881 2007 308135 1998 285512 1989 116871 1980 20808 2006 309351 1997 273902 1988 73745 1979 15739 2005 310497 1996 267861 1987 72868 1978 14224 2010 310497 1996 267861 1987 72868 1978 14224 2010 3157 31.57									
2007 308135 1998 285512 1989 116871 1980 20808 2006 309351 1997 273902 1988 73745 1979 15739 15739 2005 310497 1996 267861 1987 72868 1978 14224									
2006 309351. 1997 273902. 1988 73745. 1979 15739.									
DISF MEAN SSD TV REI		309351.							
DISP								_	
S1.5 51.9 YRS. 0.1962E+10 36 31.57 SIMULATED BALANCES YEAR BALANCES YEAR BALANCES YEAR BALANCES YEAR BALANCES 2013 298419. 2004 313709. 1995 266258. 1986 56402. 2012 300757. 2003 314703. 1994 256269. 1985 46539. 2011 302923. 2002 315563. 1993 247851. 1984 45432. 2010 304920. 2001 315669. 1992 211887. 1983 32750. 2009 306755. 2000 307853. 1991 192326. 1982 32122. 2008 308434. 1999 294885. 1990 172322. 1981 30938. 2007 312592. 1998 287069. 1989 117199. 1980 20850. 2015 43.1 YRS. 0.2302E+10 40 48.20 SIM									
SIMULATED BALANCES YEAR BALANCES YEAR BALANCES YEAR BALANCES YEAR BALANCES YEAR BALANCES PEAR BALANCES PEAR BALANCES PEAR BALANCES PEAR BALANCES PEAR BALANCES PEAR BALANCES 1986 56402 2012 2012 300757 2003 314703 1994 256269 1985 46539 46539 2011 302923 2002 315669 1992 247851 1984 45432 2010 304920 2001 315669 1992 211887 1983 32750 2009 306755 2000 307853 1991 192326 1982 32122 2008 308434 1999 294885 1990 172322 1981 30938 2007 30962 1998 287069 1989 117199 1980 20850 20850 20850 2095 20850 2095 1979 15770 2075 312592 1986 269080 1987 <th< td=""><td></td><td></td><td></td><td></td><td></td><td></td><td></td><td></td><td></td></th<>									
YEAR BALANCES YEAR BALANCES YEAR BALANCES YEAR BALANCES 2013 298419. 2004 313709. 1995 266258. 1986 56402. 2012 300757. 2003 314703. 1994 256269. 1985 46539. 2011 302923. 2002 315583. 1993 247851. 1984 45432. 2010 304920. 2001 315669. 1992 211887. 1983 32750. 2009 306755. 2000 307853. 1991 192326. 1982 32122. 2008 308434. 1999 294885. 1990 172322. 1981 30938. 2007 309962. 1998 287069. 1989 117199. 1980 20850. 2006 311345. 1997 275292. 1988 74020. 1979 15770. 2005 312592. 1996 269080. 1987 73098. 1978 142	DISP	, MEAI	Ŋ	SSD		IV	RE	I	
2013 298419. 2004 313709. 1995 266258. 1986 56402. 2012 300757. 2003 314703. 1994 256269. 1985 46539. 2011 302923. 2002 315583. 1993 247851. 1984 45432. 2010 304920. 2001 315669. 1992 211887. 1983 32750. 2009 306755. 2000 307853. 1991 192326. 1982 32122. 2008 308434. 1999 294885. 1990 172322. 1981 30938. 2007 309962. 1998 287069. 1989 117199. 1980 20850. 2006 311345. 1997 275292. 1988 74020. 1979 15770. 2005 312592. 1996 269080. 1987 73098. 1978 14245. DISP MEAN SSD WEAR SSD WEAR BALANCES YEAR BALANCES YEAR BALANCES YEAR BALANCES YEAR BALANCES YEAR BALANCES YEAR BALANCES </td <td></td> <td></td> <td></td> <td></td> <td>E+10</td> <td></td> <td></td> <td></td> <td></td>					E+10				
2012 300757. 2003 314703. 1994 256269. 1985 46539. 2011 302923. 2002 315583. 1993 247851. 1984 45432. 2010 304920. 2001 315669. 1992 211887. 1983 32750. 2009 306755. 2000 307853. 1991 192326. 1982 32122. 2008 308434. 1999 294885. 1990 172322. 1981 30938. 2007 309962. 1998 287069. 1989 117199. 1980 20850. 2006 311345. 1997 275292. 1988 74020. 1979 15770. 2005 312592. 1996 269080. 1987 73098. 1978 14245. DISP MEAN SSD IV REI \$2.5 43.1 YRS. 0.2302E+10 40 48.20 SIMULATED BALANCES YEAR BALANCES YEAR BALANCES YEAR BALANCES 1986 56496. 2013 298293. 2004 315698. 19	S1.	5 51	.9 YRS.		E+10				
2011 302923. 2002 315583. 1993 247851. 1984 45432. 2010 304920. 2001 315669. 1992 211887. 1983 32750. 2009 306755. 2000 307853. 1991 192326. 1982 32122. 2008 308434. 1999 294885. 1990 172322. 1981 30938. 2007 309962. 1998 287069. 1989 117199. 1980 20850. 2006 311345. 1997 275292. 1988 74020. 1979 15770. 2005 312592. 1996 269080. 1987 73098. 1978 14245. DISP MEAN SSD SSD IV REI SIMULATED BALANCES YEAR BALANCES YEAR BALANCES YEAR BALANCES YEAR BALANCES YEAR BALANCES YEAR BALANCES YEAR BALANCES 1986 56496. 2012 301341. 2003 316565. 1995 266882. 1986 56496. 2012 301341. 2003 316565. 19	S1. SIMUL	5 51 ATED BALANCI	.9 YRS. ES	0.1962		36	3 YEAR	1.57 BAL	ANCES
2010 304920. 2001 315669. 1992 211887. 1983 32750. 2009 306755. 2000 307853. 1991 192326. 1982 32122. 2008 308434. 1999 294885. 1990 172322. 1981 30938. 2007 309962. 1998 287069. 1989 117199. 1980 20850. 2006 311345. 1997 275292. 1988 74020. 1979 15770. 2005 312592. 1996 269080. 1987 73098. 1978 14245. DISP MEAN SSD IV REI S2.5 43.1 YRS. 0.2302E+10 40 48.20 SIMULATED BALANCES YEAR BALANCES YEAR BALANCES YEAR BALANCES YEAR BALANCES 2013 298293. 2004 315698. 1995 266882. 1986 56496. 2012 301341. 2003 316565. 1994 256786. 1985 46612. 2011 304062. 2002 317295. 1993 248276. 1984 45486. 2010 306472. 2001 317216. 1992 212236. 1983 32790. 2009 308596. 2000 309229. 1991 192612. 1982 32150. 2008 310457. 1999 296092. 1990 172556. 1981 30957. 2007 312075. 1998 288112. 1989 117389. 1980 20863. 2006 313473. 1997 276181. 1988 74173. 1979 15778.	S1. SIMUL YEAR	5 51 ATED BALANCI BALANCES	.9 YRS. ES YEAR	0.1962	YEAR	36 BALANCES	3 YEAR	1.57 BAL	56402.
2009 306755. 2000 307853. 1991 192326. 1982 32122. 2008 308434. 1999 294885. 1990 172322. 1981 30938. 2007 309962. 1998 287069. 1989 117199. 1980 20850. 2006 311345. 1997 275292. 1988 74020. 1979 15770. 2005 312592. 1996 269080. 1987 73098. 1978 14245. DISP MEAN SSD IV REI S2.5 43.1 YRS. 0.2302E+10 40 48.20 SIMULATED BALANCES YEAR BALANCES YEAR BALANCES YEAR BALANCES YEAR BALANCES YEAR BALANCES YEAR BALANCES 2013 298293. 2004 315698. 1995 266882. 1986 56496. 2012 301341. 2003 316565. 1994 256786. 1985 46612. 2011 304062. 2002 317295. 1993 248276. 1984 45486.	S1. SIMUL YEAR 2013	5 51 ATED BALANCI BALANCES 298419.	.9 YRS. ES YEAR 2004	0.1962 BALANCES 313709	YEAR . 1995	36 BALANCES 26625	3 YEAR 58. 19	1.57 BALA 86	56402.
2008 308434. 1999 294885. 1990 172322. 1981 30938. 2007 309962. 1998 287069. 1989 117199. 1980 20850. 2006 311345. 1997 275292. 1988 74020. 1979 15770. 2005 312592. 1996 269080. 1987 73098. 1978 14245. DISP MEAN SSD IV REI SEI SEI SEI SEI SEI VEAR BALANCES YEAR BALANCES	S1. SIMUL YEAR 2013 2012	5 51 ATED BALANCI BALANCES 298419. 300757.	.9 YRS. ES YEAR 2004 2003	0.19621 BALANCES 313709 314703	YEAR . 1995 . 1994	36 BALANCES 26625 25626	3 YEAR 58. 19	1.57 BALA 86 85	56402. 46539.
2007 309962. 1998 287069. 1989 117199. 1980 20850. 2006 311345. 1997 275292. 1988 74020. 1979 15770. 2005 312592. 1996 269080. 1987 73098. 1978 14245. DISP MEAN SSD IV REI S2.5 43.1 YRS. 0.2302E+10 40 48.20 SIMULATED BALANCES YEAR BALANCES YEAR BALANCES YEAR BALANCES 2013 298293. 2004 315698. 1995 266882. 1986 56496. 2012 301341. 2003 316565. 1994 256786. 1985 46612. 2011 304062. 2002 317295. 1993 248276. 1984 45486. 2010 306472. 2001 317216. 1992 212236. 1982 32150. 2008 310457. 1999 296092. 1990 172556. 1981 30957. 2007 312075. 1998	S1. SIMUL YEAR 2013 2012 2011	5 51 ATED BALANCE BALANCES 298419. 300757. 302923.	.9 YRS. ES YEAR 2004 2003 2002 2001	0.19621 BALANCES 313709 314703 315583 315669	YEAR . 1995 . 1994 . 1993 . 1992	36 BALANCES 26625 25626 24785 21188	3 YEAR 58. 19 59. 19 51. 19	BALA 86 85 84	56402. 46539. 45432. 32750.
2006 311345. 1997 275292. 1988 74020. 1979 15770. 2005 312592. 1996 269080. 1987 73098. 1978 14245. DISP MEAN SSD IV REI S2.5 43.1 YRS. 0.2302E+10 40 48.20 SIMULATED BALANCES YEAR BALANCES YEAR BALANCES YEAR BALANCES 2013 298293. 2004 315698. 1995 266882. 1986 56496. 2012 301341. 2003 316565. 1994 256786. 1985 46612. 2011 304062. 2002 317295. 1993 248276. 1984 45486. 2010 306472. 2001 317216. 1992 212236. 1983 32790. 2008 310457. 1999 296092. 1990 172556. 1981 30957. 2007 312075. 1998 288112. 1989 117389. 1980 20863. 2006 313473. 1997 276181. 1988 74173.	S1. SIMUL YEAR 2013 2012 2011 2010	5 51 ATED BALANCE BALANCES 298419. 300757. 302923. 304920.	.9 YRS. ES YEAR 2004 2003 2002 2001 2000	0.19621 BALANCES 313709 314703 315583 315669 307853	YEAR . 1995 . 1994 . 1993 . 1992 . 1991	36 BALANCES 26625 25626 24785 21188 19232	YEAR 58. 19 59. 19 51. 19 57. 19	BALA 86 85 84 83	56402. 46539. 45432. 32750. 32122.
DISP MEAN SSD SIV REI S2.5 43.1 YRS. 0.2302E+10 40 48.20 SIMULATED BALANCES YEAR BALANCES YEAR BALANCES YEAR BALANCES YEAR BALANCES YEAR BALANCES BALANCES YEAR BALANCES YEAR BALANCES YEAR BALANCES 1986 56496. 2013 298293. 2004 315698. 1995 266882. 1986 56496. 2012 301341. 2003 316565. 1994 256786. 1985 46612. 2011 304062. 2002 317295. 1993 248276. 1984 45486. 2010 306472. 2001 317216. 1992 212236. 1983 32790. 2009 308596. 2000 309229. 1991 192612. 1982 32150. 2008 310457. 1999 296092. 1990 172556. 1981 30957. 2007 312075. 1998 288112. 1989 117389. 1980 20863. 2006 313473. 1997 276181. 1988 74173. 1979 15778.	S1. SIMUL YEAR 2013 2012 2011 2010 2009	5 51 ATED BALANCES 298419. 300757. 302923. 304920. 306755. 308434.	.9 YRS. ES YEAR 2004 2003 2002 2001 2000	0.19621 BALANCES 313709 314703 315583 315669 307853	YEAR . 1995 . 1994 . 1993 . 1992 . 1991	36 BALANCES 26625 25626 24785 21188 19232	YEAR 58. 19 59. 19 51. 19 57. 19	BALA 86 85 84 83	56402. 46539. 45432. 32750. 32122. 30938.
DISP MEAN SSD IV REI S2.5 43.1 YRS. 0.2302E+10 40 48.20 SIMULATED BALANCES YEAR BALANCES YEAR BALANCES YEAR BALANCES YEAR BALANCES 2013 298293. 2004 315698. 1995 266882. 1986 56496. 2012 301341. 2003 316565. 1994 256786. 1985 46612. 2011 304062. 2002 317295. 1993 248276. 1984 45486. 2010 306472. 2001 317216. 1992 212236. 1983 32790. 2009 308596. 2000 309229. 1991 192612. 1982 32150. 2008 310457. 1999 296092. 1990 172556. 1981 30957. 2007 312075. 1998 288112. 1989 117389. 1980 20863. 2006 313473. 1997 276181. 1988 74173. 1979 15778.	S1. SIMUI YEAR 2013 2012 2011 2010 2009 2008 2007	5 51 ATED BALANCES 298419. 300757. 302923. 304920. 306755. 308434. 309962.	.9 YRS. ES YEAR 2004 2003 2002 2001 2000 1999 1998	0.19621 BALANCES 313709 314703 315583 315669 307853 294885 287069	YEAR . 1995 . 1994 . 1993 . 1992 . 1991 . 1990 . 1989	36 BALANCES 26625 25626 24785 21188 19232 17232	YEAR 58. 19 59. 19 61. 19 67. 19 66. 19 62. 19	BALA 86 85 84 83 82 81	56402. 46539. 45432. 32750. 32122. 30938. 20850.
S2.5 43.1 YRS. 0.2302E+10 40 48.20 SIMULATED BALANCES YEAR BALANCES 1986 1985 46612 2011 304062 2001 317216 1992 212236 1983 32790	S1. SIMUL YEAR 2013 2012 2011 2010 2009 2008 2007 2006	5 51 ATED BALANCES 298419. 300757. 302923. 304920. 306755. 308434. 309962. 311345.	.9 YRS. ES YEAR 2004 2003 2002 2001 2000 1999 1998 1997	0.19621 BALANCES 313709 314703 315583 315669 307853 294885 287069 275292	YEAR . 1995 . 1994 . 1993 . 1992 . 1991 . 1990 . 1988	36 BALANCES 26625 25626 24785 21188 19232 17232 11719 7402	YEAR 58. 19 59. 19 61. 19 67. 19 66. 19 62. 19 99. 19	BALA 86 85 84 83 82 81	56402. 46539. 45432. 32750. 32122. 30938. 20850. 15770.
S2.5 43.1 YRS. 0.2302E+10 40 48.20 SIMULATED BALANCES YEAR BALANCES 1986 1985 46612 2011 304062 2001 317216 1992 212236 1983 32790	S1. SIMUL YEAR 2013 2012 2011 2010 2009 2008 2007 2006	5 51 ATED BALANCES 298419. 300757. 302923. 304920. 306755. 308434. 309962. 311345.	.9 YRS. ES YEAR 2004 2003 2002 2001 2000 1999 1998 1997	0.19621 BALANCES 313709 314703 315583 315669 307853 294885 287069 275292	YEAR . 1995 . 1994 . 1993 . 1992 . 1991 . 1990 . 1988	36 BALANCES 26625 25626 24785 21188 19232 17232 11719 7402	YEAR 58. 19 59. 19 61. 19 67. 19 66. 19 62. 19 99. 19	BALA 86 85 84 83 82 81 80 79	56402. 46539. 45432. 32750. 32122. 30938. 20850. 15770.
SIMULATED BALANCES YEAR BALANCES YEAR BALANCES YEAR BALANCES YEAR BALANCES YEAR BALANCES 2013 298293. 2004 315698. 1995 266882. 1986 56496. 2012 301341. 2003 316565. 1994 256786. 1985 46612. 2011 304062. 2002 317295. 1993 248276. 1984 45486. 2010 306472. 2001 317216. 1992 212236. 1983 32790. 2009 308596. 2000 309229. 1991 192612. 1982 32150. 2008 310457. 1999 296092. 1990 172556. 1981 30957. 2007 312075. 1998 288112. 1989 117389. 1980 20863. 2006 313473. 1997 276181. 1988 74173. 1979	S1. SIMUL YEAR 2013 2012 2011 2010 2009 2008 2007 2006 2005	5 51 ATED BALANCES 298419. 300757. 302923. 304920. 306755. 308434. 309962. 311345. 312592.	.9 YRS. ES YEAR 2004 2003 2002 2001 2000 1999 1998 1997 1996	0.19621 BALANCES 313709 314703 315583 315669 307853 294885 287069 275292 269080	YEAR . 1995 . 1994 . 1993 . 1992 . 1991 . 1990 . 1988	36 BALANCES 26625 25626 24785 21188 19232 17232 11719 7402 7309	YEAR 58. 19 59. 19 61. 19 67. 19 66. 19 62. 19 69. 19 60. 19	BAL# 86 85 84 83 82 81 80 79	56402. 46539. 45432. 32750. 32122. 30938. 20850. 15770.
YEAR BALANCES YEAR BALANCES YEAR BALANCES YEAR BALANCES YEAR BALANCES YEAR BALANCES YEAR BALANCES PEAR PEA	S1. SIMUL YEAR 2013 2012 2011 2010 2009 2008 2007 2006 2005	5 51 ATED BALANCE BALANCES 298419. 300757. 302923. 304920. 306755. 308434. 309962. 311345. 312592.	.9 YRS. ES YEAR 2004 2003 2002 2001 2000 1999 1998 1997 1996	0.19621 BALANCES 313709 314703 315583 315669 307853 294885 287069 275292 269080 SSD	YEAR . 1995 . 1994 . 1993 . 1992 . 1991 . 1990 . 1988 . 1987	36 BALANCES 26625 25626 24785 21188 19232 17232 11719 7402 7309	YEAR 58. 19 59. 19 57. 19 66. 19 62. 19 69. 19 60. 19 68. 19	1.57 BAL# 86 85 84 83 82 81 80 79 78	56402. 46539. 45432. 32750. 32122. 30938. 20850. 15770.
2013 298293. 2004 315698. 1995 266882. 1986 56496. 2012 301341. 2003 316565. 1994 256786. 1985 46612. 2011 304062. 2002 317295. 1993 248276. 1984 45486. 2010 306472. 2001 317216. 1992 212236. 1983 32790. 2009 308596. 2000 309229. 1991 192612. 1982 32150. 2008 310457. 1999 296092. 1990 172556. 1981 30957. 2007 312075. 1998 288112. 1989 117389. 1980 20863. 2006 313473. 1997 276181. 1988 74173. 1979 15778.	S1. SIMUL YEAR 2013 2012 2011 2010 2009 2008 2007 2006 2005 DISP S2.	5 51 ATED BALANCES 298419. 300757. 302923. 304920. 306755. 308434. 309962. 311345. 312592. MEAN 5 43	.9 YRS. ES YEAR 2004 2003 2002 2001 2000 1999 1998 1997 1996	0.19621 BALANCES 313709 314703 315583 315669 307853 294885 287069 275292 269080 SSD	YEAR . 1995 . 1994 . 1993 . 1992 . 1991 . 1990 . 1988 . 1987	36 BALANCES 26625 25626 24785 21188 19232 17232 11719 7402 7309	YEAR 58. 19 59. 19 57. 19 66. 19 62. 19 69. 19 60. 19 68. 19	1.57 BAL# 86 85 84 83 82 81 80 79 78	56402. 46539. 45432. 32750. 32122. 30938. 20850. 15770.
2012 301341. 2003 316565. 1994 256786. 1985 46612. 2011 304062. 2002 317295. 1993 248276. 1984 45486. 2010 306472. 2001 317216. 1992 212236. 1983 32790. 2009 308596. 2000 309229. 1991 192612. 1982 32150. 2008 310457. 1999 296092. 1990 172556. 1981 30957. 2007 312075. 1998 288112. 1989 117389. 1980 20863. 2006 313473. 1997 276181. 1988 74173. 1979 15778.	S1. SIMUL YEAR 2013 2012 2011 2010 2009 2008 2007 2006 2005 DISP S2. SIMUL	5 51 ATED BALANCES 298419. 300757. 302923. 304920. 306755. 308434. 309962. 311345. 312592. MEAN 5 43 ATED BALANCE	.9 YRS. ES YEAR 2004 2003 2002 2001 2000 1999 1998 1997 1996	0.19621 BALANCES 313709 314703 315583 315669 307853 294885 287069 275292 269080 SSD 0.23021	YEAR . 1995 . 1994 . 1993 . 1992 . 1990 . 1989 . 1988 . 1987	36 BALANCES 26625 25626 24785 21188 19232 17232 11719 7402 7309 IV 40	YEAR 98. 19 99. 19 96. 19 90. 19 98. 19 88. 19	BAL# 86 85 84 83 82 81 80 79 78	56402. 46539. 45432. 32750. 32122. 30938. 20850. 15770. 14245.
2011 304062. 2002 317295. 1993 248276. 1984 45486. 2010 306472. 2001 317216. 1992 212236. 1983 32790. 2009 308596. 2000 309229. 1991 192612. 1982 32150. 2008 310457. 1999 296092. 1990 172556. 1981 30957. 2007 312075. 1998 288112. 1989 117389. 1980 20863. 2006 313473. 1997 276181. 1988 74173. 1979 15778.	S1. SIMUL YEAR 2013 2012 2011 2010 2009 2008 2007 2006 2005 DISP S2. SIMUL YEAR	5 51 ATED BALANCES 298419. 300757. 302923. 304920. 306755. 308434. 309962. 311345. 312592. MEAN 5 43 ATED BALANCES	.9 YRS. ES YEAR 2004 2003 2002 2001 2000 1999 1998 1997 1996 N.1 YRS. ES	0.19621 BALANCES 313709 314703 315583 315669 307853 294885 287069 275292 269080 SSD 0.23021 BALANCES	YEAR . 1995 . 1994 . 1993 . 1992 . 1991 . 1989 . 1988 . 1987 E+10	36 BALANCES 26625 25626 24785 21188 19232 17232 11719 7402 7309 IV 40 BALANCES	YEAR YEAR YEAR YEAR YEAR	1.57 BALF 86 85 84 83 82 81 80 79 78 I 8.20 BALF	56402. 46539. 45432. 32750. 32122. 30938. 20850. 15770. 14245.
2010 306472. 2001 317216. 1992 212236. 1983 32790. 2009 308596. 2000 309229. 1991 192612. 1982 32150. 2008 310457. 1999 296092. 1990 172556. 1981 30957. 2007 312075. 1998 288112. 1989 117389. 1980 20863. 2006 313473. 1997 276181. 1988 74173. 1979 15778.	S1. SIMUL YEAR 2013 2012 2011 2010 2009 2008 2007 2006 2005 DISP S2. SIMUL YEAR 2013	5 51 ATED BALANCE BALANCES 298419. 300757. 302923. 304920. 306755. 308434. 309962. 311345. 312592. MEAN 5 43 ATED BALANCES 298293.	.9 YRS. ES YEAR 2004 2003 2002 2001 2000 1999 1998 1997 1996 N .1 YRS. ES YEAR 2004	0.19621 BALANCES 313709 314703 315583 315669 307853 294885 287069 275292 269080 SSD 0.23021 BALANCES 315698	YEAR . 1995 . 1994 . 1992 . 1991 . 1990 . 1988 . 1987 E+10 YEAR . 1995	36 BALANCES 26625 25625 24785 21188 19232 17232 11719 7402 7309 IV 40 BALANCES 26688	YEAR 98. 19 91. 19 91. 19 92. 19 93. 19 94. 19 RE 4 YEAR 12. 19	1.57 BALF 86 85 84 83 82 81 80 79 78 I 8.20 BALF 86	56402. 46539. 45432. 32750. 32122. 30938. 20850. 15770. 14245.
2009 308596. 2000 309229. 1991 192612. 1982 32150. 2008 310457. 1999 296092. 1990 172556. 1981 30957. 2007 312075. 1998 288112. 1989 117389. 1980 20863. 2006 313473. 1997 276181. 1988 74173. 1979 15778.	S1. SIMUL YEAR 2013 2012 2011 2010 2009 2008 2007 2006 2005 DISP S2. SIMUL YEAR 2013 2012	5 51 ATED BALANCE BALANCES 298419. 300757. 302923. 304920. 306755. 308434. 309962. 311345. 312592. MEAN 5 43 ATED BALANCES 298293. 301341.	.9 YRS. ES YEAR 2004 2003 2002 2001 2000 1999 1998 1997 1996 N.1 YRS. ES YEAR 2004 2003	0.19621 BALANCES 313709 314703 315583 315669 307853 294885 287069 275292 269080 SSD 0.23021 BALANCES 315698 316565	YEAR . 1995 . 1994 . 1993 . 1992 . 1991 . 1989 . 1988 . 1987 E+10 YEAR . 1995 . 1994	36 BALANCES 26625 25626 24785 21188 19232 17232 11719 7402 7309 IV 40 BALANCES 26688 25678	YEAR 98. 19 19. 19 10. 19 10. 19 10. 19 10. 19 10. 19 10. 19 10. 19 10. 19 10. 19 10. 19 10. 19 10. 19	1.57 BALF 86 85 84 83 82 81 80 79 88 I 8.20 BALF 86 85	56402. 46539. 45432. 32750. 32122. 30938. 20850. 15770. 14245.
2008 310457. 1999 296092. 1990 172556. 1981 30957. 2007 312075. 1998 288112. 1989 117389. 1980 20863. 2006 313473. 1997 276181. 1988 74173. 1979 15778.	S1. SIMUL YEAR 2013 2012 2011 2010 2009 2008 2007 2006 2005 DISP S2. SIMUL YEAR 2013 2012 2011	5 51 ATED BALANCE BALANCES 298419. 300757. 302923. 304920. 306755. 308434. 309962. 311345. 312592. MEAN 5 43 ATED BALANCES 298293. 301341. 304062.	9 YRS. ES YEAR 2004 2003 2002 2001 2000 1999 1998 1997 1996 N 1 YRS. ES YEAR 2004 2003 2002	0.19621 BALANCES 313709 314703 315583 315669 307853 294885 287069 275292 269080 SSD 0.23021 BALANCES 315698 316565 317295	YEAR 1995 1994 1993 1992 1991 1990 1989 1988 1987 E+10 YEAR 1995 1994 1993	36 BALANCES 26625 25625 24785 21188 19232 17232 11719 7402 7309 IV 40 BALANCES 26688 25678 24827	YEAR 98. 19 19. 19 10. 19 10. 19 10. 19 10. 19 10. 19 10. 19 10. 19 10. 19 10. 19 10. 19 10. 19 10. 19 10. 19	1.57 BALI 86 85 84 83 82 81 80 79 8.20 BALI 86 85 84	56402. 46539. 45432. 32750. 32122. 30938. 20850. 15770. 14245. ANCES 56496. 46612. 45486.
2007 312075. 1998 288112. 1989 117389. 1980 20863. 2006 313473. 1997 276181. 1988 74173. 1979 15778.	S1. SIMUL YEAR 2013 2012 2011 2010 2009 2008 2007 2006 2005 DISP S2. SIMUL YEAR 2013 2012 2011 2010	5 51 ATED BALANCE BALANCES 298419. 300757. 302923. 304920. 306755. 308434. 309962. 311345. 312592. MEAN 5 43 ATED BALANCES 298293. 301341. 304062. 306472.	.9 YRS. ES YEAR 2004 2003 2002 2001 2000 1999 1998 1997 1996 N.1 YRS. ES YEAR 2004 2003 2002 2001	0.19621 BALANCES 313709 314703 315583 315669 307853 294885 287069 275292 269080 SSD 0.23021 BALANCES 315698 316565 317295 317216	YEAR . 1994 . 1994 . 1992 . 1991 . 1990 . 1988 . 1987 E+10 YEAR . 1995 . 1994 . 1993 . 1992	36 BALANCES 26625 25626 24785 21188 19232 17232 11719 7402 7309 IV 40 BALANCES 26688 25678 24827 21223	YEAR 98. 19 101. 19 102. 19 103. 19 104. 19 105. 19 106. 19 107. 19 108. 19 108. 19 108. 19 108. 19 108. 19 108. 19 108. 19	1.57 BALI 86 85 84 83 82 81 80 79 8.20 BALI 86 85 84	56402. 46539. 45432. 32750. 32122. 30938. 20850. 15770. 14245. ANCES 56496. 46612. 45486. 32790.
2006 313473. 1997 276181. 1988 74173. 1979 15778.	S1. SIMUL YEAR 2013 2012 2011 2010 2009 2008 2007 2006 2005 DISP S2. SIMUL YEAR 2013 2012 2011 2010 2009	5 51 ATED BALANCE BALANCES 298419. 300757. 302923. 304920. 306755. 308434. 309962. 311345. 312592. MEAN 5 43 ATED BALANCES 298293. 301341. 304062. 306472. 308596.	9 YRS. ES YEAR 2004 2003 2002 2001 2000 1999 1998 1997 1996 N. 1 YRS. ES YEAR 2004 2003 2002 2001 2000	0.19621 BALANCES 313709 314703 315583 315669 307853 294885 287069 275292 269080 SSD 0.23021 BALANCES 315698 316565 317295 317216 309229	YEAR . 1994 . 1994 . 1992 . 1991 . 1990 . 1988 . 1987 E+10 YEAR . 1995 . 1994 . 1993 . 1992 . 1991	36 BALANCES 26625 25626 24785 21188 19232 17232 11719 7402 7309 IV 40 BALANCES 26688 25678 24827 21223 19261	YEAR 98. 19 19. 19 10. 19 10. 19 10. 19 10. 19 10. 19 10. 19 10. 19 10. 19 10. 19 10. 19 10. 19 10. 19 10. 19 10. 19 10. 19 10. 19 10. 19	1.57 BALI 86 85 84 83 82 81 80 79 8.20 BALI 86 85 84 83 82	56402. 46539. 45432. 32750. 32122. 30938. 20850. 15770. 14245. ANCES 56496. 46612. 45486. 32790. 32150.
	S1. SIMUL YEAR 2013 2012 2011 2010 2009 2008 2007 2006 2005 DISP S2. SIMUL YEAR 2013 2012 2011 2010 2009 2008	5 51 ATED BALANCE BALANCES 298419. 300757. 302923. 304920. 306755. 308434. 309962. 311345. 312592. MEAN 5 43 ATED BALANCES 298293. 301341. 304062. 306472. 308596. 310457.	9 YRS. ES YEAR 2004 2003 2002 2001 2000 1999 1998 1997 1996 N. 1 YRS. ES YEAR 2004 2003 2002 2001 2000 1999	0.19621 BALANCES 313709 314703 315583 315669 307853 294885 287069 275292 269080 SSD 0.23021 BALANCES 315698 316565 317295 317216 309229 296092	YEAR . 1994 . 1994 . 1992 . 1991 . 1990 . 1988 . 1987 E+10 YEAR . 1995 . 1994 . 1993 . 1992 . 1991 . 1990	36 BALANCES 26625 25626 24785 21188 19232 17232 11719 7402 7309 IV 40 BALANCES 26688 25678 24827 21223 19261 17255	YEAR 98. 19 101. 19 102. 19 103. 19 104. 19 105. 19 106. 19 106. 19 106. 19 106. 19	1.57 BALI 86 85 84 83 82 81 8.20 BALI 86 85 84 83 82 81	56402. 46539. 45432. 32750. 32122. 30938. 20850. 15770. 14245. ANCES 56496. 46612. 45486. 32790. 32150. 30957.
2005 514675. 1996 269850. 1987 75219. 1978 14250.	S1. SIMUL YEAR 2013 2012 2011 2010 2009 2008 2007 2006 2005 DISP S2. SIMUL YEAR 2013 2012 2011 2010 2009 2008 207	5 51 ATED BALANCE BALANCES 298419. 300757. 302923. 304920. 306755. 308434. 309962. 311345. 312592. MEAN 5 43 ATED BALANCES 298293. 301341. 304062. 306472. 308596. 310457. 312075.	9 YRS. ES YEAR 2004 2003 2002 2001 2000 1999 1998 1997 1996 N. 1 YRS. ES YEAR 2004 2003 2002 2001 2000 1999 1998	0.19621 BALANCES 313709 314703 315583 315669 307853 294885 287069 275292 269080 SSD 0.23021 BALANCES 315698 316565 317295 317216 309229 296092 288112	YEAR . 1994 . 1994 . 1992 . 1991 . 1990 . 1988 . 1987 E+10 YEAR . 1995 . 1994 . 1993 . 1992 . 1991 . 1990 . 1989	36 BALANCES 26625 25626 24785 21188 19232 17232 11719 7402 7309 IV 40 BALANCES 26688 25678 24827 21223 19261 17255 11738	YEAR 9. 19 10. 19 10. 19 10. 19 10. 19 10. 19 10. 19 10. 19 10. 19 10. 19 10. 19 10. 19 10. 19 10. 19 10. 19 10. 19 10. 19 10. 19 10. 19	1.57 BALI 86 85 84 83 82 81 8.20 BALI 86 85 84 83 82 81 80	56402. 46539. 45432. 32750. 32122. 30938. 20850. 15770. 14245. ANCES 56496. 46612. 45486. 32790. 32150. 30957. 20863.
	S1. SIMUL YEAR 2013 2012 2011 2010 2009 2008 2007 2006 2005 DISP S2. SIMUL YEAR 2013 2012 2011 2010 2009 2008 2007 2010	5 51 ATED BALANCE BALANCES 298419. 300757. 302923. 304920. 306755. 308434. 309962. 311345. 312592. MEAN 5 43 ATED BALANCES 298293. 301341. 304062. 306472. 308596. 310457. 312075. 313473.	9 YRS. ES YEAR 2004 2003 2002 2001 2000 1999 1998 1997 1 YRS. ES YEAR 2004 2003 2002 2001 2000 1999 1998	0.19621 BALANCES 313709 314703 315583 315669 307853 294885 287069 275292 269080 SSD 0.23021 BALANCES 315698 316565 317295 317216 309229 296092 288112 276181	YEAR . 1994 . 1994 . 1992 . 1991 . 1990 . 1988 . 1987 E+10 YEAR . 1995 . 1994 . 1993 . 1992 . 1991 . 1990 . 1989 . 1988	36 BALANCES 26625 25626 24785 21188 19232 17232 11719 7402 7309 IV 40 BALANCES 26688 25678 24827 21223 19261 17255 11738 7417	YEAR 9. 19 10. 19	1.57 BALI 86 85 84 83 82 81 8.20 BALI 86 85 84 83 82 81 80 79	56402. 46539. 45432. 32750. 32122. 30938. 20850. 15770. 14245. ANCES 56496. 46612. 45486. 32790. 32150. 30957. 20863. 15778.

DISE LO.		N .1 YRS.	SSD 0.1313	E+10	IV 30	REI 15	.90
SIMUI	LATED BALANC	ES					
YEAR	BALANCES	YEAR	BALANCES	YEAR	BALANCES	YEAR	BALANCES
2013	300094.	2004	310302	. 1995	26425	6. 198	6 56030.
2012	301369.	2003	311251	. 1994	25454	9. 198	5 46229.
2011	302611.	2002	312161	. 1993	24640	6. 198	4 45177.
2010	303817.	2001	312341		21069	95. 1983	
2009	304989.	2000	304671	. 1991	19135	55. 1982	2 31957.
2008	306125.	1999	291887	. 1990	17154	14. 198	1 30812.
2007	307225.	1998	284287		11657		
2006	308288.	1997	272752		7349		
2005	309314.	1996	266802	. 1987	7265	33. 1978	3 14193.
DISE	MEA	N	SSD		IV	REI	
L1.	.5 67	.2 YRS.	0.1646	E+10	33	24	.01
SIMUI	TATED BALANCI	ES					
YEAR	BALANCES	YEAR	BALANCES	YEAR	BALANCES	YEAR	BALANCES
2013	299330.	2004	312251	. 1995	26541	1. 1986	56245.
2012	301156.	2003	313229	. 1994	25553	88. 1985	5 46409.
2011	302880.	2002	314126	. 1993	24723	4. 1984	4 45325.
2010	304504.	2001	314256	. 1992	21137	7. 1983	3 32664.
2009	306029.	2000	306507	. 1991	19190	9. 1982	2 32053.
2008	307459.	1999	293620	. 1990	17198	8. 1981	1 30885.
2007	308794.	1998	285897	. 1989	11693	31. 1980	
2006	310036.	1997	274223	. 1988	7379	7. 1979	9 15740.
2005	311187.	1996	268120	. 1987	7291	.0. 1978	3 14223.
DISF			SSD		IV	REI	
L2.	.5 50	.2 YRS.	SSD 0.2041	E+10	IV 37	REI 38	.38
L2. SIMUL	.5 50 LATED BALANCI	.2 YRS. ES	0.2041		37	38.	
L2. SIMUI YEAR	5 50 ATED BALANCI BALANCES	.2 YRS. ES YEAR	0.2041	YEAR	37 BALANCES	38. YEAR	BALANCES
L2. SIMUI YEAR 2013	5 50 ATED BALANCI BALANCES 298734.	.2 YRS. ES YEAR 2004	0.2041 BALANCES 314327	YEAR . 1995	37 BALANCES 26643	38. YEAR 9. 1986	BALANCES 56425.
L2. SIMUI YEAR 2013 2012	5 50 LATED BALANCI BALANCES 298734. 301259.	.2 YRS. ES YEAR 2004 2003	0.2041 BALANCES 314327 315271	YEAR . 1995 . 1994	37 BALANCES 26643 25641	38. YEAR 39. 1986 7. 1985	BALANCES 5 56425. 6 46557.
L2. SIMUI YEAR 2013 2012 2011	5 50 LATED BALANCES 298734. 301259. 303553.	.2 YRS. ES YEAR 2004 2003 2002	0.2041 BALANCES 314327 315271 . 316099	YEAR . 1995 . 1994 . 1993	37 BALANCES 26643 25641 24797	38. YEAR 9. 1986 7. 1985 0. 1984	BALANCES 5 56425. 5 46557. 4 45445.
L2. SIMUI YEAR 2013 2012 2011 2010	5 50 ATED BALANCI BALANCES 298734. 301259. 303553. 305629.	.2 YRS. ES YEAR 2004 2003 2002 2001	0.2041 BALANCES 314327 315271 316099 316132	YEAR . 1995 . 1994 . 1993 . 1992	37 BALANCES 26643 25641 24797 21198	38. YEAR 39. 1986 7. 1985 0. 1984 33. 1983	BALANCES 5 56425. 5 46557. 4 45445. 3 32760.
L2. SIMUI YEAR 2013 2012 2011 2010 2009	5 50 ATED BALANCE BALANCES 298734. 301259. 303553. 305629. 307502.	.2 YRS. ES YEAR 2004 2003 2002 2001 2000	0.2041 BALANCES 314327 315271 . 316099 316132 308264	YEAR . 1995 . 1994 . 1993 . 1992 . 1991	37 BALANCES 26643 25641 24797 21198 19240	38. YEAR 39. 1986 7. 1985 0. 1984 33. 1983	BALANCES 5 56425. 5 46557. 4 45445. 3 32760. 2 32129.
L2. SIMUI YEAR 2013 2012 2011 2010 2009 2008	5 50 ATED BALANCES 298734. 301259. 303553. 305629. 307502. 309188.	.2 YRS. ES YEAR 2004 2003 2002 2001 2000 1999	0.2041 BALANCES 314327 315271 . 316099 316132 308264 295245	YEAR . 1995 . 1994 . 1993 . 1992 . 1991 . 1990	37 BALANCES 26643 25641 24797 21198 19240 17238	38. YEAR 99. 1986 7. 1985 0. 1984 3. 1983 02. 1982	BALANCES 5 56425. 5 46557. 4 45445. 3 32760. 2 32129. 4 30943.
L2. SIMUI YEAR 2013 2012 2011 2010 2009 2008 2007	5 50 ATED BALANCES 298734. 301259. 303553. 305629. 307502. 309188. 310700.	.2 YRS. ES YEAR 2004 2003 2002 2001 2000 1999 1998	0.2041 BALANCES 314327 315271 . 316099 316132 308264 295245 287379	YEAR . 1995 . 1994 . 1993 . 1992 . 1991 . 1990 . 1989	37 BALANCES 26643 25641 24797 21198 19240 17238 11724	38. YEAR 99. 1986 7. 1985 00. 1984 33. 1983 122. 1982 133. 1981	BALANCES 5 56425. 5 46557. 4 45445. 3 32760. 2 32129. L 30943. 0 20853.
L2. SIMUI YEAR 2013 2012 2011 2010 2009 2008 2007 2006	5 50 ATED BALANCES 298734. 301259. 303553. 305629. 307502. 309188. 310700. 312052.	.2 YRS. ES YEAR 2004 2003 2002 2001 2000 1999 1998 1997	0.2041 BALANCES 314327 315271 . 316099 316132 308264 295245 287379 275556	YEAR . 1995 . 1994 . 1993 . 1992 . 1991 . 1990 . 1988	37 BALANCES 26643 25641 24797 21198 19240 17238 11724 7405	38. YEAR 99. 1986 7. 1985 00. 1984 31. 1983 02. 1982 03. 1981 7. 1980 09. 1975	BALANCES 5 56425. 5 46557. 4 45445. 3 32760. 2 32129. 4 30943. 0 20853.
L2. SIMUI YEAR 2013 2012 2011 2010 2009 2008 2007	5 50 ATED BALANCES 298734. 301259. 303553. 305629. 307502. 309188. 310700.	.2 YRS. ES YEAR 2004 2003 2002 2001 2000 1999 1998	0.2041 BALANCES 314327 315271 . 316099 316132 308264 295245 287379	YEAR . 1995 . 1994 . 1993 . 1992 . 1991 . 1990 . 1988	37 BALANCES 26643 25641 24797 21198 19240 17238 11724	38. YEAR 99. 1986 7. 1985 00. 1984 31. 1983 02. 1982 03. 1981 7. 1980 09. 1975	BALANCES 5 56425. 5 46557. 4 45445. 3 32760. 2 32129. 4 30943. 0 20853.
L2. SIMUI YEAR 2013 2012 2011 2010 2009 2008 2007 2006 2005	5 50 LATED BALANCES 298734. 301259. 303553. 305629. 307502. 309188. 310700. 312052. 313257.	.2 YRS. ES YEAR 2004 2003 2002 2001 2000 1999 1998 1997 1996	0.2041 BALANCES 314327 315271 . 316099 316132 308264 295245 287379 275556 269301	YEAR . 1995 . 1994 . 1993 . 1992 . 1991 . 1990 . 1988 . 1987	37 BALANCES 26643 25641 24797 21198 19240 17238 11724 7405 7312	38. YEAR 99. 1986 7. 1986 30. 1986 31. 1986 32. 1982 33. 1981 7. 1986 99. 1976 REI	BALANCES 5 56425. 5 46557. 4 45445. 3 32760. 2 32129. 4 30943. 0 20853. 9 15772. 3 14246.
L2. SIMUI YEAR 2013 2012 2011 2010 2009 2008 2007 2006 2005	5 50 LATED BALANCES 298734. 301259. 303553. 305629. 307502. 309188. 310700. 312052. 313257.	.2 YRS. ES YEAR 2004 2003 2002 2001 2000 1999 1998 1997 1996	0.2041 BALANCES 314327 315271 . 316099 316132 308264 295245 287379 275556 269301	YEAR . 1995 . 1994 . 1993 . 1992 . 1991 . 1990 . 1988 . 1987	37 BALANCES 26643 25641 24797 21198 19240 17238 11724 7405 7312	38. YEAR 99. 1986 7. 1986 30. 1986 31. 1982 31. 1981 47. 1986 99. 1978	BALANCES 5 56425. 5 46557. 4 45445. 3 32760. 2 32129. 4 30943. 0 20853. 9 15772. 3 14246.
L2. SIMUI YEAR 2013 2012 2011 2010 2009 2008 2007 2006 2005 DISE R1.	5 50 LATED BALANCES 298734. 301259. 303553. 305629. 307502. 309188. 310700. 312052. 313257. MEAI 5 86 LATED BALANCE	.2 YRS. ES YEAR 2004 2003 2002 2001 2000 1999 1998 1997 1996	0.2041 BALANCES 314327 315271 . 316099 316132 308264 295245 287379 275556 269301 SSD 0.1119	YEAR . 1995 . 1994 . 1993 . 1992 . 1991 . 1989 . 1988 . 1987	37 BALANCES 26643 25641 24797 21198 19240 17238 11724 7405 7312	38. YEAR 99. 1986 7. 1985 80. 1986 33. 1982 33. 1981 7. 1986 99. 1976 88. 1978	BALANCES 5 56425. 6 46557. 4 45445. 8 32760. 2 32129. 1 30943. 0 20853. 9 15772. 8 14246.
L2. SIMUI YEAR 2013 2012 2011 2010 2009 2008 2007 2006 2005 DISE R1. SIMUI YEAR	5 50 LATED BALANCES 298734. 301259. 303553. 305629. 307502. 309188. 310700. 312052. 313257. MEAI 5 86 LATED BALANCES	.2 YRS. ES YEAR 2004 2003 2002 2001 2000 1999 1998 1997 1996 N .7 YRS. ES YEAR	0.2041 BALANCES 314327 315271 . 316099 316132 308264 295245 287379 275556 269301 SSD 0.1119	YEAR . 1995 . 1994 . 1993 . 1992 . 1991 . 1989 . 1988 . 1987 E+10	37 BALANCES 26643 25641 24797 21198 19240 17238 11724 7405 7312 IV 27 BALANCES	38. YEAR 99. 1986 7. 1985 60. 1986 33. 1981 7. 1986 99. 1976 88. 1978 REI 13.	BALANCES 5 56425. 5 46557. 4 45445. 3 32760. 2 32129. 4 30943. 0 20853. 9 15772. 3 14246.
L2. SIMUI YEAR 2013 2012 2011 2010 2009 2008 2007 2006 2005 DISF R1. SIMUI YEAR 2013	5 50 LATED BALANCES 298734. 301259. 303553. 305629. 307502. 309188. 310700. 312052. 313257. MEAI 5 86 LATED BALANCES 300830.	.2 YRS. ES YEAR 2004 2003 2002 2001 2000 1999 1998 1997 1996 N .7 YRS. ES YEAR 2004	0.2041 BALANCES 314327 315271 316099 316132 308264 295245 287379 275556 269301 SSD 0.1119 BALANCES 309483	YEAR . 1995 . 1994 . 1992 . 1991 . 1990 . 1988 . 1987 E+10 YEAR . 1995	37 BALANCES 26643 25641 24797 21198 19240 17238 11724 7405 7312 IV 27 BALANCES 26338	38. YEAR 99. 1986 7. 1985 80. 1986 33. 1987 7. 1986 99. 1976 88. 1978 REI 13. YEAR 66. 1986	BALANCES 5 56425. 5 46557. 4 45445. 3 32760. 2 32129. 4 30943. 0 20853. 0 15772. 3 14246.
L2. SIMUI YEAR 2013 2012 2011 2010 2009 2008 2007 2006 2005 DISF R1. SIMUI YEAR 2013 2012	5 50 LATED BALANCES 298734. 301259. 303553. 305629. 307502. 309188. 310700. 312052. 313257. MEAN 5 86 LATED BALANCES 300830. 301869.	.2 YRS. ES YEAR 2004 2003 2002 2001 2000 1999 1998 1997 1996 N .7 YRS. ES YEAR 2004 2003	0.2041 BALANCES 314327 315271 316099 316132 308264 295245 287379 275556 269301 SSD 0.1119 BALANCES 309483 310351	YEAR . 1995 . 1994 . 1992 . 1991 . 1990 . 1988 . 1987 E+10 YEAR . 1995 . 1994	37 BALANCES 26643 25641 24797 21198 19240 17238 11724 7405 7312 IV 27 BALANCES 26338 25376	38. YEAR 99. 1986 7. 1985 80. 1982 33. 1981 7. 1986 99. 1976 88. 1978 REI 13. YEAR 66. 1986	BALANCES 5 56425. 5 46557. 4 45445. 3 32760. 2 32129. 4 30943. 0 20853. 0 15772. 3 14246. 69 BALANCES 5 55862. 5 46082.
L2. SIMUI YEAR 2013 2012 2011 2010 2009 2008 2007 2006 2005 DISF R1. SIMUI YEAR 2013 2012 2011	5 50 LATED BALANCES 298734. 301259. 303553. 305629. 307502. 309188. 310700. 312052. 313257. MEAN 5 86 LATED BALANCES 300830. 301869. 302889.	.2 YRS. ES YEAR 2004 2002 2001 2000 1999 1998 1997 1996 N .7 YRS. ES YEAR 2004 2003 2002	0.2041 BALANCES 314327 315271 316099 316132 308264 295245 287379 275556 269301 SSD 0.1119 BALANCES 309483 310351 311202	YEAR . 1995 . 1994 . 1992 . 1991 . 1990 . 1988 . 1987 E+10 YEAR . 1995 . 1994 . 1993	37 BALANCES 26643 25641 24797 21198 19240 17238 11724 7405 7312 IV 27 BALANCES 26338 25376 24572	38. YEAR 99. 1986 7. 1985 20. 1982 33. 1981 7. 1986 99. 1976 88. 1978 REI 13. YEAR 66. 1986 10., 1986	BALANCES 5 56425. 5 46557. 4 45445. 3 32760. 2 32129. 1 30943. 0 20853. 0 15772. 3 14246. 69 BALANCES 5 55862. 4 6082. 4 45052.
L2. SIMUI YEAR 2013 2012 2011 2010 2009 2008 2007 2006 2005 DISF R1. SIMUI YEAR 2013 2012 2011 2010	5 50 LATED BALANCES 298734. 301259. 303553. 305629. 307502. 309188. 310700. 312052. 313257. MEAI 5 86 LATED BALANCES 300830. 301869. 302889. 303888.	.2 YRS. ES YEAR 2004 2002 2001 2000 1999 1998 1997 1996 N .7 YRS. ES YEAR 2004 2003 2002 2001	0.2041 BALANCES 314327 315271 . 316099 316132 308264 295245 287379 275556 269301 SSD 0.1119 BALANCES 309483 310351 311202 311348	YEAR . 1995 . 1994 . 1992 . 1991 . 1990 . 1988 . 1987 E+10 YEAR . 1995 . 1994 . 1993 . 1992	37 BALANCES 26643 25641 24797 21198 19240 17238 11724 7405 7312 IV 27 BALANCES 26338 25376 24572 21011	38. YEAR 99. 1986 7. 1985 10. 1987 33. 1981 7. 1986 99. 1976 88. 1978 REI 13. YEAR 66. 1986 6. 1986	BALANCES 5 56425. 6 46557. 4 45445. 3 32760. 2 32129. 1 30943. 0 20853. 15772. 3 14246. 69 BALANCES 6 55862. 4 4082. 4 45052. 3 32438.
L2. SIMUI YEAR 2013 2012 2011 2010 2009 2008 2007 2006 2005 DISF R1. SIMUI YEAR 2013 2012 2011 2010 2009	5 50 LATED BALANCES 298734. 301259. 303553. 305629. 307502. 309188. 310700. 312052. 313257. MEAN 5 86 LATED BALANCES 300830. 301869. 302889. 303888. 304868.	.2 YRS. ES YEAR 2004 2002 2001 2000 1999 1998 1997 1996 N .7 YRS. ES YEAR 2004 2003 2002 2001 2000	0.2041 BALANCES 314327 315271 316099 316132 308264 295245 287379 275556 269301 SSD 0.1119 BALANCES 309483 310351 311202 311348 303664	YEAR . 1995 . 1994 . 1992 . 1991 . 1990 . 1988 . 1987 E+10 YEAR . 1995 . 1994 . 1993 . 1992 . 1991	37 BALANCES 26643 25641 24797 21198 19240 17238 11724 7405 7312 IV 27 BALANCES 26338 25376 24572 21011 19087	38. YEAR 99. 1986 7. 1986 33. 1987 33. 1987 7. 1986 99. 1976 REI 13. YEAR 66. 1986 1987 9. 1988	BALANCES 5 56425. 6 46557. 4 45445. 3 32760. 2 32129. 1 30943. 0 20853. 15772. 3 14246. 69 BALANCES 6 55862. 4 4082. 4 45052. 3 32438. 2 31866.
L2. SIMUI YEAR 2013 2012 2011 2010 2009 2008 2007 2006 2005 DISE R1. SIMUI YEAR 2013 2012 2011 2010 2009 2008	5 50 LATED BALANCES 298734. 301259. 303553. 305629. 307502. 309188. 310700. 312052. 313257. MEAI 5 86 LATED BALANCES 300830. 301869. 302889. 303888. 304868. 305828.	.2 YRS. ES YEAR 2004 2003 2002 2001 2000 1999 1998 1997 1996 N .7 YRS. ES YEAR 2004 2003 2002 2001 2000 1999	0.2041 BALANCES 314327 315271 316099 316132 308264 295245 287379 275556 269301 SSD 0.1119 BALANCES 309483 310351 311202 311348 303664 290880	YEAR . 1995 . 1994 . 1992 . 1991 . 1990 . 1988 . 1987 E+10 YEAR . 1995 . 1994 . 1993 . 1992 . 1991 . 1990	37 BALANCES 26643 25641 24797 21198 19240 17238 11724 7405 7312 IV 27 BALANCES 26338 25376 24572 21011 19087 17117	38. YEAR 99. 1986 70. 1986 33. 1986 33. 1986 71. 1986 99. 1976 REI 13. YEAR 60. 1986 10., 1986 10., 1986 10., 1986 10., 1986 10., 1986 10., 1986 10., 1986 10., 1986 10., 1986 10., 1986 10., 1986	BALANCES 5 56425. 6 46557. 4 45445. 8 32760. 2 32129. 1 30943. 0 20853. 15772. 8 14246. 69 BALANCES 6 55862. 4 4082. 4 45052. 8 32438. 2 31866. 1 30740.
L2. SIMUI YEAR 2013 2012 2011 2010 2009 2008 2007 2006 2005 DISP R1. SIMUI YEAR 2013 2012 2011 2010 2009 2008 2007	5 50 LATED BALANCES 298734. 301259. 303553. 305629. 307502. 309188. 310700. 312052. 313257. MEAI 5 86 LATED BALANCES 300830. 301869. 302889. 303888. 304868. 305828. 306770.	.2 YRS. ES YEAR 2004 2003 2002 2001 2000 1999 1998 1997 1996 N .7 YRS. ES YEAR 2004 2003 2002 2001 2000 1999 1998	0.2041 BALANCES 314327 315271 316099 316132 308264 295245 287379 275556 269301 SSD 0.1119 BALANCES 309483 310351 311202 311348 303664 290880 283292	YEAR . 1995 . 1994 . 1992 . 1991 . 1990 . 1988 . 1987 E+10 YEAR . 1995 . 1994 . 1993 . 1992 . 1991 . 1990 . 1989	37 BALANCES 26643 25641 24797 21198 19240 17238 11724 7405 7312 IV 27 BALANCES 26338 25376 24572 21011 19087 17117 11629	38. YEAR 99. 1986 70. 1986 33. 1986 33. 1987 34. 1976 88. 1976 REI 13. YEAR 66. 1986 1986 1987 1988 1988 1988 1988 1988 1988 1988	BALANCES 5 56425. 6 46557. 4 45445. 8 32760. 2 32129. 1 30943. 0 20853. 15772. 8 14246. 69 BALANCES 6 55862. 4 4082. 4 45052. 8 32438. 2 31866. 1 30740. 0 20701.
L2. SIMUI YEAR 2013 2012 2011 2010 2009 2008 2007 2006 2005 DISE R1. SIMUI YEAR 2013 2012 2011 2010 2009 2008	5 50 LATED BALANCES 298734. 301259. 303553. 305629. 307502. 309188. 310700. 312052. 313257. MEAI 5 86 LATED BALANCES 300830. 301869. 302889. 303888. 304868. 305828.	.2 YRS. ES YEAR 2004 2003 2002 2001 2000 1999 1998 1997 1996 N .7 YRS. ES YEAR 2004 2003 2002 2001 2000 1999	0.2041 BALANCES 314327 315271 316099 316132 308264 295245 287379 275556 269301 SSD 0.1119 BALANCES 309483 310351 311202 311348 303664 290880	YEAR . 1995 . 1994 . 1992 . 1991 . 1990 . 1988 . 1987 E+10 YEAR . 1995 . 1994 . 1993 . 1992 . 1991 . 1990 . 1988	37 BALANCES 26643 25641 24797 21198 19240 17238 11724 7405 7312 IV 27 BALANCES 26338 25376 24572 21011 19087 17117	38. YEAR 99. 1986 70. 1986 33. 1986 33. 1986 71. 1986 99. 1976 88. 1978 YEAR 60., 1986 1986 1986 1987 1988 1988 1988 1988 1988 1988 1988 1988 1988 1988 1988 1988 1988 1988 1988 1988 1988 1988	BALANCES 5 56425. 6 46557. 4 45445. 8 32760. 2 32129. 1 30943. 0 20853. 15772. 14246. 69 BALANCES 6 55862. 4 4082. 4 45052. 8 32438. 2 31866. 1 30740. 0 20701. 0 15655.

DISP	MEA	1	SSD		ľV	REI	
R2.	5 54.	9 YRS.	0.1445E	E+10	31	22.	91
SIMUL	ATED BALANCI	ES					
YEAR	BALANCES	YEAR	BALANCES	YEAR	BALANCES	YEAR	BALANCES
2013	300238.	2004	311582.	. 1995	26475	3. 1986	56116.
2012	301834.	2003	312484.	. 1994	25495	6. 1985	46297.
2011	303336.	2002	313327	. 1993	24673	6. 1984	45231.
2010	304748.	2001	313,428.	. 1992	21096	1. 1983	32585.
2009	306076.	2000	305669.	. 1991	19156	9. 1982	31987.
2008	307323.	1999	292790.	. 1990	17172	1. 1981	30834.
2007	308493.	1998	285089.	. 1989	11672	0. 1980	20772.
2006	309591.	1997	273450.	. 1988	7361	9. 1979	15710.
2005	310619.	1996	.267397	. 1987	7275	7. 1978	14200.
S0	86.5 YRS.	. 0.	1457E+10	31	32	16.96	5
S0.5	70.9 YRS.	. 0.3	1569E+10	33	30	20.16	i
r_0	134.0 YRS.	0.0	1265E+10	29	34	14.06	i
L0.5	104.1 YRS	0.0	1313E+10	30	33 -	15.90)
R1	112.5 YRS.	0.3	1062E+10	27	37	12.23	}
R1.5	86.7 YRS.	. 0.3	1119E+10	27	37	13.69)

Shelby Energy Cooperative August 2, 2014

CARRIERS 030 Shelby Energy Cooperative

ACCOUNT -366 Underground Conduit

- ACCOUNT CONTROL INFORMATION -

EARLIEST ADDITION = 1971 LATEST ADDITION = 2002

EARLIEST BALANCE = 1978 LATEST BALANCE = 2013 EARLIEST RETIREMENT = 1978 LATEST RETIREMENT = 2001

INPUT = ADD & RET

SIMULATED PLANT RECORD ANALYSIS

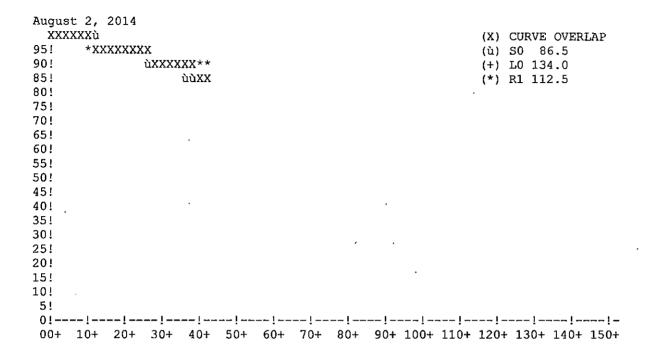
Shelby Energy Cooperative

SIMULATED BALANCE METHOD August 2, 2014

030 Shelby Energy Cooperative 366 Underground Conduit ACCOUNT

ANALYSIS BAND = 1978 THRU 2013 INCREMENT = 1

רנו	IRVE	IV	CI	REI
S0	- 86.5	31	32	16.96
	- 70.9	33	30	20.16
S1	- 58.7	35	28	26.06
S1.5	- 51.9	36	27	31.57
S2	- 46.4	39	25	40.17
	- 43.1	40	25	48.20
S3	- 39.9	41	24	60.23
S4	- 35.7	43	23	86.10
S5	- 33.7	44	22	98.69
S6	- 32.9	45	22	100.00
SQ	- 35.5	47	21	100.00
L0	-134.0	29	34	14.06
L0.5	-104.1	30	33	15.90
	- 80.2	32	31	20.40
L1.5	- 67.2	33	30	24.01
L2	- 55.9	36	27	32.55
	- 50.2	37	27	38.38
	- 44.6	39	25	50.33
L4	- 38.3	42	23	72.05
L5	- 35.0	43	23	90.21
		. –		
	-112.5	27	37	12.23
	- 86.7	27	37	13.69
R2	- 66.1	29	34	17.65
	- 54.9	31	32	22.91
R3	- 46.0	35	28	35.03
R4	- 38.5.	40	25	66.54
R5	- 34.5	43	23	97.50
01	-192.7	26	38	11.03
02	-217.3	26	38	10.99
03	-316.5	26	38	11.02
04	-432.0	26	38	10.94



Shelby Energy Cooperative August 2, 2014

CARRIERS - 030 Shelby Energy Cooperative

ACCOUNT - 367 Underground Conductors & Devices

- ACCOUNT CONTROL INFORMATION -

EARLIEST ADDITION = 1968 LATEST ADDITION = 2013

EARLIEST BALANCE = 1981 LATEST BALANCE = 2013

EARLIEST RETIREMENT = 1981 LATEST RETIREMENT = 2013 INPUT = ADD & RET

Shelby Energy Cooperative August 2, 2014

CARRIERS

O30 Shelby Energy Cooperative 367 Underground Conductors & Devices ACCOUNT

DISP MEAN SSD IV REI SO 34.5 YRS. 0.1057E+12 38 71.49	
SIMULATED BALANCES	
YEAR BALANCES YEAR BALANCES YEAR BALANCES YEAR BALANCES	
	2140.
	5463.
	1160.
	1208.
•	9225.
	4111.
2007 3217187. 1998 1035936. 1989 222835. 0	0.
2006 2831852. 1997 784347. 1988 181622. 0	0.
2005 2696916. 1996 629831. 1987 178964. 0	o.
DISP MEAN SSD IV REI	
S1 27.8 YRS. 0.1124E+12 39 94.95	
SIMULATED BALANCES	
YEAR BALANCES YEAR BALANCES YEAR BALANCES	
	5039.
	8398.
	4021.
	3905.
	1672.
	6247.
2007 3224382. 1998 1033836. 1989 224893. 0	0.
2006 2837961. 1997 782530. 1988 184087. 0	0.
2005 2701523. 1996 628528. 1987 181710. 0	0.
DISP MEAN SSD IV REI	
S2 24.4 YRS. 0.1014E+12 37 99.98	
SIMULATED BALANCES	
YEAR BALANCES YEAR BALANCES YEAR BALANCES	
	8140.
2012 4251326. 2003 2165465. 1994 454215. 1985 17	1274.
2011 3956546. 2002 1796358. 1993 433033. 1984 16	6575.
2010 3683888. 2001 1642970. 1992 375484. 1983 15	6074.
	3433.
	7606.
2007 3222999. 1998 1027673. 1989 227732. 0	0,.
2006 2834386. 1997 777588. 1988 187198. 0	o.
2005 2696020. 1996 624851. 1987 184900. 0	0.

DISP			SSD		IA	REI	
S3		.5 YRS.	0.8312	E+11	34	100.00	
	ATED BALANC						
YEAR	BALANCES	YEAR	BALANCES	YEAR			ANCES
2013	4431465.	2004	2394426		472381.		180625.
2012	4260470.	2003	2152615		452221.		173334.
2011	3964895.	2002	1782856		432750.		168198.
2010	3690125.	2001	1629521		376563.		157289.
2009	3415288.	2000	1380299		356424.		154301.
2008	3356697.	1999	1163953		310665.		148200.
2007	3219426.	1998	1017726		230764.		0.
2006	2827635.	1997	769548		190239.		0.
2005	2686591.	1996	618898	. 1987	187736.	. 0	0.
DISP	MEAL	N	SSD		IV	REI	
S4	21	.5 YRS.	0.70081	E+11	31	100.00	
SIMUL	ATED BALANCI	ES					
YEAR	BALANCES	YEAR	BALANCES	YEAR	BALANCES Y	EAR BAL	ANCES
2013	4460198.	2004	2389687	. 1995	470996.	1986	182738.
2012	4286206.	2003	2144199	. 1994	453578.	1985	174850.
2011	3987131.	2002	1771548	. 1993	436121.	1984	169250.
2010	3708698.	2001	1616428	. 1992	381182.	1983	157999.
2009	3430264.	2000	1366733	. 1991	361507.	1982	154766.
2008	3368064.	1999	1151027		315606.	1981	148494.
2007	3227004.	1998	1007077	. 1989	235150.		0.
2006	2831218.	1997	761745.		193872.		0.
2005	2685995.	1996	614299	. 1987	190571,	. 0	0.
DISP	MEAI	N	SSD		IV	REI	
DISP S5		N .0 YRS.	SSD 0.7021	E+11	IV 31	REI 100.00	
S 5		.0 YRS.		E+11			
S 5	21	.0 YRS.		E+11 YEAR	31	100.00	ANCES
S5 SIMUL	21 ATED BALANCI	.0 YRS. ES	0.7021	YEAR	31	100.00 YEAR BAL	ANCES 183592.
S5 SIMUL YEAR	21 ATED BALANCI BALANCES	.0 YRS. ES YEAR	0.70211 BALANCES	YEAR 1995	31 BALANCES Y	100.00 ZEAR BAL 1986	
S5 SIMUL YEAR 2013	21 ATED BALANCI BALANCES 4471146.	.0 YRS. ES YEAR 2004	0.70211 BALANCES 2388654	YEAR . 1995 . 1994	31 BALANCES Y 471005.	100.00 YEAR BAL 1986 1985	183592.
S5 SIMUL YEAR 2013 2012	21 ATED BALANCI BALANCES 4471146. 4292436.	.0 YRS. ES YEAR 2004 2003	0.70211 BALANCES 2388654 2140012	YEAR 1995 1994 1993	31 BALANCES Y 471005. 456927.	100.00 YEAR BAL 1986 1985	183592. 175451.
S5 SIMUL YEAR 2013 2012 2011	21 ATED BALANCI BALANCES 4471146. 4292436. 3992026.	.0 YRS. ES YEAR 2004 2003 2002	0.70211 BALANCES 2388654 2140012 1764283	YEAR 1995 1994 1993	31 BALANCES Y 471005. 456927. 441025.	100.00 ZEAR BAL 1986 1985 1984	183592. 175451. 169640.
S5 SIMUL YEAR 2013 2012 2011 2010	21 ATED BALANCI BALANCES 4471146. 4292436. 3992026. 3714864.	.0 YRS. ES YEAR 2004 2003 2002 2001	0.7021 BALANCES 2388654 2140012 1764283 1606197	YEAR 1995 1994 1993 1992	31 BALANCES Y 471005. 456927. 441025. 386095.	100.00 YEAR BAL 1986 1985 1984 1983	183592. 175451. 169640. 158229.
S5 SIMUL YEAR 2013 2012 2011 2010 2009	21 ATED BALANCI BALANCES 4471146. 4292436. 3992026. 3714864. 3438386.	.0 YRS. ES YEAR 2004 2003 2002 2001 2000 1999 1998	0.70211 BALANCES 2388654 2140012 1764283 1606197 1354090 1137344 994496	YEAR 1995 1994 1993 1992 1991 1990	31 BALANCES Y 471005. 456927. 441025. 386095.	100.00 YEAR BAL 1986 1985 1984 1983 1982	183592. 175451. 169640. 158229. 154887. 148551.
S5 SIMUL YEAR 2013 2012 2011 2010 2009 2008	21 ATED BALANCI BALANCES 4471146. 4292436. 3992026. 3714864. 3438386. 3377054.	.0 YRS. ES YEAR 2004 2003 2002 2001 2000 1999	0.70211 BALANCES 2388654 2140012 1764283 1606197 1354090 1137344	YEAR 1995 1994 1993 1992 1991 1990	31 BALANCES Y 471005. 456927. 441025. 386095. 365571. 318633.	100.00 YEAR BAL 1986 1985 1984 1983 1982 1981	183592. 175451. 169640. 158229. 154887. 148551. 0.
S5 SIMUL YEAR 2013 2012 2011 2010 2009 2008 2007	21 ATED BALANCI BALANCES 4471146. 4292436. 3992026. 3714864. 3438386. 3377054. 3235029.	.0 YRS. ES YEAR 2004 2003 2002 2001 2000 1999 1998	0.70211 BALANCES 2388654 2140012 1764283 1606197 1354090 1137344 994496	YEAR 1995 1994 1993 1992 1991 1990 1989	31 BALANCES Y 471005. 456927. 441025. 386095. 365571. 318633. 237317.	100.00 ZEAR BAL 1986 1985 1984 1983 1982 1981 0	183592. 175451. 169640. 158229. 154887. 148551.
S5 SIMUL YEAR 2013 2012 2011 2010 2009 2008 2007 2006	21 ATED BALANCES	.0 YRS. ES YEAR 2004 2003 2002 2001 2000 1999 1998 1997 1996	0.70211 BALANCES 2388654 2140012 1764283 1606197 1354090 1137344 994496 752453	YEAR 1995 1994 1993 1992 1991 1990 1989	31 BALANCES Y 471005. 456927. 441025. 386095. 365571. 318633. 237317. 195440.	100.00 ZEAR BAL 1986 1985 1984 1983 1982 1981 0	183592. 175451. 169640. 158229. 154887. 148551. 0.
S5 SIMUL YEAR 2013 2012 2011 2010 2009 2008 2007 2006 2005	21 ATED BALANCES	.0 YRS. ES YEAR 2004 2003 2002 2001 2000 1999 1998 1997 1996	0.70218 BALANCES 2388654 2140012 1764283 1606197 1354090 1137344 994496 752453 609664	YEAR 1995 1994 1993 1992 1991 1990 1989 1988	31 BALANCES Y 471005. 456927. 441025. 386095. 365571. 318633. 237317. 195440. 191732.	100.00 ZEAR BAL 1986 1985 1984 1983 1982 1981 0 0	183592. 175451. 169640. 158229. 154887. 148551. 0.
S5 SIMUL YEAR 2013 2012 2011 2010 2009 2008 2007 2006 2005 DISP S6	21 ATED BALANCES	.0 YRS. ES YEAR 2004 2003 2002 2001 2000 1999 1998 1997 1996	0.70211 BALANCES 2388654 2140012 1764283 1606197 1354090 1137344 994496 752453 609664	YEAR 1995 1994 1993 1992 1991 1990 1989 1988	31 BALANCES Y 471005. 456927. 441025. 386095. 365571. 318633. 237317. 195440. 191732.	100.00 ZEAR BAL 1986 1985 1984 1983 1982 1981 0 0	183592. 175451. 169640. 158229. 154887. 148551. 0.
S5 SIMUL YEAR 2013 2012 2011 2010 2009 2008 2007 2006 2005 DISP S6	21 ATED BALANCIS BALANCES 4471146. 4292436. 3992026. 3714864. 3438386. 3377054. 3235029. 2836747. 2688282. MEAN	.0 YRS. ES YEAR 2004 2003 2002 2001 2000 1999 1998 1997 1996	0.70211 BALANCES 2388654 2140012 1764283 1606197 1354090 1137344 994496 752453 609664	YEAR 1995 1994 1993 1992 1991 1990 1989 1988	31 BALANCES Y 471005. 456927. 441025. 386095. 365571. 318633. 237317. 195440. 191732. IV 32	100.00 ZEAR BAL . 1986 . 1985 . 1984 . 1983 . 1982 . 1981 . 0 . 0 . 0 . REI . 100.00	183592. 175451. 169640. 158229. 154887. 148551. 0.
S5 SIMUL YEAR 2013 2012 2011 2010 2009 2008 2007 2006 2005 DISP S6 SIMUL	21 ATED BALANCI BALANCES 4471146. 4292436. 3992026. 3714864. 3438386. 3377054. 3235029. 2836747. 2688282. MEAN 20. ATED BALANCI	.0 YRS. ES YEAR 2004 2003 2002 2001 2000 1999 1998 1997 1996	0.70218 BALANCES 2388654 2140012 1764283 1606197 1354090 1137344 994496 752453 609664 SSD 0.76518	YEAR 1995 1994 1993 1992 1991 1990 1989 1988 1987	31 BALANCES Y 471005. 456927. 441025. 386095. 365571. 318633. 237317. 195440. 191732. IV 32	100.00 ZEAR BAL . 1986 . 1985 . 1984 . 1983 . 1982 . 1981 . 0 . 0 . 0 . REI . 100.00 ZEAR BAL	183592. 175451. 169640. 158229. 154887. 148551. 0.
S5 SIMUL YEAR 2013 2012 2011 2010 2009 2008 2007 2006 2005 DISP S6 SIMUL YEAR	21 ATED BALANCI BALANCES 4471146. 4292436. 3992026. 3714864. 3438386. 3377054. 3235029. 2836747. 2688282. MEAN 20. ATED BALANCI BALANCES	.0 YRS. ES YEAR 2004 2003 2002 2001 2000 1999 1998 1997 1996 N.9 YRS. ES YEAR	0.70211 BALANCES 2388654 2140012 1764283 1606197 1354090 1137344 994496 752453 609664 SSD 0.76511	YEAR 1995 1994 1993 1992 1991 1990 1989 1988 1987 E+11 YEAR 1995	31 BALANCES Y 471005. 456927. 441025. 386095. 365571. 318633. 237317. 195440. 191732. IV 32 BALANCES Y	100.00 ZEAR BAL . 1986 . 1985 . 1984 . 1983 . 1982 . 1981 . 0 . 0 . 0 . REI . 100.00 ZEAR BAL . 1986	183592. 175451. 169640. 158229. 154887. 148551. 0. 0.
S5 SIMUL YEAR 2013 2012 2011 2010 2009 2008 2007 2006 2005 DISP S6 SIMUL YEAR 2013	21 ATED BALANCIS BALANCES 4471146. 4292436. 3992026. 3714864. 3438386. 3377054. 3235029. 2836747. 2688282. MEAN 20. ATED BALANCIS BALANCES 4476466.	.0 YRS. ES YEAR 2004 2003 2002 2001 2000 1999 1998 1997 1996 N .9 YRS. ES YEAR 2004	0.70211 BALANCES 2388654 2140012 1764283 1606197 1354090 1137344 994496 752453 609664 SSD 0.76511 BALANCES 2388506	YEAR 1995 1994 1993 1992 1991 1990 1989 1988 1987 E+11 YEAR 1995 1994	31 BALANCES Y 471005. 456927. 441025. 386095. 365571. 318633. 237317. 195440. 191732. IV 32 BALANCES Y 477684.	100.00 ZEAR BAL 1986 1985 1984 1983 1982 1981 0 0 REI 100.00 REI 100.00	183592. 175451. 169640. 158229. 154887. 148551. 0. 0.
S5 SIMUL YEAR 2013 2012 2011 2010 2009 2008 2007 2006 2005 DISP S6 SIMUL YEAR 2013 2012	21 ATED BALANCI BALANCES 4471146. 4292436. 3992026. 3714864. 3438386. 3377054. 3235029. 2836747. 2688282. MEAR 20 ATED BALANCI BALANCES 4476466. 4291516.	O YRS. ES YEAR 2004 2003 2002 2001 2000 1999 1998 1997 1996 N 9 YRS. ES YEAR 2004 2003	0.70211 BALANCES 2388654 2140012 1764283 1606197 1354090 1137344 994496 752453 609664 SSD 0.76511 BALANCES 2388506 2139385	YEAR 1995 1994 1993 1992 1991 1990 1989 1988 1987 E+11 YEAR 1995 1994	31 BALANCES Y 471005. 456927. 441025. 386095. 365571. 318633. 237317. 195440. 191732. IV 32 BALANCES Y 477684. 465041.	100.00 ZEAR BAL 1986 1985 1984 1983 1982 1981 0 0 REI 100.00 REI 100.00 ZEAR BAL 1986 1985 1984	183592. 175451. 169640. 158229. 154887. 148551. 0. 0.
S5 SIMUL YEAR 2013 2012 2011 2010 2009 2008 2007 2006 2005 DISP S6 SIMUL YEAR 2013 2012 2011 2010 2009	21 ATED BALANCI BALANCES 4471146. 4292436. 3992026. 3714864. 3438386. 3377054. 3235029. 2836747. 2688282. MEAN 20. ATED BALANCI BALANCES 4476466. 4291516. 3993503. 3723325. 3452068.	O YRS. ES YEAR 2004 2002 2001 2000 1999 1998 1997 1996 N 9 YRS. ES YEAR 2004 2003 2002 2001 2000	0.70211 BALANCES 2388654 2140012 1764283 1606197 1354090 1137344 994496 752453 609664 SSD 0.76511 BALANCES 2388506 2139385 1763704 1604985 1350041	YEAR 1994 1993 1992 1990 1989 1988 1987 E+11 YEAR 1995 1994 1993 1992	31 BALANCES Y 471005 456927 441025 386095 365571 318633 237317 195440 191732 IV 32 BALANCES Y 477684 465041 447127 389643 367442	100.00 ZEAR BAL 1986 1985 1984 1981 0 0 REI 100.00 REI 100.00 ZEAR BAL 1986 1985 1984 1983 1982	183592. 175451. 169640. 158229. 154887. 148551. 0. 0. 0. 0. ANCES 184115. 175731. 169760. 158270. 154899.
S5 SIMUL YEAR 2013 2012 2011 2010 2009 2008 2007 2006 2005 DISP S6 SIMUL YEAR 2013 2012 2011 2010 2009 2008	21 ATED BALANCI BALANCES 4471146. 4292436. 3992026. 3714864. 3438386. 3377054. 3235029. 2836747. 2688282. MEAN 20. ATED BALANCI BALANCES 4476466. 4291516. 3993503. 3723325. 3452068. 3390536.	O YRS. ES YEAR 2004 2003 2002 2001 2000 1999 1998 1997 1996 N 9 YRS. ES YEAR 2004 2003 2002 2001 2000 1999	0.70218 BALANCES 2388654 2140012 1764283 1606197 1354090 1137344 994496 752453 609664 SSD 0.76518 BALANCES 2388506 2139385 1763704 1604985 1350041 1128704	YEAR 1994 1993 1992 1991 1990 1988 1987 E+11 YEAR 1995 1994 1993 1992 1991	31 BALANCES Y 471005 456927 441025 386095 365571 318633 237317 195440 191732 IV 32 BALANCES Y 477684 465041 447127 389643 367442 319781	100.00 ZEAR BAL 1986 1985 1984 1981 0 0 REI 100.00 ZEAR BAL 1986 1985 1984 1983 1982 1981	183592. 175451. 169640. 158229. 154887. 148551. 0. 0. 0. 0. 4NCES 184115. 175731. 169760. 158270. 154899. 148554.
S5 SIMUL YEAR 2013 2012 2011 2010 2009 2008 2007 2006 2005 DISP S6 SIMUL YEAR 2013 2012 2011 2010 2009 2008 2007	21 ATED BALANCI BALANCES 4471146. 4292436. 3992026. 3714864. 3438386. 3377054. 3235029. 2836747. 2688282. MEAN 20. ATED BALANCI BALANCES 4476466. 4291516. 3993503. 3723325. 3452068. 3390536. 3244286.	O YRS. ES YEAR 2004 2003 2002 2001 2000 1999 1998 1997 ES YEAR 2004 2003 2002 2001 2000 1999 1998	0.70218 BALANCES 2388654 2140012 1764283 1606197 1354090 1137344 994496 752453 609664 SSD 0.76518 BALANCES 2388506 2139385 1763704 1604985 1350041 1128704 983329	YEAR 1994 1993 1992 1990 1989 1988 1987 E+11 YEAR 1995 1994 1993 1992 1991 1990 1989	31 BALANCES Y 471005 456927 441025 386095 365571 318633 237317 195440 191732 IV 32 BALANCES Y 477684 465041 447127 389643 367442 319781 238297	100.00 ZEAR BAL 1986 1985 1984 1983 1982 100.00 REI 100.00 ZEAR BAL 1986 1985 1984 1983 1982 1981	183592. 175451. 169640. 158229. 154887. 148551. 0. 0. 0. 0. ANCES 184115. 175731. 169760. 158270. 154899. 148554. 0.
S5 SIMUL YEAR 2013 2012 2011 2010 2009 2008 2007 2005 DISP S6 SIMUL YEAR 2013 2012 2011 2010 2009 2008 2007 2006	21 ATED BALANCI BALANCES 4471146. 4292436. 3992026. 3714864. 3438386. 3377054. 3235029. 2836747. 2688282. MEAN 20. ATED BALANCI BALANCES 4476466. 4291516. 3993503. 3723325. 3452068. 3390536. 3244286. 2841293.	O YRS. ES YEAR 2004 2003 2002 2001 2000 1999 1998 1997 ES YEAR 2004 2003 2002 2001 2000 1999 1998 1997	0.70218 BALANCES 2388654 2140012 1764283 1606197 1354090 1137344 994496 752453 609664 SSD 0.76518 BALANCES 2388506 2139385 1763704 1604985 1350041 1128704 983329 744776	YEAR 1995 1994 1993 1992 1990 1989 1988 1987 E+11 YEAR 1995 1994 1993 1992 1991 1990 1988	31 BALANCES Y 471005 456927 441025 386095 365571 318633 237317 195440 191732 IV 32 BALANCES Y 477684 465041 447127 389643 367442 319781 238297 196375	100.00 ZEAR BAL 1986 1985 1984 1983 1982 1981 00 REI 100.00 ZEAR BAL 1986 1985 1984 1983 1982 1981 0 0 0	183592. 175451. 169640. 158229. 154887. 148551. 0. 0. 0. 0. ANCES 184115. 175731. 169760. 158270. 154899. 148554. 0. 0.
S5 SIMUL YEAR 2013 2012 2011 2010 2009 2008 2007 2006 2005 DISP S6 SIMUL YEAR 2013 2012 2011 2010 2009 2008 2007	21 ATED BALANCI BALANCES 4471146. 4292436. 3992026. 3714864. 3438386. 3377054. 3235029. 2836747. 2688282. MEAN 20. ATED BALANCI BALANCES 4476466. 4291516. 3993503. 3723325. 3452068. 3390536. 3244286.	O YRS. ES YEAR 2004 2003 2002 2001 2000 1999 1998 1997 ES YEAR 2004 2003 2002 2001 2000 1999 1998	0.70218 BALANCES 2388654 2140012 1764283 1606197 1354090 1137344 994496 752453 609664 SSD 0.76518 BALANCES 2388506 2139385 1763704 1604985 1350041 1128704 983329	YEAR 1995 1994 1993 1992 1990 1989 1988 1987 E+11 YEAR 1995 1994 1993 1992 1991 1990 1988	31 BALANCES Y 471005 456927 441025 386095 365571 318633 237317 195440 191732 IV 32 BALANCES Y 477684 465041 447127 389643 367442 319781 238297	100.00 ZEAR BAL 1986 1985 1984 1983 1982 1981 00 REI 100.00 ZEAR BAL 1986 1985 1984 1983 1982 1981 0 0 0	183592. 175451. 169640. 158229. 154887. 148551. 0. 0. 0. 0. ANCES 184115. 175731. 169760. 158270. 154899. 148554. 0.

DISP SQ		N .5 YRS.	SSD 0.1050	E+12	IV 38	REI 100.0	0
	ATED BALANC		0.1000		30	100.0	·
YEAR	BALANCES	YEAR	BALANCES	YEAR	BALANCES	YEAR B	ALANCES
2013	4517945.		2395594		495389		184320.
2012	4336137.	2003	2144943		481439		175776.
2011	4072723.	2002	1779215		454751		169767.
2010	3798217.	2001	1616791		392084		158271.
2009	3492001.	2000	1354323		372690		154899.
2008	3411895.	1999	1124900		322775		148554.
2007	3257510.	1998	969089		241616		0.
2006	2849833.	1997	813097		198029	_	o.
2005	2701257.	1996	651073		193175		ő.
	4.022077		0010.5	. 1507	133173		0.
DISP	MEA	N	SSD		īv .	REI	
LO		.9 YRS.	0.97451	7+11	37	52.3	6
· -	ATED BALANC		0.5, 10.		٥,	02.0	
YEAR	BALANCES	YEAR	BALANCES	YEAR	BALANCES	YEAR B.	ALANCES
2013	4441954.	2004	2406644		479558		170961.
2012	4256234.	2003	2169446		455521		164196.
2011	3952204.	2002	1802704		432644		159853.
2010	3673916.	2001	1651002		373559		149902.
2009	3399535.	2000	1402021	_	351051		147960.
2008	3344678.	1999	1184313		303473		142932.
2007	3213204.	1998	1036133		222179		0.
2006	2827769.	1997	784728		180760		0.
2005	2693096.	1996	630161		177918		0.
2005	2033030.	1000	030101	. 1507	111710		0.
DISP	MEAI	Ñ	SSD		IV	REI	
DISP L1		N .4 YRS.		E+12			9
L1		.4 YRS.	SSD 0.1069F	E+12	1V 38	REI 73.5	9
L1	34	.4 YRS.		E+12 YEAR	38	73.5	
L1 SIMUL	34 ATED BALANCI	.4 YRS. ES	0.1069	YEAR	38 BALANCES	73.5 YEAR B	9 ALANCES 173193.
L1 SIMUL YEAR	34 ATED BALANCI BALANCES	.4 YRS. ES YEAR	0.1069F	YEAR . 1995	38	73.5 YEAR B . 1986	ALANCES 173193.
L1 SIMUL YEAR 2013	34 ATED BALANCI BALANCES 4429403.	.4 YRS. ES YEAR 2004	0.1069E BALANCES 2410674.	YEAR . 1995 . 1994	38 BALANCES 478028	73.5 YEAR B . 1986 . 1985	ALANCES
L1 SIMUL YEAR 2013 2012	34 ATED BALANCI BALANCES 4429403. 4250659.	.4 YRS. ES YEAR 2004 2003	0.1069F BALANCES 2410674. 2171937.	YEAR 1995 1994	38 BALANCES 478028 454436	73.5 YEAR B . 1986 . 1985 . 1984	ALANCES 173193. 166572.
L1 SIMUL YEAR 2013 2012 2011	34 ATED BALANCI BALANCES 4429403. 4250659. 3952059.	.4 YRS. ES YEAR 2004 2003 2002	0.1069F BALANCES 2410674. 2171937. 1803850.	YEAR 1995 1994 1993	38 BALANCES 478028 454436 431958	73.56 YEAR B 1986 . 1985 . 1984 . 1983	ALANCES 173193. 166572. 162260.
L1 SIMUL YEAR 2013 2012 2011 2010	34 ATED BALANCI BALANCES 4429403. 4250659. 3952059. 3677756.	.4 YRS. ES YEAR 2004 2003 2002 2001	0.10699 BALANCES 2410674. 2171937. 1803850. 1650886.	YEAR 1995 1994 1993 1992	38 BALANCES 478028 454436 431958 373287	73.56 YEAR B . 1986 . 1985 . 1984 . 1983 . 1982	ALANCES 173193. 166572. 162260. 152243.
L1 SIMUL YEAR 2013 2012 2011 2010 2009	34 ATED BALANCI BALANCES 4429403. 4250659. 3952059. 3677756. 3405950.	.4 YRS. ES YEAR 2004 2003 2002 2001 2000	0.10698 BALANCES 2410674. 2171937. 1803850. 1650886. 1400885.	YEAR 1995 1994 1993 1992 1991	38 BALANCES 478028 454436 431958 373287 351192	73.56 YEAR B 1986 . 1985 . 1984 . 1983 . 1982 . 1981	ALANCES 173193. 166572. 162260. 152243. 150146.
L1 SIMUL YEAR 2013 2012 2011 2010 2009 2008	34 ATED BALANCI BALANCES 4429403. 4250659. 3952059. 3677756. 3405950. 3352160.	.4 YRS. ES YEAR 2004 2003 2002 2001 2000 1999	0.10698 BALANCES 2410674. 2171937. 1803850. 1650886. 1400885. 1182465.	YEAR 1995 1994 1993 1992 1991 1990	38 BALANCES 478028 454436 431958 373287 351192 304062	73.56 YEAR B. . 1986 . 1985 . 1984 . 1983 . 1982 . 1981	ALANCES 173193. 166572. 162260. 152243. 150146. 144887.
L1 SIMUL YEAR 2013 2012 2011 2010 2009 2008 2007	34 ATED BALANCI BALANCES 4429403. 4250659. 3952059. 3677756. 3405950. 3352160. 3220616.	.4 YRS. ES YEAR 2004 2003 2002 2001 2000 1999 1998	0.10698 BALANCES 2410674. 2171937. 1803850. 1650886. 1400885. 1182465. 1033863.	YEAR 1995 1994 1993 1992 1991 1990 1989	38 BALANCES 478028 454436 431958 373287 351192 304062 223281	73.56 YEAR B 1986 . 1985 . 1984 . 1983 . 1982 . 1981 . 0	ALANCES 173193. 166572. 162260. 152243. 150146. 144887. 0.
L1 SIMUL YEAR 2013 2012 2011 2010 2009 2008 2007 2006	34 ATED BALANCES 4429403. 4250659. 3952059. 3677756. 3405950. 3352160. 3220616. 2834530.	.4 YRS. ES YEAR 2004 2003 2002 2001 2000 1999 1998 1997	0.10698 BALANCES 2410674. 2171937. 1803850. 1650886. 1400885. 1182465. 1033863. 782448.	YEAR 1995 1994 1993 1992 1991 1990 1989	38 BALANCES 478028 454436 431958 373287 351192 304062 223281 182352	73.56 YEAR B 1986 . 1985 . 1984 . 1983 . 1982 . 1981 . 0	ALANCES 173193. 166572. 162260. 152243. 150146. 144887. 0.
L1 SIMUL YEAR 2013 2012 2011 2010 2009 2008 2007 2006	34 ATED BALANCES 4429403. 4250659. 3952059. 3677756. 3405950. 3352160. 3220616. 2834530.	.4 YRS. YEAR 2004 2003 2002 2001 2000 1999 1998 1997 1996	0.10698 BALANCES 2410674. 2171937. 1803850. 1650886. 1400885. 1182465. 1033863. 782448.	YEAR 1995 1994 1993 1992 1991 1990 1989	38 BALANCES 478028 454436 431958 373287 351192 304062 223281 182352	73.56 YEAR B 1986 . 1985 . 1984 . 1983 . 1982 . 1981 . 0	ALANCES 173193. 166572. 162260. 152243. 150146. 144887. 0.
L1 SIMUL YEAR 2013 2012 2011 2010 2009 2008 2007 2006 2005	34 ATED BALANCES 4429403. 4250659. 3952059. 3677756. 3405950. 3352160. 3220616. 2834530. 2698620.	.4 YRS. YEAR 2004 2003 2002 2001 2000 1999 1998 1997 1996	0.10698 BALANCES 2410674. 2171937. 1803850. 1650886. 1400885. 1182465. 1033863. 782448. 628166.	YEAR 1995 1994 1993 1992 1991 1990 1989 1988	38 BALANCES 478028 454436 431958 373287 351192 304062 223281 182352 179890	73.56 YEAR B. . 1986 . 1985 . 1984 . 1983 . 1982 . 1981 . 0	ALANCES 173193. 166572. 162260. 152243. 150146. 144887. 0. 0.
L1 SIMUL YEAR 2013 2012 2011 2010 2009 2008 2007 2006 2005 DISP L2	34 ATED BALANCES 4429403. 4250659. 3952059. 3677756. 3405950. 3352160. 3220616. 2834530. 2698620.	.4 YRS. ES YEAR 2004 2003 2002 2001 2000 1999 1998 1997 1996	0.10698 BALANCES 2410674. 2171937. 1803850. 1650886. 1400885. 1182465. 1033863. 782448. 628166.	YEAR 1995 1994 1993 1992 1991 1990 1989 1988	38 BALANCES 478028 454436 431958 373287 351192 304062 223281 182352 179890	73.56 YEAR B 1986 . 1985 . 1984 . 1983 . 1982 . 1981 . 0 . 0 . REI	ALANCES 173193. 166572. 162260. 152243. 150146. 144887. 0. 0.
L1 SIMUL YEAR 2013 2012 2011 2010 2009 2008 2007 2006 2005 DISP L2	34 ATED BALANCES 4429403. 4250659. 3952059. 3677756. 3405950. 3352160. 3220616. 2834530. 2698620. MEAN	.4 YRS. ES YEAR 2004 2003 2002 2001 2000 1999 1998 1997 1996	0.10698 BALANCES 2410674. 2171937. 1803850. 1650886. 1400885. 1182465. 1033863. 782448. 628166.	YEAR 1995 1994 1993 1992 1991 1990 1989 1988	38 BALANCES	73.56 YEAR B 1986 . 1985 . 1984 . 1983 . 1982 . 1981 . 0 . 0 . REI 91.06	ALANCES 173193. 166572. 162260. 152243. 150146. 144887. 0. 0.
L1 SIMUL YEAR 2013 2012 2011 2010 2009 2008 2007 2006 2005 DISP L2 SIMUL	34 ATED BALANCES 4429403. 4250659. 3952059. 3677756. 3405950. 3220616. 2834530. 2698620. MEAN 27. ATED BALANCE	.4 YRS. ES YEAR 2004 2003 2002 2001 2000 1999 1998 1997 1996	0.10698 BALANCES 2410674. 2171937. 1803850. 1650886. 1400885. 1182465. 1033863. 782448. 628166. SSD 0.10678	YEAR 1995 1994 1993 1992 1991 1990 1989 1988 1987	38 BALANCES 478028 454436 431958 373287 351192 304062 223281 182352 179890 IV 38	73.56 YEAR B 1986 . 1985 . 1984 . 1983 . 1982 . 1981 . 0 . 0 . REI 91.06	ALANCES 173193. 166572. 162260. 152243. 150146. 144887. 0. 0.
L1 SIMUL YEAR 2013 2012 2011 2010 2009 2008 2007 2006 2005 DISP L2 SIMUL YEAR	34 ATED BALANCES 4429403. 4250659. 3952059. 3677756. 3405950. 3352160. 3220616. 2834530. 2698620. MEAN 27. ATED BALANCES	.4 YRS. ES YEAR 2004 2003 2002 2001 2000 1999 1998 1997 1996 N. 7 YRS. ES YEAR	0.10698 BALANCES 2410674. 2171937. 1803850. 1650886. 1400885. 1182465. 1033863. 782448. 628166. SSD 0.10678	YEAR 1995 1994 1993 1992 1991 1990 1989 1988 1987 E+12 YEAR 1995	38 BALANCES 478028 454436 431958 373287 351192 304062 223281 182352 179890 IV 38 BALANCES	73.56 YEAR B 1986 . 1985 . 1984 . 1983 . 1982 . 1981 . 0 . 0 . REI 91.06 YEAR B 1986	ALANCES 173193. 166572. 162260. 152243. 150146. 144887. 0. 0.
L1 SIMUL YEAR 2013 2012 2011 2010 2009 2008 2007 2006 2005 DISP L2 SIMUL YEAR 2013	34 ATED BALANCES 4429403. 4250659. 3952059. 3677756. 3405950. 3352160. 3220616. 2834530. 2698620. MEAR 27. ATED BALANCES 4425849.	.4 YRS. ES YEAR 2004 2003 2002 2001 2000 1999 1998 1997 1996 N. 7 YRS. ES YEAR 2004	0.10698 BALANCES 2410674. 2171937. 1803850. 1650886. 1400885. 1182465. 1033863. 782448. 628166. SSD 0.10678 BALANCES 2410350.	YEAR 1995 1994 1993 1992 1991 1990 1988 1988 1987 E+12 YEAR 1995 1994	38 BALANCES 478028 454436 431958 373287 351192 304062 223281 182352 179890 IV 38 BALANCES 475915	73.56 YEAR B 1986 . 1985 . 1984 . 1983 . 1982 . 1981 . 0 . 0 . REI 91.06 YEAR B 1986 . 1985	ALANCES 173193. 166572. 162260. 152243. 150146. 144887. 0. 0. 0.
L1 SIMUL YEAR 2013 2012 2011 2010 2009 2008 2007 2006 2005 DISP L2 SIMUL YEAR 2013 2012	34 ATED BALANCES 4429403. 4250659. 3952059. 3677756. 3405950. 3352160. 3220616. 2834530. 2698620. MEAR 27. ATED BALANCES 4425849. 4252370.	.4 YRS. ES YEAR 2004 2003 2002 2001 2000 1999 1998 1997 1996 N. 7 YRS. ES YEAR 2004 2003	0.10698 BALANCES 2410674. 2171937. 1803850. 1650886. 1400885. 1182465. 1033863. 782448. 628166. SSD 0.10678 BALANCES 2410350. 2170073.	YEAR 1995 1994 1993 1992 1991 1990 1988 1988 1987 E+12 YEAR 1995 1994 1993	38 BALANCES 478028 454436 431958 373287 351192 304062 223281 182352 179890 IV 38 BALANCES 475915 453421	73.56 YEAR B 1986 . 1985 . 1984 . 1983 . 1982 . 1981 . 0 . 0 . REI 91.06 YEAR B 1986 . 1985 . 1984	ALANCES 173193. 166572. 162260. 152243. 150146. 144887. 0. 0. 0. 144887.
L1 SIMUL YEAR 2013 2012 2011 2010 2009 2008 2007 2006 2005 DISP L2 SIMUL YEAR 2013 2012 2011	34 ATED BALANCES 4429403. 4250659. 3952059. 3677756. 3405950. 3352160. 3220616. 2834530. 2698620. MEAN 27. ATED BALANCES 4425849. 4252370. 3957073.	.4 YRS. ES YEAR 2004 2002 2001 2000 1999 1998 1997 1996 N. 7 YRS. ES YEAR 2004 2003 2002	0.10698 BALANCES 2410674. 2171937. 1803850. 1650886. 1400885. 1182465. 1033863. 782448. 628166. SSD 0.10678 BALANCES 2410350. 2170073. 1800783.	YEAR 1995 1994 1993 1992 1991 1990 1988 1988 1987 E+12 YEAR 1995 1994 1993 1992	38 BALANCES 478028 454436 431958 373287 351192 304062 223281 182352 179890 IV 38 BALANCES 475915 453421 431925	73.56 YEAR B 1986 . 1985 . 1984 . 1983 . 1982 . 1981 . 0 . 0 . REI 91.06 YEAR B 1986 . 1985 . 1984 . 1983	ALANCES 173193. 166572. 162260. 152243. 150146. 144887. 0. 0. 0. 15221. 169521. 164967.
L1 SIMUL YEAR 2013 2012 2011 2010 2009 2008 2007 2006 2005 DISP L2 SIMUL YEAR 2013 2012 2011 2010 2009 2008	34 ATED BALANCES 4429403. 4250659. 3952059. 3677756. 3405950. 3352160. 3220616. 2834530. 2698620. MEAN 27. ATED BALANCES 4425849. 4252370. 3957073. 3684508. 3413156. 3358695.	.4 YRS. ES YEAR 2004 2002 2001 2000 1999 1998 1997 1996 N.7 YRS. ES YEAR 2004 2003 2002 2001	0.10698 BALANCES 2410674. 2171937. 1803850. 1650886. 1400885. 1182465. 1033863. 782448. 628166. SSD 0.10678 BALANCES 2410350. 2170073. 1800783. 1646912. 1396299. 1177667.	YEAR 1995 1994 1993 1992 1991 1990 1988 1987 E+12 YEAR 1995 1994 1993 1992 1991	38 BALANCES 478028 454436 431958 373287 351192 304062 223281 182352 179890 IV 38 BALANCES 475915 453421 431925 374129 352782 306245	73.56 YEAR B 1986 . 1985 . 1984 . 1983 . 1982 . 0 . 0 . 0 REI 91.06 YEAR B 1986 . 1985 . 1984 . 1983 . 1982 . 1981	ALANCES 173193. 166572. 162260. 152243. 150146. 144887. 0. 0. 0. 152243. 150146. 144887. 150146. 144887. 144887. 150146. 14487. 154677.
L1 SIMUL YEAR 2013 2012 2011 2010 2009 2008 2007 2006 2005 DISP L2 SIMUL YEAR 2013 2012 2011 2010 2009 2008 2007	34 ATED BALANCES 4429403. 4250659. 3952059. 3677756. 3405950. 3352160. 3220616. 2834530. 2698620. MEAN 27. ATED BALANCES 4425849. 4252370. 3957073. 3684508. 3413156. 3358695. 3225626.	.4 YRS. ES YEAR 2004 2002 2001 2000 1999 1998 1997 1996 N.7 YRS. ES YEAR 2004 2003 2002 2001 2000 1999 1998	0.10698 BALANCES 2410674. 2171937. 1803850. 1650886. 1400885. 1182465. 1033863. 782448. 628166. SSD 0.10678 BALANCES 2410350. 2170073. 1800783. 1646912. 1396299. 1177667. 1029216.	YEAR 1995 1994 1993 1992 1990 1988 1987 C+12 YEAR 1995 1994 1993 1992 1991 1990 1989	38 BALANCES 478028 454436 431958 373287 351192 304062 223281 182352 179890 IV 38 BALANCES 475915 453421 431925 374129 352782 306245 225948	73.56 YEAR B 1986 . 1985 . 1984 . 1983 . 1982 . 1981 . 0 . 0 REI 91.06 YEAR B 1986 . 1985 . 1984 . 1983 . 1982 . 1981 . 0	ALANCES 173193. 166572. 162260. 152243. 150146. 144887. 0. 0. 0. 14687. 169521. 164967. 154677. 152282. 146712. 0.
L1 SIMUL YEAR 2013 2012 2011 2010 2009 2008 2007 2006 2005 DISP L2 SIMUL YEAR 2013 2012 2011 2010 2009 2008 2007 2006	34 ATED BALANCES 4429403. 4250659. 3952059. 3677756. 3405950. 3352160. 3220616. 2834530. 2698620. MEAN 27 ATED BALANCES 4425849. 4252370. 3957073. 3684508. 3413156. 3358695. 3225626. 2837773.	.4 YRS. ES YEAR 2004 2002 2001 2000 1999 1998 1997 1996 N.7 YRS. ES YEAR 2004 2003 2002 2001 2000 1999 1998 1997	0.10698 BALANCES 2410674. 2171937. 1803850. 1650886. 1400885. 1182465. 1033863. 782448. 628166. SSD 0.10678 BALANCES 2410350. 2170073. 1800783. 1646912. 1396299. 1177667. 1029216. 778357.	YEAR 1995 1994 1993 1992 1991 1990 1988 1987 E+12 YEAR 1995 1994 1993 1992 1991 1990 1988	38 BALANCES 478028 454436 431958 373287 351192 304062 223281 182352 179890 IV 38 BALANCES 475915 453421 431925 374129 352782 306245 225948 185368	73.56 YEAR B. 1986 1985 1984 1983 1982 1981 0 REI 91.06 YEAR B. 1986 1985 1984 1983 1982 1981 0 0	ALANCES 173193. 166572. 162260. 152243. 150146. 144887. 0. 0. 0. 6 ALANCES 176315. 169521. 164967. 154677. 152282. 146712. 0. 0.
L1 SIMUL YEAR 2013 2012 2011 2010 2009 2008 2007 2006 2005 DISP L2 SIMUL YEAR 2013 2012 2011 2010 2009 2008 2007	34 ATED BALANCES 4429403. 4250659. 3952059. 3677756. 3405950. 3352160. 3220616. 2834530. 2698620. MEAN 27. ATED BALANCES 4425849. 4252370. 3957073. 3684508. 3413156. 3358695. 3225626.	.4 YRS. ES YEAR 2004 2002 2001 2000 1999 1998 1997 1996 N.7 YRS. ES YEAR 2004 2003 2002 2001 2000 1999 1998	0.10698 BALANCES 2410674. 2171937. 1803850. 1650886. 1400885. 1182465. 1033863. 782448. 628166. SSD 0.10678 BALANCES 2410350. 2170073. 1800783. 1646912. 1396299. 1177667. 1029216.	YEAR 1995 1994 1993 1992 1991 1990 1988 1987 E+12 YEAR 1995 1994 1993 1992 1991 1990 1988	38 BALANCES 478028 454436 431958 373287 351192 304062 223281 182352 179890 IV 38 BALANCES 475915 453421 431925 374129 352782 306245 225948	73.56 YEAR B. 1986 1985 1984 1983 1982 1981 0 REI 91.06 YEAR B. 1986 1985 1984 1983 1982 1981 0 0	ALANCES 173193. 166572. 162260. 152243. 150146. 144887. 0. 0. 0. 14687. 169521. 164967. 154677. 152282. 146712. 0.

DISP			SSD		IA	REI	•
L3	24 ATED BALANC	.3 YRS.	0.9545	R+11	36	98.8	ь
			DATAMORO	WEAD		1153D D	3 T 7 N C C C
YEAR	BALANCES	YEAR	BALANCES	YEAR	BALANCES		ALANCES
2013	4432864.	2004	2404765		47341		179133.
2012	4261219.		2162622		45259		172040.
2011	3966065.	2002	1792004		43257		167149.
2010	3692444.	2001	1637461		37595		156495.
2009	3419290.	2000	1386869		35543		153737.
2008	3362618.	1999	1168906		30938		147820.
2007	3227164.	1998	1021648		22927		0.
2006	2836850.	1997	772339		18863		0.
2005	2696703.	1996	620693	. 1987	18613	34. 0	0.
DISP			SSD		IA	REI	_
L4		.2 YRS.	. 0.8050	E+11	33	100.00	0
	ATED BALANC						
YEAR	BALANCES	YEAR	BALANCES	YEAR	BALANCES		ALANCES
2013	4439739.		2394085		47157		181470.
2012	4267331.	2003	2150256		45313		173984.
2011	3971374.	2002	1778677		43457		168663.
2010	3696944.	2001	1623797	. 1992	37865	2. 1983	157601.
2009	3422545.	2000	1373497	. 1991	35838		154497.
2008	3363767.	1999	1156510	. 1990	31237	6. 1981	148319.
2007	3225362.	1998	1011045	. 1989	23222	5. 0	0.
2006	2831728.	1997	764311	. 1988	19148	5. 0	0.
2005	2688482.	1996	615776	. 1987	18878	1. 0	0.
DISP	MEA	N	· ssd		IV	REI	
DISP L5		N .2 YRS.	ssD 0.7229	E+11	IV 31	REI 100.00	0
L5		.2 YRS.		E+11			0
L5	21	.2 YRS.		E+11 YEAR		100.00 YEAR BA	O ALANCES
L5 SIMUL	21 ATED BALANC	.2 YRS. ES YEAR	0.7229	YEAR	31	100.00 YEAR BA	
L5 SIMUL YEAR	21 ATED BALANC BALANCES	.2 YRS. ES YEAR	0.7229	YEAR . 1995	31 BALANCES	100.00 YEAR BA	ALANCES
L5 SIMUL YEAR 2013	21 ATED BALANC BALANCES 4454545.	.2 YRS. ES YEAR 2004	0.7229 BALANCES 2389009	YEAR . 1995 . 1994	31 BALANCES 46927	100.00 YEAR BA 21. 1986 5. 1985	ALANCES 183059.
L5 SIMUL YEAR 2013 2012	21 ATED BALANC BALANCES 4454545. 4279235.	.2 YRS. ES YEAR 2004 2003	0.7229 BALANCES 2389009 2142806	YEAR . 1995 . 1994 . 1993	31 BALANCES 46927 45388	100.00 YEAR BA 1. 1986 5. 1985 9. 1984	ALANCES 183059. 175061.
L5 SIMUL: YEAR 2013 2012 2011	21 ATED BALANCES BALANCES 4454545. 4279235. 3981488.	.2 YRS. ES YEAR 2004 2003 2002	0.7229 BALANCES 2389009 2142806 1769159	YEAR . 1995 . 1994 . 1993 . 1992	31 BALANCES 46927 45388 43707	100.00 YEAR BA 1. 1986 5. 1985 9. 1984 5. 1983	ALANCES 183059. 175061. 169381.
L5 SIMUL YEAR 2013 2012 2011 2010	21 ATED BALANCE BALANCES 4454545. 4279235. 3981488. 3706100.	.2 YRS. ES YEAR 2004 2003 2002 2001	0.7229 BALANCES 2389009 2142806 1769159 1612530	YEAR . 1995 . 1994 . 1993 . 1992 . 1991	31 BALANCES 46927 45388 43707 38202	100.00 YEAR BA 21. 1986 55. 1985 9. 1984 55. 1983 61. 1982	ALANCES 183059. 175061. 169381. 158079.
L5 SIMUL YEAR 2013 2012 2011 2010 2009	21 ATED BALANCES BALANCES 4454545. 4279235. 3981488. 3706100. 3430648.	.2 YRS. ES YEAR 2004 2003 2002 2001 2000	0.7229 BALANCES 2389009 2142806 1769159 1612530 1360813	YEAR . 1995 . 1994 . 1993 . 1992 . 1991	31 BALANCES 46927 45388 43707 38202 36213	100.00 YEAR BA 21. 1986 55. 1985 9. 1984 55. 1983 61. 1982 61. 1981	ALANCES 183059. 175061. 169381. 158079. 154814.
L5 SIMUL YEAR 2013 2012 2011 2010 2009 2008	21 ATED BALANCES 4454545. 4279235. 3981488. 3706100. 3430648. 3370005.	.2 YRS. ES YEAR 2004 2003 2002 2001 2000 1999	0.7229 BALANCES 2389009 2142806 1769159 1612530 1360813 1143097	YEAR . 1995 . 1994 . 1993 . 1992 . 1991 . 1990 . 1989	31 BALANCES 46927 45388 43707 38202 36213 31615	100.00 YEAR BA 1. 1986 5. 1985 9. 1984 5. 1983 61. 1982 61. 1981 60. 0	ALANCES 183059. 175061. 169381. 158079. 154814. 148523.
L5 SIMUL YEAR 2013 2012 2011 2010 2009 2008 2007	21 ATED BALANCES 4454545. 4279235. 3981488. 3706100. 3430648. 3370005. 3228898.	.2 YRS. ES YEAR 2004 2003 2002 2001 2000 1999 1998	0.7229 BALANCES 2389009 2142806 1769159 1612530 1360813 1143097 998275	YEAR . 1995 . 1994 . 1993 . 1992 . 1991 . 1990 . 1989 . 1988	31 BALANCES 46927 45388 43707 38202 36213 31615 23569	100.00 YEAR BA 1. 1986 5. 1985 9. 1984 5. 1983 1. 1982 1. 1981 00. 0	ALANCES 183059. 175061. 169381. 158079. 154814. 148523.
L5 SIMUL YEAR 2013 2012 2011 2010 2009 2008 2007 2006	21 ATED BALANCES	.2 YRS. ES YEAR 2004 2003 2002 2001 2000 1999 1998 1997 1996	0.7229 BALANCES 2389009 2142806 1769159 1612530 1360813 1143097 998275 754055	YEAR . 1995 . 1994 . 1993 . 1992 . 1991 . 1990 . 1989 . 1988	31 BALANCES 46927 45388 43707 38202 36213 31615 23569 19439	100.00 YEAR BA 1. 1986 5. 1985 9. 1984 5. 1983 1. 1982 1. 1981 00. 0	ALANCES 183059. 175061. 169381. 158079. 154814. 148523. 0.
L5 SIMUL YEAR 2013 2012 2011 2010 2009 2008 2007 2006 2005	21 ATED BALANCES 4454545. 4279235. 3981488. 3706100. 3430648. 3370005. 3228898. 2832228. 2686064.	.2 YRS. ES YEAR 2004 2003 2002 2001 2000 1999 1998 1997 1996	0.7229 BALANCES 2389009 2142806 1769159 1612530 1360813 1143097 998275 754055 609427	YEAR . 1995 . 1994 . 1993 . 1992 . 1991 . 1990 . 1989 . 1988	31 BALANCES 46927 45388 43707 38202 36213 31615 23569 19439	100.00 YEAR BA 1. 1986 15. 1985 19. 1984 15. 1983 11. 1982 11. 1981 10. 0 12. 0 0. 0	ALANCES 183059. 175061. 169381. 158079. 154814. 148523. 0.
L5 SIMUL YEAR 2013 2012 2011 2010 2009 2008 2007 2006 2005	21 ATED BALANCES 4454545. 4279235. 3981488. 3706100. 3430648. 3370005. 3228898. 2832228. 2686064.	.2 YRS. ES YEAR 2004 2003 2002 2001 2000 1999 1998 1997 1996	0.7229 BALANCES 2389009 2142806 1769159 1612530 1360813 1143097 998275 754055 609427	YEAR . 1995 . 1994 . 1993 . 1992 . 1991 . 1990 . 1989 . 1988	31 BALANCES 46927 45388 43707 38202 36213 31615 23569 19439 19101	100.00 YEAR BA 1. 1986 15. 1985 19. 1984 15. 1983 11. 1982 11. 1981 10. 0 12. 0 10. 0 REI	ALANCES 183059. 175061. 169381. 158079. 154814. 148523. 0.
L5 SIMUL YEAR 2013 2012 2011 2010 2009 2008 2007 2006 2005	21 ATED BALANCES 4454545. 4279235. 3981488. 3706100. 3430648. 3370005. 3228898. 2832228. 2686064. MEAI 38 ATED BALANC	.2 YRS. ES YEAR 2004 2003 2002 2001 2000 1999 1998 1997 1996	0.7229 BALANCES 2389009 2142806 1769159 1612530 1360813 1143097 998275 754055 609427	YEAR . 1995 . 1994 . 1993 . 1992 . 1991 . 1990 . 1989 . 1988	31 BALANCES 46927 45388 43707 38202 36213 31615 23569 19439 19101	100.00 YEAR BA 11. 1986 15. 1985 19. 1984 15. 1983 11. 1982 11. 1981 10. 0 12. 0 10. 0 REI 62.04	ALANCES 183059. 175061. 169381. 158079. 154814. 148523. 0.
L5 SIMUL YEAR 2013 2012 2011 2010 2009 2008 2007 2006 2005 DISP R1 SIMUL	21 ATED BALANCES 4454545. 4279235. 3981488. 3706100. 3430648. 3370005. 3228898. 2832228. 2686064. MEAI	.2 YRS. ES YEAR 2004 2003 2002 2001 2000 1999 1998 1997 1996 N .1 YRS. ES YEAR	0.7229 BALANCES 2389009 2142806 1769159 1612530 1360813 1143097 998275 754055 609427 SSD 0.8986	YEAR . 1995 . 1994 . 1993 . 1991 . 1990 . 1989 . 1988 . 1987 E+11	31 BALANCES 46927 45388 43707 38202 36213 31615 23569 19439 19101 IV 35	100.00 YEAR BA 1. 1986 15. 1985 19. 1984 15. 1983 11. 1982 11. 1981 10. 0 12. 0 10. 0 REI 62.04 YEAR BA	ALANCES 183059. 175061. 169381. 158079. 154814. 148523. 0. 0.
L5 SIMUL YEAR 2013 2012 2011 2010 2009 2008 2007 2006 2005 DISP R1 SIMUL YEAR 2013	21 ATED BALANCES 4454545. 4279235. 3981488. 3706100. 3430648. 3370005. 3228898. 2832228. 2686064. MEAI 38 ATED BALANCES	.2 YRS. ES YEAR 2004 2003 2002 2001 2000 1999 1998 1997 1996 N .1 YRS. ES YEAR 2004	0.72299 BALANCES 2389009 2142806 1769159 1612530 1360813 1143097 998275 754055 609427 SSD 0.89860	YEAR . 1995 . 1994 . 1992 . 1991 . 1990 . 1988 . 1987 E+11 YEAR . 1995	31 BALANCES 46927 45388 43707 38202 36213 31615 23569 19439 19101 IV 35 BALANCES	100.00 YEAR BA 1. 1986 15. 1985 19. 1984 15. 1983 11. 1982 11. 1981 10. 0 12. 0 10. 0 REI 62.04 YEAR BA 13. 1986	ALANCES 183059. 175061. 169381. 158079. 154814. 148523. 0. 0.
L5 SIMUL YEAR 2013 2012 2011 2010 2009 2008 2007 2006 2005 DISP R1 SIMUL YEAR 2013 2012	21 ATED BALANCES 4454545. 4279235. 3981488. 3706100. 3430648. 3370005. 3228898. 2832228. 2686064. MEAI 38 ATED BALANCES 4443859. 4256360.	.2 YRS. ES YEAR 2004 2003 2002 2001 2000 1999 1998 1997 1996 N .1 YRS. ES YEAR 2004 2003	0.72299 BALANCES 2389009 2142806 1769159 1612530 1360813 1143097 998275 754055 609427 SSD 0.89869 BALANCES 2401122	YEAR . 1995 . 1994 . 1992 . 1991 . 1990 . 1988 . 1987 E+11 YEAR . 1995 . 1994	31 BALANCES 46927 45388 43707 38202 36213 31615 23569 19439 19101 IV 35 BALANCES 48015 45602	100.00 YEAR BA 1. 1986 15. 1985 19. 1984 15. 1983 11. 1982 11. 1981 10. 0 12. 0 10. 0 REI 62.04 YEAR BA 13. 1986 11. 1985	ALANCES 183059. 175061. 169381. 158079. 154814. 148523. 0. 0. 0. 14 ALANCES 171015. 164067.
L5 SIMUL YEAR 2013 2012 2011 2010 2009 2008 2007 2006 2005 DISP R1 SIMUL YEAR 2013 2012 2011	21 ATED BALANCES 4454545. 4279235. 3981488. 3706100. 3430648. 3370005. 3228898. 2832228. 2686064. MEAI 38 ATED BALANCES 4443859.	.2 YRS. ES YEAR 2004 2003 2002 2001 2000 1999 1998 1997 1996 N .1 YRS. ES YEAR 2004	0.72299 BALANCES 2389009 2142806 1769159 1612530 1360813 1143097 998275 754055 609427 SSD 0.89869 BALANCES 2401122 2164721 1798798	YEAR . 1995 . 1994 . 1990 . 1989 . 1988 . 1987 E+11 YEAR . 1995 . 1994 . 1993	31 BALANCES 46927 45388 43707 38202 36213 31615 23569 19439 19101 IV 35 BALANCES 48015 45602 43313	100.00 YEAR BA 1. 1986 15. 1985 19. 1984 15. 1983 11. 1982 11. 1981 10. 0 12. 0 10. 0 REI 62.04 YEAR BA 13. 1986 11. 1985 12. 1984	ALANCES 183059. 175061. 169381. 158079. 154814. 148523. 0. 0. 0.
L5 SIMUL YEAR 2013 2012 2011 2010 2009 2008 2007 2006 2005 DISP R1 SIMUL YEAR 2013 2012 2011 2010	21 ATED BALANCES 4454545. 4279235. 3981488. 3706100. 3430648. 3370005. 3228898. 2832228. 2686064. MEAI 38 ATED BALANCES 4443859. 4256360. 3950822.	.2 YRS. ES YEAR 2004 2003 2002 2001 2000 1999 1998 1997 1996 N .1 YRS. ES YEAR 2004 2003 2002 2001	0.72299 BALANCES 2389009 2142806 1769159 1612530 1360813 1143097 998275 754055 609427 SSD 0.89869 BALANCES 2401122 2164721 1798798 1647817	YEAR . 1995 . 1994 . 1990 . 1989 . 1988 . 1987 E+11 YEAR . 1995 . 1994 . 1993 . 1992	31 BALANCES 46927 45388 43707 38202 36213 31615 23569 19439 19101 IV 35 BALANCES 48015 45602 43313 37407	YEAR BA (1. 1986) (5. 1985) (9. 1984) (5. 1983) (1. 1982) (1. 1981) (0. 0) (2. 0) (0. 0) REI (62.04) YEAR BA (3. 1986) (1. 1985) (2. 1984) (1. 1983)	ALANCES 183059. 175061. 169381. 158079. 154814. 148523. 0. 0. 0. 4 ALANCES 171015. 164067. 159561. 149468.
L5 SIMUL YEAR 2013 2012 2011 2010 2009 2008 2007 2006 2005 DISP R1 SIMUL YEAR 2013 2012 2011 2010 2009	21 ATED BALANCES 4454545. 4279235. 3981488. 3706100. 3430648. 3370005. 3228898. 2832228. 2686064. MEAI 38 ATED BALANCES 4443859. 4256360. 3950822. 3671020. 3395081.	.2 YRS. ES YEAR 2004 2003 2002 2001 2000 1999 1998 1997 1996 N .1 YRS. ES YEAR 2004 2003 2002 2001 2000	0.72299 BALANCES 2389009 2142806 1769159 1612530 1360813 1143097 998275 754055 609427 SSD 0.89869 BALANCES 2401122 2164721 1798798 1647817 1399744	YEAR . 1995 . 1994 . 1992 . 1991 . 1988 . 1987 E+11 YEAR . 1995 . 1994 . 1993 . 1992 . 1991	31 BALANCES 46927 45388 43707 38202 36213 31615 23569 19439 19101 IV 35 BALANCES 48015 45602 43313 37407 35159	YEAR BA 100.00 YEAR BA 11. 1986 15. 1985 19. 1984 15. 1983 11. 1982 10. 0 10. 0 REI 62.04 YEAR BA 13. 1986 11. 1985 12. 1984 14. 1983 14. 1983	ALANCES 183059. 175061. 169381. 158079. 154814. 148523. 0. 0. 0. 4 ALANCES 171015. 164067. 159561. 149468. 147411.
L5 SIMUL YEAR 2013 2012 2011 2010 2009 2008 2007 2006 2005 DISP R1 SIMUL YEAR 2013 2012 2011 2010 2009 2008	21 ATED BALANCES 4454545. 4279235. 3981488. 3706100. 3430648. 3370005. 3228898. 2832228. 2686064. MEAI 38 ATED BALANCES 4443859. 4256360. 395082. 3671020. 3395081. 3338937.	.2 YRS. ES YEAR 2004 2003 2002 2001 2000 1999 1998 1997 1996 N .1 YRS. ES YEAR 2004 2003 2002 2001 2000 1999	0.72299 BALANCES 2389009 2142806 1769159 1612530 1360813 1143097 998275 754055 609427 SSD 0.89869 BALANCES 2401122 2164721 1798798 1647817 1399744 1182857	YEAR . 1995 . 1994 . 1992 . 1991 . 1988 . 1987 E+11 YEAR . 1995 . 1994 . 1993 . 1992 . 1991 . 1990	31 BALANCES 46927 45388 43707 38202 36213 31615 23569 19439 19101 IV 35 BALANCES 48015 45602 43313 37407 35159 30409	YEAR BA 1. 1986 15. 1985 19. 1984 15. 1983 11. 1982 12. 0 10	ALANCES 183059. 175061. 169381. 158079. 154814. 148523. 0. 0. 0. 4 ALANCES 171015. 164067. 159561. 149468. 147411. 142309.
L5 SIMUL YEAR 2013 2012 2011 2010 2009 2008 2007 2006 2005 DISP R1 SIMUL YEAR 2013 2012 2011 2010 2009 2008 2007	21 ATED BALANCES 4454545. 4279235. 3981488. 3706100. 3430648. 3370005. 3228898. 2832228. 2686064. MEAI 38 ATED BALANCES 4443859. 4256360. 3950822. 3671020. 3395081. 3338937. 3207044.	.2 YRS. ES YEAR 2004 2003 2002 2001 2000 1999 1998 1997 1996 N .1 YRS. ES YEAR 2004 2003 2002 2001 2000 1999 1998	0.72299 BALANCES 2389009 2142806 1769159 1612530 1360813 1143097 998275 754055 609427 SSD 0.89869 BALANCES 2401122 2164721 1798798 1647817 1399744 1182857 1035499	YEAR . 1995 . 1994 . 1991 . 1990 . 1988 . 1987 E+11 YEAR . 1995 . 1994 . 1993 . 1992 . 1991 . 1990 . 1989	31 BALANCES 46927 45388 43707 38202 36213 31615 23569 19439 19101 IV 35 BALANCES 48015 45602 43313 37407 35159 30409 22281	YEAR BA 1. 1986 15. 1985 19. 1984 15. 1983 11. 1982 12. 0 0 0 0 REI 62.04 YEAR BA 13. 1986 11. 1985 12. 1984 11. 1983 11. 1982 19. 1981	ALANCES 183059. 175061. 169381. 158079. 154814. 148523. 0. 0. 0. 4 ALANCES 171015. 164067. 159561. 149468. 147411. 142309. 0.
L5 SIMUL YEAR 2013 2012 2011 2010 2009 2008 2007 2006 2005 DISP R1 SIMUL YEAR 2013 2012 2011 2010 2009 2008	21 ATED BALANCES 4454545. 4279235. 3981488. 3706100. 3430648. 3370005. 3228898. 2832228. 2686064. MEAI 38 ATED BALANCES 4443859. 4256360. 395082. 3671020. 3395081. 3338937.	.2 YRS. ES YEAR 2004 2003 2002 2001 2000 1999 1998 1997 1996 N .1 YRS. ES YEAR 2004 2003 2002 2001 2000 1999	0.72299 BALANCES 2389009 2142806 1769159 1612530 1360813 1143097 998275 754055 609427 SSD 0.89869 BALANCES 2401122 2164721 1798798 1647817 1399744 1182857	YEAR . 1995 . 1994 . 1991 . 1990 . 1988 . 1987 E+11 YEAR . 1995 . 1994 . 1993 . 1992 . 1991 . 1990 . 1988	31 BALANCES 46927 45388 43707 38202 36213 31615 23569 19439 19101 IV 35 BALANCES 48015 45602 43313 37407 35159 30409	YEAR BA 1. 1986 15. 1985 19. 1984 15. 1983 11. 1982 12. 0 10. 0 10. 0 11. 1981 12. 0 13. 1986 14. 1985 15. 1984 15. 1985 16. 1985 16. 1985 17. 1983 17. 1983 17. 1983 17. 1983 17. 1983 17. 1983 17. 1983 17. 1983 17. 1983	ALANCES 183059. 175061. 169381. 158079. 154814. 148523. 0. 0. 0. 4 ALANCES 171015. 164067. 159561. 149468. 147411. 142309.

DISP	MEAI	N	. SSD		IV	REI	
R2		.7 YRS.	0.9941	E+11	37	96.32	
	ATED BALANC					, 22101	
YEAR	BALANCES	YEAR	BALANCES	YEAR	BALANCES Y	EAR BAL	ANCES
2013	4433397.	2004	2405864	. 1995	481530.	1986	173990.
2012	4251496.	2003	2168433	. 1994	457865.	1985	167003.
2011	3950209.	2002	1801666	. 1993	435262.	1984	162386.
2010	3673676.	2001	1649988	. 1992	376392.	1983	152128.
2009	3400159.	2000	1401246	. 1991	354036.	1982	149854.
2008	3345367.	1999	1183916	. 1990	306599.	1981	144487.
2007	3213649.	1998	1036240	. 1989	225427.	0	0.
2006	2827884.	1997	785499		184032.	0	0.
2005	2692697.	1996	631575	. 1987	181108.	0 -	0.
DISP	MEAI	N	SSD		IV	REI	
R3	24	.1 YRS.	0.8750	E+11	35	100.00	
SIMUL	ATED BALANCI	ES			•		
YEAR	BALANCES	YEAR	BALANCES	YEAR	BALANCES Y	EAR BAL	ANCES
.2013	4426370.	2004	2394843	. 1995	479922.	1986	177422.
2012	4248580.	2003	2156842	. 1994	457668.	1985	170331.
2011	3949150.	2002	1790274	. 1993	436125.	1984	165521.
2010	3672881.	2001	1639369	. 1992	378060.		155004.
2009	3398511.	2000	1391728		356293.		152424.
2008	3341952.	1999	1175816		309261.		146713.
2007	3207841.	1998	1029666		228422.		0.
2006	2819873.	1997	780552		187306.		0.
2005	2682934.	1996	628331	. 1987	184532.	0	0.
DISP			SSD		IV	REI	
DISP R4		N .2 YRS.	SSD 0.69741	E+11	IV 31	REI 100.00	,
R4	22. ATED BALANCI	.2 YRS. ES			31	100.00	
R4 SIMUL YEAR	22 ATED BALANCI BALANCES	.2 YRS. ES YEAR	0.69741	YEAR	31 BALANCES Y	100.00 EAR BAL	ANCES
R4 SIMUL YEAR 2013	22 ATED BALANCI BALANCES 4445624.	.2 YRS. ES YEAR 2004	0.69741 BALANCES 2386492	YEAR . 1995	31 BALANCES Y 477389.	100.00 EAR BAL 1986	180596.
R4 SIMUL YEAR 2013 2012	22 ATED BALANCE BALANCES 4445624. 4271914.	.2 YRS. ES YEAR 2004 2003	0.69741 BALANCES 2386492 2144351	YEAR . 1995 . 1994	31 BALANCES Y 477389. 456907.	100.00 EAR BAL 1986 1985	180596. 173147.
R4 SIMUL YEAR 2013 2012 2011	22 ATED BALANCE BALANCES 4445624. 4271914. 3973804.	.2 YRS. ES YEAR 2004 2003 2002	0.69741 BALANCES 2386492 2144351 1775102	YEAR . 1995 . 1994 . 1993	31 BALANCES Y 477389. 456907. 436847.	100.00 EAR BALA 1986 1985 1984	180596. 173147. 167943.
R4 SIMUL YEAR 2013 2012 2011 2010	22 ATED BALANCE BALANCES 4445624. 4271914. 3973804. 3696248.	.2 YRS. ES YEAR 2004 2003 2002 2001	0.69741 BALANCES 2386492 2144351 1775102 1623164	YEAR . 1995 . 1994 . 1993 . 1992	31 BALANCES Y 477389. 456907. 436847. 379960.	100.00 EAR BALA 1986 1985 1984 1983	180596. 173147. 167943. 157029.
R4 SIMUL YEAR 2013 2012 2011 2010 2009	22 ATED BALANCE BALANCES 4445624. 4271914. 3973804. 3696248. 3418396.	.2 YRS. ES YEAR 2004 2003 2002 2001 2000	0.69741 BALANCES 2386492 2144351 1775102 1623164 1376169	YEAR . 1995 . 1994 . 1993 . 1992 . 1991	31 BALANCES Y 477389. 456907. 436847. 379960. 359049.	100.00 EAR BALA 1986 1985 1984 1983 1982	180596. 173147. 167943. 157029. 154068.
R4 SIMUL YEAR 2013 2012 2011 2010 2009 2008	22 ATED BALANCE BALANCES 4445624. 4271914. 3973804. 3696248. 3418396. 3356761.	.2 YRS. ES YEAR 2004 2003 2002 2001 2000 1999	0.69741 BALANCES 2386492 2144351 1775102 1623164 1376169 1162335	YEAR 1995 1994 1993 1992 1991	31 BALANCES Y 477389. 456907. 436847. 379960. 359049. 312561.	100.00 EAR BALA 1986 1985 1984 1983 1982 1981	180596. 173147. 167943. 157029. 154068. 148009.
R4 SIMUL YEAR 2013 2012 2011 2010 2009 2008 2007	22 ATED BALANCE BALANCES 4445624. 4271914. 3973804. 3696248. 3418396. 3356761. 3216687.	.2 YRS. ES YEAR 2004 2003 2002 2001 2000 1999 1998	0.69741 BALANCES 2386492 2144351 1775102 1623164 1376169 1162335 1019111	YEAR . 1995 . 1994 . 1993 . 1992 . 1991 . 1990 . 1989	31 BALANCES Y 477389. 456907. 436847. 379960. 359049. 312561. 231989.	100.00 EAR BALA 1986 1985 1984 1983 1982 1981 0	180596. 173147. 167943. 157029. 154068. 148009.
R4 SIMUL YEAR 2013 2012 2011 2010 2009 2008 2007 2006	22 ATED BALANCE BALANCES 4445624. 4271914. 3973804. 3696248. 3418396. 3356761. 3216687. 2822589.	.2 YRS. ES YEAR 2004 2003 2002 2001 2000 1999 1998 1997	0.69741 BALANCES 2386492 2144351 1775102 1623164 1376169 1162335 1019111 773099	YEAR . 1995 . 1994 . 1993 . 1992 . 1991 . 1990 . 1988	31 BALANCES Y 477389. 456907. 436847. 379960. 359049. 312561. 231989. 190910.	100.00 EAR BALM 1986 1985 1984 1983 1982 1981 0 0	180596. 173147. 167943. 157029. 154068. 148009. 0.
R4 SIMUL YEAR 2013 2012 2011 2010 2009 2008 2007	22 ATED BALANCE BALANCES 4445624. 4271914. 3973804. 3696248. 3418396. 3356761. 3216687.	.2 YRS. ES YEAR 2004 2003 2002 2001 2000 1999 1998	0.69741 BALANCES 2386492 2144351 1775102 1623164 1376169 1162335 1019111	YEAR . 1995 . 1994 . 1993 . 1992 . 1991 . 1990 . 1988	31 BALANCES Y 477389. 456907. 436847. 379960. 359049. 312561. 231989.	100.00 EAR BALA 1986 1985 1984 1983 1982 1981 0	180596. 173147. 167943. 157029. 154068. 148009.
R4 SIMUL YEAR 2013 2012 2011 2010 2009 2008 2007 2006	22 ATED BALANCE BALANCES	.2 YRS. ES YEAR 2004 2003 2002 2001 2000 1999 1998 1997 1996	0.69741 BALANCES 2386492 2144351 1775102 1623164 1376169 1162335 1019111 773099	YEAR . 1995 . 1994 . 1993 . 1992 . 1991 . 1990 . 1988	31 BALANCES Y 477389. 456907. 436847. 379960. 359049. 312561. 231989. 190910.	100.00 EAR BALM 1986 1985 1984 1983 1982 1981 0 0	180596. 173147. 167943. 157029. 154068. 148009. 0.
R4 SIMUL YEAR 2013 2012 2011 2010 2009 2008 2007 2006 2005	22 ATED BALANCE BALANCES	.2 YRS. ES YEAR 2004 2003 2002 2001 2000 1999 1998 1997 1996	0.69741 BALANCES 2386492 2144351 1775102 1623164 1376169 1162335 1019111 773099 623608	YEAR 1995 1994 1993 1992 1991 1990 1989 1988 1987	31 BALANCES Y 477389. 456907. 436847. 379960. 359049. 312561. 231989. 190910. 187987.	100.00 EAR BALM 1986 1985 1984 1983 1982 1981 0 0	180596. 173147. 167943. 157029. 154068. 148009. 0.
R4 SIMUL YEAR 2013 2012 2011 2010 2009 2008 2007 2006 2005 DISP R5	22 ATED BALANCE BALANCES	.2 YRS. ES YEAR 2004 2003 2002 2001 2000 1999 1998 1997 1996	0.69741 BALANCES 2386492 2144351 1775102 1623164 1376169 1162335 1019111 773099 623608	YEAR 1995 1994 1993 1992 1991 1990 1989 1988 1987	31 BALANCES Y 477389. 456907. 436847. 379960. 359049. 312561. 231989. 190910. 187987.	100.00 EAR BALM 1986 1985 1984 1983 1982 1981 0 0 0	180596. 173147. 167943. 157029. 154068. 148009. 0.
R4 SIMUL YEAR 2013 2012 2011 2010 2009 2008 2007 2006 2005 DISP R5	22 ATED BALANCE BALANCES 4445624. 4271914. 3973804. 3696248. 3418396. 3356761. 3216687. 2822589. 2679784. MEAN	.2 YRS. ES YEAR 2004 2003 2002 2001 2000 1999 1998 1997 1996 N .2 YRS. ES	0.69741 BALANCES 2386492 2144351 1775102 1623164 1376169 1162335 1019111 773099 623608 SSD 0.68599	YEAR . 1995 . 1994 . 1993 . 1991 . 1990 . 1988 . 1987 E+11 YEAR	31 BALANCES Y 477389. 456907. 436847. 379960. 359049. 312561. 231989. 190910. 187987. IV 31 BALANCES Y	100.00 EAR BALA 1986 1985 1984 1983 1982 1981 0 0 REI 100.00	180596. 173147. 167943. 157029. 154068. 148009. 0. 0.
R4 SIMUL YEAR 2013 2012 2011 2010 2009 2008 2007 2006 2005 DISP R5 SIMUL YEAR 2013	22 ATED BALANCE BALANCES 4445624. 4271914. 3973804. 3696248. 3418396. 3356761. 3216687. 2822589. 2679784. MEAN 21 ATED BALANCES 4468438.	.2 YRS. ES YEAR 2004 2003 2002 2001 2000 1999 1998 1997 1996 N .2 YRS. ES YEAR 2004	0.69741 BALANCES 2386492 2144351 1775102 1623164 1376169 1162335 1019111 773099 623608 SSD 0.68599 BALANCES 2388072	YEAR . 1995 . 1994 . 1993 . 1991 . 1990 . 1988 . 1987 E+11 YEAR . 1995	31 BALANCES Y 477389. 456907. 436847. 379960. 359049. 312561. 231989. 190910. 187987. IV 31 BALANCES Y 474621.	100.00 EAR BALA 1986 1985 1984 1983 1982 1981 0 0 REI 100.00 REI 100.00	180596. 173147. 167943. 157029. 154068. 148009. 0. 0.
R4 SIMUL YEAR 2013 2012 2011 2010 2009 2008 2007 2006 2005 DISP R5 SIMUL YEAR 2013 2012	22 ATED BALANCE BALANCES 4445624. 4271914. 3973804. 3696248. 3418396. 3356761. 3216687. 2822589. 2679784. MEAN 21 ATED BALANCES 4468438. 4293768.	.2 YRS. ES YEAR 2004 2003 2002 2001 2000 1999 1998 1997 1996 N .2 YRS. ES YEAR 2004 2003	0.69741 BALANCES 2386492 2144351 1775102 1623164 1376169 1162335 1019111 773099 623608 SSD 0.68599 BALANCES 2388072 2140446	YEAR . 1995 . 1994 . 1992 . 1991 . 1990 . 1988 . 1987 E+11 YEAR . 1995 . 1994	31 BALANCES Y 477389. 456907. 436847. 379960. 359049. 312561. 231989. 190910. 187987. IV 31 BALANCES Y 474621. 457807.	100.00 EAR BALA 1986 1985 1984 1983 1982 1981 0 0 0 REI 100.00 EAR BALA 1986 1985	180596. 173147. 167943. 157029. 154068. 148009. 0. 0.
R4 SIMUL YEAR 2013 2012 2011 2010 2009 2008 2007 2006 2005 DISP R5 SIMUL YEAR 2013 2012 2011	22 ATED BALANCES 4445624. 4271914. 3973804. 3696248. 3418396. 3356761. 3216687. 2822589. 2679784. MEAN 21. ATED BALANCES 4468438. 4293768. 3995559.	.2 YRS. YEAR 2004 2003 2002 2001 2000 1999 1998 1997 1996 N. .2 YRS. ES YEAR 2004 2003 2002	0.69741 BALANCES 2386492 2144351 1775102 1623164 1376169 1162335 1019111 773099 623608 SSD 0.68599 BALANCES 2388072 2140446 1765457	YEAR . 1995 . 1994 . 1992 . 1991 . 1990 . 1988 . 1987 E+11 YEAR . 1995 . 1994 . 1993	31 BALANCES Y 477389. 456907. 436847. 379960. 359049. 312561. 231989. 190910. 187987. IV 31 BALANCES Y 474621. 457807. 440016.	100.00 EAR BALA 1986 1985 1984 1983 1982 1981 0 0 0 REI 100.00 EAR BALA 1986 1985 1984	180596. 173147. 167943. 157029. 154068. 148009. 0. 0.
R4 SIMUL YEAR 2013 2012 2011 2010 2009 2008 2007 2006 2005 DISP R5 SIMUL YEAR 2013 2012 2011 2010	22 ATED BALANCES 4445624. 4271914. 3973804. 3696248. 3418396. 3356761. 3216687. 2822589. 2679784. MEAN 21. ATED BALANCES 4468438. 4293768. 3995559. 3717939.	.2 YRS. YEAR 2004 2003 2002 2001 2000 1999 1998 1997 1996 N. .2 YRS. ES YEAR 2004 2003 2002 2001	0.69741 BALANCES 2386492 2144351 1775102 1623164 1376169 1162335 1019111 773099 623608 SSD 0.68599 BALANCES 2388072 2140446 1765457 1608046	YEAR . 1995 . 1994 . 1992 . 1991 . 1990 . 1988 . 1987 E+11 YEAR . 1995 . 1994 . 1993 . 1992	31 BALANCES Y 477389. 456907. 436847. 379960. 359049. 312561. 231989. 190910. 187987. IV 31 BALANCES Y 474621. 457807. 440016. 384315.	100.00 EAR BALA 1986 1985 1984 1982 1981 0 0 0 REI 100.00 EAR BALA 1986 1985 1984 1983	180596. 173147. 167943. 157029. 154068. 148009. 0. 0. 0.
R4 SIMUL YEAR 2013 2012 2011 2010 2009 2008 2007 2006 2005 DISP R5 SIMUL YEAR 2013 2012 2011 2010 2009	22 ATED BALANCES 4445624. 4271914. 3973804. 3696248. 3418396. 3356761. 3216687. 2822589. 2679784. MEAN 21. ATED BALANCES 4468438. 4293768. 3995559. 3717939. 3439227.	.2 YRS. YEAR 2004 2003 2002 2001 2000 1999 1998 1997 1996 N. .2 YRS. ES YEAR 2004 2003 2002 2001 2000	0.69741 BALANCES 2386492 2144351 1775102 1623164 1376169 1162335 1019111 773099 623608 SSD 0.68599 BALANCES 2388072 2140446 1765457 1608046 1357422	YEAR . 1995 . 1994 . 1992 . 1991 . 1988 . 1987 E+11 YEAR . 1995 . 1994 . 1993 . 1992 . 1991	31 BALANCES Y 477389. 456907. 436847. 379960. 359049. 312561. 231989. 190910. 187987. IV 31 BALANCES Y 474621. 457807. 440016. 384315. 363853.	100.00 EAR BALA 1986 1985 1984 1982 1981 0 0 0 REI 100.00 EAR BALA 1986 1985 1984 1983 1982	180596. 173147. 167943. 157029. 154068. 148009. 0. 0. 0.
R4 SIMUL YEAR 2013 2012 2011 2010 2009 2008 2007 2006 2005 DISP R5 SIMUL YEAR 2013 2012 2011 2010 2009 2008	22 ATED BALANCES 4445624. 4271914. 3973804. 3696248. 3418396. 3356761. 3216687. 2822589. 2679784. MEAN 21. ATED BALANCES 4468438. 4293768. 3995559. 3717939. 3439227. 3375521.	.2 YRS. YEAR 2004 2003 2002 2001 2000 1999 1998 1997 1996 N. 2 YRS. ES YEAR 2004 2003 2002 2001 2000 1999	0.69741 BALANCES 2386492 2144351 1775102 1623164 1376169 1162335 1019111 773099 623608 SSD 0.68599 BALANCES 2388072 2140446 1765457 1608046 1357422 1142950	YEAR . 1995 . 1994 . 1992 . 1991 . 1998 . 1988 . 1987 E+11 YEAR . 1995 . 1994 . 1993 . 1992 . 1991 . 1990	31 BALANCES Y 477389. 456907. 436847. 379960. 359049. 312561. 231989. 190910. 187987. IV 31 BALANCES Y 474621. 457807. 440016. 384315. 363853. 317337.	100.00 EAR BALA 1986 1985 1984 1982 1981 0 0 REI 100.00 REI 1986 1985 1984 1983 1982 1981	180596. 173147. 167943. 157029. 154068. 148009. 0. 0. 0.
R4 SIMUL YEAR 2013 2012 2011 2010 2009 2008 2007 2006 2005 DISP R5 SIMUL YEAR 2013 2012 2011 2010 2009 2008 2007	22 ATED BALANCES 4445624. 4271914. 3973804. 3696248. 3418396. 3356761. 3216687. 2822589. 2679784. MEAN 21. ATED BALANCES 4468438. 4293768. 3995559. 3717939. 3439227. 3375521. 3232185.	.2 YRS. YEAR 2004 2003 2002 2001 2000 1999 1998 1997 1996 N. 2 YRS. ES YEAR 2004 2003 2002 2001 2000 1999 1998	0.69741 BALANCES 2386492 2144351 1775102 1623164 1376169 1162335 1019111 773099 623608 SSD 0.68599 BALANCES 2388072 2140446 1765457 1608046 1357422 1142950 1001990	YEAR . 1995 . 1994 . 1990 . 1989 . 1987 E+11 YEAR . 1995 . 1994 . 1993 . 1992 . 1991 . 1990 . 1989	31 BALANCES Y 477389. 456907. 436847. 379960. 359049. 312561. 231989. 190910. 187987. IV 31 BALANCES Y 474621. 457807. 440016. 384315. 363853. 317337. 236435.	100.00 EAR BALA 1986 1985 1984 1982 1981 0 0 REI 100.00 REI 1986 1985 1984 1983 1982 1981 0	180596. 173147. 167943. 157029. 154068. 148009. 0. 0. 0. 0. 175149. 169424. 158093. 154813. 148516. 0.
R4 SIMUL YEAR 2013 2012 2011 2010 2009 2008 2007 2006 2005 DISP R5 SIMUL YEAR 2013 2012 2011 2010 2009 2008	22 ATED BALANCES 4445624. 4271914. 3973804. 3696248. 3418396. 3356761. 3216687. 2822589. 2679784. MEAN 21. ATED BALANCES 4468438. 4293768. 3995559. 3717939. 3439227. 3375521.	.2 YRS. YEAR 2004 2003 2002 2001 2000 1999 1998 1997 1996 N. 2 YRS. ES YEAR 2004 2003 2002 2001 2000 1999	0.69741 BALANCES 2386492 2144351 1775102 1623164 1376169 1162335 1019111 773099 623608 SSD 0.68599 BALANCES 2388072 2140446 1765457 1608046 1357422 1142950	YEAR . 1995 . 1994 . 1990 . 1989 . 1987 E+11 YEAR . 1995 . 1994 . 1993 . 1992 . 1991 . 1990 . 1988	31 BALANCES Y 477389. 456907. 436847. 379960. 359049. 312561. 231989. 190910. 187987. IV 31 BALANCES Y 474621. 457807. 440016. 384315. 363853. 317337.	100.00 EAR BALA 1986 1985 1984 1982 1981 0 0 REI 100.00 REI 1986 1985 1984 1983 1982 1981 0 0 0	180596. 173147. 167943. 157029. 154068. 148009. 0. 0. 0. 15404. 15149. 169424. 158093. 154813. 148516.

DISP O1		N .3 YRS.	SSD 0.8340	E+11	IV 34	REI 39.7	3
	ATED BALANC						-
YEAR	BALANCES	YEAR	BALANCES	YEAR	BALANCES	YEAR B	ALANCES
2013	4450223.	2004	2397511		479480		169922.
2012	4259606.	2003	2161664		455216		162950.
2011	3951593.	2002	1796248		432274		158450.
2010	3669784.	2001	1645734		373196		148386.
2009	3392251.	2000	1398158		350720		146381.
2008	3335081.	1999	1181670		303254		141361.
2007	3202843.	1998	1034662		221.942		0.
2006	2817330.	1997	784216		180275		o.
2005	2682926.	1996	630074		177129		0.
						•	٠.
DISP	MEA	N	SSD		IV	REI	
02		.6 YRS.	0.8341	E+11	34	39.6	2
	ATED BALANC						_
YEAR	BALANCES	YEAR	BALANCES	YEAR	BALANCES	YEAR B	ALANCES
2013	4451636.	2004	2398024		479612		169970.
2012	4260893.	2003	2162106		455335		162993.
2011	3952762.	2002	1796629		432379		158489.
2010	3670844.	2001	1646061		373289		148420.
2009	3393209.	2000	1398436		350801		146412.
2008	3335942.	1999	1181907		303325	_	141387.
2007	3203606.	1998	1034864		222006		0.
2006	2818003.	1997	784388		180332		0.
2005	2683517.	1996	630223		177181		0.
						-	
DISP	MEAI	N.	SSD		IV	REI	
DISP O3			SSD 0.8291	E+11		REI 37.3	7
03		.1 YRS.	SSD 0.8291	E+11	IV 34	REI 37.3	7
03	94 ATED BALANCI	.1 YRS. ES	0.8291		34	37.3	7 ALANCES
O3 SIMUL	94	.1 YRS.		YEAR	34	37.3° YEAR B	ALANCES
O3 SIMUL YEAR 2013	94 ATED BALANCI BALANCES 4453214.	.1 YRS. ES YEAR 2004	0.82911 BALANCES 2398102	YEAR . 1995	34 BALANCES 479648	37.3° YEAR B 3. 1986	ALANCES 169909.
03 SIMUL YEAR 2013 2012	94 ATED BALANC! BALANCES	.1 YRS. ES YEAR 2004 2003	0.8291	YEAR . 1995 . 1994	34 BALANCES	37.3° YEAR BA 3. 1986 3. 1985	ALANCES
03 SIMUL YEAR 2013 2012 2011	94 ATED BALANCI BALANCES 4453214. 4262110. 3953679.	.1 YRS. ES YEAR 2004 2003 2002	0.8291 BALANCES 2398102 2162178 1796698	YEAR . 1995 . 1994 . 1993	34 BALANCES 479648 455350 432380	37.3° YEAR BA 3. 1986 3. 1985 9. 1984	ALANCES 169909. 162928. 158422.
03 SIMUL YEAR 2013 2012	94 ATED BALANC BALANCES 4453214. 4262110.	.1 YRS. ES YEAR 2004 2003	0.8291 BALANCES 2398102 2162178	YEAR . 1995 . 1994 . 1993 . 1992	34 BALANCES 479648 455350	37.3° YEAR BA 8. 1986 9. 1985 9. 1984 8. 1983	ALANCES 169909. 162928.
O3 SIMUL YEAR 2013 2012 2011 2010	94 ATED BALANCI BALANCES 4453214. 4262110. 3953679. 3671511.	.1 YRS. ES YEAR 2004 2003 2002 2001	0.8291 BALANCES 2398102 2162178 1796698 1646128	YEAR . 1995 . 1994 . 1993 . 1992 . 1991	34 BALANCES 479648 455350 432380 373278	37.3° YEAR BA 8. 1986 9. 1985 9. 1984 8. 1983 9. 1982	ALANCES 169909. 162928. 158422. 148354.
03 SIMUL YEAR 2013 2012 2011 2010 2009	94 ATED BALANCI BALANCES 4453214. 4262110. 3953679. 3671511. 3393671.	1 YRS. ES YEAR 2004 2003 2002 2001 2000	0.8291 BALANCES 2398102 2162178 1796698 1646128 1398508	YEAR 1995 1994 1993 1992 1991	34 BALANCES 479648 455350 432380 373278 350782	37.3° YEAR BA 8. 1986 9. 1985 9. 1984 8. 1983 9. 1982 9. 1981	ALANCES 169909. 162928. 158422. 148354. 146348.
03 SIMUL YEAR 2013 2012 2011 2010 2009 2008	94 ATED BALANCI BALANCES 4453214. 4262110. 3953679. 3671511. 3393671.	1 YRS. ES YEAR 2004 2003 2002 2001 2000 1999	0.8291 BALANCES 2398102 2162178 1796698 1646128 1398508 1181981	YEAR - 1995 - 1994 - 1993 - 1992 - 1991 - 1990 - 1989	34 BALANCES 479648 455350 432380 373278 350782 303300	37.3° YEAR BA 1. 1986 1. 1985 1. 1984 1. 1983 1. 1982 1. 1981	ALANCES 169909. 162928. 158422. 148354. 146348. 141328.
03 SIMUL YEAR 2013 2012 2011 2010 2009 2008 2007	94 ATED BALANCI BALANCES 4453214. 4262110. 3953679. 3671511. 3393671. 3336249. 3203815.	1 YRS. ES YEAR 2004 2003 2002 2001 2000 1999 1998	0.8291 BALANCES 2398102 2162178 1796698 1646128 1398508 1181981 1034939	YEAR - 1995 - 1994 - 1993 - 1992 - 1991 - 1989 - 1988	34 BALANCES 479648 455350 432380 373278 350782 303300 221972	37.3° YEAR BA 1. 1986 1. 1985 1. 1984 1. 1983 1. 1982 1. 1981 1. 0 1. 0	ALANCES 169909. 162928. 158422. 148354. 146348.
O3 SIMUL YEAR 2013 2012 2011 2010 2009 2008 2007 2006	94 ATED BALANCI BALANCES 4453214. 4262110. 3953679. 3671511. 3393671. 3336249. 3203815. 2818145.	1 YRS. YEAR 2004 2003 2002 2001 2000 1999 1998 1997	0.8291 BALANCES 2398102 2162178 1796698 1646128 1398508 1181981 1034939 784458	YEAR - 1995 - 1994 - 1993 - 1992 - 1991 - 1989 - 1988	34 BALANCES 479648 455350 432380 373278 350782 303300 221972 180288	37.3° YEAR BA 1. 1986 1. 1985 1. 1984 1. 1983 1. 1982 1. 1981 1. 0 1. 0	ALANCES 169909. 162928. 158422. 148354. 146348. 141328. 0.
O3 SIMUL YEAR 2013 2012 2011 2010 2009 2008 2007 2006	94 ATED BALANCIS BALANCES 4453214. 4262110. 3953679. 3671511. 3393671. 3336249. 3203815. 2818145. 2683614.	1 YRS. YEAR 2004 2003 2002 2001 2000 1999 1998 1997 1996	0.8291 BALANCES 2398102 2162178 1796698 1646128 1398508 1181981 1034939 784458	YEAR - 1995 - 1994 - 1993 - 1992 - 1991 - 1989 - 1988	34 BALANCES 479648 455350 432380 373278 350782 303300 221972 180288	37.3° YEAR BA 1. 1986 1. 1985 1. 1984 1. 1983 1. 1982 1. 1981 1. 0 1. 0	ALANCES 169909. 162928. 158422. 148354. 146348. 141328. 0.
O3 SIMUL YEAR 2013 2012 2011 2010 2009 2008 2007 2006 2005	94 ATED BALANCIS BALANCES 4453214. 4262110. 3953679. 3671511. 3393671. 3336249. 3203815. 2818145. 2683614. MEAR	1 YRS. YEAR 2004 2003 2002 2001 2000 1999 1998 1997 1996	0.8291 BALANCES 2398102 2162178 1796698 1646128 1398508 1181981 1034939 784458 630280	YEAR 1995 1994 1993 1992 1991 1990 1988 1988	34 BALANCES 479648 455350 432380 373278 350782 303300 221972 180288 177127	37.3° YEAR BA 1. 1986 1. 1985 1. 1984 1. 1983 1. 1982 1. 1981 1. 0 1. 0	ALANCES 169909. 162928. 158422. 148354. 146348. 141328. 0.
O3 SIMUL YEAR 2013 2012 2011 2010 2009 2008 2007 2006 2005 DISP O4	94 ATED BALANCIS BALANCES 4453214. 4262110. 3953679. 3671511. 3393671. 3336249. 3203815. 2818145. 2683614. MEAR	1 YRS. YEAR 2004 2003 2002 2001 2000 1999 1998 1997 1996	0.8291 BALANCES 2398102 2162178 1796698 1646128 1398508 1181981 1034939 784458 630280	YEAR 1995 1994 1993 1992 1991 1990 1988 1988	34 BALANCES 479648 455350 432380 373278 350782 303300 221972 180288 177127	37.3° YEAR BA 1. 1986 1. 1985 1. 1984 1. 1983 1. 1982 1. 1981 1. 0 1. 0 REI	ALANCES 169909. 162928. 158422. 148354. 146348. 141328. 0.
O3 SIMUL YEAR 2013 2012 2011 2010 2009 2008 2007 2006 2005 DISP O4	94 ATED BALANCI BALANCES 4453214. 4262110. 3953679. 3671511. 3393671. 3336249. 3203815. 2818145. 2683614. MEAN	1 YRS. YEAR 2004 2003 2002 2001 2000 1999 1998 1997 1996	0.8291 BALANCES 2398102 2162178 1796698 1646128 1398508 1181981 1034939 784458 630280	YEAR 1995 1994 1993 1992 1991 1990 1988 1988	34 BALANCES	37.3° YEAR BA 8. 1986 9. 1985 9. 1984 8. 1983 9. 1981 9. 0 0. 0 REI 36.42	ALANCES 169909. 162928. 158422. 148354. 146348. 141328. 0.
03 SIMUL YEAR 2013 2012 2011 2010 2009 2008 2007 2006 2005 DISP 04 SIMUL	94 ATED BALANCI BALANCES 4453214. 4262110. 3953679. 3671511. 3393671. 3336249. 3203815. 2818145. 2683614. MEAI 127 ATED BALANCI	1 YRS. ES YEAR 2004 2003 2002 2001 2000 1999 1998 1997 1996	0.8291 BALANCES 2398102 2162178 1796698 1646128 1398508 1181981 1034939 784458 630280 SSD 0.8268	YEAR . 1995 . 1994 . 1993 . 1992 . 1991 . 1989 . 1988 . 1987 E+11 YEAR	34 BALANCES	37.3° YEAR BA 8. 1986 9. 1985 9. 1984 9. 1983 9. 1981 9. 0 0. 0 REI 36.42	ALANCES 169909. 162928. 158422. 148354. 146348. 141328. 0.
O3 SIMUL YEAR 2013 2012 2011 2010 2009 2008 2007 2006 2005 DISP O4 SIMUL YEAR	94 ATED BALANCI BALANCES 4453214. 4262110. 3953679. 3671511. 3393671. 3336249. 3203815. 2818145. 2683614. MEAI 127 ATED BALANCI BALANCES	1 YRS. YEAR 2004 2003 2002 2001 2000 1999 1998 1997 1996 N. 1 YRS. ES	0.8291 BALANCES 2398102 2162178 1796698 1646128 1398508 1181981 1034939 784458 630280 SSD 0.82681	YEAR . 1994 . 1993 . 1992 . 1991 . 1989 . 1988 . 1987 E+11 YEAR . 1995	34 BALANCES 479648 455350 432380 373278 350782 303300 221972 180288 177127 IV 34 BALANCES	37.3° YEAR BA 8. 1986 9. 1985 9. 1984 9. 1982 9. 1981 9. 0 REI 36.42 YEAR BA 6. 1986	ALANCES 169909. 162928. 158422. 148354. 146348. 141328. 0. 0.
O3 SIMUL YEAR 2013 2012 2011 2010 2009 2008 2007 2006 2005 DISP O4 SIMUL YEAR 2013	94 ATED BALANCI BALANCES 4453214. 4262110. 3953679. 3671511. 3393671. 3336249. 3203815. 2818145. 2683614. MEAI 127 ATED BALANCI BALANCES 4453278.	1 YRS. YEAR 2004 2003 2002 2001 2000 1999 1998 1997 1996 N. 1 YRS. ES YEAR 2004	0.8291 BALANCES 2398102 2162178 1796698 1646128 1398508 1181981 1034939 784458 630280 SSD 0.8268 BALANCES 2397906	YEAR 1995 1994 1993 1992 1991 1990 1988 1988 1987 E+11 YEAR 1995 1994	34 BALANCES 479648 455350 432380 373278 350782 303300 221972 180288 177127 IV 34 BALANCES 479606	37.3° YEAR BA 8. 1986 9. 1985 9. 1984 9. 1982 9. 1981 9. 0 0. 0 REI 36.42 YEAR BA 6. 1986 9. 1985	ALANCES 169909. 162928. 158422. 148354. 146348. 141328. 0. 0. 0.
O3 SIMUL YEAR 2013 2012 2011 2010 2009 2008 2007 2006 2005 DISP O4 SIMUL YEAR 2013 2012	94 ATED BALANCI BALANCES 4453214. 4262110. 3953679. 3671511. 3393671. 3336249. 3203815. 2818145. 2683614. MEAI 127 ATED BALANCI BALANCES 4453278. 4262064.	1 YRS. YEAR 2004 2003 2002 2001 2000 1999 1998 1997 1996 N 1 YRS. ES YEAR 2004 2003	0.8291 BALANCES 2398102 2162178 1796698 1646128 1398508 1181981 1034939 784458 630280 SSD 0.8268 BALANCES 2397906 2162013	YEAR 1995 1994 1993 1992 1991 1990 1988 1988 1987 E+11 YEAR 1995 1994	34 BALANCES 479648 455350 432380 373278 350782 303300 221972 180288 177127 IV 34 BALANCES 479606 455303	37.3° YEAR BA 8. 1986 9. 1985 9. 1984 9. 1982 9. 1981 9. 0 0. 0 REI 36.42 YEAR BA 1986 9. 1985 1984	ALANCES 169909. 162928. 158422. 148354. 146348. 141328. 0. 0. 0. 2 ALANCES 169856. 162876.
O3 SIMUL YEAR 2013 2012 2011 2010 2009 2008 2007 2006 2005 DISP O4 SIMUL YEAR 2013 2012 2011	94 ATED BALANCI BALANCES 4453214. 4262110. 3953679. 3671511. 3393671. 3336249. 3203815. 2818145. 2683614. MEAI 127 ATED BALANCI BALANCES 4453278. 4262064. 3953551.	1 YRS. ES YEAR 2004 2003 2002 2001 2000 1999 1998 1997 1996 N 1 YRS. ES YEAR 2004 2003 2002	0.8291 BALANCES 2398102 2162178 1796698 1646128 1398508 1181981 1034939 784458 630280 SSD 0.8268 BALANCES 2397906 2162013 1796559	YEAR 1995 1994 1992 1990 1988 1988 1987 E+11 YEAR 1995 1994 1993	34 BALANCES 479648 455350 432380 373278 350782 303300 221972 180288 177127 IV 34 BALANCES 479606 455303 432331	37.3° YEAR BA 8. 1986 9. 1985 9. 1984 9. 1981 9. 0 REI 36.42 YEAR BA 9. 1985 9. 1984 9. 1983	ALANCES 169909. 162928. 158422. 148354. 146348. 141328. 0. 0. 0. 2 ALANCES 169856. 162876. 158371.
O3 SIMUL YEAR 2013 2012 2011 2010 2009 2008 2007 2006 2005 DISP O4 SIMUL YEAR 2013 2012 2011 2010	94 ATED BALANCI BALANCES	1 YRS. ES YEAR 2004 2002 2001 2000 1999 1998 1997 1996 N.1 YRS. ES YEAR 2004 2003 2002 2001	0.8291 BALANCES 2398102 2162178 1796698 1646128 1398508 1181981 1034939 784458 630280 SSD 0.8268 BALANCES 2397906 2162013 1796559 1646015 1398419 1181912	YEAR 1995 1994 1992 1990 1988 1988 1987 E+11 YEAR 1995 1994 1993 1992 1990	34 BALANCES 479648 455350 432380 373278 350782 303300 221972 180288 177127 IV 34 BALANCES 479606 455303 432331 373229	37.3° YEAR BA 1. 1986 1. 1985 1. 1984 1. 1983 1. 1981 1. 0 1. 0 1. 0 1. 0 1. 0 1. 0 1. 1981 1. 1986 1. 1986 1. 1985 1. 1984 1. 1983 1. 1982	ALANCES 169909. 162928. 158422. 148354. 146348. 141328. 0. 0. 0. 2 ALANCES 169856. 162876. 158371. 148305.
O3 SIMUL YEAR 2013 2012 2011 2010 2009 2008 2007 2006 2005 DISP O4 SIMUL YEAR 2013 2012 2011 2010 2009 2008 2007	94 ATED BALANCI BALANCES	1 YRS. ES YEAR 2004 2003 2002 2001 2000 1999 1998 1997 1996 N. 1 YRS. ES YEAR 2004 2003 2002 2001 2000 1999 1998	0.8291 BALANCES 2398102 2162178 1796698 1646128 1398508 1181981 1034939 784458 630280 SSD 0.8268 BALANCES 2397906 2162013 1796559 1646015 1398419 1181912 1034886	YEAR 1995 1994 1992 1990 1988 1988 1987 E+11 YEAR 1995 1994 1993 1992 1991 1990	34 BALANCES 479648 455350 432380 373278 350782 303300 221972 180288 177127 IV 34 BALANCES 479606 455303 432331 373229 350734 303254 221926	37.3° YEAR BA 1986 1985 1984 1983 1982 1981 100 REI 36.42 YEAR BA 1985 1986 1985 1984 1983 1982 1981	ALANCES 169909. 162928. 158422. 148354. 146348. 141328. 0. 0. 0. 2 ALANCES 169856. 162876. 158371. 148305. 146302. 141287. 0.
O3 SIMUL YEAR 2013 2012 2011 2010 2009 2008 2007 2006 2005 DISP O4 SIMUL YEAR 2013 2012 2011 2010 2009 2008 2007 2006	94 ATED BALANCI BALANCES	1 YRS. ES YEAR 2004 2003 2002 2001 2000 1999 1998 1997 1 YRS. ES YEAR 2004 2003 2002 2001 2000 1999 1998	0.8291 BALANCES 2398102 2162178 1796698 1646128 1398508 1181981 1034939 784458 630280 SSD 0.8268 BALANCES 2397906 2162013 1796559 1646015 1398419 1181912 1034886 784415	YEAR 1995 1994 1992 1991 1990 1988 1987 E+11 YEAR 1995 1994 1993 1992 1991 1990 1988	34 BALANCES 479648 455350 432380 373278 350782 303300 221972 180288 177127 IV 34 BALANCES 479606 455303 432331 373229 350734 303254 221926 180238	37.3° YEAR BA 1. 1986 1. 1985 1. 1984 1. 1983 1. 1982 1. 1981 1. 0 1. 0 1. 0 1. 0 1. 1985 1. 1986 1. 1985 1. 1986 1. 1983 1. 1983 1. 1982 1. 1981 1. 0 1. 0 1. 0 1. 0 1. 0 1. 0 1. 0 1.	ALANCES 169909. 162928. 158422. 148354. 146348. 141328. 0. 0. 0. 2 ALANCES 169856. 162876. 158371. 148305. 146302. 141287. 0. 0.
O3 SIMUL YEAR 2013 2012 2011 2010 2009 2008 2007 2006 2005 DISP O4 SIMUL YEAR 2013 2012 2011 2010 2009 2008 2007	94 ATED BALANCI BALANCES	1 YRS. ES YEAR 2004 2003 2002 2001 2000 1999 1998 1997 1996 N. 1 YRS. ES YEAR 2004 2003 2002 2001 2000 1999 1998	0.8291 BALANCES 2398102 2162178 1796698 1646128 1398508 1181981 1034939 784458 630280 SSD 0.8268 BALANCES 2397906 2162013 1796559 1646015 1398419 1181912 1034886	YEAR 1995 1994 1992 1991 1990 1988 1987 E+11 YEAR 1995 1994 1993 1992 1991 1990 1988	34 BALANCES 479648 455350 432380 373278 350782 303300 221972 180288 177127 IV 34 BALANCES 479606 455303 432331 373229 350734 303254 221926	37.3° YEAR BA 1. 1986 1. 1985 1. 1984 1. 1983 1. 1982 1. 1981 1. 0 1. 0 1. 0 1. 0 1. 1985 1. 1986 1. 1985 1. 1986 1. 1983 1. 1983 1. 1982 1. 1981 1. 0 1. 0 1. 0 1. 0 1. 0 1. 0 1. 0 1.	ALANCES 169909. 162928. 158422. 148354. 146348. 141328. 0. 0. 0. 2 ALANCES 169856. 162876. 158371. 148305. 146302. 141287. 0.

DISP	MEAN		SSD		IV	REI	
S0.		.9 YRS.	0.1084	E+12	39	84.	30
	LATED BALANC						
YEAR	BALANCES	YEAR	BALANCES	YEAR	BALANCES		BALANCES
2013	4428172.		2411188		47940		
2012	4249234.	2003	2172700		45580		
2011	3950511.	2002	1804852		43324		
2010	3676276.	2001	1652127		37443		
2009	3404761.	2000	1402257		35215		
2008	3351374.	1999	1183926		30480	08. 1981	
2007	3220135.	1998	1035329		22382		
2006	2834369.	1997	783862		18275		
2005	2698842.	1996	629555	. 1987	18018	34. 0	0.
DISE	P MEA	N	SSD		IA	REI	
S1.	.5 . 26	.1 YRS.	0.1074	E+12	38	98.	79
	ATED BALANC						
YEAR	BALANCES	YEAR	BALANCES	YEAR	BALANCES	YEAR :	BALANCES
2013	4426355.	2004	2410633		47849	92. 1986	176498.
2012	4251764.	2003	2170826	. 1994	45566	50. 1985	169717.
2011	3955767.	2002	1802044	. 1993	43377	78. 1984	165170.
2010	3682870.	2001	1648695	. 1992	37558	32. 1983	154864.
2009	3411508.	2000	1398564	. 1991	35385	54. 1982	152442.
2008	3357270.	1999	1180319	. 1990	30699	90. 1981	146835.
2007	3224578.	1998	1032101	. 1989	22643	30. 0	0.
2006	2837161.	1997	781294	. 1988	18566	58. 0	0.
2005	2699887.	1996	627794	. 1987	18326	52. 0	0.
				•			
DISP	MEAI	N	SSD		IV	REI	
DISP S2.		N .6 YRS.	SSD 0.91701	E+11	IV 35	REI 100.	00
S2.		.6 YRS.		E+11	= -		00
S2.	5 23	.6 YRS.		E+11 YEAR	- ·	100.	00 BALANCES
S2. SIMUL YEAR 2013	5 23 ATED BALANCI	.6 YRS. ES	0.9170	YEAR 1995	35	100.	
S2. SIMUL YEAR 2013 2012	5 23 ATED BALANCI BALANCES	.6 YRS. ES YEAR	0.91701 BALANCES 2402264 2161264	YEAR . 1995 . 1994	35 BALANCES	100. YEAR 1	BALANCES
S2. SIMUL YEAR 2013	5 23 ATED BALANCI BALANCES 4435459. 4262138. 3965589.	.6 YRS. ES YEAR 2004	0.91701 BALANCES 2402264	YEAR . 1995 . 1994	35 BALANCES 47610	100. YEAR 1 01. 1986 03. 1985	BALANCES 179400.
S2. SIMUL YEAR 2013 2012	5 23 ATED BALANCI BALANCES 4435459. 4262138.	.6 YRS. ES YEAR 2004 2003	0.91701 BALANCES 2402264 2161264	YEAR . 1995 . 1994 . 1993	35 BALANCES 47610 45470	YEAR 100.001. 1986 03. 1985 01. 1984	BALANCES 179400. 172289.
S2. SIMUI YEAR 2013 2012 2011	5 23 ATED BALANCI BALANCES 4435459. 4262138. 3965589.	.6 YRS. ES YEAR 2004 2003 2002	0.91701 BALANCES 2402264 2161264 1791941	YEAR 1995 1994 1993	35 BALANCES 47610 45470 43409	YEAR 100.101. 1986 03. 1985 01. 1984 50. 1983	BALANCES 179400. 172289. 167358.
S2. SIMUI YEAR 2013 2012 2011 2010	5 23 ATED BALANCI BALANCES 4435459. 4262138. 3965589. 3690799.	.6 YRS. ES YEAR 2004 2003 2002 2001	0.91701 BALANCES 2402264 2161264 1791941 1638659	YEAR . 1995 . 1994 . 1993 . 1992 . 1991	35 BALANCES 47610 45470 43409 37696	YEAR 1986 01. 1986 03. 1985 01. 1984 50. 1983	BALANCES 179400. 172289. 167358. 156650.
S2. SIMUL YEAR 2013 2012 2011 2010 2009	5 23 ATED BALANCE BALANCES 4435459. 4262138. 3965589. 3690799. 3416684.	.6 YRS. ES YEAR 2004 2003 2002 2001 2000	0.91701 BALANCES 2402264 2161264 1791941 1638659 1389132	YEAR 1995 1994 1993 1992 1991	35 BALANCES 47610 45470 43409 37696 35605	YEAR 1986 01. 1986 03. 1985 01. 1984 50. 1983 59. 1982	BALANCES 179400. 172289. 167358. 156650. 153839.
S2. SIMUI YEAR 2013 2012 2011 2010 2009 2008 2007 2006	5 23 ATED BALANCI BALANCES 4435459. 4262138. 3965589. 3690799. 3416684. 3359289. 3223422. 2833093.	.6 YRS. ES YEAR 2004 2003 2002 2001 2000 1999	0.91701 BALANCES 2402264 2161264 1791941 1638659 1389132 1171922 1025050 775772	YEAR 1995 1994 1993 1992 1991 1990 1989	35 BALANCES 47610 45470 43409 37696 35605 30977 22955	YEAR 1986 01. 1986 03. 1985 01. 1984 50. 1983 69. 1982 77. 1981 52. 0	BALANCES 179400. 172289. 167358. 156650. 153839. 147881. 0.
S2. SIMUI YEAR 2013 2012 2011 2010 2009 2008 2007	5 23 ATED BALANCE BALANCES 4435459. 4262138. 3965589. 3690799. 3416684. 3359289. 3223422.	.6 YRS. ES YEAR 2004 2003 2002 2001 2000 1999 1998	0.91701 BALANCES 2402264 2161264 1791941 1638659 1389132 1171922 1025050	YEAR 1995 1994 1993 1992 1991 1990 1989	35 BALANCES 47610 45470 43409 37696 35605 30977 22955	YEAR 1986 01. 1986 03. 1985 01. 1984 50. 1983 69. 1982 77. 1981 52. 0	BALANCES 179400. 172289. 167358. 156650. 153839. 147881.
S2. SIMUI YEAR 2013 2012 2011 2010 2009 2008 2007 2006	5 23 ATED BALANCI BALANCES 4435459. 4262138. 3965589. 3690799. 3416684. 3359289. 3223422. 2833093. 2693367.	.6 YRS. ES YEAR 2004 2003 2002 2001 2000 1999 1998 1997 1996	0.91701 BALANCES 2402264 2161264 1791941 1638659 1389132 1171922 1025050 775772	YEAR 1995 1994 1993 1992 1991 1990 1989	35 BALANCES 47610 45470 43409 37696 35605 30977 22955	YEAR 1986 01. 1986 03. 1985 01. 1984 50. 1983 69. 1982 77. 1981 52. 0	BALANCES 179400. 172289. 167358. 156650. 153839. 147881. 0.
S2. SIMUI YEAR 2013 2012 2011 2010 2009 2008 2007 2006 2005	5 23 ATED BALANCES 4435459. 4262138. 3965589. 3690799. 3416684. 3359289. 3223422. 2833093. 2693367.	.6 YRS. ES YEAR 2004 2003 2002 2001 2000 1999 1998 1997 1996	0.91701 BALANCES 2402264 2161264 1791941 1638659 1389132 1171922 1025050 775772 623858	YEAR 1995 1994 1993 1992 1991 1990 1989 1988	35 BALANCES 47610 45470 43409 37696 35605 30977 22955 18889 18639	YEAR 1986 01. 1986 03. 1985 01. 1984 50. 1983 69. 1982 77. 1981 62. 0	BALANCES 179400. 172289. 167358. 156650. 153839. 147881. 0.
\$2. SIMUI YEAR 2013 2012 2011 2010 2009 2008 2007 2006 2005 DISE LO.	5 23 ATED BALANCES 4435459. 4262138. 3965589. 3690799. 3416684. 3359289. 3223422. 2833093. 2693367.	.6 YRS. ES YEAR 2004 2003 2002 2001 2000 1999 1998 1997 1996	0.91701 BALANCES 2402264 2161264 1791941 1638659 1389132 1171922 1025050 775772 623858	YEAR 1995 1994 1993 1992 1991 1990 1989 1988	35 BALANCES 47610 45470 43409 37696 35605 30977 22955 18889 18639	YEAR 1986 01. 1986 03. 1985 01. 1984 50. 1983 69. 1982 77. 1981 62. 0 63. 0 66. 0	BALANCES 179400. 172289. 167358. 156650. 153839. 147881. 0.
\$2. SIMUI YEAR 2013 2012 2011 2010 2009 2008 2007 2006 2005 DISE LO.	5 23 ATED BALANCI BALANCES 4435459. 4262138. 3965589. 3690799. 3416684. 3359289. 3223422. 2833093. 2693367. MEAN 5 40	.6 YRS. ES YEAR 2004 2003 2002 2001 2000 1999 1998 1997 1996	0.91701 BALANCES 2402264 2161264 1791941 1638659 1389132 1171922 1025050 775772 623858	YEAR 1995 1994 1993 1992 1991 1990 1989 1988	35 BALANCES 47610 45470 43409 37696 35605 30977 22955 18889 18639	YEAR 101. 1986 03. 1985 01. 1984 50. 1983 69. 1982 77. 1981 62. 0	BALANCES 179400. 172289. 167358. 156650. 153839. 147881. 0.
\$2. SIMUI YEAR 2013 2012 2011 2010 2009 2008 2007 2006 2005 DISP LO. SIMUI	5 23 ATED BALANCI BALANCES 4435459. 4262138. 3965589. 3690799. 3416684. 3359289. 3223422. 2833093. 2693367. MEAI 5 40 ATED BALANCI	.6 YRS. ES YEAR 2004 2003 2002 2001 2000 1999 1998 1997 1996 N	0.91701 BALANCES 2402264 2161264 1791941 1638659 1389132 1171922 1025050 775772 623858 SSD 0.10001	YEAR 1995 1994 1993 1992 1991 1990 1988 1988	35 BALANCES 47610 45470 43409 37696 35605 30977 22955 18889 18639	YEAR 100.4 YEAR 11986 101. 1986 103. 1985 100.4	BALANCES 179400. 172289. 167358. 156650. 153839. 147881. 0.
\$2. SIMUI YEAR 2013 2012 2011 2010 2009 2008 2007 2006 2005 DISP LO. SIMUI YEAR	5 23 ATED BALANCI BALANCES 4435459. 4262138. 3965589. 3690799. 3416684. 3359289. 3223422. 2833093. 2693367. MEAI 5 40 ATED BALANCI BALANCES	.6 YRS. ES YEAR 2004 2003 2002 2001 2000 1999 1998 1997 1996 N .4 YRS. ES YEAR	0.91701 BALANCES 2402264 2161264 1791941 1638659 1389132 1171922 1025050 775772 623858 SSD 0.10001	YEAR 1995 1994 1993 1992 1991 1990 1988 1988 1987 E+12 YEAR 1995	35 BALANCES 47610 45470 43409 37696 35605 30977 22955 18889 18639	YEAR 101. 1986 103. 1985 101. 1984 1050. 1983 107. 1981 106. 0 107. 1981 108. 0 1093. 0 1093. 0 1094. 0 1095.	BALANCES 179400. 172289. 167358. 156650. 153839. 147881. 0. 0.
\$2. SIMUI YEAR 2013 2012 2011 2010 2009 2008 2007 2006 2005 DISP LO. SIMUI YEAR 2013	5 23 ATED BALANCI BALANCES 4435459. 4262138. 3965589. 3690799. 3416684. 3359289. 3223422. 2833093. 2693367. MEAI 5 40 ATED BALANCI BALANCES 4436703.	.6 YRS. ES YEAR 2004 2003 2002 2001 2000 1999 1998 1997 1996 N .4 YRS. ES YEAR 2004	0.91701 BALANCES 2402264 2161264 1791941 1638659 1389132 1171922 1025050 775772 623858 SSD 0.10001 BALANCES 2407359	YEAR 1995 1994 1993 1992 1991 1990 1988 1988 1987 E+12 YEAR 1995 1994	35 BALANCES 47610 45470 43409 37696 35605 30977 22955 18889 18639 IV 37 BALANCES 47909	YEAR 100.4 YEAR 101. 1986 103. 1985 100.4	BALANCES 179400. 172289. 167358. 156650. 153839. 147881. 0. 0.
\$2. SIMUI YEAR 2013 2012 2011 2010 2009 2008 2007 2006 2005 DISP LO. SIMUI YEAR 2013 2012	5 23 ATED BALANCI BALANCES 4435459. 4262138. 3965589. 3690799. 3416684. 3359289. 3223422. 2833093. 2693367. MEAI 5 40 ATED BALANCI BALANCES 4436703. 4253478.	.6 YRS. ES YEAR 2004 2003 2002 2001 2000 1999 1998 1997 1996 N .4 YRS. ES YEAR 2004 2003	0.91701 BALANCES 2402264 2161264 1791941 1638659 1389132 1171922 1025050 775772 623858 SSD 0.10001 BALANCES 2407359 2169694	YEAR 1995 1994 1993 1992 1991 1990 1988 1988 1987 E+12 YEAR 1995 1994 1993	35 BALANCES 47610 45470 43409 37696 35605 30977 22955 18889 18639 IV 37 BALANCES 47909 45525	YEAR 1 1986 101. 1986 103. 1985 101. 1984 102. 1981 103. 0 103. 0 104. 0 105. 0	BALANCES 179400. 172289. 167358. 156650. 153839. 147881. 0. 0. 0.
\$2. SIMUI YEAR 2013 2012 2011 2010 2009 2008 2007 2006 2005 DISP LO. SIMUI YEAR 2013 2012 2011	5 23 ATED BALANCI BALANCES 4435459. 4262138. 3965589. 3690799. 3416684. 3359289. 3223422. 2833093. 2693367. MEAI 5 40 ATED BALANCI BALANCES 4436703. 4253478. 3951375.	.6 YRS. YEAR 2004 2002 2001 2000 1999 1998 1997 1996 N.4 YRS. ES YEAR 2004 2003 2002	0.91701 BALANCES 2402264 2161264 1791941 1638659 1389132 1171922 1025050 775772 623858 SSD 0.10001 BALANCES 2407359 2169694 1802568	YEAR 1995 1994 1993 1992 1991 1990 1988 1988 1987 E+12 YEAR 1995 1994 1993	35 BALANCES 47610 45470 43409 37696 35605 30977 22955 18889 18639 IV 37 BALANCES 47909 45525 43254	YEAR 1 1986 101. 1986 103. 1985 101. 1984 102. 1981 103. 0 103. 0 104. 0 105. 0	BALANCES 179400. 172289. 167358. 156650. 153839. 147881. 0. 0. 0.
\$2. SIMUI YEAR 2013 2012 2011 2010 2009 2008 2007 2006 2005 DISF LO. SIMUI YEAR 2013 2012 2011 2010 2009 2008	5 23 ATED BALANCI BALANCES 4435459. 4262138. 3965589. 3690799. 3416684. 3359289. 3223422. 2833093. 2693367. MEAI 5 40 ATED BALANCI BALANCES 4436703. 4253478. 3951375. 3674473.	.6 YRS. ES YEAR 2004 2003 2002 2001 2000 1999 1998 1997 1996 N .4 YRS. ES YEAR 2004 2003 2002 2001	0.91701 BALANCES 2402264 2161264 1791941 1638659 1389132 1171922 1025050 775772 623858 SSD 0.10001 BALANCES 2407359 2169694 1802568 1650513	YEAR 1995 1994 1993 1992 1991 1990 1988 1988 1987 E+12 YEAR 1995 1994 1993 1992	35 BALANCES 47610 45470 43409 37696 35605 30977 22955 18889 18639 IV 37 BALANCES 47909 45525 43254 37362	YEAR 1 1986 11. 1986 13. 1985 19. 1982 17. 1981 162. 0 16. 0 17. 1981 182. 1981 182. 1986 183. 1984 184. 1983 186. 1982	BALANCES 179400. 172289. 167358. 156650. 153839. 147881. 0. 0. 0. 153839. 147881. 165096. 165096. 160744. 150750.
\$2. SIMUI YEAR 2013 2012 2011 2010 2009 2008 2007 2006 2005 DISF LO. SIMUI YEAR 2013 2012 2011 2010 2009 2008 207	5 23 ATED BALANCI BALANCES	.6 YRS. ES YEAR 2004 2003 2002 2001 2000 1999 1998 1997 1996 N.4 YRS. ES YEAR 2004 2003 2002 2001 2000 1999 1998	0.91701 BALANCES 2402264 2161264 1791941 1638659 1389132 1171922 1025050 775772 623858 SSD 0.10001 BALANCES 2407359 2169694 1802568 1650513 1401275 1183419 1035190	YEAR 1994 1993 1992 1991 1990 1989 1988 1987 E+12 YEAR 1995 1994 1993 1992 1991 1990 1989	35 BALANCES 47610 45470 43409 37696 35605 30977 22955 18889 18639 IV 37 BALANCES 47909 45525 43254 37362 35126 30384 22272	YEAR 1986 101. 1986 103. 1985 101. 1984 101. 1984 102. 1981 102. 0 103. 0 104. 1985 105. 1984 105. 1984 105. 1985 105. 1981 106. 0	BALANCES 179400. 172289. 167358. 156650. 153839. 147881. 0. 0. 0. 153839. 147881. 147881. 147881. 147881. 0. 0. 0. 0. 0.
\$2. SIMUI YEAR 2013 2012 2011 2010 2009 2008 2007 2006 2005 DISF LO. SIMUI YEAR 2013 2012 2011 2010 2009 2008 2007 2010	5 23 ATED BALANCI BALANCES	.6 YRS. ES YEAR 2004 2003 2002 2001 2000 1999 1998 1997 1996 N.4 YRS. ES YEAR 2004 2003 2002 2001 2000 1999 1998	0.91701 BALANCES 2402264 2161264 1791941 1638659 1389132 1171922 1025050 775772 623858 SSD 0.10001 BALANCES 2407359 2169694 1802568 1650513 1401275 1183419 1035190 783872	YEAR 1995 1994 1993 1992 1990 1988 1987 E+12 YEAR 1995 1994 1993 1992 1991 1990 1988	35 BALANCES 47610 45470 43409 37696 35605 30977 22955 18889 18639 IV 37 BALANCES 47909 45525 43254 37362 35126 30384 22272 18145	YEAR 1 1986 1 1984 1982 1981 62. 1986 1985 1985 1985 1985 1986 1988 1988 1988 1988 1988 1988 1988	BALANCES 179400. 172289. 167358. 156650. 153839. 147881. 0. 0. 0. 153839. 147881. 147881. 0. 0. 0. 0. 0. 0. 0. 0. 0. 0. 0. 0. 0.
\$2. SIMUI YEAR 2013 2012 2011 2010 2009 2008 2007 2006 2005 DISF LO. SIMUI YEAR 2013 2012 2011 2010 2009 2008 207	5 23 ATED BALANCI BALANCES	.6 YRS. ES YEAR 2004 2003 2002 2001 2000 1999 1998 1997 1996 N.4 YRS. ES YEAR 2004 2003 2002 2001 2000 1999 1998	0.91701 BALANCES 2402264 2161264 1791941 1638659 1389132 1171922 1025050 775772 623858 SSD 0.10001 BALANCES 2407359 2169694 1802568 1650513 1401275 1183419 1035190	YEAR 1995 1994 1993 1992 1990 1988 1987 E+12 YEAR 1995 1994 1993 1992 1991 1990 1988	35 BALANCES 47610 45470 43409 37696 35605 30977 22955 18889 18639 IV 37 BALANCES 47909 45525 43254 37362 35126 30384 22272	YEAR 1 1986 1 1984 1982 1981 62. 1986 1985 1985 1985 1985 1986 1988 1988 1988 1988 1988 1988 1988	BALANCES 179400. 172289. 167358. 156650. 153839. 147881. 0. 0. 0. 153839. 147881. 147881. 147881. 147881. 0. 0. 0. 0. 0.

DISE L1.		N .7 YRS.	SSD 0.1065	E+12	IV 38	REI 83.17	
SIMUI	LATED BALANC	ES					
YEAR	BALANCES	YEAR	BALANCES	YEAR	BALANCES	YEAR BA	LANCES
2013	4426509.	2004	2409928	. 1995	47769	2. 1986	174387.
2012	4249690.	2003	2170771	. 1994	45450		167697.
2011	3952319.	2002	1802388		43236		163299.
2010	3678706.	2001	1649239		37396		153185.
2009	3407164.		1399160		35208:		150981.
2008	3353257.	1999	1180810		30510		145607.
2007	3221309.		1032393		224433		0.
2006	2834755.		781283		18357		0.
2005	2698360.		627399		181124		0.
	,						
DISE	P MEA	N	SSD		IV	REI	
L2.		.0 YRS.	0.1008	E+12	37	95.59	
	LATED BALANC		0.2000		0,	30.03	
YEAR	BALANCES	YEAR	BALANCES	YEAR	BALANCES	YEAR BA	LANCES
2013	4432174.		2408089		476003		177574.
2012	4258661.		2167120		454072		170638.
2011	3962796.		1797454		433013		165922.
2010	3689299.		1643528		375519		155461.
2010	3416802.		1393157		_		
2009					354339		152904.
	3361080.		1175006	1	307863		147181.
2007	3226729.		1027194		227537		0.
2006	2837623.		777052		186870		0.
2005	2698752.	1996	624389	. 1987	184442	2. 0	0.
DISP			SSD		IA	REI	
R1.	.5 32	.8 YRS.	SSD 0.94491	E+11	IV	REI 81.14	
R1. SIMUL	.5 32 ATED BALANC	.8 YRS. ES			36	81.14	
R1. SIMUL YEAR	.5 32 ATED BALANC BALANCES	.8 YRS. ES YEAR	0.9449	YEAR	36 BALANCES	81.14 YEAR BA	LANCES
R1. SIMUL YEAR 2013	5 32 ATED BALANC BALANCES 4438764.	.8 YRS. ES YEAR 2004	0.9449	YEAR	36	81.14 YEAR BA	LANCES 172197.
R1. SIMUL YEAR	.5 32 ATED BALANC BALANCES	.8 YRS. ES YEAR 2004	0.9449	YEAR . 1995	36 BALANCES	81.14 YEAR BA 5. 1986	
R1. SIMUL YEAR 2013	5 32 ATED BALANC BALANCES 4438764.	.8 YRS. ES YEAR 2004	0.9449 BALANCES 2403417	YEAR . 1995 . 1994	36 BALANCES 480866	81.14 YEAR BA 5. 1986 1. 1985	172197.
R1. SIMUL YEAR 2013 2012	5 32 LATED BALANC BALANCES 4438764. 4253789.	.8 YRS. ES YEAR 2004 2003	0.9449 BALANCES 2403417 2166610	YEAR . 1995 . 1994 . 1993	36 BALANCES 480866 456891	81.14 YEAR BA 5. 1986 1. 1985). 1984	172197. 165227.
R1. SIMUL YEAR 2013 2012 2011	5 32 ATED BALANC BALANCES 4438764. 4253789. 3950199.	.8 YRS. ES YEAR 2004 2003 2002	0.9449 BALANCES 2403417 2166610 1800338	YEAR . 1995 . 1994 . 1993 . 1992	36 BALANCES 480866 456891 434090	81.14 YEAR BA 5. 1986 1. 1985 0. 1984 2. 1983	172197. 165227. 160674.
R1. SIMUI YEAR 2013 2012 2011 2010	5 32 ATED BALANC BALANCES 4438764. 4253789. 3950199. 3671916.	.8 YRS. ES YEAR 2004 2003 2002 2001	0.9449 BALANCES 2403417 2166610 1800338 1649056	YEAR . 1995 . 1994 . 1993 . 1992 . 1991	36 BALANCES 480866 456891 434090 375082	81.14 YEAR BA 5. 1986 1. 1985 0. 1984 2. 1983 0. 1982	172197. 165227. 160674. 150514.
R1. SIMUL YEAR 2013 2012 2011 2010 2009	5 32 ATED BALANC BALANCES 4438764. 4253789. 3950199. 3671916. 3397118.	.8 YRS. ES YEAR 2004 2003 2002 2001 2000	0.9449 BALANCES 2403417 2166610 1800338 1649056 1400686	YEAR . 1995 . 1994 . 1993 . 1992 . 1991 . 1990	36 BALANCES 480866 456891 434090 375082 352630	81.14 YEAR BA 5. 1986 1. 1985 0. 1984 2. 1983 0. 1982 2. 1981	172197. 165227. 160674. 150514. 148370.
R1. SIMUI YEAR 2013 2012 2011 2010 2009 2008	5 32 ATED BALANC BALANCES 4438764. 4253789. 3950199. 3671916. 3397118. 3341654.	.8 YRS. ES YEAR 2004 2003 2002 2001 2000 1999	0.9449 BALANCES 2403417 2166610 1800338 1649056 1400686 1183587	YEAR . 1995 . 1994 . 1993 . 1992 . 1991 . 1990 . 1989	36 BALANCES 480866 456891 434090 375082 352630 305142	81.14 YEAR BA 5. 1986 1. 1985 0. 1984 2. 1983 0. 1982 2. 1981 1. 0	172197. 165227. 160674. 150514. 148370.
R1. SIMUI YEAR 2013 2012 2011 2010 2009 2008 2007	5 32 ATED BALANC BALANCES 4438764. 4253789. 3950199. 3671916. 3397118. 3341654. 3209936.	.8 YRS. ES YEAR 2004 2003 2002 2001 2000 1999 1998	0.9449 BALANCES 2403417 2166610 1800338 1649056 1400686 1183587 1036065	YEAR . 1995 . 1994 . 1993 . 1992 . 1991 . 1990 . 1988	36 BALANCES 480866 456891 434090 375082 352630 305142 223886	81.14 YEAR BA 5. 1986 1. 1985 0. 1984 2. 1983 0. 1982 2. 1981 1. 0	172197. 165227. 160674. 150514. 148370. 143165.
R1. SIMUI YEAR 2013 2012 2011 2010 2009 2008 2007 2006	5 32 ATED BALANC BALANCES 4438764. 4253789. 3950199. 3671916. 3397118. 3341654. 3209936. 2824422.	.8 YRS. ES YEAR 2004 2003 2002 2001 2000 1999 1998 1997	0.9449 BALANCES 2403417 2166610 1800338 1649056 1400686 1183587 1036065 785328	YEAR . 1995 . 1994 . 1993 . 1992 . 1991 . 1990 . 1988	36 BALANCES 480866 456891 434090 375082 352630 305142 223886 182366	81.14 YEAR BA 5. 1986 1. 1985 0. 1984 2. 1983 0. 1982 2. 1981 1. 0	172197. 165227. 160674. 150514. 148370. 143165. 0.
R1. SIMUI YEAR 2013 2012 2011 2010 2009 2008 2007 2006	32 ATED BALANC BALANCES 4438764. 4253789. 3950199. 3671916. 3397118. 3341654. 3209936. 2824422. 2689645.	.8 YRS. ES YEAR 2004 2003 2002 2001 2000 1999 1998 1997 1996	0.9449 BALANCES 2403417 2166610 1800338 1649056 1400686 1183587 1036065 785328	YEAR . 1995 . 1994 . 1993 . 1992 . 1991 . 1990 . 1988	36 BALANCES 480866 456891 434090 375082 352630 305142 223886 182366	81.14 YEAR BA 5. 1986 1. 1985 0. 1984 2. 1983 0. 1982 2. 1981 1. 0	172197. 165227. 160674. 150514. 148370. 143165. 0.
R1. SIMUI YEAR 2013 2012 2011 2010 2009 2008 2007 2006 2005	ATED BALANCES 4438764. 4253789. 3950199. 3671916. 3397118. 3341654. 3209936. 2824422. 2689645.	.8 YRS. ES YEAR 2004 2003 2002 2001 2000 1999 1998 1997 1996	0.9449 BALANCES 2403417 2166610 1800338 1649056 1400686 1183587 1036065 785328 631216	YEAR . 1995 . 1994 . 1993 . 1992 . 1991 . 1989 . 1988 . 1987	36 BALANCES 480866 456891 434090 375082 352630 305142 223884 182364 179346	81.14 YEAR BA 5. 1986 1. 1985 0. 1984 2. 1983 0. 1982 2. 1981 1. 0	172197. 165227. 160674. 150514. 148370. 143165. 0.
R1. SIMUI YEAR 2013 2012 2011 2010 2009 2008 2007 2006 2005 DISP R2.	ATED BALANCES 4438764. 4253789. 3950199. 3671916. 3397118. 3341654. 3209936. 2824422. 2689645.	.8 YRS. ES YEAR 2004 2003 2002 2001 2000 1999 1998 1997 1996 N1 YRS.	0.9449 BALANCES 2403417 2166610 1800338 1649056 1400686 1183587 1036065 785328 631216	YEAR . 1995 . 1994 . 1993 . 1992 . 1991 . 1989 . 1988 . 1987	36 BALANCES 480866 456891 434090 375082 352630 305142 223884 182364 179346	81.14 YEAR BA 5. 1986 1. 1985 0. 1984 2. 1983 0. 1982 2. 1981 1. 0 1. 0 6. 0	172197. 165227. 160674. 150514. 148370. 143165. 0.
R1. SIMUI YEAR 2013 2012 2011 2010 2009 2008 2007 2006 2005 DISP R2.	5 32 ATED BALANC BALANCES 4438764. 4253789. 3950199. 3671916. 3397118. 3341654. 3209936. 2824422. 2689645. MEA 5 26 ATED BALANC	.8 YRS. ES YEAR 2004 2003 2002 2001 2000 1999 1998 1997 1996 N1 YRS. ES	0.9449 BALANCES 2403417 2166610 1800338 1649056 1400686 1183587 1036065 785328 631216 SSD 0.96141	YEAR . 1995 . 1994 . 1993 . 1992 . 1991 . 1989 . 1988 . 1987	36 BALANCES 480866 456891 434090 375082 352630 305142 223884 182364 179346	81.14 YEAR BA 5. 1986 1. 1985 0. 1984 2. 1983 0. 1982 2. 1981 4. 0 6. 0 REI 99.83	172197. 165227. 160674. 150514. 148370. 143165. 0.
R1. SIMUI YEAR 2013 2012 2011 2010 2009 2008 2007 2006 2005 DISP R2. SIMUL YEAR	5 32 ATED BALANC BALANCES 4438764. 4253789. 3950199. 3671916. 3397118. 3341654. 3209936. 2824422. 2689645. MEA 5 26 ATED BALANCES	.8 YRS. ES YEAR 2004 2003 2002 2001 2000 1999 1998 1997 1996 N .1 YRS. ES YEAR	0.9449 BALANCES 2403417 2166610 1800338 1649056 1400686 1183587 1036065 785328 631216 SSD 0.96141	YEAR . 1995 . 1994 . 1993 . 1991 . 1990 . 1989 . 1988 . 1987 E+11	36 BALANCES 480866 456891 434090 375082 352630 305142 223884 182364 179346 IV 36 BALANCES	81.14 YEAR BA 5. 1986 1. 1985 0. 1984 2. 1983 0. 1982 2. 1981 4. 0 6. 0 REI 99.83 YEAR BA	172197. 165227. 160674. 150514. 148370. 143165. 0. 0.
R1. SIMUI YEAR 2013 2012 2011 2010 2009 2008 2007 2006 2005 DISP R2. SIMUL YEAR 2013	5 32 ATED BALANC BALANCES 4438764. 4253789. 3950199. 3671916. 3397118. 3341654. 3209936. 2824422. 2689645. MEA 5 26 ATED BALANC BALANCES 4424638.	.8 YRS. ES YEAR 2004 2003 2002 2001 2000 1999 1998 1997 1996 N .1 YRS. ES YEAR 2004	0.9449 BALANCES 2403417 2166610 1800338 1649056 1400686 1183587 1036065 785328 631216 SSD 0.96141 BALANCES 2400399	YEAR . 1995 . 1994 . 1993 . 1991 . 1990 . 1988 . 1987 E+11 YEAR . 1995	36 BALANCES 480866 456891 434090 375082 352630 305142 223884 182364 179346 IV 36 BALANCES 481145	81.14 YEAR BA 5. 1986 1. 1985 0. 1984 2. 1983 0. 1982 2. 1981 4. 0 6. 0 REI 99.83 YEAR BA 5. 1986	172197. 165227. 160674. 150514. 148370. 143165. 0. 0.
R1. SIMUI YEAR 2013 2012 2011 2010 2009 2008 2007 2006 2005 DISP R2. SIMUL YEAR 2013 2012	5 32 ATED BALANC BALANCES 4438764. 4253789. 3950199. 3671916. 3397118. 3341654. 3209936. 2824422. 2689645. MEA 5 26 ATED BALANC BALANCES 4424638. 4244509.	.8 YRS. ES YEAR 2004 2003 2002 2001 2000 1999 1998 1997 1996 N .1 YRS. ES YEAR 2004 2003	0.9449 BALANCES 2403417 2166610 1800338 1649056 1400686 1183587 1036065 785328 631216 SSD 0.96141 BALANCES 2400399 2163246	YEAR . 1995 . 1994 . 1992 . 1991 . 1989 . 1988 . 1987 E+11 YEAR . 1995 . 1994	36 BALANCES 480866 456891 434090 375082 352630 305142 223884 182364 179346 IV 36 BALANCES 481145 458019	81.14 YEAR BA 5. 1986 1. 1985 0. 1984 2. 1983 0. 1982 2. 1981 4. 0 6. 0 REI 99.83 YEAR BA 6. 1986 9. 1985	172197. 165227. 160674. 150514. 148370. 143165. 0. 0.
R1. SIMUI YEAR 2013 2012 2011 2010 2009 2008 2007 2006 2005 DISP R2. SIMUL YEAR 2013 2012 2011	5 32 ATED BALANC BALANCES 4438764. 4253789. 3950199. 3671916. 3397118. 3341654. 3209936. 2824422. 2689645. MEA 5 26 ATED BALANCES 4424638. 4244509. 3944216.	.8 YRS. ES YEAR 2004 2003 2002 2001 2000 1999 1998 1997 1996 N .1 YRS. ES YEAR 2004 2003 2002	0.9449 BALANCES 2403417 2166610 1800338 1649056 1400686 1183587 1036065 785328 631216 SSD 0.96141 BALANCES 2400399	YEAR . 1994 . 1994 . 1992 . 1991 . 1989 . 1988 . 1987 E+11 YEAR . 1995 . 1994 . 1993	36 BALANCES 480866 456891 434090 375082 352630 305142 223884 182364 179346 IV 36 BALANCES 481145 458019 435812	81.14 YEAR BA 5. 1986 1. 1985 1. 1982 2. 1981 1. 0 1. 0 REI 99.83 YEAR BA 6. 1986 1. 1985 2. 1984	172197. 165227. 160674. 150514. 148370. 143165. 0. 0. 0.
R1. SIMUI YEAR 2013 2012 2011 2010 2009 2008 2007 2006 2005 DISP R2. SIMUL YEAR 2013 2012 2011 2010	5 32 ATED BALANC BALANCES 4438764. 4253789. 3950199. 3671916. 3397118. 3341654. 3209936. 2824422. 2689645. MEA 5 26 ATED BALANC BALANCES 4424638. 4244509. 3944216. 3668199.	.8 YRS. ES YEAR 2004 2003 2002 2001 2000 1999 1998 1997 1996 N .1 YRS. ES YEAR 2004 2003 2002 2001	0.9449 BALANCES 2403417 2166610 1800338 1649056 1400686 1183587 1036065 785328 631216 SSD 0.96141 BALANCES 2400399 2163246 1796939 1645829	YEAR . 1994 . 1994 . 1992 . 1991 . 1989 . 1988 . 1987 E+11 YEAR . 1995 . 1994 . 1993 . 1992	36 BALANCES 480866 456891 434090 375082 352630 305142 223884 182364 179346 IV 36 BALANCES 481145 458019 435812 377236	81.14 YEAR BA 5. 1986 1. 1985 0. 1984 2. 1983 0. 1982 2. 1981 4. 0 6. 0 REI 99.83 YEAR BA 6. 1986 0. 1985 2. 1984 6. 1983	172197. 165227. 160674. 150514. 148370. 143165. 0. 0. 0.
R1. SIMUI YEAR 2013 2012 2011 2010 2009 2008 2007 2006 2005 DISP R2. SIMUL YEAR 2013 2012 2011 2010 2009	5 32 ATED BALANC BALANCES 4438764. 4253789. 3950199. 3671916. 3397118. 3341654. 3209936. 2824422. 2689645. MEA 5 26 ATED BALANC BALANCES 4424638. 4244509. 3944216. 3668199. 3394908.	.8 YRS. ES YEAR 2004 2003 2002 2001 2000 1999 1998 1997 1996 N .1 YRS. ES YEAR 2004 2003 2002 2001 2000	0.9449 BALANCES 2403417 2166610 1800338 1649056 1400686 1183587 1036065 785328 631216 SSD 0.96141 BALANCES 2400399 2163246 1796939 1645829 1397678	YEAR . 1994 . 1994 . 1992 . 1991 . 1988 . 1987 E+11 YEAR . 1995 . 1994 . 1993 . 1992 . 1991	36 BALANCES 480866 456891 434090 375082 352630 305142 223886 182364 179346 IV 36 BALANCES 481145 458019 435812 377236 355091	81.14 YEAR BA 5. 1986 1. 1985 0. 1984 2. 1983 0. 1982 2. 1981 1. 0 1. 0 REI 99.83 YEAR BA 6. 1986 0. 1985 2. 1984 5. 1983 1. 1983	172197. 165227. 160674. 150514. 148370. 143165. 0. 0. 0. 1505469. 168435. 163735. 153367. 150963.
R1. SIMUI YEAR 2013 2012 2011 2010 2009 2008 2007 2006 2005 DISP R2. SIMUL YEAR 2013 2012 2011 2010 2009 2008	5 32 ATED BALANCES 4438764. 4253789. 3950199. 3671916. 3397118. 3341654. 3209936. 2824422. 2689645. MEA 5 26 ATED BALANCES 4424638. 4244509. 3944216. 3668199. 3394908. 3340094.	.8 YRS. ES YEAR 2004 2003 2002 2001 2000 1999 1998 1997 1996 N .1 YRS. ES YEAR 2004 2003 2002 2001 2000 1999	0.9449 BALANCES 2403417 2166610 1800338 1649056 1400686 1183587 1036065 785328 631216 SSD 0.96141 BALANCES 2400399 2163246 1796939 1645829 1397678 1180989	YEAR . 1994 . 1994 . 1992 . 1991 . 1988 . 1987 E+11 YEAR . 1995 . 1994 . 1993 . 1992 . 1991 . 1990	36 BALANCES 480866 456891 434090 375082 352630 305142 223886 182364 179346 IV 36 BALANCES 481145 458019 435812 377236 355091 307796	81.14 YEAR BA 5. 1986 1. 1985 0. 1984 2. 1983 0. 1982 2. 1981 1. 0 1. 0 REI 99.83 YEAR BA 6. 1986 0. 1985 2. 1984 5. 1983 1. 1983 1. 1982 5. 1981	172197. 165227. 160674. 150514. 148370. 143165. 0. 0. 0. 1505469. 168435. 163735. 153367. 150963. 145451.
R1. SIMUI YEAR 2013 2012 2011 2010 2009 2008 2007 2006 2005 DISP R2. SIMUL YEAR 2013 2012 2011 2010 2009 2008 207	5 32 ATED BALANCES 4438764. 4253789. 3950199. 3671916. 3397118. 3341654. 3209936. 2824422. 2689645. MEA 5 26 ATED BALANCES 4424638. 4244509. 3944216. 3668199. 3394908. 3340094. 3208160.	.8 YRS. ES YEAR 2004 2003 2002 2001 2000 1999 1996 N .1 YRS. ES YEAR 2004 2003 2002 2001 2000 1999 1998	0.9449 BALANCES 2403417 2166610 1800338 1649056 1400686 1183587 1036065 785328 631216 SSD 0.96141 BALANCES 2400399 2163246 1796939 1645829 1397678 1180989 1033938	YEAR . 1995 . 1994 . 1992 . 1991 . 1988 . 1987 E+11 YEAR . 1995 . 1994 . 1993 . 1992 . 1991 . 1990 . 1989	36 BALANCES 480868 456891 434090 375082 352630 305142 223884 182364 179346 IV 36 BALANCES 481145 458019 435812 377236 355091 307796 226744	81.14 YEAR BA 5. 1986 1. 1985 0. 1984 2. 1983 0. 1982 2. 1981 1. 0 6. 0 REI 99.83 YEAR BA 6. 1986 0. 1985 2. 1984 5. 1983 1. 1983 1. 1982 5. 1981 1. 0	172197. 165227. 160674. 150514. 148370. 143165. 0. 0. 0. 1505469. 168435. 163735. 153367. 150963. 145451. 0.
R1. SIMUI YEAR 2013 2012 2011 2010 2009 2008 2007 2006 2005 DISP R2. SIMUL YEAR 2013 2012 2011 2010 2009 2008	5 32 ATED BALANCES 4438764. 4253789. 3950199. 3671916. 3397118. 3341654. 3209936. 2824422. 2689645. MEA 5 26 ATED BALANCES 4424638. 4244509. 3944216. 3668199. 3394908. 3340094.	.8 YRS. ES YEAR 2004 2003 2002 2001 2000 1999 1998 1997 1996 N .1 YRS. ES YEAR 2004 2003 2002 2001 2000 1999	0.9449 BALANCES 2403417 2166610 1800338 1649056 1400686 1183587 1036065 785328 631216 SSD 0.96141 BALANCES 2400399 2163246 1796939 1645829 1397678 1180989	YEAR . 1995 . 1994 . 1992 . 1990 . 1988 . 1987 E+11 YEAR . 1995 . 1994 . 1993 . 1992 . 1991 . 1990 . 1988	36 BALANCES 480866 456891 434090 375082 352630 305142 223886 182364 179346 IV 36 BALANCES 481145 458019 435812 377236 355091 307796	81.14 YEAR BA 5. 1986 1. 1985 0. 1984 2. 1983 0. 1982 2. 1981 1. 0 6. 0 REI 99.83 YEAR BA 6. 1985 2. 1984 6. 1983 1. 1982 6. 1983 1. 1982 6. 1981 1. 0 6. 0	172197. 165227. 160674. 150514. 148370. 143165. 0. 0. 0. 1505469. 168435. 163735. 153367. 150963. 145451.

S3	22.5 YRS.	0.8312E+11	34	29	100.00
S4	21.5 YRS.	0.7008E+11	31	32	100.00
S5	21.0 YRS.	0.7021E+11	31	32	100.00
L4	22.2 YRS.	0.8050E+11	33	30	100.00
L5	21.2 YRS.	0.7229E+11	31	32	100.00
R4	22.2 YRS.	0.6974E+11	31	32	100.00
R5	21.2 YRS.	0.6859E+11	31	32	100.00

Shelby Energy Cooperative August 2, 2014

CARRIERS 030 Shelby Energy Cooperative

ACCOUNT 367 Underground Conductors & Devices

- ACCOUNT CONTROL INFORMATION -

EARLIEST ADDITION = 1968 LATEST ADDITION = 2013

EARLIEST BALANCE = 1981 LATEST BALANCE = 2013 EARLIEST RETIREMENT = 1981 LATEST RETIREMENT = 2013

INPUT = ADD & RET

SIMULATED PLANT RECORD ANALYSIS

ANALYSIS BAND = 1981 THRU 2013

03

04

- 94.1

-127.1

Shelby Energy Cooperative

INCREMENT = 1

37.37

36.42

29

29

SIMULATED BALANCE METHOD August 2, 2014

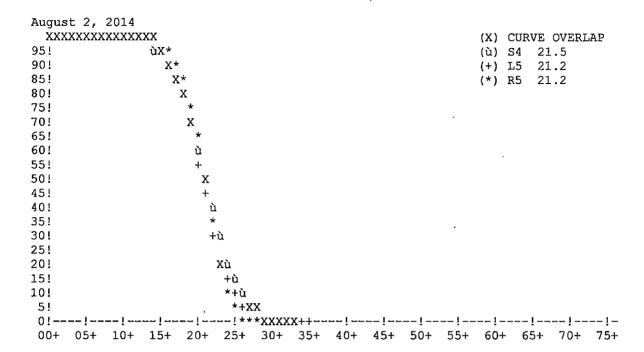
CARRIERS 030 Shelby Energy Cooperative

ACCOUNT 367 Underground Conductors & Devices

JAND -	1901 IIIKO 2015		INCRES	arní – i
CU	RVE	IV	CI	REI
S0	- 34.5	38	26	71.49
S0.5	- 30.9	39	25	84.30
S1	- 27.8	39	25	94.95
S1.5	- 26.1	38	26	98.79
S2	- 24.4	37	27	99.98
S2.5	- 23.6	35	28	100.00
S3	- 22.5	34	29	100.00
S4	- 21.5	31	32	100.00
S5	- 21.0	31	32	100.00
S6	- 20.9	32	31	100.00
SQ	- 22.5	38	26	100.00
r_0	- 47.9	37	27	52.36
L0.5	- 40.4	37	27	62.23
L1	- 34.4	38	26	73.59
L1.5	- 30.7	38	26	83.17
L2	- 27.7	38	26	91.06
L2.5	- 26.0	37	27	95.59
L3	- 24.3	36	27	98.86
L4	- 22.2	33	30	100.00
L5	- 21.2	31	32	100.00
R1	- 38.1	35	28	62.04
R1.5	- 32.8	36	27	81.14
R2	- 28.7	37	27	. 96.32
	- 26.1	36	27	99.83
	- 24.1	35	28	100.00
R4	- 22.2	31	32	100.00
R5	- 21.2	31	32	100.00
	- 57.3	34	29	39.73
02	- 64.6	34	29	39.62

34

34



Shelby Energy Cooperative August 2, 2014

CARRIERS 030 Shelby Energy Cooperative

368 Line Transformers ACCOUNT

- ACCOUNT CONTROL INFORMATION -

= 1939 EARLIEST ADDITION LATEST ADDITION = 2013

EARLIEST BALANCE = 1940 LATEST BALANCE = 2013 LATEST RETIREMENT = 2013

EARLIEST RETIREMENT = 1940 INPUT = ADD & RET

Shelby Energy Cooperative August 2, 2014

CARRIERS - 030 Shelby Energy Cooperative ACCOUNT - 368 Line Transformers

. 😭

ì

ANALYSIS BAND = 1940 THRU 2013 INCREMENT = 1 MEAN SSD REI S0 36.3 YRS. 0.5947E+12 32 100.00 SIMULATED BALANCES BALANCES YEAR BALANCES YEAR BALANCES YEAR YEAR BALANCES 9223412. 1994 2013 4589349. 1975 1156844. 1956 433111. 4589349. 1975 4358293. 1974 4017129. 1973 3795156. 1972 3614901. 1971 3256800. 1970 2992103. 1969 1075801. 1955 982372. 1954 896549. 1953 826585. 1952 761193. 1951 2012 9149254. 1993 408388. 2011 8957452. 1992 388973. 2010 8840945. 1991 360833. 2009 8645953. 1990 340957. 2008 8571241. 1989 325308. 2007 8350826. 1988 713331. 1950 677119. 1949 307464. 2006 8217919. 1987 2858376. 1968 294290. 2005 7770217. 1986 2648049. 1967 647247. 1948 251973. 2004 7387896. 1985 2472778. 1966 620967. 1947 146827. 104415. 2003 7076624. 1984 2341005. 1965 605812. 1946 589032. 1945 6815726. 1983 2285584. 1964 2002 91534. 6549331. 1982 2157164. 1963 2001 568331. 1944 83696. 2000 6383160. 1981 2107574. 1962 551425. 1943 82189. 6127156. 1980 1999 1988293. 1961 539564. 1942 68236. 1915150. 1960 1998 5760721. 1979 533916. 1941 67600. 60150. 5494180. 1978 1761093. 1959 507052. 1940 1997 1637476. 1958 472480. 0 0. 1996 5146163. 1977 445605. 0 0. 1995 4822485. 1976 1289342. 1957 DISP MEAN SSD IV REI S1 32.8 YRS. 0.6967E+12 34 100.00 SIMULATED BALANCES BALANCES BALANCES YEAR YEAR BALANCES YEAR BALANCES YEAR 4602687. 1975 2013 9171231. 1994 1162494. 1956 443932. 4370430. 1974 1082768. 1955 2012 9112333. 1993 418109. 2011 8933573. 1992 4028242. 1973 990713. 1954 397562. 2010 8827924. 1991 3805353. 1972 906279. 1953 368288. 2009 8641778. 1990 3624317. 1971 837665. 1952 347291. 2008 8574046. 1989 3265706. 1970 773537. 1951 330557. 2007 8359099. 1988 3000618. 1969 726800. 1950 311700. 2006 8230417. 1987 2866457. 1968 691537. 1949 297633. 2005 7786114. 1986 2655687. 1967 662413. 1948 254604. 2004 7406379. 1985 2479918. 1966 636664. 1947 148956. 106149. 2347517. 1965 2003 7096809. 1984 621816. 1946 2291318. 1964 2002 6836741. 1983 605125. 1945 92909. 2162085. 1963 6570399. 1982 584306. 1944 84736. 2001 2111689. 1962 567083. 1943 6403612. 1981 82923. 2000 1991748. 1961 1999 6146610. 1980 554717. 1942 68705. 1918182. 1960 1998 5779040. 1979. 548403. 1941 67849. 1764092. 1959 60241. 5511254. 1978 520758. 1940 1997 1640909. 1958 1996 5161992. 1977 485312. 0 1995 4837080. 1976 1293759. 1957 457474. 0 0.

DISP	MEA	N	SSD		IV	REI	
S2	30	.9 YRS.	0.7581	:+12	36	100.	00 -
SIMUL	ATED BALANC	ES					
YEAR	BALANCES	YEAR	BALANCES	YEAR	BALANCES	YEAR	BALANCES
2013	9145959.	1994	4619709.	1975	1165368	. 1956	451425.
2012	9098915.	1993	4384287.	1974	1087962	. 1955	424492.
2011	8930459.	1992	4038923.	1973	998100	. 1954	402906.
2010	8833644.	1991	3812906.	1972	915671	. 1953	372682.
2009	8654963.	1990	3628845.	1971	848823	. 1952	350841.
2008	8593426.	1989	3267364.	1970	786181	. 1951	333381.
2007	8383493.	1988	2999604.	1969	740627	. 1950	313917.
2006	8258717.	1987	2863042.		706234	. 1949	299354.
2005	7817267.	1986	2650212.	1967	677667	. 1948	
2004	7439377.	1985	2472788.	1966	652171		
2003	7130711.	1984	2339205.	1965	637289	. 1946	106863.
2002	6870718.	1983	2282356.	1964	620304		
2001	6603747.	1982	2153041.	1963	598962		
2000	6435743.	1981	2103136.	1962	581019	. 1943	83094.
1999	6177033.	1980	1984234.		• 567770	. 1942	68788.
1998	5807336.	1979	1912195.	1960	560451	. 1941	
1997	5537085.	1978	1760033.	1959	531715		60248.
1996	5185079.	1977	1639058.		495125		
1995	4857207.	1976	1294258.	1957	466120	. 0	0.
DISP	MEA		SSD		IV	REI	
DISP S3		N .5 YRS.	SSD 0.8275E	:+12	IV 37	REI 100.	00
S 3	29 ATED BALANC	.5 YRS. ES	0.8275		37	100.	
S3 SIMULA YEAR	29 ATED BALANCI BALANCES	.5 YRS. ES YEAR	0.8275E	YEAR	37 BALANCES	100. YEAR	BALANCES
S3 SIMULA YEAR 2013	29 ATED BALANC BALANCES 9081991.	.5 YRS. ES YEAR 1994	0.8275E BALANCES 4631796.	YEAR 1975	37 BALANCES 1161498	100. YEAR . 1956	BALANCES 455464.
S3 SIMULA YEAR 2013 2012	29 ATED BALANCI BALANCES 9081991. 9043025.	.5 YRS. ES YEAR 1994 1993	0.8275E BALANCES 4631796. 4392283.	YEAR 1975 1974	37 BALANCES 1161498 1087193	100. YEAR . 1956	BALANCES 455464. 427765.
S3 SIMULA YEAR 2013 2012 2011	29 ATED BALANCI BALANCES 9081991. 9043025. 8882125.	.5 YRS. ES YEAR 1994 1993 1992	0.8275E BALANCES 4631796. 4392283. 4042309.	YEAR 1975 1974 1973	37 BALANCES 1161498 1087193 1000198	100. YEAR . 1956 . 1955	BALANCES 455464. 427765. 405509.
S3 SIMULA YEAR 2013 2012 2011 2010	29 ATED BALANCI BALANCES 9081991. 9043025. 8882125. 8792529.	.5 YRS. ES YEAR 1994 1993 1992	0.8275E BALANCES 4631796. 4392283. 4042309. 3811425.	YEAR 1975 1974 1973 1972	37 BALANCES 1161498 1087193 1000198 920329	100. YEAR . 1956 . 1955 . 1954	BALANCES 455464. 427765. 405509. 374712.
S3 SIMULA YEAR 2013 2012 2011 2010 2009	29 ATED BALANCE BALANCES 9081991. 9043025. 8882125. 8792529. 8620842.	.5 YRS. ES YEAR 1994 1993 1992 1991	0.82758 BALANCES 4631796. 4392283. 4042309. 3811425. 3622496.	YEAR 1975 1974 1973 1972 1971	37 BALANCES 1161498 1087193 1000198 920329 855673	100. YEAR . 1956 . 1954 . 1953 . 1952	BALANCES 455464. 427765. 405509. 374712. 352392.
S3 SIMULA YEAR 2013 2012 2011 2010 2009 2008	29 ATED BALANCE BALANCES 9081991. 9043025. 8882125. 8792529. 8620842. 8566148.	.5 YRS. ES YEAR 1994 1993 1992 1991 1990	0.82758 BALANCES 4631796. 4392283. 4042309. 3811425. 3622496. 3256395.	YEAR 1975 1974 1973 1972 1971 1970	37 BALANCES 1161498 1087193 1000198 920329 855673 794828	100. YEAR . 1956 . 1955 . 1954 . 1953 . 1952	BALANCES 455464. 427765. 405509. 374712. 352392. 334536.
S3 SIMULA YEAR 2013 2012 2011 2010 2009 2008 2007	29 ATED BALANCES 9081991. 9043025. 8882125. 8792529. 8620842. 8566148. 8362942.	.5 YRS. ES YEAR 1994 1993 1992 1991 1990 1989 1988	0.82758 BALANCES 4631796. 4392283. 4042309. 3811425. 3622496. 3256395. 2984490.	YEAR 1975 1974 1973 1972 1971 1970 1969	37 BALANCES 1161498 1087193 1000198 920329 855673 794828 750656	YEAR . 1956 . 1955 . 1954 . 1953 . 1952 . 1951	BALANCES 455464. 427765. 405509. 374712. 352392. 334536. 314751.
S3 SIMULA YEAR 2013 2012 2011 2010 2009 2008 2007 2006	29 ATED BALANCES 9081991. 9043025. 8882125. 8792529. 8620842. 8566148. 8362942. 8244749.	.5 YRS. ES YEAR 1994 1993 1992 1991 1990 1989 1988 1987	0.82758 BALANCES 4631796. 4392283. 4042309. 3811425. 3622496. 3256395. 2984490. 2844439.	YEAR 1975 1974 1973 1972 1971 1970 1969 1968	37 BALANCES 1161498 1087193 1000198 920329 855673 794828 750656 717225	YEAR . 1956 . 1955 . 1954 . 1952 . 1951 . 1950 . 1949	BALANCES 455464. 427765. 405509. 374712. 352392. 334536. 314751. 299933.
S3 SIMULA YEAR 2013 2012 2011 2010 2009 2008 2007 2006 2005	29 ATED BALANCES 9081991. 9043025. 8882125. 8792529. 8620842. 8566148. 8362942. 8244749. 7809660.	.5 YRS. ES YEAR 1994 1993 1992 1991 1990 1989 1988 1987 1986	0.82758 BALANCES 4631796. 4392283. 4042309. 3811425. 3622496. 3256395. 2984490. 2844439. 2628927.	YEAR 1975 1974 1973 1972 1971 1970 1969 1968 1967	37 BALANCES 1161498 1087193 1000198 920329 855673 794828 750656 717225 689224	100. YEAR . 1956 . 1954 . 1953 . 1952 . 1951 . 1950 . 1949 . 1948	### BALANCES 455464. 427765. 405509. 374712. 352392. 334536. 314751. 299933. 256309.
S3 SIMULZ YEAR 2013 2012 2011 2010 2009 2008 2007 2006 2005 2004	29 ATED BALANCES 9081991. 9043025. 8882125. 8792529. 8620842. 8566148. 8362942. 8244749. 7809660. 7437807.	.5 YRS. ES YEAR 1994 1993 1992 1991 1990 1989 1988 1987 1986 1985	0.82758 BALANCES 4631796. 4392283. 4042309. 3811425. 3622496. 3256395. 2984490. 2844439. 2628927. 2449705.	YEAR 1975 1974 1973 1972 1971 1970 1969 1968 1967	37 BALANCES 1161498 1087193 1000198 920329 855673 794828 750656 717225 689224 663921	100. YEAR . 1956 . 1954 . 1953 . 1952 . 1951 . 1950 . 1949 . 1948	### BALANCES 455464. 427765. 405509. 374712. 352392. 334536. 314751. 299933. 256309. 150187.
S3 SIMULZ YEAR 2013 2012 2011 2010 2009 2008 2007 2006 2005 2004 2003	29 ATED BALANCES 9081991. 9043025. 8882125. 8792529. 8620842. 8566148. 8362942. 8244749. 7809660. 7437807. 7134719.	.5 YRS. ES YEAR 1994 1993 1992 1991 1990 1989 1988 1987 1986 1985	0.82756 BALANCES 4631796. 4392283. 4042309. 3811425. 3622496. 3256395. 2984490. 2844439. 2628927. 2449705. 2315244.	YEAR 1975 1974 1973 1972 1971 1970 1969 1968 1967 1966 1965	37 BALANCES 1161498 1087193 1000198 920329 855673 794828 750656 717225 689224 663921	100. YEAR . 1956 . 1954 . 1953 . 1952 . 1951 . 1950 . 1949 . 1948 . 1947	### BALANCES 455464. 427765. 405509. 374712. 352392. 334536. 314751. 299933. 256309. 150187. 107002.
S3 SIMULZ YEAR 2013 2012 2011 2010 2009 2008 2007 2006 2005 2004 2003 2002	29 ATED BALANCES 9081991. 9043025. 8882125. 8792529. 8620842. 8566148. 8362942. 8244749. 7809660. 7437807. 7134719. 6879677.	.5 YRS. ES YEAR 1994 1993 1992 1991 1990 1989 1988 1987 1986 1985 1984 1983	0.82756 BALANCES 4631796. 4392283. 4042309. 3811425. 3622496. 3256395. 2984490. 2844439. 2628927. 2449705. 2315244. 2258413.	YEAR 1975 1974 1973 1972 1971 1970 1969 1968 1967 1966 1965	37 BALANCES 1161498 1087193 1000198 920329 855673 794828 750656 717225 689224 663921 648905	100. YEAR . 1956 . 1954 . 1953 . 1952 . 1951 . 1950 . 1949 . 1948 . 1947	### BALANCES 455464. 427765. 405509. 374712. 352392. 334536. 314751. 299933. 256309. 150187. 107002. 93468.
S3 SIMULZ YEAR 2013 2012 2011 2010 2009 2008 2007 2006 2005 2004 2003 2002 2001	29 ATED BALANCES 9081991. 9043025. 8882125. 8792529. 8620842. 8566148. 8362942. 8244749. 7809660. 7437807. 7134719. 6879677. 6616863.	.5 YRS. ES YEAR 1994 1993 1992 1991 1990 1989 1988 1987 1986 1985 1984 1983 1982	0.82758 BALANCES 4631796. 4392283. 4042309. 3811425. 3622496. 3256395. 2984490. 2844439. 2628927. 2449705. 2315244. 2258413. 2129945.	YEAR 1975 1974 1973 1972 1971 1970 1969 1968 1967 1966 1965 1964 1963	37 BALANCES 1161498 1087193 1000198 920329 855673 794828 750656 717225 689224 663921 648905 631507	YEAR . 1956 . 1954 . 1953 . 1952 . 1951 . 1950 . 1949 . 1948 . 1947	### BALANCES 455464. 427765. 405509. 374712. 352392. 334536. 314751. 299933. 256309. 150187. 107002. 93468. 85075.
S3 SIMULZ YEAR 2013 2012 2011 2010 2009 2008 2007 2006 2005 2004 2003 2002 2001 2000	29 ATED BALANCES 9081991. 9043025. 8882125. 8792529. 8620842. 8566148. 8362942. 8244749. 7809660. 7437807. 7134719. 6879677. 6616863. 6452058.	.5 YRS. ES YEAR 1994 1993 1992 1991 1990 1989 1988 1987 1986 1985 1984 1983 1982	0.82756 BALANCES 4631796. 4392283. 4042309. 3811425. 3622496. 3256395. 2984490. 2844439. 2628927. 2449705. 2315244. 2258413. 2129945. 2081626.	YEAR 1975 1974 1973 1972 1971 1970 1969 1968 1967 1966 1965 1964 1963 1962	37 BALANCES 1161498 1087193 1000198 920329 855673 794828 750656 717225 689224 663921 648905 631507	100. YEAR . 1956 . 1954 . 1953 . 1952 . 1951 . 1950 . 1948 . 1947 . 1946 . 1944 . 1944	### BALANCES 455464. 427765. 405509. 374712. 352392. 334536. 314751. 299933. 256309. 150187. 107002. 93468. 85075. 83108.
S3 SIMULZ YEAR 2013 2012 2011 2010 2009 2008 2007 2006 2005 2004 2003 2002 2001 2000 1999	29 ATED BALANCES 9081991. 9043025. 8882125. 8792529. 8620842. 8566148. 8362942. 8244749. 7809660. 7437807. 7134719. 6879677. 6616863. 6452058. 6195482.	.5 YRS. ES YEAR 1994 1993 1992 1991 1990 1989 1988 1987 1986 1985 1984 1983 1982 1981	0.82756 BALANCES 4631796. 4392283. 4042309. 3811425. 3622496. 3256395. 2984490. 2844439. 2628927. 2449705. 2315244. 2258413. 2129945. 2081626. 1964922.	YEAR 1975 1974 1973 1972 1971 1970 1969 1968 1967 1966 1965 1964 1963 1962 1961	37 BALANCES 1161498 1087193 1000198 920329 855673 794828 750656 717225 689224 663921 648905 631507 . 609520 590761 576585	100. YEAR . 1956 . 1954 . 1953 . 1952 . 1951 . 1950 . 1949 . 1948 . 1947 . 1946 . 1945	### BALANCES 455464. 427765. 405509. 374712. 352392. 334536. 314751. 299933. 256309. 150187. 107002. 93468. 85075. 83108. 68792.
S3 SIMULZ YEAR 2013 2012 2011 2010 2009 2008 2007 2006 2005 2004 2003 2002 2001 2000 1999 1998	29 ATED BALANCES 9081991. 9043025. 8882125. 8792529. 8620842. 8566148. 8362942. 8244749. 7809660. 7437807. 7134719. 6879677. 6616863. 6452058. 6195482. 5826774.	.5 YRS. ES YEAR 1994 1993 1992 1991 1990 1989 1988 1987 1986 1985 1984 1983 1982 1981 1980 1979	0.82756 BALANCES 4631796. 4392283. 4042309. 3811425. 3622496. 3256395. 2984490. 2844439. 2628927. 2449705. 2315244. 2258413. 2129945. 2081626. 1964922. 1895558.	YEAR 1975 1974 1972 1971 1970 1969 1968 1967 1966 1965 1964 1963 1962 1961	37 BALANCES 1161498 1087193 1000198 920329 855673 794828 750656 717225 689224 663921 648905 631507 609520 590761 576585	100. YEAR . 1956 . 1954 . 1953 . 1952 . 1951 . 1950 . 1948 . 1947 . 1946 . 1944 . 1943 . 1942	### BALANCES 455464. 427765. 405509. 374712. 352392. 334536. 314751. 299933. 256309. 150187. 107002. 93468. 85075. 83108. 68792. 67880.
S3 SIMULZ YEAR 2013 2012 2011 2010 2009 2008 2007 2006 2005 2004 2003 2002 2001 2000 1999 1998 1997	29 ATED BALANCES 9081991. 9043025. 8882125. 8792529. 8620842. 8566148. 8362942. 8244749. 7809660. 7437807. 7134719. 6879677. 6616863. 6452058. 6195482. 5826774. 5556313.	.5 YRS. ES YEAR 1994 1993 1992 1991 1990 1989 1988 1987 1986 1985 1984 1983 1982 1981 1980 1979	0.82756 BALANCES 4631796. 4392283. 4042309. 3811425. 3622496. 3256395. 2984490. 2844439. 2628927. 2449705. 2315244. 2258413. 2129945. 2081626. 1964922. 1895558. 1746408.	YEAR 1975 1974 1973 1972 1971 1970 1969 1968 1967 1966 1965 1964 1963 1962 1961 1960 1959	37 BALANCES 1161498 1087193 1000198 920329 855673 794828 750656 717225 689224 663921 648905 631507 609520 590761 576585 568275	100. YEAR . 1956 . 1954 . 1953 . 1952 . 1951 . 1950 . 1948 . 1947 . 1946 . 1945 . 1944 . 1943 . 1942	### BALANCES 455464. 427765. 405509. 374712. 352392. 334536. 314751. 299933. 256309. 150187. 107002. 93468. 85075. 83108. 68792. 67880. 60248.
S3 SIMULZ YEAR 2013 2012 2011 2010 2009 2008 2007 2006 2005 2004 2003 2002 2001 2000 1999 1998	29 ATED BALANCES 9081991. 9043025. 8882125. 8792529. 8620842. 8566148. 8362942. 8244749. 7809660. 7437807. 7134719. 6879677. 6616863. 6452058. 6195482. 5826774.	.5 YRS. ES YEAR 1994 1993 1992 1991 1990 1989 1988 1987 1986 1985 1984 1983 1982 1981 1980 1979	0.82756 BALANCES 4631796. 4392283. 4042309. 3811425. 3622496. 3256395. 2984490. 2844439. 2628927. 2449705. 2315244. 2258413. 2129945. 2081626. 1964922. 1895558.	YEAR 1975 1974 1973 1972 1971 1970 1969 1968 1967 1966 1965 1964 1963 1962 1961 1959 1958	37 BALANCES 1161498 1087193 1000198 920329 855673 794828 750656 717225 689224 663921 648905 631507 609520 590761 576585	100. YEAR . 1956 . 1954 . 1953 . 1952 . 1951 . 1950 . 1948 . 1947 . 1946 . 1945 . 1944 . 1943 . 1942 . 1941	### BALANCES 455464. 427765. 405509. 374712. 352392. 334536. 314751. 299933. 256309. 150187. 107002. 93468. 85075. 83108. 68792. 67880. 60248. 0.

DISP	· MEA	Ŋ	SSD		IV	REI	
S4	28	.8 YRS.	0.9213E	C+12	40	100.	00
SIMUL	ATED BALANC	ES					
YEAR	BALANCES	YEAR	BALANCES	YEAR	BALANCES	YEAR	BALANCES
2013	9082539.	1994	4663847.		1162390		
2012	9039411.	1993	4416649.	.′ 1974	1091661	. 1955	429614.
2011	8874203.	1992	4058883.	. 1973	1007797	. 1954	406803.
2010	8781266.	1991	3820486.		930507		
2009	8608021.	1990	3624630.	. 1971	867806		
2008	8554215.	1989	3252381.	_	808283		
2007	8354538.	1988	2975221.	. 1969	764829	. 1950	314945.
2006	8242404.	1987	2830873.	1968	731583		300037.
2005	7815426.	1986	2612031.		703314		
2004	7452963.	1985	2430458.		677390		
2003	7159654.	1984	2294610.		661488		
2002	6913810.	1983	2237352.		643016	. 1945	93471.
2001	6658768.	1982	2109388.		619844		
2000	6499639.	1981	2062458.		599839		83108.
1999	6246225.	1980	1947950.		584404		68792.
1998	5878025.	1979	1881480.		574862		
1997	5605550.	1978	1735759.		543946		
1996	5247981.	1977	1621778.		505289		
1995	4911765.	1976	1284189.	1957	474388	. 0	0.
חדקם	MFA	N.	SSD		TV	RET	
DISP	MEA)		SSD 0.1007F	:+13	IV 41	REI 100.	00
S 5	28	.3 YRS.	SSD 0.1007E	E+13	IV 41	REI 100.	00
S5 SIMUL	28 ATED BALANC	.3 YRS. ES	0.1007E		41	100.	
S5 SIMULI YEAR	28 ATED BALANCI BALANCES	.3 YRS. ES YEAR	0.1007E	YEAR	41 BALANCES	100. YEAR	BALANCES
S5 SIMUL YEAR 2013	28 ATED BALANC BALANCES 9094548.	.3 YRS. ES YEAR 1994	0.1007E BALANCES 4681131.	YEAR 1975	41 BALANCES 1162994	100. YEAR . 1956	BALANCES 458528.
\$5 SIMUL YEAR 2013 2012	28 ATED BALANC BALANCES 9094548. 9038861.	.3 YRS. ES YEAR 1994 1993	0.1007E BALANCES 4681131. 4427576.	YEAR 1975 1974	41 BALANCES 1162994 1096567	100. YEAR . 1956	BALANCES 458528. 429886.
S5 SIMUL YEAR 2013 2012 2011	28 ATED BALANCI BALANCES 9094548. 9038861. 8858316.	.3 YRS. ES YEAR 1994 1993 1992	0.1007E BALANCES 4681131.	YEAR 1975 1974	41 BALANCES 1162994	100. YEAR . 1956 . 1955	BALANCES 458528. 429886. 406933.
S5 SIMUL YEAR 2013 2012 2011 2010	28 ATED BALANCES BALANCES 9094548. 9038861. 8858316. 8750228.	.3 YRS. ES YEAR 1994 1993 1992 1991	0.1007E BALANCES 4681131. 4427576. 4063984. 3820523.	YEAR 1975 1974 1973	41 BALANCES 1162994 1096567 1015636 939717	100. YEAR . 1956 . 1954 . 1953	BALANCES 458528. 429886. 406933. 375638.
S5 SIMUL YEAR 2013 2012 2011 2010 2009	28 ATED BALANCI BALANCES 9094548. 9038861. 8858316.	.3 YRS. ES YEAR 1994 1993 1992 1991 1990	0.1007E BALANCES 4681131. 4427576. 4063984. 3820523. 3620533.	YEAR 1975 1974 1973 1972 1971	41 BALANCES 1162994 1096567 1015636 939717 877136	100. YEAR . 1956 . 1954 . 1953 . 1952	BALANCES 458528. 429886. 406933. 375638. 352971.
S5 SIMUL YEAR 2013 2012 2011 2010 2009 2008	28 ATED BALANCE BALANCES 9094548. 9038861. 8858316. 8750228. 8565223.	.3 YRS. ES YEAR 1994 1993 1992 1991 1990	0.1007E BALANCES 4681131. 4427576. 4063984. 3820523.	YEAR 1975 1974 1973 1972 1971 1970	41 BALANCES 1162994 1096567 1015636 939717	100. YEAR . 1956 . 1955 . 1954 . 1953 . 1952	BALANCES 458528. 429886. 406933. 375638. 352971. 334882.
S5 SIMUL YEAR 2013 2012 2011 2010 2009 2008 2007	28 ATED BALANCE BALANCES 9094548. 9038861. 8858316. 8750228. 8565223.	.3 YRS. ES YEAR 1994 1993 1992 1991 1990	0.1007E BALANCES 4681131. 4427576. 4063984. 3820523. 3620533. 3245137.	YEAR 1975 1974 1973 1972 1971 1970	41 BALANCES 1162994 1096567 1015636 939717 877136 816984	100. YEAR . 1956 . 1954 . 1953 . 1952 . 1951	BALANCES 458528. 429886. 406933. 375638. 352971. 334882. 314947.
S5 SIMUL YEAR 2013 2012 2011 2010 2009 2008 2007 2006	28 ATED BALANCES 9094548. 9038861. 8858316. 8750228. 8565223. 8505632. 8307516.	.3 YRS. ES YEAR 1994 1993 1992 1991 1990 1989 1988	0.1007E BALANCES 4681131. 4427576. 4063984. 3820523. 3620533. 3245137. 2965757.	YEAR 1975 1974 1973 1972 1971 1970 1969 1968	41 BALANCES 1162994 1096567 1015636 939717 877136 816984 772749	100. YEAR . 1956 . 1954 . 1953 . 1952 . 1951 . 1950	### BALANCES 458528. 429886. 406933. 375638. 352971. 334882. 314947. 300038.
S5 SIMUL YEAR 2013 2012 2011 2010 2009 2008 2007 2006 2005	28 ATED BALANCES 9094548. 9038861. 8858316. 8750228. 8565223. 8505632. 8307516. 8204152.	.3 YRS. ES YEAR 1994 1993 1992 1991 1990 1989 1988 1987	0.1007E BALANCES 4681131. 4427576. 4063984. 3820523. 3620533. 3245137. 2965757. 2819918.	YEAR 1975 1974 1973 1972 1971 1970 1969 1968 1967	41 BALANCES 1162994 1096567 1015636 939717 877136 816984 772749 738957	100. YEAR . 1956 . 1954 . 1953 . 1952 . 1951 . 1950 . 1949	### BALANCES 458528. 429886. 406933. 375638. 352971. 334882. 314947. 300038. 256361.
\$5 \$SIMUL YEAR 2013 2012 2011 2010 2009 2008 2007 2006 2005 2004	28 ATED BALANCES 9094548. 9038861. 8858316. 8750228. 8565223. 8505632. 8307516. 8204152. 7791418. 7446132.	.3 YRS. ES YEAR 1994 1993 1992 1991 1990 1989 1988 1987 1986 1985	0.1007E BALANCES 4681131. 4427576. 4063984. 3820523. 3620533. 3245137. 2965757. 2819918. 2600020. 2417502.	YEAR 1975 1974 1973 1972 1971 1970 1969 1968 1967	41 BALANCES 1162994 1096567 1015636 939717 877136 816984 772749 738957 710499	100. YEAR . 1956 . 1954 . 1953 . 1952 . 1951 . 1950 . 1949 . 1948	### BALANCES 458528. 429886. 406933. 375638. 352971. 334882. 314947. 300038. 256361. 150210.
S5 SIMUL YEAR 2013 2012 2011 2010 2009 2008 2007 2006 2005	28 ATED BALANCES 9094548. 9038861. 8858316. 8750228. 8565223. 8505632. 8307516. 8204152. 7791418.	.3 YRS. ES YEAR 1994 1993 1992 1991 1990 1989 1988 1987 1986	0.1007E BALANCES 4681131. 4427576. 4063984. 3820523. 3620533. 3245137. 2965757. 2819918. 2600020. 2417502. 2280569.	YEAR 1975 1974 1973 1972 1971 1970 1969 1968 1967 1966	41 BALANCES 1162994 1096567 1015636 939717 877136 816984 772749 738957 710499 684629	100. YEAR . 1956 . 1954 . 1953 . 1952 . 1951 . 1950 . 1949 . 1948 . 1947	### BALANCES 458528. 429886. 406933. 375638. 352971. 334882. 314947. 300038. 256361. 150210. 107011.
\$5 \$SIMUL YEAR 2013 2012 2011 2010 2009 2008 2007 2006 2005 2004 2003 2002	28 ATED BALANCES 9094548. 9038861. 8858316. 8750228. 8565223. 8505632. 8307516. 8204152. 7791418. 7446132. 7169845.	3 YRS. ES YEAR 1994 1993 1992 1991 1990 1989 1988 1987 1986 1985 1984	0.1007E BALANCES 4681131. 4427576. 4063984. 3820523. 3620533. 3245137. 2965757. 2819918. 2600020. 2417502.	YEAR 1975 1974 1973 1972 1971 1970 1969 1968 1967 1966 1965	41 BALANCES 1162994 1096567 1015636 939717 877136 816984 772749 738957 710499 684629 668765	100. YEAR . 1956 . 1954 . 1953 . 1952 . 1951 . 1950 . 1949 . 1948 . 1947	### BALANCES 458528. 429886. 406933. 375638. 352971. 334882. 314947. 300038. 256361. 150210. 107011. 93471.
\$5 \$SIMUL YEAR 2013 2012 2011 2010 2009 2008 2007 2006 2005 2004 2003	28 ATED BALANCES 9094548. 9038861. 8858316. 8750228. 8565223. 8505632. 8307516. 8204152. 7791418. 7446132. 7169845. 6938568.	3 YRS. ES YEAR 1994 1993 1992 1991 1990 1989 1988 1987 1986 1985 1984 1983	0.1007E BALANCES 4681131. 4427576. 4063984. 3820523. 3620533. 3245137. 2965757. 2819918. 2600020. 2417502. 2280569. 2222010.	YEAR 1975 1974 1973 1972 1971 1970 1969 1968 1967 1966 1965 1964 1963	41 BALANCES 1162994 1096567 1015636 939717 877136 816984 772749 738957 710499 684629	100. YEAR . 1956 . 1954 . 1953 . 1952 . 1951 . 1950 . 1949 . 1944 . 1945 . 1944	BALANCES 458528. 429886. 406933. 375638. 352971. 334882. 314947. 300038. 256361. 150210. 107011. 93471. 85076.
\$5 \$SIMUL YEAR 2013 2012 2011 2010 2009 2008 2007 2006 2005 2004 2003 2002 2001 2000	28 ATED BALANCES 9094548. 9094548. 9038861. 8858316. 8750228. 8565223. 8505632. 8307516. 8204152. 7791418. 7446132. 7169845. 6938568. 6693854.	3 YRS. ES YEAR 1994 1993 1992 1991 1990 1989 1988 1987 1986 1985 1984	0.1007E BALANCES 4681131. 4427576. 4063984. 3820523. 3620533. 3245137. 2965757. 2819918. 2600020. 2417502. 2280569. 2222010. 2092690.	YEAR 1975 1974 1973 1972 1971 1970 1969 1968 1967 1966 1965 1964 1963	41 BALANCES 1162994 1096567 1015636 939717 877136 816984 772749 738957 710499 684629 668765 650098 626364 605472	100. YEAR . 1956 . 1954 . 1953 . 1952 . 1951 . 1950 . 1948 . 1947 . 1946 . 1944 . 1944	### BALANCES 458528. 429886. 406933. 375638. 352971. 334882. 314947. 300038. 256361. 150210. 107011. 93471. 85076. 83108.
\$5 \$SIMUL YEAR 2013 2012 2011 2010 2009 2008 2007 2006 2005 2004 2003 2002 2001 2000 1999	28 ATED BALANCES 9094548. 9094548. 9038861. 8858316. 8750228. 8565223. 8505632. 8307516. 8204152. 7791418. 7446132. 7169845. 6938568. 6693854. 6540495.	3 YRS. ES YEAR 1994 1993 1992 1991 1990 1989 1988 1987 1986 1985 1984 1983 1982	0.1007E BALANCES 4681131. 4427576. 4063984. 3820523. 3620533. 3245137. 2965757. 2819918. 2600020. 2417502. 2280569. 2222010. 2092690. 2044753.	YEAR 1975 1974 1973 1972 1971 1970 1969 1968 1967 1966 1965 1964 1963 1962 1961	41 BALANCES 1162994 1096567 1015636 939717 877136 816984 772749 738957 710499 684629 668765 650098	100. YEAR . 1956 . 1954 . 1953 . 1952 . 1951 . 1950 . 1949 . 1944 . 1945 . 1944 . 1943 . 1944	### BALANCES 458528. 429886. 406933. 375638. 352971. 334882. 314947. 300038. 256361. 150210. 107011. 93471. 85076. 83108. 68792.
\$5 \$SIMUL YEAR 2013 2012 2011 2010 2009 2008 2007 2006 2005 2004 2003 2002 2001 2000	28 ATED BALANCES 9094548. 9094548. 9038861. 8858316. 8750228. 8565223. 8505632. 8307516. 8204152. 7791418. 7446132. 7169845. 6938568. 6693854. 6540495. 6288509.	3 YRS. ES YEAR 1994 1993 1992 1991 1990 1989 1988 1987 1986 1985 1984 1983 1982 1981	0.1007E BALANCES 4681131. 4427576. 4063984. 3820523. 3620533. 3245137. 2965757. 2819918. 2600020. 2417502. 2280569. 2222010. 2092690. 2044753. 1930108.	YEAR 1975 1974 1973 1972 1971 1970 1969 1968 1967 1966 1965 1964 1963 1962 1961	41 BALANCES 1162994 1096567 1015636 939717 877136 816984 772749 738957 710499 684629 668765 650098 626364 605472 588937	100. YEAR . 1956 . 1954 . 1953 . 1952 . 1951 . 1950 . 1948 . 1947 . 1946 . 1944 . 1943 . 1944	BALANCES 458528. 429886. 406933. 375638. 352971. 334882. 314947. 300038. 256361. 150210. 107011. 93471. 85076. 83108. 68792. 67880.
\$5 SIMUL YEAR 2013 2012 2011 2010 2009 2008 2007 2006 2005 2004 2003 2002 2001 2000 1999 1998	28 ATED BALANCES 9094548. 9094548. 9038861. 8858316. 8750228. 8565223. 8505632. 8307516. 8204152. 7791418. 7446132. 7169845. 6938568. 6693854. 6540495. 6288509. 5918372.	3 YRS. ES YEAR 1994 1993 1992 1991 1990 1989 1988 1987 1986 1985 1984 1983 1982 1981 1980 1979	0.1007E BALANCES 4681131. 4427576. 4063984. 3820523. 3620533. 3245137. 2965757. 2819918. 2600020. 2417502. 2280569. 2222010. 2092690. 2044753. 1930108. 1864856.	YEAR 1975 1974 1973 1972 1971 1970 1969 1968 1967 1966 1965 1964 1963 1962 1961 1960 1959	41 BALANCES 1162994 1096567 1015636 939717 877136 816984 772749 738957 710499 684629 668765 650098 626364 605472 588937 578263	100. YEAR . 1956 . 1954 . 1953 . 1952 . 1951 . 1950 . 1949 . 1946 . 1945 . 1944 . 1943 . 1944 . 1944	BALANCES 458528. 429886. 406933. 375638. 352971. 334882. 314947. 300038. 256361. 150210. 107011. 93471. 85076. 83108. 68792. 67880. 60248. 0.
\$5 SIMUL YEAR 2013 2012 2011 2010 2009 2008 2007 2006 2005 2004 2003 2002 2001 2000 1999 1998 1997	28 ATED BALANCES 9094548. 9094548. 9038861. 8858316. 8750228. 8565223. 8505632. 8307516. 8204152. 7791418. 7446132. 7169845. 6938568. 6693854. 6540495. 6288509. 5918372. 5641581.	3 YRS. ES YEAR 1994 1993 1992 1991 1990 1989 1988 1987 1986 1985 1984 1983 1982 1981 1980 1979	0.1007E BALANCES 4681131. 4427576. 4063984. 3820523. 3620533. 3245137. 2965757. 2819918. 2600020. 2417502. 2280569. 2222010. 2092690. 2044753. 1930108. 1864856. 1721939.	YEAR 1975 1974 1973 1972 1971 1970 1969 1968 1967 1966 1965 1964 1963 1962 1961 1960 1959 1958	41 BALANCES 1162994 1096567 1015636 939717 877136 816984 772749 738957 710499 684629 668765 650098 626364 605472 588937 578263 546319	100. YEAR . 1956 . 1954 . 1953 . 1952 . 1951 . 1950 . 1948 . 1947 . 1946 . 1945 . 1944 . 1943 . 1942	BALANCES 458528. 429886. 406933. 375638. 352971. 334882. 314947. 300038. 256361. 150210. 107011. 93471. 85076. 83108. 68792. 67880. 60248. 0.

DISP	MEA	Ñ	SSD		IV	REI	
S6	28	.2 YRS.	0.1082E	+13	43	100.0	0
SIMUL	ATED BALANC	ES					
YEAR	BALANCES	YEAR	BALANCES	YEAR	BALANCES	YEAR B	ALANCES
2013	9136586.	1994	4692466.		1169208	3. 1956	458543.
2012	9068362.	1993	4434886.	1974	1109496	5. 1955	429889.
2011	8869357.	1992	4067574.		1030412	2. 1954	406934.
2010	8739605.	1991	3820718.	1972	951810). 1953	375638.
2009	8534179.	1990	3617750.		884184	1. 1952	352971.
2008	8460506.	1989	3240170.		819389		334882.
2007	8259873.	1988	2959851.	1969	772804	1. 1950	314947.
2006	8167513.	1987	2814403.	1968	739436	5. 1949	300038.
2005	7776531.	1986	2595736.	1967	713305	5. 1948	256361.
·2004	7455844.	1985	2414457.	1966	689994	1. 1947	150210.
2003	7199066.	1984	2278141.	1965	675514	1. 1946	107011.
2002	6977375.	1983	2219258.		656572	2. 1945	93471.
2001	6733933.	1982	2088505.	1963	631434	1. 1944	85076.
2000	6577049.	1981	2037851.	1962	608797	7. 1943	83108.
1999	6320472.	1980	1919564.	1961	590818	3. 1942	68792.
1998	5946035.	1979	1851038.		579188		67880.
1997	5665308.	1978	1707456.	1959	546720	1940	60248.
1996	5298009.	1977	1601429.	1958	506984	1. 0	0.
1995	4951192.	1976	1276743.	1957	475371	. 0	0.
DISP			SSD		IA	REI	_
SQ	30	.4 YRS.	SSD 0.2431E	+13	IV 65	REI 100.0	0
SQ SIMUL	30 ATED BALANCI	.4 YRS. ES	0.2431E		65	100.0	
SQ SIMUL YEAR	30 ATED BALANCI BALANCES	.4 YRS. ES YEAR	0.2431E	YEAR	65 BALANCES	100.00 YEAR B	ALANCES
SQ SIMUL YEAR 2013	30 ATED BALANCI BALANCES 9428271.	.4 YRS. ES YEAR 1994	0.2431E BALANCES 4748069.	YEAR 1975	65 BALANCES . 1253621	100.00 YEAR B	ALANCES 458543.
SQ SIMUL YEAR 2013 2012	30 ATED BALANCI BALANCES 9428271. 9352293.	.4 YRS. ES YEAR 1994 1993	0.2431E BALANCES 4748069. 4487859.	YEAR 1975 1974	65 BALANCES . 1253621 1166605	100.00 YEAR BA . 1956 5. 1955	ALANCES 458543. 429889.
SQ SIMUL YEAR 2013 2012 2011	30 ATED BALANCI BALANCES 9428271. 9352293. 9083757.	.4 YRS. ES YEAR 1994 1993 1992	0.2431E BALANCES 4748069. 4487859. 4117064.	YEAR 1975 1974 1973	65 BALANCES . 1253621 1166605 1061740	100.00 YEAR BA . 1956 5. 1955). 1954	ALANCES 458543. 429889. 406934.
SQ SIMUL YEAR 2013 2012 2011 2010	30 ATED BALANCI BALANCES 9428271. 9352293. 9083757. 8964069.	.4 YRS. ES YEAR 1994 1993 1992 1991	0.2431E BALANCES 4748069. 4487859. 4117064. 3863442.	YEAR 1975 1974 1973 1972	65 BALANCES . 1253621 1166605 1061740 977703	100.00 YEAR BA 1956 5. 1955 0. 1954 1. 1953	ALANCES 458543. 429889. 406934. 375638.
SQ SIMUL YEAR 2013 2012 2011 2010 2009	30 ATED BALANCI BALANCES 9428271. 9352293. 9083757. 8964069. 8723735.	.4 YRS. ES YEAR 1994 1993 1992 1991 1990	0.2431E BALANCES 4748069. 4487859. 4117064. 3863442. 3648164.	YEAR 1975 1974 1973 1972 1971	65 BALANCES . 1253621 1166605 1061740 977701 896894	100.00 YEAR BA 1956 5. 1955 0. 1954 1. 1953 1. 1952	ALANCES 458543. 429889. 406934. 375638. 352971.
SQ SIMUL YEAR 2013 2012 2011 2010 2009 2008	30 ATED BALANCI BALANCES 9428271. 9352293. 9083757. 8964069. 8723735. 8688576.	.4 YRS. ES YEAR 1994 1993 1992 1991 1990	0.2431E BALANCES 4748069. 4487859. 4117064. 3863442. 3648164. 3279002.	YEAR 1975 1974 1973 1972 1971 1970	65 BALANCES . 1253621 1166605 1061740 977701 896894 828076	100.00 YEAR Bi . 1956 5. 1955 0. 1954 1. 1953 1. 1952 5. 1951	ALANCES 458543. 429889. 406934. 375638. 352971. 334882.
SQ SIMUL YEAR 2013 2012 2011 2010 2009 2008 2007	30 ATED BALANCI BALANCES 9428271. 9352293. 9083757. 8964069. 8723735. 8688576. 8481508.	.4 YRS. ES YEAR 1994 1993 1992 1991 1990 1989 1988	0.2431E BALANCES 4748069. 4487859. 4117064. 3863442. 3648164. 3279002. 3013356.	YEAR 1975 1974 1973 1972 1971 1970 1969	65 BALANCES . 1253621 1166605 1061740 977701 896894 828076 795123	YEAR BA 1956 1955 1954 1953 1952 1951 1950	ALANCES 458543. 429889. 406934. 375638. 352971. 334882. 314947.
SQ SIMUL YEAR 2013 2012 2011 2010 2009 2008 2007 2006	30 ATED BALANCI BALANCES 9428271. 9352293. 9083757. 8964069. 8723735. 8688576. 8481508. 8590819.	4 YRS. ES YEAR 1994 1993 1992 1991 1990 1989 1988 1987	0.2431E BALANCES 4748069. 4487859. 4117064. 3863442. 3648164. 3279002. 3013356. 2873096.	YEAR 1975 1974 1973 1972 1971 1970 1969 1968	65 BALANCES . 1253621 1166605 1061740 977701 896894 828076 795123 783943	YEAR BA 1956 1955 1955 1954 1953 1952 1951 1950 1949	ALANCES 458543. 429889. 406934. 375638. 352971. 334882. 314947. 300038.
SQ SIMUL YEAR 2013 2012 2011 2010 2009 2008 2007 2006 2005	30 ATED BALANCI BALANCES 9428271. 9352293. 9083757. 8964069. 8723735. 8688576. 8481508. 8590819.	.4 YRS. ES YEAR 1994 1993 1992 1991 1990 1989 1988 1987 1986	0.2431E BALANCES 4748069. 4487859. 4117064. 3863442. 3648164. 3279002. 3013356. 2873096. 2643885.	YEAR 1975 1974 1973 1972 1971 1970 1969 1968 1967	65 BALANCES . 1253621 1166605 1061740 977701 896894 828076 795123 783943 744726	YEAR BA 1956 1955 1954 1953 1952 1951 1950 1949 1948	ALANCES 458543. 429889. 406934. 375638. 352971. 334882. 314947. 300038. 256361.
SQ SIMUL YEAR 2013 2012 2011 2010 2009 2008 2007 2006 2005 2004	30 ATED BALANCI BALANCES 9428271. 9352293. 9083757. 8964069. 8723735. 8688576. 8481508. 8590819. 8174631. 7777273.	.4 YRS. ES YEAR 1994 1993 1992 1991 1990 1989 1988 1987 1986 1985	0.2431E BALANCES 4748069. 4487859. 4117064. 3863442. 3648164. 3279002. 3013356. 2873096. 2643885. 2463805.	YEAR 1975 1974 1973 1972 1971 1970 1969 1968 1967	65 BALANCES . 1253621 1166605 1061740 977701 896894 828076 795123 783943 744726 709598	YEAR BA . 1956 5. 1955 0. 1954 1. 1953 1. 1952 5. 1951 8. 1949 5. 1948 8. 1947	ALANCES 458543. 429889. 406934. 375638. 352971. 334882. 314947. 300038. 256361. 150210.
SQ SIMUL YEAR 2013 2012 2011 2010 2009 2008 2007 2006 2005 2004 2003	30 ATED BALANCI BALANCES 9428271. 9352293. 9083757. 8964069. 8723735. 8688576. 8481508. 8590819. 8174631. 7777273. 7468003.	.4 YRS. ES YEAR 1994 1993 1992 1991 1990 1989 1988 1987 1986 1985 1984	0.2431E BALANCES 4748069. 4487859. 4117064. 3863442. 3648164. 3279002. 3013356. 2873096. 2643885. 2463805. 2323580.	YEAR 1975 1974 1973 1972 1971 1970 1969 1968 1966 1965	65 BALANCES . 1253621 1166605 1061740 977701 896894 828076 795123 783943 744726 709598	YEAR BA . 1956 5. 1955 0. 1954 1. 1953 1. 1952 5. 1951 8. 1950 8. 1949 5. 1948 8. 1947 1946	ALANCES 458543. 429889. 406934. 375638. 352971. 334882. 314947. 300038. 256361. 150210. 107011.
SQ SIMUL YEAR 2013 2012 2011 2010 2009 2008 2007 2006 2005 2004 2003 2002	30 ATED BALANCI BALANCES 9428271. 9352293. 9083757. 8964069. 8723735. 8688576. 8481508. 8590819. 8174631. 7777273. 7468003. 7206009.	14 YRS. ES YEAR 1994 1993 1992 1991 1990 1989 1988 1987 1986 1985 1984 1983	0.2431E BALANCES 4748069. 4487859. 4117064. 3863442. 3648164. 3279002. 3013356. 2873096. 2643885. 2463805. 2323580. 2269975.	YEAR 1975 1974 1973 1972 1971 1970 1969 1968 1967 1966 1965	65 BALANCES . 1253621 1166605 1061740 977703 896894 828076 795123 783943 744726 709598 686071 661388	YEAR BA . 1956 5. 1955 0. 1954 1. 1953 1. 1952 5. 1951 3. 1950 3. 1949 5. 1948 8. 1947 . 1946 8. 1945	ALANCES 458543. 429889. 406934. 375638. 352971. 334882. 314947. 300038. 256361. 150210. 107011. 93471.
SQ SIMUL YEAR 2013 2012 2011 2010 2009 2008 2007 2006 2005 2004 2003 2002 2001	30 ATED BALANCES 9428271. 9352293. 9083757. 8964069. 8723735. 8688576. 8481508. 8590819. 8174631. 7777273. 7468003. 7206009. 6927106.	14 YRS. ES YEAR 1994 1993 1992 1991 1990 1989 1988 1987 1986 1985 1984 1983 1982	0.2431E BALANCES 4748069. 4487859. 4117064. 3863442. 3648164. 3279002. 3013356. 2873096. 2643885. 2463805. 2323580. 2269975. 2136671.	YEAR 1975 1974 1973 1972 1971 1970 1969 1968 1967 1966 1965 1964	65 BALANCES . 1253621 1166605 1061740 977703 896894 828076 795123 783943 744726 709598 686071 661388 633248	YEAR BA 1956 1955 1955 1954 1953 1952 1951 1950 1949 1948 1947 1946 1945 1944	ALANCES 458543. 429889. 406934. 375638. 352971. 334882. 314947. 300038. 256361. 150210. 107011. 93471. 85076.
SQ SIMUL YEAR 2013 2012 2011 2010 2009 2008 2007 2006 2005 2004 2003 2002 2001 2000	30 ATED BALANCES 9428271. 9352293. 9083757. 8964069. 8723735. 8688576. 8481508. 8590819. 8174631. 7777273. 7468003. 7206009. 6927106. 6748238.	14 YRS. ES YEAR 1994 1993 1992 1991 1990 1989 1988 1987 1986 1985 1984 1983 1982 1981	0.2431E BALANCES 4748069. 4487859. 4117064. 3863442. 3648164. 3279002. 3013356. 2873096. 2643885. 2463805. 2323580. 2269975. 2136671. 2079472.	YEAR 1975 1974 1973 1972 1971 1970 1969 1968 1967 1966 1965 1964 1963	65 BALANCES . 1253621 1166605 1061740 977703 896894 828076 795123 783943 744726 709598 686071 661388 633248	YEAR BA 1956 1955 1955 1954 1953 1952 1951 1950 1949 1948 1947 1946 1945 1945 1944 1945 1944	ALANCES 458543. 429889. 406934. 375638. 352971. 334882. 314947. 300038. 256361. 150210. 107011. 93471. 85076. 83108.
SQ SIMUL YEAR 2013 2012 2011 2010 2009 2008 2007 2006 2005 2004 2003 2002 2001 2000 1999	30 ATED BALANCES 9428271. 9352293. 9083757. 8964069. 8723735. 8688576. 8481508. 8590819. 8174631. 7777273. 7468003. 7206009. 6927106. 6748238. 6466485.	14 YRS. ES YEAR 1994 1993 1992 1991 1990 1989 1988 1987 1986 1985 1984 1983 1982 1981 1980	0.2431E BALANCES 4748069. 4487859. 4117064. 3863442. 3648164. 3279002. 3013356. 2873096. 2643885. 2463805. 2323580. 2269975. 2136671. 2079472. 1956296.	YEAR 1975 1974 1973 1972 1971 1970 1969 1968 1967 1966 1965 1964 1963 1962	65 BALANCES . 1253621 1166605 1061740 977703 896894 828076 795123 783943 744726 709598 686071 661388 633248 609356	YEAR BA . 1956 5. 1955 0. 1954 1. 1953 1. 1952 5. 1951 3. 1950 3. 1949 5. 1948 8. 1947 . 1946 8. 1945 8. 1944 6. 1943 1. 1942	ALANCES 458543. 429889. 406934. 375638. 352971. 334882. 314947. 300038. 256361. 150210. 107011. 93471. 85076. 83108. 68792.
SQ SIMUL YEAR 2013 2012 2011 2010 2009 2008 2007 2006 2005 2004 2003 2002 2001 2000 1999 1998	30 ATED BALANCI BALANCES 9428271. 9352293. 9083757. 8964069. 8723735. 8688576. 8481508. 8590819. 8174631. 7777273. 7468003. 7206009. 6927106. 6748238. 6466485. 6067136.	14 YRS. ES YEAR 1994 1993 1992 1991 1990 1989 1988 1987 1986 1985 1984 1983 1982 1981 1980 1979	0.2431E BALANCES 4748069. 4487859. 4117064. 3863442. 3648164. 3279002. 3013356. 2873096. 2643885. 2463805. 2323580. 2269975. 2136671. 2079472. 1956296. 1876055.	YEAR 1975 1974 1973 1972 1971 1970 1968 1967 1966 1965 1964 1963 1962 1961 1960	65 BALANCES . 1253621 1166605 1061740 977703 896894 828076 795123 783943 744726 709598 686071 661388 633248 609356 590954	YEAR BA 1956 1956 1955 1953 1952 1952 1951 1950 1949 1948 1947 1946 1947 1946 1947 1946 1947 1946 1943 1942 1941	ALANCES 458543. 429889. 406934. 375638. 352971. 334882. 314947. 300038. 256361. 150210. 107011. 93471. 85076. 83108. 68792. 67880.
SQ SIMUL YEAR 2013 2012 2011 2010 2009 2008 2007 2006 2005 2004 2003 2002 2001 2000 1999 1998 1997	30 ATED BALANCI BALANCES 9428271. 9352293. 9083757. 8964069. 8723735. 8688576. 8481508. 8590819. 8174631. 7777273. 7468003. 7206009. 6927106. 6748238. 6466485. 6067136. 5765601.	14 YRS. ES YEAR 1994 1993 1992 1991 1990 1989 1988 1987 1986 1985 1984 1983 1982 1981 1980 1979 1978	0.2431E BALANCES 4748069. 4487859. 4117064. 3863442. 3648164. 3279002. 3013356. 2873096. 2643885. 2463805. 2323580. 2269975. 2136671. 2079472. 1956296. 1876055. 1745504.	YEAR 1975 1974 1973 1972 1971 1970 1969 1968 1967 1966 1965 1964 1963 1962 1961 1960 1959	65 BALANCES . 1253621 1166605 1061740 977703 896894 828076 795123 783943 744726 709598 686071 661388 633248 609356 590954 579214	YEAR BA 1956 1955 1955 1954 1952 1951 1950 1949 1949 1948 1947 1946 1947 1946 1947 1946 1943 1942 1941 1940	ALANCES 458543. 429889. 406934. 375638. 352971. 334882. 314947. 300038. 256361. 150210. 107011. 93471. 85076. 83108. 68792. 67880. 60248.
SQ SIMUL YEAR 2013 2012 2011 2010 2009 2008 2007 2006 2005 2004 2003 2002 2001 2000 1999 1998	30 ATED BALANCI BALANCES 9428271. 9352293. 9083757. 8964069. 8723735. 8688576. 8481508. 8590819. 8174631. 7777273. 7468003. 7206009. 6927106. 6748238. 6466485. 6067136.	14 YRS. ES YEAR 1994 1993 1992 1991 1990 1989 1988 1987 1986 1985 1984 1983 1982 1981 1980 1979	0.2431E BALANCES 4748069. 4487859. 4117064. 3863442. 3648164. 3279002. 3013356. 2873096. 2643885. 2463805. 2323580. 2269975. 2136671. 2079472. 1956296. 1876055.	YEAR 1975 1974 1973 1972 1971 1970 1968 1967 1966 1965 1964 1963 1962 1961 1959 1958	65 BALANCES . 1253621 1166605 1061740 977703 896894 828076 795123 783943 744726 709598 686071 661388 633248 609356 590954	YEAR BA 1956 1955 1955 1954 1952 1951 1950 1949 1949 1946 1947 1946 1947 1946 1947 1946 1947 1946 1943 1942 1941 1940 100	ALANCES 458543. 429889. 406934. 375638. 352971. 334882. 314947. 300038. 256361. 150210. 107011. 93471. 85076. 83108. 68792. 67880.

DISP	MEA	N	SSD		IV	REI	
LO	44	.3 YRS.	0.4679E	+12	28	84.	63
SIMUL	ATED BALANC	ES					
YEAR	BALANCES	YEAR	BALANCES	YEAR	BALANCES	YEAR	BALANCES
2013	9294015.	1994	4574187.	1975	114746	6. 1956	424948.
2012	9206441.	1993	4343318.	1974	106620:	1. 1955	400933.
2011	9002728.	1992	4002304.	1973	972498	3. 1954	382249.
2010	8875750.	1991	3780478.	1972	886338	3. 1953	354850.
2009	8671665.	1990	3600495.	1971	816005	5. 1952	335729.
2008	8589300.	1989	3242493.	1970	750233	1. 1951	320848.
2007	8362516.	1988	2977658.	1969	702009	9. 1950	303773.
2006	8224403.	1987	2843848.	1968	. 665496	6. 1949	291358.
2005	7772153.	1986	2633484.	1967	635402	2. 1948	249725.
2004	7385660.	1985	2458181.	1966	608986	6. 1947	145048.
2003	7070760.	1984	2326479.	1965	593804	4. 1946	102932.
2002	6806891.	1983	2271382.	1964	577107	7. 1945	90293.
2001	6538188.	1982	2143476.	1963	556589	9. 1944	82686.
2000	6370463.	1981	2094614.	1962	539961		81412.
1999	6113526.	1980	1976205.	1961	528481	l. 1942	67675.
1998	5746436.	1979	1904012.	1960	523324	4. 1941	67243.
1997	5479490.	1978	1750861.	1959	497021	L. 1940	59980.
1996	5131222.	1977	1627995.	1958	463036	5. 0	0.
1995	4807341.	1976	1280109.	1957	436776	s. o	
DISP	MEA	N	SSD		IV	REÍ	
DISP L1		N .5 YRS.	SSD 0.6166E	+12	IV 32	REÍ 95.	60
L1		.5 YRS.		+12			60
L1	37	.5 YRS.	0.6166E	+12 YEAR		95. YEAR	BALANCES
L1 SIMUL	37 ATED BALANCI	.5 YRS. ES	0.6166E	YEAR 1975	32 BALANCES , 1152970	95. YEAR). 1956	BALANCES 436620.
L1 SIMUL YEAR	37 ATED BALANCI BALANCES	.5 YRS. ES YEAR 1994 1993	0.6166E	YEAR 1975	32 BALANCES ,	95. YEAR D. 1956 D. 1955	BALANCES 436620. 411613.
L1 SIMUL YEAR 2013	37 ATED BALANCI BALANCES 9227973.	.5 YRS. ES YEAR 1994 1993 1992	0.6166E BALANCES 4599851.	YEAR 1975 1974 1973	32 BALANCES , 1152970	95. YEAR). 1956). 1955	BALANCES 436620. 411613. 391858.
L1 SIMUL YEAR 2013 2012	37 ATED BALANCI BALANCES 9227973. 9157092.	.5 YRS. ES YEAR 1994 1993	0.6166E BALANCES 4599851. 4368308.	YEAR 1975 1974 1973	32 BALANCES , 1152970 1072240	95. YEAR D. 1956 D. 1954 6. 1953	BALANCES 436620. 411613. 391858. 363345.
L1 SIMUL YEAR 2013 2012 2011	37 ATED BALANCI BALANCES 9227973. 9157092. 8968085.	.5 YRS. ES YEAR 1994 1993 1992 1991 1990	0.6166E BALANCES 4599851. 4368308. 4026707.	YEAR 1975 1974 1973 1972 1971	32 BALANCES , 1152970 1072240 979276 894034 824736	95. YEAR D. 1956 D. 1955 6. 1954 4. 1953	BALANCES 436620. 411613. 391858. 363345. 343075.
L1 SIMUL YEAR 2013 2012 2011 2010	37 ATED BALANCI BALANCES 9227973. 9157092. 8968085. 8853799.	.5 YRS. ES YEAR 1994 1993 1992 1991 1990 1989	0.6166E BALANCES 4599851. 4368308. 4026707. 3804261.	YEAR 1975 1974 1973 1972 1971	32 BALANCES , 1152970	95. YEAR 0. 1956 0. 1955 5. 1954 4. 1953 5. 1952 9. 1951	BALANCES 436620. 411613. 391858. 363345. 343075. 327033.
L1 SIMUL YEAR 2013 2012 2011 2010 2009	37 ATED BALANCI BALANCES 9227973. 9157092. 8968085. 8853799. 8660473.	.5 YRS. ES YEAR 1994 1993 1992 1991 1990	0.6166E BALANCES 4599851. 4368308. 4026707. 3804261. 3623576. 3265056. 2999747.	YEAR 1975 1974 1973 1972 1971 1970 1969	32 BALANCES , 1152970 1072240 979276 894034 824736	95. YEAR 0. 1956 0. 1955 6. 1954 4. 1953 6. 1952 9. 1951	BALANCES 436620. 411613. 391858. 363345. 343075. 327033. 308831.
L1 SIMUL YEAR 2013 2012 2011 2010 2009 2008	37 ATED BALANCI BALANCES 9227973. 9157092. 8968085. 8853799. 8660473. 8586918.	.5 YRS. ES YEAR 1994 1993 1992 1991 1990 1989	0.6166E BALANCES 4599851. 4368308. 4026707. 3804261. 3623576. 3265056.	YEAR 1975 1974 1973 1972 1971 1970 1969	32 BALANCES . 1152970 1072240 979276 894034 824736 760069	95. YEAR 0. 1956 0. 1955 6. 1954 4. 1953 6. 1952 9. 1951	BALANCES 436620. 411613. 391858. 363345. 343075. 327033. 308831.
L1 SIMUL YEAR 2013 2012 2011 2010 2009 2008 2007	37 ATED BALANCES 9227973. 9157092. 8968085. 8853799. 8660473. 8586918.	.5 YRS. ES YEAR 1994 1993 1992 1991 1990 1989 1988	0.6166E BALANCES 4599851. 4368308. 4026707. 3804261. 3623576. 3265056. 2999747.	YEAR 1975 1974 1973 1972 1971 1970 1969 1968	32 BALANCES . 1152970 1072240 979276 894034 824736 760069 712959	95. YEAR 0. 1956 0. 1955 6. 1954 4. 1953 6. 1952 9. 1951 9. 1949	BALANCES 436620. 411613. 391858. 363345. 343075. 327033. 308831. 295371.
L1 SIMUL YEAR 2013 2012 2011 2010 2009 2008 2007 2006	37 ATED BALANCES 9227973. 9157092. 8968085. 8853799. 8660473. 8586918. 8367348.	.5 YRS. ES YEAR 1994 1993 1992 1991 1990 1989 1988 1987	0.6166E BALANCES 4599851. 4368308. 4026707. 3804261. 3623576. 3265056. 2999747. 2865223.	YEAR 1975 1974 1973 1972 1971 1970 1969 1968 1967	32 BALANCES . 1152970 1072240 979276 894034 824736 760069 712959 677496	95. YEAR 0. 1956 0. 1955 5. 1954 4. 1953 6. 1952 9. 1951 9. 1949 8. 1948	BALANCES 436620. 411613. 391858. 363345. 343075. 327033. 308831. 295371. 252872.
L1 SIMUL YEAR 2013 2012 2011 2010 2009 2008 2007 2006 2005	37 ATED BALANCES 9227973. 9157092. 8968085. 8853799. 8660473. 8586918. 8367348. 8235047.	.5 YRS. ES YEAR 1994 1993 1992 1991 1990 1989 1988 1987 1986	0.6166E BALANCES 4599851. 4368308. 4026707. 3804261. 3623576. 3265056. 2999747. 2865223. 2653957.	YEAR 1975 1974 1973 1972 1971 1970 1969 1968 1967	32 BALANCES . 1152970 1072240 979276 894034 824736 760069 712959 677496 648343	95. YEAR 0. 1956 0. 1955 6. 1954 4. 1953 6. 1952 9. 1951 9. 1949 8. 1948 8. 1947	BALANCES 436620. 411613. 391858. 363345. 343075. 327033. 308831. 295371. 252872. 147607.
L1 SIMUL YEAR 2013 2012 2011 2010 2009 2008 2007 2006 2005 2004	37 ATED BALANCES 9227973. 9157092. 8968085. 8853799. 8660473. 8586918. 8367348. 8235047. 7787797. 7405565.	.5 YRS. ES YEAR 1994 1993 1992 1991 1990 1989 1988 1987 1986 1985	0.6166E BALANCES 4599851. 4368308. 4026707. 3804261. 3623576. 3265056. 2999747. 2865223. 2653957. 2477545.	YEAR 1975 1974 1973 1972 1971 1970 1969 1968 1967 1966	32 BALANCES , 1152970 1072240 979276 894034 824736 760069 712959 677496 648343 622723	95. YEAR D. 1956 D. 1954 4. 1953 6. 1952 9. 1951 9. 1949 8. 1948 8. 1947 1. 1946	BALANCES 436620. 411613. 391858. 363345. 343075. 327033. 308831. 295371. 252872. 147607. 105055.
L1 SIMUL YEAR 2013 2012 2011 2010 2009 2008 2007 2006 2005 2004 2003 2002 2001	37 ATED BALANCES 9227973. 9157092. 8968085. 8853799. 8660473. 8586918. 8367348. 8235047. 7787797. 7405565. 7093998. 6832458. 6565168.	.5 YRS. ES YEAR 1994 1993 1992 1991 1990 1989 1988 1987 1986 1985 1984 1983 1982	0.6166E BALANCES 4599851. 4368308. 4026707. 3804261. 3623576. 3265056. 2999747. 2865223. 2653957. 2477545. 2344431.	YEAR 1975 1974 1973 1972 1971 1970 1969 1968 1967 1966 1965 1964 1963	32 BALANCES , 1152970 1072240 979276 894034 824736 760069 712959 677496 648343 622723 608151 591873 571578	95. YEAR 0. 1956 5. 1954 4. 1953 5. 1952 9. 1951 9. 1948 8. 1946 8. 1944 8. 1944	BALANCES 436620. 411613. 391858. 363345. 343075. 327033. 308831. 295371. 252872. 147607. 105055. 92022. 84036.
L1 SIMUL YEAR 2013 2012 2011 2010 2009 2008 2007 2006 2005 2004 2003 2002 2001 2000	37 ATED BALANCES 9227973. 9157092. 8968085. 8853799. 8660473. 8586918. 8367348. 8235047. 7787797. 7405565. 7093998. 6832458.	.5 YRS. ES YEAR 1994 1993 1992 1991 1990 1989 1988 1987 1986 1985 1984 1983 1982 1981	0.6166E BALANCES 4599851. 4368308. 4026707. 3804261. 3623576. 3265056. 2999747. 2865223. 2653957. 2477545. 2344431. 2287539.	YEAR 1975 1974 1973 1972 1971 1970 1969 1968 1967 1966 1965 1964 1963 1962	32 BALANCES , 1152970 1072240 979276 894034 824736 760069 712959 677496 648343 622723 608153 591873	95. YEAR 0. 1956 5. 1954 4. 1953 5. 1952 9. 1951 9. 1948 8. 1948 8. 1944 6. 1943	BALANCES 436620. 411613. 391858. 363345. 343075. 327033. 308831. 295371. 252872. 147607. 105055. 92022. 84036. 82398.
L1 SIMUL YEAR 2013 2012 2011 2010 2009 2008 2007 2006 2005 2004 2003 2002 2001 2000 1999	37 ATED BALANCES 9227973. 9157092. 8968085. 8853799. 8660473. 8586918. 8367348. 8235047. 7787797. 7405565. 7093998. 6832458. 6565168.	SYRS. YEAR 1994 1993 1992 1991 1990 1989 1988 1987 1986 1985 1984 1983 1982 1981 1980	0.6166E BALANCES 4599851. 4368308. 4026707. 3804261. 3623576. 3265056. 2999747. 2865223. 2653957. 2477545. 2344431. 2287539. 2157637.	YEAR 1975 1974 1973 1972 1971 1970 1969 1968 1967 1966 1965 1964 1963 1962	32 BALANCES , 1152970 1072240 979276 894034 824736 760069 712959 677496 648343 622723 608151 591873 571578	95. YEAR 0. 1956 5. 1954 4. 1953 5. 1952 9. 1951 9. 1948 8. 1948 8. 1944 6. 1943 7. 1942	BALANCES 436620. 411613. 391858. 363345. 343075. 327033. 308831. 295371. 252872. 147607. 105055. 92022. 84036. 82398. 68337.
L1 SIMUL YEAR 2013 2012 2011 2010 2009 2008 2007 2006 2005 2004 2003 2002 2001 2000	37 ATED BALANCES 9227973. 9157092. 8968085. 8853799. 8660473. 8586918. 8367348. 8235047. 7787797. 7405565. 7093998. 6832458. 6565168. 6397980.	.5 YRS. ES YEAR 1994 1993 1992 1991 1990 1989 1988 1987 1986 1985 1984 1983 1982 1981 1980 1979	0.6166E BALANCES 4599851. 4368308. 4026707. 3804261. 3623576. 3265056. 2999747. 2865223. 2653957. 2477545. 2344431. 2287539. 2157637. 2106612.	YEAR 1975 1974 1973 1972 1971 1970 1968 1967 1966 1965 1964 1963 1962 1961	32 BALANCES , 1152970 1072240 979276 894034 824736 760069 712959 677496 648343 622723 608151 591873 571578 554975	95. YEAR 0. 1956 0. 1954 4. 1953 5. 1952 9. 1951 9. 1950 6. 1949 8. 1946 8. 1947 1. 1946 7. 1942	BALANCES 436620. 411613. 391858. 363345. 343075. 327033. 308831. 295371. 252872. 147607. 105055. 92022. 84036. 82398. 68337. 67619.
L1 SIMUL YEAR 2013 2012 2011 2010 2009 2008 2007 2006 2005 2004 2003 2002 2001 2000 1999	37 ATED BALANCES 9227973. 9157092. 8968085. 8853799. 8660473. 8586918. 8367348. 8235047. 7787797. 7405565. 7093998. 6832458. 6565168. 6397980. 6141037.	SYRS. YEAR 1994 1993 1992 1991 1990 1989 1988 1987 1986 1985 1984 1983 1982 1981 1980	0.6166E BALANCES 4599851. 4368308. 4026707. 3804261. 3623576. 3265056. 2999747. 2865223. 2653957. 2477545. 2344431. 2287539. 2157637. 2106612. 1986073.	YEAR 1975 1974 1973 1972 1971 1970 1968 1967 1966 1965 1964 1963 1962 1961	32 BALANCES , 1152970 1072240 979276 894034 824736 760069 712959 677496 648343 622723 608151 591873 571578 554975 5543317	95. YEAR 0. 1956 0. 1954 4. 1953 6. 1952 9. 1950 6. 1949 8. 1946 8. 1945 8. 1944 6. 1942 6. 1941	BALANCES 436620. 411613. 391858. 363345. 343075. 327033. 308831. 295371. 252872. 147607. 105055. 92022. 84036. 82398. 68337. 67619.
L1 SIMUL YEAR 2013 2012 2011 2010 2009 2008 2007 2006 2005 2004 2003 2002 2001 2000 1999 1998	37 ATED BALANCES 9227973. 9157092. 8968085. 8853799. 8660473. 8586918. 8367348. 8235047. 7787797. 7405565. 7093998. 6832458. 6565168. 6397980. 6141037. 5773778.	SYRS. YEAR 1994 1993 1992 1991 1990 1989 1988 1987 1986 1985 1984 1983 1982 1981 1980 1979 1978	0.6166E BALANCES 4599851. 4368308. 4026707. 3804261. 3623576. 3265056. 2999747. 2865223. 2653957. 2477545. 2344431. 2287539. 2157637. 2106612. 1986073. 1911923.	YEAR 1975 1974 1973 1972 1971 1970 1969 1968 1967 1966 1965 1964 1963 1962 1961 1960 1959	32 BALANCES, 1152970 1072240 979270 894034 824736 760069 712959 677496 648343 622723 608151 591873 571578 554975 554331	95. YEAR 0. 1956 0. 1954 4. 1953 6. 1952 9. 1951 9. 1950 6. 1949 8. 1946 8. 1945 7. 1942 6. 1940 1. 0	BALANCES 436620. 411613. 391858. 363345. 343075. 327033. 308831. 295371. 252872. 147607. 105055. 92022. 84036. 82398. 68337. 67619. 60132. 0.
L1 SIMUL YEAR 2013 2012 2011 2010 2009 2008 2007 2006 2005 2004 2003 2002 2001 2000 1999 1998 1997	37 ATED BALANCES 9227973. 9157092. 8968085. 8853799. 8660473. 8586918. 8367348. 8235047. 7787797. 7405565. 7093998. 6832458. 6565168. 6397980. 6141037. 5773778. 5506497.	SYRS. ES YEAR 1994 1993 1992 1991 1990 1989 1988 1987 1986 1985 1984 1983 1982 1981 1980 1979	0.6166E BALANCES 4599851. 4368308. 4026707. 3804261. 3623576. 3265056. 2999747. 2865223. 2653957. 2477545. 2344431. 2287539. 2157637. 2106612. 1986073. 1911923. 1757223.	YEAR 1975 1974 1973 1972 1971 1970 1968 1967 1966 1965 1964 1963 1962 1961 1959 1958	32 BALANCES, 1152970 1072240 979270 894034 824736 760069 712959 677496 648343 622723 608151 591873 571578 554975 554331	95. YEAR 0. 1956 0. 1954 4. 1953 6. 1952 9. 1951 9. 1950 6. 1949 8. 1946 8. 1945 7. 1942 6. 1940 1. 0	BALANCES 436620. 411613. 391858. 363345. 343075. 327033. 308831. 295371. 252872. 147607. 105055. 92022. 84036. 82398. 68337. 67619. 60132. 0.

DISP	MEA	N	SSD		IV	REI	
L2	33	.5 YRS.	0.7442E	+12	35	99.	.48
SIMUL	ATED BALANC	ES					
YEAR	BALANCES	YEAR	BALANCES	YEAR	BALANCES	YEAR	BALANCES
2013	9176701.	1994	4625762.	1975	115648	1. 1956	5 446784.
2012	9120417.	1993	4392446.	1974	107772	4. 1955	420603.
2011	8943898.	1992	4048622.	1973	98675	6. 1954	399697.
2010	8840120.	1991	3823555.	1972	90347	6. 1953	370067.
2009	8655501.	1990	3639894.	1971	83604	0. 1952	348730.
2008	8589010.	1989	3278341.	1970	77307	2. 1951	l 331684.
2007	8375100.	1988	3010157.	1969	72744	4. 1950	312558.
2006	8247303.	1987	2872913.	1968	69320	2. 1949	9 298273.
2005	7803763.	1986	2659210.	1967	66497	7. 1948	3 255078.
2004	7424719.	1985	2480737.	1966	63997	7. 1947	7 149301.
2003	7115804.	1984	2345931.	1965	62571		
2002	6856400.	1983	2287682.	1964	60942	2. 1945	93074.
2001	6590751.	1982	2156798.	1963	58881	8. 1944	84840.
2000	6424717.	1981	2105173.	1962	57163	5. 1943	82982.
1999	6168502.	1980	1984428.	1961	55915		
1998	5801685.	1979	1910467.	1960	55260		
1997	5534506.	1978	1756361.		52465	5 1940	
1996	5185600.	1977	1633496.		48886	7. (0.
1995	4860655.	1976	1286939.	1957	46067		0.
DISP	MEA	N	SSD		IV	REI	
DISP L3		N .9 YRS.	SSD 0.8082E	H12	IV 37	REI 100.	.00
L3		.9 YRS.		+12			.00
L3	30	.9 YRS.		+12 YEAR			.00 BALANCES
L3 SIMULA	30 ATED BALANC	.9 YRS. ES	0.8082E	YEAR	37	100. YEAR	BALANCES
L3 SIMULA YEAR	30 ATED BALANC BALANCES	.9 YRS. ES YEAR	0.8082E	YEAR 1975	37 BALANCES	100. YEAR 0. 1956	BALANCES 452986.
L3 SIMULA YEAR 2013	30 ATED BALANC BALANCES 9114028.	.9 YRS. ES YEAR 1994	0.8082E BALANCES 4636119.	YEAR 1975 1974	37 BALANCES 115524 107946	100. YEAR 0. 1956 9. 1955	BALANCES 6 452986. 5 425754.
L3 SIMULA YEAR 2013 2012	30 ATED BALANC BALANCES 9114028. 9067706. 8899312.	.9 YRS. ES YEAR 1994 1993	0.8082E BALANCES 4636119. 4399471.	YEAR 1975 1974 1973	37 BALANCES 115524	100. YEAR 0. 1956 9. 1955 5. 1954	BALANCES 6 452986. 5 425754. 4 403887.
L3 SIMULA YEAR 2013 2012 2011	30 ATED BALANC BALANCES 9114028. 9067706.	.9 YRS. ES YEAR 1994 1993 1992	0.8082E BALANCES 4636119. 4399471. 4052017.	YEAR 1975 1974 1973 1972	37 BALANCES 115524 107946 99136	YEAR 0. 1956 9. 1955 5. 1954 5. 1953	BALANCES 452986. 425754. 403887. 373414.
L3 SIMULA YEAR 2013 2012 2011 2010	30 ATED BALANCES BALANCES 9114028. 9067706. 8899312. 8802182.	.9 YRS. ES YEAR 1994 1993 1992 1991	0.8082E BALANCES 4636119. 4399471. 4052017. 3823295.	YEAR 1975 1974 1973 1972 1971	37 BALANCES 115524 107946 99136 91072	YEAR 0. 1956 9. 1955 5. 1954 5. 1953 8. 1952	BALANCES 452986. 425754. 403887. 373414. 2351365.
L3 SIMULA YEAR 2013 2012 2011 2010 2009	30 ATED BALANCES 9114028. 9067706. 8899312. 8802182. 8623150.	.9 YRS. ES YEAR 1994 1993 1992 1991 1990	0.8082E BALANCES 4636119. 4399471. 4052017. 3823295. 3636157.	YEAR 1975 1974 1973 1972 1971 1970	37 BALANCES 115524 107946 99136 91072 84560	YEAR 0. 1956 9. 1955 5. 1954 5. 1952 8. 1952 5. 1953	BALANCES 452986. 425754. 403887. 373414. 2351365. 333741.
L3 SIMULA YEAR 2013 2012 2011 2010 2009 2008	30 ATED BALANCES 9114028. 9067706. 8899312. 8802182. 8623150. 8561574.	.9 YRS. ES YEAR 1994 1993 1992 1991 1990	0.8082E BALANCES 4636119. 4399471. 4052017. 3823295. 3636157. 3271440.	YEAR 1975 1974 1973 1972 1971 1970 1969	37 BALANCES 115524 107946 99136 91072 84560 78455	YEAR 0. 1956 9. 1955 5. 1956 5. 1952 8. 1952 7. 1950	BALANCES 452986. 425754. 403887. 373414. 2351365. 1333741. 314155.
L3 SIMULA YEAR 2013 2012 2011 2010 2009 2008 2007	30 ATED BALANCES 9114028. 9067706. 8899312. 8802182. 8623150. 8561574. 8352260.	.9 YRS. ES YEAR 1994 1993 1992 1991 1990 1989 1988	0.8082E BALANCES 4636119. 4399471. 4052017. 3823295. 3636157. 3271440. 3000461.	YEAR 1975 1974 1973 1972 1971 1970 1969 1968	37 BALANCES 115524 107946 99136 91072 84560 78455 74038	YEAR 0. 1956 9. 1955 5. 1956 5. 1952 8. 1952 7. 1950 3. 1949	BALANCES 452986. 425754. 403887. 373414. 2351365. 333741. 314155. 299510.
L3 SIMULA YEAR 2013 2012 2011 2010 2009 2008 2007 2006	30 ATED BALANCES 9114028. 9067706. 8899312. 8802182. 8623150. 8561574. 8352260. 8229024.	.9 YRS. ES YEAR 1994 1993 1992 1991 1990 1989 1988 1987	0.8082E BALANCES 4636119. 4399471. 4052017. 3823295. 3636157. 3271440. 3000461. 2860832.	YEAR 1975 1974 1973 1972 1971 1970 1969 1968 1967	37 BALANCES 115524 107946 99136 91072 84560 78455 74038 70713	YEAR 0. 1956 9. 1955 5. 1956 5. 1952 6. 1952 7. 1950 3. 1948 2. 1948	BALANCES 452986. 425754. 403887. 373414. 2351365. 333741. 314155. 299510. 3256027. 150014.
L3 SIMULA YEAR 2013 2012 2011 2010 2009 2008 2007 2006 2005	30 ATED BALANCES 9114028. 9067706. 8899312. 8802182. 8623150. 8561574. 8352260. 8229024. 7790191.	.9 YRS. ES YEAR 1994 1993 1992 1991 1990 1989 1988 1987 1986	0.8082E BALANCES 4636119. 4399471. 4052017. 3823295. 3636157. 3271440. 3000461. 2860832. 2645186.	YEAR 1975 1974 1973 1972 1971 1970 1969 1968 1967	37 BALANCES 115524 107946 99136 91072 84560 78455 74038 70713	YEAR 0. 1956 9. 1955 5. 1956 5. 1957 7. 1950 3. 1948 7. 1947	BALANCES 452986. 425754. 403887. 373414. 2351365. 333741. 314155. 299510. 3256027. 150014.
L3 SIMULA YEAR 2013 2012 2011 2010 2009 2008 2007 2006 2005 2004	30 ATED BALANCES 9114028. 9067706. 8899312. 8802182. 8623150. 8561574. 8352260. 8229024. 7790191. 7416030.	.9 YRS. ES YEAR 1994 1993 1992 1991 1990 1989 1988 1987 1986 1985	0.8082E BALANCES 4636119. 4399471. 4052017. 3823295. 3636157. 3271440. 3000461. 2860832. 2645186. 2465266.	YEAR 1975 1974 1973 1972 1971 1970 1969 1968 1967 1966	37 BALANCES 115524 107946 99136 91072 84560 78455 74038 70713 67944 65456	YEAR 0. 1956 9. 1955 5. 1956 5. 1957 7. 1950 3. 1948 7. 1946 5. 1946	BALANCES 452986. 425754. 403887. 373414. 2351365. 333741. 314155. 299510. 3256027. 7150014.
L3 SIMULA YEAR 2013 2012 2011 2010 2009 2008 2007 2006 2005 2004 2003	30 ATED BALANCES 9114028. 9067706. 8899312. 8802182. 8623150. 8561574. 8352260. 8229024. 7790191. 7416030. 7112110.	.9 YRS. ES YEAR 1994 1993 1992 1991 1990 1989 1988 1987 1986 1985	0.8082E BALANCES 4636119. 4399471. 4052017. 3823295. 3636157. 3271440. 3000461. 2860832. 2645186. 2465266. 2329557.	YEAR 1975 1974 1973 1972 1971 1970 1969 1968 1967 1966 1965	37 BALANCES 115524 107946 99136 91072 84560 78455 74038 70713 67944 65456 64007	YEAR 0. 1956 9. 1955 5. 1956 5. 1957 7. 1950 3. 1948 2. 1946 5. 1946 2. 1948	BALANCES 4 452986. 4 425754. 4 403887. 3 373414. 2 351365. 3 33741. 3 14155. 9 299510. 8 256027. 7 150014. 5 106907. 9 3423.
L3 SIMULA YEAR 2013 2012 2011 2010 2009 2008 2007 2006 2005 2004 2003 2002	30 ATED BALANCES 9114028. 9067706. 8899312. 8802182. 8623150. 8561574. 8352260. 8229024. 7790191. 7416030. 7112110. 6857643.	.9 YRS. ES YEAR 1994 1993 1992 1991 1990 1989 1988 1987 1986 1985 1984 1983	0.8082E BALANCES 4636119. 4399471. 4052017. 3823295. 3636157. 3271440. 3000461. 2860832. 2645186. 2465266. 2329557. 2270985.	YEAR 1975 1974 1973 1972 1971 1970 1969 1968 1967 1966 1965 1964 1963	37 BALANCES 115524 107946 99136 91072 84560 78455 74038 70713 67944 65456 64007 62329	YEAR 0. 1956 9. 1955 5. 1956 5. 1957 7. 1956 3. 1942 2. 1946 5. 1946 6. 1944	BALANCES 452986. 425754. 403887. 373414. 2351365. 333741. 314155. 299510. 3256027. 7150014. 5106907. 93423. 485058.
L3 SIMULA YEAR 2013 2012 2011 2010 2009 2008 2007 2006 2005 2004 2003 2002 2001	30 ATED BALANCES 9114028. 9067706. 8899312. 8802182. 8623150. 8561574. 8352260. 8229024. 7790191. 7416030. 7112110. 6857643. 6596630.	.9 YRS. ES YEAR 1994 1993 1992 1991 1990 1989 1988 1987 1986 1985 1984 1983 1982	0.8082E BALANCES 4636119. 4399471. 4052017. 3823295. 3636157. 3271440. 3000461. 2860832. 2645186. 2465266. 2329557. 2270985. 2140369.	YEAR 1975 1974 1973 1972 1971 1970 1969 1968 1967 1966 1965 1964 1963	37 BALANCES 115524 107946 99136 91072 84560 78455 74038 70713 67944 65456 64007 62329 60200	YEAR 0. 1956 9. 1953 5. 1954 5. 1957 7. 1956 3. 1942 2. 1944 5. 1946 6. 1948	BALANCES 452986. 425754. 403887. 373414. 2351365. 333741. 314155. 299510. 3256027. 150014. 5106907. 93423. 485058. 83103.
L3 SIMULA YEAR 2013 2012 2011 2010 2009 2008 2007 2006 2005 2004 2003 2002 2001 2000	30 ATED BALANCES 9114028. 9067706. 8899312. 8802182. 8623150. 8561574. 8352260. 8229024. 7790191. 7416030. 7112110. 6857643. 6596630. 6434613.	.9 YRS. ES YEAR 1994 1993 1992 1991 1990 1989 1988 1987 1986 1985 1984 1983 1982 1981	0.8082E BALANCES 4636119. 4399471. 4052017. 3823295. 3636157. 3271440. 3000461. 2860832. 2645186. 2465266. 2329557. 2270985. 2140369. 2089597.	YEAR 1975 1974 1972 1971 1970 1969 1968 1967 1966 1965 1964 1963 1962 1961	37 BALANCES 115524 107946 99136 91072 84560 78455 74038 70713 67944 65456 64007 62329 60200 58400	YEAR 0. 1956 9. 1955 5. 1956 5. 1957 7. 1950 3. 1942 7. 1947 5. 1948 8. 1948 7. 1947	BALANCES 452986. 425754. 403887. 373414. 2351365. 333741. 314155. 299510. 3256027. 7150014. 5106907. 593423. 485058. 83103. 68791.
L3 SIMULA YEAR 2013 2012 2011 2010 2009 2008 2007 2006 2005 2004 2003 2002 2001 2000 1999	30 ATED BALANCES 9114028. 9067706. 8899312. 8802182. 8623150. 8561574. 8352260. 8229024. 7790191. 7416030. 7112110. 6857643. 6596630. 6434613. 6181488.	.9 YRS. ES YEAR 1994 1993 1992 1991 1990 1989 1988 1987 1986 1985 1984 1983 1982 1981	0.8082E BALANCES 4636119. 4399471. 4052017. 3823295. 3636157. 3271440. 3000461. 2860832. 2645186. 2465266. 2329557. 2270985. 2140369. 2089597. 1970269.	YEAR 1975 1974 1972 1971 1970 1969 1968 1967 1966 1965 1964 1963 1962 1961	37 BALANCES 115524 107946 99136 91072 84560 78455 74038 70713 67944 65456 64007 62329 60200 58400 57062	YEAR 0. 1956 9. 1953 5. 1954 5. 1953 8. 1952 7. 1956 3. 1942 2. 1944 7. 1946 6. 1944 8. 1943 8. 1943	BALANCES 452986. 425754. 403887. 373414. 2351365. 333741. 314155. 299510. 3256027. 7150014. 5106907. 593423. 485058. 83103. 68791. 67880.
L3 SIMULA YEAR 2013 2012 2011 2010 2009 2008 2007 2006 2005 2004 2003 2002 2001 2000 1999 1998	30 ATED BALANCES 9114028. 9067706. 8899312. 8802182. 8623150. 8561574. 8352260. 8229024. 7790191. 7416030. 7112110. 6857643. 6596630. 6434613. 6181488. 5816594.	.9 YRS. ES YEAR 1994 1993 1992 1991 1990 1989 1988 1987 1986 1985 1984 1983 1982 1981 1980 1979	0.8082E BALANCES 4636119. 4399471. 4052017. 3823295. 3636157. 3271440. 3000461. 2860832. 2645186. 2465266. 2329557. 2270985. 2140369. 2089597. 1970269. 1898241.	YEAR 1975 1974 1972 1971 1970 1969 1968 1967 1966 1965 1964 1963 1962 1960 1959	37 BALANCES 115524 107946 99136 91072 84560 78455 74038 70713 67944 65456 64007 62329 60200 58400 57062 56311	YEAR 0. 1956 9. 1953 5. 1954 5. 1953 8. 1952 7. 1956 3. 1942 2. 1944 6. 1944 8. 1943 7. 1947	BALANCES 452986. 425754. 403887. 373414. 2351365. 333741. 314155. 299510. 3256027. 7150014. 5106907. 593423. 485058. 83103. 68791. 67880.
L3 SIMULA YEAR 2013 2012 2011 2010 2009 2008 2007 2006 2005 2004 2003 2002 2001 2000 1999 1998 1997	30 ATED BALANCES 9114028. 9067706. 8899312. 8802182. 8623150. 8561574. 8352260. 8229024. 7790191. 7416030. 7112110. 6857643. 6596630. 6434613. 6181488. 5816594. 5550060.	.9 YRS. ES YEAR 1994 1993 1992 1991 1990 1989 1988 1987 1986 1985 1984 1983 1982 1981 1980 1979	0.8082E BALANCES 4636119. 4399471. 4052017. 3823295. 3636157. 3271440. 3000461. 2860832. 2645186. 2465266. 2329557. 2270985. 2140369. 2089597. 1970269. 1898241. 1746512.	YEAR 1975 1974 1972 1971 1970 1969 1968 1967 1966 1965 1964 1963 1960 1959 1958	37 BALANCES 115524 107946 99136 91072 84560 78455 74038 70713 67944 65456 64007 62329 60200 58400 57062 56311 53414	YEAR 0. 1956 9. 1953 5. 1954 5. 1953 8. 1952 7. 1956 3. 1942 2. 1946 6. 1944 8. 1943 7. 1946 6. ()	BALANCES 452986. 425754. 403887. 373414. 2351365. 333741. 314155. 299510. 3256027. 150014. 5106907. 93423. 485058. 83103. 68791. 67880. 60248.

DISP	MEA	N	SSD		IV	REI	•
L4	29	.5 YRS.	0.8553	E+12	38	100.0	00
SIMUL	ATED BALANC	ES					
YEAR	BALANCES	YEAR	BALANCES	YEAR	BALANCES Y	EAR 1	BALANCES
2013	9127985.	1994	4656637.	. 1975	1163444.	1956	456506.
2012	9081922.	1993	4413465.		1091263.		428526.
2011	8912497.	1992	4059872.	. 1973	1005938.	1954	406064.
2010	8814106.	1991	3825542.	. 1972	927061.		375115.
2009	8634680.	1990	3633446.		862718.		352680.
2008	8574497.	1989	3264522.		801715.		334736.
2007	8368854.	1988	2990163.		757180.		314884.
2006	8251490.	1987	2848028.		723408.		300015.
2005	7820189.	1986	2630760.		695202.		256355.
2004	7454160.	1985	2450039.		669812.		150209.
2003	7157708.	1984	2314251.		654719.		107011.
2002	6908749.	1983	2256209.	-	637116.		93471.
2001	6650518.	1982	2126675.		614730.	1944	85076.
2000	6488336.	1981	2077535.		595382.		83108.
1999	6232525.	1980	1960410.		580501.		68792.
1998	5863037.	1979	1891178.		571457.		67880.
1997	5590648.	1978	1742802.	1959	541024.		60248.
1996	5234566.	1977	1626454.	1958	502852.	0	0.
1995	4901026.	1976	1286879.	1957	472431.	0	0.
DIAD	14577	.,	202		T17	D	
DISP	MEA		SSD	1.0	IV	REI	20
L5	28	.8 YRS.	SSD 0.9367E	G+12	IV 40	REI 100.0	00
L5 SIMUL	28 ATED BALANC	.8 YRS. ES	0.9367E		40	100.0	
L5 SIMULA YEAR	28 ATED BALANC BALANCES	.8 YRS. ES YEAR	0.9367E	YEAR	40 BALANCES Y	100.0 EAR I	BALANCES
L5 SIMULA YEAR 2013	28 ATED BALANC BALANCES 9123979.	.8 YRS. ES YEAR 1994	0.9367E BALANCES .4678182.	YEAR 1975	40 BALANCES Y 1165170.	100.0 EAR I 1956	BALANCES 458318.
L5 SIMULA YEAR 2013 2012	28 ATED BALANC BALANCES 9123979. 9073565.	.8 YRS. ES YEAR 1994 1993	0.9367E BALANCES .4678182. 4428106.	YEAR 1975 1974	40 BALANCES Y 1165170. 1096979.	100.0 EAR I 1956 1955	BALANCES 458318. 429808.
L5 SIMULE YEAR 2013 2012 2011	28 ATED BALANC BALANCES 9123979. 9073565. 8898252.	.8 YRS. ES YEAR 1994 1993 1992	0.9367E BALANCES .4678182. 4428106. 4067583.	YEAR 1975 1974 1973	40 BALANCES Y 1165170. 1096979. 1014357.	100.0 EAR I 1956 1955 1954	BALANCES 458318. 429808. 406912.
L5 SIMULE YEAR 2013 2012 2011 2010	28 ATED BALANCES BALANCES 9123979. 9073565. 8898252. 8793990.	.8 YRS. ES YEAR 1994 1993 1992 1991	0.9367E BALANCES .4678182. 4428106. 4067583. 3826731.	YEAR 1975 1974 1973 1972	40 BALANCES Y 1165170. 1096979. 1014357. 936878.	100.0 EAR I 1956 1955 1954 1953	458318. 429808. 406912. 375634.
L5 SIMUL YEAR 2013 2012 2011 2010 2009	28 ATED BALANCES BALANCES 9123979. 9073565. 8898252. 8793990. 8610284.	.8 YRS. ES YEAR 1994 1993 1992 1991	0.9367E BALANCES .4678182. 4428106. 4067583. 3826731. 3628861.	YEAR 1975 1974 1973 1972 1971	40 BALANCES Y 1165170. 1096979. 1014357. 936878. 873009.	100.0 EAR I 1956 1955 1954 1953 1952	458318. 429808. 406912. 375634. 352971.
L5 SIMUL YEAR 2013 2012 2011 2010 2009 2008	28 ATED BALANCES BALANCES 9123979. 9073565. 8898252. 8793990. 8610284. 8549008.	.8 YRS. ES YEAR 1994 1993 1992 1991 1990	0.9367E BALANCES .4678182. 4428106. 4067583. 3826731. 3628861. 3255142.	YEAR 1975 1974 1973 1972 1971 1970	40 BALANCES Y 1165170. 1096979. 1014357. 936878. 873009. 812113.	100.0 EAR I 1956 1955 1954 1953 1952 1951	ALANCES 458318. 429808. 406912. 375634. 352971. 334882.
L5 SIMULA YEAR 2013 2012 2011 2010 2009 2008 2007	28 ATED BALANCES 9123979. 9073565. 8898252. 8793990. 8610284. 8549008.	.8 YRS. ES YEAR 1994 1993 1992 1991 1990 1989 1988	0.9367E BALANCES .4678182. 4428106. 4067583. 3826731. 3628861. 3255142. 2977084.	YEAR 1975 1974 1973 1972 1971 1970 1969	40 BALANCES Y 1165170. 1096979. 1014357. 936878. 873009. 812113. 767738.	100.0 EAR I 1956 1955 1954 1953 1952 1951 1950	ALANCES 458318. 429808. 406912. 375634. 352971. 334882. 314947.
L5 SIMULA YEAR 2013 2012 2011 2010 2009 2008 2007 2006	28 ATED BALANCES 9123979. 9073565. 8898252. 8793990. 8610284. 8549008. 8346427.	.8 YRS. ES YEAR 1994 1993 1992 1991 1990 1989 1988 1987	0.9367E BALANCES .4678182. 4428106. 4067583. 3826731. 3628861. 3255142. 2977084. 2832338.	YEAR 1975 1974 1973 1972 1971 1970 1969 1968	40 BALANCES Y 1165170. 1096979. 1014357. 936878. 873009. 812113. 767738. 734293.	100.0 EAR I 1956 1955 1954 1953 1952 1951 1950 1949	ALANCES 458318. 429808. 406912. 375634. 352971. 334882. 314947. 300038.
L5 SIMULA YEAR 2013 2012 2011 2010 2009 2008 2007 2006 2005	28 ATED BALANCES 9123979. 9073565. 8898252. 8793990. 8610284. 8549008. 8346427. 8236446. 7815720.	.8 YRS. ES YEAR 1994 1993 1992 1991 1990 1989 1988 1987	0.9367E BALANCES .4678182. 4428106. 4067583. 3826731. 3628861. 3255142. 2977084. 2832338. 2613407.	YEAR 1975 1974 1973 1972 1971 1970 1969 1968 1967	40 BALANCES Y 1165170. 1096979. 1014357. 936878. 873009. 812113. 767738. 734293. 706398.	100.0 FEAR I 1956 1955 1954 1953 1952 1951 1950 1949 1948	458318. 429808. 406912. 375634. 352971. 334882. 314947. 300038. 256361.
L5 SIMULA YEAR 2013 2012 2011 2010 2009 2008 2007 2006 2005 2004	28 ATED BALANCES 9123979. 9073565. 8898252. 8793990. 8610284. 8549008. 8346427. 8236446. 7815720. 7461547.	.8 YRS. ES YEAR 1994 1993 1992 1991 1990 1989 1988 1987 1986 1985	0.9367E BALANCES .4678182. 4428106. 4067583. 3826731. 3628861. 3255142. 2977084. 2832338. 2613407. 2431774.	YEAR 1975 1974 1973 1972 1971 1970 1969 1968 1967	40 BALANCES Y 1165170. 1096979. 1014357. 936878. 873009. 812113. 767738. 734293. 706398. 681033.	100.0 FEAR I 1956 1955 1954 1953 1952 1951 1950 1949 1948 1947	ALANCES 458318. 429808. 406912. 375634. 352971. 334882. 314947. 300038. 256361. 150210.
L5 SIMULA YEAR 2013 2012 2011 2010 2009 2008 2007 2006 2005 2004 2003	28 ATED BALANCES 9123979. 9073565. 8898252. 8793990. 8610284. 8549008. 8346427. 8236446. 7815720. 7461547. 7176218.	.8 YRS. ES YEAR 1994 1993 1992 1991 1990 1989 1988 1987 1986 1985	0.9367E BALANCES .4678182. 4428106. 4067583. 3826731. 3628861. 3255142. 2977084. 2832338. 2613407. 2431774. 2295608.	YEAR 1975 1974 1973 1972 1971 1970 1969 1968 1967 1966	40 BALANCES Y 1165170. 1096979. 1014357. 936878. 873009. 812113. 767738. 734293. 706398. 681033. 665477.	100.0 TEAR I 1956 1955 1954 1953 1952 1951 1950 1949 1948 1947	ALANCES 458318. 429808. 406912. 375634. 352971. 334882. 314947. 300038. 256361. 150210. 107011.
L5 SIMULA YEAR 2013 2012 2011 2010 2009 2008 2007 2006 2005 2004 2003 2002	28 ATED BALANCES 9123979. 9073565. 8898252. 8793990. 8610284. 8549008. 8346427. 8236446. 7815720. 7461547. 7176218. 6936161.	.8 YRS. ES YEAR 1994 1993 1992 1991 1990 1989 1988 1987 1986 1985 1984 1983	0.9367E BALANCES .4678182. 4428106. 4067583. 3826731. 3628861. 3255142. 2977084. 2832338. 2613407. 2431774. 2295608. 2237583.	YEAR 1975 1974 1973 1972 1971 1970 1969 1968 1967 1966 1965 1964	40 BALANCES Y 1165170. 1096979. 1014357. 936878. 873009. 812113. 767738. 734293. 706398. 681033. 665477. 646915.	100.0 TEAR I 1956 1955 1954 1953 1952 1951 1950 1949 1948 1947 1946 1945	ALANCES 458318. 429808. 406912. 375634. 352971. 334882. 314947. 300038. 256361. 150210. 107011. 93471.
L5 SIMULA YEAR 2013 2012 2011 2010 2009 2008 2007 2006 2005 2004 2003 2002	28 ATED BALANCES 9123979. 9073565. 8898252. 8793990. 8610284. 8549008. 8346427. 8236446. 7815720. 7461547. 7176218. 6936161. 6684157.	.8 YRS. ES YEAR 1994 1993 1992 1991 1990 1989 1988 1987 1986 1985 1984 1983 1982	0.9367E BALANCES .4678182. 4428106. 4067583. 3826731. 3628861. 3255142. 2977084. 2832338. 2613407. 2431774. 2295608. 2237583. 2108386.	YEAR 1975 1974 1973 1972 1971 1970 1969 1968 1967 1966 1965 1964 1963	40 BALANCES Y 1165170. 1096979. 1014357. 936878. 873009. 812113. 767738. 734293. 706398. 681033. 665477. 646915. 623246.	100.0 TEAR I 1956 1955 1954 1953 1952 1951 1950 1949 1948 1947 1946 1945 1944	### ALANCES 458318. 429808. 406912. 375634. 352971. 334882. 314947. 300038. 256361. 150210. 107011. 93471. 85076.
L5 SIMULA YEAR 2013 2012 2011 2010 2009 2008 2007 2006 2005 2004 2003 2002 2001 2000	28 ATED BALANCES 9123979. 9073565. 8898252. 8793990. 8610284. 8549008. 8346427. 8236446. 7815720. 7461547. 7176218. 6936161. 6684157. 6525691.	.8 YRS. ES YEAR 1994 1993 1992 1991 1990 1989 1988 1987 1986 1985 1984 1983 1982	0.9367E BALANCES .4678182. 4428106. 4067583. 3826731. 3628861. 3255142. 2977084. 2832338. 2613407. 2431774. 2295608. 2237583. 2108386. 2059923.	YEAR 1975 1974 1973 1972 1971 1970 1969 1968 1967 1966 1965 1964 1963	40 BALANCES Y 1165170. 1096979. 1014357. 936878. 873009. 812113. 767738. 734293. 706398. 681033. 665477. 646915. 623246. 602524.	100.0 TEAR I 1956 1955 1954 1953 1952 1951 1950 1949 1948 1947 1946 1945 1944 1943	458318. 429808. 406912. 375634. 352971. 334882. 314947. 300038. 256361. 150210. 107011. 93471. 85076. 83108.
L5 SIMULE YEAR 2013 2012 2011 2010 2009 2008 2007 2006 2005 2004 2003 2002 2001 2000 1999	28 ATED BALANCES 9123979. 9073565. 8898252. 8793990. 8610284. 8549008. 8346427. 8236446. 7815720. 7461547. 7176218. 6936161. 6684157. 6525691.	.8 YRS. ES YEAR 1994 1993 1992 1991 1990 1989 1988 1987 1986 1985 1984 1983 1982 1981	0.9367E BALANCES .4678182. 4428106. 4067583. 3826731. 3628861. 3255142. 2977084. 2832338. 2613407. 2431774. 2295608. 2237583. 2108386. 2059923. 1943963.	YEAR 1975 1974 1973 1972 1971 1970 1969 1968 1967 1966 1965 1964 1963 1962 1961	40 BALANCES Y 1165170. 1096979. 1014357. 936878. 873009. 812113. 767738. 734293. 706398. 681033. 665477. 646915. 623246. 602524. 586375.	100.0 TEAR I 1956 1955 1954 1952 1951 1950 1949 1948 1947 1946 1945 1944 1943 1942	ALANCES 458318. 429808. 406912. 375634. 352971. 334882. 314947. 300038. 256361. 150210. 107011. 93471. 85076. 83108. 68792.
L5 SIMULE YEAR 2013 2012 2011 2010 2009 2008 2007 2006 2005 2004 2003 2002 2001 2000 1999 1998	28 ATED BALANCES 9123979. 9073565. 8898252. 8793990. 8610284. 8549008. 8346427. 8236446. 7815720. 7461547. 7176218. 6936161. 6684157. 6525691. 6271514. 5901833.	.8 YRS. ES YEAR 1994 1993 1992 1991 1990 1989 1988 1987 1986 1985 1984 1983 1982 1981 1980	0.9367E BALANCES .4678182. 4428106. 4067583. 3826731. 3628861. 3255142. 2977084. 2832338. 2613407. 2431774. 2295608. 2237583. 2108386. 2059923. 1943963. 1876630.	YEAR 1975 1974 1973 1972 1971 1970 1969 1968 1967 1966 1965 1964 1963 1962 1961	40 BALANCES Y 1165170. 1096979. 1014357. 936878. 873009. 812113. 767738. 734293. 706398. 681033. 665477. 646915. 623246. 602524. 586375. 576253.	100.0 TEAR I 1956 1954 1953 1952 1951 1950 1949 1948 1947 1946 1945 1944 1943 1942 1941	### ALANCES 458318. 429808. 406912. 375634. 352971. 334882. 314947. 300038. 256361. 150210. 107011. 93471. 85076. 83108. 68792. 67880.
L5 SIMULE YEAR 2013 2012 2011 2010 2009 2008 2007 2006 2005 2004 2003 2002 2001 2000 1999 1998 1997	28 ATED BALANCES 9123979. 9073565. 8898252. 8793990. 8610284. 8549008. 8346427. 8236446. 7815720. 7461547. 7176218. 6936161. 6684157. 6525691. 6271514. 5901833. 5627489.	.8 YRS. ES YEAR 1994 1993 1992 1991 1990 1989 1988 1987 1986 1985 1984 1983 1982 1981 1980 1979	0.9367E BALANCES .4678182. 4428106. 4067583. 3826731. 3628861. 3255142. 2977084. 2832338. 2613407. 2431774. 2295608. 2237583. 2108386. 2059923. 1943963. 1876630. 1731141.	YEAR 1975 1974 1973 1972 1971 1970 1969 1968 1967 1966 1965 1964 1963 1962 1961 1960 1959	40 BALANCES Y 1165170. 1096979. 1014357. 936878. 873009. 812113. 767738. 734293. 706398. 681033. 665477. 646915. 623246. 602524. 586375. 576253. 544918.	100.0 TEAR I 1956 1954 1953 1952 1951 1950 1949 1948 1947 1946 1945 1944 1943 1942 1941 1940	### ALANCES 458318. 429808. 406912. 375634. 352971. 334882. 314947. 300038. 256361. 150210. 107011. 93471. 85076. 83108. 68792. 67880. 60248.
L5 SIMULA YEAR 2013 2012 2011 2010 2009 2008 2007 2006 2005 2004 2003 2002 2001 2000 1999 1998	28 ATED BALANCES 9123979. 9073565. 8898252. 8793990. 8610284. 8549008. 8346427. 8236446. 7815720. 7461547. 7176218. 6936161. 6684157. 6525691. 6271514. 5901833.	.8 YRS. ES YEAR 1994 1993 1992 1991 1990 1989 1988 1987 1986 1985 1984 1983 1982 1981 1980	0.9367E BALANCES .4678182. 4428106. 4067583. 3826731. 3628861. 3255142. 2977084. 2832338. 2613407. 2431774. 2295608. 2237583. 2108386. 2059923. 1943963. 1876630.	YEAR 1975 1974 1973 1972 1971 1970 1969 1968 1967 1966 1965 1964 1963 1962 1961 1960 1959	40 BALANCES Y 1165170. 1096979. 1014357. 936878. 873009. 812113. 767738. 734293. 706398. 681033. 665477. 646915. 623246. 602524. 586375. 576253.	100.0 TEAR I 1956 1955 1954 1952 1951 1950 1949 1948 1947 1946 1945 1944 1943 1942 1941 1940	### ALANCES 458318. 429808. 406912. 375634. 352971. 334882. 314947. 300038. 256361. 150210. 107011. 93471. 85076. 83108. 68792. 67880.

DISP	MĖA	N	· SSD		IV	REI	
R1	37	.0 YRS.	0.5100E	+12	29	100.	00
SIMUL	ATED BALANC	ES					
YEAR	BALANCES	YEAR	BALANCES	YEAR	BALANCES	YEAR	BALANCES
2013	9288216.	1994	4578762.	1975	1160919	. 1956	427105.
2012	9203509.	1993	4348413.	1974	1079929	. 1955	402462.
2011	9001902.	1992	4007993.	1973	. 986401	. 1954	383223.
2010	8876263.	1991	3786652.	1972	900255	. 1953	355346.
2009	8672984.	1990	3607383.	1971	829767	. 1952	335811.
2008	8591105.	1989	3250165.	1970	763674	. 1951	320620.
2007	8364838.	1988	2985720.	1969	714963	. 1950	303363.
2006	8227377.	1987	2852165.	1968	677826	. 1949	290929.
2 0 05	7775917.	1986	2642074.	1967	646997	. 1948	249446.
2004	7389673.	1985	2466844.	1966	619754	. 1947	144905.
2003	7074615.	1984	2335058.	1965	603677	. 1946	102757.
2002	6810399.	1983	2279904.	1964	586059	. 1945	
2001	6541276.	1982	2152080.	1963	564595	. 1944	82373.
2000	6373269.	1981	2103400.	1962	547006	. 1943	81071.
1999	6116481.	1980	1985423.	1961	534578	. 1942	67343.
1998	5749687.	1979	1913894.	1960	528536	. 1941	66948.
1997	5483043.	1978	1761693.	1959	501426	. 1940	59786.
1996	5135193.	1977	1639980.	1958	466664	. 0	0.
1995	4811622.	1976	1293124.	1957	439641	. 0	0.
				•			
DISP	MEA	N	SSD		IV	REI	
DISP R2		N .8 YRS.	SSD 0.5876E	+12	IV 31	REI 100.	00
R2 SIMUL	32 ATED BALANC	.8 YRS. ES	0.5876E		31	100.	00
R2 SIMUL YEAR	32 ATED BALANC BALANCES	.8 YRS. ES YEAR	0.5876E	YEAR	31 BALANCES	100. YEAR	BALANCES
R2 SIMUL YEAR 2013	32 ATED BALANC BALANCES 9222169.	.8 YRS. ES YEAR 1994	0.5876E BALANCES 4586165.	YEAR 1975	31 BALANCES 1171339	100. YEAR . 1956	BALANCES 439119.
R2 SIMUL YEAR 2013 2012	32 ATED BALANC BALANCES 9222169. 9157307.	.8 YRS. ES YEAR 1994 1993	0.5876E BALANCES 4586165. 4353710.	YEAR 1975 1974	31 BALANCES 1171339 1091706	100. YEAR . 1956 . 1955	BALANCES 439119. 413352.
R2 SIMUL YEAR 2013 2012 2011	32 ATED BALANC BALANCES 9222169.	.8 YRS. ES YEAR 1994 1993 1992	0.5876E BALANCES 4586165. 4353710. 4011610.	YEAR 1975 1974 1973	31 BALANCES 1171339	100. YEAR . 1956 . 1954	BALANCES 439119. 413352. 392977.
R2 SIMUL YEAR 2013 2012 2011 2010	32 ATED BALANC BALANCES 9222169. 9157307. 8972826. 8861694.	.8 YRS. ES YEAR 1994 1993 1992	0.5876E BALANCES 4586165. 4353710. 4011610. 3789064.	YEAR 1975 1974 1973 1972	31 BALANCES 1171339 1091706 999448 914511	100. YEAR . 1956 . 1955 . 1954 . 1953	BALANCES 439119. 413352. 392977. 363971.
R2 SIMUL YEAR 2013 2012 2011 2010 2009	32 ATED BALANC BALANCES 9222169. 9157307. 8972826. 8861694. 8670340.	.8 YRS. ES YEAR 1994 1993 1992 1991	0.5876E BALANCES 4586165. 4353710. 4011610. 3789064. 3608791.	YEAR 1975 1974 1973 1972 1971	31 BALANCES 1171339 1091706 999448 914511 845138	100. YEAR . 1956 . 1954 . 1953 . 1952	BALANCES 439119. 413352. 392977. 363971. 343327.
R2 SIMUL YEAR 2013 2012 2011 2010 2009 2008	32 ATED BALANC BALANCES 9222169. 9157307. 8972826. 8861694. 8670340. 8597786.	.8 YRS. ES YEAR 1994 1993 1992 1991 1990	0.5876E BALANCES 4586165. 4353710. 4011610. 3789064. 3608791. 3251083.	YEAR 1975 1974 1973 1972 1971 1970	31 BALANCES 1171339 1091706 999448 914511 845138 780040	100. YEAR . 1956 . 1955 . 1954 . 1953 . 1952	BALANCES 439119. 413352. 392977. 363971. 343327. 327033.
R2 SIMUL YEAR 2013 2012 2011 2010 2009 2008 2007	32 ATED BALANC BALANCES 9222169. 9157307. 8972826. 8861694. 8670340. 8597786. 8378401.	.8 YRS. ES YEAR 1994 1993 1992 1991 1990 1989	0.5876E BALANCES 4586165. 4353710. 4011610. 3789064. 3608791. 3251083. 2986864.	YEAR 1975 1974 1973 1972 1971 1970 1969	31 BALANCES 1171339 1091706 999448 914511 845138 780040 732181	100. YEAR . 1956 . 1954 . 1953 . 1952 . 1951	BALANCES 439119. 413352. 392977. 363971. 343327. 327033. 308686.
R2 SIMUL YEAR 2013 2012 2011 2010 2009 2008 2007 2006	32 ATED BALANC BALANCES 9222169. 9157307. 8972826. 8861694. 8670340. 8597786. 8378401. 8245642.	.8 YRS. ES YEAR 1994 1993 1992 1991 1990 1989 1988 1987	0.5876E BALANCES 4586165. 4353710. 4011610. 3789064. 3608791. 3251083. 2986864. 2853813.	YEAR 1975 1974 1973 1972 1971 1970 1969 1968	31 BALANCES 1171339 1091706 999448 914511 845138 780040 732181 695708	100. YEAR . 1956 . 1954 . 1953 . 1952 . 1951 . 1950	BALANCES 439119. 413352. 392977. 363971. 343327. 327033. 308686. 295178.
R2 SIMUL YEAR 2013 2012 2011 2010 2009 2008 2007 2006 2005	32 ATED BALANC BALANCES 9222169. 9157307. 8972826. 8861694. 8670340. 8597786. 8378401. 8245642. 7797330.	.8 YRS. ES YEAR 1994 1993 1992 1991 1990 1989 1988 1987 1986	0.5876E BALANCES 4586165. 4353710. 4011610. 3789064. 3608791. 3251083. 2986864. 2853813. 2644401.	YEAR 1975 1974 1973 1972 1971 1970 1969 1968 1967	31 BALANCES 1171339 1091706 999448 914511 845138 780040 732181 695708 665341	100. YEAR . 1956 . 1954 . 1953 . 1952 . 1951 . 1949 . 1948	BALANCES 439119. 413352. 392977. 363971. 343327. 327033. 308686. 295178. 252695.
R2 SIMUL YEAR 2013 2012 2011 2010 2009 2008 2007 2006 2005 2004	32 ATED BALANCES 9222169. 9157307. 8972826. 8861694. 8670340. 8597786. 8378401. 8245642. 7797330. 7413372.	.8 YRS. ES YEAR 1994 1993 1992 1991 1990 1989 1988 1987 1986 1985	0.5876E BALANCES 4586165. 4353710. 4011610. 3789064. 3608791. 3251083. 2986864. 2853813. 2644401. 2470118.	YEAR 1975 1974 1973 1972 1971 1970 1969 1968 1967	31 BALANCES 1171339 1091706 999448 914511 845138 780040 732181 695708 665341 638355	100. YEAR . 1956 . 1954 . 1953 . 1952 . 1951 . 1950 . 1949 . 1948	HALANCES 439119. 413352. 392977. 363971. 343327. 327033. 308686. 295178. 252695. 147427.
R2 SIMUL YEAR 2013 2012 2011 2010 2009 2008 2007 2006 2005 2004 2003	32 ATED BALANC BALANCES 9222169. 9157307. 8972826. 8861694. 8670340. 8597786. 8378401. 8245642. 7797330. 7413372. 7099635.	.8 YRS. ES YEAR 1994 1993 1992 1991 1990 1989 1988 1987 1986 1985	0.5876E BALANCES 4586165. 4353710. 4011610. 3789064. 3608791. 3251083. 2986864. 2853813. 2644401. 2470118. 2339391.	YEAR 1975 1974 1973 1972 1971 1970 1969 1968 1966 1965	31 BALANCES 1171339 1091706 999448 914511 845138 780040 732181 695708 665341 638355 622322	100. YEAR . 1956 . 1954 . 1953 . 1952 . 1951 . 1950 . 1949 . 1947	HALANCES 439119. 413352. 392977. 363971. 343327. 327033. 308686. 295178. 252695. 147427. 104830.
R2 SIMUL YEAR 2013 2012 2011 2010 2009 2008 2007 2006 2005 2004 2003 2002	32 ATED BALANCES 9222169. 9157307. 8972826. 8861694. 8670340. 8597786. 8378401. 8245642. 7797330. 7413372. 7099635. 6835696.	.8 YRS. ES YEAR 1994 1993 1992 1991 1990 1989 1988 1987 1986 1985 1984 1983	0.5876E BALANCES 4586165. 4353710. 4011610. 3789064. 3608791. 3251083. 2986864. 2853813. 2644401. 2470118.	YEAR 1975 1974 1973 1972 1971 1970 1969 1968 1967 1966 1965	31 BALANCES 1171339 1091706 999448 914511 845138 780040 732181 695708 665341 638355	100. YEAR . 1956 . 1954 . 1953 . 1952 . 1951 . 1950 . 1949 . 1947	HALANCES 439119. 413352. 392977. 363971. 343327. 327033. 308686. 295178. 252695. 147427. 104830. 91763.
R2 SIMUL YEAR 2013 2012 2011 2010 2009 2008 2007 2006 2005 2004 2003 2002 2001	32 ATED BALANCES 9222169. 9157307. 8972826. 8861694. 8670340. 8597786. 8378401. 8245642. 7797330. 7413372. 7099635. 6835696. 6565888.	.8 YRS. ES YEAR 1994 1993 1992 1991 1990 1989 1988 1987 1986 1985 1984 1983	0.5876E BALANCES 4586165. 4353710. 4011610. 3789064. 3608791. 3251083. 2986864. 2853813. 2644401. 2470118. 2339391.	YEAR 1975 1974 1973 1972 1971 1970 1968 1967 1966 1965 1964	31 BALANCES 1171339 1091706 999448 914511 845138 780040 732181 695708 665341 638355 622322	100. YEAR . 1956 . 1954 . 1953 . 1952 . 1951 . 1950 . 1949 . 1946 . 1945	HALANCES 439119. 413352. 392977. 363971. 343327. 327033. 308686. 295178. 252695. 147427. 104830. 91763. 83769.
R2 SIMUL YEAR 2013 2012 2011 2010 2009 2008 2007 2006 2005 2004 2003 2002 2001 2000	32 ATED BALANCES 9222169. 9157307. 8972826. 8861694. 8670340. 8597786. 8378401. 8245642. 7797330. 7413372. 7099635. 6835696. 6565888. 6396210.	.8 YRS. ES YEAR 1994 1993 1992 1991 1990 1989 1988 1987 1986 1985 1984 1983 1982 1981	0.5876E BALANCES 4586165. 4353710. 4011610. 3789064. 3608791. 3251083. 2986864. 2853813. 2644401. 2470118. 2339391. 2285164. 2158125. 2110079.	YEAR 1975 1974 1973 1972 1971 1970 1968 1967 1966 1965 1964 1963	31 BALANCES 1171339 1091706 999448 914511 845138 780040 732181 695708 665341 638355 622322 604535 582719 564615	100. YEAR . 1956 . 1954 . 1953 . 1952 . 1951 . 1950 . 1949 . 1946 . 1944 . 1944	### BALANCES 439119. 413352. 392977. 363971. 343327. 327033. 308686. 295178. 252695. 147427. 104830. 91763. 83769. 82152.
R2 SIMUL YEAR 2013 2012 2011 2010 2009 2008 2007 2006 2005 2004 2003 2002 2001 2000 1999	32 ATED BALANCES 9222169. 9157307. 8972826. 8861694. 8670340. 8597786. 8378401. 8245642. 7797330. 7413372. 7099635. 6835696. 6565888. 6396210. 6136911.	.8 YRS. ES YEAR 1994 1993 1992 1991 1990 1989 1988 1987 1986 1985 1984 1983 1982 1981	0.5876E BALANCES 4586165. 4353710. 4011610. 3789064. 3608791. 3251083. 2986864. 2853813. 2644401. 2470118. 2339391. 2285164. 2158125. 2110079. 1992567.	YEAR 1975 1974 1973 1972 1971 1970 1968 1967 1966 1965 1964 1963 1962	31 BALANCES 1171339 1091706 999448 914511 845138 780040 732181 695708 665341 638355 622322 604535 582719 564615 551511	100. YEAR . 1956 . 1954 . 1953 . 1952 . 1951 . 1950 . 1949 . 1946 . 1944 . 1943	### BALANCES 439119. 413352. 392977. 363971. 343327. 327033. 308686. 295178. 252695. 147427. 104830. 91763. 83769. 82152. 68132.
R2 SIMUL YEAR 2013 2012 2011 2010 2009 2008 2007 2006 2005 2004 2003 2002 2001 2000 1999 1998	32 ATED BALANCES 9222169. 9157307. 8972826. 8861694. 8670340. 8597786. 8378401. 8245642. 7797330. 7413372. 7099635. 6835696. 6565888. 6396210. 6136911. 5767348.	.8 YRS. ES YEAR 1994 1993 1992 1991 1990 1989 1988 1987 1986 1985 1984 1983 1982 1981 1980	0.5876E BALANCES 4586165. 4353710. 4011610. 3789064. 3608791. 3251083. 2986864. 2853813. 2644401. 2470118. 2339391. 2285164. 2158125. 2110079. 1992567. 1921386.	YEAR 1975 1974 1973 1972 1971 1970 1969 1968 1967 1966 1965 1964 1963 1962	31 BALANCES 1171339 1091706 999448 914511 845138 780040 732181 695708 665341 638355 622322 604535 582719 564615 551511 544625	100. YEAR . 1956 . 1954 . 1953 . 1952 . 1951 . 1950 . 1948 . 1946 . 1944 . 1943 . 1942	### BALANCES 439119. 413352. 392977. 363971. 343327. 327033. 308686. 295178. 252695. 147427. 104830. 91763. 83769. 82152. 68132. 67469.
R2 SIMUL YEAR 2013 2012 2011 2010 2009 2008 2007 2006 2005 2004 2003 2002 2001 2000 1999 1998 1997	32 ATED BALANCES 9222169. 9157307. 8972826. 8861694. 8670340. 8597786. 8378401. 8245642. 7797330. 7413372. 7099635. 6835696. 6565888. 6396210. 6136911. 5767348. 5497880.	.8 YRS. ES YEAR 1994 1993 1992 1991 1990 1989 1988 1987 1986 1985 1984 1983 1982 1981 1980 1979	0.5876E BALANCES 4586165. 4353710. 4011610. 3789064. 3608791. 3251083. 2986864. 2853813. 2644401. 2470118. 2339391. 2285164. 2158125. 2110079. 1992567. 1921386. 1769493.	YEAR 1975 1974 1973 1972 1971 1970 1968 1967 1966 1965 1964 1963 1961 1960 1959	31 BALANCES 1171339 1091706 999448 914511 845138 780040 732181 695708 665341 638355 622322 604535 582719 564615 551511 544625 516554	100. YEAR . 1956 . 1954 . 1953 . 1951 . 1950 . 1949 . 1946 . 1945 . 1944 . 1944 . 1944 . 1944	### Add to the content of the conten
R2 SIMUL YEAR 2013 2012 2011 2010 2009 2008 2007 2006 2005 2004 2003 2002 2001 2000 1999 1998	32 ATED BALANCES 9222169. 9157307. 8972826. 8861694. 8670340. 8597786. 8378401. 8245642. 7797330. 7413372. 7099635. 6835696. 6565888. 6396210. 6136911. 5767348.	.8 YRS. ES YEAR 1994 1993 1992 1991 1990 1989 1988 1987 1986 1985 1984 1983 1982 1981 1980	0.5876E BALANCES 4586165. 4353710. 4011610. 3789064. 3608791. 3251083. 2986864. 2853813. 2644401. 2470118. 2339391. 2285164. 2158125. 2110079. 1992567. 1921386.	YEAR 1975 1974 1973 1972 1971 1970 1969 1968 1967 1966 1965 1964 1963 1962	31 BALANCES 1171339 1091706 999448 914511 845138 780040 732181 695708 665341 638355 622322 604535 582719 564615 551511 544625	100. YEAR . 1956 . 1954 . 1953 . 1952 . 1951 . 1950 . 1948 . 1946 . 1945 . 1944 . 1944 . 1944 . 1940 . 0	### Add to the content of the conten

DISP	MEA	N	SSD		IV	REI	
R3	30	.2 YRS.	0.7076E	+12	35	100.	00
SIMUL	ATED BALANC	ES					
YEAR	BALANCES	YEAR	BALANCES	YEAR	BALANCES	YEAR	BALANCES
2013	9106884.	1994	4597828.	1975	1170704	. 1956	449008.
2012	9062369.	1993	4359675.	1974	1094212	. 1955	422164.
2011	8897452.	1992	4012085.	1973	1004852	. 1954	400732.
2010	8804968.	1991	3784436.	1972	922548	. 1953	370708.
2009	8631090.	1990	3599430.	1971	855492	. 1952	349094.
2008	8574524.	1989	3237680.	1970	792370	. 1951	331874.
2007	8369391.	1988	2970342.	1969	746124	. 1950	312650.
2006	8248906.	1987	2834948.	1968	710884	. 1949	298318.
2005	7810956.	1986	2624001.	1967	681377	. 1948	255099.
2004	7435584.	1985	2449084.	1966	654903	. 1947	149287.
2003	7128387.	1984	2318530.	1965	639053	. 1946	106331.
2002	6868835.	1983	2265100.	1964	621152	. 1945	92976.
2001	6601333.	1982	2139411.	1963	598976	. 1944	84726.
2000	6431919.	1981	2093167.	1962	580305	. 1943	82871.
1999	6171055.	1980	1977792.	1961	566456	. 1942	68641.
1998	5798589.	1979	1909010.	1960	558675	. 1941	67794.
1997	5525133.	1978	1759720.	1959	529605	. 1940	60209.
1996	5169719.	1977	1641154.	1958	492802	. 0	0.
1995	4838462.	1976	1298233.	1957	463699	. 0	0.
DISP	MEA	N	SSD		IV	REI	
DISP R4		N .2 YRS.	SSD 0.8751E	+12	IV 39	REI 100.	00
R4		.2 YRS.		+12			00
R4	29	.2 YRS.	0.8751E	+12 YEAR	39	100. YEAR	BALANCES
R4 SIMUL	29 ATED BALANC	.2 YRS. ES	0.8751E		39	100. YEAR . 1956	BALANCES 455039.
R4 SIMULA YEAR 2013 2012	29 ATED BALANC BALANCES	.2 YRS. ES YEAR 1994 1993	0.8751E BALANCES 4633457. 4389515.	YEAR 1975 1974	39 BALANCES 1170529 1096801	100. YEAR . 1956 . 1955	BALANCES 455039. 427289.
R4 SIMULA YEAR 2013	29 ATED BALANC BALANCES 9072813.	.2 YRS. ES YEAR 1994	0.8751E BALANCES 4633457.	YEAR 1975 1974 1973	39 BALANCES 1170529 1096801 1009795	100. YEAR . 1956 . 1955 . 1954	BALANCES 455039. 427289. 405027.
R4 SIMULA YEAR 2013 2012	29 ATED BALANC BALANCES 9072813. 9029291.	.2 YRS. ES YEAR 1994 1993	0.8751E BALANCES 4633457. 4389515.	YEAR 1975 1974	39 BALANCES 1170529 1096801 1009795 929629	100. YEAR . 1956 . 1955 . 1954 . 1953	BALANCES 455039. 427289. 405027. 374257.
R4 SIMULA YEAR 2013 2012 2011	29 ATED BALANCES 9072813. 9029291. 8866868. 8779166. 8612695.	.2 YRS. ES YEAR 1994 1993 1992 1991 1990	0.8751E BALANCES 4633457. 4389515. 4035805. 3801868. 3610547.	YEAR 1975 1974 1973 1972 1971	39 BALANCES 1170529 1096801 1009795 929629 864612	100. YEAR . 1956 . 1954 . 1953 . 1952	BALANCES 455039. 427289. 405027. 374257. 351984.
R4 SIMULA YEAR 2013 2012 2011 2010	29 ATED BALANCES 9072813. 9029291. 8866868. 8779166. 8612695. 8565735.	.2 YRS. ES YEAR 1994 1993 1992 1991 1990	0.8751E BALANCES 4633457. 4389515. 4035805. 3801868.	YEAR 1975 1974 1973 1972 1971 1970	39 BALANCES 1170529 1096801 1009795 929629 864612 803394	100. YEAR . 1956 . 1955 . 1954 . 1953 . 1952	BALANCES 455039. 427289. 405027. 374257. 351984. 334186.
R4 SIMULA YEAR 2013 2012 2011 2010 2009	29 ATED BALANCES 9072813. 9029291. 8866868. 8779166. 8612695.	.2 YRS. ES YEAR 1994 1993 1992 1991 1990	0.8751E BALANCES 4633457. 4389515. 4035805. 3801868. 3610547.	YEAR 1975 1974 1973 1972 1971	39 BALANCES 1170529 1096801 1009795 929629 864612	100. YEAR . 1956 . 1955 . 1954 . 1953 . 1952	BALANCES 455039. 427289. 405027. 374257. 351984. 334186. 314464.
R4 SIMULA YEAR 2013 2012 2011 2010 2009 2008 2007 2006	29 ATED BALANCES 9072813. 9029291. 8866868. 8779166. 8612695. 8565735. 8371643. 8262575.	.2 YRS. ES YEAR 1994 1993 1992 1991 1990 1989 1988 1987	0.8751E BALANCES 4633457. 4389515. 4035805. 3801868. 3610547. 3242695. 2969675. 2829135.	YEAR 1975 1974 1973 1972 1971 1970 1969 1968	39 BALANCES 1170529 1096801 1009795 929629 864612 803394 758789 724788	100. YEAR . 1956 . 1954 . 1953 . 1952 . 1951 . 1950	BALANCES 455039. 427289. 405027. 374257. 351984. 334186. 314464. 299709.
R4 SIMULA YEAR 2013 2012 2011 2010 2009 2008 2007	29 ATED BALANCES 9072813. 9029291. 8866868. 8779166. 8612695. 8565735. 8371643. 8262575. 7835394.	.2 YRS. ES YEAR 1994 1993 1992 1991 1990 1989 1988 1987 1986	0.8751E BALANCES 4633457. 4389515. 4035805. 3801868. 3610547. 3242695. 2969675. 2829135. 2613694.	YEAR 1975 1974 1973 1972 1971 1970 1969 1968 1967	39 BALANCES 1170529 1096801 1009795 929629 864612 803394 758789 724788 696021	100. YEAR . 1956 . 1955 . 1954 . 1952 . 1951 . 1950 . 1949	BALANCES 455039. 427289. 405027. 374257. 351984. 334186. 314464. 299709. 256141.
R4 SIMULA YEAR 2013 2012 2011 2010 2009 2008 2007 2006	29 ATED BALANCES 9072813. 9029291. 8866868. 8779166. 8612695. 8565735. 8371643. 8262575.	.2 YRS. ES YEAR 1994 1993 1992 1991 1990 1989 1988 1987	0.8751E BALANCES 4633457. 4389515. 4035805. 3801868. 3610547. 3242695. 2969675. 2829135.	YEAR 1975 1974 1973 1972 1971 1970 1969 1968	39 BALANCES 1170529 1096801 1009795 929629 864612 803394 758789 724788	100. YEAR . 1956 . 1954 . 1953 . 1952 . 1951 . 1950 . 1949 . 1948	BALANCES 455039. 427289. 405027. 374257. 351984. 334186. 314464. 299709. 256141. 150065.
R4 SIMULA YEAR 2013 2012 2011 2010 2009 2008 2007 2006 2005 2004 2003	29 ATED BALANCES 9072813. 9029291. 8866868. 8779166. 8612695. 8565735. 8371643. 8262575. 7835394. 7469313. 7169502.	.2 YRS. ES YEAR 1994 1993 1992 1991 1990 1989 1988 1987 1986 1985 1984	0.8751E BALANCES 4633457. 4389515. 4035805. 3801868. 3610547. 3242695. 2969675. 2829135. 2613694. 2435071. 2301715.	YEAR 1975 1974 1973 1972 1971 1970 1969 1968 1967	39 BALANCES 1170529 1096801 1009795 929629 864612 803394 758789 724788 696021 669763	100. YEAR . 1956 . 1954 . 1953 . 1952 . 1951 . 1950 . 1949 . 1948 . 1947	### BALANCES 455039. 427289. 405027. 374257. 351984. 334186. 314464. 299709. 256141. 150065. 106916.
R4 SIMULA YEAR 2013 2012 2011 2010 2009 2008 2007 2006 2005 2004	29 ATED BALANCES 9072813. 9029291. 8866868. 8779166. 8612695. 8565735. 8371643. 8262575. 7835394. 7469313.	.2 YRS. ES YEAR 1994 1993 1992 1991 1990 1989 1988 1987 1986 1985	0.8751E BALANCES 4633457. 4389515. 4035805. 3801868. 3610547. 3242695. 2969675. 2829135. 2613694. 2435071.	YEAR 1975 1974 1973 1972 1971 1970 1969 1968 1967	39 BALANCES 1170529 1096801 1009795 929629 864612 803394 758789 724788 696021 669763	100. YEAR . 1956 . 1954 . 1953 . 1952 . 1951 . 1950 . 1949 . 1948 . 1947	### BALANCES 455039. 427289. 405027. 374257. 351984. 334186. 314464. 299709. 256141. 150065. 106916. 93411.
R4 SIMULI YEAR 2013 2012 2011 2010 2009 2008 2007 2006 2005 2004 2003 2002 2001	29 ATED BALANCES 9072813. 90729291. 8866868. 8779166. 8612695. 8565735. 8371643. 8262575. 7835394. 7469313. 7169502. 6915303. 6651343.	.2 YRS. ES YEAR 1994 1993 1992 1991 1990 1989 1988 1987 1986 1985 1984 1983	0.8751E BALANCES 4633457. 4389515. 4035805. 3801868. 3610547. 3242695. 2969675. 2829135. 2613694. 2435071. 2301715. 2246521. 2120231.	YEAR 1975 1974 1973 1972 1971 1970 1969 1968 1967 1966 1965 1964	39 BALANCES 1170529 1096801 1009795 929629 864612 803394 758789 724788 696021 669763 653664 635160 612166	100. YEAR . 1956 . 1954 . 1953 . 1952 . 1951 . 1950 . 1949 . 1946 . 1945 . 1944	### ADDITION OF THE PROPERTY O
R4 SIMULA YEAR 2013 2012 2011 2010 2009 2008 2007 2006 2005 2004 2003 2002 2001 2000	29 ATED BALANCES 9072813. 9029291. 8866868. 8779166. 8612695. 8565735. 8371643. 8262575. 7835394. 7469313. 7169502. 6915303. 6651343. 6483852.	.2 YRS. ES YEAR 1994 1993 1992 1991 1990 1989 1988 1987 1986 1985 1984 1983 1982 1981	0.8751E BALANCES 4633457. 4389515. 4035805. 3801868. 3610547. 3242695. 2969675. 2829135. 2613694. 2435071. 2301715. 2246521. 2120231. 2074577.	YEAR 1975 1974 1973 1972 1971 1970 1969 1968 1967 1966 1965 1964 1963	39 BALANCES 1170529 1096801 1009795 929629 864612 803394 758789 724788 696021 669763 653664 635160 612166 592555	100. YEAR . 1956 . 1954 . 1953 . 1952 . 1951 . 1950 . 1949 . 1946 . 1945 . 1944	### ADDITION OF THE PROPERTY O
R4 SIMULI YEAR 2013 2012 2011 2010 2009 2008 2007 2006 2005 2004 2003 2002 2001 2000 1999	29 ATED BALANCES 9072813. 90729291. 8866868. 8779166. 8612695. 8565735. 8371643. 8262575. 7835394. 7469313. 7169502. 6915303. 6651343. 6483852. 6223377.	.2 YRS. ES YEAR 1994 1993 1992 1991 1990 1989 1988 1987 1986 1985 1984 1983 1982 1981	0.8751E BALANCES 4633457. 4389515. 4035805. 3801868. 3610547. 3242695. 2969675. 2829135. 2613694. 2435071. 2301715. 2246521. 2120231. 2074577. 1960952.	YEAR 1975 1974 1973 1972 1971 1970 1969 1968 1967 1966 1965 1964 1963	39 BALANCES 1170529 1096801 1009795 929629 864612 803394 758789 724788 696021 669763 653664 635160 612166 592555 577689	100. YEAR . 1956 . 1954 . 1953 . 1952 . 1951 . 1950 . 1948 . 1947 . 1946 . 1944 . 1943	### BALANCES 455039. 427289. 405027. 374257. 351984. 334186. 314464. 299709. 256141. 150065. 106916. 93411. 85039. 83086. 68780.
R4 SIMULI YEAR 2013 2012 2011 2010 2009 2008 2007 2006 2005 2004 2003 2002 2001 2000 1999 1998	29 ATED BALANCES 9072813. 9029291. 8866868. 8779166. 8612695. 8565735. 8371643. 8262575. 7835394. 7469313. 7169502. 6915303. 6651343. 6483852.	.2 YRS. ES YEAR 1994 1993 1992 1991 1990 1989 1988 1987 1986 1985 1984 1983 1982 1981 1980 1979	0.8751E BALANCES 4633457. 4389515. 4035805. 3801868. 3610547. 3242695. 2969675. 2829135. 2613694. 2435071. 2301715. 2246521. 2120231. 2074577. 1960952. 1894885.	YEAR 1975 1974 1973 1972 1971 1970 1969 1968 1967 1966 1965 1964 1963	39 BALANCES 1170529 1096801 1009795 929629 864612 803394 758789 724788 696021 669763 653664 635160 612166 592555 577689 568842	100. YEAR . 1956 . 1954 . 1953 . 1952 . 1951 . 1950 . 1949 . 1946 . 1945 . 1944 . 1943 . 1942	### ADDITION OF THE PROPERTY O
R4 SIMULI YEAR 2013 2012 2011 2010 2009 2008 2007 2006 2005 2004 2003 2002 2001 2000 1999 1998 1997	29 ATED BALANCES 9072813. 90729291. 8866868. 8779166. 8612695. 8565735. 8371643. 8262575. 7835394. 7469313. 7169502. 6915303. 6651343. 6483852. 6223377. 5849848. 5574006.	.2 YRS. ES YEAR 1994 1993 1992 1991 1990 1989 1988 1987 1986 1985 1984 1983 1982 1981 1980 1979	0.8751E BALANCES 4633457. 4389515. 4035805. 3801868. 3610547. 3242695. 2969675. 2829135. 2613694. 2435071. 2301715. 2246521. 2120231. 2074577. 1960952. 1894885. 1748986.	YEAR 1975 1974 1973 1972 1971 1970 1969 1968 1967 1966 1965 1964 1963 1962 1961 1960	39 BALANCES 1170529 1096801 1009795 929629 864612 803394 758789 724788 696021 669763 653664 635160 612166 592555 577689 568842 538693	100. YEAR . 1956 . 1954 . 1953 . 1952 . 1951 . 1950 . 1948 . 1947 . 1946 . 1944 . 1943 . 1944 . 1944	### ADDITION OF THE PROPRIES O
R4 SIMULI YEAR 2013 2012 2011 2010 2009 2008 2007 2006 2005 2004 2003 2002 2001 2000 1999 1998	29 ATED BALANCES 9072813. 90729291. 8866868. 8779166. 8612695. 8565735. 8371643. 8262575. 7835394. 7469313. 7169502. 6915303. 6651343. 6483852. 6223377. 5849848.	.2 YRS. ES YEAR 1994 1993 1992 1991 1990 1989 1988 1987 1986 1985 1984 1983 1982 1981 1980 1979	0.8751E BALANCES 4633457. 4389515. 4035805. 3801868. 3610547. 3242695. 2969675. 2829135. 2613694. 2435071. 2301715. 2246521. 2120231. 2074577. 1960952. 1894885.	YEAR 1975 1974 1973 1972 1971 1970 1968 1967 1966 1965 1964 1963 1962 1961	39 BALANCES 1170529 1096801 1009795 929629 864612 803394 758789 724788 696021 669763 653664 635160 612166 592555 577689 568842	100. YEAR . 1956 . 1954 . 1953 . 1952 . 1951 . 1950 . 1949 . 1946 . 1945 . 1944 . 1943 . 1942 . 1940	### ADDITION OF THE PROPERTY O

DISP	MEA	N	SSD		IV	REI	
R5	28	.4 YRS.	0.1014E	+13	41	100.	.00
SIMUL	ATED BALANC	ES					
YEAR	BALANCES	YEAR	BALANCES	YEAR	BALANCES	YEAR	BALANCES
2013	9075121.	1994	4669861.	1975	1166372	2. 1956	458202.
2012	9019167.	1993	4418590.	1974	1097117	7. 1955	429721.
2011	8841659.	1992	4057277.	1973	1013554	1. 1954	406859.
2010	8739904.	1991	3816090.	1972	935906	5. 1953	375609.
2009	8563891.	1990	3618262.	1971	872743	3. 1952	352962.
2008	8513813.	1989	3244759.	1970	812970). 1951	334880.
2007	8323349.	1988	2966841.	1969	769565	5. 1950	314947.
2006	8223729.	1987	2821943.	1968	736558	3. 1949	300038.
2005	7810201.	1986	2602467.	1967	708524	1. 1948	256361.
2004	7460058.	1985	2419962.	1966	682652	2. 1947	150210.
2003	7176553.	1984	2282873.	1965	666514	l. 194 <i>6</i>	107011.
2002	6937314.	1983	2224155.	1964	647519	9. 1945	93471.
2001	6685677.	1982	2094871.	1963	623616	5. 1944	85076.
2000	6527162.	1981	2047476.	1962	602792	2. 1943	83108.
1999	6272253.	1980	1934056.	1961	586568	3. 1942	68792.
1998	5901058.	1979	1870355.	1960	576349	9. 1941	67880.
1997	5624700.	1978	1728634.	1959	544910). 1940	60248.
1996	5262789.	1977	1619025.	1958	505881	L. C	0.
1995	4922138.	1976	1285339.	1957	474737	7.	0.
DISP	MEA	N	SSD		IV	REI	
01	45	.1 YRS.	SSD 0.3866E	+12	IV 25	REI 82.	62
01 SIMUL	45 ATED BALANCI	.1 YRS. ES	0.3866E		25	82.	
O1 SIMUL YEAR	45 ATED BALANCI BALANCES	.1 YRS. ES YEAR	0.3866E	YEAR	25 BALANCES	82. YEAR	BALANCES
O1 SIMUL YEAR 2013	45 ATED BALANCI BALANCES 9348826.	.1 YRS. ES YEAR 1994	0.3866E BALANCES 4555638.	YEAR 1975	25 BALANCES 1144056	82. YEAR 5. 1956	BALANCES 416938.
01 SIMUL YEAR 2013 2012	45 ATED BALANCI BALANCES 9348826. 9249489.	.1 YRS. ES YEAR 1994 1993	0.3866E BALANCES 4555638. 4325679.	YEAR 1975 1974	25 BALANCES 1144056 1063055	82. YEAR 5. 1956 5. 1955	BALANCES 416938. 393210.
01 SIMUL YEAR 2013 2012 2011	45 ATED BALANCI BALANCES 9348826. 9249489. 9035085.	.1 YRS. ES YEAR 1994 1993 1992	0.3866E BALANCES 4555638. 4325679. 3985597.	YEAR 1975 1974 1973	25 BALANCES 1144056 1063055 969511	82. YEAR 5. 1956 5. 1955	BALANCES 416938. 393210. 374895.
01 SIMUL YEAR 2013 2012 2011 2010	45 ATED BALANCI BALANCES 9348826. 9249489. 9035085. 8898342.	.1 YRS. ES YEAR 1994 1993 1992	0.3866E BALANCES 4555638. 4325679. 3985597. 3764480.	YEAR 1975 1974 1973 1972	25 BALANCES 1144056 1063055 969511 883307	82. YEAR 5. 1956 6. 1954 7. 1953	BALANCES 416938. 393210. 374895. 347939.
01 SIMUL YEAR 2013 2012 2011 2010 2009	45 ATED BALANCI BALANCES 9348826. 9249489. 9035085. 8898342. 8685596.	.1 YRS. ES YEAR 1994 1993 1992 1991	0.3866E BALANCES 4555638. 4325679. 3985597. 3764480. 3585602.	YEAR 1975 1974 1973 1972 1971	25 BALANCES 1144056 1063055 969511 883307 812740	YEAR 5. 1956 6. 1954 7. 1953 0. 1952	BALANCES 416938. 393210. 374895. 347939. 329312.
01 SIMUL YEAR 2013 2012 2011 2010 2009 2008	45 ATED BALANCI BALANCES 9348826. 9249489. 9035085. 8898342. 8685596. 8595926.	.1 YRS. ES YEAR 1994 1993 1992 1991 1990	0.3866E BALANCES 4555638. 4325679. 3985597. 3764480. 3585602. 3228604.	YEAR 1975 1974 1973 1972 1971 1970	25 BALANCES 1144056 1063055 969511 883307 812740 746565	82. YEAR 5. 1956 6. 1954 7. 1953 0. 1952 5. 1951	BALANCES 416938. 393210. 374895. 347939. 329312. 315037.
01 SIMUL YEAR 2013 2012 2011 2010 2009 2008 2007	45 ATED BALANCI BALANCES 9348826. 9249489. 9035085. 8898342. 8685596. 8595926.	.1 YRS. ES YEAR 1994 1993 1992 1991 1990 1989 1988	0.3866E BALANCES 4555638. 4325679. 3985597. 3764480. 3585602. 3228604. 2963952.	YEAR 1975 1974 1973 1972 1971 1970 1969	25 BALANCES 1144056 1063055 969511 883307 812740 746565 697795	82. YEAR 5. 1956 6. 1954 7. 1953 0. 1952 6. 1951	BALANCES 416938. 393210. 374895. 347939. 329312. 315037. 298705.
01 SIMUL YEAR 2013 2012 2011 2010 2009 2008 2007 2006	45 ATED BALANCI BALANCES 9348826. 9249489. 9035085. 8898342. 8685596. 8595926. 8363457. 8221200.	.1 YRS. ES YEAR 1994 1993 1992 1991 1990 1989 1988 1987	0.3866E BALANCES 4555638. 4325679. 3985597. 3764480. 3585602. 3228604. 2963952. 2830166.	YEAR 1975 1974 1973 1972 1971 1970 1969 1968	25 BALANCES 1144056 1063055 969511 883307 812740 746565 697795	82. YEAR 5. 1956 6. 1954 7. 1953 0. 1952 6. 1951 6. 1950	BALANCES 416938. 393210. 374895. 347939. 329312. 315037. 298705. 287206.
01 SIMUL YEAR 2013 2012 2011 2010 2009 2008 2007 2006 2005	45 ATED BALANCI BALANCES 9348826. 9249489. 9035085. 8898342. 8685596. 8595926. 8363457. 8221200. 7765820.	.1 YRS. ES YEAR 1994 1993 1992 1991 1990 1989 1988 1987 1986	0.3866E BALANCES 4555638. 4325679. 3985597. 3764480. 3585602. 3228604. 2963952. 2830166. 2619897.	YEAR 1975 1974 1973 1972 1971 1970 1969 1968 1967	25 BALANCES 1144056 1063055 969511 883307 812740 746565 697795 660662	82. YEAR 5. 1956 6. 1954 7. 1953 0. 1952 6. 1951 6. 1948	BALANCES 416938. 393210. 374895. 347939. 329312. 315037. 298705. 287206.
01 SIMUL YEAR 2013 2012 2011 2010 2009 2008 2007 2006 2005 2004	45 ATED BALANCI BALANCES 9348826. 9249489. 9035085. 8898342. 8685596. 8595926. 8363457. 8221200. 7765820. 7375913.	.1 YRS. ES YEAR 1994 1993 1992 1991 1990 1989 1988 1987 1986 1985	0.3866E BALANCES 4555638. 4325679. 3985597. 3764480. 3585602. 3228604. 2963952. 2830166. 2619897. 2444411.	YEAR 1975 1974 1973 1972 1971 1970 1969 1968 1967	25 BALANCES 1144056 1063055 969511 883307 812740 746565 697795 660662 629921 602857	82. YEAR 5. 1956 6. 1954 7. 1953 0. 1952 6. 1951 6. 1949 7. 1948	BALANCES 393210. 374895. 347939. 329312. 315037. 298705. 287206. 246614.
01 SIMUL YEAR 2013 2012 2011 2010 2009 2008 2007 2006 2005 2004 2003	45 ATED BALANCI BALANCES 9348826. 9249489. 9035085. 8898342. 8685596. 8595926. 8363457. 8221200. 7765820. 7375913. 7057633.	11 YRS. YEAR 1994 1993 1992 1991 1990 1989 1988 1987 1986 1985 1984	0.3866E BALANCES 4555638. 4325679. 3985597. 3764480. 3585602. 3228604. 2963952. 2830166. 2619897. 2444411. 2312417.	YEAR 1975 1974 1973 1972 1971 1970 1969 1968 1967 1966	25 BALANCES 1144056 1063055 969511 883307 812740 746565 697795 660662 629923 602857	82. YEAR 5. 1956 6. 1954 7. 1953 9. 1952 6. 1951 6. 1948 7. 1948 7. 1946	BALANCES 3 416938. 393210. 374895. 347939. 329312. 315037. 298705. 287206. 246614. 142718.
01 SIMUL YEAR 2013 2012 2011 2010 2009 2008 2007 2006 2005 2004 2003 2002	45 ATED BALANCI BALANCES 9348826. 9249489. 9035085. 8898342. 8685596. 8595926. 8363457. 8221200. 7765820. 7375913. 7057633. 6790802.	11 YRS. YEAR 1994 1993 1992 1991 1990 1989 1988 1987 1986 1985 1984 1983	0.3866E BALANCES 4555638. 4325679. 3985597. 3764480. 3585602. 3228604. 2963952. 2830166. 2619897. 2444411. 2312417. 2257327.	YEAR 1975 1974 1973 1972 1971 1970 1969 1968 1967 1966 1965	25 BALANCES 1144056 1063055 969511 883307 812740 746565 697795 660662 629921 602857 587065	82. YEAR 5. 1956 6. 1954 7. 1953 0. 1952 6. 1951 6. 1948 7. 1948 7. 1946 8. 1945	BALANCES 416938. 393210. 374895. 347939. 329312. 315037. 298705. 287206. 246614. 142718. 100945. 88517.
01 SIMUL YEAR 2013 2012 2011 2010 2009 2008 2007 2006 2005 2004 2003 2002 2001	45 ATED BALANCI BALANCES 9348826. 9249489. 9035085. 8898342. 8685596. 8595926. 8363457. 8221200. 7765820. 7375913. 7057633. 6790802. 6519700.	1 YRS. YEAR 1994 1993 1992 1991 1990 1989 1988 1987 1986 1985 1984 1983 1982	0.3866E BALANCES 4555638. 4325679. 3985597. 3764480. 3585602. 3228604. 2963952. 2830166. 2619897. 2444411. 2312417. 2257327. 2129830.	YEAR 1975 1974 1973 1972 1971 1970 1969 1968 1967 1966 1965 1964	25 BALANCES 1144056 1063055 969511 883307 812740 746565 697795 660662 629921 602857 587065 569858	82. YEAR 5. 1956 6. 1954 7. 1953 0. 1952 6. 1951 6. 1948 7. 1948 7. 1946 8. 1945	BALANCES 416938. 393210. 374895. 347939. 329312. 315037. 298705. 287206. 246614. 142718. 100945. 88517. 81112.
01 SIMUL YEAR 2013 2012 2011 2010 2009 2008 2007 2006 2005 2004 2003 2002 2001 2000	45 ATED BALANCI BALANCES 9348826. 9249489. 9035085. 8898342. 8685596. 8595926. 8363457. 8221200. 7765820. 7375913. 7057633. 6790802. 6519700. 6350487.	1 YRS. YEAR 1994 1993 1992 1991 1990 1989 1988 1987 1986 1985 1984 1983 1982 1981	0.3866E BALANCES 4555638. 4325679. 3985597. 3764480. 3585602. 3228604. 2963952. 2830166. 2619897. 2444411. 2312417. 2257327. 2129830. 2081735.	YEAR 1975 1974 1973 1972 1971 1970 1969 1968 1967 1966 1965 1964 1963	25 BALANCES 1144056 1063056 969511 883307 812740 746565 697795 660662 629921 602857 587069 569858 548897	82. YEAR 5. 1956 6. 1954 7. 1953 6. 1951 6. 1950 6. 1948 7. 1946 8. 1945 7. 1946	BALANCES 416938. 393210. 374895. 347939. 329312. 315037. 298705. 287206. 246614. 142718. 100945. 88517. 81112. 80076.
01 SIMUL YEAR 2013 2012 2011 2010 2009 2008 2007 2006 2005 2004 2003 2002 2001 2000 1999	45 ATED BALANCI BALANCES 9348826. 9249489. 9035085. 8898342. 8685596. 8595926. 8363457. 8221200. 7765820. 7375913. 7057633. 6790802. 6519700. 6350487. 6093239.	1 YRS. YEAR 1994 1993 1992 1991 1990 1989 1988 1987 1986 1985 1984 1983 1982 1981 1980	0.3866E BALANCES 4555638. 4325679. 3985597. 3764480. 3585602. 3228604. 2963952. 2830166. 2619897. 2444411. 2312417. 2257327. 2129830. 2081735. 1964605.	YEAR 1975 1974 1973 1972 1971 1970 1969 1968 1967 1966 1965 1964 1963 1962	25 BALANCES 1144056 1063056 969511 883307 812740 746565 697795 660662 629921 602857 587069 569858 548897 531895	82. YEAR 5. 1956 6. 1954 7. 1953 6. 1951 6. 1948 7. 1946 7. 1946 8. 1947 6. 1943	BALANCES 416938. 393210. 374895. 347939. 329312. 315037. 298705. 287206. 246614. 142718. 100945. 88517. 81112. 80076. 66603.
01 SIMUL YEAR 2013 2012 2011 2010 2009 2008 2007 2006 2005 2004 2003 2002 2001 2000 1999 1998	45 ATED BALANCI BALANCES 9348826. 9249489. 9035085. 8898342. 8685596. 8595926. 8363457. 8221200. 7765820. 7375913. 7057633. 6790802. 6519700. 6350487. 6093239. 5726255.	1 YRS. YEAR 1994 1993 1992 1991 1990 1989 1988 1987 1986 1985 1984 1983 1982 1981 1980 1979	0.3866E BALANCES 4555638. 4325679. 3985597. 3764480. 3585602. 3228604. 2963952. 2830166. 2619897. 2444411. 2312417. 2257327. 2129830. 2081735. 1964605. 1894115.	YEAR 1975 1974 1973 1972 1971 1970 1969 1968 1967 1966 1965 1964 1963 1962 1961	25 BALANCES 1144056 1063056 969511 883307 812740 746565 697795 660662 629921 602857 587069 569858 548897 531895 520149	82. YEAR 5. 1956 6. 1954 7. 1953 6. 1951 6. 1952 6. 1948 7. 1946 7. 1946 7. 1947 7. 1947 7. 1944	BALANCES 416938. 393210. 374895. 347939. 329312. 315037. 298705. 287206. 246614. 142718. 100945. 88517. 81112. 80076. 66603. 666448.
01 SIMUL YEAR 2013 2012 2011 2010 2009 2008 2007 2006 2005 2004 2003 2002 2001 2000 1999 1998 1997	45 ATED BALANCES 9348826. 9249489. 9035085. 8898342. 8685596. 8595926. 8363457. 8221200. 7765820. 7375913. 7057633. 6790802. 6519700. 6350487. 6093239. 5726255. 5459591.	1 YRS. YEAR 1994 1993 1992 1991 1990 1989 1988 1987 1986 1985 1984 1983 1982 1981 1980 1979 1978	0.3866E BALANCES 4555638. 4325679. 3985597. 3764480. 3585602. 3228604. 2963952. 2830166. 2619897. 2444411. 2312417. 2257327. 2129830. 2081735. 1964605. 1894115. 1743054.	YEAR 1975 1974 1973 1972 1971 1970 1969 1968 1967 1966 1965 1964 1963 1960 1959	25 BALANCES 1144056 1063056 969511 883307 812740 746565 697795 660662 629921 602857 587069 569858 548897 531895 520149 488650	82. YEAR 5. 1956 6. 1954 7. 1953 6. 1951 6. 1952 6. 1948 7. 1946 8. 1945 7. 1946 7. 1947 7. 1947 7. 1947	BALANCES 416938. 393210. 374895. 347939. 329312. 315037. 298705. 287206. 246614. 142718. 100945. 88517. 81112. 80076. 66603. 66448. 59527.
01 SIMUL YEAR 2013 2012 2011 2010 2009 2008 2007 2006 2005 2004 2003 2002 2001 2000 1999 1998	45 ATED BALANCI BALANCES 9348826. 9249489. 9035085. 8898342. 8685596. 8595926. 8363457. 8221200. 7765820. 7375913. 7057633. 6790802. 6519700. 6350487. 6093239. 5726255.	1 YRS. YEAR 1994 1993 1992 1991 1990 1989 1988 1987 1986 1985 1984 1983 1982 1981 1980 1979	0.3866E BALANCES 4555638. 4325679. 3985597. 3764480. 3585602. 3228604. 2963952. 2830166. 2619897. 2444411. 2312417. 2257327. 2129830. 2081735. 1964605. 1894115.	YEAR 1975 1974 1973 1972 1971 1970 1969 1968 1967 1966 1965 1964 1963 1962 1961	25 BALANCES 1144056 1063056 969511 883307 812740 746565 697795 660662 629921 602857 587069 569858 548897 531895 520149	82. YEAR 5. 1956 6. 1954 7. 1953 6. 1951 6. 1946 7. 1946 7. 1946 7. 1947 8. 1944 8. 1943 9. 1944 9. 1943	BALANCES 416938. 393210. 374895. 347939. 329312. 315037. 298705. 287206. 246614. 142718. 100945. 88517. 81112. 80076. 66603. 66448. 59527.

DISP	MEA	N	SSD		IV	REI	
02		.3 YRS.	0.3803E	+12	25	78.4	9
	ATED BALANCI						
YEAR	BALANCES	YEAR		YEAR	BALANCES		ALANCES
2013	9338485.	1994	4549905.	1975	114260		416652.
2012	9238985.	1993	4320290.	1974	1061708		392960.
2011	9024505.	1992	3980536.	1973	96825		374678.
2010	8887765.	1991	3759734.	1972	882140		347752.
2009	8675093.	1990	3581159.	1971	811653		329154.
2008	8585561.	1989	3224448.	1970	745552		314905.
2007	8353287.	1988	2960062.	1969	696853		298598.
2006	8211272.	1987	2826530.	1968	659783		287122.
2005	7756170.	1986	2616503.	1967	629104		246550.
2004	7366563.	1985	2441245.	1966	602099		142668.
2003	7048604.	1984	2309467.	1965	586368		100905.
2002	6782113.	1983	2254585.	1964	569213		88485.
2001	6511368.	1982	2127288.	1963	548302		81086.
2000	6342526.	1981	2079384.	1962	531350		80057.
1999	6085660.	1980	1962436.	1961	519653		66589.
1998	5719058.	1979	1892118.	1960	514448		66440.
1997	5452772.	1978	1741217.	1959	488246		59523.
1996	5105412.	1977	1620756.	1958	454393		0.
1995	4782257.	1976	1274651.	1957	428264	1. 0	0.
DISP	MEA	J	SSD		τ v	RET	
DISP O3			SSD 0.3503E	+12	I V 24	REI 66.61	3
03	69	.7 YRS.	SSD 0.3503E	+12	IV 24	REI 66.63	3
O3 SIMUL	69 ATED BALANCI	.7 YRS. ES	0.3503E	•	24	66.63	
O3 SIMUL YEAR	69 ATED BALANCI BALANCES	.7 YRS. ES YEAR	0.3503E	YEAR	24 BALANCES	66.63 YEAR B	ALANCES
03 SIMUL YEAR 2013	69 ATED BALANCI BALANCES 9359754.	.7 YRS. ES	0.3503E	YEAR 1975	24 BALANCES 1137893	66.63 YEAR BA	ALANCES 414524.
03 SIMUL YEAR 2013 2012	69 ATED BALANCI BALANCES 9359754. 9256006.	.7 YRS. ES YEAR 1994 1993	0.3503E BALANCES 4542937. 4313292.	YEAR 1975 1974	24 BALANCES 1137893 1057089	66.63 YEAR B 3. 1956 5. 1955	ALANCES 414524. 391042.
03 SIMUL YEAR 2013 2012 2011	69 ATED BALANCI BALANCES 9359754.	.7 YRS. ES YEAR 1994 1993 1992	0.3503E BALANCES 4542937. 4313292. 3973529.	YEAR 1975 1974 1973	24 BALANCES 1137893 1057083 963723	66.63 YEAR BA 3. 1956 5. 1955 3. 1954	ALANCES 414524. 391042. 372967.
03 SIMUL YEAR 2013 2012 2011 2010	69 ATED BALANCI BALANCES 9359754. 9256006. 9037767. 8897718.	.7 YRS. ES YEAR 1994 1993 1992 1991	0.3503E-BALANCES 4542937. 4313292. 3973529. 3752724.	YEAR 1975 1974 1973 1972	24 BALANCES 1137893 1057089 963723 877683	66.63 YEAR BA B. 1956 5. 1955 B. 1954 B. 1953	ALANCES 414524. 391042. 372967. 346244.
03 SIMUL YEAR 2013 2012 2011	69 ATED BALANCI BALANCES 9359754. 9256006. 9037767.	.7 YRS. ES YEAR 1994 1993 1992 1991	0.3503E BALANCES 4542937. 4313292. 3973529.	YEAR 1975 1974 1973	24 BALANCES 1137893 1057083 963723	66.63 YEAR BA B. 1956 5. 1955 B. 1954 B. 1953 B. 1952	ALANCES 414524. 391042. 372967.
03 SIMUL YEAR 2013 2012 2011 2010 2009 2008	69 ATED BALANCI BALANCES 9359754. 9256006. 9037767. 8897718. 8682165. 8590176.	.7 YRS. ES YEAR 1994 1993 1992 1991 1990	0.3503E-BALANCES 4542937. 4313292. 3973529. 3752724. 3574203. 3217537.	YEAR 1975 1974 1973 1972 1971	24 BALANCES 1137893 1057083 963723 877683 807268 741236	66.63 YEAR BA B. 1956 5. 1955 B. 1954 B. 1953 B. 1952 5. 1951	ALANCES 414524. 391042. 372967. 346244. 327842. 313787.
03 SIMUL YEAR 2013 2012 2011 2010 2009 2008 2007	69 ATED BALANCI BALANCES 9359754. 9256006. 9037767. 8897718. 8682165. 8590176. 8355836.	.7 YRS. ES YEAR 1994 1993 1992 1991 1990 1989	0.3503E-BALANCES 4542937. 4313292. 3973529. 3752724. 3574203. 3217537. 2953145.	YEAR 1975 1974 1973 1972 1971 1970	24 BALANCES 1137893 1057083 963723 877683 807268 741236 692606	466.65 YEAR Bi B. 1956 5. 1955 3. 1954 3. 1953 3. 1952 5. 1951 5. 1950	ALANCES 414524. 391042. 372967. 346244. 327842. 313787. 297671.
03 SIMUL YEAR 2013 2012 2011 2010 2009 2008 2007 2006	69 ATED BALANCI BALANCES 9359754. 9256006. 9037767. 8897718. 8682165. 8590176. 8355836. 8212111.	.7 YRS. ES YEAR 1994 1993 1992 1991 1990 1989 1988 1987	0.3503E-BALANCES 4542937. 4313292. 3973529. 3752724. 3574203. 3217537. 2953145. 2819625.	YEAR 1975 1974 1973 1972 1971 1970 1969	24 BALANCES 1137893 1057083 963723 877683 807268 741236 692606 655618	466.65 YEAR Bi B. 1956 5. 1955 3. 1954 3. 1953 3. 1952 5. 1951 5. 1950 8. 1949	ALANCES 414524. 391042. 372967. 346244. 327842. 313787. 297671. 286383.
03 SIMUL YEAR 2013 2012 2011 2010 2009 2008 2007 2006 2005	69 ATED BALANCI BALANCES 9359754. 9256006. 9037767. 8897718. 8682165. 8590176. 8355836. 8212111. 7755544.	.7 YRS. ES YEAR 1994 1993 1992 1991 1990 1989 1988 1987	0.3503E-BALANCES 4542937. 4313292. 3973529. 3752724. 3574203. 3217537. 2953145. 2819625. 2609638.	YEAR 1975 1974 1973 1972 1971 1970 1969 1968	24 BALANCES 1137893 1057085 963723 877683 807268 741236 692606 655618 625033	YEAR BA 3. 1956 5. 1955 3. 1954 3. 1953 3. 1952 5. 1951 5. 1950 3. 1949 3. 1948	ALANCES 414524. 391042. 372967. 346244. 327842. 313787. 297671. 286383. 245988.
03 SIMUL YEAR 2013 2012 2011 2010 2009 2008 2007 2006 2005 2004	69 ATED BALANCI BALANCES 9359754. 9256006. 9037767. 8897718. 8682165. 8590176. 8355836. 8212111. 7755544. 7364605.	.7 YRS. ES YEAR 1994 1993 1992 1991 1990 1989 1988 1987 1986 1985	0.3503E-BALANCES 4542937. 4313292. 3973529. 3752724. 3574203. 3217537. 2953145. 2819625. 2609638. 2434423.	YEAR 1975 1974 1973 1972 1971 1970 1969 1968 1967	24 BALANCES 1137893 1057085 963723 877683 807268 741236 692606 655618 625033 59813	YEAR BA 3. 1956 5. 1955 3. 1954 3. 1953 3. 1952 5. 1951 6. 1950 8. 1949 8. 1948 7. 1947	ALANCES 414524. 391042. 372967. 346244. 327842. 313787. 297671. 286383. 245988. 142234.
03 SIMUL YEAR 2013 2012 2011 2010 2009 2008 2007 2006 2005 2004 2003	69 ATED BALANCI BALANCES 9359754. 9256006. 9037767. 8897718. 8682165. 8590176. 8355836. 8212111. 7755544. 7364605. 7045473.	.7 YRS. ES YEAR 1994 1993 1992 1991 1990 1989 1988 1987 1986 1985	0.3503E-BALANCES 4542937. 4313292. 3973529. 3752724. 3574203. 3217537. 2953145. 2819625. 2609638. 2434423. 2302711.	YEAR 1975 1974 1973 1972 1971 1970 1969 1968 1967	24 BALANCES 1137893 1057083 963723 877683 807268 741236 692606 655618 625033 59813	YEAR BA 3. 1956 5. 1955 3. 1954 3. 1953 3. 1952 5. 1951 6. 1950 8. 1949 9. 1948 7. 1947 2. 1946	ALANCES 414524. 391042. 372967. 346244. 327842. 313787. 297671. 286383. 245988. 142234. 100548.
03 SIMUL YEAR 2013 2012 2011 2010 2009 2008 2007 2006 2005 2004 2003 2002	69 ATED BALANCI BALANCES 9359754. 9256006. 9037767. 8897718. 8682165. 8590176. 8355836. 8212111. 7755544. 7364605. 7045473. 6777993.	7 YRS. YEAR 1994 1993 1992 1991 1990 1989 1988 1987 1986 1985 1984 1983	0.3503E-BALANCES 4542937. 4313292. 3973529. 3752724. 3574203. 3217537. 2953145. 2819625. 2609638. 2434423. 2302711. 2247953.	YEAR 1975 1974 1973 1972 1971 1970 1969 1968 1967 1966 1965	24 BALANCES 1137893 1057083 963723 877683 807268 741236 692606 655618 625033 59813 582532 565520	YEAR BA 3. 1956 5. 1955 8. 1954 8. 1953 8. 1952 6. 1951 6. 1950 8. 1949 8. 1948 7. 1947 2. 1946 0. 1945	ALANCES 414524. 391042. 372967. 346244. 327842. 313787. 297671. 286383. 245988. 142234. 100548. 88187.
03 SIMUL YEAR 2013 2012 2011 2010 2009 2008 2007 2006 2005 2004 2003 2002 2001	69 ATED BALANCI BALANCES 9359754. 9256006. 9037767. 8897718. 8682165. 8590176. 8355836. 8212111. 7755544. 7364605. 7045473. 6777993. 6506442.	7 YRS. ES YEAR 1994 1993 1992 1991 1990 1989 1988 1987 1986 1985 1984 1983	0.3503E-BALANCES 4542937. 4313292. 3973529. 3752724. 3574203. 3217537. 2953145. 2819625. 2609638. 2434423. 2302711. 2247953. 2120835.	YEAR 1975 1974 1973 1972 1971 1970 1969 1968 1967 1966 1965 1964	24 BALANCES 1137893 1057083 963723 877683 807268 741236 692606 655618 625033 59813 582532 565520 544773	466.65 YEAR BA B. 1956 5. 1955 8. 1953 8. 1952 6. 1951 6. 1950 8. 1949 8. 1948 7. 1947 9. 1946 9. 1945 1. 1944	ALANCES 414524. 391042. 372967. 346244. 327842. 313787. 297671. 286383. 245988. 142234. 100548. 88187. 80844.
03 SIMUL YEAR 2013 2012 2011 2010 2009 2008 2007 2006 2005 2004 2003 2002 2001 2000	69 ATED BALANCI BALANCES 9359754. 9256006. 9037767. 8897718. 8682165. 8590176. 8355836. 8212111. 7755544. 7364605. 7045473. 6777993. 6506442. 6336992.	7 YRS. YEAR 1994 1993 1992 1991 1990 1989 1988 1987 1986 1985 1984 1983 1982 1981	0.3503E-BALANCES 4542937. 4313292. 3973529. 3752724. 3574203. 3217537. 2953145. 2819625. 2609638. 2434423. 2302711. 2247953. 2120835. 2073157.	YEAR 1975 1974 1973 1972 1971 1970 1969 1968 1967 1966 1965 1964 1963	24 BALANCES 1137893 1057083 963723 877683 807268 741236 692606 655618 625033 59813 582532 544773 527992	YEAR BA 3. 1956 5. 1955 3. 1954 3. 1953 3. 1952 5. 1951 6. 1950 3. 1949 3. 1948 7. 1947 2. 1946 0. 1945 1. 1944 2. 1943	ALANCES 414524. 391042. 372967. 346244. 327842. 313787. 297671. 286383. 245988. 142234. 100548. 88187. 80844. 79868.
03 SIMUL YEAR 2013 2012 2011 2010 2009 2008 2007 2006 2005 2004 2003 2002 2001 2000 1999	69 ATED BALANCI BALANCES 9359754. 9256006. 9037767. 8897718. 8682165. 8590176. 8355836. 8212111. 7755544. 7364605. 7045473. 6777993. 6506442. 6336992. 6079707.	7 YRS. ES YEAR 1994 1993 1992 1991 1990 1989 1988 1987 1986 1985 1984 1983 1982 1981	0.3503E-BALANCES 4542937. 4313292. 3973529. 3752724. 3574203. 3217537. 2953145. 2819625. 2609638. 2434423. 2302711. 2247953. 2120835. 2073157. 1956483.	YEAR 1975 1974 1973 1972 1971 1970 1968 1967 1966 1965 1964 1963 1962	24 BALANCES 1137893 1057083 963723 877683 807268 741236 692606 655618 625033 59813 582532 544773 527992 516482	466.65 YEAR BA B. 1956 5. 1955 8. 1953 8. 1952 5. 1951 6. 1950 8. 1949 8. 1948 7. 1947 2. 1946 0. 1945 1. 1944 2. 1943 2. 1942	ALANCES 414524. 391042. 372967. 346244. 327842. 313787. 297671. 286383. 245988. 142234. 100548. 88187. 80844. 79868. 66450.
03 SIMUL YEAR 2013 2012 2011 2010 2009 2008 2007 2006 2005 2004 2003 2002 2001 2000 1999 1998	69 ATED BALANCI BALANCES 9359754. 9256006. 9037767. 8897718. 8682165. 8590176. 8355836. 8212111. 7755544. 7364605. 7045473. 6777993. 6506442. 6336992. 6079707. 5712781.	7 YRS. YEAR 1994 1993 1992 1991 1990 1989 1988 1987 1986 1985 1984 1983 1982 1981 1980 1979	0.3503E-BALANCES 4542937. 4313292. 3973529. 3752724. 3574203. 3217537. 2953145. 2819625. 2609638. 2434423. 2302711. 2247953. 2120835. 2073157. 1956483. 1886469.	YEAR 1975 1974 1973 1972 1971 1970 1969 1968 1967 1966 1965 1964 1963 1961 1960	24 BALANCES 1137893 1057083 963723 877683 807268 741236 692606 655618 625033 59813 582532 565520 544773 527992 516482 511483	66.63 YEAR BA B. 1956 5. 1955 B. 1953 B. 1952 5. 1951 6. 1950 B. 1949 B. 1948 7. 1946 D. 1945 L. 1944 2. 1943 2. 1942 L. 1941	ALANCES 414524. 391042. 372967. 346244. 327842. 313787. 297671. 286383. 245988. 142234. 100548. 88187. 80844. 79868. 66450. 66347.
03 SIMUL YEAR 2013 2012 2011 2010 2009 2008 2007 2006 2005 2004 2003 2002 2001 2000 1999 1998 1997	69 ATED BALANCI BALANCES 9359754. 9256006. 9037767. 8897718. 8682165. 8590176. 8355836. 8212111. 7755544. 7364605. 7045473. 6777993. 6506442. 6336992. 6079707. 5712781. 5446247.	7 YRS. YEAR 1994 1993 1992 1991 1990 1989 1988 1987 1986 1985 1984 1983 1982 1981 1980 1979 1978	0.3503E-BALANCES 4542937. 4313292. 3973529. 3752724. 3574203. 3217537. 2953145. 2819625. 2609638. 2434423. 2302711. 2247953. 2120835. 2073157. 1956483. 1886469. 1735885.	YEAR 1975 1974 1973 1972 1971 1970 1969 1968 1965 1964 1963 1962 1961 1960 1959	24 BALANCES 1137893 1057083 963723 877683 807268 741236 692606 655618 625033 59813 582532 565520 544773 527992 516482 511483 485493	YEAR BA B. 1956 B. 1955 B. 1954 B. 1953 B. 1952 F. 1950 B. 1949 B. 1948 F. 1947 P. 1946 P. 1945 P. 1944 P. 1945 P. 1946 P. 1946 P. 1946 P. 1947 P. 1946 P. 1947 P. 1946 P. 1947 P. 1946 P. 1948 P.	ALANCES 414524. 391042. 372967. 346244. 327842. 313787. 297671. 286383. 245988. 142234. 100548. 88187. 80844. 79868. 66450. 66347. 59475.
03 SIMUL YEAR 2013 2012 2011 2010 2009 2008 2007 2006 2005 2004 2003 2002 2001 2000 1999 1998	69 ATED BALANCI BALANCES 9359754. 9256006. 9037767. 8897718. 8682165. 8590176. 8355836. 8212111. 7755544. 7364605. 7045473. 6777993. 6506442. 6336992. 6079707. 5712781.	7 YRS. YEAR 1994 1993 1992 1991 1990 1989 1988 1987 1986 1985 1984 1983 1982 1981 1980 1979	0.3503E-BALANCES 4542937. 4313292. 3973529. 3752724. 3574203. 3217537. 2953145. 2819625. 2609638. 2434423. 2302711. 2247953. 2120835. 2073157. 1956483. 1886469.	YEAR 1975 1974 1973 1972 1971 1970 1969 1968 1967 1966 1965 1964 1963 1961 1960	24 BALANCES 1137893 1057083 963723 877683 807268 741236 692606 655618 625033 59813 582532 565520 544773 527992 516482 511483	66.63 YEAR Bi B. 1956 5. 1955 B. 1952 5. 1951 6. 1950 B. 1949 B. 1948 7. 1947 P. 1946 P. 1945 P. 1944 P. 1943 P. 1941 B. 1940 B. 1940 B. 0	ALANCES 414524. 391042. 372967. 346244. 327842. 313787. 297671. 286383. 245988. 142234. 100548. 88187. 80844. 79868. 66450. 66347.

DISP	MEA:	Ñ	SSD		IV	REI	
04	92	.3 YRS.	0.3407E	+12	24	62.1	.6
SIMUL	ATED BALANC	ES					
YEAR	BALANCES	YEAR	BALANCES	YEAR	BALANCES	YEAR E	BALANCES
2013	9373646.	1994	4541651.	1975	113649		413604.
2012	9267763.	1993	4311932.	1974	105567	2. 1955	390206.
2011	9047616.	1992	3972104.	1973	96229	4. 1954	372217.
2010	8905873.	1991	3751239.	1972	87623	5. 1953	345578.
2009	8688831.	1990	3572682.	1971	80579	9. 1952	327260.
2008	8595555.	1989	3215978.	1970	73974	8. 1951	.313289.
2007	8360121.	1988	2951522.	1969	69110	2. 1950	297257.
2006	8215472.	1987	2817946.	1968	65410	4. 1949	286052.
2005	7758107.	1986	2607916.	1967	62351	9. 1948	245735.
2004	7366438.	1985	2432658.	1966	59663	1. 1947	142038.
2003	7046658.	1984	2300914.	1965	58104	5. 1946	100386.
2002	6778623.	1983	2246151.	1964	56406	5. 1945	88052.
2001	6506607.	1982	2119052.	1963	54335	8. 1944	80733.
2000	6336792.	1981	2071418.	1962	52662	9. 1943	79782.
1999	6079233.	1980	1954809.	1961	51517	7. 1942	66387.
1998	5712084.	1979	1884875.	1960	51024	6. 1941	66305.
1997	5445364.	1978	1734377.	1959	48433	5. 1940	59454.
1996	5097668.	1977	1614299.	1958	45076	9. 0	0.
1995	4774218.	1976	1268444.	1957	42492	7. 0	0.
DISP			SSD		IV	REI	
so.	5 34	.5 YRS.	SSD 0.6420E	+12	IV 33	REI 100.0	0
SO. SIMUL	5 34 ATED BALANC	.5 YRS. ES	0.6420E		33	100.0	0
SO. SIMUL YEAR	5 34 ATED BALANCE BALANCES	.5 YRS. ES YEAR	0.6420E BALANCES	YEAR	33 BALANCES	100.0 YEAR B	ALANCES
SO. SIMUL YEAR 2013	5 34 ATED BALANCES BALANCES 9206622.	.5 YRS. ES YEAR 1994	0.6420E BALANCES 4597849.	YEAR 1975	33 BALANCES 116104	100.0 YEAR B 5. 1956	ALANCES 438259.
SO. SIMUL YEAR 2013 2012	5 34 ATED BALANCE BALANCES 9206622. 9139039.	.5 YRS. ES YEAR 1994 1993	0.6420E BALANCES 4597849. 4366200.	YEAR 1975 1974	33 BALANCES 116104 108053	100.0 YEAR B 5. 1956 8. 1955	ALANCES 438259. 412995.
SO. SIMUL YEAR 2013 2012 2011	5 34 ATED BALANCES 9206622. 9139039. 8952802.	.5 YRS. ES YEAR 1994 1993 1992	0.6420E BALANCES 4597849. 4366200. 4024524.	YEAR 1975 1974 1973	33 BALANCES 116104 108053 98766	100.0 YEAR B 5. 1956 8. 1955 5. 1954	ALANCES 438259. 412995. 393029.
SO. SIMUL YEAR 2013 2012 2011 2010	5 34 ATED BALANCE BALANCES 9206622. 9139039. 8952802. 8840845.	.5 YRS. ES YEAR 1994 1993 1992 1991	0.6420E BALANCES 4597849. 4366200. 4024524. 3802094.	YEAR 1975 1974 1973 1972	33 BALANCES 116104 108053 98766 90240	100.0 YEAR B 5. 1956 8. 1955 5. 1954 0. 1953	ALANCES 438259. 412995. 393029. 364342.
SO. SIMUL YEAR 2013 2012 2011 2010 2009	5 34 ATED BALANCE BALANCES 9206622. 9139039. 8952802. 8840845. 8649460.	.5 YRS. ES YEAR 1994 1993 1992 1991	0.6420E BALANCES 4597849. 4366200. 4024524. 3802094. 3621445.	YEAR 1975 1974 1973 1972 1971	33 BALANCES 116104 108053 98766 90240 83297	100.0 YEAR B 5. 1956 8. 1955 5. 1954 0. 1953 2. 1952	ALANCES 438259. 412995. 393029. 364342. 343931.
SO. SIMUL YEAR 2013 2012 2011 2010 2009 2008	5 34 ATED BALANCE BALANCES 9206622. 9139039. 8952802. 8840845. 8649460. 8577499.	.5 YRS. ES YEAR 1994 1993 1992 1991 1990	0.6420E BALANCES 4597849. 4366200. 4024524. 3802094. 3621445. 3263074.	YEAR 1975 1974 1973 1972 1971 1970	33 BALANCES 116104 108053 98766 90240 83297 76807	YEAR B 5. 1956 8. 1955 5. 1954 0. 1953 2. 1952 2. 1951	ALANCES 438259. 412995. 393029. 364342. 343931. 327767.
SO. SIMUL YEAR 2013 2012 2011 2010 2009 2008 2007	5 34 ATED BALANCES 9206622. 9139039. 8952802. 8840845. 8649460. 8577499. 8359170.	.5 YRS. ES YEAR 1994 1993 1992 1991 1990 1989 1988	0.6420E BALANCES 4597849. 4366200. 4024524. 3802094. 3621445. 3263074. 2998158.	YEAR 1975 1974 1973 1972 1971 1970	33 BALANCES 116104 108053 98766 90240 83297 76807 72063	YEAR B 5. 1956 8. 1955 5. 1954 0. 1953 2. 1952 2. 1951 7. 1950	ALANCES 438259. 412995. 393029. 364342. 343931. 327767. 309443.
SO. SIMUL YEAR 2013 2012 2011 2010 2009 2008 2007 2006	5 34 ATED BALANCE BALANCES 9206622. 9139039. 8952802. 8840845. 8649460. 8577499. 8359170. 8227837.	.5 YRS. ES YEAR 1994 1993 1992 1991 1990 1989 1988 1987	0.6420E BALANCES 4597849. 4366200. 4024524. 3802094. 3621445. 3263074. 2998158. 2864195.	YEAR 1975 1974 1973 1972 1971 1970 1969	33 BALANCES 116104 108053 98766 90240 83297 76807 72063 68477	YEAR B 5. 1956 8. 1955 5. 1954 0. 1953 2. 1952 2. 1951 7. 1950 0. 1949	ALANCES 438259. 412995. 393029. 364342. 343931. 327767. 309443. 295849.
SO. SIMUL YEAR 2013 2012 2011 2010 2009 2008 2007 2006 2005	5 34 ATED BALANCE BALANCES 9206622. 9139039. 8952802. 8840845. 8649460. 8577499. 8359170. 8227837. 7781377.	.5 YRS. ES YEAR 1994 1993 1992 1991 1990 1989 1988 1987	0.6420E BALANCES 4597849. 4366200. 4024524. 3802094. 3621445. 3263074. 2998158. 2864195. 2653629.	YEAR 1975 1974 1973 1972 1971 1970 1969 1968 1967	33 BALANCES 116104 108053 98766 90240 83297 76807 72063 68477 65515	YEAR B 5. 1956 8. 1955 5. 1954 0. 1953 2. 1952 2. 1951 7. 1950 0. 1949 1. 1948	438259. 412995. 393029. 364342. 343931. 327767. 309443. 295849. 253199.
SO. SIMUL YEAR 2013 2012 2011 2010 2009 2008 2007 2006 2005 2004	5 34 ATED BALANCES 9206622. 9139039. 8952802. 8840845. 8649460. 8577499. 8359170. 8227837. 7781377. 7399970.	S YRS. YEAR 1994 1993 1992 1991 1990 1989 1988 1987 1986 1985	0.6420E BALANCES 4597849. 4366200. 4024524. 3802094. 3621445. 3263074. 2998158. 2864195. 2653629. 2478093.	YEAR 1975 1974 1973 1972 1971 1970 1969 1968 1967	33 BALANCES 116104 108053 98766 90240 83297 76807 72063 68477 65515	YEAR B 5. 1956 8. 1955 5. 1954 0. 1953 2. 1952 2. 1951 7. 1950 0. 1949 1. 1948 5. 1947	438259. 412995. 393029. 364342. 343931. 327767. 309443. 295849. 253199. 147816.
SO. SIMUL YEAR 2013 2012 2011 2010 2009 2008 2007 2006 2005 2004 2003	5 34 ATED BALANCES 9206622. 9139039. 8952802. 8840845. 8649460. 8577499. 8359170. 8227837. 7781377. 7399970. 7089245.	YEAR 1994 1993 1992 1991 1990 1989 1988 1987 1986 1985 1984	0.6420E BALANCES 4597849. 4366200. 4024524. 3802094. 3621445. 3263074. 2998158. 2864195. 2653629. 2478093. 2345996.	YEAR 1975 1974 1973 1972 1971 1970 1969 1968 1967	33 BALANCES 116104 108053 98766 90240 83297 76807 72063 68477 65515 62902 61392	YEAR B 5. 1956 8. 1955 5. 1954 0. 1953 2. 1952 2. 1951 7. 1950 0. 1949 1. 1948 5. 1947 4. 1946	438259. 412995. 393029. 364342. 343931. 327767. 309443. 295849. 253199. 147816. 105218.
SO. SIMUL YEAR 2013 2012 2011 2010 2009 2008 2007 2006 2005 2004 2003 2002	5 34 ATED BALANCES 9206622. 9139039. 8952802. 8840845. 8649460. 8577499. 8359170. 8227837. 7781377. 7399970. 7089245. 6828530.	YEAR 1994 1993 1992 1991 1990 1989 1988 1987 1986 1985 1984 1983	0.6420E BALANCES 4597849. 4366200. 4024524. 3802094. 3621445. 3263074. 2998158. 2864195. 2653629. 2478093. 2345996. 2290182.	YEAR 1975 1974 1973 1972 1971 1970 1969 1968 1967 1966 1965	33 BALANCES 116104 108053 98766 90240 83297 76807 72063 68477 65515 62902 61392 59710	YEAR B 5. 1956 8. 1955 5. 1954 0. 1953 2. 1952 2. 1951 7. 1950 0. 1949 1. 1948 5. 1947 4. 1946 2. 1945	438259. 412995. 393029. 364342. 343931. 327767. 309443. 295849. 253199. 147816. 105218. 92169.
SO. SIMUL YEAR 2013 2012 2011 2010 2009 2008 2007 2006 2005 2004 2003 2002 2001	5 34 ATED BALANCES 9206622. 9139039. 8952802. 8840845. 8649460. 8577499. 8359170. 8227837. 7781377. 7399970. 7089245. 6828530. 6561992.	YEAR 1994 1993 1992 1991 1990 1989 1988 1987 1986 1985 1984 1983	0.6420E BALANCES 4597849. 4366200. 4024524. 3802094. 3621445. 3263074. 2998158. 2864195. 2653629. 2478093. 2345996. 2290182. 2161355.	YEAR 1975 1974 1973 1972 1971 1970 1969 1968 1967 1966 1965 1964	33 BALANCES 116104 108053 98766 90240 83297 76807 72063 68477 65515 62902 61392 59710 57626	YEAR B 5. 1956 8. 1955 5. 1954 0. 1953 2. 1952 2. 1951 7. 1950 0. 1949 1. 1948 5. 1947 4. 1946 2. 1945 7. 1944	438259. 438259. 412995. 393029. 364342. 343931. 327767. 309443. 295849. 253199. 147816. 105218. 92169. 84175.
SO. SIMUL YEAR 2013 2012 2011 2010 2009 2008 2007 2006 2005 2004 2003 2002 2001 2000	5 34 ATED BALANCES 9206622. 9139039. 8952802. 8840845. 8649460. 8577499. 8359170. 8227837. 7781377. 7399970. 7089245. 6828530. 6561992. 6395397.	YEAR 1994 1993 1992 1991 1990 1989 1988 1987 1986 1985 1984 1983 1982	0.6420E BALANCES 4597849. 4366200. 4024524. 3802094. 3621445. 3263074. 2998158. 2864195. 2653629. 2478093. 2345996. 2290182. 2161355. 2111360.	YEAR 1975 1974 1972 1972 1971 1970 1969 1968 1967 1966 1965 1963	33 BALANCES 116104 108053 98766 90240 83297 76807 72063 68477 65515 62902 61392 59710 57626 55913	YEAR B 5. 1956 8. 1955 5. 1954 0. 1953 2. 1952 2. 1951 7. 1950 0. 1949 1. 1948 5. 1947 4. 1946 2. 1945 7. 1943	438259. 438259. 412995. 393029. 364342. 343931. 327767. 309443. 295849. 253199. 147816. 105218. 92169. 84175. 82526.
SO. SIMUL YEAR 2013 2012 2011 2010 2009 2008 2007 2006 2005 2004 2003 2002 2001 2000 1999	5 34 ATED BALANCES 9206622. 9139039. 8952802. 8840845. 8649460. 8577499. 8359170. 8227837. 7781377. 7399970. 7089245. 6828530. 6561992. 6395397. 6138817.	YEAR 1994 1993 1992 1991 1990 1989 1988 1987 1986 1985 1984 1983 1982 1981	0.6420E BALANCES 4597849. 4366200. 4024524. 3802094. 3621445. 3263074. 2998158. 2864195. 2653629. 2478093. 2345996. 2290182. 2161355. 2111360. 1991739.	YEAR 1975 1974 1973 1972 1971 1970 1968 1967 1966 1965 1964 1963 1962 1961	33 BALANCES 116104 108053 98766 90240 83297 76807 72063 68477 65515 62902 61392 59710 57626 55913 54697	YEAR B 5. 1956 8. 1955 5. 1954 0. 1953 2. 1952 2. 1951 7. 1950 0. 1949 1. 1948 5. 1947 4. 1946 2. 1945 7. 1943 4. 1943	438259. 438259. 412995. 393029. 364342. 343931. 327767. 309443. 295849. 253199. 147816. 105218. 92169. 84175. 82526. 68451.
SO. SIMUL YEAR 2013 2012 2011 2010 2009 2008 2007 2006 2005 2004 2003 2002 2001 2000 1999 1998	5 34 ATED BALANCES 9206622. 9139039. 8952802. 8840845. 8649460. 8577499. 8359170. 8227837. 7781377. 7399970. 7089245. 6828530. 6561992. 6395397. 6138817. 5771764.	YEAR 1994 1993 1992 1991 1990 1989 1988 1987 1986 1985 1984 1983 1982 1981 1980	0.6420E BALANCES 4597849. 4366200. 4024524. 3802094. 3621445. 3263074. 2998158. 2864195. 2653629. 2478093. 2345996. 2290182. 2161355. 2111360. 1991739. 1918361.	YEAR 1975 1974 1972 1971 1970 1969 1968 1967 1966 1965 1964 1963 1962 1961	33 BALANCES 116104 108053 98766 90240 83297 76807 72063 68477 65515 62902 61392 59710 57626 55913 54697 54095	YEAR B 5. 1956 8. 1955 5. 1954 0. 1953 2. 1952 2. 1951 7. 1950 0. 1949 1. 1948 5. 1947 4. 1946 2. 1945 7. 1944 9. 1943 4. 1942 4. 1941	438259. 438259. 412995. 393029. 364342. 343931. 327767. 309443. 295849. 253199. 147816. 105218. 92169. 84175. 82526. 68451. 67713.
SO. SIMUL YEAR 2013 2012 2011 2010 2009 2008 2007 2006 2005 2004 2003 2002 2001 2000 1999 1998 1997	5 34 ATED BALANCES 9206622. 9139039. 8952802. 8840845. 8649460. 8577499. 8359170. 8227837. 7781377. 7399970. 7089245. 6828530. 6561992. 6395397. 6138817. 5771764. 5504572.	YEAR 1994 1993 1992 1991 1990 1989 1988 1987 1986 1985 1984 1983 1982 1981 1980 1979	0.6420E BALANCES 4597849. 4366200. 4024524. 3802094. 3621445. 3263074. 2998158. 2864195. 2653629. 2478093. 2345996. 2290182. 2161355. 2111360. 1991739. 1918361. 1764244.	YEAR 1975 1974 1973 1972 1971 1970 1969 1968 1967 1966 1965 1964 1963 1960 1959	33 BALANCES 116104 108053 98766 90240 83297 76807 72063 68477 65515 62902 61392 59710 57626 55913 54697 54095	YEAR B 5. 1956 8. 1955 5. 1954 0. 1953 2. 1951 7. 1950 0. 1949 1. 1948 5. 1947 4. 1946 2. 1945 7. 1944 9. 1943 4. 1942 4. 1941 1. 1940	438259. 438259. 412995. 393029. 364342. 343931. 327767. 309443. 295849. 253199. 147816. 105218. 92169. 84175. 82526. 68451. 67713. 60191.
SO. SIMUL YEAR 2013 2012 2011 2010 2009 2008 2007 2006 2005 2004 2003 2002 2001 2000 1999 1998	5 34 ATED BALANCES 9206622. 9139039. 8952802. 8840845. 8649460. 8577499. 8359170. 8227837. 7781377. 7399970. 7089245. 6828530. 6561992. 6395397. 6138817. 5771764.	YEAR 1994 1993 1992 1991 1990 1989 1988 1987 1986 1985 1984 1983 1982 1981 1980	0.6420E BALANCES 4597849. 4366200. 4024524. 3802094. 3621445. 3263074. 2998158. 2864195. 2653629. 2478093. 2345996. 2290182. 2161355. 2111360. 1991739. 1918361.	YEAR 1975 1974 1972 1971 1970 1969 1968 1967 1966 1965 1964 1963 1962 1961	33 BALANCES 116104 108053 98766 90240 83297 76807 72063 68477 65515 62902 61392 59710 57626 55913 54697 54095	YEAR B 5. 1956 8. 1955 5. 1954 0. 1953 2. 1951 7. 1950 0. 1949 1. 1948 5. 1947 4. 1946 2. 1945 7. 1944 9. 1943 4. 1942 4. 1941 1. 1940 2. 0	438259. 438259. 412995. 393029. 364342. 343931. 327767. 309443. 295849. 253199. 147816. 105218. 92169. 84175. 82526. 68451. 67713.

DISE	MEA	N	SSD		IV	REI	
S1.	.5 31	.8 YRS.	0.7174E	+12	35	100.	00
SIMUI	LATED BALANC	ES					
YEAR	BALANCES	YEAR	BALANCES	YEAR	BALANCES		BALANCES
2013	9162883.	1994	4610153.		1164866		
2012	9109555.	1993	4376377.	1974	1086203	3. 1955	421114.
2011	8935571.	1992	4032702.	1973	995137	7. 1954	400071.
2010	8833941.	1991	3808385.	1972	911592	2. 1953	370346.
2009	8651105.	1990	3626003.		843744	1. 1952	348950.
2008	8586036.	1989	3266144.	1970	780243	3. 1951	331875.
2007	8373163.	1988	2999921.	1969	733987		
2006	8246008.	1987	2864770.	1968	699056		
2005	7802721.	1986	2653178.		670117	7. 1948	2 55215.
2004	7423530.	1985	2476784.		644413	3. 1947	149413.
2003	7114070.	1984	2343981.	1965	629479		
2002	6853729.	1983	2287625.	1964	612583	3. 1945	93132.
2001	6586792.	1982	2158487.		591456	5. 1944	84876.
2000	6419151.	1981	2108439.		573838		83001.
1999	6161092.	1980	1989084.		561010		68743.
1998	5792304.	1979	1916310.	1960	554183		
1997	5523175.	1978	1763177.		525991	. 1940	60244.
1996	5172478.	1977	1641061.	1958	489980). 0	0.
1995	4846069.	1976	1295025.	1957	461572	2. 0	0.
5.7.7							
DISE			SSD	. 1 0	IV	REI	0.0
S2.	.5 30	.1 YRS.	SSD 0.7836E	+12	IV 36	REI 100.	00
S2. SIMUI	.5 30 CATED BALANC	.1 YRS. ES	0.7836E		36	100.	
S2. SIMUI YEAR	.5 30 CATED BALANC BALANCES	.1 YRS. ES YEAR	0.7836E	YEAR	36 BALANCES	100. YEAR	BALANCES
S2. SIMUI YEAR 2013	.5 30 CATED BALANC BALANCES 9104012.	.1 YRS. ES YEAR 1994	0.7836E BALANCES 4621409.	YEAR 1975	36 BALANCES 1163074	100. YEAR 1. 1956	BALANCES 453258.
S2. SIMUI YEAR 2013 2012	5 30 EATED BALANCES BALANCES 9104012. 9061836.	.1 YRS. ES YEAR 1994 1993	0.7836E BALANCES 4621409. 4384064.	YEAR 1975 1974	36 BALANCES 1163074 1087250	100. YEAR 1. 1956	BALANCES 453258. 425974.
S2. SIMUI YEAR 2013 2012 2011	5 30 EATED BALANC BALANCES 9104012. 9061836. 8897807.	.1 YRS. ES YEAR 1994 1993 1992	0.7836E BALANCES 4621409. 4384064. 4036567.	YEAR 1975 1974 1973	36 BALANCES 1163074 1087250 998796	100. YEAR 1. 1956 0. 1955 5. 1954	BALANCES 453258. 425974. 404082.
S2. SIMUI YEAR 2013 2012 2011 2010	.5 30 EATED BALANCES BALANCES 9104012. 9061836. 8897807. 8805448.	.1 YRS. ES YEAR 1994 1993 1992 1991	0.7836E BALANCES 4621409. 4384064. 4036567. 3808383.	YEAR 1975 1974 1973 1972	36 BALANCES 1163074 1087250 998796 917641	100. YEAR 1. 1956 0. 1955 5. 1954	BALANCES 453258. 425974. 404082. 373597.
S2. SIMUI YEAR 2013 2012 2011 2010 2009	5 30 EATED BALANCES 9104012. 9061836. 8897807. 8805448. 8630880.	.1 YRS. ES YEAR 1994 1993 1992 1991	0.7836E BALANCES 4621409. 4384064. 4036567. 3808383. 3622173.	YEAR 1975 1974 1973 1972 1971	36 BALANCES 1163074 1087250 998796 917641 851899	YEAR 1. 1956 1. 1955 5. 1954 1. 1953 1. 1952	BALANCES 453258. 425974. 404082. 373597. 351539.
S2. SIMUI YEAR 2013 2012 2011 2010 2009 2008	.5 30 EATED BALANCES 9104012. 9061836. 8897807. 8805448. 8630880. 8573742.	.1 YRS. ES YEAR 1994 1993 1992 1991 1990	0.7836E BALANCES 4621409. 4384064. 4036567. 3808383. 3622173. 3258669.	YEAR 1975 1974 1973 1972 1971 1970	36 BALANCES 1163074 1087250 998796 917641 851899 790147	100. YEAR 1. 1956 0. 1955 5. 1954 1. 1953 0. 1952 7. 1951	BALANCES 453258. 425974. 404082. 373597. 351539. 333899.
S2. SIMUI YEAR 2013 2012 2011 2010 2009 2008 2007	5 30 EATED BALANCES 9104012. 9061836. 8897807. 8805448. 8630880. 8573742. 8367380.	.1 YRS. ES YEAR 1994 1993 1992 1991 1990 1989	0.7836E BALANCES 4621409. 4384064. 4036567. 3808383. 3622173. 3258669. 2989137.	YEAR 1975 1974 1973 1972 1971 1970 1969	36 BALANCES 1163074 1087250 998796 917641 851899 790147 745205	100. YEAR 1. 1956 1. 1955 5. 1954 1. 1953 9. 1952 7. 1951	### BALANCES 453258. 425974. 404082. 373597. 351539. 333899. 314290.
S2. SIMUI YEAR 2013 2012 2011 2010 2009 2008 2007 2006	.5 30 EATED BALANC BALANCES 9104012. 9061836. 8897807. 8805448. 8630880. 8573742. 8367380. 8246288.	.1 YRS. ES YEAR 1994 1993 1992 1991 1990 1989 1988 1987	0.7836E BALANCES 4621409. 4384064. 4036567. 3808383. 3622173. 3258669. 2989137. 2851182.	YEAR 1975 1974 1973 1972 1971 1970 1969 1968	36 BALANCES 1163074 1087250 998796 917641 851899 790147 745205	100. YEAR 1. 1956 1. 1955 5. 1954 1. 1953 1. 1952 1. 1950 1. 1949	### BALANCES 453258. 425974. 404082. 373597. 351539. 333899. 314290. 299612.
S2. SIMUI YEAR 2013 2012 2011 2010 2009 2008 2007 2006 2005	.5 30 EATED BALANC BALANCES 9104012. 9061836. 8897807. 8805448. 8630880. 8573742. 8367380. 8246288. 7808419.	.1 YRS. ES YEAR 1994 1993 1992 1991 1990 1989 1988 1987 1986	0.7836E BALANCES 4621409. 4384064. 4036567. 3808383. 3622173. 3258669. 2989137. 2851182. 2637329.	YEAR 1975 1974 1973 1972 1971 1970 1969 1968 1967	36 BALANCES 1163074 1087250 998796 917641 851899 790147 745205 711278 682980	YEAR 1. 1956 1. 1955 5. 1954 1. 1953 1. 1952 1. 1950 1. 1940	BALANCES 453258. 425974. 404082. 373597. 351539. 333899. 314290. 299612. 256096.
S2. SIMUI YEAR 2013 2012 2011 2010 2009 2008 2007 2006 2005 2004	.5 30 GATED BALANC BALANCES 9104012. 9061836. 8897807. 8805448. 8630880. 8573742. 8367380. 8246288. 7808419. 7433833.	.1 YRS. ES YEAR 1994 1993 1992 1991 1990 1989 1988 1987 1986 1985	0.7836E BALANCES 4621409. 4384064. 4036567. 3808383. 3622173. 3258669. 2989137. 2851182. 2637329. 2459340.	YEAR 1975 1974 1973 1972 1971 1970 1969 1968 1967	36 BALANCES 1163074 1087250 998796 917641 851899 790147 745205 711278 682980 657577	100. YEAR 1. 1956 2. 1955 3. 1954 3. 1952 7. 1951 6. 1949 9. 1948 7. 1947	BALANCES 453258. 425974. 404082. 373597. 351539. 333899. 314290. 299612. 256096. 150054.
S2. SIMUI YEAR 2013 2012 2011 2010 2009 2008 2007 2006 2005 2004 2003	.5 30 GATED BALANC BALANCES 9104012. 9061836. 8897807. 8805448. 8630880. 8573742. 8367380. 8246288. 7808419. 7433833. 7128150.	.1 YRS. ES YEAR 1994 1993 1992 1991 1990 1989 1988 1987 1986 1985	0.7836E BALANCES 4621409. 4384064. 4036567. 3808383. 3622173. 3258669. 2989137. 2851182. 2637329. 2459340. 2325602.	YEAR 1975 1974 1973 1972 1971 1970 1969 1968 1967 1966	36 BALANCES 1163074 1087250 998796 917641 851899 790147 745205 711278 682980 657577	YEAR 1. 1956 1. 1955 1. 1953 1. 1952 1. 1950 1. 1949 1. 1948 1. 1946	BALANCES 453258. 425974. 404082. 373597. 351539. 333899. 314290. 299612. 256096. 150054. 106924.
S2. SIMUI YEAR 2013 2012 2011 2010 2009 2008 2007 2006 2005 2004 2003 2002	.5 30 GATED BALANC BALANCES 9104012. 9061836. 8897807. 8805448. 8630880. 8573742. 8367380. 8246288. 7808419. 7433833. 7128150. 6870757.	.1 YRS. ES YEAR 1994 1993 1992 1991 1990 1989 1988 1987 1986 1985 1984 1983	0.7836E BALANCES 4621409. 4384064. 4036567. 3808383. 3622173. 3258669. 2989137. 2851182. 2637329. 2459340. 2325602. 2269024.	YEAR 1975 1974 1973 1972 1971 1970 1969 1968 1967 1966 1965	36 BALANCES 1163074 1087250 998796 917641 851899 790147 745205 711278 682980 657577 642634 625453	YEAR 1. 1956 1. 1955 1. 1954 1. 1950 1. 1950 1. 1948 1. 1946 1. 1946	BALANCES 453258. 425974. 404082. 373597. 351539. 333899. 314290. 299612. 256096. 150054. 106924. 93427.
S2. SIMUI YEAR 2013 2012 2011 2010 2009 2008 2007 2006 2005 2004 2003 2002 2001	.5 30 GATED BALANC BALANCES 9104012. 9061836. 8897807. 8805448. 8630880. 8573742. 8367380. 8246288. 7808419. 7433833. 7128150. 6870757. 6605901.	.1 YRS. ES YEAR 1994 1993 1992 1991 1990 1989 1988 1987 1986 1985 1984 1983 1982	0.7836E BALANCES 4621409. 4384064. 4036567. 3808383. 3622173. 3258669. 2989137. 2851182. 2637329. 2459340. 2325602. 2269024. 2140378.	YEAR 1975 1974 1973 1972 1971 1970 1969 1968 1967 1966 1965 1964 1963	36 BALANCES 1163074 1087250 998796 917641 851899 790147 745205 711278 682980 657577 642634 625453 603809	YEAR 1. 1956 1. 1955 1. 1954 1. 1953 1. 1952 1. 1950 1. 1949 1. 1946 1. 1946 1. 1946	BALANCES 453258. 425974. 404082. 373597. 351539. 333899. 314290. 299612. 256096. 150054. 106924. 93427. 85056.
S2. SIMUI YEAR 2013 2012 2011 2010 2009 2008 2007 2006 2005 2004 2003 2002 2001 2000	.5 30 EATED BALANCES 9104012. 9061836. 8897807. 8805448. 8630880. 8573742. 8367380. 8246288. 7808419. 7433833. 7128150. 6870757. 6605901. 6439504.	1 YRS. ES YEAR 1994 1993 1992 1991 1990 1989 1988 1987 1986 1985 1984 1983 1982	0.7836E BALANCES 4621409. 4384064. 4036567. 3808383. 3622173. 3258669. 2989137. 2851182. 2637329. 2459340. 2325602. 2269024. 2140378. 2091463.	YEAR 1975 1974 1973 1972 1971 1970 1969 1968 1967 1966 1965 1964 1963	36 BALANCES 1163074 1087250 998796 917641 851899 790147 745205 711278 682980 657577 642634 625453 603809 585486	YEAR 1. 1956 1. 1955 1. 1954 1. 1953 1. 1952 1. 1950 1. 1948 1. 1946 1. 1946 1. 1946 1. 1944 1. 1944	BALANCES 453258. 425974. 404082. 373597. 351539. 333899. 314290. 299612. 256096. 150054. 106924. 93427. 85056. 83100.
S2. SIMUI YEAR 2013 2012 2011 2010 2009 2008 2007 2006 2005 2004 2003 2002 2001 2000 1999	.5 30 GATED BALANC BALANCES 9104012. 9061836. 8897807. 8805448. 8630880. 8573742. 8367380. 8246288. 7808419. 7433833. 7128150. 6870757. 6605901. 6439504. 6181837.	1 YRS. ES YEAR 1994 1993 1992 1991 1990 1989 1988 1987 1986 1985 1984 1983 1982 1981	0.7836E BALANCES 4621409. 4384064. 4036567. 3808383. 3622173. 3258669. 2989137. 2851182. 2637329. 2459340. 2325602. 2269024. 2140378. 2091463. 1973879.	YEAR 1975 1974 1973 1972 1971 1970 1969 1968 1967 1966 1965 1964 1963 1962	36 BALANCES 1163074 1087250 998796 917641 851899 790147 745205 711278 682980 657577 642634 625453 603809 585486 571806	YEAR 1. 1956 1. 1955 1. 1954 1. 1953 1. 1952 1. 1950 1. 1948 1. 1946 1. 1946 1. 1945 1. 1945	BALANCES 453258. 425974. 404082. 373597. 351539. 333899. 314290. 299612. 256096. 150054. 106924. 93427. 85056. 83100. 68790.
S2. SIMUI YEAR 2013 2012 2011 2010 2009 2008 2007 2006 2005 2004 2003 2002 2001 2000 1999 1998	.5 30 GATED BALANCES 9104012. 9061836. 8897807. 8805448. 8630880. 8573742. 8367380. 8246288. 7808419. 7433833. 7128150. 6870757. 6605901. 6439504. 6181837. 5812605.	1 YRS. ES YEAR 1994 1993 1992 1991 1990 1989 1988 1987 1986 1985 1984 1983 1982 1981 1980 1979	0.7836E BALANCES 4621409. 4384064. 4036567. 3808383. 3622173. 3258669. 2989137. 2851182. 2637329. 2459340. 2325602. 2269024. 2140378. 2091463. 1973879. 1903421.	YEAR 1975 1974 1973 1972 1971 1970 1969 1968 1967 1966 1965 1964 1963 1962 1961	36 BALANCES 1163074 1087256 998796 917641 851899 790147 745205 711278 682980 657577 642634 625453 603809 585486 571806	100. YEAR 1. 1956 1. 1955 1. 1954 1. 1953 1. 1952 1. 1950 1. 1948 1. 1946 1. 1946 1. 1945 1. 1943 1. 1944 1. 1943	BALANCES 453258. 425974. 404082. 373597. 351539. 333899. 314290. 299612. 256096. 150054. 106924. 93427. 85056. 83100. 68790. 67880.
S2. SIMUI YEAR 2013 2012 2011 2010 2009 2008 2007 2006 2005 2004 2003 2002 2001 2000 1999 1998 1997	.5 30 GATED BALANC BALANCES 9104012. 9061836. 8897807. 8805448. 8630880. 8573742. 8367380. 8246288. 7808419. 7433833. 7128150. 6870757. 6605901. 6439504. 6181837. 5812605.	1 YRS. ES YEAR 1994 1993 1992 1991 1990 1989 1988 1987 1986 1985 1984 1983 1982 1981 1980 1979	0.7836E BALANCES 4621409. 4384064. 4036567. 3808383. 3622173. 3258669. 2989137. 2851182. 2637329. 2459340. 2325602. 2269024. 2140378. 2091463. 1973879. 1903421. 1752769.	YEAR 1975 1974 1973 1972 1971 1970 1969 1968 1967 1966 1965 1964 1963 1962 1960 1959	36 BALANCES 1163074 1087256 998796 917641 851899 790147 745205 711278 682980 657577 642634 625453 603809 585486 571806 564028	100. YEAR 1. 1956 1. 1955 5. 1954 2. 1953 6. 1950 8. 1949 9. 1948 7. 1946 8. 1945 9. 1944 6. 1943 6. 1942 8. 1944	BALANCES 453258. 425974. 404082. 373597. 351539. 333899. 314290. 299612. 256096. 150054. 106924. 93427. 85056. 83100. 68790. 67880. 60248.
S2. SIMUI YEAR 2013 2012 2011 2010 2009 2008 2007 2006 2005 2004 2003 2002 2001 2000 1999 1998	.5 30 GATED BALANCES 9104012. 9061836. 8897807. 8805448. 8630880. 8573742. 8367380. 8246288. 7808419. 7433833. 7128150. 6870757. 6605901. 6439504. 6181837. 5812605.	1 YRS. ES YEAR 1994 1993 1992 1991 1990 1989 1988 1987 1986 1985 1984 1983 1982 1981 1980 1979	0.7836E BALANCES 4621409. 4384064. 4036567. 3808383. 3622173. 3258669. 2989137. 2851182. 2637329. 2459340. 2325602. 2269024. 2140378. 2091463. 1973879. 1903421.	YEAR 1975 1974 1973 1972 1971 1970 1969 1968 1967 1966 1965 1964 1963 1962 1961	36 BALANCES 1163074 1087256 998796 917641 851899 790147 745205 711278 682980 657577 642634 625453 603809 585486 571806	100. YEAR 1. 1956 1. 1955 1. 1954 1. 1950 1. 1950 1. 1948 1. 1947 1. 1946 1. 1943 1. 1944 1. 1943	BALANCES 453258. 425974. 404082. 373597. 351539. 333899. 314290. 299612. 256096. 150054. 106924. 93427. 85056. 83100. 68790. 67880. 60248. 0.

DISE	MEA	N	SSD		IV	REI	
LO.	.5 40	.3 YRS.	0.5296E	+12	30	91.	03
SIMUI	LATED BALANC	ES					
YEAR	BALANCES	YEAR	BALANCES	YEAR	BALANCES	YEAR	BALANCES
2013	9242694.	1994	4579600.	1975	1148894	1. 1956	429949.
2012	9163844.	1993	4348844.	1974	1068017	7. 1955	405498.
2011	8967893.	1992	4007939.	1973	974779		386348.
2010	8847705.	1991	3786176.		889148		358467.
2009	8649484.	1990	3606178.	1971	819380		338849.
2008	8572068.	1989	3248227.		754188		323471.
2007	8349468.	1988	2983429.	1969	706530		305915.
2006	8214863.	1987	2849544.		670535		293056.
2005	7765718.	1986	2639013.		640894	1. 1948	251055.
2004	7381952.	1985	2463452.		614857		146129.
2003	7069333.	1984	2331355.		599963		103826.
2002	6807282.	1983	2275707.		583465		91019.
2001	6539975.	1982	2147168.		563053		83251.
2000	6373228.	1981	2097602.		546442		81823.
1999	6117004.	1980	1978503.		534886		67950.
1998	5750498.	1979	1905695.		529565		67398.
1997	5484003.	1978	1752095.		503031		60042.
1996	5136110.	1977	1629001.		468764		0.
1995	4812555.	1976	1281233.		442169		0.
							••
DISE	P MEA	N	SSD		IV	REI	
DISF				+12		REI 98.	08
L1.		.3 YRS.	SSD 0.6684E	+12	IV 34	REI 98.	08
L1.	.5 35	.3 YRS. ES		+12 YEAR		98.	
L1. SIMUI	.5 35 LATED BALANC	.3 YRS. ES YEAR	0.6684E	YEAR	34	98. YEAR	08 BALANCES 441211.
L1. SIMUI YEAR	.5 35 LATED BALANCE BALANCES	.3 YRS. ES YEAR	0.6684E	YEAR 1975	34 BALANCES 1155645	98. YEAR :	BALANCES 441211.
L1. SIMUI YEAR 2013	5 35 LATED BALANCES BALANCES 9202013.	.3 YRS. ES YEAR 1994 1993	0.6684E BALANCES 4610353. 4377848.	YEAR 1975 1974	34 BALANCES 1155645 1075836	98. YEAR : 5. 1956 5. 1955	BALANCES 441211. 415661.
L1. SIMUI YEAR 2013 2012	.5 35 LATED BALANCE BALANCES 9202013. 9137978.	.3 YRS. ES YEAR 1994	0.6684E BALANCES 4610353.	YEAR 1975 1974 1973	34 BALANCES 1155645 1075836 983775	98. YEAR : 5. 1956 5. 1955 5. 1954	BALANCES 441211.
L1. SIMUI YEAR 2013 2012 2011	.5 35 LATED BALANCE BALANCES 9202013. 9137978. 8954841.	.3 YRS. ES YEAR 1994 1993 1992	0.6684E BALANCES 4610353. 4377848. 4035127. 3811434.	YEAR 1975 1974 1973 1972	34 BALANCES 1155645 1075836 983775 899395	98. YEAR 5. 1956 5. 1955 6. 1954 6. 1953	BALANCES 441211. 415661. 395378. 366355.
L1. SIMUI YEAR 2013 2012 2011 2010	.5 35 LATED BALANCE BALANCES 9202013. 9137978. 8954841. 8845510.	.3 YRS. ES YEAR 1994 1993 1992	0.6684E BALANCES 4610353. 4377848. 4035127.	YEAR 1975 1974 1973 1972 1971	34 BALANCES 1155645 1075836 983775 899395 830889	98. YEAR 1956 5. 1955 6. 1954 6. 1953 9. 1952	BALANCES 441211. 415661. 395378. 366355. 345601.
E1. SIMUI YEAR 2013 2012 2011 2010 2009	5 35 LATED BALANCE BALANCES 9202013. 9137978. 8954841. 8845510. 8656329.	.3 YRS. ES YEAR 1994 1993 1992 1991 1990	0.6684E BALANCES 4610353. 4377848. 4035127. 3811434. 3629406. 3269599.	YEAR 1975 1974 1973 1972 1971 1970	34 BALANCES 1155645 1075836 983775 899395 830885 766915	98. YEAR 5. 1956 5. 1955 6. 1953 9. 1952 9. 1951	BALANCES 441211. 415661. 395378. 366355. 345601. 329110.
L1. SIMUI YEAR 2013 2012 2011 2010 2009 2008	5 35 LATED BALANCE BALANCES 9202013. 9137978. 8954841. 8845510. 8656329. 8586196.	3 YRS. ES YEAR 1994 1993 1992 1991 1990 1989 1988	0.6684E BALANCES 4610353. 4377848. 4035127. 3811434. 3629406. 3269599. 3003139.	YEAR 1975 1974 1973 1972 1971 1970 1969	34 BALANCES 1155645 1075836 983775 899395 830885 766915 720390	98. YEAR 5. 1956 5. 1955 6. 1954 6. 1953 9. 1952 9. 1951 9. 1950	BALANCES 441211. 415661. 395378. 366355. 345601. 329110. 310496.
L1. SIMUI YEAR 2013 2012 2011 2010 2009 2008 2007	5 35 LATED BALANCES 9202013. 9137978. 8954841. 8845510. 8656329. 8586196. 8369402.	.3 YRS. ES YEAR 1994 1993 1992 1991 1990	0.6684E BALANCES 4610353. 4377848. 4035127. 3811434. 3629406. 3269599. 3003139. 2867585.	YEAR 1975 1974 1973 1972 1971 1970 1969 1968	34 BALANCES 1155645 1075836 983775 899395 830889 766919 720390 685380	98. YEAR 5. 1956 5. 1955 6. 1953 6. 1952 9. 1951 9. 1950 9. 1949	BALANCES 441211. 415661. 395378. 366355. 345601. 329110.
L1. SIMUI YEAR 2013 2012 2011 2010 2009 2008 2007 2006 2005	5 35 LATED BALANCI BALANCES 9202013. 9137978. 8954841. 8845510. 8656329. 8586196. 8369402. 8239344. 7793986.	3 YRS. ES YEAR 1994 1993 1992 1991 1990 1989 1988 1987	0.6684E BALANCES 4610353. 4377848. 4035127. 3811434. 3629406. 3269599. 3003139.	YEAR 1975 1974 1973 1972 1971 1970 1969 1968 1967	34 BALANCES 1155645 1075836 983775 899395 830885 766915 720390	98. YEAR 5. 1956 5. 1955 6. 1953 6. 1952 9. 1951 9. 1950 9. 1949 9. 1948	BALANCES 441211. 415661. 395378. 366355. 345601. 329110. 310496. 296669. 253860.
L1. SIMUI YEAR 2013 2012 2011 2010 2009 2008 2007 2006	5 35 LATED BALANCI BALANCES 9202013. 9137978. 8954841. 8845510. 8656329. 8586196. 8369402. 8239344.	3 YRS. ES YEAR 1994 1993 1992 1991 1990 1989 1988 1987	0.6684E BALANCES 4610353. 4377848. 4035127. 3811434. 3629406. 3269599. 3003139. 2867585. 2655450.	YEAR 1975 1974 1973 1972 1971 1970 1969 1968 1967	34 BALANCES 1155645 1075836 983775 899395 830889 766919 720390 685380 656542 631099	98. YEAR 5. 1956 5. 1955 6. 1953 6. 1952 9. 1951 9. 1950 9. 1949 9. 1948 9. 1947	BALANCES 441211. 415661. 395378. 366355. 345601. 329110. 310496. 296669. 253860. 148367.
L1. SIMUI YEAR 2013 2012 2011 2010 2009 2008 2007 2006 2005 2004	5 35 LATED BALANCI BALANCES 9202013. 9137978. 8954841. 8845510. 8656329. 8586196. 8369402. 8239344. 7793986. 7413390.	3 YRS. ES YEAR 1994 1993 1992 1991 1990 1989 1988 1987 1986 1985	0.6684E BALANCES 4610353. 4377848. 4035127. 3811434. 3629406. 3269599. 3003139. 2867585. 2655450. 2478355. 2344726.	YEAR 1975 1974 1973 1972 1971 1970 1969 1968 1967 1966	34 BALANCES 1155645 1075836 983775 899395 830889 766919 720390 685380 656542	98. YEAR 5. 1956 5. 1954 6. 1953 9. 1952 9. 1951 9. 1949 9. 1948 9. 1947 8. 1946	BALANCES 441211. 415661. 395378. 366355. 345601. 329110. 310496. 296669. 253860. 148367. 105657.
L1. SIMUI YEAR 2013 2012 2011 2010 2009 2008 2007 2006 2005 2004 2003	5 35 LATED BALANCES 9202013. 9137978. 8954841. 8845510. 8656329. 8586196. 8369402. 8239344. 7793986. 7413390. 7103192.	3 YRS. ES YEAR 1994 1993 1992 1991 1990 1989 1988 1987 1986 1985	0.6684E BALANCES 4610353. 4377848. 4035127. 3811434. 3629406. 3269599. 3003139. 2867585. 2655450. 2478355.	YEAR 1975 1974 1973 1972 1971 1970 1969 1968 1967 1966 1965	34 BALANCES 1155645 1075836 983775 899395 830885 766915 720390 685380 656542 631095 616563	98. YEAR 5. 1956 5. 1954 6. 1953 9. 1952 9. 1951 9. 1949 9. 1948 9. 1947 8. 1946 9. 1945	BALANCES 441211. 415661. 395378. 366355. 345601. 329110. 310496. 296669. 253860. 148367.
L1. SIMUI YEAR 2013 2012 2011 2010 2009 2008 2007 2006 2005 2004 2003 2002	5 35 LATED BALANCI BALANCES 9202013. 9137978. 8954841. 8845510. 8656329. 8586196. 8369402. 8239344. 7793986. 7413390. 7103192. 6842756.	3 YRS. ES YEAR 1994 1993 1992 1991 1990 1989 1988 1987 1986 1985 1984	0.6684E BALANCES 4610353. 4377848. 4035127. 3811434. 3629406. 3269599. 3003139. 2867585. 2655450. 2478355. 2344726. 2287474.	YEAR 1975 1974 1973 1972 1971 1970 1969 1968 1967 1966 1965 1964 1963	34 BALANCES 1155645 1075836 983775 899395 830885 766915 720390 685380 656542 631095 616563 600180 579657	98. YEAR 5. 1956 5. 1954 6. 1953 9. 1952 9. 1951 9. 1949 9. 1948 9. 1947 8. 1946 9. 1944	BALANCES 441211. 415661. 395378. 366355. 345601. 329110. 310496. 296669. 253860. 148367. 105657. 92498.
L1. SIMUI YEAR 2013 2012 2011 2010 2009 2008 2007 2006 2005 2004 2003 2002 2001	5 35 LATED BALANCI BALANCES 9202013. 9137978. 8954841. 8845510. 8656329. 8586196. 8369402. 8239344. 7793986. 7413390. 7103192. 6842756. 6576302.	3 YRS. ES YEAR 1994 1993 1992 1991 1990 1989 1988 1987 1986 1985 1984 1983	0.6684E BALANCES 4610353. 4377848. 4035127. 3811434. 3629406. 3269599. 3003139. 2867585. 2655450. 2478355. 2344726. 2287474. 2157369.	YEAR 1975 1974 1973 1972 1971 1970 1969 1968 1967 1966 1965 1964 1963 1962	34 BALANCES 1155645 1075836 983775 899395 830885 766915 720390 685380 656542 631095 616563 600180	98. YEAR 5. 1956 5. 1954 6. 1953 6. 1952 9. 1950 9. 1949 9. 1948 9. 1947 8. 1946 9. 1944 1. 1943	BALANCES 441211. 415661. 395378. 366355. 345601. 329110. 310496. 296669. 253860. 148367. 105657. 92498. 84402.
L1. SIMUI YEAR 2013 2012 2011 2010 2009 2008 2007 2006 2005 2004 2003 2002 2001 2000	5 35 LATED BALANCES 9202013. 9137978. 8954841. 8845510. 8656329. 8586196. 8369402. 8239344. 7793986. 7413390. 7103192. 6842756. 6576302. 6409660.	3 YRS. ES YEAR 1994 1993 1992 1991 1990 1989 1988 1987 1986 1985 1984 1983 1982	0.6684E BALANCES 4610353. 4377848. 4035127. 3811434. 3629406. 3269599. 3003139. 2867585. 2655450. 2478355. 2344726. 2287474. 2157369. 2106293.	YEAR 1975 1974 1973 1972 1971 1970 1969 1968 1967 1966 1965 1964 1963 1962 1961	34 BALANCES 1155645 1075836 983775 899395 830885 766915 720390 685380 656542 631095 616563 600180 579657	98. YEAR 5. 1956 5. 1954 6. 1953 9. 1952 9. 1950 9. 1949 9. 1948 9. 1947 8. 1946 9. 1945 7. 1943 2. 1942	BALANCES 441211. 415661. 395378. 366355. 345601. 329110. 310496. 296669. 253860. 148367. 105657. 92498. 84402. 82665.
L1. SIMUI YEAR 2013 2012 2011 2010 2009 2008 2007 2006 2005 2004 2003 2002 2001 2000 1999	5 35 LATED BALANCES 9202013. 9137978. 8954841. 8845510. 8656329. 8586196. 8369402. 8239344. 7793986. 7413390. 7103192. 6842756. 6576302. 6409660. 6153015.	3 YRS. ES YEAR 1994 1993 1992 1991 1990 1989 1988 1987 1986 1985 1984 1983 1982 1981	0.6684E BALANCES 4610353. 4377848. 4035127. 3811434. 3629406. 3269599. 3003139. 2867585. 2655450. 2478355. 2344726. 2287474. 2157369. 2106293. 1985859.	YEAR 1975 1974 1973 1972 1971 1970 1969 1968 1967 1966 1965 1964 1963 1962 1961 1960	34 BALANCES 1155645 1075836 983775 899395 830885 766915 720390 685380 656542 631095 616563 600180 579657 562711	98. YEAR 5. 1956 5. 1954 6. 1952 9. 1951 9. 1950 9. 1948 9. 1947 8. 1946 9. 1945 7. 1944 1. 1943	BALANCES 441211. 415661. 395378. 366355. 345601. 329110. 310496. 296669. 253860. 148367. 105657. 92498. 84402. 82665. 68520.
L1. SIMUI YEAR 2013 2012 2011 2010 2009 2008 2007 2006 2005 2004 2003 2002 2001 2000 1999 1998	5 35 LATED BALANCES 9202013. 9137978. 8954841. 8845510. 8656329. 8586196. 8369402. 8239344. 7793986. 7413390. 7103192. 6842756. 6576302. 6409660. 6153015. 5785858.	3 YRS. ES YEAR 1994 1993 1992 1991 1990 1989 1988 1987 1986 1985 1984 1983 1982 1981 1980	0.6684E BALANCES 4610353. 4377848. 4035127. 3811434. 3629406. 3269599. 3003139. 2867585. 2655450. 2478355. 2344726. 2287474. 2157369. 2106293. 1985859. 1911964.	YEAR 1975 1974 1973 1972 1971 1970 1969 1968 1967 1966 1965 1964 1963 1962 1961 1960 1959	34 BALANCES 1155645 1075836 983775 899395 830885 766915 720390 685380 656542 631095 616563 600180 579657 562711 550612	98. YEAR 5. 1956 5. 1954 5. 1953 6. 1952 6. 1950 7. 1948 7. 1946 7. 1944 7. 1943 7. 1944 7. 1943 7. 1944 7. 1944 7. 1944 7. 1944 7. 1944 7. 1944 7. 1944	BALANCES 441211. 415661. 395378. 366355. 345601. 329110. 310496. 296669. 253860. 148367. 105657. 92498. 84402. 82665. 68520. 67730.

DISP	MEA	N	SSD		IV	REI	
L2.5	32	.2 YRS.	0.7685E	+12	36	99.	87
SIMULA	TED BALANC	ES					
YEAR	BALANCES	YEAR	BALANCES	YEAR	BALANCES	YEAR	BALANCES
2013	9159801.	1994	4632357.	1975	115842	1. 1956	5′ 449621.
2012	9107304.	1993	4397114.	1974	108095	3. 1955	422946.
2011	8933871.	1992	4051366.	1973	99117	1. 1954	401598.
2010	8832644.	1991	3824483.	1972	90893	6. 1953	371587.
2009	8650229.	1990	3639178.	1971	84236	2. 1952	349930.
2008	8585762.	1989	3276192.	1970	78005	0. 1951	332624.
2007	8373807.	1988	3006788.	1969	73486	1. 1950	313289.
2006	8247987.	1987	2868546.	1968	70084	6. 1949	298838.
2005	7806481.	1986	2654078.	1967	67265	6. 1948	255510.
2004	7429477.	1985	2475093.	1966	64752	7. 1947	149624.
2003	7122532.	1984	2340039.	1965	63299	8. 1946	106625.
2002	6864921.	1983	2281814.	1964	61634	7. 1945	
2001	6600775.	1982	2151222.	1963	59531	8. 1944	84938.
2000	6435811.	1981	2100148.	1962	57766	4. 1943	83036.
1999	6180150.	1980	1980198.	1961	56468	6. 1942	68760.
1998	5813310.	1979	1907246.	1960	55762		
1997	5545541.	1978	1754321.	1959	52913	2. 1940	
1996	5195520.	1977	1632750.	1958	49279	2. 0	
1995	4869059.	1976	1287538.	1957	46405		
					•		
DISP	MEA	N	SSD		IV	REI	
DISP R1.5		N .6 YRS.	SSD 0.5428E	÷12	IV 30	REI 100.	00
R1.5		.6 YRS.		÷12			00
R1.5	34	.6 YRS.	0.5428E	+12 YEAR			00 BALANCES
R1.5 SIMULA	34 ATED BALANC BALANCES 9246152.	.6 YRS. ES YEAR 1994	0.5428E	YEAR 1975	30 BALANCES 116607	100. YEAR 4. 1956	BALANCES 432602.
R1.5 SIMULA YEAR 2013 2012	34 ATED BALANC BALANCES	.6 YRS. ES YEAR	0.5428E	YEAR	30 BALANCES 116607 108568	100. YEAR 4. 1956 3. 1955	BALANCES 432602.
R1.5 SIMULA YEAR 2013	34 ATED BALANC BALANCES 9246152.	.6 YRS. ES YEAR 1994	0.5428E BALANCES 4577243.	YEAR 1975	30 BALANCES 116607	100. YEAR 4. 1956 3. 1955	BALANCES 432602. 407443.
R1.5 SIMULA YEAR 2013 2012	34 ATED BALANC BALANCES 9246152. 9170882.	.6 YRS. ES YEAR 1994 1993	0.5428E BALANCES 4577243. 4346575.	YEAR 1975 1974	30 BALANCES 116607 108568	100. YEAR 4. 1956 3. 1955 9. 1954	BALANCES 432602. 407443. 387683.
R1.5 SIMULA YEAR 2013 2012 2011	34 ATED BALANC BALANCES 9246152. 9170882. 8977330.	.6 YRS. ES YEAR 1994 1993 1992	0.5428E BALANCES 4577243. 4346575. 4006003.	YEAR 1975 1974 1973	30 BALANCES 116607 108568 99270	100. YEAR 4. 1956 3. 1955 9. 1954 5. 1953	BALANCES 432602. 407443. 387683. 359289.
R1.5 SIMULA YEAR 2013 2012 2011 2010	34 ATED BALANC BALANCES 9246152. 9170882. 8977330. 8858457.	.6 YRS. ES YEAR 1994 1993 1992	0.5428E BALANCES 4577243. 4346575. 4006003. 3784692.	YEAR 1975 1974 1973 1972	30 BALANCES 116607 108568 99270 90708	100. YEAR 4. 1956 3. 1955 9. 1954 5. 1953	BALANCES 432602. 407443. 387683. 359289. 339247.
R1.5 SIMULA YEAR 2013 2012 2011 2010 2009	34 ATED BALANCES BALANCES 9246152. 9170882. 8977330. 8858457. 8660718.	.6 YRS. ES YEAR 1994 1993 1992 1991	0.5428E BALANCES 4577243. 4346575. 4006003. 3784692. 3605503.	YEAR 1975 1974 1973 1972 1971	30 BALANCES 116607 108568 99270 90708 83707	100. YEAR 4. 1956 3. 1955 9. 1954 5. 1953 4. 1952 2. 1951	BALANCES 432602. 407443. 387683. 359289. 339247. 323551.
R1.5 SIMULA YEAR 2013 2012 2011 2010 2009 2008	34 ATED BALANCES 9246152. 9170882. 8977330. 8858457. 8660718. 8583192.	.6 YRS. ES YEAR 1994 1993 1992 1991 1990	0.5428E BALANCES 4577243. 4346575. 4006003. 3784692. 3605503. 3248554.	YEAR 1975 1974 1973 1972 1971 1970	30 BALANCES 116607 108568 99270 90708 83707 77140	YEAR 4. 1956 3. 1954 5. 1953 4. 1952 2. 1951 8. 1950	BALANCES 432602. 407443. 387683. 359289. 339247. 323551.
R1.5 SIMULA YEAR 2013 2012 2011 2010 2009 2008 2007	34 ATED BALANCES 9246152. 9170882. 8977330. 8858457. 8660718. 8583192. 8360200.	.6 YRS. ES YEAR 1994 1993 1992 1991 1990 1989 1988	0.5428E BALANCES 4577243. 4346575. 4006003. 3784692. 3605503. 3248554. 2984656.	YEAR 1975 1974 1973 1972 1971 1970	30 BALANCES 116607 108568 99270 90708 83707 77140 72304	YEAR 4. 1956 3. 1954 5. 1953 4. 1952 2. 1951 8. 1950 4. 1949	BALANCES 432602. 407443. 387683. 359289. 339247. 323551. 305795.
R1.5 SIMULA YEAR 2013 2012 2011 2010 2009 2008 2007 2006	34 ATED BALANCES 9246152. 9170882. 8977330. 8858457. 8660718. 8583192. 8360200. 8225067.	.6 YRS. ES YEAR 1994 1993 1992 1991 1990 1989 1988 1987	0.5428E BALANCES 4577243. 4346575. 4006003. 3784692. 3605503. 3248554. 2984656. 2851726.	YEAR 1975 1974 1973 1972 1971 1970 1969 1968	30 BALANCES 116607 108568 99270 90708 83707 77140 72304 68618	YEAR 4. 1956 3. 1954 5. 1953 4. 1952 2. 1951 8. 1950 4. 1948	BALANCES 432602. 407443. 387683. 359289. 339247. 323551. 305795. 292870.
R1.5 SIMULA YEAR 2013 2012 2011 2010 2009 2008 2007 2006 2005	34 ATED BALANCES 9246152. 9170882. 8977330. 8858457. 8660718. 8583192. 8360200. 8225067. 7775268.	.6 YRS. ES YEAR 1994 1993 1992 1991 1990 1989 1988 1987 1986	0.5428E BALANCES 4577243. 4346575. 4006003. 3784692. 3605503. 3248554. 2984656. 2851726. 2642291.	YEAR 1975 1974 1973 1972 1971 1970 1969 1968	30 BALANCES 116607 108568 99270 90708 83707 77140 72304 68618 65553	YEAR 4. 1956 3. 1954 5. 1953 4. 1952 2. 1951 8. 1950 4. 1948 7. 1948	BALANCES 432602. 407443. 387683. 359289. 339247. 323551. 305795. 292870. 250929.
R1.5 SIMULA YEAR 2013 2012 2011 2010 2009 2008 2007 2006 2005 2004	34 ATED BALANCES 9246152. 9170882. 8977330. 8858457. 8660718. 8583192. 8360200. 8225067. 7775268. 7390337.	.6 YRS. ES YEAR 1994 1993 1992 1991 1990 1989 1988 1987 1986 1985	0.5428E BALANCES 4577243. 4346575. 4006003. 3784692. 3605503. 3248554. 2984656. 2851726. 2642291. 2467792.	YEAR 1975 1974 1973 1972 1971 1970 1969 1968 1967	30 BALANCES 116607 108568 99270 90708 83707 77140 72304 68618 65553 62838	YEAR 4. 1956 3. 1954 5. 1953 4. 1952 2. 1951 8. 1950 4. 1948 7. 1948 8. 1946	BALANCES 432602. 407443. 387683. 359289. 339247. 323551. 305795. 292870. 250929. 446056. 103703. 90828.
R1.5 SIMULA YEAR 2013 2012 2011 2010 2009 2008 2007 2006 2005 2004 2003	34 ATED BALANCES 9246152. 9170882. 8977330. 8858457. 8660718. 8583192. 8360200. 8225067. 7775268. 7390337. 7076194.	.6 YRS. ES YEAR 1994 1993 1992 1991 1990 1989 1988 1987 1986 1985 1984 1983	0.5428E BALANCES 4577243. 4346575. 4006003. 3784692. 3605503. 3248554. 2984656. 2851726. 2642291. 2467792. 2336741.	YEAR 1975 1974 1973 1972 1971 1970 1969 1968 1967 1966 1964 1963	30 BALANCES 116607 108568 99270 90708 83707 77140 72304 68618 65553 62838 61230	YEAR 4. 1956 3. 1954 5. 1953 4. 1952 2. 1951 8. 1950 4. 1948 7. 1948 7. 1946 3. 1945	BALANCES 432602. 407443. 387683. 359289. 339247. 323551. 305795. 292870. 250929. 146056. 103703. 90828.
R1.5 SIMULA YEAR 2013 2012 2011 2010 2009 2008 2007 2006 2005 2004 2003 2002	34 ATED BALANCES 9246152. 9170882. 8977330. 8858457. 8660718. 8583192. 8360200. 8225067. 7775268. 7390337. 7076194. 6812460.	.6 YRS. ES YEAR 1994 1993 1992 1991 1990 1989 1988 1987 1986 1985 1984 1983	0.5428E BALANCES 4577243. 4346575. 4006003. 3784692. 3605503. 3248554. 2984656. 2851726. 2642291. 2467792. 2336741. 2282217.	YEAR 1975 1974 1973 1972 1971 1970 1969 1968 1967 1966 1965	30 BALANCES 116607 108568 99270 90708 83707 77140 72304 68618 65553 62838 61230 59459	YEAR 4. 1956 3. 1954 5. 1953 4. 1952 2. 1951 8. 1950 4. 1948 7. 1948 7. 1946 3. 1945 2. 1944	BALANCES 432602. 407443. 387683. 359289. 339247. 323551. 305795. 292870. 250929. 146056. 103703. 90828. 83010.
R1.5 SIMULA YEAR 2013 2012 2011 2010 2009 2008 2007 2006 2005 2004 2003 2002 2001	34 ATED BALANCES 9246152. 9170882. 8977330. 8858457. 8660718. 8583192. 8360200. 8225067. 7775268. 7390337. 7076194. 6812460. 6543435.	.6 YRS. ES YEAR 1994 1993 1992 1991 1990 1989 1988 1987 1986 1985 1984 1983	0.5428E BALANCES 4577243. 4346575. 4006003. 3784692. 3605503. 3248554. 2984656. 2851726. 2642291. 2467792. 2336741. 2282217. 2154917.	YEAR 1975 1974 1973 1972 1971 1970 1969 1968 1967 1966 1964 1963	30 BALANCES 116607 108568 99270 90708 83707 77140 72304 68618 65553 62838 61230 59459 57295	YEAR 4. 1956 3. 1956 5. 1953 4. 1952 2. 1951 8. 1950 4. 1948 7. 1948 7. 1946 3. 1945 2. 1944 2. 1943	BALANCES 432602. 407443. 387683. 359289. 339247. 323551. 305795. 292870. 250929. 46056. 103703. 90828. 83010. 81565.
R1.5 SIMULA YEAR 2013 2012 2011 2010 2009 2008 2007 2006 2005 2004 2003 2002 2001 2000	34 ATED BALANCES 9246152. 9170882. 8977330. 8858457. 8660718. 8583192. 8360200. 8225067. 7775268. 7390337. 7076194. 6812460. 6543435. 6375136.	.6 YRS. ES YEAR 1994 1993 1992 1991 1990 1989 1988 1987 1986 1985 1984 1983 1982 1981	0.5428E BALANCES 4577243. 4346575. 4006003. 3784692. 3605503. 3248554. 2984656. 2851726. 2642291. 2467792. 2336741. 2282217. 2154917. 2106654.	YEAR 1975 1974 1973 1972 1971 1970 1969 1968 1967 1966 1965 1964 1963	30 BALANCES 116607 108568 99270 90708 83707 77140 72304 68618 65553 62838 61230 59459 57295 55511	YEAR 4. 1956 3. 1954 5. 1953 4. 1952 2. 1951 8. 1950 4. 1948 7. 1948 7. 1946 3. 1945 2. 1944 2. 1943	BALANCES 432602. 407443. 387683. 359289. 339247. 323551. 305795. 292870. 250929. 46056. 103703. 90828. 83010. 81565.
R1.5 SIMULA YEAR 2013 2012 2011 2010 2009 2008 2007 2006 2005 2004 2003 2002 2001 2000 1999 1998 1997	34 ATED BALANCES 9246152. 9170882. 8977330. 8858457. 8660718. 8583192. 8360200. 8225067. 7775268. 7390337. 7076194. 6812460. 6543435. 6375136. 6117730.	.6 YRS. ES YEAR 1994 1993 1992 1991 1990 1989 1988 1987 1986 1985 1984 1983 1982 1981	0.5428E BALANCES 4577243. 4346575. 4006003. 3784692. 3605503. 3248554. 2984656. 2851726. 2642291. 2467792. 2336741. 2282217. 2154917. 2106654. 1988982.	YEAR 1975 1974 1973 1972 1971 1970 1969 1968 1967 1966 1965 1964 1963	30 BALANCES 116607 108568 99270 90708 83707 77140 72304 68618 65553 62838 61230 59459 57295 55511 54236	YEAR 4. 1956 3. 1954 5. 1953 4. 1952 2. 1951 8. 1950 4. 1942 7. 1948 7. 1946 3. 1945 2. 1943 2. 1943	BALANCES 432602. 407443. 387683. 359289. 339247. 323551. 305795. 292870. 250929. 146056. 103703. 90828. 83010. 81565. 67704. 67187.
R1.5 SIMULA YEAR 2013 2012 2011 2010 2009 2008 2007 2006 2005 2004 2003 2002 2001 2000 1999 1998	34 ATED BALANCES 9246152. 9170882. 8977330. 8858457. 8660718. 8583192. 8360200. 8225067. 7775268. 7390337. 7076194. 6812460. 6543435. 6375136. 6117730. 5750256.	.6 YRS. ES YEAR 1994 1993 1992 1991 1990 1989 1988 1987 1986 1985 1984 1983 1982 1981 1980 1979	0.5428E BALANCES 4577243. 4346575. 4006003. 3784692. 3605503. 3248554. 2984656. 2851726. 2642291. 2467792. 2336741. 2282217. 2154917. 2106654. 1988982. 1917674.	YEAR 1975 1974 1973 1972 1971 1970 1968 1967 1966 1965 1964 1963 1961 1960	30 BALANCES 116607 108568 99270 90708 83707 77140 72304 68618 65553 62838 61230 59459 57295 55511 54236 53592	YEAR 4. 1956 3. 1956 3. 1954 5. 1953 4. 1952 2. 1951 8. 1956 7. 1948 7. 1948 3. 1945 2. 1943 2. 1944 4. 1940 5.	BALANCES 432602. 407443. 387683. 3359289. 339247. 323551. 305795. 292870. 250929. 146056. 103703. 90828. 83010. 81565. 67704. 67187.

DI	SP	MEAN	1	SSD		IV	REI	ý
R	2.5	31.	2 YRS.	0.6285E	E+12	33	100.	00
SIM	ULATED BA	LANCI	ES					
YEAR	BALANC	ES	YEAR	BALANCES	YEAR	BALANCES	YEAR	BALANCES
2013		1998.		4581774.	. 1975	117017	70. 1956	443669.
2012		143.	1993	4347021.	1974	109214	12. 1955	417415.
2011		056.	1992	4002770.		100134	16. 1954	396558.
2010		614.	1991	3778305.		91772		
2009		123.	1990	3596343.		84949		
2008		449.	1989	3237334.		78537		
2007		849.	1988	2972300.		73830		
2006		689.	1987	2838832.		70243		
2005		832.	1986	2629394.		67250		
2004		286.	1985	2455495.		64578		
2003		852.	-	2325496.		62985	-	
2002		106.	1983	2272235.		61204		
2001		455.	1982	2146360.		59008		
2000		960.	1981	2099625.		57174		
1999		999.	1980	1983521.		55831		
1998		174.	1979	1913810.		55103	-	
1997		989.	1978	1763426.		52252		60125.
1996		341.		1643635.		48629	_	0.
1995	4819	139.	1976	1299286.	1957	45777	'0. 0	0.
S0		YRS.		5947E+12	32	31	100.00	
so.	5 34.5	YRS.	. 0.0	5420E+12	33	30	100.00	1
LO	44.3	YRS.	0.4	1679E+12	28	35	84.63	.
LO.		YRS.		5296E+12	30	33	91.03	
•		22.0					21.00	
R1	37.0	YRS.	0.5	5100E+12	29	34	100.00	1
R1.	5 34.6	YRŞ.	0.5	5428E+12	. 30	· 33	100.00)
					-			

Shelby Energy Cooperative August 2, 2014

CARRIERS

030 Shelby Energy Cooperative

ACCOUNT

368 Line Transformers

- ACCOUNT CONTROL INFORMATION

EARLIEST ADDITION = 1939 LATEST ADDITION = 2013

EARLIEST BALANCE = 1940

= 2013LATEST BALANCE

EARLIEST RETIREMENT = 1940

LATEST RETIREMENT = 2013

INPUT = ADD & RET

SIMULATED PLANT RECORD ANALYSIS SIMULATED BALANCE METHOD

Shelby Energy Cooperative

August 2, 2014

CARRIERS

030 Shelby Energy Cooperative

ACCOUNT

368 Line Transformers

ANALYSIS	BAND =	1940	THRU	2013

INCREMENT = 1

CURVE	IV	CI	REI
so - 36.3	32	31	100.00
S0.5 - 34.5	33	30	100.00
S1 - 32.8	34	29	100.00
S1.5 - 31.8	35	28	100.00
s2 - 30.9	36	27	100.00
S2.5 - 30.1	36	27	100.00
s3 - 29.5	37	27	100.00
S4 - 28.8	40	25	100.00
S5 - 28.3	41	24	100.00
s6 - 28.2	43	23	100.00
SQ - 30.4	65	15	100.00
LO - 44.3	28	35	84.63
L0.5 - 40.3	30	33	91.03
L1 - 37.5	32	31	95.60
L1.5 - 35.3	34	29	98.08
L2 - 33.5	35	28	99.48
L2.5 - 32.2	36	27	99.87
L3 - 30.9	37	27	100.00
L4 - 29.5	38	26	100.00
L5 - 28.8	40	25 /	100.00
R1 - 37.0	29	34	100.00
R1.5 - 34.6	30	33	100.00
R2 - 32.8	31	. 32	100.00
R2.5 - 31.2	33	30	100.00
R3 - 30.2	35	28	100.00
R4 - 29.2	39	25	100.00
R5 - 28.4	41	24	100.00
01 - 45.1	25	40	82.62
02 - 50.3	25 25	40	78.49
03 - 69.7	24	41	66.63
04 - 92.3	24	41	62.16
04 - 32.3	44	47	02.10

```
August 2, 2014
 XXù
                                                (X) CURVE OVERLAP
95! XXXù
                                                (ù) SO 36.3
90!
                                                      44.3
     XXù
                                                (+) L0
85!
      XX*
                                                (*) R1
                                                      37.0
80!
        XX*
         +X*
75!
70!
          XX*
65!
            XX
60!
             ùXX
              ùùX
55!
50!
               ùX+
45!
                ù*++
40!
                 uX ++
35!
                   X* +++
30!
                   ù*
25!
                    ùΧ
20!
15!
10!
                          XXù
00+ 10+ 20+ 30+ 40+ 50+ 60+ 70+ 80+ 90+ 100+ 110+ 120+ 130+ 140+ 150+
```

Shelby Energy Cooperative

August 2, 2014

030 Shelby Energy Cooperative
369 Services CARRIERS -

ACCOUNT

- ACCOUNT CONTROL INFORMATION -

EARLIEST ADDITION = 1939 LATEST ADDITION = 2013

EARLIEST BALANCE = 1941 LATEST BALANCE = 2013

EARLIEST RETIREMENT = 1941 LATEST RETIREMENT = 2013 INPUT = ADD & RET

Shelby Energy Cooperative August 2, 2014

030 Shelby Energy Cooperative 369 Services CARRIERS -

ACCOUNT

ANALYS	SIS BAND =	1941 т.	HRU 2013		INCREMENT	r = 1	
DISP	MEA	N	SSD		IV	REI	
50		.4 YRS.	0.2807E	:+12	28	99.53	
	ATED BALANCI					32.00	
YEAR	BALANCES	YEAR	BALANCES	YEAR	BALANCES YE	CAR BAI	ANCES
2013	10454530.		2695427.		302565.	1956	89881.
2012	10258079.		2349246.		278160.	1955	81862.
2011	10038052.	1992	2067570.		255611.	1954	77156.
2010	9678468.	1991	1832547		224209.	1953	70882.
2009	9392688.	1990	1617246.		196514.	1952	64895.
2008	8987563.	1989	1404629.		179659.	1951	60393.
2007	8654765.	1988	1209026.		167939.	1950	56508.
2006	8271887.	1987	1067509.		160101.	1949	51791.
2005	7877572.	1986	980435.		149930.	1948	39398.
2004	7364353.	1985	914703.		142876.	1947	26004.
2003	6833305.	1984	845415.		137283.	1946	25567.
2002	6365426.	1983	777000.		131915.	1945	22326.
2001	5935308.	1982	709945.		128006.	1944	21915.
2001	5540566.	1981	636427.		121993.	1943	21295.
1999	5067367.	1980	565226.		116896.	1943	17150.
1998	4589764.	1979	502684.		114176.	1942	16861.
1997	4211793.	1978	446840.		107036.	1941	0.
1996	3676143.		392133.		101821.	0 .	0.
1995	3230826.	1976	336095.		95945.	0	0.
1000	3230020.	1970	550055.	1337	93943.	U	0.
DISP	MEA	V	SSD		IV	REI	
S1		.8 YRS.	0.3321E	±12	30	100.00	
	ATED BALANCI				,		
YEAR	BALANCES	YEAR	BALANCES	YEAR	BALANCES YE	AR BAI	ANCES
2013	10420570.	1994	2693175.		299021.	1956	91239.
2012	10244041.	1993	2345732.		275158.	1955	83124.
2011	10039908.	1992	2063106.		253155.	1954	78310.
2010	9692613.	1991	1827393.		222308.	1953	71921.
20.09	9415819.	1990	1611640.		195158.	1952	65815.
2008	9016771.	1989	1398787.		178818.	1951	61194.
2007	8687467.	1988	1203102.		167571.	1950	57193.
2006	8305903.	1987	1061558.		160155.	1949	52373.
2005	7911162.	1986	974440.		150354.	1948	39895.
2004	7396227.	1985	908639.		143618.	1947	26431.
2003	6862464.	1984	839290.		138286.	1946	25925.
2002				-	133125.	1945	22615.
2001	0391067	1983	TTUBBZ.				
	6391067. 5956843.	1983 1982	770852. 703840.				
2000	5956843.	1982	703840.	1963	129370.	1944	22136.
2000 1999	5956843. 5557689.	1982 1981	703840. 630452.	1963 1962	129370. 123465.	1944 1943	22136. 21452.
1999	5956843. 5557689. 5080110.	1982 1981 1980	703840. 630452. 559474.	1963 1962 1961	129370. 123465. 118430.	1944 1943 1942	22136. 21452. 17251.
1999 1998	5956843. 5557689. 5080110. 4598381.	1982 1981 1980 1979	703840. 630452. 559474. 497241.	1963 1962 1961 1960	129370. 123465. 118430. 115731.	1944 1943 1942 1941 .	22136. 21452. 17251. 16915.
1999 1998 1997	5956843. 5557689. 5080110. 4598381. 4216691.	1982 1981 1980 1979 1978	703840. 630452. 559474. 497241. 441785.	1963 1962 1961 1960 1959	129370. 123465. 118430. 115731. 108580.	1944 1943 1942 1941	22136. 21452. 17251. 16915.
1999 1998	5956843. 5557689. 5080110. 4598381.	1982 1981 1980 1979	703840. 630452. 559474. 497241.	1963 1962 1961 1960 1959 1958	129370. 123465. 118430. 115731.	1944 1943 1942 1941 .	22136. 21452. 17251. 16915.

DISP	MEA	Ŋ	SSD		IV	REI	
S2	28	.2 YRS.	0.36951	C+12	32	100.	00
SIMUL	ATED BALANCE	ES					
YEAR	BALANCES	YEAR	BALANCES	YEAR	BALANCES	YEAR	BALANCES
2013	10377015.	1994	2688853	. 1975	293533	. 1956	92323.
2012	10219260.	1993	2340601	. 1974	270492		84110.
2011	10029665.	1992	2057227	. 1973	249301	1954	79191.
2010	9693163.	1991	1820811	. 1972	219235	. 1953	72696.
2009	9423898.	1990	1604394	1971	192821	. 1952	66484.
2008	9029632.	1989	1390911	1970	177156	5. 1951	61763.
2007	8702857.	1988	1194634	. 1969	166517		
2006	8322054.	1987	1052554	. 1968	159637	7. 1949	52765.
2005	7926742.	1986	964987	. 1967	. 150298	3. 1948	40209.
2004	7410280.	1985	898860.	. 1966	143948	3. 1947	26674.
2003	6874366.	1984	829333	. 1965	138930). 1946	26103.
2002	6400484.	1983	760879.	1964	134013	3. 1945	22738.
2001	5963704.	1982	694016	. 1963	130440	1944	22214.
2000	5562115.	1981	620934	. 1962	124657	7. Ì943	21496.
1999	5082357.	1980	550404	. 1961	119693	3. 1942	17272.
1998	4598763.	1979	488739.	. 1960	117020). 1941	16923.
1997	4215538.	1978	433950	. 1959	109857	. 0	0.
1996	3675579.	1977	380443.	. 1958	104560). 0	0.
1995	3226852.	1976	325708	. 1957	98553	3. 0	0.
DISP	MEA	N	SSD		IV	REI	
DISP S3		N .5 YRS.	SSD 0.3799E	E+12	IV 32	REI 100.	00
S 3		.5 YRS.		G+12			00
S3 SIMUL YEAR	26	.5 YRS. ES YEAR		YEAR		100. YEAR	BALANCES
S3 SIMUL YEAR 2013	26 ATED BALANCI BALANCES 10400041.	.5 YRS. ES YEAR 1994	0.3799E BALANCES 2693536	YEAR 1975	32 BALANCES 289706	100. YEAR 5. 1956	BALANCES 93252.
S3 SIMULE YEAR 2013 2012	26 ATED BALANCI BALANCES 10400041. 10248811.	.5 YRS. ES YEAR 1994 1993	0.3799E BALANCES 2693536. 2344150.	YEAR 1975	32 BALANCES 289706 267321	100. YEAR 5. 1956	BALANCES 93252.
S3 SIMULE YEAR 2013 2012 2011	26 ATED BALANCI BALANCES 10400041. 10248811. 10062352.	.5 YRS. ES YEAR 1994 1993 1992	0.3799F BALANCES 2693536. 2344150. 2059503.	YEAR 1975 1974	32 BALANCES 289706	100. YEAR 5. 1956 1954	BALANCES 93252. 84922. 79883.
S3 SIMULX YEAR 2013 2012 2011 2010	26 ATED BALANCI BALANCES 10400041. 10248811. 10062352. 9726322.	.5 YRS. ES YEAR 1994 1993 1992 1991	0.3799E BALANCES 2693536. 2344150. 2059503. 1821726.	YEAR 1975 1974 1973	32 BALANCES 289706 267321 246774 217327	YEAR 5. 1956 6. 1954 7. 1953	BALANCES 93252. 84922. 79883. 73270.
S3 SIMULA YEAR 2013 2012 2011 2010 2009	26 ATED BALANCI BALANCES 10400041. 10248811. 10062352. 9726322. 9455601.	.5 YRS. ES YEAR 1994 1993 1992 1991	0.3799E BALANCES 2693536. 2344150. 2059503. 1821726. 1603918.	YEAR 1975 1974 1973 1972	32 BALANCES 289706 267321 246774 217327 191490	YEAR 5. 1956 6. 1954 7. 1953 9. 1952	BALANCES 93252. 84922. 79883. 73270. 66947.
S3 SIMUL YEAR 2013 2012 2011 2010 2009 2008	26 ATED BALANCI BALANCES 10400041. 10248811. 10062352. 9726322. 9455601. 9058606.	.5 YRS. ES YEAR 1994 1993 1992 1991 1990	0.3799E BALANCES 2693536. 2344150. 2059503. 1821726. 1603918. 1389080.	YEAR 1975 1974 1973 1972 1971	32 BALANCES 289706 267321 246774 217327 191490 176354	100. YEAR 5. 1956 6. 1955 9. 1954 7. 1953 9. 1952 9. 1951	BALANCES 93252. 84922. 79883. 73270. 66947. 62124.
S3 SIMULE YEAR 2013 2012 2011 2010 2009 2008 2007	26 ATED BALANCI BALANCES 10400041. 10248811. 10062352. 9726322. 9455601. 9058606. 8728423.	.5 YRS. ES YEAR 1994 1993 1992 1991 1990 1989 1988	0.3799E BALANCES 2693536. 2344150. 2059503. 1821726. 1603918. 1389080. 1191539.	YEAR 1975 1974 1973 1972 1971 1970	32 BALANCES 289706 267321 246774 217327 191490 176354 166186	YEAR 5. 1956 6. 1954 7. 1953 7. 1952 7. 1951 7. 1951	BALANCES 93252. 84922. 79883. 73270. 66947. 62124. 57940.
S3 SIMUL YEAR 2013 2012 2011 2010 2009 2008 2007 2006	26 ATED BALANCES 10400041. 10248811. 10062352. 9726322. 9455601. 9058606. 8728423. 8344015.	.5 YRS. ES YEAR 1994 1993 1992 1991 1990 1989 1988 1987	0.3799E BALANCES 2693536. 2344150. 2059503. 1821726. 1603918. 1389080. 1191539. 1048342.	YEAR 1975 1974 1973 1972 1971 1970 1969	32 BALANCES 289706 267321 246774 217327 191490 176354 166186 159718	YEAR 5. 1956 6. 1954 7. 1953 7. 1952 7. 1951 7. 1950 7. 1950 7. 1949	BALANCES 93252. 84922. 79883. 73270. 66947. 62124. 57940. 52958.
S3 SIMULE YEAR 2013 2012 2011 2010 2009 2008 2007 2006 2005	26 ATED BALANCI BALANCES 10400041. 10248811. 10062352. 9726322. 9455601. 9058606. 8728423. 8344015. 7945266.	.5 YRS. ES YEAR 1994 1993 1992 1991 1990 1989 1988 1987 1986	0.3799E BALANCES 2693536. 2344150. 2059503. 1821726. 1603918. 1389080. 1191539. 1048342. 959840.	YEAR 1975 1974 1973 1972 1971 1970 1969 1968 1967	32 BALANCES 289706 267321 246774 217327 191490 176354 166186 159718	YEAR 5. 1956 6. 1954 7. 1953 7. 1952 7. 1951 7. 1950 7. 1949	BALANCES 93252. 84922. 79883. 73270. 66947. 62124. 57940. 52958. 40340.
S3 SIMULE YEAR 2013 2012 2011 2010 2009 2008 2007 2006 2005 2004	26 ATED BALANCES 10400041. 10248811. 10062352. 9726322. 9455601. 9058606. 8728423. 8344015. 7945266. 7425785.	.5 YRS. ES YEAR 1994 1993 1992 1991 1990 1989 1988 1987 1986 1985	0.3799E BALANCES 2693536. 2344150. 2059503. 1821726. 1603918. 1389080. 1191539. 1048342. 959840. 892982.	YEAR 1975 1974 1973 1972 1971 1970 1969 1968 1967	32 BALANCES 289706 267321 246774 217327 191490 176354 166186 159718 150727	YEAR 5. 1956 6. 1954 7. 1953 7. 1952 7. 1951 7. 1950 7. 1949 7. 1948 7. 1947	BALANCES 93252. 84922. 79883. 73270. 66947. 62124. 57940. 52958. 40340. 26757.
S3 SIMUL YEAR 2013 2012 2011 2010 2009 2008 2007 2006 2005 2004 2003	26 ATED BALANCES 10400041. 10248811. 10062352. 9726322. 9455601. 9058606. 8728423. 8344015. 7945266. 7425785. 6887401.	.5 YRS. ES YEAR 1994 1993 1992 1991 1990 1989 1988 1987 1986 1985 1984	0.3799E BALANCES 2693536. 2344150. 2059503. 1821726. 1603918. 1389080. 1191539. 1048342. 959840. 892982. 822937.	YEAR 1975 1974 1973 1972 1971 1970 1969 1968 1967 1966	32 BALANCES 289706 267321 246774 217327 191490 176354 166186 159718 150727 144664 139870	YEAR 5. 1956 6. 1954 7. 1953 7. 1952 7. 1950 7. 1949 7. 1946	BALANCES 93252. 84922. 79883. 73270. 66947. 62124. 57940. 52958. 40340. 26757. 26152.
S3 SIMULE YEAR 2013 2012 2011 2010 2009 2008 2007 2006 2005 2004 2003 2002	26 ATED BALANCES 10400041. 10248811. 10062352. 9726322. 9455601. 9058606. 8728423. 8344015. 7945266. 7425785. 6887401. 6411630.	.5 YRS. ES YEAR 1994 1993 1992 1991 1990 1989 1988 1987 1986 1985 1984 1983	0.3799E BALANCES 2693536. 2344150. 2059503. 1821726. 1603918. 1389080. 1191539. 1048342. 959840. 892982. 822937. 754175.	YEAR 1975 1974 1973 1972 1971 1970 1969 1968 1967 1966 1965	32 BALANCES 289706 267321 246774 217327 191490 176354 166186 159718 150727 144664 139870	YEAR 5. 1956 6. 1954 7. 1953 7. 1952 7. 1950 7. 1949 7. 1946 7. 1946	93252. 84922. 79883. 73270. 66947. 62124. 57940. 52958. 40340. 26757. 26152.
S3 SIMULE YEAR 2013 2012 2011 2010 2009 2008 2007 2006 2005 2004 2003 2002 2001	26 ATED BALANCES 10400041. 10248811. 10062352. 9726322. 9455601. 9058606. 8728423. 8344015. 7945266. 7425785. 6887401. 6411630. 5973483.	.5 YRS. ES YEAR 1994 1993 1992 1991 1990 1989 1988 1987 1986 1985 1984 1983 1982	0.3799E BALANCES 2693536. 2344150. 2059503. 1821726. 1603918. 1389080. 1191539. 1048342. 959840. 892982. 822937. 754175. 687205.	YEAR 1975 1974 1973 1972 1971 1970 1969 1968 1967 1966 1965 1964	32 BALANCES 289706 267321 246774 217327 191490 176354 166186 159718 150727 144664 139870 135118	YEAR 1956 1954 1953 1952 1959 1959 1949 1948 1947 1946	93252. 84922. 79883. 73270. 66947. 62124. 57940. 52958. 40340. 26757. 26152. 22764.
S3 SIMULE YEAR 2013 2012 2011 2010 2009 2008 2007 2006 2005 2004 2003 2002 2001 2000	26 ATED BALANCES 10400041. 10248811. 10062352. 9726322. 9455601. 9058606. 8728423. 8344015. 7945266. 7425785. 6887401. 6411630. 5973483. 5570944.	.5 YRS. ES YEAR 1994 1993 1992 1991 1990 1989 1988 1987 1986 1985 1984 1983 1982 1981	0.3799E BALANCES 2693536. 2344150. 2059503. 1821726. 1603918. 1389080. 1191539. 1048342. 959840. 892982. 822937. 754175. 687205. 614199.	YEAR 1975 1974 1973 1972 1971 1970 1969 1968 1967 1966 1965 1964 1963	32 BALANCES 289706 267321 246774 217327 191490 176354 166186 159718 150727 144664 139870 135118 131655	YEAR 5. 1956 1. 1954 1. 1953 1. 1952 1. 1951 1. 1950 1. 1949 1. 1946 1. 1945 1. 1944 1. 1944	93252. 84922. 79883. 73270. 66947. 62124. 57940. 52958. 40340. 26757. 26152. 22764. 22227. 21501.
S3 SIMULE YEAR 2013 2012 2011 2010 2009 2008 2007 2006 2005 2004 2003 2002 2001 2000 1999	26 ATED BALANCES 10400041. 10248811. 10062352. 9726322. 9455601. 9058606. 8728423. 8344015. 7945266. 7425785. 6887401. 6411630. 5973483. 5570944. 5090511.	.5 YRS. ES YEAR 1994 1993 1992 1991 1990 1989 1988 1987 1986 1985 1984 1983 1982 1981 1980	0.3799E BALANCES 2693536. 2344150. 2059503. 1821726. 1603918. 1389080. 1191539. 1048342. 959840. 892982. 822937. 754175. 687205. 614199. 543905.	YEAR 1975 1974 1973 1972 1971 1970 1969 1968 1967 1966 1965 1964 1963 1962	32 BALANCES 289706 267321 246774 217327 191490 176354 166186 159718 150727 144664 139870 135118 131655 125932	YEAR 5. 1956 1. 1954 1. 1953 1. 1952 1. 1951 1. 1950 1. 1949 1. 1946 1. 1945 1. 1945 1. 1943 1. 1943	93252. 84922. 79883. 73270. 66947. 62124. 57940. 52958. 40340. 26757. 26152. 22764. 22227. 21501.
S3 SIMULE YEAR 2013 2012 2011 2010 2009 2008 2007 2006 2005 2004 2003 2002 2001 2000 1999 1998	26 ATED BALANCES 10400041. 10248811. 10062352. 9726322. 9455601. 9058606. 8728423. 8344015. 7945266. 7425785. 6887401. 6411630. 5973483. 5570944. 5090511. 4606373.	.5 YRS. ES YEAR 1994 1993 1992 1991 1990 1989 1988 1987 1986 1985 1984 1983 1982 1981 1980 1979	0.37998 BALANCES 2693536. 2344150. 2059503. 1821726. 1603918. 1389080. 1191539. 1048342. 959840. 892982. 822937. 754175. 687205. 614199. 543905. 482611.	YEAR 1975 1974 1973 1972 1971 1970 1969 1968 1967 1966 1965 1964 1963 1962 1961	32 BALANCES 289706 267321 246774 217327 191490 176354 166186 159718 150727 144664 139870 135118 131655 125932 120985	YEAR 5. 1956 1. 1954 1. 1953 1. 1952 1. 1951 1. 1950 1. 1949 1. 1946 1. 1945 1. 1944 1. 1943 1. 1944	93252. 84922. 79883. 73270. 66947. 62124. 57940. 52958. 40340. 26757. 26152. 22764. 22227. 21501. 17274. 16923.
S3 SIMULE YEAR 2013 2012 2011 2010 2009 2008 2007 2006 2005 2004 2003 2002 2001 2000 1999 1998 1997	26 ATED BALANCES 10400041. 10248811. 10062352. 9726322. 9455601. 9058606. 8728423. 8344015. 7945266. 7425785. 6887401. 6411630. 5973483. 5570944. 5090511. 4606373. 4222607.	.5 YRS. ES YEAR 1994 1993 1992 1991 1990 1989 1988 1987 1986 1985 1984 1983 1982 1981 1980 1979	0.37998 BALANCES 2693536. 2344150. 2059503. 1821726. 1603918. 1389080. 1191539. 1048342. 959840. 892982. 822937. 754175. 687205. 614199. 543905. 482611. 428300.	YEAR 1975 1974 1973 1972 1971 1970 1969 1968 1967 1966 1965 1964 1963 1962 1961 1960 1959	32 BALANCES 289706 267321 246774 217327 191490 176354 166186 159718 150727 144664 139870 135118 131655 125932 120985 118290	YEAR 5. 1956 1. 1954 1. 1953 1. 1952 1. 1951 1. 1950 1. 1949 1. 1945 1. 1945 1. 1945 1. 1943 1. 1943	93252. 84922. 79883. 73270. 66947. 62124. 57940. 52958. 40340. 26757. 26152. 22764. 22227. 21501. 17274. 16923. 0.
S3 SIMULE YEAR 2013 2012 2011 2010 2009 2008 2007 2006 2005 2004 2003 2002 2001 2000 1999 1998 1997 1996	26 ATED BALANCES 10400041. 10248811. 10062352. 9726322. 9455601. 9058606. 8728423. 8344015. 7945266. 7425785. 6887401. 6411630. 5973483. 5570944. 5090511. 4606373. 4222607. 3682013.	.5 YRS. ES YEAR 1994 1993 1992 1991 1990 1989 1988 1987 1986 1985 1984 1983 1982 1981 1980 1979 1978	0.3799E BALANCES 2693536. 2344150. 2059503. 1821726. 1603918. 1389080. 1191539. 1048342. 959840. 892982. 822937. 754175. 687205. 614199. 543905. 482611. 428300. 375354.	YEAR 1975 1974 1973 1972 1971 1970 1969 1968 1967 1966 1965 1964 1963 1962 1961 1960 1959	32 BALANCES 289706 267321 246774 217327 191490 176354 166186 159718 150727 144664 139870 135118 131655 125932 120985 118290 111073	YEAR 5. 1956 1. 1954 1. 1953 1. 1952 1. 1950 1. 1949 1. 1946 1. 1945 1. 1944 1. 1943 1. 1944 1. 1943 1. 1944	93252. 84922. 79883. 73270. 66947. 62124. 57940. 52958. 40340. 26757. 26152. 22764. 22227. 21501. 17274. 16923. 0.
S3 SIMULE YEAR 2013 2012 2011 2010 2009 2008 2007 2006 2005 2004 2003 2002 2001 2000 1999 1998 1997	26 ATED BALANCES 10400041. 10248811. 10062352. 9726322. 9455601. 9058606. 8728423. 8344015. 7945266. 7425785. 6887401. 6411630. 5973483. 5570944. 5090511. 4606373. 4222607.	.5 YRS. ES YEAR 1994 1993 1992 1991 1990 1989 1988 1987 1986 1985 1984 1983 1982 1981 1980 1979	0.37998 BALANCES 2693536. 2344150. 2059503. 1821726. 1603918. 1389080. 1191539. 1048342. 959840. 892982. 822937. 754175. 687205. 614199. 543905. 482611. 428300.	YEAR 1975 1974 1973 1972 1971 1970 1969 1968 1967 1966 1965 1964 1963 1962 1961 1960 1959	32 BALANCES 289706 267321 246774 217327 191490 176354 166186 159718 150727 144664 139870 135118 131655 125932 120985 118290	YEAR 5. 1956 1. 1954 1. 1953 1. 1952 1. 1950 1. 1949 1. 1946 1. 1945 1. 1944 1. 1943 1. 1944 1. 1943 1. 1944	93252. 84922. 79883. 73270. 66947. 62124. 57940. 52958. 40340. 26757. 26152. 22764. 22227. 21501. 17274. 16923. 0.

DISP	MEA	N	SSD		IV	REI	
S4	24	.9 YRS.	0.3525E	+12	31	100.0	0
	ATED BALANC						
YEAR	BALANCES	YEAR	BALANCES	YEAR			ALANCES
2013	10373330.	1994	2693509.	1975	283723		94039.
2012	10230679.	1993	2343823.		262132		85563.
2011	10047651.	1992	2058485.		242359		80376.
2010	9711483.	1991	1819744.		213634.		73627.
2009	9438584.	1990	1600808.		188451.		67190.
2008	9038697.	1989	1384779.		173892		62279.
2007	8705930.	1988	1186072.		164230		58032.
2006	8319917.	1987	1041801.		158208		53009.
2005	7920883.	1986	952370.		149623		40366.
2004	7402474.	1985	884762.		143939		26769.
2003	6866333.	1984	814164.		139508		26157.
2002	6393647.	1983	745054.		135103.		22766.
2001	5959032.	1982	677935.		131959.		22227.
2000	5560088.	1981	604968.		126513.		21501.
1999	5082983.	1980	534890.		121781.		17274.
1998	4601670.	1979	473973.	1960	119229		16923.
1997	4220085.	1978	420181.	1959	112075		0.
1996	3680975.	1977	367871.		106685.		0.
1995	3232269.	1976	314476.	1957	100503.	. 0	0.
DISP	MEA	N	SSD		τν	REI	
DISP S5	MEA		SSD 0.3146E	+12	IV 30	REI 100.0	0
S5		.3 YRS.	SSD 0.3146E	+12	IV 30	REI 100.0	0
S5	24	.3 YRS.	0.3146E	+12 YEAR	30	100.0	0 ALANCES
S5 SIMUL <i>I</i>	24 ATED BALANC BALANCES	.3 YRS. ES YEAR	0.3146E		30 BALANCES	100.0 (EAR B	ALANCES
S5 SIMULA YEAR	24 ATED BALANC	.3 YRS. ES	0.3146E BALANCES	YEAR 1975	30	100.0 (EAR B 1956	
S5 SIMULA YEAR 2013	24 ATED BALANC BALANCES 10406772.	.3 YRS. ES YEAR 1994	0.3146E BALANCES 2697658.	YEAR 1975 1974	30 BALANCES 3 280553	100.0 (EAR B 1956 1955	ALANCES 94513.
S5 SIMULA YEAR 2013 2012	24 ATED BALANC BALANCES 10406772. 10261688:	.3 YRS. ES YEAR 1994 1993	0.3146E BALANCES 2697658. 2347487.	YEAR 1975 1974 1973	30 BALANCES 3 280553	100.0 (EAR B 1956 1955 1954	ALANCES 94513. 85846. 80528.
S5 SIMULA YEAR 2013 2012 2011	24 ATED BALANCES BALANCES 10406772. 10261688. 10072694.	.3 YRS. ES YEAR 1994 1993 1992 1991	0.3146E BALANCES 2697658. 2347487. 2061374.	YEAR 1975 1974 1973 1972	30 BALANCES 280553. 259594. 240613.	100.0 ZEAR B 1956 1955 1954 1953	ALANCES 94513. 85846. 80528. 73701.
S5 SIMULA YEAR 2013 2012 2011 2010	24 ATED BALANCES BALANCES 10406772. 10261688. 10072694. 9728187.	.3 YRS. ES YEAR 1994 1993 1992	0.3146E BALANCES 2697658. 2347487. 2061374. 1821635.	YEAR 1975 1974 1973 1972 1971	30 BALANCES 2805533 259594 240613 212687	100.0 ZEAR B. 1956 1955 1954 1953	ALANCES 94513. 85846. 80528.
S5 SIMUL# YEAR 2013 2012 2011 2010 2009	24 ATED BALANCES BALANCES 10406772. 10261688. 10072694. 9728187. 9445958.	.3 YRS. ES YEAR 1994 1993 1992 1991	0.3146E BALANCES 2697658. 2347487. 2061374. 1821635. 1601586.	YEAR 1975 1974 1973 1972 1971 1970	30 BALANCES 280553. 280553. 259594. 240613. 212687. 188124.	100.0 ZEAR B 1956 1955 1954 1953 1952	ALANCES 94513. 85846. 80528. 73701. 67222.
S5 SIMULM YEAR 2013 2012 2011 2010 2009 2008	24 ATED BALANCES BALANCES 10406772. 10261688. 10072694. 9728187. 9445958. 9037287.	.3 YRS. ES YEAR 1994 1993 1992 1991 1990	0.3146E BALANCES 2697658. 2347487. 2061374. 1821635. 1601586. 1384438.	YEAR 1975 1974 1973 1972 1971 1970 1969	30 BALANCES 2805533 259594 240613 212687 188124 173872	100.0 ZEAR B 1956 1955 1954 1953 1952 1951	ALANCES 94513. 85846. 80528. 73701. 67222. 62291.
S5 SIMULN YEAR 2013 2012 2011 2010 2009 2008 2007	24 ATED BALANCES 10406772. 10261688. 10072694. 9728187. 9445958. 9037287. 8697657.	.3 YRS. ES YEAR 1994 1993 1992 1991 1990 1989	0.3146E BALANCES 2697658. 2347487. 2061374. 1821635. 1601586. 1384438. 1184696.	YEAR 1975 1974 1973 1972 1971 1970 1969 1968	30 BALANCES 280553 280553 259594 240613 212687 188124 173872 164182	100.0 ZEAR B . 1956 . 1955 . 1954 . 1953 . 1952 . 1951 . 1950 . 1949	94513. 85846. 80528. 73701. 67222. 62291. 58036.
S5 SIMULN YEAR 2013 2012 2011 2010 2009 2008 2007 2006	24 ATED BALANCES 10406772. 10261688. 10072694. 9728187. 9445958. 9037287. 8697657. 8307557.	.3 YRS. ES YEAR 1994 1993 1992 1991 1990 1989 1988 1987	0.3146E BALANCES 2697658. 2347487. 2061374. 1821635. 1601586. 1384438. 1184696. 1039528.	YEAR 1975 1974 1973 1972 1971 1970 1969 1968 1967	30 BALANCES 280553 280553 259594 240613 212687 188124 173872 164182 157901	100.0 ZEAR B . 1956 . 1955 . 1954 . 1953 . 1952 . 1951 . 1950 . 1949 . 1948	94513. 94513. 85846. 80528. 73701. 67222. 62291. 58036. 53010.
S5 SIMULN YEAR 2013 2012 2011 2010 2009 2008 2007 2006 2005	24 ATED BALANCES 10406772. 10261688. 10072694. 9728187. 9445958. 9037287. 8697657. 8307557. 7907364.	.3 YRS. ES YEAR 1994 1993 1992 1991 1990 1989 1988 1987 1986	0.3146E BALANCES 2697658. 2347487. 2061374. 1821635. 1601586. 1384438. 1184696. 1039528. 949370.	YEAR 1975 1974 1973 1972 1971 1970 1969 1968 1967	30 BALANCES 280553 280553 259594 240613 212687 188124 173872 164182 157901 149012	100.0 ZEAR B . 1956 . 1955 . 1954 . 1953 . 1952 . 1951 . 1950 . 1949 . 1948 . 1947	94513. 85846. 80528. 73701. 67222. 62291. 58036. 53010. 40366.
S5 SIMULN YEAR 2013 2012 2011 2010 2009 2008 2007 2006 2005 2004	24 ATED BALANCES 10406772. 10261688. 10072694. 9728187. 9445958. 9037287. 8697657. 8307557. 7907364. 7390244.	.3 YRS. ES YEAR 1994 1993 1992 1991 1990 1989 1988 1987 1986 1985	0.3146E BALANCES 2697658. 2347487. 2061374. 1821635. 1601586. 1384438. 1184696. 1039528. 949370. 881220.	YEAR 1975 1974 1973 1972 1971 1970 1969 1968 1967	30 BALANCES 280553 259594 240613 212687 188124 173872 164182 157901 149012 143166	100.0 ZEAR B . 1956 . 1955 . 1954 . 1953 . 1952 . 1951 . 1950 . 1949 . 1948 . 1947 . 1946	94513. 85846. 80528. 73701. 67222. 62291. 58036. 53010. 40366. 26769.
S5 SIMULN YEAR 2013 2012 2011 2010 2009 2008 2007 2006 2005 2004 2003	24 ATED BALANCES 10406772. 10261688. 10072694. 9728187. 9445958. 9037287. 8697657. 8307557. 7907364. 7390244. 6856962.	.3 YRS. ES YEAR 1994 1993 1992 1991 1990 1989 1988 1987 1986 1985 1984	0.3146E BALANCES 2697658. 2347487. 2061374. 1821635. 1601586. 1384438. 1184696. 1039528. 949370. 881220. 810269.	YEAR 1975 1974 1973 1972 1971 1970 1969 1968 1967 1966	30 BALANCES 280553 259594 240613 212687 188124 173872 164182 157901 149012 143166 138830	100.0 ZEAR B 1956 1955 1954 1953 1952 1951 1950 1949 1948 1947 1946	94513. 85846. 80528. 73701. 67222. 62291. 58036. 53010. 40366. 26769.
S5 SIMULN YEAR 2013 2012 2011 2010 2009 2008 2007 2006 2005 2004 2003 2002	24 ATED BALANCES 10406772. 10261688. 10072694. 9728187. 9445958. 9037287. 8697657. 8307557. 7907364. 7390244. 6856962. 6387747.	3 YRS. ES YEAR 1994 1993 1992 1991 1990 1989 1988 1987 1986 1985 1984	0.3146E BALANCES 2697658. 2347487. 2061374. 1821635. 1601586. 1384438. 1184696. 1039528. 949370. 881220. 810269. 740980.	YEAR 1975 1974 1973 1972 1971 1970 1969 1968 1967 1966 1965	30 BALANCES 280553 259594 240613 212687 188124 173872 164182 157901 149012 143166 138830 134777	100.0 ZEAR B 1956 1955 1954 1953 1952 1951 1950 1949 1948 1947 1946 1945	94513. 85846. 80528. 73701. 67222. 62291. 58036. 53010. 40366. 26769. 26157.
S5 SIMULX YEAR 2013 2012 2011 2010 2009 2008 2007 2006 2005 2004 2003 2002 2001	24 ATED BALANCES 10406772. 10261688. 10072694. 9728187. 9445958. 9037287. 8697657. 8307557. 7907364. 7390244. 6856962. 6387747. 5956433.	3 YRS. ES YEAR 1994 1993 1992 1991 1990 1989 1988 1987 1986 1985 1984 1983	0.3146E BALANCES 2697658. 2347487. 2061374. 1821635. 1601586. 1384438. 1184696. 1039528. 949370. 881220. 810269. 740980. 673821.	YEAR 1975 1974 1973 1972 1971 1970 1969 1968 1967 1966 1965 1964 1963	30 BALANCES 280553 259594 240613 212687 188124 173872 164182 157901 149012 143166 138830 134777 132137	100.0 ZEAR B 1956 1955 1954 1953 1952 1951 1950 1949 1948 1947 1946 1945 1944	94513. 85846. 80528. 73701. 67222. 62291. 58036. 53010. 40366. 26769. 26157. 22766.
S5 SIMULX YEAR 2013 2012 2011 2010 2009 2008 2007 2006 2005 2004 2003 2002 2001 2000	24 ATED BALANCES 10406772. 10261688. 10072694. 9728187. 9445958. 9037287. 8697657. 8307557. 7907364. 7390244. 6856962. 6387747. 5956433. 5560152.	.3 YRS. ES YEAR 1994 1993 1992 1991 1990 1989 1988 1987 1986 1985 1984 1983 1982 1981	0.3146E BALANCES 2697658. 2347487. 2061374. 1821635. 1601586. 1384438. 1184696. 1039528. 949370. 881220. 810269. 740980. 673821. 600905.	YEAR 1975 1974 1973 1972 1971 1970 1969 1968 1967 1966 1965 1964 1963	30 BALANCES 280553 259594 240613 212687 188124 173872 164182 157901 149012 143166 138830 134777 132137	100.0 ZEAR B 1956 1955 1954 1953 1952 1951 1950 1949 1948 1947 1946 1945 1944 1943	94513. 85846. 80528. 73701. 67222. 62291. 58036. 53010. 40366. 26769. 26157. 22766. 22227.
S5 SIMULN YEAR 2013 2012 2011 2010 2009 2008 2007 2006 2005 2004 2003 2002 2001 2000 1999	24 ATED BALANCES 10406772. 10261688. 10072694. 9728187. 9445958. 9037287. 8697657. 8307557. 7907364. 7390244. 6856962. 6387747. 5956433. 5560152. 5084933.	3 YRS. ES YEAR 1994 1993 1992 1991 1990 1988 1987 1986 1985 1984 1983 1982 1981	0.3146E BALANCES 2697658. 2347487. 2061374. 1821635. 1601586. 1384438. 1184696. 1039528. 949370. 881220. 810269. 740980. 673821. 600905. 530908.	YEAR 1975 1974 1973 1972 1971 1970 1969 1968 1967 1966 1965 1964 1963 1962 1961	30 BALANCES 280553 259594 240613 212687 188124 173872 164182 157901 149012 143166 138830 134777 132137 127194 122829	100.0 ZEAR B 1956 1955 1954 1953 1952 1951 1950 1949 1948 1947 1946 1945 1944 1943 1942	94513. 85846. 80528. 73701. 67222. 62291. 58036. 53010. 40366. 26769. 26157. 22766. 22227. 21501. 17274.
S5 SIMULN YEAR 2013 2012 2011 2010 2009 2008 2007 2006 2005 2004 2003 2002 2001 2000 1999 1998	24 ATED BALANCES 10406772. 10261688. 10072694. 9728187. 9445958. 9037287. 8697657. 8307557. 7907364. 7390244. 6856962. 6387747. 5956433. 5560152. 5084933. 4604823.	.3 YRS. ES YEAR 1994 1993 1992 1991 1990 1988 1987 1986 1985 1984 1983 1982 1981 1980	0.3146E BALANCES 2697658. 2347487. 2061374. 1821635. 1601586. 1384438. 1184696. 1039528. 949370. 881220. 810269. 740980. 673821. 600905. 530908. 470061.	YEAR 1975 1974 1973 1972 1971 1970 1969 1968 1967 1966 1965 1964 1963 1962 1961 1960 1959	30 BALANCES 280553 259594 240613 212687 188124 173872 164182 157901 149012 143166 138830 134777 132137 127194 122829 120433	100.0 ZEAR B 1956 1955 1954 1953 1952 1951 1950 1949 1948 1947 1946 1945 1944 1943 1942 1941	94513. 85846. 80528. 73701. 67222. 62291. 58036. 53010. 40366. 26769. 26157. 22766. 22227. 21501. 17274. 16923.
S5 SIMULN YEAR 2013 2012 2011 2010 2009 2008 2007 2006 2005 2004 2003 2002 2001 2000 1999 1998 1997	24 ATED BALANCES 10406772. 10261688. 10072694. 9728187. 9445958. 9037287. 8697657. 8307557. 7907364. 7390244. 6856962. 6387747. 5956433. 5560152. 5084933. 4604823. 4223947.	3 YRS. ES YEAR 1994 1993 1992 1991 1990 1989 1988 1987 1986 1985 1984 1983 1982 1981 1980 1979	0.3146E BALANCES 2697658. 2347487. 2061374. 1821635. 1601586. 1384438. 1184696. 1039528. 949370. 881220. 810269. 740980. 673821. 600905. 530908. 470061. 416322.	YEAR 1975 1974 1973 1972 1971 1970 1969 1968 1967 1966 1965 1964 1963 1960 1959	30 BALANCES 280553 259594 240613 212687 188124 173872 164182 157901 149012 143166 138830 134777 132137 127194 122829 120433 113231	100.0 ZEAR B 1956 1955 1954 1953 1952 1951 1950 1949 1948 1947 1946 1945 1944 1943 1942 1941 0 0	94513. 85846. 80528. 73701. 67222. 62291. 58036. 53010. 40366. 26769. 26157. 22766. 22227. 21501. 17274. 16923. 0.

DISP	MEA	1	SSD		VI	REI	
S6		.0 YRS.	0.2915E	+12	. 28	100.0	0
	ATED BALANCI						
YEAR	BALANCES	YEAR		YEAR	BALANCES		ALANCES
2013	10413239.	1994	2699528.	1975	277593		94597.
2012	10273655.	1993	2349396.	1974	256561		85873.
2011	10086225.	1992	2062697.	1973	238302		80535.
2010	9736923.	1991	1822204.	1972 1971	211781		73702. 67222.
2009	9445467.	1990	1601488.		188619		62291.
2008 2007	9027313. 8681265.	1989 1988	1383775. 1183532.	1970 1969	175036 165085		58036.
2007	8288884.	1987	1037922.	1968	157959		53010.
2005	7889808.	1986	947375.	1967	148129		40366.
2003	7375769.	1985	878884.	1966	141610		26769.
2003	6846331.	1984	807661.	1965	137101		26157.
2003	6381046.	1983	738222.	1964	133493		22766.
2002	5953202.	1982	671074.	1963	131785		22227.
2001	5559216.	1981	598321.	1962	127820		21501.
1999	5084685.	1980	528589.	1961	124015		17274.
1998	4604183.	1979	468005.	1960	121625		16923.
1997	4223060.	1978	414389.	1959	114091		0.
1996	3684983.	1977	362022.	1958	108135		0.
1995	3237597.	1976	308415.	1957	101439		0.
1000	3231331.	1970	300413.	1937	101403	. 0	0.
DISP	MEAN	1	SSD		IV	REI	
SQ	26	.1 YRS.	SSD 0.8967E	+12	IV 50	REI 100.0	0
SQ SIMUL	26. ATED BALANCE	.1 YRS. ES	0.8967E		50	100.0	
SQ SIMULA YEAR	26. ATED BALANCE BALANCES	.1 YRS. ES YEAR	0.8967E	YEAR	50 BALANCES	100.0 YEAR B	ALANCES
SQ SIMULA YEAR 2013	26 ATED BALANCE BALANCES 10825753.	.1 YRS. ES YEAR 1994	0.8967E BALANCES 2732603.	YEAR 1975	50 BALANCES 287043	100.0 YEAR B 3. 1956	ALANCES 94598.
SQ SIMULA YEAR 2013 2012	26. ATED BALANCE BALANCES 10825753. 10597326.	.1 YRS. ES YEAR 1994 1993	0.8967E BALANCES 2732603. 2377505.	YEAR 1975 1974	50 BALANCES 287043 272216	100.0 YEAR B 3. 1956 5. 1955	ALANCES 94598. 85873.
SQ SIMULA YEAR 2013 2012 2011	26. ATED BALANCE BALANCES 10825753. 10597326. 10330374.	.1 YRS. ES YEAR 1994 1993 1992	0.8967E BALANCES 2732603. 2377505. 2085981.	YEAR 1975 1974 1973	50 BALANCES 287043 272216 260440	100.0 YEAR B 3. 1956 5. 1955 0. 1954	ALANCES 94598. 85873. 80535.
SQ SIMULA YEAR 2013 2012 2011 2010	26. ATED BALANCES BALANCES 10825753. 10597326. 10330374. 9933940.	.1 YRS. ES YEAR 1994 1993 1992	0.8967E BALANCES 2732603. 2377505. 2085981. 1841551.	YEAR 1975 1974 1973 1972	50 BALANCES 287043 272216 260440 227054	100.0 YEAR B 3. 1956 5. 1955 0. 1954 1. 1953	ALANCES 94598. 85873. 80535. 73702.
SQ SIMULA YEAR 2013 2012 2011 2010 2009	26. ATED BALANCES BALANCES 10825753. 10597326. 10330374. 9933940. 9616910.	.1 YRS. ES YEAR 1994 1993 1992 1991	0.8967E BALANCES 2732603. 2377505. 2085981. 1841551. 1618291.	YEAR 1975 1974 1973 1972 1971	50 BALANCES 287043 272216 260440 227054 200348	100.0 YEAR B 3. 1956 5. 1955 0. 1954 1. 1953 3. 1952	ALANCES 94598. 85873. 80535. 73702. 67222.
SQ SIMULA YEAR 2013 2012 2011 2010 2009 2008	26. ATED BALANCES BALANCES 10825753. 10597326. 10330374. 9933940. 9616910. 9185646.	1 YRS. ES YEAR 1994 1993 1992 1991 1990	0.8967E BALANCES 2732603. 2377505. 2085981. 1841551. 1618291. 1397727.	YEAR 1975 1974 1973 1972 1971	50 BALANCES 287043 272216 260440 227054 200348 181793	YEAR B 3. 1956 5. 1955 0. 1954 1. 1953 3. 1952 1. 1951	ALANCES 94598. 85873. 80535. 73702. 67222. 62291.
SQ SIMULA YEAR 2013 2012 2011 2010 2009 2008 2007	26. ATED BALANCES BALANCES 10825753. 10597326. 10330374. 9933940. 9616910. 9185646. 8839541.	1 YRS. ES YEAR 1994 1993 1992 1991 1990 1989 1988	0.8967E BALANCES 2732603. 2377505. 2085981. 1841551. 1618291. 1397727. 1197533.	YEAR 1975 1974 1973 1972 1971 1970	50 BALANCES 287043 272216 260446 227054 200348 181791 168697	YEAR B 3. 1956 5. 1955 0. 1954 4. 1953 3. 1952 1. 1951 7. 1950	ALANCES 94598. 85873. 80535. 73702. 67222. 62291. 58036.
SQ SIMULA YEAR 2013 2012 2011 2010 2009 2008 2007 2006	26. ATED BALANCES BALANCES 10825753. 10597326. 10330374. 9933940. 9616910. 9185646. 8839541. 8447357.	1 YRS. ES YEAR 1994 1993 1992 1991 1990 1989 1988 1987	0.8967E BALANCES 2732603. 2377505. 2085981. 1841551. 1618291. 1397727. 1197533. 1051540.	YEAR 1975 1974 1973 1972 1971 1970 1969	50 BALANCES 287043 272216 260446 227054 200348 181791 168697 163113	YEAR B 3. 1956 5. 1955 0. 1954 4. 1953 3. 1952 1. 1951 7. 1950 3. 1949	94598. 94598. 85873. 80535. 73702. 67222. 62291. 58036. 53010.
SQ SIMULA YEAR 2013 2012 2011 2010 2009 2008 2007 2006 2005	26. ATED BALANCES BALANCES 10825753. 10597326. 10330374. 9933940. 9616910. 9185646. 8839541. 8447357. 8041351.	1 YRS. YEAR 1994 1993 1992 1991 1990 1989 1988 1987 1986	0.8967E BALANCES 2732603. 2377505. 2085981. 1841551. 1618291. 1397727. 1197533. 1051540. 958471.	YEAR 1975 1974 1973 1972 1971 1970 1969 1968 1967	50 BALANCES 287043 272216 260446 227054 200348 181791 168697 163113	YEAR B 3. 1956 5. 1955 0. 1954 4. 1953 3. 1952 1. 1951 7. 1950 3. 1949 0. 1948	94598. 94598. 85873. 80535. 73702. 67222. 62291. 58036. 53010. 40366.
SQ SIMULA YEAR 2013 2012 2011 2010 2009 2008 2007 2006 2005 2004	26. ATED BALANCES 10825753. 10597326. 10330374. 9933940. 9616910. 9185646. 8839541. 8447357. 8041351. 7515939.	1 YRS. YEAR 1994 1993 1992 1991 1990 1989 1988 1987 1986 1985	0.8967E BALANCES 2732603. 2377505. 2085981. 1841551. 1618291. 1397727. 1197533. 1051540. 958471. 891930.	YEAR 1975 1974 1973 1972 1971 1970 1969 1968 1967	50 BALANCES 287043 272216 260446 227054 200348 181791 168697 163113 151446 145291	YEAR B 3. 1956 5. 1955 0. 1954 4. 1953 3. 1952 1. 1951 7. 1950 3. 1949 0. 1948 1. 1947	94598. 94598. 85873. 80535. 73702. 67222. 62291. 58036. 53010. 40366. 26769.
SQ SIMULA YEAR 2013 2012 2011 2010 2009 2008 2007 2006 2005 2004 2003	26. ATED BALANCES 10825753. 10597326. 10330374. 9933940. 9616910. 9185646. 8839541. 8447357. 8041351. 7515939. 6977501.	1 YRS. YEAR 1994 1993 1992 1991 1990 1989 1988 1987 1986 1985 1984	0.8967E BALANCES 2732603. 2377505. 2085981. 1841551. 1618291. 1397727. 1197533. 1051540. 958471. 891930. 820628.	YEAR 1975 1974 1973 1972 1971 1970 1969 1968 1967 1966	50 BALANCES 287043 272216 260446 227054 200348 181791 168697 163113 151446 145291 143623	100.0 YEAR B 3. 1956 5. 1955 0. 1954 4. 1953 3. 1952 1. 1951 7. 1950 3. 1949 0. 1948 1. 1947 3. 1946	94598. 85873. 80535. 73702. 67222. 62291. 58036. 53010. 40366. 26769. 26157.
SQ SIMULA YEAR 2013 2012 2011 2010 2009 2008 2007 2006 2005 2004 2003 2002	26. ATED BALANCES 10825753. 10597326. 10330374. 9933940. 9616910. 9185646. 8839541. 8447357. 8041351. 7515939. 6977501. 6509167.	1 YRS. YEAR 1994 1993 1992 1991 1990 1989 1988 1987 1986 1985 1984 1983	0.8967E BALANCES 2732603. 2377505. 2085981. 1841551. 1618291. 1397727. 1197533. 1051540. 958471. 891930. 820628. 751536.	YEAR 1975 1974 1973 1972 1971 1970 1969 1968 1967 1966 1965	50 BALANCES 287043 272216 260446 227054 200348 181791 168697 163113 151446 145291 143623	100.0 YEAR B 3. 1956 5. 1955 0. 1954 4. 1953 3. 1952 1. 1951 7. 1950 3. 1949 0. 1948 1. 1947 3. 1946 4. 1945	94598. 85873. 80535. 73702. 67222. 62291. 58036. 53010. 40366. 26769. 26157. 22766.
SQ SIMULA YEAR 2013 2012 2011 2010 2009 2008 2007 2006 2005 2004 2003 2002 2001	26. ATED BALANCES 10825753. 10597326. 10330374. 9933940. 9616910. 9185646. 8839541. 8447357. 8041351. 7515939. 6977501. 6509167. 6061401.	1 YRS. YEAR 1994 1993 1992 1991 1990 1989 1988 1987 1986 1985 1984 1983 1982	0.8967E BALANCES 2732603. 2377505. 2085981. 1841551. 1618291. 1397727. 1197533. 1051540. 958471. 891930. 820628. 751536. 684623.	YEAR 1975 1974 1973 1972 1971 1970 1969 1968 1967 1966 1965 1964	50 BALANCES 287043 272216 260446 227054 200348 181791 168697 163113 151446 145291 143623 145444 140104	100.0 YEAR B 3. 1956 5. 1955 0. 1954 1. 1953 3. 1952 1. 1951 7. 1950 3. 1949 0. 1948 1. 1947 3. 1946 1. 1945 1. 1944	94598. 85873. 80535. 73702. 67222. 62291. 58036. 53010. 40366. 26769. 26157. 22766.
SQ SIMULA YEAR 2013 2012 2011 2010 2009 2008 2007 2006 2005 2004 2003 2002 2001 2000	26. ATED BALANCES 10825753. 10597326. 10330374. 9933940. 9616910. 9185646. 8839541. 8447357. 8041351. 7515939. 6977501. 6509167. 6061401. 5644962.	YEAR 1994 1993 1992 1991 1990 1989 1988 1987 1986 1985 1984 1983 1982 1981	0.8967E BALANCES 2732603. 2377505. 2085981. 1841551. 1618291. 1397727. 1197533. 1051540. 958471. 891930. 820628. 751536. 684623. 613785.	YEAR 1975 1974 1973 1972 1971 1970 1969 1968 1967 1966 1965 1964 1963	50 BALANCES 287043 272216 260446 227054 200348 181791 168697 163113 151446 145291 143623 145446 140104 132755	100.0 YEAR B 3. 1956 5. 1955 0. 1954 4. 1953 3. 1952 1. 1951 7. 1950 3. 1949 0. 1948 1. 1947 3. 1946 4. 1943	94598. 85873. 80535. 73702. 67222. 62291. 58036. 53010. 40366. 26769. 26157. 22766. 22227. 21501.
SQ SIMULA YEAR 2013 2012 2011 2010 2009 2008 2007 2006 2005 2004 2003 2002 2001 2000 1999	26. ATED BALANCES 10825753. 10597326. 10330374. 9933940. 9616910. 9185646. 8839541. 8447357. 8041351. 7515939. 6977501. 6509167. 6061401. 5644962. 5153089.	YEAR 1994 1993 1992 1991 1990 1989 1988 1987 1986 1985 1984 1983 1982 1981	0.8967E BALANCES 2732603. 2377505. 2085981. 1841551. 1618291. 1397727. 1197533. 1051540. 958471. 891930. 820628. 751536. 684623. 613785. 542481.	YEAR 1975 1974 1973 1972 1971 1970 1969 1968 1967 1966 1964 1963 1962 1961	50 BALANCES 287043 272216 260446 227054 200348 181791 168697 163113 151446 145291 143623 145444 140104 132755 126425	100.0 YEAR B 3. 1956 5. 1955 0. 1954 1. 1953 3. 1952 1. 1951 7. 1950 3. 1949 0. 1948 1. 1947 3. 1946 1. 1945 4. 1943 5. 1942	94598. 85873. 80535. 73702. 67222. 62291. 58036. 53010. 40366. 26769. 26157. 22766. 22227. 21501. 17274.
SQ SIMULA YEAR 2013 2012 2011 2010 2009 2008 2007 2006 2005 2004 2003 2002 2001 2000 1999 1998	26. ATED BALANCES 10825753. 10597326. 10330374. 9933940. 9616910. 9185646. 8839541. 8447357. 8041351. 7515939. 6977501. 6509167. 6061401. 5644962. 5153089. 4670227.	YEAR 1994 1993 1992 1991 1990 1989 1988 1987 1986 1985 1984 1983 1982 1981 1980	0.8967E BALANCES 2732603. 2377505. 2085981. 1841551. 1618291. 1397727. 1197533. 1051540. 958471. 891930. 820628. 751536. 684623. 613785. 542481. 481867.	YEAR 1975 1974 1973 1972 1971 1970 1969 1968 1967 1966 1965 1964 1963 1962 1961	50 BALANCES 287043 272216 260446 227054 200348 181791 168697 163113 151446 145291 143623 145446 140104 132759 126425 122561	100.0 YEAR B 3. 1956 5. 1955 0. 1954 1. 1953 3. 1952 1. 1951 7. 1950 3. 1949 0. 1948 1. 1947 3. 1946 4. 1945 4. 1943 5. 1942 1. 1941	94598. 85873. 80535. 73702. 67222. 62291. 58036. 53010. 40366. 26769. 26157. 22766. 22227. 21501. 17274. 16923.
SQ SIMULA YEAR 2013 2012 2011 2010 2009 2008 2007 2006 2005 2004 2003 2002 2001 2000 1999 1998 1997	26. ATED BALANCES 10825753. 10597326. 10330374. 9933940. 9616910. 9185646. 8839541. 8447357. 8041351. 7515939. 6977501. 6509167. 6061401. 5644962. 5153089. 4670227. 4287518.	YEAR 1994 1993 1992 1991 1990 1989 1988 1987 1986 1985 1984 1983 1982 1981 1980 1979	0.8967E BALANCES 2732603. 2377505. 2085981. 1841551. 1618291. 1397727. 1197533. 1051540. 958471. 891930. 820628. 751536. 684623. 613785. 542481. 481867. 428075.	YEAR 1975 1974 1973 1972 1971 1970 1969 1968 1967 1966 1963 1964 1963 1960 1959	50 BALANCES 287043 272216 260446 227054 200348 181791 168697 163113 151446 145291 143623 145444 140104 132759 126425 122561 114373	100.0 YEAR B 3. 1956 5. 1955 0. 1954 1. 1953 3. 1952 1. 1951 7. 1950 3. 1949 0. 1948 1. 1947 3. 1946 1. 1945 1. 1943 6. 1942 1. 1941	94598. 85873. 80535. 73702. 67222. 62291. 58036. 53010. 40366. 26769. 26157. 22766. 22227. 21501. 17274. 16923. 0.
SQ SIMULA YEAR 2013 2012 2011 2010 2009 2008 2007 2006 2005 2004 2003 2002 2001 2000 1999 1998	26. ATED BALANCES 10825753. 10597326. 10330374. 9933940. 9616910. 9185646. 8839541. 8447357. 8041351. 7515939. 6977501. 6509167. 6061401. 5644962. 5153089. 4670227.	YEAR 1994 1993 1992 1991 1990 1989 1988 1987 1986 1985 1984 1983 1982 1981 1980	0.8967E BALANCES 2732603. 2377505. 2085981. 1841551. 1618291. 1397727. 1197533. 1051540. 958471. 891930. 820628. 751536. 684623. 613785. 542481. 481867.	YEAR 1975 1974 1973 1972 1971 1970 1969 1968 1967 1966 1965 1964 1963 1962 1961	50 BALANCES 287043 272216 260446 227054 200348 181791 168697 163113 151446 145291 143623 145446 140104 132759 126425 122561	100.0 YEAR B 3. 1956 5. 1955 0. 1954 1. 1953 3. 1952 1. 1951 7. 1950 3. 1949 0. 1948 1. 1947 3. 1946 4. 1945 4. 1943 5. 1942 1. 1941 1. 0 7. 0	94598. 85873. 80535. 73702. 67222. 62291. 58036. 53010. 40366. 26769. 26157. 22766. 22227. 21501. 17274. 16923.

DISP	MEA	N	SSD		VI	REI	
L0	51	.6 YRS.	0.2457E	+12	26	76.	31
	ATED BALANC						
YEAR	BALANCES	YEAR	BALANCES	YEAR	BALANCES		BALANCES
2013	10497377.	1994	2697400.		304039		
2012	10288091.	1993	2351808.		279414		
2011	10057386.	1992	2070534.		256654		
2010	9689011.	1991	1835782.		225035		
2009	9396201.	1990	1620636.		197108		
2008	8985625.	1989	1408033.		180023		
2007	8648839.	1988	1212295.		168083		
2006	8263311.	1987	1070553.		160048		
2005	7867497.	1986	983258.		149699		
2004	7353644.	1985	917367.		142489		
2003	6822558.	1984	847976.		136763		
2002	6355195.	1983	779493.		131287		
2001	5926111.	1982	712390.		127295		
2000	5532878.	1981	638816.		121221		
1999	5061464.	1980	567535.		116083		
1998	4585717.	1979	504884.		113344		
1997	4209661.	1978	448905.		106202		
1996	3675747.	1977	394034.		101000		
1995	3231839.	1976	337792.	1957	95150). 0	0.
DISP	MEA	N	SSD		IV	REI	
DISP L1		N .5 YRS.	SSD 0.3067E	:+12	IV 29	REI 94.	64
L1		.5 YRS.		:+12			64
L1	38	.5 YRS.		+12 YEAR		94.	64 BALANCES
L1 SIMULA	38 ATED BALANCI	.5 YRS. ES	0.3067E	YEAR	29	94. YEAR	BALANCES
L1 SIMULA YEAR	38 ATED BALANCI BALANCES	.5 YRS. ES YEAR	0.3067E	YEAR 1975	29 BALANCES	94. YEAR 5. 1956	BALANCES 90291.
L1 SIMULA YEAR 2013	38 ATED BALANCI BALANCES 10433479.	.5 YRS. ES YEAR 1994	0.3067E BALANCES 2695780.	YEAR 1975 1974 1973	29 BALANCES 300666	94. YEAR 5. 1956). 1955	BALANCES 90291. 82255.
L1 SIMULA YEAR 2013 2012	38 ATED BALANCI BALANCES 10433479. 10245908.	.5 YRS. ES YEAR 1994 1993	0.3067E BALANCES 2695780. 2349298.	YEAR 1975 1974 1973	29 BALANCES 300666 276420	94. YEAR 5. 1956 D. 1955 B. 1954	BALANCES 90291. 82255. 77523.
L1 SIMULA YEAR 2013 2012 2011	38 ATED BALANCI BALANCES 10433479. 10245908. 10033261.	.5 YRS. ES YEAR 1994 1993 1992	0.3067E BALANCES 2695780. 2349298. 2067385.	YEAR 1975 1974 1973 1972	29 BALANCES 300666 276420 254058	94. YEAR 5. 1956 0. 1955 3. 1954 9. 1953	BALANCES 90291. 82255. 77523. 71219.
L1 SIMULA YEAR 2013 2012 2011 2010	38 ATED BALANCE BALANCES 10433479. 10245908. 10033261. 9679610.	.5 YRS. ES YEAR 1994 1993 1992	0.3067E BALANCES 2695780. 2349298. 2067385. 1832186.	YEAR 1975 1974 1973 1972 1971	29 BALANCES 300666 276426 254058 222869	94. YEAR 5. 1956 0. 1955 3. 1954 9. 1953	BALANCES 90291. 82255. 77523. 71219. 65196.
L1 SIMULA YEAR 2013 2012 2011 2010 2009	38 TED BALANCES BALANCES 10433479. 10245908. 10033261. 9679610. 9398330.	.5 YRS. ES YEAR 1994 1993 1992 1991 1990	0.3067E BALANCES 2695780. 2349298. 2067385. 1832186. 1616769.	YEAR 1975 1974 1973 1972 1971 1970	29 BALANCES 300666 276420 254058 222869 195393	94. YEAR 5. 1956 0. 1955 3. 1954 9. 1953 1. 1952 7. 1951	BALANCES 90291. 82255. 77523. 71219. 65196. 60657.
L1 SIMULA YEAR 2013 2012 2011 2010 2009 2008	38 TED BALANCES BALANCES 10433479. 10245908. 10033261. 9679610. 9398330. 8996419.	.5 YRS. ES YEAR 1994 1993 1992 1991 1990 1989 1988 1987	0.3067E BALANCES 2695780. 2349298. 2067385. 1832186. 1616769. 1404066.	YEAR 1975 1974 1973 1972 1971 1970 1969	29 BALANCES 300666 276426 254058 222869 195391 178747 167231 159585	94. YEAR 5. 1956 1. 1953 3. 1954 9. 1952 7. 1951 1. 1950 5. 1949	BALANCES 90291. 82255. 77523. 71219. 65196. 60657. 56737.
L1 SIMULA YEAR 2013 2012 2011 2010 2009 2008 2007	38 TED BALANCES BALANCES 10433479. 10245908. 10033261. 9679610. 9398330. 8996419. 8665628.	.5 YRS. ES YEAR 1994 1993 1992 1991 1990 1989 1988	0.3067E BALANCES 2695780. 2349298. 2067385. 1832186. 1616769. 1404066. 1208352.	YEAR 1975 1974 1973 1972 1971 1970 1969 1968	29 BALANCES 300666 276426 254058 222869 195391 178747 167231	94. YEAR 5. 1956 1. 1953 3. 1954 9. 1952 7. 1951 1. 1950 5. 1949	BALANCES 90291. 82255. 77523. 71219. 65196. 60657. 56737. 51993.
L1 SIMULA YEAR 2013 2012 2011 2010 2009 2008 2007 2006	38 TED BALANCES 10433479. 10245908. 10033261. 9679610. 9398330. 8996419. 8665628. 8283778.	.5 YRS. ES YEAR 1994 1993 1992 1991 1990 1989 1988 1987	0.3067E BALANCES 2695780. 2349298. 2067385. 1832186. 1616769. 1404066. 1208352. 1066655.	YEAR 1975 1974 1973 1972 1971 1970 1969 1968 1967	29 BALANCES 300666 276426 254058 222869 195391 178747 167231 159585	94. YEAR 5. 1956 3. 1954 9. 1953 1. 1952 7. 1951 1. 1950 5. 1949	BALANCES 90291. 82255. 77523. 71219. 65196. 60657. 56737. 51993. 39579.
L1 SIMULA YEAR 2013 2012 2011 2010 2009 2008 2007 2006 2005	38 TED BALANCES 10433479. 10245908. 10033261. 9679610. 9398330. 8996419. 8665628. 8283778. 7889717.	.5 YRS. ES YEAR 1994 1993 1992 1991 1990 1989 1988 1987 1986	0.3067E BALANCES 2695780. 2349298. 2067385. 1832186. 1616769. 1404066. 1208352. 1066655. 979337.	YEAR 1975 1974 1973 1972 1971 1970 1969 1968 1967	29 BALANCES 300666 276426 254056 222869 195391 178747 167231 159585	94. YEAR 5. 1956 3. 1954 9. 1953 1. 1952 7. 1951 1. 1950 6. 1949 7. 1947	BALANCES 90291. 82255. 77523. 71219. 65196. 60657. 56737. 51993. 39579. 26161.
L1 SIMULA YEAR 2013 2012 2011 2010 2009 2008 2007 2006 2005 2004	38 TED BALANCES 10433479. 10245908. 10033261. 9679610. 9398330. 8996419. 8665628. 8283778. 7889717. 7376143.	.5 YRS. ES YEAR 1994 1993 1992 1991 1990 1989 1988 1987 1986 1985	0.3067E BALANCES 2695780. 2349298. 2067385. 1832186. 1616769. 1404066. 1208352. 1066655. 979337. 913338.	YEAR 1975 1974 1973 1972 1971 1970 1969 1968 1967 1966	29 BALANCES 300666 276426 254058 222869 195391 178747 167231 159585 149592	94. YEAR 5. 1956 3. 1954 9. 1953 1. 1952 7. 1951 1. 1950 6. 1949 2. 1947 2. 1946	BALANCES 90291. 82255. 77523. 71219. 65196. 60657. 56737. 51993. 39579. 26161. 25693.
L1 SIMULA YEAR 2013 2012 2011 2010 2009 2008 2007 2006 2005 2004 2003	38 TED BALANCES 10433479. 10245908. 10033261. 9679610. 9398330. 8996419. 8665628. 8283778. 7889717. 7376143. 6844194.	.5 YRS. ES YEAR 1994 1993 1992 1991 1990 1989 1988 1987 1986 1985 1984	0.3067E BALANCES 2695780. 2349298. 2067385. 1832186. 1616769. 1404066. 1208352. 1066655. 979337. 913338. 843792.	YEAR 1975 1974 1973 1972 1971 1970 1969 1968 1967 1966 1965	29 BALANCES 300666 276426 254058 222869 195391 178743 167231 159585 149592 142693	94. YEAR 5. 1956 3. 1953 4. 1952 7. 1951 1. 1950 5. 1949 2. 1948 7. 1946 2. 1945	BALANCES 90291. 82255. 77523. 71219. 65196. 60657. 56737. 51993. 39579. 26161. 25693.
L1 SIMULA YEAR 2013 2012 2011 2010 2009 2008 2007 2006 2005 2004 2003 2002	38 TED BALANCES 10433479. 10245908. 10033261. 9679610. 9398330. 8996419. 8665628. 8283778. 7889717. 7376143. 6844194. 6374965.	.5 YRS. ES YEAR 1994 1993 1992 1991 1990 1989 1988 1987 1986 1985 1984 1983	0.3067E BALANCES 2695780. 2349298. 2067385. 1832186. 1616769. 1404066. 1208352. 1066655. 979337. 913338. 843792. 775146.	YEAR 1975 1974 1973 1972 1971 1970 1969 1968 1967 1966 1965 1964	29 BALANCES 300666 276426 254058 222869 195391 178747 167231 159585 149592 142697 137242	94. YEAR 5. 1956 3. 1954 9. 1953 1. 1952 7. 1951 1. 1950 6. 1949 2. 1944 2. 1945 2. 1944	90291. 82255. 77523. 71219. 65196. 60657. 56737. 51993. 39579. 26161. 25693. 22421. 21980.
L1 SIMULA YEAR 2013 2012 2011 2010 2009 2008 2007 2006 2005 2004 2003 2002 2001 2000 1999	38 TED BALANCES 10433479. 10245908. 10033261. 9679610. 9398330. 8996419. 8665628. 8283778. 7889717. 7376143. 6844194. 6374965. 5943226.	.5 YRS. ES YEAR 1994 1993 1992 1991 1990 1989 1988 1987 1986 1985 1984 1983	0.3067E BALANCES 2695780. 2349298. 2067385. 1832186. 1616769. 1404066. 1208352. 1066655. 979337. 913338. 843792. 775146. 707907. 634262. 562987.	YEAR 1975 1974 1973 1972 1971 1970 1969 1968 1967 1966 1965 1964 1963 1962 1961	29 BALANCES 300666 276426 254058 222869 195391 178747 167231 159585 149592 142697 137242 131992 128182	94. YEAR 5. 1956 6. 1953 8. 1954 9. 1953 1. 1950 6. 1949 7. 1947 7. 1946 7. 1946	90291. 82255. 77523. 71219. 65196. 60657. 56737. 51993. 39579. 26161. 25693. 22421. 21980.
L1 SIMULA YEAR 2013 2012 2011 2010 2009 2008 2007 2006 2005 2004 2003 2002 2001 2000	38 TED BALANCES 10433479. 10245908. 10033261. 9679610. 9398330. 8996419. 8665628. 8283778. 7889717. 7376143. 6844194. 6374965. 5943226. 5546794.	.5 YRS. ES YEAR 1994 1993 1992 1991 1990 1989 1988 1987 1986 1985 1984 1983 1982 1981	0.3067E BALANCES 2695780. 2349298. 2067385. 1832186. 1616769. 1404066. 1208352. 1066655. 979337. 913338. 843792. 775146. 707907. 634262.	YEAR 1975 1974 1973 1972 1971 1970 1969 1968 1967 1966 1965 1964 1963 1962 1961	29 BALANCES 300666 276426 254058 222869 195391 178747 167231 159585 149592 142697 137242 131992 128182	94. YEAR 5. 1956 6. 1953 8. 1954 9. 1952 7. 1951 1. 1950 6. 1948 7. 1947 2. 1946 2. 1944 1. 1943 1. 1942	90291. 82255. 77523. 71219. 65196. 60657. 56737. 51993. 39579. 26161. 25693. 22421. 21980. 21333. 17167. 16862.
L1 SIMULA YEAR 2013 2012 2011 2010 2009 2008 2007 2006 2005 2004 2003 2002 2001 2000 1999	38 TED BALANCES 10433479. 10245908. 10033261. 9679610. 9398330. 8996419. 8665628. 8283778. 7889717. 7376143. 6844194. 6374965. 5943226. 5546794. 5072008.	.5 YRS. ES YEAR 1994 1993 1992 1991 1990 1989 1988 1987 1986 1985 1984 1983 1982 1981	0.3067E BALANCES 2695780. 2349298. 2067385. 1832186. 1616769. 1404066. 1208352. 1066655. 979337. 913338. 843792. 775146. 707907. 634262. 562987.	YEAR 1975 1974 1973 1972 1971 1970 1969 1968 1967 1966 1965 1964 1963 1962 1961	29 BALANCES 300666 276426 254058 222869 195391 178747 167231 159585 149592 142697 137242 131992 128182 122256	94. YEAR 5. 1956 3. 1953 3. 1954 9. 1953 1. 1950 6. 1949 2. 1948 7. 1947 2. 1946 2. 1944 0. 1943 1. 1942	90291. 82255. 77523. 71219. 65196. 60657. 56737. 51993. 39579. 26161. 25693. 22421. 21980. 21333. 17167. 16862.
L1 SIMULA YEAR 2013 2012 2011 2010 2009 2008 2007 2006 2005 2004 2003 2002 2001 2000 1999 1998 1997	38 TED BALANCES 10433479. 10245908. 10033261. 9679610. 9398330. 8996419. 8665628. 8283778. 7889717. 7376143. 6844194. 6374965. 5943226. 5546794. 5072008. 4592971. 4213834. 3677376.	.5 YRS. ES YEAR 1994 1993 1992 1991 1990 1989 1988 1987 1986 1985 1984 1983 1982 1981 1980 1979	0.3067E BALANCES 2695780. 2349298. 2067385. 1832186. 1616769. 1404066. 1208352. 1066655. 979337. 913338. 843792. 775146. 707907. 634262. 562987. 500423.	YEAR 1975 1974 1973 1972 1971 1970 1969 1968 1967 1966 1965 1964 1963 1960 1959	29 BALANCES 300666 276426 254058 222869 195391 178747 167231 159585 149592 142697 137242 131992 128182 122256 117214 114539 107431 102233	94. YEAR 5. 1956 3. 1953 3. 1954 6. 1950 6. 1949 7. 1947 7. 1946 7. 1945 7. 1944 7. 1944 7. 1944 7. 1944 7. 1944 7. 1944 7. 1944 7. 1944 7. 1944 7. 1944 7. 1944	90291. 82255. 77523. 71219. 65196. 60657. 56737. 51993. 39579. 26161. 25693. 22421. 21980. 21333. 17167. 16862. 0.
L1 SIMULA YEAR 2013 2012 2011 2010 2009 2008 2007 2006 2005 2004 2003 2002 2001 2000 1999 1998 1997	38 TED BALANCES 10433479. 10245908. 10033261. 9679610. 9398330. 8996419. 8665628. 8283778. 7889717. 7376143. 6844194. 6374965. 5943226. 5546794. 5072008. 4592971. 4213834.	.5 YRS. ES YEAR 1994 1993 1992 1991 1990 1989 1988 1987 1986 1985 1984 1983 1982 1981 1980 1979	0.3067E BALANCES 2695780. 2349298. 2067385. 1832186. 1616769. 1404066. 1208352. 1066655. 979337. 913338. 843792. 775146. 707907. 634262. 562987. 500423. 444610.	YEAR 1975 1974 1973 1972 1971 1970 1969 1968 1967 1966 1965 1964 1963 1961 1960 1959 1958	29 BALANCES 300666 276426 254058 222869 195391 178747 167231 159585 149592 142697 137242 131992 128182 122256 117214 114538	94. YEAR 5. 1956 3. 1953 3. 1954 6. 1950 6. 1949 7. 1947 7. 1946 7. 1945 7. 1944 7. 1944 7. 1944 7. 1944 7. 1944 7. 1944 7. 1944 7. 1944 7. 1944 7. 1944 7. 1944	90291. 82255. 77523. 71219. 65196. 60657. 56737. 51993. 39579. 26161. 25693. 22421. 21980. 21333. 17167. 16862. 0.

DISP	MEA	N	SSD		IV	REI	
L2	32	.0 YRS.	0.3569E	C+12	31	99.	.78
SIMUL	ATED BALANC	ES					•
YEAR	BALANCES	YEAR	BALANCES	YEAR	BALANCES	YEAR	BALANCES
2013	10412346.	1994	2696855.		29666		
2012	10243777.	1993	2349034.	1974	27303	8. 1955	83541.
2011	10045593.	1992	2065939.	1973	25129	6. 1954	78694.
2010	9702359.	1991	1829680.	1972	22071	9. 1953	72263.
2009	9427967.	1990	1613325.	1971	19384	2. 1952	66108.
2008	9029946.	1989	1399838.	1970	17776	7. 1951	61435.
2007	8700617.	1988	1203508.	1969	16677	1. 1950	57383.
2006	8318322.	1987	1061331.	1968	15958	9. 1949	52519.
2005	7922457.	1986	973612.	1967	15000	1. 1948	40005.
2004	7406244.	1985	907264.	1966	14345	3. 1947	26512.
2003	6871199.	1984	837435.	1965	13828	2. 1946	25982.
2002	6398613.	1983	768601.		13325	6. 1945	22654.
2001	5963364.	1982	701286.		12960		
2000	5563390.	1981	627692.	1962	12378	3. 1943	
1999	5085210.	1980	556602.	1961	11880	5. 1942	17258.
1998	4603069.	1979	494342.	1960	11614		16918.
1997	4221104.	1978	438935.	1959	10901		
1996	3682175.	1977	384801.	1958	10376	9. (
1995	3234252.	1976	329445.		9783		
						•	
DISP	MEA	N .	SSD		IV .	REI	
DISP L3		N .3 YRS.	SSD 0.3705E	E+12	IV . 32	REI 100.	00
L3		.3 YRS.		E+12			00
L3	28	.3 YRS.		E+12 YEAR			00 BALANCES
L3 SIMULA	28 ATED BALANCI	.3 YRS. ES	0.3705E	YEAR	32	100. YEAR	BALANCES
L3 SIMULA YEAR	28 ATED BALANCI BALANCES	.3 YRS. ES YEAR	0.3705E	YEAR 1975	32 BALANCES	100. YEAR 6. 1956	BALANCES 92769.
L3 SIMULA YEAR 2013	28 ATED BALANCI BALANCES 10400951.	.3 YRS. ES YEAR 1994	0.3705E BALANCES 2695264.	YEAR 1975 1974	32 BALANCES 29203	100. YEAR 6. 1956 8. 1955	BALANCES 92769. 84498.
L3 SIMULA YEAR 2013 2012	28 ATED BALANCI BALANCES 10400951. 10245220.	.3 YRS. ES YEAR 1994 1993	0.3705E BALANCES 2695264. 2346605.	YEAR 1975 1974 1973	32 BALANCES 29203 26915	100. YEAR 6. 1956 8. 1955 9. 1954	BALANCES 92769. 84498. 79511.
L3 SIMULA YEAR 2013 2012 2011	28 ATED BALANCE BALANCES 10400951. 10245220. 10055487. 9717189.	.3 YRS. ES YEAR 1994 1993 1992	0.3705E BALANCES 2695264. 2346605. 2062667.	YEAR 1975 1974 1973 1972	32 BALANCES 29203 26915 24814	100. YEAR 6. 1956 8. 1955 9. 1954 8. 1953	BALANCES 92769. 84498. 79511.
L3 SIMULA YEAR 2013 2012 2011 2010	28 ATED BALANCI BALANCES 10400951. 10245220. 10055487.	.3 YRS. ES YEAR 1994 1993 1992 1991	0.3705E BALANCES 2695264. 2346605. 2062667. 1825575.	YEAR 1975 1974 1973 1972 1971	32 BALANCES 29203 26915 24814 21827 19205	100. YEAR 6. 1956 8. 1955 9. 1954 8. 1953	BALANCES 92769. 84498. 79511. 72946. 66670.
L3 SIMUL# YEAR 2013 2012 2011 2010 2009	28 ATED BALANCE BALANCES 10400951. 10245220. 10055487. 9717189. 9445059.	.3 YRS. ES YEAR 1994 1993 1992 1991 1990	0.37056 BALANCES 2695264. 2346605. 2062667. 1825575. 1608406.	YEAR 1975 1974 1973 1972 1971 1970	32 BALANCES 29203 26915 24814 21827	100. YEAR 6. 1956 8. 1955 9. 1954 8. 1953 7. 1952 9. 1951	BALANCES 92769. 84498. 79511. 72946. 66670.
L3 SIMULA YEAR 2013 2012 2011 2010 2009 2008	28 ATED BALANCES BALANCES 10400951. 10245220. 10055487. 9717189. 9445059. 9047394.	.3 YRS. ES YEAR 1994 1993 1992 1991 1990	0.37056 BALANCES 2695264. 2346605. 2062667. 1825575. 1608406. 1394134.	YEAR 1975 1974 1973 1972 1971 1970	32 BALANCES 29203 26915 24814 -21827 19205 17657	YEAR 6. 1956 8. 1954 9. 1953 7. 1952 9. 1951	BALANCES 92769. 84498. 79511. 72946. 66670. 61894. 57758.
L3 SIMULA YEAR 2013 2012 2011 2010 2009 2008 2007	28 ATED BALANCES 10400951. 10245220. 10055487. 9717189. 9445059. 9047394. 8717179.	.3 YRS. ES YEAR 1994 1993 1992 1991 1990 1989 1988	0.3705E BALANCES 2695264. 2346605. 2062667. 1825575. 1608406. 1394134. 1197058.	YEAR 1975 1974 1973 1972 1971 1970 1969 1968	32 BALANCES 29203 26915 24814 21827 19205 17657 16611	YEAR 6. 1956 8. 1954 8. 1953 7. 1952 9. 1951 2. 1950 6. 1949	BALANCES 92769. 84498. 79511. 72946. 66670. 61894. 57758.
L3 SIMULA YEAR 2013 2012 2011 2010 2009 2008 2007 2006	28 ATED BALANCES 10400951. 10245220. 10055487. 9717189. 9445059. 9047394. 8717179. 8333253.	.3 YRS. ES YEAR 1994 1993 1992 1991 1990 1989 1988 1987	0.3705E BALANCES 2695264. 2346605. 2062667. 1825575. 1608406. 1394134. 1197058.	YEAR 1975 1974 1973 1972 1971 1970 1969 1968 1967	32 BALANCES 29203 26915 24814 21827 19205 17657 16611 15938	YEAR 6. 1956 8. 1954 8. 1953 7. 1952 9. 1951 2. 1950 6. 1948	BALANCES 92769. 84498. 79511. 72946. 66670. 61894. 57758. 52823.
L3 SIMULA YEAR 2013 2012 2011 2010 2009 2008 2007 2006 2005	28 ATED BALANCES 10400951. 10245220. 10055487. 9717189. 9445059. 9047394. 8717179. 8333253. 7935386.	.3 YRS. ES YEAR 1994 1993 1992 1991 1990 1989 1988 1987 1986	0.37056 BALANCES 2695264. 2346605. 2062667. 1825575. 1608406. 1394134. 1197058. 1054204. 965910.	YEAR 1975 1974 1973 1972 1971 1970 1969 1968 1967	32 BALANCES 29203 26915 24814 21827 19205 17657 16611 15938 15018	YEAR 6. 1956 8. 1954 8. 1953 7. 1952 9. 1951 2. 1950 6. 1948 9. 1947	BALANCES 92769. 84498. 79511. 72946. 66670. 61894. 57758. 52823. 40246. 26698.
L3 SIMULA YEAR 2013 2012 2011 2010 2009 2008 2007 2006 2005 2004	28 ATED BALANCES 10400951. 10245220. 10055487. 9717189. 9445059. 9047394. 8717179. 8333253. 7935386. 7417044. 6879943.	.3 YRS. ES YEAR 1994 1993 1992 1991 1990 1989 1988 1987 1986 1985	0.37056 BALANCES 2695264. 2346605. 2062667. 1825575. 1608406. 1394134. 1197058. 1054204. 965910. 899128. 829031.	YEAR 1975 1974 1973 1972 1971 1970 1969 1968 1967 1966	32 BALANCES 29203 26915 24814 21827 19205 17657 16611 15938 15018	YEAR 6. 1956 8. 1954 8. 1953 7. 1952 9. 1951 2. 1950 6. 1942 9. 1947 4. 1946	BALANCES 92769. 84498. 79511. 72946. 66670. 61894. 57758. 52823. 40246. 26698.
L3 SIMULA YEAR 2013 2012 2011 2010 2009 2008 2007 2006 2005 2004 2003	28 ATED BALANCES 10400951. 10245220. 10055487. 9717189. 9445059. 9047394. 8717179. 8333253. 7935386. 7417044.	.3 YRS. ES YEAR 1994 1993 1992 1991 1990 1989 1988 1987 1986 1985 1984	0.37056 BALANCES 2695264. 2346605. 2062667. 1825575. 1608406. 1394134. 1197058. 1054204. 965910. 899128.	YEAR 1975 1974 1973 1972 1971 1970 1969 1968 1967 1966 1965	32 BALANCES 29203 26915 24814 -21827 19205 17657 16611 15938 15018 14394 13903	YEAR 6. 1956 8. 1954 8. 1953 7. 1952 9. 1951 2. 1950 6. 1949 2. 1946 9. 1945	BALANCES 92769. 84498. 79511. 72946. 66670. 61894. 57758. 52823. 40246. 26698.
L3 SIMULA YEAR 2013 2012 2011 2010 2009 2008 2007 2006 2005 2004 2003 2002	28 ATED BALANCES 10400951. 10245220. 10055487. 9717189. 9445059. 9047394. 8717179. 8333253. 7935386. 7417044. 6879943. 6405492.	.3 YRS. ES YEAR 1994 1993 1992 1991 1990 1989 1988 1987 1986 1985 1984 1983	0.37056 BALANCES 2695264. 2346605. 2062667. 1825575. 1608406. 1394134. 1197058. 1054204. 965910. 899128. 829031. 760104.	YEAR 1975 1974 1973 1972 1971 1970 1969 1968 1967 1966 1965 1964 1963	32 BALANCES 29203 26915 24814 21827 19205 17657 16611 15938 15018 14394 13903 13420	YEAR 6. 1956 8. 1956 9. 1954 8. 1953 7. 1952 9. 1951 2. 1950 6. 1948 9. 1947 4. 1946 9. 1945	BALANCES 92769. 84498. 79511. 72946. 66670. 61894. 57758. 52823. 40246. 26698. 62118.
L3 SIMULA YEAR 2013 2012 2011 2010 2009 2008 2007 2006 2005 2004 2003 2002 2001	28 ATED BALANCI BALANCES 10400951. 10245220. 10055487. 9717189. 9445059. 9047394. 8717179. 8333253. 7935386. 7417044. 6879943. 6405492. 5968636.	.3 YRS. ES YEAR 1994 1993 1992 1991 1990 1989 1988 1987 1986 1985 1984 1983 1982	0.37056 BALANCES 2695264. 2346605. 2062667. 1825575. 1608406. 1394134. 1197058. 1054204. 965910. 899128. 829031. 760104. 692867.	YEAR 1975 1974 1973 1972 1971 1970 1969 1968 1967 1966 1965 1964 1963	32 BALANCES 29203 26915 24814 -21827 19205 17657 16611 15938 15018 14394 13903 13420 13071	YEAR 6. 1956 8. 1954 8. 1953 7. 1952 9. 1951 2. 1950 6. 1948 9. 1947 4. 1946 9. 1945	BALANCES 92769. 84498. 79511. 72946. 66670. 61894. 57758. 52823. 40246. 26698. 26118. 22747. 22220.
L3 SIMULA YEAR 2013 2012 2011 2010 2009 2008 2007 2006 2005 2004 2003 2002 2001 2000	28 ATED BALANCES 10400951. 10245220. 10055487. 9717189. 9445059. 9047394. 8717179. 8333253. 7935386. 7417044. 6879943. 6405492. 5968636. 5567305.	.3 YRS. ES YEAR 1994 1993 1992 1991 1990 1989 1988 1987 1986 1985 1984 1983 1982 1981	0.37056 BALANCES 2695264. 2346605. 2062667. 1825575. 1608406. 1394134. 1197058. 1054204. 965910. 899128. 829031. 760104. 692867. 619507.	YEAR 1975 1974 1973 1972 1971 1970 1969 1968 1967 1966 1965 1964 1963 1962	32 BALANCES 29203 26915 24814 21827 19205 17657 16611 15938 15018 14394 13903 13420 13071 12501	YEAR 6. 1956 8. 1956 9. 1954 8. 1953 7. 1952 9. 1951 2. 1950 6. 1945 9. 1947 4. 1946 9. 1945 9. 1945	BALANCES 92769. 84498. 79511. 72946. 66670. 61894. 57758. 52823. 40246. 26698. 26118. 22747. 22220. 21499.
L3 SIMULA YEAR 2013 2012 2011 2010 2009 2008 2007 2006 2005 2004 2003 2002 2001 2000 1999	28 ATED BALANCES 10400951. 10245220. 10055487. 9717189. 9445059. 9047394. 8717179. 8333253. 7935386. 7417044. 6879943. 6405492. 5968636. 5567305. 5087974.	.3 YRS. ES YEAR 1994 1993 1992 1991 1990 1989 1988 1987 1986 1985 1984 1983 1982 1981	0.37056 BALANCES 2695264. 2346605. 2062667. 1825575. 1608406. 1394134. 1197058. 1054204. 965910. 899128. 829031. 760104. 692867. 619507. 548791.	YEAR 1975 1974 1973 1972 1971 1970 1969 1968 1967 1966 1965 1964 1963 1962 1961	32 BALANCES 29203 26915 24814 21827 19205 17657 16611 15938 15018 14394 13903 13420 13071 12501 12011	YEAR 6. 1956 8. 1956 9. 1954 7. 1952 9. 1951 2. 1950 6. 1942 9. 1947 4. 1946 9. 1945 9. 1945 1. 1943	BALANCES 92769. 84498. 79511. 72946. 66670. 61894. 57758. 52823. 40246. 26698. 26118. 22747. 22220. 21499. 17274.
L3 SIMULA YEAR 2013 2012 2011 2010 2009 2008 2007 2006 2005 2004 2003 2002 2001 2000 1999 1998	28 ATED BALANCI BALANCES 10400951. 10245220. 10055487. 9717189. 9445059. 9047394. 8717179. 8333253. 7935386. 7417044. 6879943. 6405492. 5968636. 5567305. 5087974. 4604831.	.3 YRS. ES YEAR 1994 1993 1992 1991 1990 1989 1988 1987 1986 1985 1984 1983 1982 1981 1980 1979	0.37056 BALANCES 2695264. 2346605. 2062667. 1825575. 1608406. 1394134. 1197058. 1054204. 965910. 899128. 829031. 760104. 692867. 619507. 548791. 487024.	YEAR 1975 1974 1973 1972 1971 1970 1969 1968 1967 1966 1965 1964 1963 1962 1961 1960 1959	32 BALANCES 29203 26915 24814 21827 19205 17657 16611 15938 15018 14394 13903 13420 13071 12501 12011 11749	YEAR 6. 1956 8. 1956 9. 1954 7. 1952 9. 1951 2. 1950 6. 1945 9. 1947 4. 1946 9. 1945 1. 1943 2. 1942 6. 0	BALANCES 92769. 84498. 79511. 72946. 66670. 61894. 57758. 52823. 40246. 26698. 26118. 22747. 22220. 21499. 17274. 16923.
L3 SIMULA YEAR 2013 2012 2011 2010 2009 2008 2007 2006 2005 2004 2003 2002 2001 2000 1999 1998 1997	28 ATED BALANCES 10400951. 10245220. 10055487. 9717189. 9445059. 9047394. 8717179. 8333253. 7935386. 7417044. 6879943. 6405492. 5968636. 5567305. 5087974. 4604831. 4221970.	.3 YRS. ES YEAR 1994 1993 1992 1991 1990 1989 1988 1987 1986 1985 1984 1983 1982 1981 1980 1979	0.37056 BALANCES 2695264. 2346605. 2062667. 1825575. 1608406. 1394134. 1197058. 1054204. 965910. 899128. 829031. 760104. 692867. 619507. 548791. 487024. 432205.	YEAR 1975 1974 1973 1972 1971 1970 1969 1968 1967 1966 1965 1964 1963 1962 1961 1959 1958	32 BALANCES 29203 26915 24814 21827 19205 17657 16611 15938 15018 14394 13903 13420 13071 12501 12011 11749 11035	YEAR 6. 1956 8. 1956 9. 1957 1952 9. 1951 2. 1950 6. 1945 9. 1945 4. 1946 9. 1945 1. 1943 2. 1942 6. 0	BALANCES 92769. 84498. 79511. 72946. 66670. 61894. 57758. 52823. 40246. 26698. 26118. 22747. 22220. 21499. 17274. 16923. 0. 0.

DISP	MEA	N	SSD		IV	REI	·
L4	25	.9 YRS.	0.3641E	:+12	32	100.	00
SIMULA	ATED BALANC	ES					
YEAR	BALANCES	YEAR	BALANCES	YEAR	BALANCES	YEAR	BALANCES
2013	10367890.	1994	2691706.		286315		
2012	10222548.	1993	2342645.	1974	264333	3. 1955	85101.
2011	10039375.	1992	2058042.	1973	244241	1954	80017.
2010	9704546.	1991	1820088.	1972	215254	1. 1953	73371.
2009	9433654.	1990	1601956.	1971	189817	7. 1952	67024.
2008	9035968.	1989	1386713.	1970	174960). 1951	62182.
2007	8705340.	1988	1188746.	1969	164942	2. 1950	
2006	8321225.	1987	1045135.	1968	158536	5. 1949	
2005	7923673.	1986	956262.	1967	149596	5. 1948	
2004	7406172.	1985	889096.		143638	3. 1947	
2003	6870270.	1984	818816.	1965	139039	9. 1946	
2002	6397175.	1983	749899.	1964	134563	3. 1945	22766.
2001	5961638.	1982	682849.	1963	131417	7. 1944	22227,
2000	5561466.	1981	609825.	1962	125994	1. 1943	21501.
1999	5083052.	1980	539567.	1961	121271	. 1942	17274.
1998	4600576.	1979	478353.	1960	118696	5. 1941	16923.
1997	4218167.	1978	424166.	1959	111502		
1996	3678686.	1977	371395.	1958	106083	3. 0	0.
1995	3230053.	1976	317521.	1957	99906	S. C	0.
							•
DISP	MEA	N	SSD		IV	REI	
DISP		N .7 YRS.	SSD 0.3358E	+12	IV 31	REI 100.	00 .
L5		.7 YRS.		+12			00
L5 SIMULA YEAR	24 ATED BALANCE BALANCES	.7 YRS. ES YEAR	0.3358E	YEAR	31 BALANCES	100. YEAR	BALANCES
L5 SIMULA YEAR 2013	24 ATED BALANCI BALANCES 10376215.	.7 YRS. ES YEAR 1994	0.3358E BALANCES 2694477.	YEAR 1975	31 BALANCES 281886	100. YEAR 5. 1956	BALANCES 94198.
L5 SIMULA YEAR 2013 2012	24 ATED BALANC BALANCES 10376215. 10236332.	.7 YRS. ES YEAR 1994 1993	0.3358E BALANCES 2694477. 2344889.	YEAR 1975 1974	31 BALANCES 281886 260503	100. YEAR 5. 1956 3. 1955	BALANCES 94198. 85673.
L5 SIMULA YEAR 2013 2012 2011	24 ATED BALANCI BALANCES 10376215. 10236332. 10053714.	.7 YRS. ES YEAR 1994 1993 1992	0.3358E BALANCES 2694477. 2344889. 2059381.	YEAR 1975 1974 1973	31 BALANCES 281886 260503 241164	100. YEAR 5. 1956 3. 1954	BALANCES 94198. 85673. 80449.
L5 SIMULA YEAR 2013 2012 2011 2010	24 ATED BALANCES BALANCES 10376215. 10236332. 10053714. 9715352.	.7 YRS. ES YEAR 1994 1993 1992 1991	0.3358E BALANCES 2694477. 2344889. 2059381. 1820319.	YEAR 1975 1974 1973 1972	31 BALANCES 281886 260503 241164 213000	100. YEAR 5. 1956 3. 1954 4. 1953	BALANCES 94198. 85673. 80449.
L5 SIMULA YEAR 2013 2012 2011 2010 2009	24 ATED BALANCES BALANCES 10376215. 10236332. 10053714. 9715352. 9438466.	.7 YRS. ES YEAR 1994 1993 1992 1991 1990	0.3358E BALANCES 2694477. 2344889. 2059381. 1820319. 1601021.	YEAR 1975 1974 1973 1972 1971	31 BALANCES 281886 260503 241164 213000 188305	100. YEAR 5. 1956 3. 1955 1. 1954 0. 1953	BALANCES 94198. 85673. 80449. 73673. 67215.
L5 SIMULA YEAR 2013 2012 2011 2010 2009 2008	24 ATED BALANCES BALANCES 10376215. 10236332. 10053714. 9715352. 9438466. 9034262.	.7 YRS. ES YEAR 1994 1993 1992 1991 1990	0.3358E BALANCES 2694477. 2344889. 2059381. 1820319. 1601021. 1384635.	YEAR 1975 1974 1973 1972 1971 1970	31 BALANCES 281886 260503 241164 213000 188305 173981	YEAR 5. 1956 8. 1954 9. 1953 6. 1952 1. 1951	BALANCES 94198. 85673. 80449. 73673. 67215.
L5 SIMULA YEAR 2013 2012 2011 2010 2009 2008 2007	24 ATED BALANCE BALANCES 10376215. 10236332. 10053714. 9715352. 9438466. 9034262. 8698168.	.7 YRS. ES YEAR 1994 1993 1992 1991 1990 1989 1988	0.3358E BALANCES 2694477. 2344889. 2059381. 1820319. 1601021. 1384635. 1185586.	YEAR 1975 1974 1973 1972 1971 1970 1969	31 BALANCES 281886 260503 241164 213000 188305 173981 164245	YEAR 5. 1956 8. 1954 9. 1953 6. 1952 1. 1951 5. 1950	BALANCES 94198. 85673. 80449. 73673. 67215. 62290. 58036.
L5 SIMULA YEAR 2013 2012 2011 2010 2009 2008 2007 2006	24 ATED BALANCE BALANCES 10376215. 10236332. 10053714. 9715352. 9438466. 9034262. 8698168. 8310448.	.7 YRS. ES YEAR 1994 1993 1992 1991 1990 1989 1988 1987	0.3358E BALANCES 2694477. 2344889. 2059381. 1820319. 1601021. 1384635. 1185586. 1040988.	YEAR 1975 1974 1973 1972 1971 1970 1969 1968	31 BALANCES 281886 260503 241164 213000 188305 173981 164245 157938	YEAR 5. 1956 8. 1954 9. 1953 6. 1952 1. 1951 6. 1950 8. 1949	BALANCES 94198. 85673. 80449. 73673. 67215. 62290. 58036.
L5 SIMULA YEAR 2013 2012 2011 2010 2009 2008 2007 2006 2005	24 ATED BALANCES 10376215. 10236332. 10053714. 9715352. 9438466. 9034262. 8698168. 8310448. 7911252.	.7 YRS. ES YEAR 1994 1993 1992 1991 1990 1989 1988 1987 1986	0.3358E BALANCES 2694477. 2344889. 2059381. 1820319. 1601021. 1384635. 1185586. 1040988. 951257.	YEAR 1975 1974 1973 1972 1971 1970 1969 1968 1967	31 BALANCES 281886 260503 241164 213000 188305 173981 164245 157938	100. YEAR 5. 1956 8. 1954 9. 1953 6. 1952 1. 1951 6. 1950 8. 1948	BALANCES 94198. 85673. 80449. 73673. 67215. 62290. 58036. 53010. 40366.
L5 SIMULA YEAR 2013 2012 2011 2010 2009 2008 2007 2006 2005 2004	24 ATED BALANCES 10376215. 10236332. 10053714. 9715352. 9438466. 9034262. 8698168. 8310448. 7911252. 7393785.	.7 YRS. ES YEAR 1994 1993 1992 1991 1990 1989 1988 1987 1986 1985	0.3358E BALANCES 2694477. 2344889. 2059381. 1820319. 1601021. 1384635. 1185586. 1040988. 951257. 883397.	YEAR 1975 1974 1973 1972 1971 1970 1969 1968 1967	31 BALANCES 281886 260503 241164 213000 188305 173981 164245 157938 149036 143162	100. YEAR 5. 1956 8. 1954 9. 1953 6. 1952 1. 1951 6. 1948 9. 1948	BALANCES 94198. 85673. 80449. 73673. 67215. 62290. 58036. 53010. 40366. 26769.
L5 SIMULA YEAR 2013 2012 2011 2010 2009 2008 2007 2006 2005 2004 2003	24 ATED BALANCES 10376215. 10236332. 10053714. 9715352. 9438466. 9034262. 8698168. 8310448. 7911252. 7393785. 6859192.	.7 YRS. ES YEAR 1994 1993 1992 1991 1990 1989 1988 1987 1986 1985 1984	0.3358E BALANCES 2694477. 2344889. 2059381. 1820319. 1601021. 1384635. 1185586. 1040988. 951257. 883397. 812615.	YEAR 1975 1974 1973 1972 1971 1970 1969 1968 1967 1966 1965	31 BALANCES 281886 260503 241164 213000 188305 173981 164245 157938 149036 143162	100. YEAR 5. 1956 8. 1954 9. 1953 6. 1952 1. 1951 6. 1948 9. 1948	BALANCES 94198. 85673. 80449. 73673. 67215. 62290. 58036. 53010. 40366. 26769. 26157.
L5 SIMULA YEAR 2013 2012 2011 2010 2009 2008 2007 2006 2005 2004 2003 2002	24 ATED BALANCES 10376215. 10236332. 10053714. 9715352. 9438466. 9034262. 8698168. 8310448. 7911252. 7393785. 6859192. 6388247.	.7 YRS. ES YEAR 1994 1993 1992 1991 1990 1989 1988 1987 1986 1985 1984 1983	0.3358E BALANCES 2694477. 2344889. 2059381. 1820319. 1601021. 1384635. 1185586. 1040988. 951257. 883397. 812615. 743400.	YEAR 1975 1974 1973 1972 1971 1970 1969 1968 1967 1966 1965	31 BALANCES 281886 260503 241164 213000 188305 173981 164245 157938 149036 143162 138754 134582	YEAR 5. 1956 8. 1954 9. 1952 1. 1950 8. 1949 9. 1947 1. 1946 9. 1945	BALANCES 94198. 85673. 80449. 73673. 67215. 62290. 58036. 53010. 40366. 26769. 26157. 22766.
L5 SIMULA YEAR 2013 2012 2011 2010 2009 2008 2007 2006 2005 2004 2003 2002 2001	24 ATED BALANCES 10376215. 10236332. 10053714. 9715352. 9438466. 9034262. 8698168. 8310448. 7911252. 7393785. 6859192. 6388247. 5955254.	.7 YRS. ES YEAR 1994 1993 1992 1991 1990 1989 1988 1987 1986 1985 1984 1983 1982	0.3358E BALANCES 2694477. 2344889. 2059381. 1820319. 1601021. 1384635. 1185586. 1040988. 951257. 883397. 812615. 743400. 676253.	YEAR 1975 1974 1973 1972 1971 1970 1969 1968 1967 1966 1965 1964 1963	31 BALANCES 281886 260503 241164 213000 188305 173981 164245 157938 149036 143162 138754 134582 131798	YEAR 5. 1956 8. 1954 9. 1953 6. 1952 1. 1951 6. 1948 9. 1948 9. 1948 9. 1944	BALANCES 94198. 85673. 80449. 73673. 67215. 62290. 58036. 53010. 40366. 26769. 26157. 22766. 22227.
L5 SIMULA YEAR 2013 2012 2011 2010 2009 2008 2007 2006 2005 2004 2003 2002 2001 2000	24 ATED BALANCES 10376215. 10236332. 10053714. 9715352. 9438466. 9034262. 8698168. 8310448. 7911252. 7393785. 6859192. 6388247. 5955254. 5557596.	.7 YRS. ES YEAR 1994 1993 1992 1991 1990 1989 1988 1987 1986 1985 1984 1983 1982 1981	0.3358E BALANCES 2694477. 2344889. 2059381. 1820319. 1601021. 1384635. 1185586. 1040988. 951257. 883397. 812615. 743400. 676253. 603314.	YEAR 1975 1974 1972 1971 1970 1969 1968 1967 1966 1965 1964 1963 1962	31 BALANCES 281886 260503 241164 213000 188305 173981 164245 157938 149036 143162 138754 134582 131798	YEAR 5. 1956 8. 1954 9. 1953 6. 1952 1. 1954 8. 1948 9. 1948 9. 1948 9. 1948	BALANCES 94198. 85673. 80449. 73673. 67215. 62290. 58036. 53010. 40366. 26769. 26157. 22766. 22227. 21501.
L5 SIMULA YEAR 2013 2012 2011 2010 2009 2008 2007 2006 2005 2004 2003 2002 2001 2000 1999	24 ATED BALANCI BALANCES 10376215. 10236332. 10053714. 9715352. 9438466. 9034262. 8698168. 8310448. 7911252. 7393785. 6859192. 6388247. 5955254. 5557596. 5081375.	.7 YRS. ES YEAR 1994 1993 1992 1991 1990 1989 1988 1987 1986 1985 1984 1983 1982 1981	0.3358E BALANCES 2694477. 2344889. 2059381. 1820319. 1601021. 1384635. 1185586. 1040988. 951257. 883397. 812615. 743400. 676253. 603314. 533279.	YEAR 1975 1974 1973 1972 1971 1970 1969 1968 1967 1966 1965 1964 1963 1962 1961	31 BALANCES 281886 260503 241164 213000 188305 173981 164245 157938 149036 143162 138754 134582 131798 126708	YEAR 5. 1956 8. 1954 9. 1953 6. 1952 1. 1951 6. 1948 9. 1948 9. 1944 9. 1944 9. 1944	BALANCES 94198. 85673. 80449. 73673. 67215. 62290. 58036. 53010. 40366. 26769. 26157. 22766. 22227. 21501.
L5 SIMULA YEAR 2013 2012 2011 2010 2009 2008 2007 2006 2005 2004 2003 2002 2001 2000 1999 1998	24 ATED BALANCI BALANCES 10376215. 10236332. 10053714. 9715352. 9438466. 9034262. 8698168. 8310448. 7911252. 7393785. 6859192. 6388247. 5955254. 5557596. 5081375. 4600650.	7 YRS. ES YEAR 1994 1993 1992 1991 1990 1989 1988 1987 1986 1985 1984 1983 1982 1981 1980 1979	0.3358E BALANCES 2694477. 2344889. 2059381. 1820319. 1601021. 1384635. 1185586. 1040988. 951257. 883397. 812615. 743400. 676253. 603314. 533279. 472377.	YEAR 1975 1974 1973 1972 1971 1970 1969 1968 1967 1966 1965 1964 1963 1962 1961 1960	31 BALANCES 281886 260503 241164 213000 188305 173981 164245 157938 149036 143162 138754 134582 131798 126708 122212 119730	100. YEAR 5. 1956 8. 1954 9. 1953 6. 1952 1. 1950 8. 1948 9. 1944 9. 1944 9. 1942	BALANCES 94198. 85673. 80449. 73673. 67215. 62290. 58036. 53010. 40366. 26769. 26157. 22766. 22227. 21501. 17274. 16923.
L5 SIMULA YEAR 2013 2012 2011 2010 2009 2008 2007 2006 2005 2004 2003 2002 2001 2000 1999 1998 1997	24 ATED BALANCI BALANCES 10376215. 10236332. 10053714. 9715352. 9438466. 9034262. 8698168. 8310448. 7911252. 7393785. 6859192. 6388247. 5955254. 5557596. 5081375. 4600650. 4219564.	7 YRS. ES YEAR 1994 1993 1992 1991 1990 1989 1988 1987 1986 1985 1984 1983 1982 1981 1980 1979	0.3358E BALANCES 2694477. 2344889. 2059381. 1820319. 1601021. 1384635. 1185586. 1040988. 951257. 883397. 812615. 743400. 676253. 603314. 533279. 472377. 418541.	YEAR 1975 1974 1972 1971 1970 1969 1968 1967 1966 1965 1964 1963 1962 1961 1960 1959	31 BALANCES 281886 260503 241164 213000 188305 173981 164245 157938 149036 143162 138754 134582 131798 126708 122212 119730 112518	YEAR 5. 1956 8. 1954 9. 1953 6. 1952 1. 1950 8. 1948 9. 1944 9. 1942 9. 1942	BALANCES 94198. 85673. 80449. 73673. 67215. 62290. 58036. 53010. 40366. 26769. 26157. 22766. 22227. 21501. 17274. 16923. 0.
L5 SIMULA YEAR 2013 2012 2011 2010 2009 2008 2007 2006 2005 2004 2003 2002 2001 2000 1999 1998	24 ATED BALANCI BALANCES 10376215. 10236332. 10053714. 9715352. 9438466. 9034262. 8698168. 8310448. 7911252. 7393785. 6859192. 6388247. 5955254. 5557596. 5081375. 4600650.	7 YRS. ES YEAR 1994 1993 1992 1991 1990 1989 1988 1987 1986 1985 1984 1983 1982 1981 1980 1979	0.3358E BALANCES 2694477. 2344889. 2059381. 1820319. 1601021. 1384635. 1185586. 1040988. 951257. 883397. 812615. 743400. 676253. 603314. 533279. 472377.	YEAR 1975 1974 1973 1972 1971 1970 1969 1968 1967 1966 1965 1964 1963 1962 1961 1960 1959 1958	31 BALANCES 281886 260503 241164 213000 188305 173981 164245 157938 149036 143162 138754 134582 131798 126708 122212 119730	100. YEAR 5. 1956 8. 1954 9. 1953 6. 1956 1. 1956 8. 1948 9. 1947 9. 1944 9. 1944 9. 1944 9. 1944	BALANCES 94198. 85673. 80449. 73673. 67215. 62290. 58036. 53010. 40366. 26769. 26157. 22766. 22227. 21501. 17274. 16923. 0.

DISP	MEAI	N	SSD		IV	REI	
R1	41	.2 YRS.	0.1989E+	-12	23	97.	91
SIMUL	ATED BALANCE				•		
YEAR	BALANCES	YEAR	BALANCES Y	EAR	BALANCES	YEAR	BALANCES
2013	10514515.	1994	2689087.	1975	304794	. 1956	89059.
2012	10299989.	1993	2344615.	1974	280281	. 1955	81043.
2011	10064361.	1992	2064308.	1973	257623	. 1954	76352.
2010	9691374.	1991	1830446.	1972	226082	. 1953	70111.
2009	9394263.	1990	1616140.	1971	198180	. 1952	64166.
2008	8979850.	1989	1404279.	1970	181067	. 1951	. 59721.
2007	8639674.	1988	1209091.	1969	169077	. 1950	55909.
2006	8251442.	1987	1067694.	1968	160974	. 1949	51286.
2005	7853647.	1986	980647.	1967	150545	. 1948	38979.
2004	7338438.	1985	915021.	1966	143241	. 1947	25629.
2003	6806324.	1984	845946.	1965	137414	. 1946	25213.
2002	6338223.	1983	777816.	1964	131834	. 1945	22001.
2001	5908842.	1982	711098.	1963	127741	. 1944	21623.
2000	5515885.	1981	637922.	1962	121572	. 1943	21050.
1999	5045300.	1980	567015.	1961	116340	. 1942	16956.
1998	4570690.	1979	504706.	1960	113517	. 1941	16720.
1997	4196160.	1978	449040.	1959	106304	. 0	0.
1996	3664084.	1977	394444.	1958	101037	. 0	0.
1995	3221966.	1976	338410.	1957	95132	. 0	0.
					•		
DISP	MEA	4 .	SSD		IV .	REI	
R2	32	.2 YRS.	SSD 0.2292E+	· 1 2	IV . 25	REI 100.	00
R2 SIMUL	32 ATED BALANCI	.2 YRS.	0.2292E+		25	100.	
R2 SIMUL YEAR	32 ATED BALANCI BALANCES	.2 YRS. ES YEAR	0.2292E+	ZEAR	25 BALANCES	100. YEAR	BALANCES
R2 SIMUL YEAR 2013	32 ATED BALANCI BALANCES 10462192.	.2 YRS. ES YEAR 1994	0.2292E+BALANCES Y 2681775.	EAR 1975	25 BALANCES 301216	100. YEAR . 1956	BALANCES 90516.
R2 SIMUL YEAR 2013 2012	32 ATED BALANCI BALANCES 10462192. 10269620.	.2 YRS. ES YEAR 1994 1993	0.2292E+BALANCES Y 2681775. 2335878.	EAR 1975 1974	25 BALANCES 301216 277382	100. YEAR . 1956 . 1955	BALANCES 90516. 82395.
R2 SIMUL YEAR 2013 2012 2011	32 ATED BALANCE BALANCES 10462192. 10269620. 10051580.	.2 YRS. ES YEAR 1994 1993 1992	0.2292E+BALANCES Y 2681775. 2335878. 2054566.	EAR 1975 1974 1973	25 BALANCES 301216 277382 255353	100. YEAR . 1956 . 1955	BALANCES 5 90516. 5 82395. 77592.
R2 SIMUL YEAR 2013 2012 2011 2010	32 ATED BALANCE BALANCES 10462192. 10269620. 10051580. 9692382.	.2 YRS. ES YEAR 1994 1993 1992	0.2292E+BALANCES Y 2681775. 2335878. 2054566. 1820016.	ZEAR 1975 1974 1973 1972	25 BALANCES 301216 277382 255353 224410	100. YEAR . 1956 . 1954 . 1953	BALANCES 5 90516. 6 82395. 77592. 71232.
R2 SIMUL YEAR 2013 2012 2011 2010 2009	32 ATED BALANCE BALANCES 10462192. 10269620. 10051580. 9692382. 9405674.	.2 YRS. ES YEAR 1994 1993 1992 1991 1990	0.2292E+BALANCES Y 2681775. 2335878. 2054566. 1820016. 1605294.	EAR 1975 1974 1973 1972 1971	25 BALANCES 301216 277382 255353 224410 197088	100. YEAR . 1956 . 1954 . 1953 . 1952	BALANCES 90516. 82395. 77592. 71232. 65167.
R2 SIMUL YEAR 2013 2012 2011 2010 2009 2008	32 ATED BALANCE BALANCES 10462192. 10269620. 10051580. 9692382. 9405674. 8998653.	.2 YRS. ES YEAR 1994 1993 1992 1991 1990	0.2292E+BALANCES Y 2681775. 2335878. 2054566. 1820016. 1605294. 1393309.	EAR 1975 1974 1973 1972 1971 1970	25 BALANCES 301216 277382 255353 224410 197088 180521	100. YEAR . 1956 . 1954 . 1953 . 1952 . 1951	BALANCES 90516. 82395. 77592. 71232. 65167. 60599.
R2 SIMUL YEAR 2013 2012 2011 2010 2009 2008 2007	32 ATED BALANCE BALANCES 10462192. 10269620. 10051580. 9692382. 9405674. 8998653. 8663246.	.2 YRS. YEAR 1994 1993 1992 1991 1990 1989 1988	0.2292E+BALANCES Y 2681775. 2335878. 2054566. 1820016. 1605294. 1393309. 1198307.	YEAR 1975 1974 1973 1972 1971 1970 1969	25 BALANCES 301216 277382 255353 224410 197088 180521 169021	100. YEAR . 1956 . 1954 . 1953 . 1952 . 1951	BALANCES 90516. 82395. 77592. 71232. 65167. 60599. 56662.
R2 SIMUL YEAR 2013 2012 2011 2010 2009 2008 2007 2006	32 ATED BALANCE BALANCES 10462192. 10269620. 10051580. 9692382. 9405674. 8998653. 8663246. 8277424.	.2 YRS. YEAR 1994 1993 1992 1991 1990 1989 1988 1987	0.2292E+ BALANCES S 2681775. 2335878. 2054566. 1820016. 1605294. 1393309. 1198307. 1057329.	EAR 1975 1974 1973 1972 1971 1970 1969 1968	25 BALANCES 301216 277382 255353 224410 197088 180521 169021 161342	100. YEAR . 1956 . 1954 . 1953 . 1952 . 1951 . 1949	BALANCES 90516. 82395. 77592. 71232. 65167. 60599. 56662.
R2 SIMUL YEAR 2013 2012 2011 2010 2009 2008 2007 2006 2005	32 ATED BALANCE BALANCES 10462192. 10269620. 10051580. 9692382. 9405674. 8998653. 8663246. 8277424. 7880083.	.2 YRS. YEAR 1994 1993 1992 1991 1990 1989 1988 1987 1986	0.2292E+ BALANCES S 2681775. 2335878. 2054566. 1820016. 1605294. 1393309. 1198307. 1057329. 970786.	EAR 1975 1974 1973 1972 1971 1970 1969 1968 1967	25 BALANCES 301216 277382 255353 224410 197088 180521 169021 161342 151276	100. YEAR . 1956 . 1954 . 1953 . 1952 . 1951 . 1948	BALANCES 90516. 82395. 77592. 71232. 65167. 60599. 56662. 51914. 39499.
R2 SIMUL YEAR 2013 2012 2011 2010 2009 2008 2007 2006 2005 2004	32 ATED BALANCE BALANCES 10462192. 10269620. 10051580. 9692382. 9405674. 8998653. 8663246. 8277424. 7880083. 7363877.	.2 YRS. YEAR 1994 1993 1992 1991 1990 1989 1988 1987 1986 1985	0.2292E+ BALANCES S 2681775. 2335878. 2054566. 1820016. 1605294. 1393309. 1198307. 1057329. 970786. 905649.	EAR 1975 1974 1973 1972 1971 1970 1969 1968 1967	25 BALANCES 301216 277382 255353 224410 197088 180521 169021 161342 151276 144276	100. YEAR . 1956 . 1954 . 1953 . 1952 . 1951 . 1948 . 1948	BALANCES 90516. 82395. 77592. 71232. 65167. 60599. 56662. 51914. 39499. 26074.
R2 SIMUL YEAR 2013 2012 2011 2010 2009 2008 2007 2006 2005 2004 2003	32 ATED BALANCE BALANCES 10462192. 10269620. 10051580. 9692382. 9405674. 8998653. 8663246. 8277424. 7880083. 7363877. 6829829.	.2 YRS. YEAR 1994 1993 1992 1991 1990 1989 1988 1987 1986 1985 1984	0.2292E+ BALANCES S 2681775. 2335878. 2054566. 1820016. 1605294. 1393309. 1198307. 1057329. 970786. 905649. 837037.	EAR 1975 1974 1973 1972 1971 1970 1969 1968 1967 1966	25 BALANCES 301216 277382 255353 224410 197088 180521 169021 161342 151276 144276 138694	100. YEAR . 1956 . 1954 . 1953 . 1952 . 1951 . 1948 . 1948 . 1946	BALANCES 90516. 82395. 77592. 71232. 65167. 60599. 56662. 51914. 39499. 26074.
R2 SIMUL YEAR 2013 2012 2011 2010 2009 2008 2007 2006 2005 2004 2003 2002	32 ATED BALANCE BALANCES 10462192. 10269620. 10051580. 9692382. 9405674. 8998653. 8663246. 8277424. 7880083. 7363877. 6829829. 6359051.	.2 YRS. YEAR 1994 1993 1992 1991 1990 1989 1988 1987 1986 1985 1984 1983	0.2292E+ BALANCES S 2681775. 2335878. 2054566. 1820016. 1605294. 1393309. 1198307. 1057329. 970786. 905649. 837037. 769368.	YEAR 1975 1974 1973 1972 1971 1970 1969 1968 1967 1966 1965	25 BALANCES 301216 277382 255353 224410 197088 180521 169021 161342 151276 144276 138694 133301	100. YEAR . 1956 . 1954 . 1953 . 1952 . 1951 . 1948 . 1948 . 1946 . 1945	BALANCES 90516. 82395. 77592. 71232. 65167. 60599. 56662. 51914. 39499. 26074. 525600.
R2 SIMUL YEAR 2013 2012 2011 2010 2009 2008 2007 2006 2005 2004 2003 2002 2001	32 ATED BALANCE BALANCES 10462192. 10269620. 10051580. 9692382. 9405674. 8998653. 8663246. 8277424. 7880083. 7363877. 6829829. 6359051. 5926334.	.2 YRS. YEAR 1994 1993 1992 1991 1990 1989 1988 1987 1986 1985 1984 1983 1982	0.2292E+ BALANCES S 2681775. 2335878. 2054566. 1820016. 1605294. 1393309. 1198307. 1057329. 970786. 905649. 837037. 769368. 703122.	YEAR 1975 1974 1973 1972 1971 1970 1969 1968 1967 1966 1965 1964	25 BALANCES 301216 277382 255353 224410 197088 180521 169021 161342 151276 144276 138694 133301 129340	100. YEAR . 1956 . 1954 . 1953 . 1952 . 1951 . 1948 . 1944 . 1944 . 1944	BALANCES 90516. 82395. 77592. 71232. 65167. 60599. 56662. 51914. 39499. 26074. 525600. 22328.
R2 SIMUL YEAR 2013 2012 2011 2010 2009 2008 2007 2006 2005 2004 2003 2002 2001 2000	32 ATED BALANCI BALANCES 10462192. 10269620. 10051580. 9692382. 9405674. 8998653. 8663246. 8277424. 7880083. 7363877. 6829829. 6359051. 5926334. 5529489.	2 YRS. YEAR 1994 1993 1992 1991 1990 1989 1988 1987 1986 1985 1984 1983 1982 1981	0.2292E+ BALANCES S 2681775. 2335878. 2054566. 1820016. 1605294. 1393309. 1198307. 1057329. 970786. 905649. 837037. 769368. 703122. 630450.	YEAR 1975 1974 1973 1972 1971 1970 1968 1967 1966 1965 1964 1963	25 BALANCES 301216 277382 255353 224410 197088 180521 169021 161342 151276 144276 138694 133301 129340 123254	100. YEAR . 1956 . 1954 . 1953 . 1952 . 1951 . 1948 . 1946 . 1945 . 1944	BALANCES 90516. 82395. 77592. 71232. 65167. 60599. 56662. 51914. 39499. 26074. 25600. 22328. 21893.
R2 SIMUL YEAR 2013 2012 2011 2010 2009 2008 2007 2006 2005 2004 2003 2002 2001 2000 1999	32 ATED BALANCI BALANCES 10462192. 10269620. 10051580. 9692382. 9405674. 8998653. 8663246. 8277424. 7880083. 7363877. 6829829. 6359051. 5926334. 5529489. 5054750.	2 YRS. YEAR 1994 1993 1992 1991 1990 1989 1988 1987 1986 1985 1984 1983 1982 1981 1980	0.2292E+ BALANCES S 2681775. 2335878. 2054566. 1820016. 1605294. 1393309. 1198307. 1057329. 970786. 905649. 837037. 769368. 703122. 630450. 560103.	YEAR 1975 1974 1973 1972 1971 1970 1968 1967 1966 1965 1964 1963 1962	25 BALANCES 301216 277382 255353 224410 197088 180521 169021 161342 151276 144276 138694 133301 129340 123254 118063	100. YEAR . 1956 . 1954 . 1953 . 1952 . 1954 . 1948 . 1945 . 1944 . 1944	BALANCES 90516. 82395. 77592. 71232. 65167. 60599. 56662. 51914. 39499. 26074. 25600. 22328. 21893. 21259.
R2 SIMUL YEAR 2013 2012 2011 2010 2009 2008 2007 2006 2005 2004 2003 2002 2001 2000 1999 1998	32 ATED BALANCI BALANCES 10462192. 10269620. 10051580. 9692382. 9405674. 8998653. 8663246. 8277424. 7880083. 7363877. 6829829. 6359051. 5926334. 5529489. 5054750. 4576064.	2 YRS. YEAR 1994 1993 1992 1991 1990 1989 1988 1987 1986 1985 1984 1983 1982 1981 1980 1979	0.2292E+ BALANCES S 2681775. 2335878. 2054566. 1820016. 1605294. 1393309. 1198307. 1057329. 970786. 905649. 837037. 769368. 703122. 630450. 560103. 498400.	YEAR 1975 1974 1973 1972 1971 1969 1968 1967 1966 1965 1964 1963 1961 1960	25 BALANCES 301216 277382 255353 224410 197088 180521 169021 161342 151276 144276 138694 133301 129340 123254 118063 115241	100. YEAR . 1956 . 1954 . 1953 . 1952 . 1954 . 1948 . 1944 . 1944 . 1944	BALANCES 90516. 82395. 77592. 71232. 65167. 60599. 56662. 51914. 39499. 26074. 25600. 22328. 21893. 21259. 17109. 16821.
R2 SIMUL YEAR 2013 2012 2011 2010 2009 2008 2007 2006 2005 2004 2003 2002 2001 2000 1999 1998 1997	32 ATED BALANCI BALANCES 10462192. 10269620. 10051580. 9692382. 9405674. 8998653. 8663246. 8277424. 7880083. 7363877. 6829829. 6359051. 5926334. 5529489. 5054750. 4576064. 4197565.	.2 YRS. YEAR 1994 1993 1992 1991 1990 1989 1988 1987 1986 1985 1984 1983 1982 1981 1980 1979 1978	0.2292E+ BALANCES S 2681775. 2335878. 2054566. 1820016. 1605294. 1393309. 1198307. 1057329. 970786. 905649. 837037. 769368. 703122. 630450. 560103. 498400. 443374.	YEAR 1975 1974 1973 1972 1971 1970 1968 1967 1966 1965 1964 1963 1961 1960 1959	25 BALANCES 301216 277382 255353 224410 197088 180521 169021 161342 151276 144276 138694 133301 129340 123254 118063 115241 107995	100. YEAR . 1956 . 1954 . 1953 . 1952 . 1954 . 1948 . 1945 . 1944 . 1944 . 1944	BALANCES 90516. 82395. 77592. 71232. 65167. 60599. 56662. 51914. 39499. 26074. 25600. 22328. 21893. 21259. 17109. 16821.
R2 SIMUL YEAR 2013 2012 2011 2010 2009 2008 2007 2006 2005 2004 2003 2002 2001 2000 1999 1998	32 ATED BALANCI BALANCES 10462192. 10269620. 10051580. 9692382. 9405674. 8998653. 8663246. 8277424. 7880083. 7363877. 6829829. 6359051. 5926334. 5529489. 5054750. 4576064.	2 YRS. YEAR 1994 1993 1992 1991 1990 1989 1988 1987 1986 1985 1984 1983 1982 1981 1980 1979	0.2292E+ BALANCES S 2681775. 2335878. 2054566. 1820016. 1605294. 1393309. 1198307. 1057329. 970786. 905649. 837037. 769368. 703122. 630450. 560103. 498400.	YEAR 1975 1974 1973 1972 1971 1969 1968 1967 1966 1965 1964 1963 1961 1960	25 BALANCES 301216 277382 255353 224410 197088 180521 169021 161342 151276 144276 138694 133301 129340 123254 118063 115241	100. YEAR . 1956 . 1954 . 1953 . 1952 . 1954 . 1948 . 1945 . 1944 . 1944 . 1944	BALANCES 90516. 82395. 77592. 71232. 65167. 60599. 56662. 51914. 39499. 26074. 25600. 22328. 21893. 21259. 17109. 16821. 0. 0.

DISP	MEA	N	SSD		IV	REI	
R3		.0 YRS.	0.3130E	+12	29	100.00	
	ATED BALANC						
YEAR	BALANCES	YEAR		YEAR			LANCES
2013	10422951.	1994	2685736.	1975	294956.		92104.
2012	10252554.	1993	2337008.	1974	272080.		83848.
2011	10052151.	1992	2053191.	1973	250994.		78904.
2010 2009	9706724.	1991	1816428. 1599789.	1972 1971	220979.		72400. 66193.
2009	9430443. 9030939.	1990 1989	1386223.	1971	194563. 178854.		61486.
2007	8700532.	1988	1190000.	1969	168135.		57415.
2007	8317477.	1987	1048119.	1968	161144.		52538.
2005	7921019.	1986	960896.	1967	151668.		40011.
2003	7404232.	1985	895240.	1966	145158.		26503.
2004	6868535.	1984	826281.	1965	139965.		25960.
2003	6395216.	1983	758453.	1964	134865.		22624.
2002	5959167.	1982	692244.	1963	131107.		22128.
2001	5558337.	1981	619806.	1962	125145.		21435.
1999	5079226.	1981	549882.	1961	120013.		17233.
1998	4596070.	1979	488764.	1960	117190.		16900.
1997	4213069.	1978	434448.	1959	109897.		0.
1996	3673094.	1977	381333.	1958	104491.		0.
1995	3224135.	1976	326905.	1957	98399.		0.
1993	J2241JJ.	1370	520905.	1907	90399.	Ü	0.
DISP	MEA	N	SSD		IV	REI	
DISP R4		N .8 YRS.	SSD 0.3594E	+12	IV 32	REI 100.00	
R4 SIMUL	25 ATED BALANC	.8 YRS. ES	0.3594E	+12	32	100.00	
R4 SIMULA YEAR	25	.8 YRS. ES YEAR	0.3594E BALANCES	YEAR	32	100.00 EAR BA	LANCES
R4 SIMULA YEAR .2013	25 ATED BALANCI BALANCES 10380847.	.8 YRS. ES YEAR 1994	0.3594E BALANCES 2690013.	YEAR 1975	32 BALANCES Y 288100.	100.00 EAR BA 1956	93212.
R4 SIMULA YEAR 2013 2012	25 ATED BALANC BALANCES 10380847. 10225145.	.8 YRS. ES YEAR 1994 1993	0.3594E BALANCES 2690013. 2340084.	YEAR 1975 1974	32 BALANCES Y 288100. 266080.	100.00 EAR BA 1956 1955	93212. 84844.
R4 SIMULA YEAR 2013 2012 2011	25 ATED BALANCI BALANCES 10380847. 10225145. 10034813.	.8 YRS. ES YEAR 1994 1993 1992	0.3594E BALANCES 2690013. 2340084. 2054895.	YEAR 1975 1974 1973	32 BALANCES Y 288100. 266080. 245785.	100.00 EAR BA 1956 1955 1954	93212. 84844. 79782.
R4 SIMULA YEAR 2013 2012 2011 2010	25 ATED BALANCI BALANCES 10380847. 10225145. 10034813. 9696267.	.8 YRS. ES YEAR 1994 1993 1992	0.3594E BALANCES 2690013. 2340084. 2054895. 1816635.	YEAR 1975 1974 1973 1972	32 BALANCES Y 288100. 266080. 245785. 216477.	100.00 TEAR BA 1956 1955 1954 1953	93212. 84844. 79782. 73159.
R4 SIMULA YEAR 2013 2012 2011 2010 2009	25 ATED BALANCES BALANCES 10380847. 10225145. 10034813. 9696267. 9424770.	.8 YRS. ES YEAR 1994 1993 1992 1991	0.3594E BALANCES 2690013. 2340084. 2054895. 1816635. 1598436.	YEAR 1975 1974 1973 1972 1971	32 BALANCES Y 288100. 266080. 245785. 216477. 190707.	100.00 TEAR BA 1956 1955 1954 1953 1952	93212. 84844. 79782. 73159. 66836.
R4 SIMULA YEAR .2013 2012 2011 2010 2009 2008	25 ATED BALANCES BALANCES 10380847. 10225145. 10034813. 9696267. 9424770. 9028695.	.8 YRS. ES YEAR 1994 1993 1992 1991 1990	0.3594E BALANCES 2690013. 2340084. 2054895. 1816635. 1598436. 1383319.	YEAR 1975 1974 1973 1972 1971 1970	32 BALANCES Y 288100. 266080. 245785. 216477. 190707. 175634.	100.00 TEAR BA 1956 1955 1954 1953 1952 1951	93212. 84844. 79782. 73159. 66836. 62021.
R4 SIMULA YEAR .2013 2012 2011 2010 2009 2008 2007	25 ATED BALANCES BALANCES 10380847. 10225145. 10034813. 9696267. 9424770. 9028695. 8700803.	.8 YRS. ES YEAR 1994 1993 1992 1991 1990 1989 1988	0.3594E BALANCES 2690013. 2340084. 2054895. 1816635. 1598436. 1383319. 1185623.	YEAR 1975 1974 1973 1972 1971 1970	32 BALANCES Y 288100. 266080. 245785. 216477. 190707. 175634. 165586.	100.00 TEAR BA 1956 1955 1954 1953 1952 1951 1950	93212. 84844. 79782. 73159. 66836. 62021. 57851.
R4 SIMULA YEAR 2013 2012 2011 2010 2009 2008 2007 2006	25 ATED BALANCES 10380847. 10225145. 10034813. 9696267. 9424770. 9028695. 8700803. 8319602.	.8 YRS. ES YEAR 1994 1993 1992 1991 1990 1989 1988 1987	0.3594E BALANCES 2690013. 2340084. 2054895. 1816635. 1598436. 1383319. 1185623. 1042380.	YEAR 1975 1974 1973 1972 1971 1970 1969	32 BALANCES 1 288100. 266080. 245785. 216477. 190707. 175634. 165586. 159310.	100.00 TEAR BA 1956 1955 1954 1953 1952 1951 1950 1949	93212. 84844. 79782. 73159. 66836. 62021. 57851. 52885.
R4 SIMULA YEAR 2013 2012 2011 2010 2009 2008 2007 2006 2005	25 ATED BALANCES 10380847. 10225145. 10034813. 9696267. 9424770. 9028695. 8700803. 8319602. 7924520.	.8 YRS. ES YEAR 1994 1993 1992 1991 1990 1989 1988 1987 1986	0.3594E BALANCES 2690013. 2340084. 2054895. 1816635. 1598436. 1383319. 1185623. 1042380. 953927.	YEAR 1975 1974 1973 1972 1971 1970 1969 1968 1967	32 BALANCES 1 288100. 266080. 245785. 216477. 190707. 175634. 165586. 159310. 150563.	100.00 TEAR BA 1956 1955 1954 1953 1952 1951 1950 1949 1948	93212. 84844. 79782. 73159. 66836. 62021. 57851. 52885. 40283.
R4 SIMULA YEAR 2013 2012 2011 2010 2009 2008 2007 2006 2005 2004	25 ATED BALANCES 10380847. 10225145. 10034813. 9696267. 9424770. 9028695. 8700803. 8319602. 7924520. 7408764.	.8 YRS. ES YEAR 1994 1993 1992 1991 1990 1989 1988 1987 1986 1985	0.3594E BALANCES 2690013. 2340084. 2054895. 1816635. 1598436. 1383319. 1185623. 1042380. 953927. 887203.	YEAR 1975 1974 1973 1972 1971 1970 1969 1968 1967	32 BALANCES 2 288100. 266080. 245785. 216477. 190707. 175634. 165586. 159310. 150563. 144752.	100.00 TEAR BA 1956 1955 1954 1953 1952 1951 1950 1949 1948 1947	93212. 84844. 79782. 73159. 66836. 62021. 57851. 52885. 40283. 26715.
R4 SIMULA YEAR 2013 2012 2011 2010 2009 2008 2007 2006 2005 2004 2003	25 ATED BALANCES 10380847. 10225145. 10034813. 9696267. 9424770. 9028695. 8700803. 8319602. 7924520. 7408764. 6873864.	.8 YRS. ES YEAR 1994 1993 1992 1991 1990 1989 1988 1987 1986 1985 1984	0.3594E BALANCES 2690013. 2340084. 2054895. 1816635. 1598436. 1383319. 1185623. 1042380. 953927. 887203. 817373.	YEAR 1975 1974 1973 1972 1971 1970 1969 1968 1966 1965	32 BALANCES 288100. 288100. 266080. 245785. 216477. 190707. 175634. 165586. 159310. 150563. 144752. 140173.	100.00 TEAR BA 1956 1955 1954 1953 1952 1951 1950 1949 1948 1947	93212. 84844. 79782. 73159. 66836. 62021. 57851. 52885. 40283. 26715. 26123.
R4 SIMULA YEAR 2013 2012 2011 2010 2009 2008 2007 2006 2005 2004 2003 2002	25 ATED BALANCES 10380847. 10225145. 10034813. 9696267. 9424770. 9028695. 8700803. 8319602. 7924520. 7408764. 6873864. 6401149.	.8 YRS. ES YEAR 1994 1993 1992 1991 1990 1989 1988 1987 1986 1985 1984 1983	0.3594E BALANCES 2690013. 2340084. 2054895. 1816635. 1598436. 1383319. 1185623. 1042380. 953927. 887203. 817373. 748905.	YEAR 1975 1974 1973 1972 1971 1970 1969 1968 1967 1966 1965	32 BALANCES 2 288100. 266080. 245785. 216477. 190707. 175634. 165586. 159310. 150563. 144752. 140173. 135561.	100.00 TEAR BA 1956 1955 1954 1953 1952 1951 1950 1949 1948 1947 1946 1945	93212. 84844. 79782. 73159. 66836. 62021. 57851. 52885. 40283. 26715. 26123.
R4 SIMULA YEAR 2013 2012 2011 2010 2009 2008 2007 2006 2005 2004 2003 2002 2001	25 ATED BALANCES 10380847. 10225145. 10034813. 9696267. 9424770. 9028695. 8700803. 8319602. 7924520. 7408764. 6873864. 6401149. 5965534.	.8 YRS. ES YEAR 1994 1993 1992 1991 1990 1989 1988 1987 1986 1985 1984 1983 1982	0.3594E BALANCES 2690013. 2340084. 2054895. 1816635. 1598436. 1383319. 1185623. 1042380. 953927. 887203. 817373. 748905. 682292.	YEAR 1975 1974 1973 1972 1971 1970 1969 1968 1967 1966 1965 1964	32 BALANCES 2 288100. 266080. 245785. 216477. 190707. 175634. 165586. 159310. 150563. 144752. 140173. 135561. 132144.	100.00 TEAR BA 1956 1955 1954 1953 1952 1951 1950 1949 1948 1947 1946 1945	93212. 84844. 79782. 73159. 66836. 62021. 57851. 52885. 40283. 26715. 26123. 22745.
R4 SIMULA YEAR 2013 2012 2011 2010 2009 2008 2007 2006 2005 2004 2003 2002 2001 2000	25 ATED BALANCES 10380847. 10225145. 10034813. 9696267. 9424770. 9028695. 8700803. 8319602. 7924520. 7408764. 6873864. 6401149. 5965534. 5564980.	.8 YRS. YEAR 1994 1993 1992 1991 1990 1989 1988 1987 1986 1985 1984 1983 1982 1981	0.3594E BALANCES 2690013. 2340084. 2054895. 1816635. 1598436. 1383319. 1185623. 1042380. 953927. 887203. 817373. 748905. 682292. 609694.	YEAR 1975 1974 1973 1972 1971 1970 1969 1968 1967 1966 1965 1964 1963	32 BALANCES 288100. 288100. 266080. 245785. 216477. 190707. 175634. 165586. 159310. 150563. 144752. 140173. 135561. 132144. 126384.	100.00 TEAR BA 1956 1955 1954 1953 1952 1951 1950 1949 1948 1947 1946 1945 1944 1943	93212. 84844. 79782. 73159. 66836. 62021. 57851. 52885. 40283. 26715. 26123. 22745. 22214.
R4 SIMULA YEAR 2013 2012 2011 2010 2009 2008 2007 2006 2005 2004 2003 2002 2001 2000 1999	25 ATED BALANCES 10380847. 10225145. 10034813. 9696267. 9424770. 9028695. 8700803. 8319602. 7924520. 7408764. 6873864. 6401149. 5965534. 5564980. 5086012.	.8 YRS. ES YEAR 1994 1993 1992 1991 1990 1989 1988 1987 1986 1985 1984 1983 1982 1981	0.3594E BALANCES 2690013. 2340084. 2054895. 1816635. 1598436. 1383319. 1185623. 1042380. 953927. 887203. 817373. 748905. 682292. 609694. 539848.	YEAR 1975 1974 1973 1972 1971 1970 1969 1968 1967 1966 1965 1964 1963 1962	32 BALANCES 2 288100 266080 245785 216477 190707 175634 165586 159310 150563 144752 140173 135561 132144 126384 121347	100.00 TEAR BA 1956 1955 1954 1953 1952 1951 1950 1949 1948 1947 1946 1945 1944 1943	93212. 84844. 79782. 73159. 66836. 62021. 57851. 52885. 40283. 26715. 26123. 22745. 22214. 21494. 17270.
R4 SIMULA YEAR 2013 2012 2011 2010 2009 2008 2007 2006 2005 2004 2003 2002 2001 2000 1999 1998	25 ATED BALANCI BALANCES 10380847. 10225145. 10034813. 9696267. 9424770. 9028695. 8700803. 8319602. 7924520. 7408764. 6873864. 6401149. 5965534. 5564980. 5086012. 4602862.	.8 YRS. YEAR 1994 1993 1992 1991 1990 1989 1988 1987 1986 1985 1984 1983 1982 1981 1980 1979	0.3594E BALANCES 2690013. 2340084. 2054895. 1816635. 1598436. 1383319. 1185623. 1042380. 953927. 887203. 817373. 748905. 682292. 609694. 539848. 479036.	YEAR 1975 1974 1973 1972 1971 1970 1969 1968 1967 1966 1965 1964 1963 1962 1961	32 BALANCES 288100. 266080. 245785. 216477. 190707. 175634. 165586. 159310. 150563. 144752. 140173. 135561. 132144. 126384. 121347. 118550.	100.00 TEAR BA 1956 1955 1954 1952 1951 1950 1949 1948 1947 1946 1945 1944 1943 1942	93212. 84844. 79782. 73159. 66836. 62021. 57851. 52885. 40283. 26715. 26123. 22745. 22214. 21494. 17270. 16921.
R4 SIMULY YEAR 2013 2012 2011 2010 2009 2008 2007 2006 2005 2004 2003 2002 2001 2000 1999 1998 1997	25 ATED BALANCI BALANCES 10380847. 10225145. 10034813. 9696267. 9424770. 9028695. 8700803. 8319602. 7924520. 7408764. 6873864. 6401149. 5965534. 5564980. 5086012. 4602862. 4219637.	.8 YRS. YEAR 1994 1993 1992 1991 1990 1989 1988 1987 1986 1985 1984 1983 1982 1981 1980 1979 1978	0.3594E BALANCES 2690013. 2340084. 2054895. 1816635. 1598436. 1383319. 1185623. 1042380. 953927. 887203. 817373. 748905. 682292. 609694. 539848. 479036. 425232.	YEAR 1975 1974 1973 1972 1971 1970 1969 1968 1967 1966 1965 1964 1963 1960 1959	32 BALANCES 288100. 266080. 245785. 216477. 190707. 175634. 165586. 159310. 150563. 144752. 140173. 135561. 132144. 126384. 121347. 118550. 111238.	100.00 TEAR BA 1956 1955 1954 1953 1952 1951 1950 1949 1948 1947 1946 1945 1944 1943 1942 1941 0	93212. 84844. 79782. 73159. 66836. 62021. 57851. 52885. 40283. 26715. 26123. 22745. 22214. 21494. 17270. 16921. 0.
R4 SIMULA YEAR 2013 2012 2011 2010 2009 2008 2007 2006 2005 2004 2003 2002 2001 2000 1999 1998	25 ATED BALANCI BALANCES 10380847. 10225145. 10034813. 9696267. 9424770. 9028695. 8700803. 8319602. 7924520. 7408764. 6873864. 6401149. 5965534. 5564980. 5086012. 4602862.	.8 YRS. YEAR 1994 1993 1992 1991 1990 1989 1988 1987 1986 1985 1984 1983 1982 1981 1980 1979	0.3594E BALANCES 2690013. 2340084. 2054895. 1816635. 1598436. 1383319. 1185623. 1042380. 953927. 887203. 817373. 748905. 682292. 609694. 539848. 479036.	YEAR 1975 1974 1973 1972 1971 1970 1969 1968 1967 1966 1965 1964 1963 1962 1961	32 BALANCES 288100. 266080. 245785. 216477. 190707. 175634. 165586. 159310. 150563. 144752. 140173. 135561. 132144. 126384. 121347. 118550.	100.00 TEAR BA 1956 1955 1954 1953 1952 1951 1950 1949 1948 1947 1946 1945 1944 1943 1942 1941 0	93212. 84844. 79782. 73159. 66836. 62021. 57851. 52885. 40283. 26715. 26123. 22745. 22214. 21494. 17270. 16921.

DISP	MEA	N	SSD		IV	REI	
R5	24	.6 YRS.	0.3315	E+12	30	100.	00
SIMUL	ATED BALANCI	ES					
YEAR	BALANCES	YEAR	BALANCES	YEAR	BALANCES	YEAR	BALANCES
2013	10415184.	1994	2697967	. 1975	28273	1. 1956	94230.
2012	10264903.	1993	2347407	. 1974	26179	4. 1955	85671.
2011	10072995.	1992	2061105	. 1973	24258	7. 1954	80432.
2010	9727955.	1991	1821391	. 1972	21418	7. 1953	73655.
2009	9447398.	1990	1601544	. 1971	18903	8. 1952	67203.
2008	9041920.	1989	1384702	. 1970	17427	1. 1951	62285.
2007	8705935.	1988	1185308	. 1969	16427	5. 1950	58034.
2006	8318896.	1987	1040495	. 1968	15796	4. 1949	53010.
2005	7920519.	1986	950670		14929	1. 1948	
2004	7403727.	1985	882819	. 1966	14376	7. 1947	26769.
2003	6869405.	1984	812123	. 1965	13967	0. 1946	26157.
2002	6398188.	1983	743021	. 1964	13564	4. 1945	
2001	5964508.	1982	675962	. 1963	13280	3. 1944	22227.
2000	5566054.	1981	603049	. 1962	12751	3. 1943	21501.
1999	5089159.	1980	532984	1961	12278	0. 1942	17274.
1998	4607871.	1979	472038	1960	12010	5. 1941	16923.
1997	4226138.	1978	418216	. 1959	11276		
1996	3686693.	1977	365996	. 1958	10717	4. 0	
1995	3237451.	1976	312930	. 1957	10082	1. 0	0.
DISP	MEA	N.	SSD		IV	REI	
DISP O1		N .0 YRS.	SSD 0.1831	E+12	IV 22	REI 63.	17
01		.0 YRS.		E+12			17
01	59	.0 YRS.		YEAR		63. YEAR	BALANCES
O1 SIMUL	59 ATED BALANCI	.0 YRS. ES	0.1831	YEAR	22	63. YEAR 7. 1956	BALANCES 88281.
01 SIMUL YEAR 2013 2012	59 ATED BALANCI BALANCES	.0 YRS. ES YEAR 1994 1993	0.1831	YEAR . 1975 . 1974	22 BALANCES	63. YEAR 7. 1956 3. 1955	BALANCES 88281. 80321.
01 SIMUL YEAR 2013 2012 2011	59 ATED BALANCI BALANCES 10544537.	.0 YRS. ES YEAR 1994 1993 1992	0.1831H BALANCES 2691318	YEAR 1975 1974	22 BALANCES 30541	63. YEAR 7. 1956 3. 1955	BALANCES 88281. 80321. 75689.
01 SIMUL YEAR 2013 2012 2011 2010	59 ATED BALANCI BALANCES 10544537. 10319585. 10075481. 9695693.	.0 YRS. ES YEAR 1994 1993 1992 1991	0.1831E BALANCES 2691318 2347340 2067338 1833656	YEAR 1975 1974 1973	22 BALANCES 30541 28071 25788 22617	63. YEAR 7. 1956 3. 1955 3. 1954 7. 1953	BALANCES 88281. 80321. 75689. 69510.
01 SIMUL YEAR 2013 2012 2011	59 ATED BALANCI BALANCES 10544537. 10319585. 10075481.	.0 YRS. ES YEAR 1994 1993 1992	0.1831E BALANCES 2691318 2347340 2067338	YEAR 1975 1974 1973	22 BALANCES 30541 28071 25788	63. YEAR 7. 1956 3. 1955 3. 1954 7. 1953	BALANCES 88281. 80321. 75689. 69510.
01 SIMUL YEAR 2013 2012 2011 2010 2009 2008	59 ATED BALANCI BALANCES 10544537. 10319585. 10075481. 9695693. 9393270. 8974882.	.0 YRS. ES YEAR 1994 1993 1992 1991 1990	0.1831E BALANCES 2691318 2347340 2067338 1833656 1619428 1407523	YEAR 1975 1974 1973 1972 1971	22 BALANCES 30541 28071 25788 22617 19809 18081	63. YEAR 7. 1956 3. 1955 3. 1954 7. 1953 9. 1952 4. 1951	BALANCES 88281. 80321. 75689. 69510. 63627. 59245.
01 SIMUL YEAR 2013 2012 2011 2010 2009 2008 2007	59 ATED BALANCE BALANCES 10544537. 10319585. 10075481. 9695693. 9393270. 8974882. 8631908.	.0 YRS. ES YEAR 1994 1993 1992 1991 1990 1989 1988	0.18318 2691318 2347340 2067338 1833656 1619428 1407523 1212144	YEAR 1975 1974 1973 1972 1971 1970	22 BALANCES 30541 28071 25788 22617 19809 18081 16866	63. YEAR 7. 1956 3. 1955 3. 1954 7. 1953 9. 1952 4. 1951 5. 1950	BALANCES 88281. 80321. 75689. 69510. 63627. 59245. 55500.
01 SIMUL YEAR 2013 2012 2011 2010 2009 2008 2007 2006	59 ATED BALANCES 10544537. 10319585. 10075481. 9695693. 9393270. 8974882. 8631908. 8241983.	.0 YRS. ES YEAR 1994 1993 1992 1991 1990 1989 1988 1987	0.18318 2691318 2347340 2067338 1833656 1619428 1407523 1212144 1070451	YEAR 1975 1974 1973 1972 1971 1970 1969	22 BALANCES 30541 28071 25788 22617 19809 18081 16866 16042	FAR YEAR 7. 1956 3. 1954 7. 1953 9. 1952 4. 1951 5. 1950 6. 1949	BALANCES 88281. 80321. 75689. 69510. 63627. 59245. 55500. 50945.
01 SIMUL YEAR 2013 2012 2011 2010 2009 2008 2007 2006 2005	59 ATED BALANCES 10544537. 10319585. 10075481. 9695693. 9393270. 8974882. 8631908. 8241983. 7843437.	.0 YRS. ES YEAR 1994 1993 1992 1991 1990 1989 1988 1987 1986	0.18318 2691318 2347340 2067338 1833656 1619428 1407523 1212144 1070451 983096	YEAR 1975 1974 1973 1972 1971 1970 1969 1968	22 BALANCES 30541 28071 25788 22617 19809 18081 16866 16042 14988	YEAR 7. 1956 3. 1954 7. 1953 9. 1952 4. 1951 5. 1950 6. 1948	BALANCES 88281. 80321. 75689. 69510. 63627. 59245. 55500. 50945. 38697.
01 SIMUL YEAR 2013 2012 2011 2010 2009 2008 2007 2006 2005 2004	59 ATED BALANCES 10544537. 10319585. 10075481. 9695693. 9393270. 8974882. 8631908. 8241983. 7843437. 7328168.	.0 YRS. ES YEAR 1994 1993 1992 1991 1990 1989 1988 1987 1986 1985	0.18318 2691318 2347340 2067338 1833656 1619428 1407523 1212144 1070451 983096 917215	YEAR 1975 1974 1973 1972 1971 1970 1969 1968 1967	22 BALANCES 30541 28071 25788 22617 19809 18081 16866 16042 14988 14247	FEAR YEAR 7. 1956 3. 1954 7. 1953 9. 1952 4. 1951 5. 1950 6. 1948 8. 1947	BALANCES 88281. 80321. 75689. 69510. 63627. 59245. 55500. 50945. 38697. 25385.
01 SIMUL YEAR 2013 2012 2011 2010 2009 2008 2007 2006 2005 2004 2003	59 ATED BALANCES 10544537. 10319585. 10075481. 9695693. 9393270. 8974882. 8631908. 8241983. 7843437. 7328168. 6796420.	.0 YRS. ES YEAR 1994 1993 1992 1991 1990 1989 1988 1987 1986 1985 1984	0.18318 BALANCES 2691318 2347340 2067338 1833656 1619428 1407523 1212144 1070451 983096 917215 847944	YEAR 1975 1974 1973 1972 1971 1970 1969 1968 1967	22 BALANCES 30541 28071 25788 22617 19809 18081 16866 16042 14988 14247 13657	YEAR 7. 1956 3. 1954 7. 1953 9. 1952 4. 1951 5. 1950 6. 1948 8. 1947 3. 1946	88281. 80321. 75689. 69510. 63627. 59245. 55500. 50945. 38697. 25385. 24997.
01 SIMUL YEAR 2013 2012 2011 2010 2009 2008 2007 2006 2005 2004 2003 2002	59 ATED BALANCES 10544537. 10319585. 10075481. 9695693. 9393270. 8974882. 8631908. 8241983. 7843437. 7328168. 6796420. 6329044.	.0 YRS. ES YEAR 1994 1993 1992 1991 1990 1989 1988 1987 1986 1985 1984 1983	0.18318 BALANCES 2691318 2347340 2067338 1833656 1619428 1407523 1212144 1070451 983096 917215 847944 779658	YEAR 1975 1974 1973 1972 1971 1970 1969 1968 1967 1966 1965	22 BALANCES 30541 28071 25788 22617 19809 18081 16866 16042 14988 14247 13657 13093	YEAR 7. 1956 3. 1954 7. 1953 9. 1952 4. 1951 5. 1950 6. 1949 0. 1948 8. 1947 3. 1946	88281. 80321. 75689. 69510. 63627. 59245. 55500. 50945. 38697. 25385. 24997.
01 SIMUL YEAR 2013 2012 2011 2010 2009 2008 2007 2006 2005 2004 2003 2002 2001	59 ATED BALANCES 10544537. 10319585. 10075481. 9695693. 9393270. 8974882. 8631908. 8241983. 7843437. 7328168. 6796420. 6329044. 5900754.	.0 YRS. ES YEAR 1994 1993 1992 1991 1990 1989 1988 1987 1986 1985 1984 1983 1982	0.18318 BALANCES 2691318 2347340 2067338 1833656 1619428 1407523 1212144 1070451 983096 917215 847944 779658 712815	YEAR 1975 1974 1973 1972 1971 1970 1969 1968 1967 1966 1965 1964	22 BALANCES 30541 28071 25788 22617 19809 18081 16866 16042 14988 14247 13657 13093 12680	72 1956 3. 1954 7. 1953 3. 1954 7. 1953 9. 1952 4. 1951 5. 1950 6. 1948 8. 1947 3. 1946 7. 1944	88281. 80321. 75689. 69510. 63627. 59245. 55500. 50945. 38697. 25385. 24997. 21814.
01 SIMUL YEAR 2013 2012 2011 2010 2009 2008 2007 2006 2005 2004 2003 2002 2001 2000	59 ATED BALANCES 10544537. 10319585. 10075481. 9695693. 9393270. 8974882. 8631908. 8241983. 7843437. 7328168. 6796420. 6329044. 5900754. 5509244.	.0 YRS. ES YEAR 1994 1993 1992 1991 1990 1989 1988 1987 1986 1985 1984 1983 1982 1981	0.18318 BALANCES 2691318 2347340 2067338 1833656 1619428 1407523 1212144 1070451 983096 917215 847944 779658 712815 639522	YEAR 1974 1974 1973 1972 1971 1970 1969 1968 1967 1966 1965 1964 1963	22 BALANCES 30541 28071 25788 22617 19809 18081 16866 16042 14988 14247 13657 13093 12680 12061	YEAR 7. 1956 3. 1954 7. 1953 9. 1952 4. 1951 5. 1950 6. 1949 0. 1948 8. 1947 3. 1946 7. 1944 9. 1943	88281. 80321. 75689. 69510. 63627. 59245. 55500. 50945. 38697. 25385. 24997. 21814. 21465. 20925.
01 SIMUL YEAR 2013 2012 2011 2010 2009 2008 2007 2006 2005 2004 2003 2002 2001 2000 1999	59 ATED BALANCES 10544537. 10319585. 10075481. 9695693. 9393270. 8974882. 8631908. 8241983. 7843437. 7328168. 6796420. 6329044. 5900754. 5509244. 5040323.	.0 YRS. ES YEAR 1994 1993 1992 1991 1990 1989 1988 1987 1986 1985 1984 1983 1982 1981	0.18318 BALANCES 2691318 2347340 2067338 1833656 1619428 1407523 1212144 1070451 983096 917215 847944 779658 712815 639522 568488	YEAR 1975 1974 1973 1972 1971 1970 1969 1968 1967 1966 1965 1964 1963 1962	22 BALANCES 30541 28071 25788 22617 19809 18081 16866 16042 14988 14247 13657 13093 12680 12061 11538	YEAR 7. 1956 3. 1954 7. 1953 9. 1952 4. 1951 5. 1950 6. 1949 0. 1948 8. 1947 3. 1946 7. 1945 7. 1944 9. 1943	88281. 80321. 75689. 69510. 63627. 59245. 55500. 50945. 38697. 25385. 24997. 21814. 21465. 20925. 16862.
01 SIMUL YEAR 2013 2012 2011 2010 2009 2008 2007 2006 2005 2004 2003 2002 2001 2000 1999 1998	59 ATED BALANCES 10544537. 10319585. 10075481. 9695693. 9393270. 8974882. 8631908. 8241983. 7843437. 7328168. 6796420. 6329044. 5900754. 5509244. 5040323. 4567404.	.0 YRS. ES YEAR 1994 1993 1992 1991 1990 1989 1988 1987 1986 1985 1984 1983 1982 1981 1980 1979	0.18318 BALANCES 2691318 2347340 2067338 1833656 1619428 1407523 1212144 1070451 983096 917215 847944 779658 712815 639522 568488 506038	YEAR 1975 1974 1973 1972 1971 1970 1969 1968 1967 1966 1965 1964 1963 1962	22 BALANCES 30541 28071 25788 22617 19809 18081 16866 16042 14988 14247 13657 13093 12680 12061 11538 11257	YEAR 7. 1956 3. 1954 7. 1953 9. 1952 4. 1951 5. 1950 6. 1949 0. 1948 8. 1947 3. 1946 7. 1944 9. 1943 4. 1942 6. 1941	88281. 80321. 75689. 69510. 63627. 59245. 55500. 50945. 38697. 25385. 24997. 21814. 21465. 20925. 16862.
01 SIMUL YEAR 2013 2012 2011 2010 2009 2008 2007 2006 2005 2004 2003 2002 2001 2000 1999 1998 1997	59 ATED BALANCES 10544537. 10319585. 10075481. 9695693. 9393270. 8974882. 8631908. 8241983. 7843437. 7328168. 6796420. 6329044. 5900754. 5509244. 5040323. 4567404. 4194597.	.0 YRS. ES YEAR 1994 1993 1992 1991 1990 1989 1988 1987 1986 1985 1984 1983 1982 1981 1980 1979	0.18318 BALANCES 2691318 2347340 2067338 1833656 1619428 1407523 1212144 1070451 983096 917215 847944 779658 712815 639522 568488 506038 450221	YEAR 1975 1974 1973 1972 1971 1970 1969 1968 1967 1966 1965 1964 1963 1962 1961	22 BALANCES 30541 28071 25788 22617 19809 18081 16866 16042 14988 14247 13657 13093 12680 12061 11538 11257 10539	YEAR 7. 1956 3. 1954 7. 1953 9. 1952 4. 1951 5. 1950 6. 1949 0. 1948 8. 1947 7. 1944 9. 1943 4. 1942 6. 1941 0. 0	88281. 80321. 75689. 69510. 63627. 59245. 55500. 50945. 38697. 25385. 24997. 21814. 21465. 20925. 16862. 16656.
01 SIMUL YEAR 2013 2012 2011 2010 2009 2008 2007 2006 2005 2004 2003 2002 2001 2000 1999 1998 1997 1996	59 ATED BALANCES 10544537. 10319585. 10075481. 9695693. 9393270. 8974882. 8631908. 8241983. 7843437. 7328168. 6796420. 6329044. 5900754. 5509244. 5040323. 4567404. 4194597. 3664123.	.0 YRS. ES YEAR 1994 1993 1992 1991 1990 1989 1988 1987 1986 1985 1984 1983 1982 1981 1980 1979 1978	0.18318 BALANCES 2691318 2347340 2067338 1833656 1619428 1407523 1212144 1070451 983096 917215 847944 779658 712815 639522 568488 506038 450221 395461	YEAR 1975 1974 1973 1972 1970 1969 1968 1967 1966 1965 1964 1963 1962 1961 1960 1959	22 BALANCES 30541 28071 25788 22617 19809 18081 16866 16042 14988 14247 13657 13093 12680 12061 11538 11257 10539 10016	YEAR 7. 1956 3. 1954 7. 1953 9. 1954 6. 1951 5. 1950 6. 1948 8. 1947 7. 1945 7. 1944 9. 1943 4. 1942 6. 1941 0. 0	88281. 80321. 75689. 69510. 63627. 59245. 55500. 50945. 38697. 25385. 24997. 21814. 21465. 20925. 16862. 16656. 0.
01 SIMUL YEAR 2013 2012 2011 2010 2009 2008 2007 2006 2005 2004 2003 2002 2001 2000 1999 1998 1997	59 ATED BALANCES 10544537. 10319585. 10075481. 9695693. 9393270. 8974882. 8631908. 8241983. 7843437. 7328168. 6796420. 6329044. 5900754. 5509244. 5040323. 4567404. 4194597.	.0 YRS. ES YEAR 1994 1993 1992 1991 1990 1989 1988 1987 1986 1985 1984 1983 1982 1981 1980 1979	0.18318 BALANCES 2691318 2347340 2067338 1833656 1619428 1407523 1212144 1070451 983096 917215 847944 779658 712815 639522 568488 506038 450221	YEAR 1975 1974 1973 1972 1970 1969 1968 1967 1966 1965 1964 1963 1962 1961 1960 1959	22 BALANCES 30541 28071 25788 22617 19809 18081 16866 16042 14988 14247 13657 13093 12680 12061 11538 11257 10539	YEAR 7. 1956 3. 1954 7. 1953 9. 1954 6. 1951 5. 1950 6. 1948 8. 1947 7. 1945 7. 1944 9. 1943 4. 1942 6. 1941 0. 0	88281. 80321. 75689. 69510. 63627. 59245. 55500. 50945. 38697. 25385. 24997. 21814. 21465. 20925. 16862. 16656. 0.

DISP	MEA	N .	SSD		ıv	REI	
02	65	.8 YRS.	0.1830E	+12	22	63.18	
SIMULA	ATED BALANCI	_					
YEAR	BALANCES	YEAR		YEAR	BALANCES Y		ANCES
2013	10534444.	1994	2689795.	1975	305175.	1956	88239.
2012	10310196.	1993	2345974.	1974	280490.	1955	80284.
2011	10066778.	1992	2066110.	1973	257677.	1954	75657.
2010	9687649.	1991	1832550.	1972	225987.	1953	69482.
2009	9385859.	1990	1618431.	1971	197923.	1952	63604.
2008	8968077.	1989	1406620.	1970	180651.	1951	59225.
2007	8625681.	1988	1211325.	1969	168515.	1950	55484.
2006	8236306.	1987	1069707.	1968	160286.	1949	50932.
2005	7838279.	1986	982418.	1967	149751.	1948	38686.
2004	7323498.	1985	916599.	1966	142359.	1947	25376.
2003	6792201.	1984	847384.	1965	136464.	1946	24990.
2002	6325243.	1983	779150.	1964	130836.	1945	21808.
2001	5897342.	1982	712354.	1963	126716.	1944	21461.
2000	5506191.	1981	639104.	1962	120536.	1943	20921.
1999	5037599.	1980	568109.	1961	115308.	1942	16860.
1998	4564977.	1979	505693.	1960	112508.	1941	16655.
1997	4192440.	1978	449907.	1959	105329.	0	0.
1996	3662207.	1977	395174.		100106.	Ō	0.
1995	3221597.	1976	338974.	1957	94253.	Ö	0.
	0222077				2 - 2 - 2 - 2 - 2	•	
DISP	. MEA		SSD		IV	REI	
03	94	.9 YRS.	SSD 0.1813E	+12	IV 22	REI 54.99	
O3 SIMULA	94. ATED BALANCI	.9 YRS. ES	0.1813E		22	54.99	
O3 SIMULA YEAR	94 ATED BALANCI BALANCES	.9 YRS. ES YEAR	0.1813E BALANCES	YEAR	22 BALANCES Y	54.99 EAR BAL	ANCES
O3 SIMULA YEAR 2013	94 ATED BALANCI BALANCES 10537927.	.9 YRS. ES YEAR 1994	0.1813E BALANCES 2689996.	YEAR 1975	22 BALANCES Y 305186.	54.99 EAR BAL 1956	88152.
03 SIMULA YEAR 2013 2012	94 ATED BALANCH BALANCES 10537927. 10312544.	.9 YRS. ES YEAR 1994 1993	0.1813E BALANCES 2689996. 2346213.	YEAR 1975 1974	22 BALANCES Y 305186. 280484.	54.99 EAR BAL 1956 1955	88152. 80205.
O3 SIMULA YEAR 2013 2012 2011	94 ATED BALANCE BALANCES 10537927. 10312544. 10068202.	.9 YRS. ES YEAR 1994 1993 1992	0.1813E BALANCES 2689996. 2346213. 2066368.	YEAR 1975 1974 1973	22 BALANCES Y 305186. 280484. 257657.	54.99 EAR BAL 1956 1955 1954	88152. 80205. 75584.
O3 SIMULA YEAR 2013 2012 2011 2010	94 ATED BALANCE BALANCES 10537927. 10312544. 10068202. 9688335.	.9 YRS. ES YEAR 1994 1993 1992 1991	0.1813E BALANCES 2689996. 2346213. 2066368. 1832817.	YEAR 1975 1974 1973 1972	22 BALANCES Y 305186. 280484. 257657. 225952.	54.99 EAR BAI 1956 1955 1954 1953	88152. 80205. 75584. 69417.
O3 SIMULA YEAR 2013 2012 2011 2010 2009	94 ATED BALANCES BALANCES 10537927. 10312544. 10068202. 9688335. 9385969.	.9 YRS. ES YEAR 1994 1993 1992 1991	0.1813E BALANCES 2689996. 2346213. 2066368. 1832817. 1618699.	YEAR 1975 1974 1973 1972 1971	22 BALANCES Y 305186. 280484. 257657. 225952. 197873.	54.99 EAR BAI 1956 1955 1954 1953 1952	88152. 80205. 75584. 69417. 63546.
O3 SIMULA YEAR 2013 2012 2011 2010 2009 2008	94 ATED BALANCES BALANCES 10537927. 10312544. 10068202. 9688335. 9385969. 8967756.	.9 YRS. ES YEAR 1994 1993 1992 1991 1990	0.1813E BALANCES 2689996. 2346213. 2066368. 1832817. 1618699. 1406879.	YEAR 1975 1974 1973 1972 1971 1970	22 BALANCES Y 305186. 280484. 257657. 225952. 197873. 180586.	54.99 EAR BAL 1956 1955 1954 1953 1952 1951	88152. 80205. 75584. 69417. 63546. 59175.
O3 SIMULA YEAR 2013 2012 2011 2010 2009 2008 2007	94 ATED BALANCES BALANCES 10537927. 10312544. 10068202. 9688335. 9385969. 8967756. 8625055.	.9 YRS. ES YEAR 1994 1993 1992 1991 1990 1989 1988	0.1813E BALANCES 2689996. 2346213. 2066368. 1832817. 1618699. 1406879. 1211562.	YEAR 1975 1974 1973 1972 1971 1970 1969	22 BALANCES Y 305186. 280484. 257657. 225952. 197873. 180586. 168436.	54.99 EAR BAI 1956 1955 1954 1953 1952 1951 1950	88152. 80205. 75584. 69417. 63546. 59175. 55441.
O3 SIMULF YEAR 2013 2012 2011 2010 2009 2008 2007 2006	94 ATED BALANCES 10537927. 10312544. 10068202. 9688335. 9385969. 8967756. 8625055. 8235492.	.9 YRS. ES YEAR 1994 1993 1992 1991 1990 1989 1988 1987	0.1813E BALANCES 2689996. 2346213. 2066368. 1832817. 1618699. 1406879. 1211562. 1069913.	YEAR 1975 1974 1973 1972 1971 1970 1969 1968	22 BALANCES Y 305186. 280484. 257657. 225952. 197873. 180586. 168436. 160196.	54.99 EAR BAI 1956 1955 1954 1953 1952 1951 1950 1949	88152. 80205. 75584. 69417. 63546. 59175. 55441. 50896.
O3 SIMULF YEAR 2013 2012 2011 2010 2009 2008 2007 2006 2005	94 ATED BALANCES 10537927. 10312544. 10068202. 9688335. 9385969. 8967756. 8625055. 8235492. 7837375.	.9 YRS. ES YEAR 1994 1993 1992 1991 1990 1989 1988 1987 1986	0.1813E BALANCES 2689996. 2346213. 2066368. 1832817. 1618699. 1406879. 1211562. 1069913. 982594.	YEAR 1975 1974 1973 1972 1971 1970 1969 1968 1967	22 BALANCES Y 305186. 280484. 257657. 225952. 197873. 180586. 168436. 160196. 149652.	54.99 EAR BAL 1956 1955 1954 1953 1952 1951 1950 1949 1948	88152. 80205. 75584. 69417. 63546. 59175. 55441. 50896. 38657.
O3 SIMULF YEAR 2013 2012 2011 2010 2009 2008 2007 2006 2005 2004	94 ATED BALANCES 10537927. 10312544. 10068202. 9688335. 9385969. 8967756. 8625055. 8235492. 7837375. 7322576.	.9 YRS. ES YEAR 1994 1993 1992 1991 1990 1989 1988 1987 1986 1985	0.1813E BALANCES 2689996. 2346213. 2066368. 1832817. 1618699. 1406879. 1211562. 1069913. 982594. 916750.	YEAR 1975 1974 1973 1972 1971 1970 1969 1968 1967	22 BALANCES Y 305186. 280484. 257657. 225952. 197873. 180586. 168436. 160196. 149652. 142252.	54.99 EAR BAI 1956 1955 1954 1953 1952 1951 1950 1949 1948 1947	88152. 80205. 75584. 69417. 63546. 59175. 55441. 50896. 38657. 25350.
O3 SIMULF YEAR 2013 2012 2011 2010 2009 2008 2007 2006 2005 2004 2003	94 ATED BALANCES 10537927. 10312544. 10068202. 9688335. 9385969. 8967756. 8625055. 8235492. 7837375.	.9 YRS. ES YEAR 1994 1993 1992 1991 1990 1989 1988 1987 1986	0.1813E BALANCES 2689996. 2346213. 2066368. 1832817. 1618699. 1406879. 1211562. 1069913. 982594. 916750. 847517.	YEAR 1975 1974 1973 1972 1971 1970 1969 1968 1967 1966	22 BALANCES Y 305186. 280484. 257657. 225952. 197873. 180586. 168436. 160196. 149652.	54.99 EAR BAL 1956 1955 1954 1953 1952 1951 1950 1949 1948	88152. 80205. 75584. 69417. 63546. 59175. 55441. 50896. 38657.
O3 SIMULF YEAR 2013 2012 2011 2010 2009 2008 2007 2006 2005 2004 2003 2002	94 ATED BALANCES 10537927. 10312544. 10068202. 9688335. 9385969. 8967756. 8625055. 8235492. 7837375. 7322576. 6791307. 6324414.	9 YRS. ES YEAR 1994 1993 1992 1991 1990 1989 1988 1987 1986 1985 1984 1983	0.1813E BALANCES 2689996. 2346213. 2066368. 1832817. 1618699. 1406879. 1211562. 1069913. 982594. 916750. 847517. 779270.	YEAR 1975 1974 1973 1972 1971 1970 1969 1968 1967 1966 1965	22 BALANCES YI 305186. 280484. 257657. 225952. 197873. 180586. 168436. 160196. 149652. 142252. 136352. 130722.	54.99 EAR BAI 1956 1955 1954 1953 1952 1951 1950 1949 1948 1947 1946 1945	88152. 80205. 75584. 69417. 63546. 59175. 55441. 50896. 38657. 25350. 24968. 21789.
O3 SIMULP YEAR 2013 2012 2011 2010 2009 2008 2007 2006 2005 2004 2003 2002 2001	94 ATED BALANCES 10537927. 10312544. 10068202. 9688335. 9385969. 8967756. 8625055. 8235492. 7837375. 7322576. 6791307. 6324414. 5896613.	9 YRS. ES YEAR 1994 1993 1992 1991 1990 1989 1988 1987 1986 1985 1984 1983 1982	0.1813E BALANCES 2689996. 2346213. 2066368. 1832817. 1618699. 1406879. 1211562. 1069913. 982594. 916750. 847517. 779270. 712463.	YEAR 1975 1974 1973 1972 1971 1970 1969 1968 1967 1966 1965 1964	22 BALANCES YI 305186. 280484. 257657. 225952. 197873. 180586. 168436. 160196. 149652. 142252. 136352. 130722. 126600.	54.99 EAR BAI 1956 1955 1954 1953 1952 1951 1950 1949 1948 1947 1946 1945 1944	88152. 80205. 75584. 69417. 63546. 59175. 55441. 50896. 38657. 25350. 24968. 21789. 21445.
O3 SIMULA YEAR 2013 2012 2011 2010 2009 2008 2007 2006 2005 2004 2003 2002 2001 2000	94 ATED BALANCES 10537927. 10312544. 10068202. 9688335. 9385969. 8967756. 8625055. 8235492. 7837375. 7322576. 6791307. 6324414.	9 YRS. ES YEAR 1994 1993 1992 1991 1990 1989 1988 1987 1986 1985 1984 1983	0.1813E BALANCES 2689996. 2346213. 2066368. 1832817. 1618699. 1406879. 1211562. 1069913. 982594. 916750. 847517. 779270. 712463. 639203.	YEAR 1975 1974 1973 1972 1971 1970 1969 1968 1967 1966 1965 1964 1963	22 BALANCES YI 305186. 280484. 257657. 225952. 197873. 180586. 168436. 160196. 149652. 142252. 136352. 130722.	54.99 EAR BAI 1956 1955 1954 1953 1952 1951 1950 1949 1948 1947 1946 1945	88152. 80205. 75584. 69417. 63546. 59175. 55441. 50896. 38657. 25350. 24968. 21789. 21445. 20909.
O3 SIMULP YEAR 2013 2012 2011 2010 2009 2008 2007 2006 2005 2004 2003 2002 2001 2000 1999	94 ATED BALANCES 10537927. 10312544. 10068202. 9688335. 9385969. 8967756. 8625055. 8235492. 7837375. 7322576. 6791307. 6324414. 5896613. 5505596. 5037158.	9 YRS. ES YEAR 1994 1993 1992 1991 1990 1989 1988 1987 1986 1985 1984 1983 1982 1981 1980	0.1813E BALANCES 2689996. 2346213. 2066368. 1832817. 1618699. 1406879. 1211562. 1069913. 982594. 916750. 847517. 779270. 712463. 639203. 568196.	YEAR 1974 1974 1973 1972 1971 1970 1969 1968 1967 1964 1963 1962 1961	22 BALANCES YI 305186. 280484. 257657. 225952. 197873. 180586. 168436. 160196. 149652. 142252. 136352. 130722. 126600.	54.99 EAR BAI 1956 1954 1953 1952 1951 1950 1949 1948 1947 1946 1945 1944 1943 1942	88152. 80205. 75584. 69417. 63546. 59175. 55441. 50896. 38657. 25350. 24968. 21789. 21445. 20909. 16851.
O3 SIMULA YEAR 2013 2012 2011 2010 2009 2008 2007 2006 2005 2004 2003 2002 2001 2000	94 ATED BALANCES 10537927. 10312544. 10068202. 9688335. 9385969. 8967756. 8625055. 8235492. 7837375. 7322576. 6791307. 6324414. 5896613. 5505596.	9 YRS. ES YEAR 1994 1993 1992 1991 1990 1989 1988 1987 1986 1985 1984 1983 1982 1981	0.1813E BALANCES 2689996. 2346213. 2066368. 1832817. 1618699. 1406879. 1211562. 1069913. 982594. 916750. 847517. 779270. 712463. 639203.	YEAR 1975 1974 1973 1972 1971 1970 1969 1968 1967 1966 1965 1964 1963	22 BALANCES YI 305186. 280484. 257657. 225952. 197873. 180586. 168436. 160196. 149652. 142252. 136352. 130722. 126600. 120420.	54.99 EAR BAI 1956 1954 1953 1952 1951 1950 1949 1948 1947 1946 1945 1944 1943	88152. 80205. 75584. 69417. 63546. 59175. 55441. 50896. 38657. 25350. 24968. 21789. 21445. 20909.
O3 SIMULP YEAR 2013 2012 2011 2010 2009 2008 2007 2006 2005 2004 2003 2002 2001 2000 1999	94 ATED BALANCES 10537927. 10312544. 10068202. 9688335. 9385969. 8967756. 8625055. 8235492. 7837375. 7322576. 6791307. 6324414. 5896613. 5505596. 5037158.	9 YRS. ES YEAR 1994 1993 1992 1991 1990 1989 1988 1987 1986 1985 1984 1983 1982 1981 1980	0.1813E BALANCES 2689996. 2346213. 2066368. 1832817. 1618699. 1406879. 1211562. 1069913. 982594. 916750. 847517. 779270. 712463. 639203. 568196.	YEAR 1974 1974 1973 1972 1971 1970 1969 1968 1967 1964 1963 1962 1961	22 BALANCES YI 305186. 280484. 257657. 225952. 197873. 180586. 168436. 160196. 149652. 142252. 136352. 130722. 126600. 120420. 115195.	54.99 EAR BAI 1956 1954 1953 1952 1951 1950 1949 1948 1947 1946 1945 1944 1943 1942	88152. 80205. 75584. 69417. 63546. 59175. 55441. 50896. 38657. 25350. 24968. 21789. 21445. 20909. 16851. 16649. 0.
O3 SIMULP YEAR 2013 2012 2011 2010 2009 2008 2007 2006 2005 2004 2003 2002 2001 2000 1999 1998	94 ATED BALANCES 10537927. 10312544. 10068202. 9688335. 9385969. 8967756. 8625055. 8235492. 7837375. 7322576. 6791307. 6324414. 5896613. 5505596. 5037158. 4564691.	9 YRS. SS YEAR 1994 1993 1992 1991 1990 1989 1988 1987 1985 1984 1983 1982 1981 1980 1979	0.1813E BALANCES 2689996. 2346213. 2066368. 1832817. 1618699. 1406879. 1211562. 1069913. 982594. 916750. 847517. 779270. 712463. 639203. 568196. 505768.	YEAR 1974 1974 1973 1972 1971 1970 1969 1968 1967 1966 1965 1964 1963 1962 1961	22 BALANCES YI 305186. 280484. 257657. 225952. 197873. 180586. 168436. 160196. 149652. 142252. 136352. 130722. 126600. 120420. 115195. 112398. 105224. 100006.	54.99 EAR BAI 1956 1954 1953 1952 1951 1950 1949 1948 1947 1946 1945 1944 1943 1942 1941	88152. 80205. 75584. 69417. 63546. 59175. 55441. 50896. 38657. 25350. 24968. 21789. 21445. 20909. 16851. 16649. 0.
O3 SIMULA YEAR 2013 2012 2011 2010 2009 2008 2007 2006 2005 2004 2003 2002 2001 2000 1999 1998 1997	94 ATED BALANCES 10537927. 10312544. 10068202. 9688335. 9385969. 8967756. 8625055. 8235492. 7837375. 7322576. 6791307. 6324414. 5896613. 5505596. 5037158. 4564691. 4192311.	9 YRS. SS YEAR 1994 1993 1992 1991 1990 1989 1988 1987 1985 1984 1983 1982 1981 1980 1979 1978	0.1813E BALANCES 2689996. 2346213. 2066368. 1832817. 1618699. 1406879. 1211562. 1069913. 982594. 916750. 847517. 779270. 712463. 639203. 568196. 505768. 449968.	YEAR 1975 1974 1973 1972 1971 1970 1969 1968 1967 1965 1964 1963 1962 1961 1960 1959	22 BALANCES YI 305186. 280484. 257657. 225952. 197873. 180586. 168436. 160196. 149652. 142252. 136352. 130722. 126600. 120420. 115195. 112398. 105224.	54.99 EAR BAI 1956 1955 1954 1953 1952 1951 1950 1949 1948 1947 1946 1945 1944 1943 1942 1941	88152. 80205. 75584. 69417. 63546. 59175. 55441. 50896. 38657. 25350. 24968. 21789. 21445. 20909. 16851. 16649. 0.

DISP	MEA	N	SSD		ΙV	REI	•
04	128	.3 YRS.	0.1805	E+12	22	51.	96
SIMULA	ATED BALANC	ES					
YEAR	BALANCES	YEAR	BALANCES	YEAR	BALANCES	YEAR	BALANCES
2013	10543810.	1994	2690750		30531		88131.
2012	10317592.	1993	2346919		28059		80184.
2011	10072526.	1992	2067027		25774		75565.
2010	9692032.	1991	1833430		22602		69399.
2009	9389130.	1990	1619268.		19793		63529.
2008	8970460.	1989	1407404		18063		59160.
2007	8627374.	1988	1212042		16847		55428.
2006	8237492.	1987	1070349		16022		50885.
2005	7839117.	1986	982988		14966		38648.
2004	7324108.	1985	917107		14226		25343.
2003	6792664.	1984	847842		13635		24961.
2002	6325627.	1983	779566		13071		21782.
2001	5897713.	1982	712733		12658		21440.
2000	5506612.	1981	639450		12040		20905.
1999	5038 1 10.	1980	568421		11517		16847.
1998	4565593.	1979	505971		11237		16646.
1997	4193173.	1,978	450151		10520		0.
1996	3663050.	1977	395384		9998		0.
1995	3222518.	1976	339148	. 1957	9413	8. 0	0.
DIAD	14773		COD		T17	DET	=
DISP	MEAI		SSD	2110	IV	REI	
so.5	35	.0 YRS.	SSD 0.29541	E+12	IV 29	REI 100.	
SO.5 SIMULA	5 35 ATED BALANC	.0 YRS. ES	0.29541		29	100.	
SO.5 SIMULA YEAR	5 ATED BALANC BALANCES	.0 YRS. ES YEAR	0.29541 BALANCES	YEAR	29 BALANCES	100.	BALANCES
SO.5 SIMULA YEAR 2013	5 35 ATED BALANC BALANCES 10451892.	.0 YRS. ES YEAR 1994	0.29541 BALANCES 2695072	YEAR . 1975	29 BALANCES 30147	100. YEAR 4. 1956	BALANCES 90512.
S0.5 SIMULA YEAR 2013 2012	5 35 ATED BALANC BALANCES 10451892. 10262641.	.0 YRS. ES YEAR 1994 1993	0.29541 BALANCES 2695072 2348305	YEAR . 1975 . 1974	29 BALANCES 30147 27728	100. YEAR 4. 1956 7. 1955	BALANCES 90512. 82442.
S0.5 SIMULA YEAR 2013 2012 2011	5 35 ATED BALANCE BALANCES 10451892. 10262641. 10048150.	.0 YRS. ES YEAR 1994 1993 1992	0.29541 BALANCES 2695072 2348305 2066187	YEAR . 1975 . 1974 . 1973	29 BALANCES 30147 27728 25495	YEAR 4. 1956 7. 1954	BALANCES 90512. 82442. 77680.
S0.5 SIMULA YEAR 2013 2012 2011 2010	5 35 ATED BALANCES BALANCES 10451892. 10262641. 10048150. 9692629.	.0 YRS. ES YEAR 1994 1993 1992	0.29541 BALANCES 2695072 2348305 2066187 1830842	YEAR 1975 1974 1973	29 BALANCES 30147 27728 25495 22377	YEAR 4. 1956 7. 1954 4. 1953	BALANCES 90512. 82442. 77680. 71351.
SO.5 SIMULA YEAR 2013 2012 2011 2010 2009	5 35 ATED BALANCES BALANCES 10451892. 10262641. 10048150. 9692629. 9409584.	.0 YRS. ES YEAR 1994 1993 1992 1991	0.29541 BALANCES 2695072 2348305 2066187 1830842 1615326	YEAR 1975 1974 1973 1972	29 BALANCES 30147 27728 25495 22377 19628	YEAR 4. 1956 7. 1954 6. 1953 7. 1952	BALANCES 90512. 82442. 77680. 71351. 65306.
SO.5 SIMULA YEAR 2013 2012 2011 2010 2009 2008	5 35 ATED BALANCES BALANCES 10451892. 10262641. 10048150. 9692629. 9409584. 9006040.	.0 YRS. ES YEAR 1994 1993 1992 1991 1990	0.29541 BALANCES 2695072 2348305 2066187 1830842 1615326 1402593	YEAR 1975 1974 1973 1972 1971	29 BALANCES 30147 27728 25495 22377 19628 17962	YEAR 4. 1956 7. 1954 0. 1953 7. 1952 9. 1951	BALANCES 90512. 82442. 77680. 71351. 65306. 60749.
SO.5 SIMULA YEAR 2013 2012 2011 2010 2009 2008 2007	BALANCES 10451892. 10262641. 10048150. 9692629. 9409584. 9006040. 8673825.	.0 YRS. ES YEAR 1994 1993 1992 1991 1990 1989 1988	0.29541 BALANCES 2695072 2348305 2066187 1830842 1615326 1402593 1206943	YEAR 1975 1974 1973 1972 1971 1970	29 BALANCES 30147 27728 25495 22377 19628 17962 16808	YEAR 4. 1956 7. 1954 4. 1953 7. 1952 9. 1951 8. 1950	BALANCES 90512. 82442. 77680. 71351. 65306. 60749. 56810.
SO.5 SIMULA YEAR 2013 2012 2011 2010 2009 2008 2007 2006	BALANCES 10451892. 10262641. 10048150. 9692629. 9409584. 9006040. 8673825. 8290698.	.0 YRS. ES YEAR 1994 1993 1992 1991 1990 1989 1988 1987	0.29541 BALANCES 2695072 2348305 2066187 1830842 1615326 1402593 1206943 1065407	YEAR 1975 1974 1973 1972 1971 1970 1969	29 BALANCES 30147 27728 25495 22377 19628 17962 16808 16040	YEAR 4. 1956 7. 1954 0. 1953 7. 1952 9. 1951 8. 1950 6. 1949	90512. 82442. 77680. 71351. 65306. 60749. 56810. 52047.
SO.5 SIMULA YEAR 2013 2012 2011 2010 2009 2008 2007 2006 2005	BALANCES 10451892. 10262641. 10048150. 9692629. 9409584. 9006040. 8673825. 8290698. 7895493.	.0 YRS. ES YEAR 1994 1993 1992 1991 1990 1989 1988 1987	0.29541 BALANCES 2695072 2348305 2066187 1830842 1615326 1402593 1206943 1065407 978309	YEAR 1975 1974 1973 1972 1971 1970 1969 1968	29 BALANCES 30147 27728 25495 22377 19628 17962 16808 16040 15036	YEAR 4. 1956 7. 1955 4. 1954 0. 1953 7. 1952 9. 1951 8. 1950 6. 1949 8. 1948	90512. 82442. 77680. 71351. 65306. 60749. 56810. 52047.
SO.5 SIMULA YEAR 2013 2012 2011 2010 2009 2008 2007 2006 2005 2004	5 35 ATED BALANCES 10451892. 10262641. 10048150. 9692629. 9409584. 9006040. 8673825. 8290698. 7895493. 7380929.	.0 YRS. ES YEAR 1994 1993 1992 1991 1990 1989 1988 1987 1986 1985	0.29541 BALANCES 2695072 2348305 2066187 1830842 1615326 1402593 1206943 1065407 978309 912548	YEAR 1975 1974 1973 1972 1971 1970 1969 1968 1967	29 BALANCES 30147 27728 25495 22377 19628 17962 16808 16040 15036 14342	YEAR 4. 1956 7. 1954 4. 1953 7. 1952 9. 1951 8. 1950 6. 1949 8. 1948 6. 1947	90512. 82442. 77680. 71351. 65306. 60749. 56810. 52047. 39614. 26188.
SO.5 SIMULA YEAR 2013 2012 2011 2010 2009 2008 2007 2006 2005 2004 2003	5 35 ATED BALANCES 10451892. 10262641. 10048150. 9692629. 9409584. 9006040. 8673825. 8290698. 7895493. 7380929. 6848199.	.0 YRS. ES YEAR 1994 1993 1992 1991 1990 1989 1988 1987 1986 1985	0.29541 BALANCES 2695072 2348305 2066187 1830842 1615326 1402593 1206943 1065407 978309 912548 843236	YEAR 1975 1974 1973 1972 1971 1970 1969 1968 1967	29 BALANCES 30147 27728 25495 22377 19628 17962 16808 16040 15036 14342 13792	YEAR 4. 1956 7. 1954 6. 1953 7. 1952 9. 1951 8. 1950 6. 1949 8. 1948 6. 1947 0. 1946	90512. 82442. 77680. 71351. 65306. 60749. 56810. 52047. 39614. 26188.
SO.5 SIMULA YEAR 2013 2012 2011 2010 2009 2008 2007 2006 2005 2004 2003 2002	5 35 ATED BALANCES 10451892. 10262641. 10048150. 9692629. 9409584. 9006040. 8673825. 8290698. 7895493. 7380929. 6848199. 6378384.	.0 YRS. ES YEAR 1994 1993 1992 1991 1990 1989 1988 1987 1986 1985 1984 1983	0.29541 BALANCES 2695072 2348305 2066187 1830842 1615326 1402593 1206943 1065407 978309 912548 843236 774815	YEAR 1975 1974 1973 1972 1971 1970 1969 1968 1967 1966 1965	29 BALANCES 30147 27728 25495 22377 19628 17962 16808 16040 15036 14342 13792 13261	YEAR 4. 1956 7. 1954 6. 1953 7. 1952 9. 1951 8. 1950 6. 1949 8. 1948 6. 1947 0. 1946 7. 1945	90512. 82442. 77680. 71351. 65306. 60749. 56810. 52047. 39614. 26188. 25720. 22449.
SO.5 SIMULA YEAR 2013 2012 2011 2010 2009 2008 2007 2006 2005 2004 2003 2002 2001	BALANCES 10451892. 10262641. 10048150. 9692629. 9409584. 9006040. 8673825. 8290698. 7895493. 7380929. 6848199. 6378384. 5946158.	.0 YRS. ES YEAR 1994 1993 1992 1991 1990 1989 1988 1987 1986 1985 1984 1983 1982	0.29541 BALANCES 2695072 2348305 2066187 1830842 1615326 1402593 1206943 1065407 978309 912548 843236 774815 707783	YEAR 1975 1974 1973 1972 1971 1970 1969 1968 1967 1966 1965 1964	29 BALANCES 30147 27728 25495 22377 19628 17962 16808 16040 15036 14342 13792 13261 12875	YEAR 4. 1956 7. 1954 0. 1953 7. 1952 9. 1951 8. 1950 6. 1949 8. 1948 6. 1947 0. 1946 7. 1945 3. 1944	90512. 82442. 77680. 71351. 65306. 60749. 56810. 52047. 39614. 26188. 25720. 22449. 22009.
SO.5 SIMULA YEAR 2013 2012 2011 2010 2009 2008 2007 2006 2005 2004 2003 2002 2001 2000	5 35 ATED BALANCES 10451892. 10262641. 10048150. 9692629. 9409584. 9006040. 8673825. 8290698. 7895493. 7380929. 6848199. 6378384. 5946158. 5549250.	O YRS. ES YEAR 1994 1993 1992 1991 1990 1989 1988 1987 1986 1985 1984 1983 1982 1981	0.29541 BALANCES 2695072 2348305 2066187 1830842 1615326 1402593 1206943 1065407 978309 912548 843236 774815 707783 634324	YEAR 1975 1974 1973 1972 1971 1970 1969 1968 1967 1966 1965 1964	29 BALANCES 30147 27728 25495 22377 19628 17962 16808 16040 15036 14342 13792 13261 12875 12276	YEAR 4. 1956 7. 1954 0. 1953 7. 1952 9. 1951 8. 1950 6. 1949 8. 1948 6. 1947 0. 1946 7. 1945 3. 1943	90512. 82442. 77680. 71351. 65306. 60749. 56810. 52047. 39614. 26188. 25720. 22449. 22009. 21361.
SO.5 SIMULA YEAR 2013 2012 2011 2010 2009 2008 2007 2006 2005 2004 2003 2002 2001 2000 1999	5 35 ATED BALANCES 10451892. 10262641. 10048150. 9692629. 9409584. 9006040. 8673825. 8290698. 7895493. 7380929. 6848199. 6378384. 5946158. 5549250. 5073960.	.0 YRS. ES YEAR 1994 1993 1992 1991 1990 1989 1988 1987 1986 1985 1984 1983 1982 1981	0.29541 BALANCES 2695072 2348305 2066187 1830842 1615326 1402593 1206943 1065407 978309 912548 843236 774815 707783 634324 563221	YEAR 1974 1974 1973 1972 1971 1970 1969 1968 1967 1966 1965 1964 1963 1962	29 BALANCES 30147 27728 25495 22377 19628 17962 16808 16040 15036 14342 13792 13261 12875 12276 11767	YEAR 4. 1956 7. 1954 6. 1952 9. 1951 8. 1950 6. 1949 8. 1948 6. 1947 7. 1945 3. 1944 5. 1942	90512. 82442. 77680. 71351. 65306. 60749. 56810. 52047. 39614. 26188. 25720. 22449. 22009. 21361. 17193.
SO.5 SIMULA YEAR 2013 2012 2011 2010 2009 2008 2007 2006 2005 2004 2003 2002 2001 2000 1999 1998	5 35 ATED BALANCES 10451892. 10262641. 10048150. 9692629. 9409584. 9006040. 8673825. 8290698. 7895493. 7380929. 6848199. 6378384. 5946158. 5549250. 5073960. 4594421.	.0 YRS. ES YEAR 1994 1993 1992 1991 1990 1989 1988 1987 1986 1985 1984 1983 1982 1981 1980	0.29541 BALANCES 2695072 2348305 2066187 1830842 1615326 1402593 1206943 1065407 978309 912548 843236 774815 707783 634324 563221 500810	YEAR 1975 1974 1973 1972 1971 1970 1969 1968 1967 1966 1965 1964 1963 1962 1961	29 BALANCES 30147 27728 25495 22377 19628 17962 16808 16040 15036 14342 13792 13261 12875 12276 11767	YEAR 4. 1956 7. 1954 6. 1954 7. 1952 9. 1951 8. 1950 6. 1949 8. 1948 6. 1947 7. 1945 7. 1945 7. 1945 7. 1944 7. 1943 7. 1944 7. 1944	90512. 82442. 77680. 71351. 65306. 60749. 56810. 52047. 39614. 26188. 25720. 22449. 22009. 21361. 17193. 16883.
SO.5 SIMULA YEAR 2013 2012 2011 2010 2009 2008 2007 2006 2005 2004 2003 2002 2001 2000 1999 1998 1997	5 35 ATED BALANCES 10451892. 10262641. 10048150. 9692629. 9409584. 9006040. 8673825. 8290698. 7895493. 7380929. 6848199. 6378384. 5946158. 5549250. 5073960. 4594421. 4214732.	.0 YRS. ES YEAR 1994 1993 1992 1991 1990 1989 1988 1987 1986 1985 1984 1983 1982 1981 1980 1979	0.29548 BALANCES 2695072 2348305 2066187 1830842 1615326 1402593 1206943 1065407 978309 912548 843236 774815 707783 634324 563221 500810 445129	YEAR 1974 1974 1973 1972 1971 1970 1969 1968 1967 1966 1963 1964 1963 1962 1960 1959	29 BALANCES 30147 27728 25495 22377 19628 17962 16808 16040 15036 14342 13792 13261 12875 12276 11767 11494 10778	YEAR 4. 1956 7. 1955 4. 1954 0. 1953 7. 1952 9. 1951 8. 1950 6. 1949 8. 1948 6. 1947 0. 1946 7. 1945 3. 1944 5. 1942 6. 1941	90512. 82442. 77680. 71351. 65306. 60749. 56810. 52047. 39614. 26188. 25720. 22449. 22009. 21361. 17193. 16883.
SO.5 SIMULA YEAR 2013 2012 2011 2010 2009 2008 2007 2006 2005 2004 2003 2002 2001 2000 1999 1998	5 35 ATED BALANCES 10451892. 10262641. 10048150. 9692629. 9409584. 9006040. 8673825. 8290698. 7895493. 7380929. 6848199. 6378384. 5946158. 5549250. 5073960. 4594421.	.0 YRS. ES YEAR 1994 1993 1992 1991 1990 1989 1988 1987 1986 1985 1984 1983 1982 1981 1980	0.29541 BALANCES 2695072 2348305 2066187 1830842 1615326 1402593 1206943 1065407 978309 912548 843236 774815 707783 634324 563221 500810	YEAR 1975 1974 1973 1972 1970 1969 1968 1967 1966 1965 1964 1963 1962 1961 1959	29 BALANCES 30147 27728 25495 22377 19628 17962 16808 16040 15036 14342 13792 13261 12875 12276 11767	YEAR 4. 1956 7. 1955 4. 1954 0. 1953 7. 1952 9. 1951 8. 1950 6. 1949 8. 1948 6. 1947 0. 1946 7. 1945 3. 1944 5. 1942 6. 1941 5. 0	90512. 82442. 77680. 71351. 65306. 60749. 56810. 52047. 39614. 26188. 25720. 22449. 22009. 21361. 17193. 16883.

DISF	MEA	1	SSD		IV	REI	
S1.	.5 - 30	1 YRS.	0.3416E	+12	31	100.	00
SIMUL	ATED BALANCE	ES '					
YEAR	BALANCES	YEAR	BALANCES	YEAR			BALANCES
2013	10417058.	1994	2691766.		297097		91760.
2012	10247056.	1993	2343816.	1974	273594	. 1955	83591.
2011	10047693.	1992	2060743.	1973	251939	. 1954	78721.
2010	9703632.	1991	1824634.	1972	221419	. 1953	72278.
2009	9428762.	1990	1608531.	1971	194572	. 1952	. 66119 .
2008	9030556.	1989	1395370.	1970	178503	. 1951	61450.
2007	8701234.	1988	1199418.	1969	167494	. 1950	57405.
2006	8319000.	1987	1057652.	1968	160282	. 1949	52545.
2005	7923125.	1986	970366.	1967	150652	. 1948	40031.
2004	7406748.	1985	904464.	1966	144052	. 1947	26536.
2003	6871370.	1984	835086.	1965	138825		26001.
2002	6398304.	1983	766694.	1964	133740	. 1945	22667.
2001	5962456.	1982	699801.	1963	130034	. 1944	22169.
2000	5561797.	1981	626597.	1962	124154	. 1943	21470.
1999	5082880.	1980	555862.	1961	119124	. 1942	17260.
1998	4599997.	1979	493918.	1960	116413	. 1941	16918.
1997	4217340.	1978	438786.	1959	109235	. 0	0.
1996	3677822.	1977	384887.	1958	103943		0.
1995	3229452.	1976	329725.	1957	97957	. 0	0.
DISF	MEA1	N	· SSD		IV	REI	
S2.	5 27	.4 YRS.	. SSD 0.3717E	+12	IV 32	REI 100.	00.
S2.		.4 YRS.		+12			00.
S2.	5 27	.4 YRS. ES YEAR	0.3717E BALANCES	YEAR	32	100. YEAR	BALANCES
S2. SIMUL	5 27. ATED BALANCI	.4 YRS. ES YEAR 1994	0.3717E BALANCES 2691926.	YEAR 1975	32	100. YEAR . 1956	BALANCES 92777.
S2. SIMUL YEAR 2013 2012	5 27. ATED BALANCI BALANCES	.4 YRS. ES YEAR 1994 1993	0.3717E BALANCES	YEAR 1975 1974	32 BALANCES	100. YEAR . 1956 . 1955	BALANCES 92777. 84501.
S2. SIMUL YEAR 2013	5 27. ATED BALANCE BALANCES 10400642.	.4 YRS. ES YEAR 1994	0.3717E BALANCES 2691926.	YEAR 1975 1974	32 BALANCES 292156	100. YEAR . 1956 . 1955 . 1954	BALANCES 92777. 84501. 79520.
S2. SIMUL YEAR 2013 2012	5 27. ATED BALANCES BALANCES 10400642. 10244211. 10054589. 9717024.	.4 YRS. ES YEAR 1994 1993	0.3717E BALANCES 2691926. 2342948.	YEAR 1975 1974 1973	32 BALANCES 292156 269419 248520 218729	100. YEAR . 1956 . 1955 . 1954 . 1953	BALANCES 92777. 84501. 79520. 72965.
S2. SIMUL YEAR 2013 2012 2011 2010 2009	5 27. ATED BALANCES BALANCES 10400642. 10244211. 10054589.	.4 YRS. ES YEAR 1994 1993 1992 1991	0.3717E BALANCES 2691926. 2342948. 2058818.	YEAR 1975 1974 1973 1972 1971	32 BALANCES 292156 269419 248520 218729 192566	100. YEAR . 1956 . 1955 . 1954 . 1953	BALANCES 92777. 84501. 79520. 72965. 66699.
S2. SIMUI YEAR 2013 2012 2011 2010	5 27. ATED BALANCES BALANCES 10400642. 10244211. 10054589. 9717024.	.4 YRS. ES YEAR 1994 1993 1992 1991	0.3717E BALANCES 2691926. 2342948. 2058818. 1821640.	YEAR 1975 1974 1973 1972 1971 1970	32 BALANCES 292156 269419 248520 218729 192566 177127	100. YEAR . 1956 . 1955 . 1954 . 1953 . 1952	BALANCES 92777. 84501. 79520. 72965. 66699. 61928.
S2. SIMUI YEAR 2013 2012 2011 2010 2009 2008 2007	5 27. ATED BALANCE BALANCES 10400642. 10244211. 10054589. 9717024. 9446006.	4 YRS. ES YEAR 1994 1993 1992 1991 1990 1989	0.3717E BALANCES 2691926. 2342948. 2058818. 1821640. 1604480.	YEAR 1975 1974 1973 1972 1971 1970	32 BALANCES 292156 269419 248520 218729 192566	100. YEAR . 1956 . 1954 . 1953 . 1952 . 1951	BALANCES 92777. 84501. 79520. 72965. 66699. 61928. 57792.
S2. SIMUI YEAR 2013 2012 2011 2010 2009 2008	5 27. ATED BALANCE BALANCES 10400642. 10244211. 10054589. 9717024. 9446006. 9049577.	.4 YRS. ES YEAR 1994 1993 1992 1991 1990	0.3717E BALANCES 2691926. 2342948. 2058818. 1821640. 1604480. 1390302. 1193398. 1050781.	YEAR 1975 1974 1973 1972 1971 1970 1969 1968	32 BALANCES 292156 269419 248520 218729 192566 177127	100. YEAR . 1956 . 1955 . 1954 . 1953 . 1952 . 1951	BALANCES 92777. 84501. 79520. 72965. 66699. 61928. 57792.
S2. SIMUI YEAR 2013 2012 2011 2010 2009 2008 2007	5 27. ATED BALANCE BALANCES 10400642. 10244211. 10054589. 9717024. 9446006. 9049577. 8720477.	4 YRS. ES YEAR 1994 1993 1992 1991 1990 1989	0.3717E BALANCES 2691926. 2342948. 2058818. 1821640. 1604480. 1390302. 1193398.	YEAR 1975 1974 1973 1972 1971 1970 1969 1968	32 BALANCES 292156 269419 248520 218729 192566 177127 166684	100. YEAR . 1956 . 1954 . 1953 . 1952 . 1951 . 1950	BALANCES 92777. 84501. 79520. 72965. 66699. 61928. 57792.
S2. SIMUI YEAR 2013 2012 2011 2010 2009 2008 2007 2006 2005 2004	5 27. ATED BALANCE BALANCES 10400642. 10244211. 10054589. 9717024. 9446006. 9049577. 8720477. 8337383.	4 YRS. ES YEAR 1994 1993 1992 1991 1990 1989 1988 1987 1986 1985	0.3717E BALANCES 2691926. 2342948. 2058818. 1821640. 1604480. 1390302. 1193398. 1050781.	YEAR 1975 1974 1973 1972 1971 1970 1969 1968 1967	32 BALANCES 292156 269419 248520 218729 192566 177127 166684 159970	100. YEAR . 1956 . 1954 . 1953 . 1952 . 1951 . 1950 . 1949	BALANCES 92777. 84501. 79520. 72965. 66699. 61928. 57792. 52852. 40267. 26711.
S2. SIMUI YEAR 2013 2012 2011 2010 2009 2008 2007 2006 2005	5 27. ATED BALANCE BALANCES 10400642. 10244211. 10054589. 9717024. 9446006. 9049577. 8720477. 8337383. 7939954.	4 YRS. ES YEAR 1994 1993 1992 1991 1990 1989 1988 1987 1986	0.3717E BALANCES 2691926. 2342948. 2058818. 1821640. 1604480. 1390302. 1193398. 1050781. 962779.	YEAR 1975 1974 1973 1972 1971 1970 1969 1968 1967	32 BALANCES 292156 269419 248520 218729 192566 177127 166684 159970 150765	100. YEAR . 1956 . 1954 . 1953 . 1952 . 1951 . 1950 . 1949 . 1948	BALANCES 92777. 84501. 79520. 72965. 66699. 61928. 57792. 52852. 40267. 26711.
S2. SIMUI YEAR 2013 2012 2011 2010 2009 2008 2007 2006 2005 2004	5 27. ATED BALANCES 10400642. 10244211. 10054589. 9717024. 9446006. 9049577. 8720477. 8337383. 7939954. 7421639.	4 YRS. ES YEAR 1994 1993 1992 1991 1990 1989 1988 1987 1986 1985	0.3717E BALANCES 2691926. 2342948. 2058818. 1821640. 1604480. 1390302. 1193398. 1050781. 962779. 896325.	YEAR 1975 1974 1973 1972 1971 1970 1969 1968 1967 1966 1965	32 BALANCES 292156 269419 248520 218729 192566 177127 166684 159970 150765 144520	100. YEAR . 1956 . 1954 . 1953 . 1952 . 1951 . 1950 . 1949 . 1948 . 1947	BALANCES 92777. 84501. 79520. 72965. 66699. 61928. 57792. 52852. 40267. 26125.
S2. SIMUI YEAR 2013 2012 2011 2010 2009 2008 2007 2006 2005 2004 2003	5 27. ATED BALANCES 10400642. 10244211. 10054589. 9717024. 9446006. 9049577. 8720477. 8337383. 7939954. 7421639. 6884172. 6409036. 5971260.	YEAR 1994 1993 1992 1991 1990 1989 1988 1987 1986 1985 1984	0.3717E BALANCES 2691926. 2342948. 2058818. 1821640. 1604480. 1390302. 1193398. 1050781. 962779. 896325. 826578.	YEAR 1975 1974 1973 1972 1971 1970 1969 1968 1967 1966 1965	32 BALANCES 292156 269419 248520 218729 192566 177127 166684 159970 150765 144520 139578	100. YEAR . 1956 . 1954 . 1953 . 1952 . 1951 . 1950 . 1949 . 1948 . 1947 . 1946	BALANCES 92777. 84501. 79520. 72965. 66699. 61928. 57792. 52852. 40267. 26711. 26125.
S2. SIMUI YEAR 2013 2012 2011 2010 2009 2008 2007 2006 2005 2004 2003 2002 2001 2000	5 27. ATED BALANCES 10400642. 10244211. 10054589. 9717024. 9446006. 9049577. 8720477. 8337383. 7939954. 7421639. 6884172. 6409036.	YEAR 1994 1993 1992 1991 1990 1989 1988 1987 1986 1985 1984 1983 1982	0.3717E BALANCES 2691926. 2342948. 2058818. 1821640. 1604480. 1390302. 1193398. 1050781. 962779. 896325. 826578. 758009. 691126. 618109.	YEAR 1975 1974 1973 1972 1971 1970 1969 1968 1967 1966 1965 1964 1963 1962	32 BALANCES 292156 269419 248520 218729 192566 177127 166684 159970 150765 144520 139578	100. YEAR . 1956 . 1954 . 1953 . 1952 . 1951 . 1950 . 1949 . 1948 . 1947 . 1946 . 1944	BALANCES 92777. 84501. 79520. 72965. 66699. 61928. 57792. 52852. 40267. 26711. 26125. 22750. 22220. 21498.
S2. SIMUI YEAR 2013 2012 2011 2010 2009 2008 2007 2006 2005 2004 2003 2002 2001 2000 1999	5 27. ATED BALANCES 10400642. 10244211. 10054589. 9717024. 9446006. 9049577. 8720477. 8337383. 7939954. 7421639. 6884172. 6409036. 5971260.	YEAR 1994 1993 1992 1991 1990 1989 1988 1987 1986 1985 1984 1983	0.3717E BALANCES 2691926. 2342948. 2058818. 1821640. 1604480. 1390302. 1193398. 1050781. 962779. 896325. 826578. 758009. 691126. 618109. 547716.	YEAR 1975 1974 1973 1972 1971 1970 1969 1968 1967 1966 1965 1964 1963 1962 1961	32 BALANCES 292156 269419 248520 218729 192566 177127 166684 159970 150765 144520 139578 134710 131160	100. YEAR . 1956 . 1954 . 1953 . 1952 . 1951 . 1950 . 1949 . 1948 . 1947 . 1946 . 1944	BALANCES 92777. 84501. 79520. 72965. 66699. 61928. 57792. 52852. 40267. 26711. 26125. 22750. 22220. 21498. 17273.
S2. SIMUI YEAR 2013 2012 2011 2010 2009 2008 2007 2006 2005 2004 2003 2002 2001 2000	5 27. ATED BALANCES 10400642. 10244211. 10054589. 9717024. 9446006. 9049577. 8720477. 8337383. 7939954. 7421639. 6884172. 6409036. 5971260. 5568882.	YEAR 1994 1993 1992 1991 1990 1989 1988 1987 1986 1985 1984 1983 1982	0.3717E BALANCES 2691926. 2342948. 2058818. 1821640. 1604480. 1390302. 1193398. 1050781. 962779. 896325. 826578. 758009. 691126. 618109.	YEAR 1975 1974 1973 1972 1971 1970 1969 1968 1967 1966 1965 1964 1963 1962 1961	32 BALANCES 292156 269419 248520 218729 192566 177127 166684 159970 150765 144520 139578 134710 131160 125380	100. YEAR . 1956 . 1954 . 1953 . 1952 . 1951 . 1950 . 1949 . 1946 . 1945 . 1944 . 1943 . 1942	BALANCES 92777. 84501. 79520. 72965. 66699. 61928. 57792. 52852. 40267. 26711. 26125. 22750. 22220. 21498. 17273. 16923.
S2. SIMUI YEAR 2013 2012 2011 2010 2009 2008 2007 2006 2005 2004 2003 2002 2001 2000 1999	5 27. ATED BALANCE BALANCES 10400642. 10244211. 10054589. 9717024. 9446006. 9049577. 8720477. 8337383. 7939954. 7421639. 6884172. 6409036. 5971260. 5568882. 5088470.	YEAR 1994 1993 1992 1991 1990 1989 1988 1987 1986 1985 1984 1983 1982 1981	0.3717E BALANCES 2691926. 2342948. 2058818. 1821640. 1604480. 1390302. 1193398. 1050781. 962779. 896325. 826578. 758009. 691126. 618109. 547716.	YEAR 1975 1974 1973 1972 1971 1970 1969 1968 1967 1966 1965 1964 1963 1962 1961 1960	32 BALANCES 292156 269419 248520 218729 192566 177127 166684 159970 150765 144520 139578 134710 131160 125380 120399	100. YEAR . 1956 . 1954 . 1953 . 1952 . 1951 . 1950 . 1949 . 1946 . 1945 . 1944 . 1943 . 1942 . 1941	BALANCES 92777. 84501. 79520. 72965. 66699. 61928. 57792. 52852. 40267. 26711. 26125. 22750. 22220. 21498. 17273. 16923. 0.
S2. SIMUI YEAR 2013 2012 2011 2010 2009 2008 2007 2006 2005 2004 2003 2002 2001 2000 1999 1998 1997 1996	5 27. ATED BALANCES 10400642. 10244211. 10054589. 9717024. 9446006. 9049577. 8720477. 8337383. 7939954. 7421639. 6884172. 6409036. 5971260. 5568882. 5088470. 4604296.	YEAR 1994 1993 1992 1991 1990 1989 1988 1987 1986 1985 1984 1983 1982 1981 1980	0.3717E BALANCES 2691926. 2342948. 2058818. 1821640. 1604480. 1390302. 1193398. 1050781. 962779. 896325. 826578. 758009. 691126. 618109. 547716. 486248.	YEAR 1975 1974 1973 1972 1971 1970 1969 1968 1967 1966 1965 1964 1963 1962 1961 1960 1959 1958	32 BALANCES 292156 269419 248520 218729 192566 177127 166684 159970 150765 144520 139578 134710 131160 125380 120399 117694	100. YEAR . 1956 . 1954 . 1953 . 1952 . 1951 . 1950 . 1949 . 1946 . 1945 . 1944 . 1943 . 1942 . 1941	BALANCES 92777. 84501. 79520. 72965. 66699. 61928. 57792. 52852. 40267. 26711. 26125. 22750. 22220. 21498. 17273. 16923. 0.
S2. SIMUI YEAR 2013 2012 2011 2010 2009 2008 2007 2006 2005 2004 2003 2002 2001 2000 1999 1998 1997	5 27. ATED BALANCE BALANCES 10400642. 10244211. 10054589. 9717024. 9446006. 9049577. 8720477. 8337383. 7939954. 7421639. 6884172. 6409036. 5971260. 5568882. 5088470. 4604296. 4220508.	YEAR 1994 1993 1992 1991 1990 1989 1988 1987 1986 1985 1984 1983 1982 1981 1980 1979	0.3717E BALANCES 2691926. 2342948. 2058818. 1821640. 1604480. 1390302. 1193398. 1050781. 962779. 896325. 826578. 758009. 691126. 618109. 547716. 486248. 431701.	YEAR 1975 1974 1973 1972 1971 1970 1969 1968 1967 1966 1965 1964 1963 1961 1960 1959 1958	32 BALANCES 292156 269419 248520 218729 192566 177127 166684 159970 150765 144520 139578 134710 131160 125380 120399 117694 110487	100. YEAR . 1956 . 1954 . 1953 . 1952 . 1951 . 1950 . 1949 . 1948 . 1947 . 1946 . 1943 . 1942 . 1941 . 0	BALANCES 92777. 84501. 79520. 72965. 66699. 61928. 57792. 52852. 40267. 26711. 26125. 22750. 22220. 21498. 17273. 16923. 0.

DISP	MEA	N.	SSD		IV	REI	
LO.5	5 44	.4 YRS.	0.2627E	+12	27	86.	40
SIMULA	ATED BALANCI	ES					
YEAR	BALANCES	YEAR	BALANCES	YEAR	BALANCES	YEAR	BALANCES
2013	10476276.	1994	2696399.	1975	302813	. 1956	89608.
2012	10274997.	1993	2350474.	1974	278358	. 1955	81601.
2011	10050827.	1992	2068961.	1973	255771		76907.
2010	9687660.	1991	1834044.	1972	224333	. 1953	70650.
2009	9398826.	1990	1618800.	1971	196589	. 1952	64680.
2008	8991138.	1989	1406167.	1970	179677		60199.
2007	8656250.	1988	1210445.	1969	167903	. 1950	56338.
2006	8271778.	1987	1068730.	1968	160016	. 1949	51651.
2005	7876335.	1986	981441.	1967	149799	. 1948	39282.
2004	7362343.	1985	915531.	1966	142704	. 1947	25899.
2003	6830731.	1984	846110.	1965	137074	. 1946	25467.
2002	6362501.	1983	777599.		131677		
2001	5932299.	1982	710483.	1963	127745	. 1944	21831.
2000	5537779.	1981	636923.		121716	. 1943	21224.
1999	5065048.	1980	565686.	1961	116606	. 1942	17094.
1998	4588038.	1979	503108.	1960	113881	. 1941	
1997	4210817.	1978	447231.	1959	106741		0.
1996	3675952.	1.977	392490.	1958	101530		
1995	3231321.	1976	336402.	1957	95661		
DISP	MEA	N	SSD		IV	REI	
DISP L1.5		N .0 YRS.	SSD 0.3203E	+12	IV 30	REI 98.	22
L1.5		.0 YRS.		+12			22
L1.5	35	.0 YRS.	0.3203E	+12 YEAR	30		22 BALANCES
L1.5 SIMULA	35 ATED BALANCI	.0 YRS. ES	0.3203E		30	98. YEAR	BALANCES
L1.5 SIMULA YEAR	5 35 ATED BALANCE BALANCES	.0 YRS. ES YEAR	0.3203E BALANCES	YEAR 1975	30 BALANCES	98. YEAR . 1956	BALANCES 90896.
L1.5 SIMULA YEAR 2013	5 35 ATED BALANCE BALANCES 10431806.	.0 YRS. ES YEAR 1994	0.3203E BALANCES 2695973.	YEAR 1975 1974	30 BALANCES 299310	98. YEAR . 1956 . 1955	BALANCES 90896.
L1.5 SIMULA YEAR 2013 2012	35 ATED BALANCE BALANCES 10431806. 10250900.	.0 YRS. ES YEAR 1994 1993	0.3203E BALANCES 2695973. 2348831.	YEAR 1975 1974	30 BALANCES 299310 275334	98. YEAR . 1956 . 1955	BALANCES 90896. 82808. 78019.
L1.5 SIMULA YEAR 2013 2012 2011	35 ATED BALANCE BALANCES 10431806. 10250900. 10043125.	.0 YRS. ES YEAR 1994 1993 1992	0.3203E BALANCES 2695973. 2348831. 2066355.	YEAR 1975 1974 1973	30 BALANCES 299310 275334 253233	98. YEAR . 1956 . 1955 . 1954	BALANCES 90896. 82808. 78019. 71655.
L1.5 SIMULA YEAR 2013 2012 2011 2010	35 ATED BALANCE BALANCES 10431806. 10250900. 10043125. 9692807.	.0 YRS. ES YEAR 1994 1993 1992	0.3203E BALANCES 2695973. 2348831. 2066355. 1830675.	YEAR 1975 1974 1973 1972	30 BALANCES 299310 275334 253233 222294	98. YEAR . 1956 . 1954 . 1953 . 1952	BALANCES 90896. 82808. 78019. 71655. 65573.
L1.5 SIMULA YEAR 2013 2012 2011 2010 2009	35 ATED BALANCES BALANCES 10431806. 10250900. 10043125. 9692807. 9413575.	.0 YRS. ES YEAR 1994 1993 1992 1991	0.3203E BALANCES 2695973. 2348831. 2066355. 1830675. 1614857.	YEAR 1975 1974 1973 1972 1971 1970	30 BALANCES 299310 275334 253233 222294 195056	98. YEAR . 1956 . 1954 . 1953 . 1952 . 1951	BALANCES 90896. 82808. 78019. 71655. 65573.
L1.5 SIMULA YEAR 2013 2012 2011 2010 2009 2008	35 ATED BALANCES BALANCES 10431806. 10250900. 10043125. 9692807. 9413575. 9012643.	.0 YRS. ES YEAR 1994 1993 1992 1991 1990	0.3203E BALANCES 2695973. 2348831. 2066355. 1830675. 1614857. 1401844.	YEAR 1975 1974 1973 1972 1971 1970	30 BALANCES 299310 275334 253233 222294 195056 178634	98. YEAR . 1956 . 1954 . 1953 . 1952 . 1951	BALANCES 90896. 82808. 78019. 71655. 65573. 60976. 57002.
L1.5 SIMULA YEAR 2013 2012 2011 2010 2009 2008 2007	35 ATED BALANCES BALANCES 10431806. 10250900. 10043125. 9692807. 9413575. 9012643. 8682003.	O YRS. ES YEAR 1994 1993 1992 1991 1990 1989 1988	0.3203E BALANCES 2695973. 2348831. 2066355. 1830675. 1614857. 1401844. 1205912.	YEAR 1975 1974 1973 1972 1971 1970	30 BALANCES 299310 275334 253233 222294 195056 178634 167317	98. YEAR . 1956 . 1954 . 1953 . 1952 . 1951 . 1950	BALANCES 90896. 82808. 78019. 71655. 65573. 60976. 57002. 52209.
L1.5 SIMULA YEAR 2013 2012 2011 2010 2009 2008 2007 2006	35 ATED BALANCES BALANCES 10431806. 10250900. 10043125. 9692807. 9413575. 9012643. 8682003. 8299649.	O YRS. YEAR 1994 1993 1992 1991 1990 1989 1988 1987	0.3203E BALANCES 2695973. 2348831. 2066355. 1830675. 1614857. 1401844. 1205912. 1064071.	YEAR 1975 1974 1973 1972 1971 1970 1969 1968	30 BALANCES 299310 275334 253233 222294 195056 178634 167317 159844	98. YEAR . 1956 . 1954 . 1952 . 1951 . 1950 . 1949	BALANCES 90896. 82808. 78019. 71655. 65573. 60976. 57002. 52209. 39755.
L1.5 SIMULA YEAR 2013 2012 2011 2010 2009 2008 2007 2006 2005	35 ATED BALANCES 10431806. 10250900. 10043125. 9692807. 9413575. 9012643. 8682003. 8299649. 7904616.	O YRS. YEAR 1994 1993 1992 1991 1990 1989 1988 1987 1986	0.3203E BALANCES 2695973. 2348831. 2066355. 1830675. 1614857. 1401844. 1205912. 1064071. 976652.	YEAR 1975 1974 1973 1972 1971 1970 1969 1968 1967	30 BALANCES 299310 275334 253233 222294 195056 178634 167317 159844 149998	98. YEAR . 1956 . 1954 . 1953 . 1952 . 1951 . 1949 . 1948 . 1947	BALANCES 90896. 82808. 78019. 71655. 65573. 60976. 57002. 52209. 39755. 26307.
L1.5 SIMULA YEAR 2013 2012 2011 2010 2009 2008 2007 2006 2005 2004	35 ATED BALANCES 10431806. 10250900. 10043125. 9692807. 9413575. 9012643. 8682003. 8299649. 7904616. 7389781.	O YRS. YEAR 1994 1993 1992 1991 1990 1989 1988 1987 1986 1985	0.3203E BALANCES 2695973. 2348831. 2066355. 1830675. 1614857. 1401844. 1205912. 1064071. 976652. 910580.	YEAR 1975 1974 1973 1972 1971 1970 1969 1968 1967	30 BALANCES 299310 275334 253233 222294 195056 178634 167317 159844 149998 143226	98. YEAR . 1956 . 1954 . 1953 . 1952 . 1951 . 1949 . 1948 . 1947	BALANCES 90896. 82808. 78019. 71655. 65573. 60976. 57002. 52209. 39755. 26307. 25815.
L1.5 SIMULA YEAR 2013 2012 2011 2010 2009 2008 2007 2006 2005 2004 2003	5 35 ATED BALANCES 10431806. 10250900. 10043125. 9692807. 9413575. 9012643. 8682003. 8299649. 7904616. 7389781. 6856411.	O YRS. YEAR 1994 1993 1992 1991 1990 1989 1988 1987 1986 1985 1984	0.3203E BALANCES 2695973. 2348831. 2066355. 1830675. 1614857. 1401844. 1205912. 1064071. 976652. 910580. 840993.	YEAR 1975 1974 1973 1972 1971 1970 1969 1968 1967 1966 1965	30 BALANCES 299310 275334 253233 222294 195056 178634 167317 159844 149998 143226 137866	98. YEAR . 1956 . 1954 . 1953 . 1952 . 1951 . 1950 . 1948 . 1947 . 1946	BALANCES 90896. 82808. 78019. 71655. 65573. 60976. 57002. 52209. 39755. 26307. 25815. 22520. 22057.
L1.5 SIMULA YEAR 2013 2012 2011 2010 2009 2008 2007 2006 2005 2004 2003 2002	35 ATED BALANCES 10431806. 10250900. 10043125. 9692807. 9413575. 9012643. 8682003. 8299649. 7904616. 7389781. 6856411. 6385673.	O YRS. YEAR 1994 1993 1992 1991 1990 1989 1988 1987 1986 1985 1984 1983	0.3203E BALANCES 2695973. 2348831. 2066355. 1830675. 1614857. 1401844. 1205912. 1064071. 976652. 910580. 840993. 772345.	YEAR 1975 1974 1973 1972 1971 1970 1969 1968 1967 1966 1965 1964	30 BALANCES 299310 275334 253233 222294 195056 178634 167317 159844 149998 143226 137866 132686	98. YEAR . 1956 . 1954 . 1953 . 1952 . 1951 . 1949 . 1946 . 1945 . 1945	BALANCES 90896. 82808. 78019. 71655. 65573. 60976. 57002. 52209. 39755. 26307. 25815. 22520. 22057.
L1.5 SIMULA YEAR 2013 2012 2011 2010 2009 2008 2007 2006 2005 2004 2003 2002 2001 2000 1999	5 35 ATED BALANCES 10431806. 10250900. 10043125. 9692807. 9413575. 9012643. 8682003. 8299649. 7904616. 7389781. 6856411. 6385673. 5952365.	YEAR 1994 1993 1992 1991 1990 1989 1988 1987 1986 1985 1984 1983 1982	0.3203E BALANCES 2695973. 2348831. 2066355. 1830675. 1614857. 1401844. 1205912. 1064071. 976652. 910580. 840993. 772345. 705150.	YEAR 1974 1974 1972 1971 1970 1969 1968 1967 1966 1965 1964 1963	30 BALANCES 299310 275334 253233 222294 195056 178634 167317 159844 149998 143226 137866 132686 128920	98. YEAR . 1956 . 1954 . 1953 . 1952 . 1951 . 1950 . 1948 . 1947 . 1946 . 1944	BALANCES 90896. 82808. 78019. 71655. 65573. 60976. 57002. 52209. 39755. 26307. 25815. 22520. 22057. 21390.
L1.5 SIMULA YEAR 2013 2012 2011 2010 2009 2008 2007 2006 2005 2004 2003 2002 2001 2000	5 35 ATED BALANCES 10431806. 10250900. 10043125. 9692807. 9413575. 9012643. 8682003. 8299649. 7904616. 7389781. 6856411. 6385673. 5952365. 5554345.	YEAR 1994 1993 1992 1991 1990 1989 1988 1987 1986 1985 1984 1983 1982	0.3203E BALANCES 2695973. 2348831. 2066355. 1830675. 1614857. 1401844. 1205912. 1064071. 976652. 910580. 840993. 772345. 705150. 631595.	YEAR 1974 1974 1972 1971 1970 1969 1968 1967 1966 1965 1964 1963	30 BALANCES 299310 275334 253233 222294 195056 178634 167317 159844 149998 143226 137866 132686 128920 123010	98. YEAR . 1956 . 1954 . 1953 . 1952 . 1951 . 1948 . 1947 . 1946 . 1944 . 1943	BALANCES 90896. 82808. 78019. 71655. 65573. 60976. 57002. 52209. 39755. 26307. 25815. 22520. 22057. 21390. 17206.
L1.5 SIMULA YEAR 2013 2012 2011 2010 2009 2008 2007 2006 2005 2004 2003 2002 2001 2000 1999	5 35 ATED BALANCES 10431806. 10250900. 10043125. 9692807. 9413575. 9012643. 8682003. 8299649. 7904616. 7389781. 6856411. 6385673. 5952365. 5554345.	YEAR 1994 1993 1992 1991 1990 1989 1988 1987 1986 1985 1984 1983 1982 1981	0.3203E BALANCES 2695973. 2348831. 2066355. 1830675. 1614857. 1401844. 1205912. 1064071. 976652. 910580. 840993. 772345. 705150. 631595. 560459.	YEAR 1975 1974 1973 1972 1971 1970 1969 1968 1967 1966 1965 1964 1963 1962	30 BALANCES 299310 275334 253233 222294 195056 178634 167317 159844 149998 143226 137866 132686 128920 123010 117977	98. YEAR . 1956 . 1954 . 1953 . 1952 . 1951 . 1950 . 1948 . 1947 . 1946 . 1943 . 1942 . 1941	BALANCES 90896. 82808. 78019. 71655. 65573. 60976. 57002. 52209. 39755. 26307. 25815. 22520. 22057. 21390. 17206. 16886.
L1.5 SIMULA YEAR 2013 2012 2011 2010 2009 2008 2007 2006 2005 2004 2003 2002 2001 2000 1999 1998	5 35 ATED BALANCES 10431806. 10250900. 10043125. 9692807. 9413575. 9012643. 8682003. 8299649. 7904616. 7389781. 6856411. 6385673. 5952365. 5554345. 5078017. 4597540.	YEAR 1994 1993 1992 1991 1990 1989 1988 1987 1986 1985 1984 1983 1982 1981 1980	0.3203E BALANCES 2695973. 2348831. 2066355. 1830675. 1614857. 1401844. 1205912. 1064071. 976652. 910580. 840993. 772345. 705150. 631595. 560459. 498075.	YEAR 1975 1974 1973 1972 1971 1970 1969 1968 1967 1966 1965 1964 1963 1962	30 BALANCES 299310 275334 253233 222294 195056 178634 167317 159844 149998 143226 137866 132686 128920 123010 117977 115290	98. YEAR . 1956 . 1954 . 1953 . 1952 . 1951 . 1949 . 1946 . 1945 . 1944 . 1943 . 1942	BALANCES 90896. 82808. 78019. 71655. 65573. 60976. 57002. 52209. 39755. 26307. 25815. 22520. 22057. 21390. 17206. 16886. 0.
L1.5 SIMULA YEAR 2013 2012 2011 2010 2009 2008 2007 2006 2005 2004 2003 2002 2001 2000 1999 1998 1997	5 35 ATED BALANCES 10431806. 10250900. 10043125. 9692807. 9413575. 9012643. 8682003. 8299649. 7904616. 7389781. 6856411. 6385673. 5952365. 5554345. 5078017. 4597540. 4217062.	YEAR 1994 1993 1992 1991 1990 1989 1988 1987 1986 1985 1984 1983 1982 1981 1980 1979	0.3203E BALANCES 2695973. 2348831. 2066355. 1830675. 1614857. 1401844. 1205912. 1064071. 976652. 910580. 840993. 772345. 705150. 631595. 560459. 498075. 442476.	YEAR 1975 1974 1973 1972 1971 1970 1969 1968 1967 1966 1965 1964 1963 1962	30 BALANCES 299310 275334 253233 222294 195056 178634 167317 159844 149998 143226 137866 132686 128920 123010 117977 115290 108157	98. YEAR . 1956 . 1954 . 1953 . 1952 . 1951 . 1948 . 1947 . 1944 . 1943 . 1944 . 1944	BALANCES 90896. 82808. 78019. 71655. 65573. 60976. 57002. 52209. 39755. 26307. 25815. 22520. 22057. 21390. 17206. 16886. 0.

DISE	MEA1	N	SSD		IV	REI	
L2.	.5 30	.1 YRS.	0.3598	E+12	32	99.	98
SIMUI	LATED BALANCI	ES					
YEAR	BALANCES	YEAR	BALANCES	ŶEAR	BALANCES	YEAR	BALANCES
2013	10416108.	1994	2696158.	1975	29500	4. 1956	92152.
2012	10251402.	1993	2347845.	1974	27171	.2. 1955	83950.
2011	10055500.	1992	2064290.	1973	25028	86. 1954	79039.
2010	9713363.	1991	1827607.	1972	22000	6. 1953	72551.
2009	9439199.	1990	1610866.	1971	19339	9. 1952	66346.
2008	9040814.	1989	1397030.	1970	17756	3. 1951	61631.
2007	8710751.	1988	1200392.	. 1969	16677	4. 1950	57545.
2006	8327502.	1987	1057957.	1968	15976	7. 1949	52650.
2005	7930573.	1986	970042.	1967	15032	3. 1948	40108.
2004	7413262.	1985	903 57 1.	1966	14389	0. 1947	26591.
2003	6877148.	1984	833698.	1965	13881	.0. 1946	26040.
2002	6403557.	1983	764896.	1964	13385	1945	22693.
2001	5967380.	1982	697685.	1963	13025	2. 1944	22185.
2000	5566552.	1981	624257.	1962	12445	55. 1943	21479.
1999	5087584.	1980	553389.	1961	11948	7. 1942	17264.
1998	4604716.	1979	491395.	1960	11681		16920.
1997	4222088.	1978	436287.		10965		
1996	3682556.	1977	382475.		10436	58. C	
1995	3234077.	1976	327453.		9837		
DISE	P MEAI	N	SSD		IV	REI	
DISE R1.		N .3 YRS.		E+12	IV 24	REI 100.	00
R1.		.3 YRS.	SSD 0.2044E	E+12			00
R1.	.5 36	.3 YRS.		E+12 YEAR			00 BALANCES
R1. SIMUI	.5 36 LATED BALANCI	.3 YRS. ES	0.2044	YEAR	24	100. YEAR	BALANCES
R1. SIMUI YEAR	.5 36 LATED BALANCI BALANCES	.3 YRS. ES YEAR	0.2044E	YEAR 1975	24 BALANCES	100. YEAR 24. 1956	BALANCES 89696.
R1. SIMUI YEAR 2013	.5 36 LATED BALANCI BALANCES 10500109.	.3 YRS. ES YEAR 1994	0.2044E BALANCES 2685829.	YEAR 1975 1974	24 BALANCES 30382	100. YEAR 24. 1956 33. 1955	BALANCES 89696. 81631.
R1. SIMUI YEAR 2013 2012	.5 36 LATED BALANCI BALANCES 10500109. 10293517.	.3 YRS. ES YEAR 1994 1993	0.2044E BALANCES 2685829. 2340880.	YEAR 1975 1974 1973	24 BALANCES 30382 27955	100. YEAR 24. 1956 53. 1955 5. 1954	BALANCES 89696. 81631. 76888.
R1. SIMUI YEAR 2013 2012 2011	.5 36 LATED BALANCI BALANCES 10500109. 10293517. 10064095.	.3 YRS. ES YEAR 1994 1993 1992	0.2044EBALANCES 2685829. 2340880. 2060272.	YEAR 1975 1974 1973	24 BALANCES 30382 27955 25711	100. YEAR 24. 1956 33. 1955 5. 1954 32. 1953	BALANCES 89696. 81631. 76888. 70593.
R1. SIMUI YEAR 2013 2012 2011 2010	.5 36 LATED BALANCI BALANCES 10500109. 10293517. 10064095. 9695834.	.3 YRS. ES YEAR 1994 1993 1992 1991	0.2044EBALANCES 2685829. 2340880. 2060272. 1826236.	YEAR 1975 1974 1973 1972	24 BALANCES 30382 27955 25711 22578	100. YEAR 24. 1956 33. 1955 5. 1954 82. 1953	BALANCES 89696. 81631. 76888. 70593. 64595.
R1. SIMUI YEAR 2013 2012 2011 2010 2009	.5 36 LATED BALANCI BALANCES 10500109. 10293517. 10064095. 9695834. 9402144.	.3 YRS. ES YEAR 1994 1993 1992 1991	0.2044E BALANCES 2685829. 2340880. 2060272. 1826236. 1611863.	YEAR 1975 1974 1973 1972 1971	24 BALANCES 30382 27955 25711 22578 19808	100. YEAR 24. 1956 33. 1955 5. 1954 82. 1953 81. 1952	BALANCES 89696. 81631. 76888. 70593. 64595.
R1. SIMUI YEAR 2013 2012 2011 2010 2009 2008	.5 36 LATED BALANCI BALANCES 10500109. 10293517. 10064095. 9695834. 9402144. 8990007.	.3 YRS. ES YEAR 1994 1993 1992 1991 1990	0.2044E BALANCES 2685829. 2340880. 2060272. 1826236. 1611863. 1400046.	YEAR 1975 1974 1973 1972 1971 1970	24 BALANCES 30382 27955 25711 22578 19808 18115	YEAR 24. 1956 33. 1955 5. 1954 22. 1953 31. 1952 37. 1951	BALANCES 89696. 81631. 76888. 70593. 64595. 60095. 56230.
R1. SIMUI YEAR 2013 2012 2011 2010 2009 2008 2007	.5 36 LATED BALANCI BALANCES 10500109. 10293517. 10064095. 9695834. 9402144. 8990007. 8651124.	3 YRS. ES YEAR 1994 1993 1992 1991 1990 1989	0.2044E BALANCES 2685829. 2340880. 2060272. 1826236. 1611863. 1400046. 1205021.	YEAR 1975 1974 1973 1972 1971 1970 1969 1968	24 BALANCES 30382 27955 25711 22578 19808 18115 16933	YEAR 24. 1956 33. 1955 5. 1954 22. 1953 31. 1952 37. 1951 34. 1950	BALANCES 89696. 81631. 76888. 70593. 64595. 60095. 56230. 51552.
R1. SIMUI YEAR 2013 2012 2011 2010 2009 2008 2007 2006	.5 36 LATED BALANCI BALANCES 10500109. 10293517. 10064095. 9695834. 9402144. 8990007. 8651124. 8263307.	3 YRS. ES YEAR 1994 1993 1992 1991 1990 1989 1988 1987	0.2044E BALANCES 2685829. 2340880. 2060272. 1826236. 1611863. 1400046. 1205021. 1063874.	YEAR 1975 1974 1973 1972 1971 1970 1969 1968 1967	24 BALANCES 30382 27955 25711 22578 19808 18115 16933 16137	YEAR 24. 1956 33. 1955 5. 1954 82. 1953 81. 1952 87. 1951 84. 1950 74. 1948	BALANCES 89696. 81631. 76888. 70593. 64595. 60095. 56230. 51552. 39199.
R1. SIMUI YEAR 2013 2012 2011 2010 2009 2008 2007 2006 2005	.5 36 LATED BALANCI BALANCES 10500109. 10293517. 10064095. 9695834. 9402144. 8990007. 8651124. 8263307. 7865214.	3 YRS. ES YEAR 1994 1993 1992 1991 1990 1989 1988 1987 1986	0.2044E BALANCES 2685829. 2340880. 2060272. 18262361611863. 1400046. 1205021. 1063874. 977100.	YEAR 1975 1974 1973 1972 1971 1970 1969 1968 1967	24 BALANCES 30382 27955 25711 22578 19808 18115 16933 16137	100. YEAR 24. 1956 33. 1955 5. 1954 32. 1953 31. 1952 37. 1951 34. 1950 44. 1949 55. 1948	BALANCES 89696. 81631. 76888. 70593. 64595. 60095. 56230. 51552. 39199. 25816.
R1. SIMUI YEAR 2013 2012 2011 2010 2009 2008 2007 2006 2005 2004	.5 36 LATED BALANCI BALANCES 10500109. 10293517. 10064095. 9695834. 9402144. 8990007. 8651124. 8263307. 7865214. 7349197.	3 YRS. ES YEAR 1994 1993 1992 1991 1990 1989 1988 1987 1986 1985	0.2044E BALANCES 2685829. 2340880. 2060272. 1826236. 1611863. 1400046. 1205021. 1063874. 977100. 911727.	YEAR 1975 1974 1973 1972 1971 1970 1969 1968 1967 1966	24 BALANCES 30382 27955 25711 22578 19808 18115 16933 16137 15106	100. YEAR 24. 1956 33. 1954 32. 1953 31. 1952 37. 1951 34. 1950 34. 1948 39. 1947	BALANCES 89696. 81631. 76888. 70593. 64595. 60095. 56230. 51552. 39199. 25816. 25376.
R1. SIMUI YEAR 2013 2012 2011 2010 2009 2008 2007 2006 2005 2004 2003	.5 36 LATED BALANCI BALANCES 10500109. 10293517. 10064095. 9695834. 9402144. 8990007. 8651124. 8263307. 7865214. 7349197. 6815977.	3 YRS. ES YEAR 1994 1993 1992 1991 1990 1989 1988 1987 1986 1985 1984	0.2044E BALANCES 2685829. 2340880. 2060272. 1826236. 1611863. 1400046. 1205021. 1063874. 977100. 911727. 842881.	YEAR 1975 1974 1973 1972 1971 1970 1969 1968 1967 1966 1965	24 BALANCES 30382 27955 25711 22578 19808 18115 16933 16137 15106 14385	100. YEAR 24. 1956 33. 1954 32. 1953 31. 1952 37. 1951 34. 1950 34. 1948 39. 1947 17. 1946	BALANCES 89696. 81631. 76888. 70593. 64595. 60095. 56230. 51552. 39199. 25816. 25376. 22138.
R1. SIMUI YEAR 2013 2012 2011 2010 2009 2008 2007 2006 2005 2004 2003 2002	.5 36 LATED BALANCI BALANCES 10500109. 10293517. 10064095. 9695834. 9402144. 8990007. 8651124. 8263307. 7865214. 7349197. 6815977. 6346545.	3 YRS. ES YEAR 1994 1993 1992 1991 1990 1989 1988 1987 1986 1985 1984 1983	0.2044E BALANCES 2685829. 2340880. 2060272. 1826236. 1611863. 1400046. 1205021. 1063874. 977100. 911727. 842881. 774967.	YEAR 1975 1974 1973 1972 1971 1970 1969 1968 1967 1966 1965 1964	24 BALANCES 30382 27955 25711 22578 19808 18115 16933 16137 15106 14385 13810	100. YEAR 24. 1956 33. 1954 32. 1953 31. 1952 37. 1951 34. 1949 35. 1948 39. 1947 17. 1946	BALANCES 89696. 81631. 76888. 70593. 64595. 60095. 56230. 51552. 39199. 25816. 25376. 22138. 21736.
R1. SIMUI YEAR 2013 2012 2011 2010 2009 2008 2007 2006 2005 2004 2003 2002 2001	.5 36 LATED BALANCI BALANCES 10500109. 10293517. 10064095. 9695834. 9402144. 8990007. 8651124. 8263307. 7865214. 7349197. 6815977. 6346545. 5915633.	3 YRS. ES YEAR 1994 1993 1992 1991 1990 1989 1988 1987 1986 1985 1984 1983	0.2044E BALANCES 2685829. 2340880. 2060272. 1826236. 1611863. 1400046. 1205021. 1063874. 977100. 911727. 842881. 774967. 708456.	YEAR 1975 1974 1973 1972 1971 1970 1969 1968 1967 1966 1965 1964 1963	24 BALANCES 30382 27955 25711 22578 19808 18115 16933 16137 15106 14385 13810 13258	100. YEAR 24. 1956 33. 1955 5. 1954 32. 1953 31. 1952 37. 1951 34. 1949 35. 1946 36. 1947 37. 1946 31. 1943	BALANCES 89696. 81631. 76888. 70593. 64595. 60095. 56230. 51552. 39199. 25816. 25376. 22138. 21736. 21138.
R1. SIMUI YEAR 2013 2012 2011 2010 2009 2008 2007 2006 2005 2004 2003 2002 2001 2000	.5 36 LATED BALANCI BALANCES 10500109. 10293517. 10064095. 9695834. 9402144. 8990007. 8651124. 8263307. 7865214. 7349197. 6815977. 6346545. 5915633. 5520978.	3 YRS. ES YEAR 1994 1993 1992 1991 1990 1989 1988 1987 1986 1985 1984 1983 1982	0.2044E BALANCES 2685829. 2340880. 2060272. 1826236. 1611863. 1400046. 1205021. 1063874. 977100. 911727. 842881. 774967. 708456. 635490.	YEAR 1975 1974 1973 1972 1971 1970 1969 1968 1967 1966 1965 1964 1963 1962	24 BALANCES 30382 27955 25711 22578 19808 18115 16933 16137 15106 14385 13810 13258 12852	100. YEAR 24. 1956 33. 1955 35. 1954 32. 1953 31. 1955 34. 1956 34. 1949 35. 1946 36. 1947 37. 1946 31. 1943	BALANCES 89696. 81631. 76888. 70593. 64595. 60095. 56230. 51552. 39199. 25816. 25376. 22138. 21736. 21138. 17020.
R1. SIMUI YEAR 2013 2012 2011 2010 2009 2008 2007 2006 2005 2004 2003 2002 2001 2000 1999	.5 36 LATED BALANCI BALANCES 10500109. 10293517. 10064095. 9695834. 9402144. 8990007. 8651124. 8263307. 7865214. 7349197. 6815977. 6815977. 6346545. 5915633. 5520978.	3 YRS. ES YEAR 1994 1993 1992 1991 1990 1989 1988 1987 1986 1985 1984 1983 1982 1981	0.2044E BALANCES 2685829. 2340880. 2060272. 1826236. 1611863. 1400046. 1205021. 1063874. 977100. 911727. 842881. 774967. 708456. 635490. 564806.	YEAR 1975 1974 1973 1972 1971 1970 1969 1968 1967 1966 1965 1964 1963 1962 1961	24 BALANCES 30382 27955 25711 22578 19808 18115 16933 16137 15106 14385 13810 13258 12852 12237	100. YEAR 24. 1956 33. 1955 35. 1954 32. 1953 31. 1952 34. 1956 34. 1947 37. 1946 33. 1945 44. 1944 41. 1943	BALANCES 89696. 81631. 76888. 70593. 64595. 60095. 56230. 51552. 39199. 25816. 25376. 22138. 21736. 21138. 17020. 16762.
R1. SIMUI YEAR 2013 2012 2011 2010 2009 2008 2007 2006 2005 2004 2003 2002 2001 2000 1999 1998	.5 36 LATED BALANCI BALANCES 10500109. 10293517. 10064095. 9695834. 9402144. 8990007. 8651124. 8263307. 7865214. 7349197. 6815977. 6815977. 6346545. 5915633. 5520978. 5048641. 4572358.	3 YRS. YEAR 1994 1993 1992 1991 1990 1989 1988 1987 1986 1985 1984 1983 1982 1981 1980 1979	0.2044E BALANCES 2685829. 2340880. 2060272. 1826236. 1611863. 1400046. 1205021. 1063874. 977100. 911727. 842881. 774967. 708456. 635490. 564806. 502731.	YEAR 1975 1974 1973 1972 1971 1970 1969 1968 1967 1966 1965 1964 1963 1962 1961 1960 1959	24 BALANCES 30382 27955 25711 22578 19808 18115 16933 16137 15106 14385 13810 13258 12852 12237 11714 11430	100. YEAR 24. 1956 33. 1955 35. 1954 32. 1953 31. 1955 34. 1956 34. 1947 37. 1946 31. 1943 31. 1943 32. 1944 33. 1945 34. 1944	BALANCES 89696. 81631. 76888. 70593. 64595. 60095. 56230. 51552. 39199. 25816. 25376. 22138. 21736. 21138. 17020. 16762. 0.
R1. SIMUI YEAR 2013 2012 2011 2010 2009 2008 2007 2006 2005 2004 2003 2002 2001 2000 1999 1998 1997	.5 36 LATED BALANCI BALANCES 10500109. 10293517. 10064095. 9695834. 9402144. 8990007. 8651124. 8263307. 7865214. 7349197. 6815977. 6346545. 5915633. 5520978. 5048641. 4572358. 4196234.	3 YRS. YEAR 1994 1993 1992 1991 1990 1989 1988 1987 1986 1985 1984 1983 1982 1981 1980 1979 1978	0.2044E BALANCES 2685829. 2340880. 2060272. 1826236. 1611863. 1400046. 1205021. 1063874. 977100. 911727. 842881. 774967. 708456. 635490. 564806. 502731.	YEAR 1975 1974 1973 1972 1971 1970 1969 1968 1967 1966 1965 1964 1963 1962 1961 1960 1959	24 BALANCES 30382 27955 25711 22578 19808 18115 16933 16137 15106 14385 13810 13258 12852 12237 11714 11430	100. YEAR 24. 1956 33. 1955 35. 1954 37. 1951 34. 1956 37. 1946 39. 1947 37. 1946 31. 1943 41. 1943 41. 1943 42. 1944 55. 63.	BALANCES 89696. 81631. 76888. 70593. 64595. 60095. 56230. 51552. 39199. 25816. 25376. 22138. 21736. 21138. 17020. 16762. 0.

DISP	MEAN		SSD		IV	REI	
R2.	5 29.	8 YRS.	0.2590E	+12	27	100.	.00
SIMUL	ATED BALANCE	S					
YEAR		YEAR	BALANCES	YEAR	BALANCES	YEAR	BALANCES
2013	10434791.		2680482.	1975	29826		91216.
2012	10253365.	1993	2333418.	1974	27492	7. 1955	83037.
2011	10044334.	1992	2051110.		25337		
2010	9692301.	1991	1815715.		22288		
2009	9411121.	1990	1600299.		19600		
2008	9008184.	1989	1387784.		17983		
2007	8675596.	1988	1192425.		1.6868		
2006	8291456.	1987	1051243.		16131		
2005	7894832.	1986	964602.		15150		
2004	7378581.	1985	899443.				
2003	6843923.	1984	830880.		13929		
2002	6372071.	1983	763334.		13401		
2001	5937881.	1982	697282.		13013		
2000	5539245.	1981	624876.		12409		
1999	5062532.	1980	554861.		11893		
1998	4581832.	1979	493547.	-	11610		
1997	4201313.	1978	438952.		10883		
1996	3663730.		385490.		10347		
1995	3216959.	1976	330657.	1957	9744	1. (0.
~^	20 4 1170		2007-110	0.0		00 55	
S0	38.4 YRS.		2807E+12	28	35	99.53	
S0.5	35.0 YRS.	0.7	2954E+12	29	34	100.00	J
LO	51.6 YRS.	0 4	2457E+12	26	38	76.31	
L0.5	44.4 YRS.		2627E+12	20 27	36 37	86.40	
ш0.5	44.4 IKS.	0.,	707 1 BT 17	21	31	00.40	,
R1	41.2 YRS.	0 .	1989E+12	23	43	97.91	
R1.5	36.3 YRS.		2044E+12	24	41	100.00	
111.0	JU.J IND.	0.2		2-1	47	100.00	

Shelby Energy Cooperative August 2, 2014

030 Shelby Energy Cooperative 369 Services CARRIERS -

ACCOUNT

- ACCOUNT CONTROL INFORMATION -

EARLIEST ADDITION = 1939 LATEST ADDITION = 2013 EARLIEST BALANCE = 1941 LATEST BALANCE = 2013

EARLIEST RETIREMENT = 1941 LATEST RETIREMENT = 2013 INPUT = ADD & RET

SIMULATED PLANT RECORD ANALYSIS SIMULATED BALANCE METHOD

Shelby Energy Cooperative August 2, 2014

030 Shelby Energy Cooperative CARRIERS -

ACCOUNT 369 Services

ANALYSIS BAND = 1941 THRU 2013 INCREMENT = 1

CURVE	IV .	CI	REI
SO - 38.4	28	35	99,53
S0.5 - 35.0	29	34	100.00
S1 - 31.8	· 30	33	100.00
S1.5 - 30.1	31	32	100.00
S2 - 28.2	32	31	100.00
S2.5 - 27.4	32	31	100.00
S3 - 26.5	32	31	100.00
S4 - 24.9	31	32	100.00
S5 - 24.3	30	33	100.00
S6 - 24.0	28	35	. 100.00
SQ - 26.1	50	20	100.00
		•	
LO - 51.6	26	38	76.31
L0.5 - 44.4	27	37	86.40
L1 - 38.5	29	34	94.64
L1.5 - 35.0	30	33	98.22
L2 - 32.0	31	32	99.78
L2.5 - 30.1	32	31	99.98
L3 - 28.3	32	31	100.00
L4 - 25.9	. 32	31	100.00
L5 - 24.7	31	32	100.00
•	•		
R1 - 41.2	23 .	43	97.91
R1.5 - 36.3	24	41	100.00
R2 - 32.2	25	40	100.00
R2.5 - 29.8	27	37	100.00
R3 - 28.0	29	34	100.00
R4 - 25.8	32	31	100.00
R5 - 24.6	30	33	100.00
01 - 59.0	22	45	63.17
02 - 65.8	22	45	63.18
03 - 94.9	22	45	54.99
04 -128.3	22	45	51.96

```
August 2, 2014
 XXX
                                                (X) CURVE OVERLAP
95! *XXù
                                                (ù) SO 38.4
90!
     XXX
                                                (+) LO 51.6
851
       XX*
                                                (*) R1 41.2
801
         XX*
75!
           XX*
70!
            ùXX
65!
             ùXX
60!
              ù XX
55!
               ùù X++
                 ù * ++
50!
                 ùù** ++
45!
40!
35!
30!
                     ùù**
25!
20!
                       ùù**
15!
                        ùù*
10!
                            ùXX*
00+ 10+ 20+ 30+ 40+ 50+ 60+ 70+ 80+ 90+ 100+ 110+ 120+ 130+ 140+ 150+
```

Shelby Energy Cooperative

August 2, 2014

030 Shelby Energy Cooperative 370 Meters CARRIERS -

ACCOUNT

- ACCOUNT CONTROL INFORMATION -

EARLIEST ADDITION = 1939 LATEST ADDITION = 2013

EARLIEST BALANCE = 1941 LATEST BALANCE = 2013

EARLIEST RETIREMENT = 1941 LATEST RETIREMENT = 2013 INPUT = ADD & RET

Shelby Energy Cooperative August 2, 2014

CARRIERS - 030 Shelby Energy Cooperative

ACCOUNT - 370 Meters

ANALYSIS	BAND =	1941 7	CHRU	2013		INCREMENT	= 1	
DISP	MEA	N		SSD		IV	REI	
50		.6 YRS.		0.9410	E+12	198	100.00	
	D BALANCI				- ·			
YEAR BA	ALANCES	YEAR	BAI	CANCES	YEAR	BALANCES YE	AR BAI	ANCES
2013	4158314.	1994		669229		218424.	1956	69740.
2012	3875364.	1993		654610	1974	204844.	1955	69123.
2011	3820392.	1992		635128	. 1973	181504.	1954	65383.
2010	3034039.	1991		615618	. 1972	157904.	1953	62556.
2009	1186192.	1990		564493	. 1971	134772.	1952	59480.
2008	1178311.	1989		543478	. 1970	125730.	1951	58308.
2007	1163584.	1988		527953	. 1969	119906.	1950	55712.
2006	1120964.	1987		515831	1968	114836.	1949	53269.
2005	1087616.	1986		490434.	. 1967	106602.	1948	47971.
2004	1056016.	1985		476242	. 1966	98797.	1947	39049.
2003	998380.	1984		453239.	. 1965	96431.	1946	27825.
2002	973845.	1983		428720	. 1964	91305.	1945	21816.
2001	927220.	1982		404411.		85930.	1944	20446.
2000	902589.	1981		389323.		82837.	1943	19629.
1999	851382.	1980		348038.		80993.	1942	19013.
1998	823100.	1979		310340		76586.	1941	18585.
1997	791333.	1978		281483.		74142.	0	0.
1996	740579.	1977		264016.		70551.	0	0.
1995	699657.	1976		230778	. 1957	69582.	0	0.
		_						
DISP	, MEAI			SSD		IV	REI	
S1		.8 YRS.	•	0.95091	2+12	199	100.00	
	D BALANCI		זאכו	ANORO	\$210 % In	DATAMORO VE	7D D77	THOUGH
	ALANCES	YEAR	BAI	ANCES	YEAR			ANCES
2013 2012	4173832. 3879852.	1994 1993		678399. 663751.		218404. 204851.	1956 1955	72308. 71531.
2012	3816713.	1992		644076		181632.	1954	67606.
2011	3026651.	1991		624251		158235.	1953	64571.
2010	1179722.	1990		572732		135363.	1952	61270.
2008	1173632.	1000		312132				
2007		1000		551201				50861
		1989		551201.	. 1970	126597.	1951	59861.
	1160573.	1988		535037	. 1970 . 1969	126597. 121046.	1951 1950	57028.
2006	1160573. 1119547.	1988 1987		535037. 522174.	. 1970 . 1969 . 1968	126597. 121046. 116244.	1951 1950 1949	57028. 54357.
2006 2005	1160573. 1119547. 1087716.	1988 1987 1986		535037. 522174. 495978.	. 1970 . 1969 . 1968 . 1967	126597. 121046. 116244. 108274.	1951 1950 1949 1948	57028. 54357. 48856.
2006 2005 2004	1160573. 1119547. 1087716. 1057544.	1988 1987 1986 1985		535037. 522174. 495978. 480949.	. 1970 . 1969 . 1968 . 1967 . 1966	126597. 121046. 116244. 108274. 100720.	1951 1950 1949 1948 1947	57028. 54357. 48856. 39764.
2006 2005 2004 2003	1160573. 1119547. 1087716. 1057544. 1001252.	1988 1987 1986 1985 1984		535037. 522174. 495978. 480949. 457108.	. 1970 . 1969 . 1968 . 1967 . 1966 . 1965	126597. 121046. 116244. 108274. 100720. 98579.	1951 1950 1949 1948	57028. 54357. 48856. 39764. 28402.
2006 2005 2004 2003 2002	1160573. 1119547. 1087716. 1057544. 1001252. 977914.	1988 1987 1986 1985 1984 1983		535037. 522174. 495978. 480949. 457108. 431781.	. 1970 . 1969 . 1968 . 1967 . 1966 . 1965	126597. 121046. 116244. 108274. 100720. 98579. 93652.	1951 1950 1949 1948 1947 1946	57028. 54357. 48856. 39764. 28402. 22273.
2006 2005 2004 2003 2002 2001	1160573. 1119547. 1087716. 1057544. 1001252. 977914. 932355.	1988 1987 1986 1985 1984 1983		535037. 522174. 495978. 480949. 457108. 431781. 406719.	. 1970 . 1969 . 1968 . 1967 . 1966 . 1965 . 1964 . 1963	126597. 121046. 116244. 108274. 100720. 98579. 93652. 88445.	1951 1950 1949 1948 1947 1946 1945	57028. 54357. 48856. 39764. 28402. 22273. 20788.
2006 2005 2004 2003 2002 2001 2000	1160573. 1119547. 1087716. 1057544. 1001252. 977914. 932355. 908649.	1988 1987 1986 1985 1984 1983 1982 1981		535037. 522174. 495978. 480949. 457108. 431781. 406719. 390957.	. 1970 . 1969 . 1968 . 1967 . 1966 . 1965 . 1964 . 1963 . 1962	126597. 121046. 116244. 108274. 100720. 98579. 93652. 88445. 85485.	1951 1950 1949 1948 1947 1946 1945 1944 1943	57028. 54357. 48856. 39764. 28402. 22273. 20788. 19864.
2006 2005 2004 2003 2002 2001 2000 1999	1160573. 1119547. 1087716. 1057544. 1001252. 977914. 932355. 908649. 858263.	1988 1987 1986 1985 1984 1983 1982 1981 1980		535037. 522174. 495978. 480949. 457108. 431781. 406719. 390957. 349128.	1970 1969 1968 1967 1966 1965 1964 1963 1962 1961	126597. 121046. 116244. 108274. 100720. 98579. 93652. 88445. 85485. 83733.	1951 1950 1949 1948 1947 1946 1945 1944 1943 1942	57028. 54357. 48856. 39764. 28402. 22273. 20788. 19864. 19153.
2006 2005 2004 2003 2002 2001 2000	1160573. 1119547. 1087716. 1057544. 1001252. 977914. 932355. 908649.	1988 1987 1986 1985 1984 1983 1982 1981		535037. 522174. 495978. 480949. 457108. 431781. 406719. 390957.	1970 1969 1968 1967 1966 1965 1964 1963 1962 1961	126597. 121046. 116244. 108274. 100720. 98579. 93652. 88445. 85485. 83733. 79379.	1951 1950 1949 1948 1947 1946 1945 1944 1943	57028. 54357. 48856. 39764. 28402. 22273. 20788. 19864.
2006 2005 2004 2003 2002 2001 2000 1999 1998	1160573. 1119547. 1087716. 1057544. 1001252. 977914. 932355. 908649. 858263. 830683.	1988 1987 1986 1985 1984 1983 1982 1981 1980		535037. 522174. 495978. 480949. 457108. 431781. 406719. 390957. 349128. 311017.	1970 1969 1968 1967 1966 1965 1964 1963 1962 1961 1960 1959	126597. 121046. 116244. 108274. 100720. 98579. 93652. 88445. 85485. 83733.	1951 1950 1949 1948 1947 1946 1945 1944 1943 1942 1941	57028. 54357. 48856. 39764. 28402. 22273. 20788. 19864. 19153. 18651.
2006 2005 2004 2003 2002 2001 2000 1999 1998 1997	1160573. 1119547. 1087716. 1057544. 1001252. 977914. 932355. 908649. 858263. 830683. 799506.	1988 1987 1986 1985 1984 1983 1982 1981 1980 1979		535037. 522174. 495978. 480949. 457108. 431781. 406719. 390957. 349128. 311017. 281851.	1970 1969 1968 1967 1966 1965 1964 1963 1962 1961 1960 1959	126597. 121046. 116244. 108274. 100720. 98579. 93652. 88445. 85485. 83733. 79379.	1951 1950 1949 1948 1947 1946 1945 1944 1943 1942 1941	57028. 54357. 48856. 39764. 28402. 22273. 20788. 19864. 19153. 18651.

DISP	MEA	Ŋ	SSD		IV	REI	
S2	26	.2 YRS.	0.9352	C+12	197	100.	00
SIMUL	ATED BALANC	ES					
YEAR	BALANCES	YEAR	BALANCES	YEAR	BALANCES	_	BALANCES
2013	4180724.	1994	692710.	. 1975	21831		
2012	3883186.	1993	677645.		20492	7. 1955	73513.
2011	3818610.	1992	657337.		18195		
2010	3028568.	1991	636683.		15885		
2009	1182279.	1990	584162.		13631:		
2008	1176964.	1989	561490.		12788		
2007	1164794.	1988	544089		12267		
2006	1124765.	1987	529944		11820		
2005	1094017.	1986	502468.		11053		
2004	1064989.	1985	486203.		10323		
2003	1009868.	1984	461208		10131		
2002	987691.	1983	434841.		9654		
2001	943247.	1982	408873.		9144		
2000	920574.	1981	392356.		8852		
1999	871095.	1980	349927.		8676:		
1998	844257.	1979	311366.		8233		
1997	813622.	1978	281894.		7978		
1996	763666.	1977	264039.		75988		•
1995	723156.	1976	230639.	. 1957	7473	5. 0	0.
DICD	MEAN	N7	een		T37	рет	
DISP			SSD . 0 92355	7±10	IV 106	REI	00
S 3	25	.8 YRS.	SSD · 0.9235F	E+12	IV 196	REI 100.	00
S3 SIMUL	25 ATED BALANC	.8 YRS. ES	· 0.9235F		196	100.	
S3 SIMUL YEAR	25 ATED BALANCI BALANCES	.8 YRS. ES YEAR	· 0.9235F	YEAR	196 BALANCES	100. YEAR	BALANCES
S3 SIMUL YEAR 2013	25 ATED BALANCI BALANCES 4181038.	.8 YRS. ES YEAR 1994	· 0.9235E BALANCES 704628.	YEAR . 1975	196 BALANCES 21730	100. YEAR 4. 1956	BALANCES 76022.
S3 SIMUL YEAR 2013 2012	25 ATED BALANCI BALANCES 4181038. 3882652.	.8 YRS. ES YEAR 1994 1993	0.9235E BALANCES 704628. 689057.	YEAR . 1975 . 1974	196 BALANCES 21730-	100. YEAR 4. 1956 5. 1955	BALANCES 76022. 74761.
S3 SIMUL YEAR 2013 2012 2011	25 ATED BALANCE BALANCES 4181038. 3882652. 3817650.	.8 YRS. ES YEAR 1994 1993 1992	0.9235E BALANCES 704628. 689057. 668031.	YEAR . 1975 . 1974 . 1973	196 BALANCES 21730 20417 18153	100. YEAR 4. 1956 5. 1955 3. 1954	BALANCES 76022. 74761. 70357.
S3 SIMUL YEAR 2013 2012 2011 2010	25 ATED BALANCI BALANCES 4181038. 3882652. 3817650. 3027487.	.8 YRS. ES YEAR 1994 1993 1992	0.9235F BALANCES 704628 689057 668031 646485	YEAR . 1975 . 1974 . 1973 . 1972	196 BALANCES 21730 20417 18153 15882	100. YEAR 4. 1956 5. 1955 3. 1954 3. 1953	BALANCES 76022. 74761. 70357. 66865.
S3 SIMUL YEAR 2013 2012 2011 2010 2009	25 ATED BALANCI BALANCES 4181038. 3882652. 3817650. 3027487. 1181357.	.8 YRS. ES YEAR 1994 1993 1992 1991	0.9235F BALANCES 704628 689057 668031 646485 592943	YEAR . 1975 . 1974 . 1973 . 1972 . 1971	196 BALANCES 21730 20417 18153 15882 13670	100. YEAR 4. 1956 5. 1955 3. 1954 3. 1953	BALANCES 76022. 74761. 70357. 66865. 63142.
S3 SIMUL YEAR 2013 2012 2011 2010 2009 2008	25 ATED BALANCI BALANCES 4181038. 3882652. 3817650. 3027487. 1181357. 1176492.	.8 YRS. ES YEAR 1994 1993 1992 1991 1990	0.9235F BALANCES 704628. 689057. 668031. 646485. 592943. 569166.	YEAR . 1975 . 1974 . 1973 . 1972 . 1971	196 BALANCES 21730 20417 18153 15882 13670 12870	YEAR 4. 1956 5. 1955 3. 1954 3. 1953 1. 1952 9. 1951	BALANCES 76022. 74761. 70357. 66865. 63142. 61354.
S3 SIMUL YEAR 2013 2012 2011 2010 2009 2008 2007	25 ATED BALANCES 4181038. 3882652. 3817650. 3027487. 1181357. 1176492. 1165055.	.8 YRS. ES YEAR 1994 1993 1992 1991 1990 1989 1988	0.9235F BALANCES 704628. 689057. 668031. 646485. 592943. 569166. 550617.	YEAR . 1975 . 1974 . 1973 . 1972 . 1971 . 1970 . 1969	196 BALANCES 21730- 20417 18153: 15882: 13670: 12870: 12392	YEAR 4. 1956 5. 1955 3. 1954 3. 1952 9. 1951 0. 1950	BALANCES 76022. 74761. 70357. 66865. 63142. 61354. 58189.
S3 SIMUL YEAR 2013 2012 2011 2010 2009 2008 2007 2006	25 ATED BALANCES 4181038. 3882652. 3817650. 3027487. 1181357. 1176492. 1165055. 1126018.	.8 YRS. ES YEAR 1994 1993 1992 1991 1990 1989 1988 1987	0.9235F BALANCES 704628 689057 668031 646485 592943 569166 550617 535320	YEAR . 1975 . 1974 . 1973 . 1972 . 1971 . 1970 . 1969 . 1968	196 BALANCES 21730- 20417 18153 15882 13670 12870 12870 12392 11983	YEAR 4. 1956 5. 1953 3. 1954 3. 1952 9. 1951 0. 1950 5. 1949	BALANCES 76022. 74761. 70357. 66865. 63142. 61354. 58189. 55240.
S3 SIMUL YEAR 2013 2012 2011 2010 2009 2008 2007 2006 2005	25 ATED BALANCES 4181038. 3882652. 3817650. 3027487. 1181357. 1176492. 1165055. 1126018. 1096476.	.8 YRS. ES YEAR 1994 1993 1992 1991 1990 1989 1988 1987 1986	0.9235F BALANCES 704628. 689057. 668031. 646485. 592943. 569166. 550617. 535320. 506721.	YEAR 1975 1974 1973 1972 1971 1970 1969 1968	196 BALANCES 21730- 20417- 18153- 15882- 13670- 12870- 12392- 11983- 11250-	YEAR 4. 1956 5. 1953 3. 1954 3. 1952 9. 1951 0. 1950 5. 1949	BALANCES 76022. 74761. 70357. 66865. 63142. 61354. 58189. 55240. 49508.
S3 SIMUL YEAR 2013 2012 2011 2010 2009 2008 2007 2006 2005 2004	25 ATED BALANCES 4181038. 3882652. 3817650. 3027487. 1181357. 1176492. 1165055. 1126018. 1096476. 1068809.	.8 YRS. YEAR 1994 1993 1992 1991 1990 1989 1988 1987 1986 1985	0.9235F BALANCES 704628. 689057. 668031. 646485. 592943. 569166. 550617. 535320. 506721. 489392.	YEAR 1975 1974 1973 1972 1971 1970 1969 1968 1967	196 BALANCES 21730 20417 18153 15882 13670 12870 12392 11983 11250 10549	YEAR 4. 1956 5. 1953 3. 1954 3. 1952 9. 1951 0. 1950 5. 1949 6. 1948 1. 1947	BALANCES 76022. 74761. 70357. 66865. 63142. 61354. 58189. 55240. 49508.
\$3 \$IMUL YEAR 2013 2012 2011 2010 2009 2008 2007 2006 2005 2004 2003	25 ATED BALANCES 4181038. 3882652. 3817650. 3027487. 1181357. 1176492. 1165055. 1126018. 1096476. 1068809. 1015135.	.8 YRS. ES YEAR 1994 1993 1992 1991 1990 1989 1988 1987 1986 1985 1984	0.9235F BALANCES 704628. 689057. 668031. 646485. 592943. 569166. 550617. 535320. 506721. 489392. 463415.	YEAR 1975 1974 1973 1972 1971 1970 1969 1968 1967	196 BALANCES 21730 20417 18153 15882 13670 12870 12892 11983 11250 10549 10377	YEAR 4. 1956 5. 1953 3. 1954 3. 1952 9. 1951 0. 1950 5. 1948 1. 1947 0. 1946	BALANCES 76022. 74761. 70357. 66865. 63142. 61354. 58189. 55240. 49508. 40230. 28721.
S3 SIMUL YEAR 2013 2012 2011 2010 2009 2008 2007 2006 2005 2004 2003 2002	25 ATED BALANCES 4181038. 3882652. 3817650. 3027487. 1181357. 1176492. 1165055. 1126018. 1096476. 1068809. 1015135. 994416.	.8 YRS. YEAR 1994 1993 1992 1991 1990 1989 1988 1987 1986 1985 1984 1983	0.92358 BALANCES 704628. 689057. 668031. 646485. 592943. 569166. 550617. 535320. 506721. 489392. 463415. 436169.	YEAR 1975 1974 1973 1972 1971 1970 1969 1968 1967 1966 1965	196 BALANCES 21730 20417 18153 15882 13670 12870 12892 11983 11250 10549 103776 9913	YEAR 4. 1956 5. 1953 3. 1954 3. 1952 9. 1951 0. 1950 5. 1948 1. 1947 0. 1946 3. 1945	BALANCES 76022. 74761. 70357. 66865. 63142. 61354. 58189. 55240. 49508. 40230. 28721. 22477.
S3 SIMUL YEAR 2013 2012 2011 2010 2009 2008 2007 2006 2005 2004 2003 2002 2001	25 ATED BALANCES 4181038. 3882652. 3817650. 3027487. 1181357. 1176492. 1165055. 1126018. 1096476. 1068809. 1015135. 994416. 951369.	.8 YRS. YEAR 1994 1993 1992 1991 1990 1989 1988 1987 1986 1985 1984 1983 1982	0.92358 BALANCES 704628. 689057. 668031. 646485. 592943. 569166. 550617. 535320. 506721. 489392. 463415. 436169. 409440.	YEAR 1975 1974 1973 1972 1971 1970 1969 1968 1967 1966 1965 1964	196 BALANCES 21730- 20417: 18153: 15882: 13670: 12870: 12392: 11983: 11250: 10549: 103777 9913: 9408:	YEAR 4. 1956 5. 1953 3. 1954 3. 1952 9. 1951 0. 1950 6. 1948 1. 1947 0. 1946	BALANCES 76022. 74761. 70357. 66865. 63142. 61354. 58189. 55240. 49508. 40230. 28721. 22477. 20909.
S3 SIMUL YEAR 2013 2012 2011 2010 2009 2008 2007 2006 2005 2004 2003 2002 2001 2000	25 ATED BALANCES 4181038. 3882652. 3817650. 3027487. 1181357. 1176492. 1165055. 1126018. 1096476. 1068809. 1015135. 994416. 951369. 929962.	.8 YRS. YEAR 1994 1993 1992 1991 1990 1989 1988 1987 1986 1985 1984 1983 1982 1981	0.92358 BALANCES 704628. 689057. 668031. 646485. 592943. 569166. 550617. 535320. 506721. 489392. 463415. 436169. 409440. 392290.	YEAR 1975 1974 1973 1972 1971 1970 1969 1968 1967 1966 1965 1964 1963	196 BALANCES 21730- 20417: 18153: 15882: 13670: 12870: 12892: 11983: 11250: 10549: 10377(9913: 9408: 91146	YEAR 4. 1956 5. 1953 3. 1954 3. 1952 9. 1951 0. 1950 6. 1948 1. 1947 0. 1946 3. 1945 1. 1944 0. 1943	BALANCES 76022. 74761. 70357. 66865. 63142. 61354. 58189. 55240. 49508. 40230. 28721. 22477. 20909.
S3 SIMUL YEAR 2013 2012 2011 2010 2009 2008 2007 2006 2005 2004 2003 2002 2001 2000 1999	25 ATED BALANCES 4181038. 3882652. 3817650. 3027487. 1181357. 1176492. 1165055. 1126018. 1096476. 1068809. 1015135. 994416. 951369. 929962. 881560.	.8 YRS. ES YEAR 1994 1993 1992 1991 1990 1989 1988 1987 1986 1985 1984 1983 1982 1981 1980	0.92358 BALANCES 704628. 689057. 668031. 646485. 592943. 569166. 550617. 535320. 506721. 489392. 463415. 436169. 409440. 392290. 349366.	YEAR 1975 1974 1973 1972 1971 1970 1969 1968 1967 1966 1965 1964 1963 1962	196 BALANCES 21730- 20417: 18153: 15882: 13670: 12870: 12892: 11983: 11250: 10549: 10377(9913: 9408: 9114: 8928:	YEAR 4. 1956 5. 1953 3. 1954 3. 1952 9. 1951 0. 1950 6. 1948 1. 1947 0. 1946 3. 1945 1. 1943 2. 1942	BALANCES 76022. 74761. 70357. 66865. 63142. 61354. 58189. 55240. 49508. 40230. 28721. 22477. 20909. 19927. 19180.
S3 SIMUL YEAR 2013 2012 2011 2010 2009 2008 2007 2006 2005 2004 2003 2002 2001 2000 1999 1998	25 ATED BALANCES 4181038. 3882652. 3817650. 3027487. 1181357. 1176492. 1165055. 1126018. 1096476. 1068809. 1015135. 994416. 951369. 929962. 881560. 855561.	.8 YRS. YEAR 1994 1993 1992 1991 1990 1989 1988 1987 1986 1985 1984 1983 1982 1981 1980 1979	0.92358 BALANCES 704628. 689057. 668031. 646485. 592943. 569166. 550617. 535320. 506721. 489392. 463415. 436169. 409440. 392290. 349366. 310450.	YEAR 1975 1974 1973 1972 1971 1970 1969 1968 1967 1966 1965 1964 1963 1962 1961	196 BALANCES 21730- 20417 18153 15882 13670 12870 12870 12920 11983 11250 10549 103770 9913 9408 91140 89282 84710	YEAR 4. 1956 5. 1953 3. 1954 3. 1952 9. 1951 0. 1950 6. 1948 1. 1947 0. 1946 0. 1943 2. 1942	BALANCES 76022. 74761. 70357. 66865. 63142. 61354. 58189. 55240. 49508. 40230. 28721. 22477. 20909. 19927. 19180. 18660.
S3 SIMUL YEAR 2013 2012 2011 2010 2009 2008 2007 2006 2005 2004 2003 2002 2001 2000 1999 1998 1997	25 ATED BALANCES 4181038. 3882652. 3817650. 3027487. 1181357. 1176492. 1165055. 1126018. 1096476. 1068809. 1015135. 994416. 951369. 929962. 881560. 855561. 825499.	.8 YRS. YEAR 1994 1993 1992 1991 1990 1989 1988 1987 1986 1985 1984 1983 1982 1981 1980 1979 1978	0.92358 BALANCES 704628. 689057. 668031. 646485. 592943. 569166. 550617. 535320. 506721. 489392. 463415. 436169. 409440. 392290. 349366. 310450. 280763.	YEAR 1975 1974 1973 1972 1971 1970 1969 1968 1967 1966 1965 1964 1963 1962 1961	196 BALANCES 21730 20417 18153 15882 13670 12870 12870 12392 11983 11250 10549 10377 9913 9408 9114 8928 8471 8196	YEAR 4. 1956 5. 1953 3. 1954 3. 1952 9. 1951 0. 1950 6. 1948 1. 1947 0. 1946 3. 1945 1. 1943 2. 1943 3. 0	BALANCES 76022. 74761. 70357. 66865. 63142. 61354. 58189. 55240. 49508. 40230. 28721. 22477. 20909. 19927. 19180. 18660. 0.
S3 SIMUL YEAR 2013 2012 2011 2010 2009 2008 2007 2006 2005 2004 2003 2002 2001 2000 1999 1998	25 ATED BALANCES 4181038. 3882652. 3817650. 3027487. 1181357. 1176492. 1165055. 1126018. 1096476. 1068809. 1015135. 994416. 951369. 929962. 881560. 855561.	.8 YRS. ES YEAR 1994 1993 1992 1991 1990 1989 1988 1987 1986 1985 1984 1983 1982 1981 1980 1979	0.92358 BALANCES 704628. 689057. 668031. 646485. 592943. 569166. 550617. 535320. 506721. 489392. 463415. 436169. 409440. 392290. 349366. 310450.	YEAR 1975 1974 1973 1972 1971 1970 1969 1968 1967 1966 1965 1964 1963 1964 1960 1959	196 BALANCES 21730- 20417 18153 15882 13670 12870 12870 12920 11983 11250 10549 103770 9913 9408 91140 89282 84710	YEAR 4. 1956 5. 1953 3. 1954 3. 1952 9. 1951 0. 1950 6. 1948 1. 1947 0. 1943 2. 1942 0. 1943 3. 0	BALANCES 76022. 74761. 70357. 66865. 63142. 61354. 58189. 55240. 49508. 40230. 28721. 22477. 20909. 19927. 19180. 18660. 0.

DISP	MEA	N	SSD		IV	REI	
S4	25	.6 YRS.	0.9179E	+12	195	100.0	00
SIMUL	ATED BALANC						
YEAR	BALANCES	YEAR	BALANCES	YEAR	BALANCES	YEAR F	BALANCES
2013	4185898.	1994	717629.	1975	216197	7. 1956	77120.
2012	3885921.	1993	701064.	1974	203448	3. 1955	75587.
2011	3819631.	1992	678905.	1973	181286	5. 1954	70952.
2010	3028603.	1991	656153.	1972	159115	1953	67274.
2009	1182116.	1990	601385.	1971	137550	1952	63408.
2008	1177441.	1989	576406.	1970	130092	2. 1951	61517.
2007	1166729.	1988	556708.	1969	125786	5. 1950	58284.
2006	1128885.	1987	540329.	1968	122109	9. 1949	55290.
2005	1100897.	1986	510717.	1967	115099	9. 1948	49533.
2004	1075010.	1985	492441.	1966	108307	1. 1947	40241.
2003	1023195.	1984	465580.	1965	106713	3. 1946	28725.
2002	1004274.	1983	437511.	1964	102109	1945	22479.
2001	962837.	1982	410029.	.1963	97002	2. 1944	20909.
2000	942752.	1981	392212.	1962	93929		19927.
1999	895313.	1980	348729.		91870	1942	19180.
1998	869886.	1979	309387.	1960	87042		18660.
1997	840002.	1978	279432.	1959	83999		0.
1996	790144.	1977	261401.	1958	79671	. 0	0.
1995	749124.	1976	228126.	1957	77862	. 0	0.
DISP	MEA		SSD		IV	REI	
S 5	25	.8 YRS.	SSD 0.9172E	+12	IV 195	REI 100.0	00
S5 SIMUL	25 ATED BALANC	.8 YRS. ES	0.9172E		195	100.0	
S5 SIMULA YEAR	25 ATED BALANC BALANCES	.8 YRS. ES YEAR	0.9172E	YEAR	195 BALANCES	100.0 YEAR E	BALANCES
S5 SIMULA YEAR 2013	25 ATED BALANC BALANCES 4194808.	.8 YRS. ES YEAR 1994	0.9172E BALANCES 727903.	YEAR 1975	195 BALANCES 215628	100.0 YEAR E 3. 1956	BALANCES 77460.
S5 SIMULA YEAR 2013 2012	25 ATED BALANC BALANCES 4194808. 3892874.	.8 YRS. ES YEAR 1994 1993	0.9172E BALANCES 727903. 710036.	YEAR 1975 1974	195 BALANCES 215628 203455	100.0 YEAR E 3. 1956 5. 1955	BALANCES 77460. 75773.
S5 SIMULA YEAR 2013 2012 2011	25 ATED BALANC BALANCES 4194808. 3892874. 3824799.	.8 YRS. ES YEAR 1994 1993 1992	0.9172E BALANCES 727903. 710036. 686551.	YEAR 1975 1974 1973	195 BALANCES 215628 203455 181991	100.0 YEAR E 3. 1956 5. 1955 1954	BALANCES 77460. 75773. 71046.
S5 SIMULA YEAR 2013 2012 2011 2010	25 ATED BALANC BALANCES 4194808. 3892874. 3824799. 3032438.	.8 YRS. ES YEAR 1994 1993 1992	0.9172E BALANCES 727903. 710036. 686551. 662577.	YEAR 1975 1974 1973 1972	195 BALANCES 215628 203455 181991 160493	100.0 YEAR E 3. 1956 5. 1955 5. 1954 8. 1953	77460. 75773. 71046. 67317.
S5 SIMULA YEAR 2013 2012 2011 2010 2009	25 ATED BALANCES 4194808. 3892874. 3824799. 3032438. 1185319.	.8 YRS. ES YEAR 1994 1993 1992 1991 1990	0.9172E BALANCES 727903. 710036. 686551. 662577. 606772.	YEAR 1975 1974 1973 1972 1971	195 BALANCES 215628 203455 181991 160493 139442	YEAR F 3. 1956 5. 1955 1954 3. 1953 2. 1952	77460. 75773. 71046. 67317. 63426.
S5 SIMULA YEAR 2013 2012 2011 2010 2009 2008	25 ATED BALANCES 4194808. 3892874. 3824799. 3032438. 1185319. 1180838.	.8 YRS. ES YEAR 1994 1993 1992 1991 1990	0.9172E BALANCES 727903. 710036. 686551. 662577. 606772. 580960.	YEAR 1975 1974 1973 1972 1971 1970	195 BALANCES 215628 203455 181991 160493 139442 132271	YEAR F 3. 1956 5. 1955 6. 1954 8. 1953 9. 1952 1. 1951	77460. 75773. 71046. 67317. 63426. 61524.
S5 SIMULA YEAR 2013 2012 2011 2010 2009 2008 2007	25 ATED BALANCES 4194808. 3892874. 3824799. 3032438. 1185319. 1180838.	.8 YRS. ES YEAR 1994 1993 1992 1991 1990 1989 1988	0.9172E BALANCES 727903. 710036. 686551. 662577. 606772. 580960. 560610.	YEAR 1975 1974 1973 1972 1971 1970 1969	195 BALANCES 215628 203455 181991 160493 139442 132271 128044	YEAR F 3. 1956 5. 1955 6. 1954 8. 1953 9. 1952 9. 1951	77460. 75773. 71046. 67317. 63426. 61524.
S5 SIMULA YEAR 2013 2012 2011 2010 2009 2008 2007 2006	25 ATED BALANCES 4194808. 3892874. 3824799. 3032438. 1185319. 1180838. 1171111. 1134839.	.8 YRS. ES YEAR 1994 1993 1992 1991 1990 1989 1988 1987	0.9172E BALANCES 727903. 710036. 686551. 662577. 606772. 580960. 560610. 543705.	YEAR 1975 1974 1973 1972 1971 1970 1969 1968	195 BALANCES 215628 203455 181991 160493 139442 132271 128044	YEAR F 3. 1956 5. 1955 6. 1954 8. 1953 9. 1952 6. 1951 9. 1950 9. 1949	77460. 75773. 71046. 67317. 63426. 61524. 58286. 55291.
S5 SIMULA YEAR 2013 2012 2011 2010 2009 2008 2007 2006 2005	25 ATED BALANCES 4194808. 3892874. 3824799. 3032438. 1185319. 1180838. 1171111. 1134839. 1108691.	.8 YRS. ES YEAR 1994 1993 1992 1991 1990 1989 1988 1987 1986	0.9172E BALANCES 727903. 710036. 686551. 662577. 606772. 580960. 560610. 543705. 513637.	YEAR 1975 1974 1973 1972 1971 1970 1969 1968 1967	195 BALANCES 215628 203455 181991 160493 139442 132271 128044 124329	YEAR F 3. 1956 5. 1955 6. 1954 8. 1953 9. 1952 1. 1950 9. 1949 9. 1948	77460. 75773. 71046. 67317. 63426. 61524. 58286. 55291. 49533.
S5 SIMULA YEAR 2013 2012 2011 2010 2009 2008 2007 2006 2005 2004	25 ATED BALANCES 4194808. 3892874. 3824799. 3032438. 1185319. 1180838. 1171111. 1134839. 1108691. 1084575.	.8 YRS. ES YEAR 1994 1993 1992 1991 1990 1989 1988 1987 1986 1985	0.9172E BALANCES 727903. 710036. 686551. 662577. 606772. 580960. 560610. 543705. 513637. 494919.	YEAR 1975 1974 1973 1972 1971 1970 1969 1968 1967	195 BALANCES 215628 203455 181991 160493 139442 132271 128044 124329 117274 110501	YEAR F 3. 1956 5. 1955 6. 1953 7. 1952 7. 1951 7. 1950 7. 1949 7. 1948 7. 1947	77460. 75773. 71046. 67317. 63426. 61524. 58286. 55291. 49533. 40241.
S5 SIMULA YEAR 2013 2012 2011 2010 2009 2008 2007 2006 2005 2004 2003	25 ATED BALANCES 4194808. 3892874. 3824799. 3032438. 1185319. 1180838. 1171111. 1134839. 1108691. 1084575.	.8 YRS. ES YEAR 1994 1993 1992 1991 1990 1989 1988 1987 1986 1985 1984	0.9172E BALANCES 727903. 710036. 686551. 662577. 606772. 580960. 560610. 543705. 513637. 494919. 467596.	YEAR 1975 1974 1973 1972 1971 1970 1969 1968 1967 1966	195 BALANCES 215628 203455 181991 160493 139442 132271 128044 124329 117274 110501 108989	YEAR F 3. 1956 5. 1955 6. 1953 7. 1952 7. 1951 7. 1949 7. 1948 7. 1946	77460. 75773. 71046. 67317. 63426. 61524. 58286. 55291. 49533. 40241. 28725.
S5 SIMULA YEAR 2013 2012 2011 2010 2009 2008 2007 2006 2005 2004 2003 2002	25 ATED BALANCES 4194808. 3892874. 3824799. 3032438. 1185319. 1180838. 1171111. 1134839. 1108691. 1084575. 1034204. 1016292.	.8 YRS. ES YEAR 1994 1993 1992 1991 1990 1989 1988 1987 1986 1985 1984	0.9172E BALANCES 727903. 710036. 686551. 662577. 606772. 580960. 560610. 543705. 513637. 494919. 467596. 439029.	YEAR 1975 1974 1973 1972 1971 1970 1969 1968 1967 1966 1965	195 BALANCES 215628 203455 181991 160493 139442 132271 128044 124329 117274 110501 108989 104473	YEAR F 3. 1956 5. 1954 6. 1953 7. 1952 7. 1951 7. 1949 7. 1948 7. 1946 7. 1945	77460. 75773. 71046. 67317. 63426. 61524. 58286. 55291. 49533. 40241. 28725. 22479.
S5 SIMULA YEAR 2013 2012 2011 2010 2009 2008 2007 2006 2005 2004 2003 2002 2001	25 ATED BALANCES 4194808. 3892874. 38924799. 3032438. 1185319. 1180838. 1171111. 1134839. 1108691. 1084575. 1034204. 1016292. 975460.	.8 YRS. ES YEAR 1994 1993 1992 1991 1990 1989 1988 1987 1986 1985 1984 1983 1982	0.9172E BALANCES 727903. 710036. 686551. 662577. 606772. 580960. 560610. 543705. 513637. 494919. 467596. 439029. 411020.	YEAR 1975 1974 1973 1972 1971 1970 1969 1968 1967 1966 1965 1964 1963	195 BALANCES 215628 203455 181991 160493 139442 132271 128044 124329 117274 110501 108989 104473	YEAR F 3. 1956 6. 1955 6. 1954 8. 1953 7. 1952 7. 1951 8. 1950 9. 1949 9. 1948 9. 1947 9. 1946 9. 1945	77460. 75773. 71046. 67317. 63426. 61524. 58286. 55291. 49533. 40241. 28725. 22479.
S5 SIMULA YEAR 2013 2012 2011 2010 2009 2008 2007 2006 2005 2004 2003 2002 2001 2000	25 ATED BALANCES 4194808. 3892874. 38924799. 3032438. 1185319. 1180838. 1171111. 1134839. 1108691. 1084575. 1034204. 1016292. 975460. 955688.	.8 YRS. ES YEAR 1994 1993 1992 1991 1990 1989 1988 1987 1986 1985 1984 1983 1982	0.9172E BALANCES 727903. 710036. 686551. 662577. 606772. 580960. 560610. 543705. 513637. 494919. 467596. 439029. 411020. 392666.	YEAR 1975 1974 1973 1972 1971 1970 1969 1968 1967 1966 1965 1964 1963	195 BALANCES 215628 203455 181991 160493 139442 132271 128044 124329 117274 110501 108989 104473 99380	YEAR F 3. 1956 5. 1954 6. 1953 7. 1952 7. 1951 7. 1949 7. 1948 7. 1946 7. 1945 7. 1944 7. 1944	77460. 75773. 71046. 67317. 63426. 61524. 58286. 55291. 49533. 40241. 28725. 22479. 20909. 19927.
S5 SIMULA YEAR 2013 2012 2011 2010 2009 2008 2007 2006 2005 2004 2003 2002 2001 2000 1999	25 ATED BALANCES 4194808. 3892874. 38924799. 3032438. 1185319. 1180838. 1171111. 1134839. 1108691. 1084575. 1034204. 1016292. 975460. 955688. 908374.	.8 YRS. ES YEAR 1994 1993 1992 1991 1990 1989 1988 1987 1986 1985 1984 1983 1982 1981	0.9172E BALANCES 727903. 710036. 686551. 662577. 606772. 580960. 560610. 543705. 513637. 494919. 467596. 439029. 411020. 392666. 348666.	YEAR 1975 1974 1973 1972 1971 1970 1969 1968 1967 1966 1965 1964 1963 1962	195 BALANCES 215628 203455 181991 160493 139442 132271 128044 124329 117274 110501 108989 104473 99380 96190	YEAR F 3. 1956 5. 1954 6. 1953 7. 1952 7. 1951 7. 1949 7. 1948 7. 1948 7. 1946 7. 1945 7. 1944 7. 1943 7. 1943	77460. 75773. 71046. 67317. 63426. 61524. 58286. 55291. 49533. 40241. 28725. 22479. 20909. 19927. 19180.
S5 SIMULA YEAR 2013 2012 2011 2010 2009 2008 2007 2006 2005 2004 2003 2002 2001 2000 1999 1998	25 ATED BALANCES 4194808. 3892874. 3824799. 3032438. 1185319. 1180838. 1171111. 1134839. 1108691. 1084575. 1034204. 1016292. 975460. 955688. 908374. 882913.	.8 YRS. ES YEAR 1994 1993 1992 1991 1990 1989 1988 1987 1986 1985 1984 1983 1982 1981 1980	0.9172E BALANCES 727903. 710036. 686551. 662577. 606772. 580960. 560610. 543705. 513637. 494919. 467596. 439029. 411020. 392666. 348666. 308870.	YEAR 1975 1974 1973 1972 1971 1970 1969 1968 1967 1966 1965 1964 1963 1962 1961	195 BALANCES 215628 203455 181991 160493 139442 132271 128044 124329 117274 110501 108989 104473 99380 96190 93876 88690	YEAR F 3. 1956 5. 1954 6. 1953 7. 1952 7. 1951 7. 1949 7. 1948 7. 1946 7. 1945 7. 1944 7. 1944 7. 1944 7. 1944 7. 1944	77460. 75773. 71046. 67317. 63426. 61524. 58286. 55291. 49533. 40241. 28725. 22479. 20909. 19927. 19180. 18660.
S5 SIMULA YEAR 2013 2012 2011 2010 2009 2008 2007 2006 2005 2004 2003 2002 2001 2000 1999 1998 1997	25 ATED BALANCES 4194808. 3892874. 38924799. 3032438. 1185319. 1180838. 1171111. 1134839. 1108691. 1084575. 1034204. 1016292. 975460. 955688. 908374. 882913. 852786.	.8 YRS. ES YEAR 1994 1993 1992 1991 1990 1989 1988 1987 1986 1985 1984 1983 1982 1981 1980 1979	0.9172E BALANCES 727903. 710036. 686551. 662577. 606772. 580960. 560610. 543705. 513637. 494919. 467596. 439029. 411020. 392666. 348666. 308870. 278579.	YEAR 1975 1974 1973 1972 1971 1970 1969 1968 1967 1966 1965 1964 1963 1960 1959	195 BALANCES 215628 203455 181991 160493 139442 132271 128044 124329 117274 110501 108989 104473 99380 96190 93876 88690 85252	YEAR F 3. 1956 5. 1954 6. 1953 7. 1952 7. 1950 7. 1949 7. 1948 7. 1946 7. 1946 7. 1945 7. 1944 7. 1944 7. 1944 7. 1944 7. 1944 7. 1944 7. 1944 7. 1944 7. 1944 7. 1944 7. 1944 7. 1944 7. 1944 7. 1944 7. 1944 7. 1944	77460. 75773. 71046. 67317. 63426. 61524. 58286. 55291. 49533. 40241. 28725. 22479. 20909. 19927. 19180. 18660.
S5 SIMULA YEAR 2013 2012 2011 2010 2009 2008 2007 2006 2005 2004 2003 2002 2001 2000 1999 1998	25 ATED BALANCES 4194808. 3892874. 3824799. 3032438. 1185319. 1180838. 1171111. 1134839. 1108691. 1084575. 1034204. 1016292. 975460. 955688. 908374. 882913.	.8 YRS. ES YEAR 1994 1993 1992 1991 1990 1989 1988 1987 1986 1985 1984 1983 1982 1981 1980	0.9172E BALANCES 727903. 710036. 686551. 662577. 606772. 580960. 560610. 543705. 513637. 494919. 467596. 439029. 411020. 392666. 348666. 308870.	YEAR 1975 1974 1973 1972 1971 1970 1969 1968 1967 1966 1965 1964 1963 1962 1961 1959 1958	195 BALANCES 215628 203455 181991 160493 139442 132271 128044 124329 117274 110501 108989 104473 99380 96190 93876 88690	YEAR F 3. 1956 6. 1955 1. 1954 8. 1953 1. 1952 1. 1950 9. 1949 9. 1948 1. 1947 9. 1946 9. 1945 9. 1944 9. 1943 9. 1943 9. 1941	77460. 75773. 71046. 67317. 63426. 61524. 58286. 55291. 49533. 40241. 28725. 22479. 20909. 19927. 19180. 18660.

DISP	MEA	N	SSD		IV	REI	
· \$6	25	.9 YRS.	0.9186E	C+12	195	100.	00
SIMUL	ATED BALANC	ES					
YEAR	BALANCES	YEAR	BALANCES	YEAR	BALANCES	YEAR	BALANCES
2013	4201928.	1994	733992.	1975	214566	5. 1956	77480.
2012	3897851.	1993	714723.	1974	203092	2. 1955	75779.
2011	3827946.	1992	690243.	1973	182844	1. 1954	71047.
2010	3034299.	1991	665632.	1972	162563	3. 1953	67317.
2009	1186468.	1990	609403.	1971	142125	5. 1952	63426.
2008	1182053.	1989	583276.	1970	134698	3. 1951	61524.
2007	1173466.	1988	562683.	1969	12961). 1950	58286.
2006	1139368.		545610.	1968	125042	2. 1949	
2005	1115765.	1986	515438.	1967	117673	3. 1948	49533.
2004	1093595.	1985	496610.	1966	11124	1. 1947	40241.
2003	1043901.	1984	469057.	1965	110416	5. 1946	28725.
2002	1025431.	1983	440097.	1964	106447	7. 1945	22479.
2001	983485.	1982	411625.	1963	101464	1. 1944	20909.
2000	962958.	1981	392903.	1962	97957	7. 1943	19927.
1999	915800.	1980	348699.	1961	95116	5. 1942	19180.
1998	891179.	1979	308761.	1960	89425	5. 1941	18660.
1997	861744.	1978	278220.		85625	5. C	0.
1996	811174.	1977	259635.	1958	80713	3. C	0.
1995	768174.	1976	226094.	1957	78494	l. C	0.
					•		
DISP	MEA		SSD		IV	REI	
SQ	28	.2 YRS.	SSD 0.9719E	3+12	IV 201	REI 100.	00
SQ SIMUL	28 ATED BALANC	.2 YRS. ES	0.9719E		201	100.	
SQ SIMULA YEAR	28 ATED BALANC BALANCES	.2 YRS. ES YEAR	0.9719E	YEAR	201 BALANCES	100. YEAR	BALANCES
SQ SIMULA YEAR 2013	28 ATED BALANC BALANCES 4259575.	.2 YRS. ES YEAR 1994	0.9719E BALANCES 755555.	YEAR 1975	201 BALANCES 226675	100. YEAR 5. 1956	BALANCES 77480.
SQ SIMULA YEAR 2013 2012	28 ATED BALANC BALANCES 4259575. 3957474.	.2 YRS. ES YEAR 1994 1993	0.9719E BALANCES 755555. 731412.	YEAR 1975 1974	201 BALANCES 226675 220964	100. YEAR 5. 1956	BALANCES 77480. 75779.
SQ SIMULA YEAR 2013 2012 2011	28 ATED BALANC BALANCES 4259575. 3957474. 3890678.	.2 YRS. ES YEAR 1994 1993 1992	0.9719E BALANCES 755555. 731412. 705744.	YEAR 1975 1974 1973	201 BALANCES 226675 220964 200517	100. YEAR 5. 1956 4. 1955 7. 1954	BALANCES 77480. 75779. 71047.
SQ SIMULA YEAR 2013 2012 2011 2010	28 ATED BALANC BALANCES 4259575. 3957474. 3890678. 3098863.	.2 YRS. ES YEAR 1994 1993 1992 1991	0.9719E BALANCES 755555. 731412. 705744. 680889.	YEAR 1975 1974 1973 1972	201 BALANCES	100. YEAR 5. 1956 1. 1954 7. 1953	BALANCES 77480. 75779. 71047. 67317.
SQ SIMULA YEAR 2013 2012 2011 2010 2009	28 ATED BALANC BALANCES	.2 YRS. ES YEAR 1994 1993 1992 1991 1990	0.9719E BALANCES 755555. 731412. 705744. 680889. 622744.	YEAR 1975 1974 1973 1972 1971	201 BALANCES	100. YEAR 5. 1956 4. 1955 7. 1954 3. 1953	BALANCES 77480. 75779. 71047. 67317. 63426.
SQ SIMULA YEAR 2013 2012 2011 2010 2009 2008	28 ATED BALANCES	.2 YRS. ES YEAR 1994 1993 1992 1991 1990	0.9719E BALANCES 755555. 731412. 705744. 680889. 622744. 593996.	YEAR 1975 1974 1973 1972 1971 1970	201 BALANCES	100. YEAR 5. 1956 4. 1955 7. 1954 8. 1953 0. 1952 8. 1951	BALANCES 77480. 75779. 71047. 67317. 63426. 61524.
SQ SIMULA YEAR 2013 2012 2011 2010 2009 2008 2007	28 ATED BALANCES	.2 YRS. ES YEAR 1994 1993 1992 1991 1990 1989 1988	0.9719E BALANCES 755555. 731412. 705744. 680889. 622744. 593996. 573806.	YEAR 1975 1974 1973 1972 1971 1970 1969	201 BALANCES	YEAR 5. 1956 4. 1955 7. 1954 8. 1953 0. 1952 8. 1951	BALANCES 77480. 75779. 71047. 67317. 63426. 61524.
SQ SIMULA YEAR 2013 2012 2011 2010 2009 2008 2007 2006	28 ATED BALANCES 4259575. 3957474. 3890678. 3098863. 1242181. 1253253. 1254508. 1219753.	.2 YRS. ES YEAR 1994 1993 1992 1991 1990 1989 1988 1987	0.9719E BALANCES 755555. 731412. 705744. 680889. 622744. 593996. 573806. 555561.	YEAR 1975 1974 1973 1972 1971 1970 1969 1968	201 BALANCES	100. YEAR 5. 1956 4. 1955 7. 1954 8. 1953 0. 1952 8. 1951 6. 1949	BALANCES 77480. 75779. 71047. 67317. 63426. 61524. 58286. 55291.
SQ SIMULA YEAR 2013 2012 2011 2010 2009 2008 2007 2006 2005	28 ATED BALANCES 4259575. 3957474. 3890678. 3098863. 1242181. 1253253. 1254508. 1219753. 1183628.	.2 YRS. ES YEAR 1994 1993 1992 1991 1990 1989 1988 1987 1986	0.9719E BALANCES 7.55555. 731412. 705744. 680889. 622744. 593996. 573806. 555561. 525707.	YEAR 1975 1974 1973 1972 1971 1970 1969 1968 1967	201 BALANCES	YEAR 5. 1956 4. 1955 7. 1954 8. 1953 0. 1952 8. 1951 6. 1949 9. 1948	BALANCES 77480. 75779. 71047. 67317. 63426. 61524. 58286. 55291. 49533.
SQ SIMULA YEAR 2013 2012 2011 2010 2009 2008 2007 2006 2005 2004	28 ATED BALANCES 4259575. 3957474. 3890678. 3098863. 1242181. 1253253. 1254508. 1219753. 1183628. 1165762.	.2 YRS. ES YEAR 1994 1993 1992 1991 1990 1989 1988 1987 1986 1985	0.9719E BALANCES 7.55555. 731412. 705744. 680889. 622744. 593996. 573806. 555561. 525707. 504944.	YEAR 1975 1974 1973 1972 1971 1970 1969 1968 1967	201 BALANCES	YEAR 5. 1956 4. 1955 7. 1954 8. 1953 9. 1952 8. 1951 6. 1949 9. 1948 9. 1947	BALANCES 77480. 75779. 71047. 67317. 63426. 61524. 58286. 55291. 49533.
SQ SIMULA YEAR 2013 2012 2011 2010 2009 2008 2007 2006 2005 2004 2003	28 ATED BALANCES 4259575. 3957474. 3890678. 3098863. 1242181. 1253253. 1254508. 1219753. 1183628. 1165762. 1101747.	.2 YRS. ES YEAR 1994 1993 1992 1991 1990 1989 1988 1987 1986 1985 1984	0.9719E BALANCES 755555 731412 705744 680889 622744 593996 573806 555561 525707 504944 474752	YEAR 1975 1974 1973 1972 1971 1970 1969 1968 1967 1966 1965	201 BALANCES	YEAR 5. 1956 4. 1953 7. 1954 8. 1953 9. 1952 8. 1951 6. 1949 9. 1948 9. 1947	BALANCES 77480. 75779. 71047. 67317. 63426. 61524. 58286. 55291. 49533. 40241.
SQ SIMULA YEAR 2013 2012 2011 2010 2009 2008 2007 2006 2005 2004 2003 2002	28 ATED BALANCES 4259575. 3957474. 3890678. 3098863. 1242181. 1253253. 1254508. 1219753. 1183628. 1165762. 1101747. 1072763.	.2 YRS. ES YEAR 1994 1993 1992 1991 1990 1989 1988 1987 1986 1985 1984 1983	0.9719E BALANCES 755555 731412. 705744 680889 622744. 593996. 573806. 555561. 525707. 504944. 474752. 444312.	YEAR 1975 1974 1973 1972 1971 1970 1969 1968 1967 1966 1965 1964	201 BALANCES	YEAR 5. 1956 4. 1955 7. 1954 8. 1953 9. 1951 5. 1950 4. 1949 9. 1948 9. 1947 6. 1945	BALANCES 77480. 75779. 71047. 67317. 63426. 61524. 58286. 55291. 49533. 40241. 28725. 22479.
SQ SIMULA YEAR 2013 2012 2011 2010 2009 2008 2007 2006 2005 2004 2003 2002 2001	28 ATED BALANCES 4259575. 3957474. 3890678. 3098863. 1242181. 1253253. 1254508. 1219753. 1183628. 1165762. 1101747. 1072763. 1032150.	.2 YRS. ES YEAR 1994 1993 1992 1991 1990 1989 1988 1987 1986 1985 1984 1983 1982	0.9719E BALANCES 755555 731412 705744 680889 622744 593996 573806 555561 525707 504944 474752 444312 417675	YEAR 1975 1974 1973 1972 1971 1970 1969 1968 1967 1966 1965 1964 1963	201 BALANCES	YEAR 5. 1956 4. 1957 7. 1954 8. 1953 9. 1952 8. 1951 6. 1948 9. 1947 6. 1944 7. 1944	BALANCES 77480. 75779. 71047. 67317. 63426. 61524. 58286. 55291. 49533. 40241. 28725. 22479. 20909.
SQ SIMULA YEAR 2013 2012 2011 2010 2009 2008 2007 2006 2005 2004 2003 2002 2001 2000	28 ATED BALANCES 4259575. 3957474. 3890678. 3098863. 1242181. 1253253. 1254508. 1219753. 1183628. 1165762. 1101747. 1072763. 1032150. 1014487.	.2 YRS. ES YEAR 1994 1993 1992 1991 1990 1989 1988 1987 1986 1985 1984 1983 1982 1981	0.9719E BALANCES 755555. 731412. 705744. 680889. 622744. 593996. 573806. 555561. 525707. 504944. 474752. 444312. 417675. 399801.	YEAR 1975 1974 1972 1971 1970 1969 1968 1967 1966 1965 1964 1963 1962	201 BALANCES 226673 220964 200517 175398 150386 139388 131536 1325969 122286 117891 110858 103677 98881	YEAR 5. 1956 7. 1954 8. 1953 9. 1952 8. 1951 6. 1949 9. 1948 9. 1947 1. 1944 1. 1943	BALANCES 77480. 75779. 71047. 67317. 63426. 61524. 58286. 55291. 49533. 40241. 28725. 22479. 20909.
SQ SIMULA YEAR 2013 2012 2011 2010 2009 2008 2007 2006 2005 2004 2003 2002 2001 2000 1999	28 ATED BALANCES 4259575. 3957474. 3890678. 3098863. 1242181. 1253253. 1254508. 1219753. 1183628. 1165762. 1101747. 1072763. 1032150. 1014487. 970520.	.2 YRS. ES YEAR 1994 1993 1992 1991 1990 1989 1988 1987 1986 1985 1984 1983 1982 1981	0.9719E BALANCES 755555 731412. 705744. 680889. 622744. 593996. 573806. 555561. 525707. 504944. 474752. 444312. 417675. 399801. 356440.	YEAR 1975 1974 1973 1972 1971 1970 1969 1968 1967 1966 1965 1964 1963 1962 1961	201 BALANCES 226675 220964 200517 175398 150386 139388 131536 125969 122286 117891 110855 103677 98881	YEAR 5. 1956 7. 1954 8. 1953 9. 1952 8. 1951 6. 1948 9. 1947 1. 1944 1. 1943	BALANCES 77480. 75779. 71047. 67317. 63426. 61524. 58286. 55291. 49533. 40241. 28725. 22479. 20909. 19927. 19180.
SQ SIMULA YEAR 2013 2012 2011 2010 2009 2008 2007 2006 2005 2004 2003 2002 2001 2000 1999 1998	28 ATED BALANCES 4259575. 3957474. 3890678. 3098863. 1242181. 1253253. 1254508. 1219753. 1183628. 1165762. 1101747. 1072763. 1032150. 1014487. 970520. 936128.	.2 YRS. ES YEAR 1994 1993 1992 1991 1990 1989 1988 1987 1986 1985 1984 1983 1982 1981 1980	0.9719E BALANCES 755555 731412. 705744. 680889. 622744. 593996. 573806. 555561. 525707. 504944. 474752. 444312. 417675. 399801. 356440. 315180.	YEAR 1975 1974 1973 1972 1971 1970 1969 1968 1967 1966 1965 1964 1963 1962 1961	201 BALANCES 226673 220964 200517 175398 150386 139388 131536 125969 122286 117891 110855 103677 98881 95429 89509	YEAR 5. 1956 7. 1954 8. 1953 8. 1953 8. 1951 8. 1950 9. 1948 9. 1945 7. 1946 9. 1944 9. 1943	BALANCES 77480. 75779. 71047. 67317. 63426. 61524. 58286. 55291. 49533. 40241. 28725. 22479. 20909. 19927. 19180. 18660.
SQ SIMULA YEAR 2013 2012 2011 2010 2009 2008 2007 2006 2005 2004 2003 2002 2001 2000 1999 1998 1997	28 ATED BALANCES 4259575. 3957474. 3890678. 3098863. 1242181. 1253253. 1254508. 1219753. 1183628. 1165762. 1101747. 1072763. 1032150. 1014487. 970520. 936128. 895769.	.2 YRS. ES YEAR 1994 1993 1992 1991 1990 1989 1988 1987 1986 1985 1984 1983 1982 1981 1980 1979	0.9719E BALANCES 755555 731412. 705744. 680889. 622744. 593996. 573806. 555561. 525707. 504944. 474752. 444312. 417675. 399801. 356440. 315180. 284535.	YEAR 1975 1974 1973 1972 1971 1970 1969 1968 1967 1966 1965 1964 1963 1962 1961 1960 1959	201 BALANCES 226673 220964 200517 175398 150386 139388 131536 125969 122286 117891 110855 103677 98881 95426 89509	YEAR 5. 1956 1. 1957 3. 1954 3. 1952 3. 1951 5. 1950 4. 1948 9. 1947 7. 1944 7. 1943 9. 1942	BALANCES 77480. 75779. 71047. 67317. 63426. 61524. 58286. 55291. 49533. 40241. 28725. 22479. 20909. 19927. 19180. 18660.
SQ SIMULA YEAR 2013 2012 2011 2010 2009 2008 2007 2006 2005 2004 2003 2002 2001 2000 1999 1998	28 ATED BALANCES 4259575. 3957474. 3890678. 3098863. 1242181. 1253253. 1254508. 1219753. 1183628. 1165762. 1101747. 1072763. 1032150. 1014487. 970520. 936128.	.2 YRS. ES YEAR 1994 1993 1992 1991 1990 1989 1988 1987 1986 1985 1984 1983 1982 1981 1980	0.9719E BALANCES 755555 731412. 705744. 680889. 622744. 593996. 573806. 555561. 525707. 504944. 474752. 444312. 417675. 399801. 356440. 315180.	YEAR 1975 1974 1973 1972 1971 1970 1969 1968 1967 1966 1965 1964 1963 1962 1961 1959 1958	201 BALANCES 226673 220964 200517 175398 150386 139388 131536 125969 122286 117891 110855 103677 98881 95429 89509	YEAR 5. 1956 1. 1957 3. 1954 3. 1952 3. 1951 5. 1950 4. 1948 9. 1947 6. 1944 6. 1943 9. 1944 6. 1943	BALANCES 77480. 75779. 71047. 67317. 63426. 61524. 58286. 55291. 49533. 40241. 28725. 22479. 20909. 19927. 19180. 18660. 0.

DISP	MEA	N	SSD		ΙV	REI	
$_{ m L0}$	32	.9 YRS.	0.9110E	+12	195	96.	11
SIMUL	ATED BALANC	ES					
YEAR	BALANCES	YEAR	BALANCES	YEAR	BALANCES	YEAR	BALANCES
2013	4137886.	1994	664461.	1975	21666	1. 1956	67568.
2012	3864631.	1993	649599.	1974	20315	4. 1955	67083.
2011	3818939.	1992	629978.	1973	17984	3. 1954	63492.
2010	3039489.	1991	610410.		15621	0. 1953	60823.
2009	1192799.	1990	559237.	1971	13298	6. 1952	57917.
2008	1183263.	1989	538205.	1970	12382	8. 1951	56927.
2007	1167161.	1988	522756.		11789	7. 1950	
2006	1123355.	1987	510811.		11273		
2005	1088978.	1986	485659.	1967	10441	1. 1948	
2004	1056495.	1985	471775.		9652	1. 1947	38394.
2003	998043.	1984	449129.		9408		
2002	972767.	1983	424987.		8890		
2001	925475.	1982	401065.		8349		
2000	900261.	1981	386378.		8037		
1999	848530.	1980	345444.		7853		
1998	819792.	1979	308009.		7414		
1997	787648.	1978	279351.		7173		
1996	736523.	1977	262053.		6819		
1995	695227.	1976	228930.		6730		
			,			•	•
DISP	MEA	N	SSD		IV	REI	
DISP L1			SSD 0.9540E	3+12	IV 199	REI 99.	72
L1		.5 YRS.	SSD 0.9540E	+12	IV 199	REI 99.	72
L1 SIMUL	29	.5 YRS. ES	0.9540E		199	99.	72 BALANCES
L1 SIMUL YEAR	29 ATED BALANCI BALANCES	.5 YRS. ES YEAR	0.9540E	YEAR	199 BALANCES	99. YEAR	BALANCES
L1 SIMUL YEAR 2013	29 ATED BALANCES BALANCES 4168687.	.5 YRS. ES YEAR 1994	0.9540E	YEAR 1975	199	99. YEAR 8. 1956	BALANCES 70207.
L1 SIMUL YEAR 2013 2012	29 ATED BALANCI BALANCES 4168687. 3880024.	.5 YRS. ES YEAR 1994 1993	0.9540E BALANCES 671483. 657136.	YEAR 1975 1974	199 BALANCES 21792 20418	99. YEAR 8. 1956 5. 1955	BALANCES 70207. 69626.
L1 SIMUL YEAR 2013 2012 2011	29 ATED BALANCE BALANCES 4168687. 3880024. 3821334.	.5 YRS. ES YEAR 1994 1993 1992	0.9540E BALANCES 671483. 657136. 637891.	YEAR 1975 1974 1973	199 BALANCES 21792 20418 18073	99. YEAR 8. 1956 5. 1955 9. 1954	BALANCES 70207. 69626. 65902.
L1 SIMUL YEAR 2013 2012 2011 2010	29 ATED BALANCE BALANCES 4168687. 3880024. 3821334. 3034109.	.5 YRS. ES YEAR 1994 1993 1992	0.9540E BALANCES 671483. 657136. 637891. 618586.	YEAR 1975 1974 1973 1972	199 BALANCES 21792 20418 18073 15708	99. YEAR 8. 1956 5. 1955 9. 1954 0. 1953	BALANCES 70207. 69626. 65902. 63068.
L1 SIMUL YEAR 2013 2012 2011 2010 2009	29 ATED BALANCE BALANCES 4168687. 3880024. 3821334. 3034109. 1186877.	.5 YRS. ES YEAR 1994 1993 1992 1991	0.9540E BALANCES 671483. 657136. 637891.	YEAR 1975 1974 1973 1972 1971	199 BALANCES 21792 20418 18073 15708 13392	99. YEAR 8. 1956 5. 1955 9. 1954 0. 1953 1. 1952	BALANCES 70207. 69626. 65902. 63068. 59965.
L1 SIMUL YEAR 2013 2012 2011 2010 2009 2008	29 ATED BALANCE BALANCES 4168687. 3880024. 3821334. 3034109. 1186877. 1178790.	.5 YRS. ES YEAR 1994 1993 1992 1991 1990	0.9540E BALANCES 671483. 657136. 637891. 618586. 567621. 546665.	YEAR 1975 1974 1973 1972 1971 1970	199 BALANCES 21792 20418 18073 15708 13392 12486	99. YEAR 8. 1956 5. 1955 9. 1954 0. 1953 1. 1952 8. 1951	BALANCES 70207. 69626. 65902. 63068. 59965. 58748.
L1 SIMUL YEAR 2013 2012 2011 2010 2009 2008 2007	29 ATED BALANCE BALANCES 4168687. 3880024. 3821334. 3034109. 1186877. 1178790. 1163900.	.5 YRS. ES YEAR 1994 1993 1992 1991 1990 1989 1988	0.9540E BALANCES 671483. 657136. 637891. 618586. 567621. 546665. 531107.	YEAR 1975 1974 1973 1972 1971 1970 1969	199 BALANCES 21792 20418 18073 15708 13392 12486 11905	99. YEAR 8. 1956 5. 1955 9. 1954 0. 1953 1. 1952 8. 1951 4. 1950	BALANCES 70207. 69626. 65902. 63068. 59965. 58748. 56099.
L1 SIMUL YEAR 2013 2012 2011 2010 2009 2008 2007 2006	29 ATED BALANCES 4168687. 3880024. 3821334. 3034109. 1186877. 1178790. 1163900. 1121176.	.5 YRS. ES YEAR 1994 1993 1992 1991 1990 1989 1988 1987	0.9540E BALANCES 671483. 657136. 637891. 618586. 567621. 546665. 531107. 518864.	YEAR 1975 1974 1973 1972 1971 1970 1969 1968	199 BALANCES 21792 20418 18073 15708 13392 12486 11905 11402	99. YEAR 8. 1956 5. 1955 9. 1954 0. 1953 1. 1952 8. 1951 4. 1950 0. 1949	BALANCES 70207. 69626. 65902. 63068. 59965. 58748. 56099.
L1 SIMUL YEAR 2013 2012 2011 2010 2009 2008 2007 2006 2005	29 ATED BALANCES 4168687. 3880024. 3821334. 3034109. 1186877. 1178790. 1163900. 1121176. 1087769.	.5 YRS. ES YEAR 1994 1993 1992 1991 1990 1989 1988 1987 1986	0.9540E BALANCES 671483. 657136. 637891. 618586. 567621. 546665. 531107. 518864. 493271.	YEAR 1975 1974 1973 1972 1971 1970 1969 1968 1967	199 BALANCES 21792 20418 18073 15708 13392 12486 11905 11402 10585	99. YEAR 8. 1956 5. 1954 9. 1953 1. 1952 8. 1951 4. 1950 0. 1949 1. 1948	BALANCES 70207. 69626. 65902. 63068. 59965. 58748. 56099. 53601. 48254.
L1 SIMUL YEAR 2013 2012 2011 2010 2009 2008 2007 2006 2005 2004	29 ATED BALANCES 4168687. 3880024. 3821334. 3034109. 1186877. 1178790. 1163900. 1121176. 1087769. 1056163.	.5 YRS. ES YEAR 1994 1993 1992 1991 1990 1989 1988 1987 1986 1985	0.9540E BALANCES 671483. 657136. 637891. 618586. 567621. 546665. 531107. 518864. 493271. 478810.	YEAR 1975 1974 1973 1972 1971 1970 1969 1968 1967	199 BALANCES 21792 20418 18073 15708 13392 12486 11905 11402 10585 9813	99. YEAR 8. 1956 5. 1954 0. 1953 1. 1952 8. 1951 4. 1950 0. 1949 1. 1948 1. 1947	BALANCES 70207. 69626. 65902. 63068. 59965. 58748. 56099. 53601. 48254.
L1 SIMUL YEAR 2013 2012 2011 2010 2009 2008 2007 2006 2005 2004 2003	29 ATED BALANCES 4168687. 3880024. 3821334. 3034109. 1186877. 1178790. 1163900. 1121176. 1087769. 1056163. 998565.	.5 YRS. ES YEAR 1994 1993 1992 1991 1990 1989 1988 1987 1986 1985 1984	0.9540E BALANCES 671483. 657136. 637891. 618586. 567621. 546665. 531107. 518864. 493271. 478810.	YEAR 1975 1974 1973 1972 1971 1970 1969 1968 1966 1965	199 BALANCES 21792 20418 18073 15708 13392 12486 11905 11402 10585 9813 9586	99. YEAR 8. 1956 5. 1954 0. 1953 1. 1952 8. 1951 4. 1950 0. 1949 1. 1948 1. 1946	BALANCES 70207. 69626. 65902. 63068. 59965. 58748. 56099. 53601. 48254. 39293. 28032.
L1 SIMUL YEAR 2013 2012 2011 2010 2009 2008 2007 2006 2005 2004	29 ATED BALANCES 4168687. 3880024. 3821334. 3034109. 1186877. 1178790. 1163900. 1121176. 1087769. 1056163.	.5 YRS. ES YEAR 1994 1993 1992 1991 1990 1989 1988 1987 1986 1985 1984 1983	0.9540E BALANCES 671483. 657136. 637891. 618586. 567621. 546665. 531107. 518864. 493271. 478810.	YEAR 1975 1974 1973 1972 1971 1970 1969 1968 1967 1966 1965	199 BALANCES 21792 20418 18073 15708 13392 12486 11905 11402 10585 9813	99. YEAR 8. 1956 5. 1955 9. 1954 0. 1953 1. 1952 8. 1951 4. 1950 0. 1949 1. 1948 1. 1947 8. 1946 6. 1945	70207. 69626. 65902. 63068. 59965. 58748. 56099. 53601. 48254. 39293. 28032.
L1 SIMUL YEAR 2013 2012 2011 2010 2009 2008 2007 2006 2005 2004 2003 2002	29 ATED BALANCES 4168687. 3880024. 3821334. 3034109. 1186877. 1178790. 1163900. 1121176. 1087769. 1056163. 998565. 974073.	.5 YRS. ES YEAR 1994 1993 1992 1991 1990 1989 1988 1987 1986 1985 1984	0.9540E BALANCES 671483. 657136. 637891. 618586. 567621. 546665. 531107. 518864. 493271. 478810. 455489.	YEAR 1975 1974 1973 1972 1971 1970 1969 1968 1967 1966 1965 1964 1963	199 BALANCES 21792 20418 18073 15708 13392 12486 11905 11402 10585 9813 9586 9086 8562	99. YEAR 8. 1956 5. 1954 0. 1953 1. 1952 8. 1951 4. 1950 0. 1949 1. 1948 1. 1947 8. 1946 6. 1945 7. 1944	BALANCES 70207. 69626. 65902. 63068. 59965. 58748. 56099. 53601. 48254. 39293. 28032. 21981.
L1 SIMUL YEAR 2013 2012 2011 2010 2009 2008 2007 2006 2005 2004 2003 2002 2001 2000	29 ATED BALANCES 4168687. 3880024. 3821334. 3034109. 1186877. 1178790. 1163900. 1121176. 1087769. 1056163. 998565. 974073. 927532. 903027.	.5 YRS. ES YEAR 1994 1993 1992 1991 1990 1989 1988 1987 1986 1985 1984 1983 1982 1981	0.9540E BALANCES 671483. 657136. 637891. 618586. 567621. 546665. 531107. 518864. 493271. 478810. 455489. 430617. 405934. 390480.	YEAR 1975 1974 1973 1972 1971 1970 1969 1968 1967 1966 1965 1964 1963 1962	199 BALANCES 21792 20418 18073 15708 13392 12486 11905 11402 10585 9813 9586 9086 8562 8267	99. YEAR 8. 1956 5. 1955 9. 1954 0. 1953 1. 1952 8. 1951 4. 1950 0. 1949 1. 1948 1. 1947 8. 1946 6. 1945 7. 1944 5. 1943	BALANCES 70207. 69626. 65902. 63068. 59965. 58748. 56099. 53601. 48254. 39293. 28032. 21981. 20564.
L1 SIMUL YEAR 2013 2012 2011 2010 2009 2008 2007 2006 2005 2004 2003 2002 2001 2000 1999	29 ATED BALANCES 4168687. 3880024. 3821334. 3034109. 1186877. 1178790. 1163900. 1121176. 1087769. 1056163. 998565. 974073. 927532. 903027. 852016.	.5 YRS. ES YEAR 1994 1993 1992 1991 1990 1989 1988 1987 1986 1985 1984 1983 1982 1981	0.9540E BALANCES 671483. 657136. 637891. 618586. 567621. 546665. 531107. 518864. 493271. 478810. 455489. 430617. 405934. 390480. 348866.	YEAR 1975 1974 1972 1971 1970 1969 1968 1967 1966 1965 1964 1963 1962 1961	199 BALANCES 21792 20418 18073 15708 13392 12486 11905 11402 10585 9813 9586 9086 8562 8267 8097	99. YEAR 8. 1956 5. 1954 0. 1953 1. 1952 8. 1951 4. 1950 0. 1949 1. 1948 1. 1947 8. 1946 6. 1945 7. 1944 5. 1942	BALANCES 70207. 69626. 65902. 63068. 59965. 58748. 56099. 53601. 48254. 39293. 28032. 21981. 20564. 19701.
L1 SIMUL YEAR 2013 2012 2011 2010 2009 2008 2007 2006 2005 2004 2003 2002 2001 2000 1999 1998	29 ATED BALANCES 4168687. 3880024. 3821334. 3034109. 1186877. 1178790. 1163900. 1121176. 1087769. 1056163. 998565. 974073. 927532. 903027. 852016. 823984.	.5 YRS. ES YEAR 1994 1993 1992 1991 1990 1989 1988 1987 1986 1985 1984 1983 1982 1981 1980 1979	0.9540E BALANCES 671483. 657136. 637891. 618586. 567621. 546665. 531107. 518864. 493271. 478810. 455489. 430617. 405934. 390480. 348866. 310858.	YEAR 1975 1974 1973 1972 1971 1970 1969 1968 1967 1966 1965 1964 1963 1962 1961	199 BALANCES 21792 20418 18073 15708 13392 12486 11905 11402 10585 9813 9586 9086 8562 8267 8097 7669	99. YEAR 8. 1956 5. 1955 9. 1954 0. 1953 1. 1952 8. 1951 4. 1950 0. 1949 1. 1948 1. 1947 8. 1946 6. 1945 7. 1944 5. 1942 8. 1941	BALANCES 70207. 69626. 65902. 63068. 59965. 58748. 56099. 53601. 48254. 39293. 28032. 21981. 20564. 19701. 19045. 18593.
L1 SIMUL YEAR 2013 2012 2011 2010 2009 2008 2007 2006 2005 2004 2003 2002 2001 2000 1999 1998 1997	29 ATED BALANCES 4168687. 3880024. 3821334. 3034109. 1186877. 1178790. 1163900. 1121176. 1087769. 1056163. 998565. 974073. 927532. 903027. 852016. 823984. 792540.	.5 YRS. ES YEAR 1994 1993 1992 1991 1990 1989 1988 1987 1986 1985 1984 1983 1982 1981 1980 1979	0.9540E BALANCES 671483. 657136. 637891. 618586. 567621. 546665. 531107. 518864. 493271. 478810. 455489. 430617. 405934. 390480. 348866. 310858. 281705:	YEAR 1975 1974 1973 1972 1971 1970 1969 1968 1967 1966 1965 1964 1963 1960 1959	199 BALANCES 21792 20418 18073 15708 13392 12486 11905 11402 10585 9813 9586 9086 8562 8267 8097 7669 7437	99. YEAR 8. 1956 5. 1955 9. 1954 0. 1953 1. 1952 8. 1951 4. 1950 0. 1949 1. 1948 1. 1947 8. 1946 6. 1945 7. 1944 5. 1942 8. 1941 4. 0	BALANCES 70207. 69626. 65902. 63068. 59965. 58748. 56099. 53601. 48254. 39293. 28032. 21981. 20564. 19701. 19045. 18593.
L1 SIMUL YEAR 2013 2012 2011 2010 2009 2008 2007 2006 2005 2004 2003 2002 2001 2000 1999 1998	29 ATED BALANCES 4168687. 3880024. 3821334. 3034109. 1186877. 1178790. 1163900. 1121176. 1087769. 1056163. 998565. 974073. 927532. 903027. 852016. 823984.	.5 YRS. ES YEAR 1994 1993 1992 1991 1990 1989 1988 1987 1986 1985 1984 1983 1982 1981 1980 1979	0.9540E BALANCES 671483. 657136. 637891. 618586. 567621. 546665. 531107. 518864. 493271. 478810. 455489. 430617. 405934. 390480. 348866. 310858.	YEAR 1975 1974 1973 1972 1971 1970 1969 1968 1967 1966 1965 1964 1963 1962 1961 1959 1958	199 BALANCES 21792 20418 18073 15708 13392 12486 11905 11402 10585 9813 9586 9086 8562 8267 8097 7669	99. YEAR 8. 1956 5. 1955 9. 1954 0. 1953 1. 1952 8. 1951 4. 1950 0. 1949 1. 1948 1. 1947 8. 1946 6. 1945 7. 1944 5. 1942 8. 1941 4. 0 5. 0	BALANCES 70207. 69626. 65902. 63068. 59965. 58748. 56099. 53601. 48254. 39293. 28032. 21981. 20564. 19701. 19045. 18593. 0.

DISP	MEA	N	∾SSD		IV	REI	
L2	27	.7 YRS.	0.97031	E+12	201	100.	00
SIMUL	ATED BALANC	ES					
YEAR	BALANCES	YEAR	BALANCES	YEAR	BALANCES	YEAR	BALANCES
2013	4188825.	1994	684618		21,8399		
2012	3892151.	1993	670324	. 1974	204597	1. 1955	72223.
2011	3826954.	1992	650876	. 1973	181190). 1954	68247.
2010	3035343.	1991	631137	. 1972	157670). 1953	65150.
2009	1187121.	1990	579565	. 1971	134734	1. 1952	61775.
2008	1179830.	1989	557854	. 1970	125962	2. 1951	60284.
2007	1165695.	1988	541399	. 1969	120459	. 1950	57366.
2006	1123760.	1987	528151	. 1968	115753	3. 1949	54617.
2005	1091213.	1986	501491	. 1967	107916	5. 1948	49048.
2004	1060542.	1985	485933	. 1966	100522	2. 1947	39901.
2003	1003965.	1984	461517	. 1965	98555	5. 1946	28497.
2002	980546.	1983	435588	. 1964	93804	1. 1945	22336.
2001	935098.	1982	409922	. 1963	88766	. 1944	20826.
, 2000	911679.	1981	393575	. 1962	85955	. 1943	19885.
1999	861729.	1980	351197	. 1961	84326	. 1942	19162.
1998	834692.	1979	312577	. 1960	80062	. 1941	18654.
1997	804112.	1978	282944	. 1959	77684	1. 0	0.
1996	754441.	1977	264838	. 1958	74083	3. 0	0.
1995	714415.	1976	231111	. 1957	73030). 0	
DISP	MEA	N	SSD		IV	REI	
DISP L3		N .5 YRS.	SSD 0.95631	E+12	IV 199	REI 100.	00
L3		.5 YRS.		E+12			00
L3	26	.5 YRS.		E+12 YEAR		100.	00 BALANCES
L3 SIMULA YEAR 2013	26 ATED BALANC BALANCES 4187601.	.5 YRS. ES YEAR 1994	0.95631	YEAR 1975	199	100. YEAR 2. 1956	BALANCES 75116.
L3 SIMULA YEAR	26 ATED BALANC BALANCES	.5 YRS. ES YEAR	0.95631 BALANCES	YEAR . 1975	199 BALANCES	100. YEAR 2. 1956	BALANCES 75116.
L3 SIMULA YEAR 2013	26 ATED BALANC BALANCES 4187601.	.5 YRS. ES YEAR 1994	0.95631 BALANCES 696181	YEAR . 1975 . 1974 . 1973	199 BALANCES 217492	100. YEAR 2. 1956 2. 1955	BALANCES 75116. 74020.
L3 SIMULA YEAR 2013 2012	26 ATED BALANC BALANCES 4187601. 3888582.	.5 YRS. ES YEAR 1994 1993	0.95631 BALANCES 696181 681474	YEAR . 1975 . 1974 . 1973	199 BALANCES 217492 203892	100. YEAR 2. 1956 2. 1955 7. 1954	BALANCES 75116. 74020. 69756.
L3 SIMULA YEAR 2013 2012 2011 2010 2009	26 ATED BALANC BALANCES 4187601. 3888582. 3822563. 3031111. 1183464.	.5 YRS. ES YEAR 1994 1993 1992 1991 1990	0.95631 BALANCES 696181 681474 661403	YEAR . 1975 . 1974 . 1973	199 BALANCES 217492 203892 180787	100. YEAR 2. 1956 2. 1955 7. 1954 3. 1953	BALANCES 75116. 74020. 69756. 66382.
L3 SIMULA YEAR 2013 2012 2011 2010 2009 2008	26 ATED BALANC BALANCES 4187601. 3888582. 3822563. 3031111.	.5 YRS. ES YEAR 1994 1993 1992 1991	0.95631 BALANCES 696181 681474 661403 640871	YEAR . 1975 . 1974 . 1973 . 1972 . 1971	199 BALANCES 217492 203892 180787 157648	100. YEAR 2. 1956 2. 1955 7. 1954 8. 1953 7. 1952	BALANCES 75116. 74020. 69756. 66382. 62757.
L3 SIMULA YEAR 2013 2012 2011 2010 2009	26 ATED BALANC BALANCES 4187601. 3888582. 3822563. 3031111. 1183464.	.5 YRS. ES YEAR 1994 1993 1992 1991 1990	0.95631 BALANCES 696181 681474 661403 640871 588364	YEAR 1975 1974 1973 1972 1971	199 BALANCES 217492 203892 180787 157648 135147	100. YEAR 2. 1956 2. 1954 3. 1953 4. 1952 7. 1951	BALANCES 75116. 74020. 69756. 66382. 62757. 61053.
L3 SIMULA YEAR 2013 2012 2011 2010 2009 2008	26 ATED BALANC BALANCES 4187601. 3888582. 3822563. 3031111. 1183464. 1176915.	.5 YRS. ES YEAR 1994 1993 1992 1991 1990	0.95631 BALANCES 696181 681474 661403 640871 588364 5,65609	YEAR . 1975 . 1974 . 1973 . 1972 . 1971 . 1970 . 1969	199 BALANCES 217492 203892 180787 157648 135147 126837	100. YEAR 2. 1956 2. 1954 3. 1953 4. 1952 7. 1951 0. 1950	BALANCES 75116. 74020. 69756. 66382. 62757. 61053. 57961.
L3 SIMULA YEAR 2013 2012 2011 2010 2009 2008 2007	26 ATED BALANC BALANCES 4187601. 3888582. 3822563. 3031111. 1183464. 1176915. 1163706.	.5 YRS. ES YEAR 1994 1993 1992 1991 1990 1989 1988	0.95631 BALANCES 696181 681474 661403 640871 588364 565609 548041	YEAR . 1975 . 1974 . 1973 . 1972 . 1971 . 1970 . 1969 . 1968	199 BALANCES 217492 203892 180787 157648 135147 126837 121800	100. YEAR 2. 1956 2. 1954 3. 1953 4. 1952 4. 1951 5. 1950 5. 1949	BALANCES 75116. 74020. 69756. 66382. 62757. 61053. 57961. 55075.
L3 SIMULA YEAR 2013 2012 2011 2010 2009 2008 2007 2006	26 ATED BALANCES 4187601. 3888582. 3822563. 3031111. 1183464. 1176915. 1163706. 1122892.	.5 YRS. ES YEAR 1994 1993 1992 1991 1990 1989 1988 1987	0.95631 BALANCES 696181 681474 661403 640871 588364 565609 548041 533662	YEAR . 1975 . 1974 . 1973 . 1972 . 1971 . 1970 . 1969 . 1968 . 1967	199 BALANCES 217492 203892 180787 157648 135147 126837 121800	100. YEAR 2. 1956 2. 1954 3. 1953 4. 1952 4. 1951 6. 1949 6. 1948	BALANCES 75116. 74020. 69756. 66382. 62757. 61053. 57961. 55075. 49396.
L3 SIMULA YEAR 2013 2012 2011 2010 2009 2008 2007 2006 2005	26 ATED BALANCES 4187601. 3888582. 3822563. 3031111. 1183464. 1176915. 1163706. 1122892. 1091649.	.5 YRS. ES YEAR 1994 1993 1992 1991 1990 1989 1988 1987 1986	0.95631 BALANCES 696181 681474 661403 640871 588364 5,65609 548041 533662 505898	YEAR 1975 1974 1973 1972 1971 1970 1969 1968 1967	199 BALANCES 217492 203892 180787 157648 135147 126837 121800 117536	100. YEAR 2. 1956 2. 1954 3. 1952 4. 1951 5. 1950 5. 1949 6. 1948 6. 1947	BALANCES 75116. 74020. 69756. 66382. 62757. 61053. 57961. 55075. 49396. 40160.
L3 SIMULA YEAR 2013 2012 2011 2010 2009 2008 2007 2006 2005 2004	26 ATED BALANCES 4187601. 3888582. 3822563. 3031111. 1183464. 1176915. 1163706. 1122892. 1091649. 1062430.	.5 YRS. ES YEAR 1994 1993 1992 1991 1990 1989 1988 1987 1986 1985	0.95631 BALANCES 696181 681474 661403 640871 588364 5,65609 548041 533662 505898 489306	YEAR 1975 1974 1973 1972 1971 1970 1969 1968 1966 1966	199 BALANCES 217492 203892 180787 157648 135147 126837 121800 117536 110094	100. YEAR 2. 1956 2. 1954 3. 1952 4. 1951 4. 1950 5. 1949 6. 1948 6. 1946	BALANCES 75116. 74020. 69756. 66382. 62757. 61053. 57961. 55075. 49396. 40160. 28682.
L3 SIMULA YEAR 2013 2012 2011 2010 2009 2008 2007 2006 2005 2004 2003	26 ATED BALANC BALANCES 4187601. 3888582. 3822563. 3031111. 1183464. 1176915. 1163706. 1122892. 1091649. 1062430. 1007414.	.5 YRS. ES YEAR 1994 1993 1992 1991 1990 1989 1988 1987 1986 1985 1984	0.95631 BALANCES 696181 681474 661403 640871 588364 5,65609 548041 533662 505898 489306 463952	YEAR 1975 1974 1973 1972 1971 1970 1969 1968 1967 1966	199 BALANCES 217492 203892 180787 157648 135147 126837 121800 117536 110094 103029	100. YEAR 2. 1956 2. 1954 3. 1952 4. 1951 4. 1950 5. 1948 6. 1947 6. 1945	BALANCES 75116. 74020. 69756. 66382. 62757. 61053. 57961. 55075. 49396. 40160. 28682. 22459.
L3 SIMULA YEAR 2013 2012 2011 2010 2009 2008 2007 2006 2005 2004 2003 2002	26 ATED BALANC BALANCES 4187601. 3888582. 3822563. 3031111. 1183464. 1176915. 1163706. 1122892. 1091649. 1062430. 1007414. 985610.	.5 YRS. ES YEAR 1994 1993 1992 1991 1990 1989 1988 1987 1986 1985 1984 1983	0.95631 BALANCES 696181 681474 661403 640871 588364 565609 548041 533662 505898 489306 463952 437203	YEAR 1975 1974 1973 1972 1971 1970 1969 1968 1967 1966 1965 1964	199 BALANCES 217492 203892 180787 157648 135147 126837 121800 117536 110094 103029 101316 96738	100. YEAR 2. 1956 2. 1954 3. 1952 4. 1959 4. 1950 5. 1949 6. 1948 6. 1946 6. 1946	BALANCES 75116. 74020. 69756. 66382. 62757. 61053. 57961. 55075. 49396. 40160. 28682. 22459. 20901.
L3 SIMULA YEAR 2013 2012 2011 2010 2009 2008 2007 2006 2005 2004 2003 2002 2001	26 ATED BALANC BALANCES 4187601. 3888582. 3822563. 3031111. 1183464. 1176915. 1163706. 1122892. 1091649. 1062430. 1007414. 985610. 941753.	.5 YRS. ES YEAR 1994 1993 1992 1991 1990 1989 1988 1987 1986 1985 1984 1983 1982	0.95631 BALANCES 696181 681474 661403 640871 588364 565609 548041 533662 505898 489306 463952 437203 410833	YEAR 1975 1974 1973 1972 1971 1970 1969 1968 1967 1966 1965 1964	199 BALANCES 217492 203892 180787 157648 135147 126837 121800 117536 110094 103029 101316 96738	100. YEAR 2. 1956 2. 1954 3. 1953 4. 1952 4. 1950 5. 1949 6. 1946 6. 1945 6. 1946 6. 1944	BALANCES 75116. 74020. 69756. 66382. 62757. 61053. 57961. 55075. 49396. 40160. 28682. 22459. 20901. 19925.
L3 SIMULA YEAR 2013 2012 2011 2010 2009 2008 2007 2006 2005 2004 2003 2002 2001 2000	26 ATED BALANC BALANCES 4187601. 3888582. 3822563. 3031111. 1183464. 1176915. 1163706. 1122892. 1091649. 1062430. 1007414. 985610. 941753. 919816.	.5 YRS. ES YEAR 1994 1993 1992 1991 1990 1989 1988 1987 1986 1985 1984 1983 1982 1981	0.95631 BALANCES 696181 681474 661403 640871 588364 565609 548041 533662 505898 489306 463952 437203 410833 393896	YEAR 1975 1974 1973 1972 1971 1970 1969 1968 1967 1966 1965 1964 1963	199 BALANCES 217492 203892 180787 157648 135147 126837 121800 117536 110094 103029 101316 96738 91791 88998	YEAR 2. 1956 2. 1954 3. 1953 4. 1952 4. 1950 5. 1949 6. 1946 6. 1945 6. 1945 6. 1945 6. 1945	BALANCES 75116. 74020. 69756. 66382. 62757. 61053. 57961. 55075. 49396. 40160. 28682. 22459. 20901. 19925. 19180.
L3 SIMULA YEAR 2013 2012 2011 2010 2009 2008 2007 2006 2005 2004 2003 2002 2001 2000 1999	26 ATED BALANC BALANCES 4187601. 3888582. 3822563. 3031111. 1183464. 1176915. 1163706. 1122892. 1091649. 1062430. 1007414. 985610. 941753. 919816. 871153.	.5 YRS. ES YEAR 1994 1993 1992 1991 1990 1989 1988 1987 1986 1985 1984 1983 1982 1981 1980	0.95631 BALANCES 696181 681474 661403 640871 588364 5,65609 548041 533662 505898 489306 463952 437203 410833 393896 351033	YEAR 1975 1974 1973 1972 1971 1970 1969 1968 1967 1966 1965 1964 1963 1962	199 BALANCES 217492 203892 180787 157648 135147 126837 121800 117536 110094 103029 101316 96738 91791 88998 87323	100. YEAR 2. 1956 2. 1954 3. 1952 4. 1959 4. 1950 5. 1949 4. 1945 6. 1945 6. 1945 6. 1945 6. 1945	BALANCES 75116. 74020. 69756. 66382. 62757. 61053. 57961. 55075. 49396. 40160. 28682. 22459. 20901. 19925. 19180. 18660.
L3 SIMULA YEAR 2013 2012 2011 2010 2009 2008 2007 2006 2005 2004 2003 2002 2001 2000 1999 1998	26 ATED BALANC BALANCES 4187601. 3888582. 3822563. 3031111. 1183464. 1176915. 1163706. 1122892. 1091649. 1062430. 1007414. 985610. 941753. 919816. 871153. 845145.	.5 YRS. ES YEAR 1994 1993 1992 1991 1990 1989 1988 1987 1986 1985 1984 1983 1982 1981 1980 1979	0.95631 BALANCES 696181 681474 661403 640871 588364 5,65609 548041 533662 505898 489306 463952 437203 410833 393896 351033	YEAR 1975 1974 1973 1972 1971 1970 1969 1968 1967 1966 1965 1964 1963 1962 1961	199 BALANCES 217492 203892 180787 157648 135147 126837 121800 117536 110094 103029 101316 96738 91791 88998 87323 82959	100. YEAR 2. 1956 2. 1954 3. 1952 4. 1959 4. 1949 4. 1947 6. 1948 6. 1944 6. 1944 6. 1944	BALANCES 75116. 74020. 69756. 66382. 62757. 61053. 57961. 55075. 49396. 40160. 28682. 22459. 20901. 19925. 19180. 18660. 0.
L3 SIMULA YEAR 2013 2012 2011 2010 2009 2008 2007 2006 2005 2004 2003 2002 2001 2000 1999 1998 1997	26 ATED BALANC BALANCES 4187601. 3888582. 3822563. 3031111. 1183464. 1176915. 1163706. 1122892. 1091649. 1062430. 1007414. 985610. 941753. 919816. 871153. 845145. 815300.	.5 YRS. ES YEAR 1994 1993 1992 1991 1990 1989 1988 1987 1986 1985 1984 1983 1982 1981 1980 1979	0.95631 BALANCES 696181 681474 661403 640871 588364 5,65609 548041 533662 505898 489306 463952 437203 410833 393896 351033 312034 282133	YEAR 1974 1974 1973 1972 1971 1970 1969 1968 1966 1965 1964 1963 1964 1961 1960 1959	199 BALANCES 217492 203892 180787 157648 135147 126837 121800 117536 110094 103029 101316 96738 91791 88998 87323 82959	100. YEAR 2. 1956 2. 1954 3. 1953 4. 1950 5. 1949 6. 1947 6. 1944 6. 1943 6. 1944 6. 1944	BALANCES 75116. 74020. 69756. 66382. 62757. 61053. 57961. 55075. 49396. 40160. 28682. 22459. 20901. 19925. 19180. 18660. 0.

DISP	MEA	N	SSD		IV	REI	
L4	. 25	.8 YRS.	0.93251	C+12	197	100.	00
SIMUL	ATED BALANC	ES					
YEAR	BALANCES	YEAR	BALANCES	YEAR	BALANCES	YEAR	BALANCES
2013	4185874.	1994	709716.	. 1975	216486	. 1956	76462.
2012	3886474.	1993	693884	. 1974	203380	. 1955	75082.
2011	3820311.	1992	672447	. 1973	180886	. 1954	70588.
2010	3028974.	1991	650429	1972	158427	. 1953	67030.
2009	1181819.	1990	596428	1971	136613	. 1952	63258.
2008	1176227.	1989	572244.	. 1970	128916	. 1951	61434.
2007	1164456.	1988	553351.	. 1969	124351	. 1950	58243.
2006	1125496.	1987	537766	. 1968	120393	. 1949	55274.
2005	1096395.	1986	508915.		113119		
2004	1069447.	1985	491346.		106143		
2003	1016629.	1984	465123		104491		
2002	996751.	1983	437606.	. 1964	99971	. 1945	22479.
2001	954418.	1982	410572.	. 1963	95053		
2000	933577.	1981	393084	. 1962	92215	. 1943	19927.
1999	885617.	1980	349799.	1961	90386	. 1942	19180.
1998	859986.	1979	310525.	. 1960	85754	. 1941	18660.
1997	830250.	1978	280510.	1959	82880	. 0	0.
1996	780848.	1977	262303.	1958	78705	. 0	
1995	740481.	1976	228753.	1957	77049	. 0	0.
DISP	MEA	N	SSD		IV	REI	
L5	25	.7 YRS.	SSD 0.9250E	E+12	IV 196	REI 100.	00
L5 SIMUL	25 ATED BALANC	.7 YRS. ES	0.9250		196	100.	
L5 SIMULA YEAR	25 ATED BALANC BALANCES	.7 YRS. ES YEAR	0.9250E	YEAR	196 BALANCES	100. YEAR	BALANCES
L5 SIMULI YEAR 2013	25 ATED BALANC BALANCES 4190055.	.7 YRS. ES YEAR 1994	0.9250E BALANCES 721174.	YEAR 1975	196 BALANCES 215451	100. YEAR . 1956	BALANCES 77273.
L5 SIMULE YEAR 2013 2012	25 ATED BALANC BALANCES 4190055. 3889169.	.7 YRS. ES YEAR 1994 1993	0.9250E BALANCES 721174. 704099.	YEAR 1975	196 BALANCES 215451 202782	100. YEAR . 1956 . 1955	BALANCES . 77273. 75686.
L5 SIMULA YEAR 2013 2012 2011	25 ATED BALANC BALANCES 4190055. 3889169. 3821739.	.7 YRS. ES YEAR 1994 1993 1992	0.9250E BALANCES 721174. 704099. 681413.	YEAR 1975 1974	196 BALANCES 215451 202782 180924	100. YEAR . 1956 . 1955	BALANCES . 77273. 75686. 71012.
L5 SIMULA YEAR 2013 2012 2011 2010	25 ATED BALANC BALANCES 4190055. 3889169. 3821739. 3029601.	.7 YRS. ES YEAR 1994 1993 1992	0.9250E BALANCES 721174. 704099. 681413. 658226.	YEAR 1975 1974 1973	196 BALANCES 215451 202782 180924 159192	100. YEAR . 1956 . 1955 . 1954	BALANCES . 77273. 75686. 71012. 67307.
L5 SIMULA YEAR 2013 2012 2011 2010 2009	25 ATED BALANC BALANCES 4190055. 3889169. 3821739. 3029601. 1182231.	.7 YRS. ES YEAR 1994 1993 .1992 1991	0.9250E BALANCES 721174. 704099. 681413. 658226. 603137.	YEAR 1975 1974 1973 1972	196 BALANCES 215451 202782 180924 159192 138033	100. YEAR . 1956 . 1954 . 1953 . 1952	BALANCES 77273. 75686. 71012. 67307. 63424.
L5 SIMULA YEAR 2013 2012 2011 2010 2009 2008	25 ATED BALANC BALANCES 4190055. 3889169. 3821739. 3029601. 1182231. 1177029.	.7 YRS. ES YEAR 1994 1993 1992 1991 1990	0.92508 BALANCES 721174. 704099. 681413. 658226. 603137. 577923.	YEAR 1975 1974 1973 1972 1971	196 BALANCES 215451 202782 180924 159192 138033 130785	100. YEAR . 1956 . 1955 . 1954 . 1953 . 1952	BALANCES 77273. 75686. 71012. 67307. 63424. 61524.
L5 SIMULA YEAR 2013 2012 2011 2010 2009 2008 2007	25 ATED BALANC BALANCES 4190055. 3889169. 3821739. 3029601. 1182231. 1177029. 1166237.	.7 YRS. ES YEAR 1994 1993 1992 1991 1990 1989 1988	0.92508 BALANCES 721174. 704099. 681413. 658226. 603137. 577923. 558049.	YEAR 1975 1974 1973 1972 1971 1970	196 BALANCES 215451 202782 180924 159192 138033 130785 126440	100. YEAR . 1956 . 1954 . 1953 . 1952 . 1951	BALANCES 77273. 75686. 71012. 67307. 63424. 61524. 58286.
L5 SIMULA YEAR 2013 2012 2011 2010 2009 2008 2007 2006	25 ATED BALANC BALANCES 4190055. 3889169. 3821739. 3029601. 1182231. 1177029. 1166237. 1128784.	.7 YRS. ES YEAR 1994 1993 1992 1991 1990 1989 1988 1987	0.9250E BALANCES 721174. 704099. 681413. 658226. 603137. 577923. 558049. 541544.	YEAR 1975 1974 1973 1972 1971 1970 1969	196 BALANCES 215451 202782 180924 159192 138033 130785 126440 122563	100. YEAR . 1956 . 1954 . 1953 . 1952 . 1951 . 1950	BALANCES 77273. 75686. 71012. 67307. 63424. 61524. 58286. 55291.
L5 SIMULA YEAR 2013 2012 2011 2010 2009 2008 2007 2006 2005	25 ATED BALANCES 4190055. 3889169. 3821739. 3029601. 1182231. 1177029. 1166237. 1128784. 1101557.	.7 YRS. ES YEAR 1994 1993 1992 1991 1990 1989 1988 1987 1986	0.9250E BALANCES 721174. 704099. 681413. 658226. 603137. 577923. 558049. 541544.	YEAR 1975 1974 1973 1972 1971 1970 1969 1968 1967	196 BALANCES 215451 202782 180924 159192 138033 130785 126440 122563 115366	100. YEAR . 1956 . 1954 . 1953 . 1952 . 1951 . 1950 . 1949	BALANCES 77273. 75686. 71012. 67307. 63424. 61524. 58286. 55291. 49533.
L5 SIMULA YEAR 2013 2012 2011 2010 2009 2008 2007 2006 2005 2004	25 ATED BALANCES 4190055. 3889169. 3821739. 3029601. 1182231. 1177029. 1166237. 1128784. 1101557. 1076567.	.7 YRS. ES YEAR 1994 1993 1992 1991 1990 1989 1988 1987 1986 1985	0.9250E BALANCES 721174. 704099. 681413. 658226. 603137. 577923. 558049. 541544. 511848. 493513.	YEAR 1975 1974 1973 1972 1971 1970 1969 1968 1967	196 BALANCES 215451 202782 180924 159192 138033 130785 126440 122563 115366 108543	100. YEAR . 1956 . 1954 . 1953 . 1952 . 1951 . 1950 . 1949 . 1948	BALANCES 77273. 75686. 71012. 67307. 63424. 61524. 58286. 55291. 49533. 40241.
L5 SIMULA YEAR 2013 2012 2011 2010 2009 2008 2007 2006 2005 2004 2003	25 ATED BALANC BALANCES 4190055. 3889169. 3821739. 3029601. 1182231. 1177029. 1166237. 1128784. 1101557. 1076567.	.7 YRS. ES YEAR 1994 1993 1992 1991 1990 1989 1988 1987 1986 1985	0.92506 BALANCES 721174. 704099. 681413. 658226. 603137. 577923. 558049. 541544. 511848. 493513.	YEAR 1975 1974 1973 1972 1971 1970 1969 1968 1967 1966	196 BALANCES 215451 202782 180924 159192 138033 130785 126440 122563 115366 108543	100. YEAR . 1956 . 1954 . 1953 . 1952 . 1951 . 1950 . 1949 . 1948 . 1947	BALANCES 77273. 75686. 71012. 67307. 63424. 61524. 58286. 55291. 49533. 40241. 28725.
L5 SIMULA YEAR 2013 2012 2011 2010 2009 2008 2007 2006 2005 2004 2003 2002	25 ATED BALANCES 4190055. 3889169. 3821739. 3029601. 1182231. 1177029. 1166237. 1128784. 1101557. 1076567. 1025503. 1006997.	.7 YRS. ES YEAR 1994 1993 1992 1991 1990 1989 1988 1987 1986 1985 1984	0.92506 BALANCES 721174. 704099. 681413. 658226. 603137. 577923. 558049. 541544. 511848. 493513. 466585.	YEAR 1975 1974 1973 1972 1971 1970 1969 1968 1967 1966 1965	196 BALANCES 215451 202782 180924 159192 138033 130785 126440 122563 115366 108543 107101 102742	100. YEAR . 1956 . 1954 . 1953 . 1952 . 1951 . 1949 . 1948 . 1947 . 1946	BALANCES 77273. 75686. 71012. 67307. 63424. 61524. 58286. 55291. 49533. 40241. 28725. 22479.
L5 SIMULA YEAR 2013 2012 2011 2010 2009 2008 2007 2006 2005 2004 2003 2002 2001	25 ATED BALANCES 4190055. 3889169. 3821739. 3029601. 1182231. 1177029. 1166237. 1128784. 1101557. 1076567. 1025503. 1006997. 965656.	.7 YRS. ES YEAR 1994 1993 1992 1991 1990 1989 1988 1987 1986 1985 1984 1983	0.9250E BALANCES 721174. 704099. 681413. 658226. 603137. 577923. 558049. 541544. 511848. 493513. 466585. 438410. 410768.	YEAR 1975 1974 1973 1972 1971 1970 1969 1968 1967 1966 1965 1964	196 BALANCES 215451 202782 180924 159192 138033 130785 126440 122563 115366 108543 107101 102742 97839	100. YEAR . 1956 . 1954 . 1953 . 1952 . 1951 . 1949 . 1948 . 1947 . 1946	BALANCES 77273. 75686. 71012. 67307. 63424. 61524. 58286. 55291. 49533. 40241. 28725. 22479.
L5 SIMULA YEAR 2013 2012 2011 2010 2009 2008 2007 2006 2005 2004 2003 2002 2001 2000	25 ATED BALANCES 4190055. 3889169. 3821739. 3029601. 1182231. 1177029. 1166237. 1128784. 1101557. 1076567. 1025503. 1006997. 965656. 945546.	.7 YRS. ES YEAR 1994 1993 1992 1991 1990 1989 1988 1987 1986 1985 1984 1983 1982	0.9250E BALANCES 721174. 704099. 681413. 658226. 603137. 577923. 558049. 541544. 511848. 493513. 466585. 438410. 410768. 392749.	YEAR 1975 1974 1973 1972 1971 1970 1969 1968 1967 1966 1965 1964 1963	196 BALANCES 215451 202782 180924 159192 138033 130785 126440 122563 115366 108543 107101 102742 97839 94835	100. YEAR . 1956 . 1954 . 1953 . 1952 . 1951 . 1950 . 1948 . 1947 . 1946 . 1944	BALANCES 77273. 75686. 71012. 67307. 63424. 61524. 58286. 55291. 49533. 40241. 28725. 22479. 20909.
L5 SIMULA YEAR 2013 2012 2011 2010 2009 2008 2007 2006 2005 2004 2003 2002 2001 2000 1999	25 ATED BALANCES 4190055. 3889169. 3821739. 3029601. 1182231. 1177029. 1166237. 1128784. 1101557. 1076567. 1025503. 1006997. 965656. 945546. 898190.	.7 YRS. ES YEAR 1994 1993 1992 1991 1990 1989 1988 1987 1986 1985 1984 1983 1982 1981	0.9250E BALANCES 721174. 704099. 681413. 658226. 603137. 577923. 558049. 541544. 511848. 493513. 466585. 438410. 410768. 392749. 349045.	YEAR 1974 1974 1973 1972 1971 1970 1969 1968 1967 1966 1965 1964 1963 1962	196 BALANCES 215451 202782 180924 159192 138033 130785 126440 122563 115366 108543 107101 102742 97839 94835 92701	100. YEAR . 1956 . 1954 . 1953 . 1952 . 1951 . 1950 . 1948 . 1947 . 1946 . 1944 . 1943	BALANCES 77273. 75686. 71012. 67307. 63424. 61524. 58286. 55291. 49533. 40241. 28725. 22479. 20909. 19927. 19180.
L5 SIMULA YEAR 2013 2012 2011 2010 2009 2008 2007 2006 2005 2004 2003 2002 2001 2000 1999 1998	25 ATED BALANCES 4190055. 3889169. 3821739. 3029601. 1182231. 1177029. 1166237. 1128784. 1101557. 1076567. 1025503. 1006997. 965656. 945546. 898190. 873051.	.7 YRS. ES YEAR 1994 1993 1992 1991 1990 1989 1988 1987 1986 1985 1984 1983 1982 1981 1980	0.9250E BALANCES 721174. 704099. 681413. 658226. 603137. 577923. 558049. 541544. 511848. 493513. 466585. 438410. 410768. 392749. 349045.	YEAR 1975 1974 1973 1972 1971 1970 1969 1968 1967 1966 1965 1964 1963 1962 1961	196 BALANCES 215451 202782 180924 159192 138033 130785 126440 122563 115366 108543 107101 102742 97839 94835 92701 87709	100. YEAR . 1956 . 1954 . 1953 . 1952 . 1951 . 1950 . 1948 . 1947 . 1946 . 1945 . 1944 . 1943 . 1942	BALANCES 77273. 75686. 71012. 67307. 63424. 61524. 58286. 55291. 49533. 40241. 28725. 22479. 20909. 19927. 19180. 18660.
L5 SIMULA YEAR 2013 2012 2011 2010 2009 2008 2007 2006 2005 2004 2003 2002 2001 2000 1999 1998 1997	25 ATED BALANCES 4190055. 3889169. 3821739. 3029601. 1182231. 1177029. 1166237. 1128784. 1101557. 1076567. 1025503. 1006997. 965656. 945546. 898190. 873051. 843564.	.7 YRS. ES YEAR 1994 1993 1992 1991 1990 1989 1988 1987 1986 1985 1984 1983 1982 1981 1980 1979	0.92508 BALANCES 721174. 704099. 681413. 658226. 603137. 577923. 558049. 541544. 511848. 493513. 466585. 438410. 410768. 392749. 349045. 309478. 279286.	YEAR 1975 1974 1973 1972 1971 1970 1969 1968 1967 1966 1965 1964 1963 1962 1961	196 BALANCES 215451 202782 180924 159192 138033 130785 126440 122563 115366 108543 107101 102742 97839 94835 92701 87709 84488	100. YEAR . 1956 . 1954 . 1953 . 1952 . 1951 . 1950 . 1948 . 1947 . 1946 . 1944 . 1943 . 1942	BALANCES 77273. 75686. 71012. 67307. 63424. 61524. 58286. 55291. 49533. 40241. 28725. 22479. 20909. 19927. 19180. 18660. 0.
L5 SIMULA YEAR 2013 2012 2011 2010 2009 2008 2007 2006 2005 2004 2003 2002 2001 2000 1999 1998	25 ATED BALANCES 4190055. 3889169. 3821739. 3029601. 1182231. 1177029. 1166237. 1128784. 1101557. 1076567. 1025503. 1006997. 965656. 945546. 898190. 873051.	.7 YRS. ES YEAR 1994 1993 1992 1991 1990 1989 1988 1987 1986 1985 1984 1983 1982 1981 1980	0.9250E BALANCES 721174. 704099. 681413. 658226. 603137. 577923. 558049. 541544. 511848. 493513. 466585. 438410. 410768. 392749. 349045.	YEAR 1975 1974 1973 1972 1971 1970 1969 1968 1967 1966 1965 1964 1963 1962 1961 1960 1959	196 BALANCES 215451 202782 180924 159192 138033 130785 126440 122563 115366 108543 107101 102742 97839 94835 92701 87709	100. YEAR . 1956 . 1954 . 1953 . 1952 . 1951 . 1950 . 1948 . 1947 . 1946 . 1945 . 1944 . 1943 . 1942 . 1941	BALANCES 77273. 75686. 71012. 67307. 63424. 61524. 58286. 55291. 49533. 40241. 28725. 22479. 20909. 19927. 19180. 18660. 0.

DISP	MEA	N	SSD		IA	REI	
R1	28	.7 YRS.	0.8572E	+12	189	100.0	0
SIMUL	ATED BALANC	ES					
YEAR	BALANCES	YEAR	BALANCES	YEAR	BALANCES		ALANCES
2013	4120350.	1994	669106.	1975	218327		69069.
2012	3847210.	1993	653811.	1974	205073		68365.
2011	3804745.	1992	633760.	1973	182039		64564.
2010	3032216.	1991	613793.	1972	158662		61694.
2009	1191173.	1990	562217.	1971	135639		58596.
2008	1182976.	1989	540702.	1970	126617		57433.
2007	1168090.	1988	524776.	1969	120785		54883.
2006	1125368.	1987	512401.	1968	115694		52521.
2005	1091889.	1986	486880.	1967	107418		47334.
2004	1060178.	1985	472680.	1966	99530		38524.
2003	1002350.	1984	449810.	1965	97058		27381.
2002	977526.	1983	425521.	1964	91818		21415.
2001	930577.	1982	401528.	1963	,86306		20080.
2000	905583.	1981	386880.	1962	83061		19313.
1999	853978.	1980	346099.	1961	81065		18764.
1998	825235.	1979	308839.	1960	76504		18428.
1997	793037.	1978	280362.	1959	73902		0.
1996	741789.	1977	263274.	1958			0.
1995	700240.	1976	230382.	1957	69035	. 0	0.
DTOD	14777		000		T11	DDT	
DISP			SSD	. 10	IV	REI	^
R2	26	.7 YRS.	SSD 0.8823E	+12	I V 191	REI 100.0	0
R2 SIMUL	26 ATED BALANCI	.7 YRS. ES	0.8823E		191	100.0	
R2 SIMUL YEAR	26 ATED BALANCI BALANCES	.7 YRS. ES YEAR	0.8823E BALANCES	YEAR	191 BALANCES	100.0 YEAR B	ALANCES
R2 SIMUL YEAR 2013	26 ATED BALANCI BALANCES 4144350.	.7 YRS. ES YEAR 1994	0.8823E BALANCES 680343.	YEAR 1975	191 BALANCES 218234	100.0 YEAR B . 1956	ALANCES 71894.
R2 SIMUL YEAR 2013 2012	26 ATED BALANCE BALANCES 4144350. 3859447.	.7 YRS. ES YEAR 1994 1993	0.8823E BALANCES 680343. 664786.	YEAR 1975 1974	191 BALANCES 218234 205134	100.0 YEAR B . 1956 . 1955	ALANCES 71894. 71007.
R2 SIMUL YEAR 2013 2012 2011	26 ATED BALANCE BALANCES 4144350. 3859447. 3805831.	.7 YRS. ES YEAR 1994 1993 1992	0.8823E BALANCES 680343. 664786. 644245.	YEAR 1975 1974 1973	191 BALANCES 218234 205134 182314	100.0 YEAR B . 1956 . 1955 . 1954	ALANCES 71894. 71007. 67002.
R2 SIMUL YEAR 2013 2012 2011 2010	26 ATED BALANCE BALANCES 4144350. 3859447. 3805831. 3024198.	.7 YRS. ES YEAR 1994 1993 1992 1991	0.8823E BALANCES 680343. 664786. 644245. 623603.	YEAR 1975 1974 1973 1972	191 BALANCES 218234 205134 182314 159232	100.0 YEAR B . 1956 . 1955 . 1954 . 1953	ALANCES 71894. 71007. 67002. 63916.
R2 SIMUL YEAR 2013 2012 2011 2010 2009	26 ATED BALANCE BALANCES 4144350. 3859447. 3805831. 3024198. 1181013.	.7 YRS. ES YEAR 1994 1993 1992 1991	0.8823E BALANCES 680343. 664786. 644245. 623603. 571278.	YEAR 1975 1974 1973 1972 1971	191 BALANCES 218234 205134 182314 159232 136575	100.0 YEAR B . 1956 . 1955 . 1954 . 1953 . 1952	71894. 71007. 67002. 63916. 60594.
R2 SIMUL YEAR 2013 2012 2011 2010 2009 2008	26 ATED BALANCES BALANCES 4144350. 3859447. 3805831. 3024198. 1181013. 1175520.	.7 YRS. ES YEAR 1994 1993 1992 1991 1990	0.8823E BALANCES 680343. 664786. 644245. 623603. 571278. 548978.	YEAR 1975 1974 1973 1972 1971 1970	191 BALANCES 218234 205134 182314 159232 136575 127946	100.0 YEAR B . 1956 . 1955 . 1954 . 1953 . 1952 . 1951	71894. 71894. 71007. 67002. 63916. 60594. 59195.
R2 SIMUL YEAR 2013 2012 2011 2010 2009 2008 2007	26 ATED BALANCE BALANCES 4144350. 3859447. 3805831. 3024198. 1181013. 1175520. 1163159.	.7 YRS. YEAR 1994 1993 1992 1991 1990 1989 1988	0.8823E BALANCES 680343. 664786. 644245. 623603. 571278. 548978. 532166.	YEAR 1975 1974 1973 1972 1971 1970	191 BALANCES 218234 205134 182314 159232 136575 127946 122481	100.0 YEAR B . 1956 . 1955 . 1954 . 1953 . 1952 . 1951 . 1950	71894. 71007. 67002. 63916. 60594. 59195. 56402.
R2 SIMUL YEAR 2013 2012 2011 2010 2009 2008 2007 2006	26 ATED BALANCES 4144350. 3859447. 3805831. 3024198. 1181013. 1175520. 1163159. 1122837.	.7 YRS. YEAR 1994 1993 1992 1991 1990 1989 1988 1987	0.8823E BALANCES 680343. 664786. 644245. 623603. 571278. 548978. 532166. 518815.	YEAR 1975 1974 1973 1972 1971 1970 1969	191 BALANCES 218234 205134 182314 159232 136575 127946 122481 117718	100.0 YEAR B . 1956 . 1955 . 1954 . 1953 . 1952 . 1951 . 1950 . 1949	71894. 71007. 67002. 63916. 60594. 59195. 56402. 53796.
R2 SIMUL YEAR 2013 2012 2011 2010 2009 2008 2007 2006 2005	26 ATED BALANCES 4144350. 3859447. 3805831. 3024198. 1181013. 1175520. 1163159. 1122837. 1091649.	7 YRS. YEAR 1994 1993 1992 1991 1990 1989 1988 1987 1986	0.8823E BALANCES 680343. 664786. 644245. 623603. 571278. 548978. 532166. 518815. 492289.	YEAR 1975 1974 1973 1972 1971 1970 1969 1968	191 BALANCES 218234 205134 182314 159232 136575 127946 122481 117718 109732	100.0 YEAR B . 1956 . 1955 . 1954 . 1953 . 1952 . 1951 . 1950 . 1949	71894. 71007. 67002. 63916. 60594. 59195. 56402. 53796. 48372.
R2 SIMUL YEAR 2013 2012 2011 2010 2009 2008 2007 2006 2005 2004	26 ATED BALANCES 4144350. 3859447. 3805831. 3024198. 1181013. 1175520. 1163159. 1122837. 1091649. 1062050.	7 YRS. YEAR 1994 1993 1992 1991 1990 1989 1988 1987 1986 1985	0.8823E BALANCES 680343. 664786. 644245. 623603. 571278. 548978. 532166. 518815. 492289. 477095.	YEAR 1975 1974 1973 1972 1971 1970 1969 1968 1967	191 BALANCES 218234 205134 182314 159232 136575 127946 122481 117718 109732 102105	100.0 YEAR B . 1956 . 1955 . 1954 . 1953 . 1952 . 1951 . 1950 . 1949 . 1948 . 1947	71894. 71007. 67002. 63916. 60594. 59195. 56402. 53796. 48372. 39353.
R2 SIMUL YEAR 2013 2012 2011 2010 2009 2008 2007 2006 2005 2004 2003	26 ATED BALANCES 4144350. 3859447. 3805831. 3024198. 1181013. 1175520. 1163159. 1122837. 1091649. 1062050. 1006186.	7 YRS. YEAR 1994 1993 1992 1991 1990 1989 1988 1987 1986 1985 1984	0.8823E BALANCES 680343. 664786. 644245. 623603. 571278. 548978. 532166. 518815. 492289. 477095. 453257.	YEAR 1975 1974 1973 1972 1971 1970 1969 1968 1967	191 BALANCES 218234 205134 182314 159232 136575 127946 122481 117718 109732 102105 99850	100.0 YEAR B. 1956 . 1955 . 1954 . 1953 . 1952 . 1951 . 1950 . 1949 . 1948 . 1947 . 1946	71894. 71007. 67002. 63916. 60594. 59195. 56402. 53796. 48372. 39353. 28048.
R2 SIMUL YEAR 2013 2012 2011 2010 2009 2008 2007 2006 2005 2004 2003 2002	26 ATED BALANCES 4144350. 3859447. 3805831. 3024198. 1181013. 1175520. 1163159. 1122837. 1091649. 1062050. 1006186. 983128.	7 YRS. YEAR 1994 1993 1992 1991 1990 1989 1988 1987 1986 1985 1984 1983	0.8823E BALANCES 680343. 664786. 644245. 623603. 571278. 548978. 532166. 518815. 492289. 477095. 453257. 428077.	YEAR 1975 1974 1973 1972 1971 1970 1969 1968 1967 1966 1965	191 BALANCES 218234 205134 182314 159232 136575 127946 122481 117718 109732 102105 99850 94775	100.0 YEAR B . 1956 . 1955 . 1954 . 1953 . 1952 . 1951 . 1950 . 1949 . 1948 . 1947 . 1946 . 1945	71894. 71007. 67002. 63916. 60594. 59195. 56402. 53796. 48372. 39353. 28048. 21961.
R2 SIMUL YEAR 2013 2012 2011 2010 2009 2008 2007 2006 2005 2004 2003 2002 2001	26 ATED BALANCES 4144350. 3859447. 3805831. 3024198. 1181013. 1175520. 1163159. 1122837. 1091649. 1062050. 1006186. 983128. 937706.	7 YRS. YEAR 1994 1993 1992 1991 1990 1989 1988 1987 1986 1985 1984 1983	0.8823E BALANCES 680343. 664786. 644245. 623603. 571278. 548978. 532166. 518815. 492289. 477095. 453257. 428077. 403289.	YEAR 1975 1974 1973 1972 1971 1970 1969 1968 1967 1966 1965 1964	191 BALANCES 218234 205134 182314 159232 136575 127946 122481 117718 109732 102105 99850 94775 89389	100.0 YEAR B. 1956 . 1955 . 1954 . 1953 . 1952 . 1951 . 1950 . 1949 . 1948 . 1947 . 1946 . 1945 . 1944	71894. 71007. 67002. 63916. 60594. 59195. 56402. 53796. 48372. 39353. 28048. 21961. 20520.
R2 SIMUL YEAR 2013 2012 2011 2010 2009 2008 2007 2006 2005 2004 2003 2002 2001 2000	26 ATED BALANCES 4144350. 3859447. 3805831. 3024198. 1181013. 1175520. 1163159. 1122837. 1091649. 1062050. 1006186. 983128. 937706. 913991.	7 YRS. YEAR 1994 1993 1992 1991 1990 1989 1988 1987 1986 1985 1984 1983 1982 1981	0.8823E BALANCES 680343. 664786. 644245. 623603. 571278. 548978. 532166. 518815. 492289. 477095. 453257. 428077. 403289. 387927.	YEAR 1975 1974 1973 1972 1971 1970 1969 1968 1967 1966 1965 1964 1963	191 BALANCES 218234 205134 182314 159232 136575 127946 122481 117718 109732 102105 99850 94775 89389 86227	100.0 YEAR B. 1956 . 1955 . 1954 . 1953 . 1952 . 1951 . 1950 . 1949 . 1948 . 1947 . 1946 . 1945 . 1944	71894. 71007. 67002. 63916. 60594. 59195. 56402. 53796. 48372. 39353. 28048. 21961. 20520. 19650.
R2 SIMUL YEAR 2013 2012 2011 2010 2009 2008 2007 2006 2005 2004 2003 2002 2001 2000 1999	26 ATED BALANCES 4144350. 3859447. 3805831. 3024198. 1181013. 1175520. 1163159. 1122837. 1091649. 1062050. 1006186. 983128. 937706. 913991. 863426.	7 YRS. YEAR 1994 1993 1992 1991 1990 1989 1988 1987 1986 1985 1984 1983 1982 1981	0.8823E BALANCES 680343. 664786. 644245. 623603. 571278. 548978. 532166. 518815. 492289. 477095. 453257. 428077. 403289. 387927. 346566.	YEAR 1975 1974 1973 1972 1971 1970 1968 1967 1966 1965 1964 1963 1962	191 BALANCES 218234 205134 182314 159232 136575 127946 122481 117718 109732 102105 99850 94775 89389 86227 84266	100.0 YEAR B. 1956 . 1955 . 1954 . 1953 . 1952 . 1951 . 1950 . 1949 . 1948 . 1947 . 1946 . 1945 . 1944 . 1943 . 1942	71894. 71007. 67002. 63916. 60594. 59195. 56402. 53796. 48372. 39353. 28048. 21961. 20520. 19650. 18999.
R2 SIMUL YEAR 2013 2012 2011 2010 2009 2008 2007 2006 2005 2004 2003 2002 2001 2000 1999 1998	26 ATED BALANCES 4144350. 3859447. 3805831. 3024198. 1181013. 1175520. 1163159. 1122837. 1091649. 1062050. 1006186. 983128. 937706. 913991. 863426. 835494.	7 YRS. YEAR 1994 1993 1992 1991 1990 1989 1988 1987 1986 1985 1984 1983 1982 1981 1980	0.8823E BALANCES 680343. 664786. 644245. 623603. 571278. 548978. 532166. 518815. 492289. 477095. 453257. 428077. 403289. 387927. 346566. 308927.	YEAR 1975 1974 1973 1972 1971 1970 1969 1968 1967 1966 1965 1964 1963 1961 1960	191 BALANCES 218234 205134 182314 159232 136575 127946 122481 117718 109732 102105 99850 94775 89389 86227 84266 79699	100.0 YEAR B. 1956 . 1955 . 1954 . 1953 . 1952 . 1951 . 1950 . 1948 . 1947 . 1946 . 1945 . 1944 . 1943 . 1942 . 1941	71894. 71007. 67002. 63916. 60594. 59195. 56402. 53796. 48372. 39353. 28048. 21961. 20520. 19650. 18999. 18562.
R2 SIMUL YEAR 2013 2012 2011 2010 2009 2008 2007 2006 2005 2004 2003 2002 2001 2000 1999 1998 1997	26 ATED BALANCES 4144350. 3859447. 3805831. 3024198. 1181013. 1175520. 1163159. 1122837. 1091649. 1062050. 1006186. 983128. 937706. 913991. 863426. 835494. 803828.	7 YRS. YEAR 1994 1993 1992 1991 1990 1989 1988 1987 1986 1985 1984 1983 1982 1981 1980 1979 1978	0.8823E BALANCES 680343. 664786. 6244245. 623603. 571278. 548978. 532166. 518815. 492289. 477095. 453257. 428077. 403289. 387927. 346566. 308927. 280238.	YEAR 1975 1974 1973 1972 1971 1970 1969 1968 1967 1966 1965 1964 1963 1960 1959	191 BALANCES 218234 205134 182314 159232 136575 127946 122481 117718 109732 102105 99850 94775 89389 86227 84266 79699 77056	100.0 YEAR B. 1956 . 1955 . 1954 . 1953 . 1952 . 1951 . 1950 . 1949 . 1948 . 1947 . 1946 . 1945 . 1944 . 1943 . 1942 . 1941	71894. 71007. 67002. 63916. 60594. 59195. 56402. 53796. 48372. 39353. 28048. 21961. 20520. 19650. 18999. 18562. 0.
R2 SIMUL YEAR 2013 2012 2011 2010 2009 2008 2007 2006 2005 2004 2003 2002 2001 2000 1999 1998	26 ATED BALANCES 4144350. 3859447. 3805831. 3024198. 1181013. 1175520. 1163159. 1122837. 1091649. 1062050. 1006186. 983128. 937706. 913991. 863426. 835494.	7 YRS. YEAR 1994 1993 1992 1991 1990 1989 1988 1987 1986 1985 1984 1983 1982 1981 1980	0.8823E BALANCES 680343. 664786. 644245. 623603. 571278. 548978. 532166. 518815. 492289. 477095. 453257. 428077. 403289. 387927. 346566. 308927.	YEAR 1975 1974 1973 1972 1971 1970 1969 1968 1967 1966 1965 1964 1963 1961 1960	191 BALANCES 218234 205134 182314 159232 136575 127946 122481 117718 109732 102105 99850 94775 89389 86227 84266 79699	100.0 YEAR B . 1956 . 1955 . 1954 . 1953 . 1952 . 1951 . 1950 . 1949 . 1948 . 1947 . 1946 . 1945 . 1944 . 1943 . 1942 . 1941 . 0	71894. 71007. 67002. 63916. 60594. 59195. 56402. 53796. 48372. 39353. 28048. 21961. 20520. 19650. 18999. 18562.

DISP	MEA	N	SSD		IV	REI	
R3	26	.0 YRS.	0.8986E	+12	193	100.	.00
SIMUL	ATED BALANC	ES					
YĘAR	BALANCES	YEAR .	BALANCES	YEAR	BALANCES	YEAR	BALANCES
2013	4171613.	1994	697786.	1975	218275		-
2012	3877168.	1993	681745.	1974	205348	. 1955	
2011	3815354.	1992	660468.	1973	182795		
2010	3027604.	1991	638874.		160064		
2009	1182785.	1990	585458.	1971	137825		
2008	1178587.	1989	561960.	1970	129637		60578.
2007	1167661.	1988	543829.		124593		57563.
2006	1128909.	1987	529066.		120211	. 1949	54748.
2005	1099386.	1986	501087.	1967	112557	. 1948	49133.
2004	1071462.	1985	484435.		105206	. 1947	
2003	1017256.	1984	459169.		103157		
2002	995766.	1983	432640.	1964	98215		
2001	951750.	1982	406623.	1963	92894	. 1944	20809.
2000	929237.	1981	390173.		89733	. 1943	19862.
1999	879652.	1980	347919.	1961	87712	. 1942	2 . 19141.
1998	852458.	1979	309630.		83036	. 1941	18640.
1997	821257.	1978	280514.	1959	80245	. (0.
1996	770559.	1977	263081.	1958	76243	. (0.
1995	729178.	1976	230138.	1957	74813	. (0.
DISP			SSD		IV	REI	
R4	25	.6 YRS.	SSD 0.9029E	+12	IV 194	REI 100.	.00
R4 SIMUL	25 ATED BALANC	.6 YRS. ES	0.9029E		194	100.	
R4 SIMUL YEAR	25 ATED BALANC BALANCES	.6 YRS. ES YEAR	0.9029E	YEAR	194 BALANCES	100. YEAR	BALANCES
R4 SIMUL YEAR 2013	25 ATED BALANC BALANCES 4177839.	.6 YRS. ES YEAR 1994	0.9029E BALANCES 709883.	YEAR 1975	194 BALANCES 216836	100. YEAR . 1956	BALANCES 76121.
R4 SIMUL YEAR 2013 2012	25 ATED BALANC BALANCES 4177839. 3879115.	.6 YRS. ES YEAR 1994 1993	0.9029E BALANCES 709883. 693456.	YEAR 1975 1974	194 BALANCES 216836 204217	100. YEAR . 1956 . 1955	BALANCES 5 76121. 5 74777.
R4 SIMUL YEAR 2013 2012 2011	25 ATED BALANC BALANCES 4177839. 3879115. 3814136.	.6 YRS. ES YEAR 1994 1993 1992	0.9029E BALANCES 709883. 693456. 671653.	YEAR 1975 1974 1973	194 BALANCES 216836 204217 182062	100. YEAR . 1956 . 1955	BALANCES 5 76121. 5 74777. 1 70319.
R4 SIMUL YEAR 2013 2012 2011 2010	25 ATED BALANCES 4177839. 3879115. 3814136. 3024418.	.6 YRS. ES YEAR 1994 1993 1992	0.9029E BALANCES 709883. 693456. 671653. 649411.	YEAR 1975 1974 1973 1972	194 BALANCES 216836 204217 182062 159756	100. YEAR . 1956 . 1954 . 1953	BALANCES 5 76121. 6 74777. 1 70319. 8 66796.
R4 SIMUL YEAR 2013 2012 2011 2010 2009	25 ATED BALANCES 4177839. 3879115. 3814136. 3024418. 1179131.	.6 YRS. ES YEAR 1994 1993 1992 1991 1 990	0.9029E BALANCES 709883. 693456. 671653. 649411. 595247.	YEAR 1975 1974 1973 1972 1971	194 BALANCES 216836 204217 182062 159756 137925	100. YEAR . 1956 . 1954 . 1953 . 1953	BALANCES 76121. 74777. 70319. 66796. 63059.
R4 SIMUL YEAR 2013 2012 2011 2010 2009 2008	25 ATED BALANCES 4177839. 3879115. 3814136. 3024418. 1179131.	.6 YRS. ES YEAR 1994 1993 1992 1991 1990	0.9029E BALANCES 709883. 693456. 671653. 649411. 595247. 570912.	YEAR 1975 1974 1973 1972 1971 1970	194 BALANCES 216836 204217 182062 159756 137925 130121	100. YEAR . 1956 . 1954 . 1953 . 1952	BALANCES 76121. 74777. 70319. 66796. 63059. 61270.
R4 SIMUL YEAR 2013 2012 2011 2010 2009 2008 2007	25 ATED BALANCES 4177839. 3879115. 3814136. 3024418. 1179131. 1175483. 1165554.	.6 YRS. ES YEAR 1994 1993 1992 1991 1990 1989	0.9029E BALANCES 709883. 693456. 671653. 649411. 595247. 570912. 551862.	YEAR 1975 1974 1973 1972 1971 1970 1969	194 BALANCES 216836 204217 182062 159756 137925 130121 125462	100. YEAR . 1956 . 1954 . 1953 . 1952 . 1951	BALANCES 5 76121. 6 74777. 1 70319. 8 66796. 2 63059. 1 61270. 5 58113.
R4 SIMUL YEAR 2013 2012 2011 2010 2009 2008 2007 2006	25 ATED BALANCES 4177839. 3879115. 3814136. 3024418. 1179131. 1175483. 1165554.	.6 YRS. ES YEAR 1994 1993 1992 1991 1990 1989 1988 1987	0.9029E BALANCES 709883. 693456. 671653. 649411. 595247. 570912. 551862. 536097.	YEAR 1975 1974 1973 1972 1971 1970 1969 1968	194 BALANCES 216836 204217 182062 159756 137925 130121 125462 121488	100. YEAR . 1956 . 1954 . 1952 . 1952 . 1951	BALANCES 5 76121. 6 74777. 1 70319. 8 66796. 2 63059. 1 61270. 0 58113.
R4 SIMUL YEAR 2013 2012 2011 2010 2009 2008 2007 2006 2005	25 ATED BALANCES 4177839. 3879115. 3814136. 3024418. 1179131. 1175483. 1165554. 1128150. 1100189.	.6 YRS. ES YEAR 1994 1993 1992 1991 1990 1989 1988 1987 1986	0.9029E BALANCES 709883. 693456. 671653. 649411. 595247. 570912. 551862. 536097. 507041.	YEAR 1975 1974 1973 1972 1971 1970 1969 1968 1967	194 BALANCES 216836 204217 182062 159756 137925 130121 125462 121488 114263	100. YEAR . 1956 . 1954 . 1952 . 1952 . 1954 . 1948	BALANCES 5 76121. 6 74777. 1 70319. 8 66796. 2 63059. 1 61270. 0 58113. 9 55176. 8 49458.
R4 SIMUL YEAR 2013 2012 2011 2010 2009 2008 2007 2006 2005 2004	25 ATED BALANC BALANCES 4177839. 3879115. 3814136. 3024418. 1179131. 1175483. 1165554. 1128150. 1100189. 1073905.	.6 YRS. ES YEAR 1994 1993 1992 1991 1990 1989 1988 1987 1986 1985	0.9029E BALANCES 709883. 693456. 671653. 649411. 595247. 570912. 551862. 536097. 507041. 489254.	YEAR 1975 1974 1973 1972 1971 1970 1969 1968 1967	194 BALANCES 216836 204217 182062 159756 137925 130121 125462 121488 114263 107323	100. YEAR . 1956 . 1954 . 1952 . 1952 . 1954 . 1948 . 1948	BALANCES 5 76121. 6 74777. 1 70319. 8 66796. 2 63059. 1 61270. 0 58113. 9 55176. 8 49458. 7 40193.
R4 SIMUL YEAR 2013 2012 2011 2010 2009 2008 2007 2006 2005 2004 2003	25 ATED BALANC BALANCES 4177839. 3879115. 3814136. 3024418. 1179131. 1175483. 1165554. 1128150. 1100189. 1073905. 1021338.	.6 YRS. ES YEAR 1994 1993 1992 1991 1990 1989 1988 1987 1986 1985	0.9029E BALANCES 709883. 693456. 671653. 649411. 595247. 570912. 551862. 536097. 507041. 489254. 462826.	YEAR 1975 1974 1973 1972 1971 1970 1969 1968 1967 1966	194 BALANCES 216836 204217 182062 159756 137925 130121 125462 121488 114263 107323 105606	100. YEAR . 1956 . 1954 . 1952 . 1952 . 1954 . 1948 . 1946	BALANCES 5 76121. 6 74777. 1 70319. 8 66796. 2 63059. 1 61270. 0 58113. 9 55176. 8 49458. 7 40193. 5 28695.
R4 SIMUL YEAR 2013 2012 2011 2010 2009 2008 2007 2006 2005 2004 2003 2002	25 ATED BALANCES 4177839. 3879115. 3814136. 3024418. 1179131. 1175483. 1165554. 1128150. 1100189. 1073905. 1021338. 1001452.	.6 YRS. ES YEAR 1994 1993 1992 1991 1990 1989 1988 1987 1986 1985 1984 1983	0.9029E BALANCES 709883. 693456. 671653. 649411. 595247. 570912. 551862. 536097. 507041. 489254. 462826. 435159.	YEAR 1975 1974 1973 1972 1971 1970 1969 1968 1967 1966 1965	194 BALANCES 216836 204217 182062 159756 137925 130121 125462 121488 114263 107323 105606 100877	100. YEAR . 1954 . 1954 . 1952 . 1952 . 1950 . 1948 . 1946 . 1946	BALANCES 5 76121. 74777. 70319. 66796. 2 63059. 1 61270. 5 58113. 5 55176. 8 49458. 7 40193. 5 28695.
R4 SIMUL YEAR 2013 2012 2011 2010 2009 2008 2007 2006 2005 2004 2003 2002 2001	25 ATED BALANCES 4177839. 3879115. 3814136. 3024418. 1179131. 1175483. 1165554. 1128150. 1100189. 1073905. 1021338. 1001452. 959003.	.6 YRS. ES YEAR 1994 1993 1992 1991 1990 1989 1988 1987 1986 1985 1984 1983	0.9029E BALANCES 709883. 693456. 671653. 649411. 595247. 570912. 551862. 536097. 507041. 489254. 462826. 435159. 408079.	YEAR 1975 1974 1973 1972 1971 1970 1969 1968 1967 1966 1965 1964	194 BALANCES 216836 204217 182062 159756 137925 130121 125462 121488 114263 107323 105606 100877 95638	100. YEAR . 1954 . 1954 . 1952 . 1952 . 1954 . 1948 . 1946 . 1945	BALANCES 5 76121. 6 74777. 1 70319. 8 66796. 2 63059. 1 61270. 5 58113. 9 55176. 8 49458. 7 40193. 6 28695. 6 22461. 1 20898.
R4 SIMUL YEAR 2013 2012 2011 2010 2009 2008 2007 2006 2005 2004 2003 2002 2001 2000	25 ATED BALANCES 4177839. 3879115. 3814136. 3024418. 1179131. 1175483. 1165554. 1128150. 1100189. 1073905. 1021338. 1001452. 959003. 937978.	.6 YRS. ES YEAR 1994 1993 1992 1991 1990 1989 1988 1987 1986 1985 1984 1983 1982 1981	0.9029E BALANCES 709883. 693456. 671653. 649411. 595247. 570912. 551862. 536097. 507041. 489254. 462826. 435159. 408079. 390687.	YEAR 1975 1974 1973 1972 1971 1970 1969 1968 1967 1966 1965 1964 1963	194 BALANCES 216836 204217 182062 159756 137925 130121 125462 121488 114263 107323 105606 100877 95638 92447	100. YEAR . 1956 . 1954 . 1952 . 1952 . 1954 . 1948 . 1946 . 1944	BALANCES 5 76121. 6 74777. 1 70319. 8 66796. 2 63059. 1 61270. 5 58113. 9 55176. 8 49458. 7 40193. 6 28695. 6 22461. 1 20898. 8 19921.
R4 SIMUL YEAR 2013 2012 2011 2010 2009 2008 2007 2006 2005 2004 2003 2002 2001 2000 1999	25 ATED BALANCES 4177839. 3879115. 3814136. 3024418. 1179131. 1175483. 1165554. 1128150. 1100189. 1073905. 1021338. 1001452. 959003. 937978. 889720.	.6 YRS. ES YEAR 1994 1993 1992 1991 1990 1989 1988 1987 1986 1985 1984 1983 1982 1981	0.9029E BALANCES 709883. 693456. 671653. 649411. 595247. 570912. 551862. 536097. 507041. 489254. 462826. 435159. 408079. 390687. 347648.	YEAR 1975 1974 1973 1972 1971 1970 1969 1968 1967 1966 1965 1964 1963 1962	194 BALANCES 216836 204217 182062 159756 1377925 130121 125462 121488 114263 107323 105606 100877 95638 92447 90319	100. YEAR . 1956 . 1954 . 1952 . 1952 . 1952 . 1948 . 1948 . 1944 . 1944	BALANCES 5 76121. 6 74777. 1 70319. 8 66796. 2 63059. 1 61270. 5 8113. 9 55176. 8 49458. 7 40193. 6 28695. 6 22461. 1 20898. 1 19177.
R4 SIMUL YEAR 2013 2012 2011 2010 2009 2008 2007 2006 2005 2004 2003 2002 2001 2000 1999 1998	25 ATED BALANCES 4177839. 3879115. 3814136. 3024418. 1179131. 1175483. 1165554. 1128150. 1100189. 1073905. 1021338. 1001452. 959003. 937978. 889720. 863599.	.6 YRS. ES YEAR 1994 1993 1992 1991 1990 1989 1988 1987 1986 1985 1984 1983 1982 1981 1980 1979	0.9029E BALANCES 709883. 693456. 671653. 649411. 595247. 570912. 551862. 536097. 507041. 489254. 462826. 435159. 408079. 390687. 347648. 308747.	YEAR 1975 1974 1973 1972 1971 1970 1969 1968 1967 1966 1965 1964 1963 1962 1961	194 BALANCES 216836 204217 182062 159756 137925 130121 125462 121488 114263 107323 105606 100877 95638 92447 90319 85489	100. YEAR . 1956 . 1954 . 1952 . 1952 . 1954 . 1945 . 1945 . 1945 . 1945 . 1945	BALANCES 5 76121. 6 74777. 1 70319. 8 66796. 2 63059. 1 61270. 5 8113. 9 55176. 8 49458. 7 40193. 6 28695. 6 22461. 1 20898. 1 19177. 1 18659.
R4 SIMUL YEAR 2013 2012 2011 2010 2009 2008 2007 2006 2005 2004 2003 2002 2001 2000 1999 1998 1997	25 ATED BALANCES 4177839. 3879115. 3814136. 3024418. 1179131. 1175483. 1165554. 1128150. 1100189. 1073905. 1021338. 1001452. 959003. 937978. 889720. 863599. 833137.	.6 YRS. ES YEAR 1994 1993 1992 1991 1990 1989 1988 1987 1986 1985 1984 1983 1982 1981 1980 1979	0.9029E BALANCES 709883. 693456. 671653. 649411. 595247. 570912. 551862. 536097. 507041. 489254. 462826. 435159. 408079. 390687. 347648. 308747. 279200.	YEAR 1975 1974 1973 1972 1971 1970 1969 1968 1967 1966 1965 1964 1963 1960 1959	194 BALANCES 216836 204217 182062 159756 1377925 130121 125462 121488 114263 107323 105606 100877 95638 92447 90319 85489 82517	100. YEAR . 1956 . 1954 . 1952 . 1952 . 1954 . 1945 . 1945 . 1945 . 1945	BALANCES 5 76121. 6 74777. 1 70319. 8 66796. 2 63059. 1 61270. 58113. 9 55176. 8 49458. 7 40193. 6 28695. 6 22461. 1 20898. 1 19177. 1 18659. 0 0.
R4 SIMUL YEAR 2013 2012 2011 2010 2009 2008 2007 2006 2005 2004 2003 2002 2001 2000 1999 1998	25 ATED BALANCES 4177839. 3879115. 3814136. 3024418. 1179131. 1175483. 1165554. 1128150. 1100189. 1073905. 1021338. 1001452. 959003. 937978. 889720. 863599.	.6 YRS. ES YEAR 1994 1993 1992 1991 1990 1989 1988 1987 1986 1985 1984 1983 1982 1981 1980 1979	0.9029E BALANCES 709883. 693456. 671653. 649411. 595247. 570912. 551862. 536097. 507041. 489254. 462826. 435159. 408079. 390687. 347648. 308747.	YEAR 1975 1974 1973 1972 1971 1970 1969 1968 1967 1966 1965 1964 1963 1962 1961	194 BALANCES 216836 204217 182062 159756 137925 130121 125462 121488 114263 107323 105606 100877 95638 92447 90319 85489	100. YEAR . 1956 . 1954 . 1952 . 1952 . 1954 . 1945 . 1945 . 1945 . 1945	BALANCES 5 76121. 6 74777. 1 70319. 8 66796. 9 63059. 1 61270. 9 58113. 9 55176. 8 49458. 7 40193. 6 28695. 6 22461. 1 20898. 1 19177. 1 18659. 0 0.

DISP	MEA	N	SSD		IV	REI	
R5	25	.8 YRS.	0.9102	E+12	195	100.0	00
SIMUL	ATED BALANC	ES					
YEAR	BALANCES	YEAR	BALANCES	YEAR	BALANCES		BALANCES
2013	4192178.	1994	724853.	-	21630		77282.
2012	3890689.	1993	707229.	1974	20419		75676.
2011	3823215.	1992	684111.	1973	18259	0. 1954	70998.
2010	3031599.	1.991	660547	1972	16076	7. 1953	67296.
2009	1185301.	1990	605129.		13931		63418.
2008	1181510.	1989	579641.		13182		61522.
2007	1172142.	1988	559539.	1969	12745	7. 1950	58285.
2006	1135801.	1,987	542807		12378		55291.
2005	1109151.	1986	512841.	1967	11685	4. 1948	49533.
2004	1084232.	1985-	494181.		11018	4. 1947	40241.
2003	1033005.	1984	466912.		10867		28725.
2002	1014435.	1983	438428		10406		22479.
2001	973257.	1982	410536	1963	9882		20909.
2000	953370.	1981	392318	1962	9552	0. 1943	19927.
1999	905991.	1980	348455	1961	9316	0. 1942	19180.
1998	880379.	1979	308795	1960	8801	5. 1941	18660.
1997	850019.	1978	278651	1959	8468	5: 0	0.
1996	799409.	1977	260655.	1958	8012	2. 0	0.
1995	757421.	1976	227692	1957	7814	2. 0	0.,
DISF	MEA	N	SSD		IV	REI	
DISP O1		N .8 YRS.	SSD 0.8219E	E+12	IV 185	REI 100.	00
01		.8 YRS.		E+12			00
01	32	.8 YRS.		YEAR	185 BALANCES	100.0 YEAR	BALANCES
O1 SIMUL YEAR 2013	32 ATED BALANC	.8 YRS. ES YEAR 1994	0.8219E BALANCES 664218.	YEAR 1975	185	100.0 YEAR	BALANCES 66399.
01 SIMUL YEAR 2013 2012	32 ATED BALANC BALANCES 4094693. 3832111.	.8 YRS. ES YEAR 1994 1993	0.8219E	YEAR 1975	185 BALANCES	100.0 YEAR 1 3. 1956	BALANCES
O1 SIMUL YEAR 2013	32 ATED BALANCES BALANCES 4094693. 3832111. 3800774.	.8 YRS. ES YEAR 1994 1993 1992	0.8219E BALANCES 664218. 648858. 628859.	YEAR 1975 1974	185 BALANCES 21650 20321 18012	100.0 YEAR 1 3. 1956 6. 1955 8. 1954	BALANCES 66399. 65866. 62254.
01 SIMUL YEAR 2013 2012	32 ATED BALANC BALANCES 4094693. 3832111.	.8 YRS. ES YEAR 1994 1993 1992 1991	0.8219E BALANCES 664218. 648858.	YEAR 1975 1974	185 BALANCES 21650 20321 18012 15663	YEAR 1 3. 1956 6. 1955 8. 1954 7. 1953	BALANCES 66399. 65866. 62254. 59579.
O1 SIMUL YEAR 2013 2012 2011 2010 2009	32 ATED BALANCE BALANCES 4094693. 3832111. 3800774. 3038249. 1200042.	.8 YRS. ES YEAR 1994 1993 1992 1991 1990	0.82198 BALANCES 664218. 648858. 628859. 609037. 557583.	YEAR 1975 1974 1973 1972	185 BALANCES 21650 20321 18012 15663 13343	YEAR 1 3. 1956 6. 1955 8. 1954 7. 1953 3. 1952	BALANCES 66399. 65866. 62254. 59579. 56686.
01 SIMUI YEAR 2013 2012 2011 2010 2009 2008	32 ATED BALANCE BALANCES 4094693. 3832111. 3800774. 3038249.	.8 YRS. ES YEAR 1994 1993 1992 1991 1990	0.82198 BALANCES 664218. 648858. 628859. 609037.	YEAR 1975 1974 1973 1972	185 BALANCES 21650 20321 18012 15663 13343 12420	YEAR 1 3. 1956 6. 1955 8. 1954 7. 1953 3. 1952 2. 1951	66399. 65866. 62254. 59579. 56686. 55736.
O1 SIMUL YEAR 2013 2012 2011 2010 2009	32 ATED BALANCE BALANCES 4094693. 3832111. 3800774. 3038249. 1200042.	.8 YRS. ES YEAR 1994 1993 1992 1991 1990	0.82198 BALANCES 664218. 648858. 628859. 609037. 557583. 536145. 520352.	YEAR 1975 1974 1973 1972 1971 1970	185 BALANCES 21650 20321 18012 15663 13343 12420 11818	YEAR 13. 1956 6. 1955 8. 1954 7. 1953 3. 1952 2. 1951 5. 1950	BALANCES 66399. 65866. 62254. 59579. 56686. 55736. 53412.
01 SIMUI YEAR 2013 2012 2011 2010 2009 2008	32 ATED BALANCE BALANCES 4094693. 3832111. 3800774. 3038249. 1200042. 1189355.	.8 YRS. ES YEAR 1994 1993 1992 1991 1990 1989 1988 1987	0.82198 BALANCES 664218. 648858. 628859. 609037. 557583. 536145. 520352. 508189.	YEAR 1975 1974 1973 1972 1971 1970 1969	185 BALANCES 21650 20321 18012 15663 13343 12420 11818	YEAR 1 3. 1956 6. 1955 8. 1954 7. 1953 3. 1952 2. 1951 5. 1950 4. 1949	66399. 65866. 62254. 59579. 56686. 55736. 53412. 51283.
01 SIMUI YEAR 2013 2012 2011 2010 2009 2008 2007 2006 2005	32 ATED BALANCES 4094693. 3832111. 3800774. 3038249. 1200042. 1189355. 1172356. 1127800. 1092825.	.8 YRS. ES YEAR 1994 1993 1992 1991 1990 1989 1988 1987 1986	0.82198 BALANCES 664218. 648858. 628859. 609037. 557583. 536145. 520352. 508189. 482924.	YEAR 1975 1974 1973 1972 1971 1970 1969 1968 1967	185 BALANCES 21650 20321 18012 15663 13343 12420 11818 11294 10454	YEAR 13. 1956 6. 1955 8. 1954 7. 1953 3. 1952 2. 1951 5. 1950 4. 1949 2. 1948	66399. 65866. 62254. 59579. 56686. 55736. 53412. 51283. 46325.
01 SIMUI YEAR 2013 2012 2011 2010 2009 2008 2007 2006	32 ATED BALANCES 4094693. 3832111. 3800774. 3038249. 1200042. 1189355. 1172356. 1127800. 1092825. 1059891.	.8 YRS. ES YEAR 1994 1993 1992 1991 1990 1989 1988 1987	0.82198 BALANCES 664218. 648858. 628859. 609037. 557583. 536145. 520352. 508189.	YEAR 1975 1974 1973 1972 1971 1970 1969 1968 1967	185 BALANCES 21650 20321 18012 15663 13343 12420 11818	YEAR 13. 1956 6. 1955 8. 1954 7. 1953 3. 1952 2. 1951 5. 1950 4. 1949 2. 1948	66399. 65866. 62254. 59579. 56686. 55736. 53412. 51283. 46325. 37718.
01 SIMUI YEAR 2013 2012 2011 2010 2009 2008 2007 2006 2005	32 ATED BALANCES 4094693. 3832111. 3800774. 3038249. 1200042. 1189355. 1172356. 1127800. 1092825. 1059891. 1001064.	.8 YRS. ES YEAR 1994 1993 1992 1991 1990 1989 1988 1987 1986 1985 1984	0.82198 BALANCES 664218. 648858. 628859. 609037. 557583. 536145. 520352. 508189. 482924. 469013. 446468.	YEAR 1975 1974 1973 1972 1971 1970 1969 1968 1967 1966	185 BALANCES 21650 20321 18012 15663 13343 12420 11818 11294 10454	YEAR 13. 1956 6. 1955 8. 1954 7. 1953 3. 1952 2. 1951 5. 1950 4. 1949 2. 1948 1. 1947	6399. 65866. 62254. 59579. 56686. 55736. 53412. 51283. 46325. 37718. 26727.
01 SIMUI YEAR 2013 2012 2011 2010 2009 2008 2007 2006 2005 2004 2003 2002	32 ATED BALANCES 4094693. 3832111. 3800774. 3038249. 1200042. 1189355. 1172356. 1127800. 1092825. 1059891. 1001064. 975377.	.8 YRS. ES YEAR 1994 1993 1992 1991 1990 1989 1988 1987 1986 1985 1984 1983	0.82198 BALANCES 664218. 648858. 628859. 609037. 557583. 536145. 520352. 508189. 482924. 469013.	YEAR 1975 1974 1973 1972 1971 1970 1969 1968 1967 1966 1965	185 BALANCES 21650 20321 18012 15663 13343 12420 11818 11294 10454 9654 9398 8869	YEAR 13. 1956 6. 1955 8. 1954 7. 1953 3. 1952 2. 1951 5. 1950 4. 1949 2. 1948 1. 1947 3. 1946 2. 1945	6399. 65866. 62254. 59579. 56686. 55736. 53412. 51283. 46325. 37718. 26727.
01 SIMUI YEAR 2013 2012 2011 2010 2009 2008 2007 2006 2005 2004 2003 2002 2001	32 ATED BALANCES 4094693. 3832111. 3800774. 3038249. 1200042. 1189355. 1172356. 1127800. 1092825. 1059891. 1001064. 975377. 927730.	.8 YRS. ES YEAR 1994 1993 1992 1991 1990 1989 1988 1987 1986 1985 1984 1983 1982	0.82198 64818.64858.628859.609037.557583.536145.520352.508189.482924.469013.446468.422506.398830.	YEAR 1974 1973 1972 1971 1970 1969 1968 1967 1966 1965 1964	185 BALANCES 21650 20321 18012 15663 13343 12420 11818 11294 10454 9654 9398 8869 8315	YEAR 13. 1956 6. 1955 8. 1954 7. 1953 3. 1952 2. 1951 5. 1950 4. 1949 2. 1948 1. 1947 3. 1946 2. 1945 0. 1944	6399. 65866. 62254. 59579. 56686. 55736. 53412. 51283. 46325. 37718. 26727. 20872.
01 SIMUI YEAR 2013 2012 2011 2010 2009 2008 2007 2006 2005 2004 2003 2002 2001 2000	32 ATED BALANCES 4094693. 3832111. 3800774. 3038249. 1200042. 1189355. 1172356. 1127800. 1092825. 1059891. 1001064. 975377.	.8 YRS. ES YEAR 1994 1993 1992 1991 1990 1989 1988 1987 1986 1985 1984 1983 1982 1981	0.82198 64818.648858.628859.609037.557583.536145.520352.508189.482924.469013.446468.422506.398830.384516.	YEAR 1974 1974 1973 1972 1971 1970 1969 1968 1967 1966 1965 1964 1963	185 BALANCES 21650 20321 18012 15663 13343 12420 11818 11294 10454 9654 9398 8869 8315 7989	YEAR 13. 1956 6. 1955 8. 1954 7. 1953 3. 1952 2. 1951 5. 1950 4. 1949 2. 1948 1. 1947 3. 1946 2. 1945 0. 1943	6399. 65866. 62254. 59579. 56686. 55736. 53412. 51283. 46325. 37718. 26727. 20872. 19633. 18962.
01 SIMUI YEAR 2013 2012 2011 2010 2009 2008 2007 2006 2005 2004 2003 2002 2001 2000 1999	32 ATED BALANCES 4094693. 3832111. 3800774. 3038249. 1200042. 1189355. 1172356. 1127800. 1092825. 1059891. 1001064. 975377. 927730.	.8 YRS. ES YEAR 1994 1993 1992 1991 1990 1989 1988 1987 1986 1985 1984 1983 1982 1981	0.82198 64818.648858.628859.609037.557583.536145.520352.508189.482924.469013.446468.422506.398830.384516.344029.	YEAR 1975 1974 1973 1972 1971 1970 1969 1968 1967 1966 1965 1964 1963	185 BALANCES 21650 20321 18012 15663 13343 12420 11818 11294 10454 9654 9398 8869 8315 7989 7792	YEAR 13. 1956 6. 1955 8. 1954 7. 1953 3. 1952 2. 1951 5. 1950 4. 1949 2. 1948 1. 1947 3. 1946 2. 1945 0. 1943 9. 1942	6399. 65866. 62254. 59579. 56686. 55736. 53412. 51283. 46325. 37718. 26727. 20872. 19633. 18962. 18514.
01 SIMUL YEAR 2013 2012 2011 2010 2009 2008 2007 2006 2005 2004 2003 2002 2001 2000 1999 1998	32 ATED BALANC BALANCES 4094693. 3832111. 3800774. 3038249. 1200042. 1189355. 1172356. 1127800. 1092825. 1059891. 1001064. 975377. 927730. 902184.	.8 YRS. ES YEAR 1994 1993 1992 1991 1990 1989 1988 1987 1986 1985 1984 1983 1982 1981 1980	0.82198 64818.648858.628859.609037.557583.536145.520352.508189.482924.469013.446468.422506.398830.384516.	YEAR 1974 1974 1973 1972 1971 1970 1969 1968 1967 1966 1965 1964 1963 1962 1961	185 BALANCES 21650 20321 18012 15663 13343 12420 11818 11294 10454 9654 9398 8869 8315 7989 7792 7341	YEAR 13. 1956 6. 1955 8. 1954 7. 1953 3. 1952 2. 1951 5. 1950 4. 1949 2. 1948 1. 1947 3. 1946 2. 1945 0. 1944 9. 1943 9. 1942	6399. 65866. 62254. 59579. 56686. 55736. 53412. 51283. 46325. 37718. 26727. 20872. 19633. 18962. 18514.
01 SIMUL YEAR 2013 2012 2011 2010 2009 2008 2007 2006 2005 2004 2003 2002 2001 2000 1999 1998 1997	32 ATED BALANC BALANCES 4094693. 3832111. 3800774. 3038249. 1200042. 1189355. 1172356. 1127800. 1092825. 1059891. 1001064. 975377. 927730. 902184. 850152.	.8 YRS. ES YEAR 1994 1993 1992 1991 1990 1989 1988 1987 1986 1985 1984 1983 1982 1981 1980 1979	0.82198 BALANCES 664218 648859 628859 609037 557583 536145 520352 508189 482924 469013 446468 422506 398830 384516 344029 306942 278546	YEAR 1975 1974 1973 1972 1971 1970 1969 1968 1967 1966 1965 1964 1963 1962 1961	185 BALANCES 21650 20321 18012 15663 13343 12420 11818 11294 10454 9654 9398 8869 8315 7989 7792 7341 7088	YEAR 13. 1956 6. 1955 8. 1954 7. 1953 3. 1952 2. 1951 5. 1950 4. 1949 2. 1948 1. 1947 3. 1946 2. 1945 0. 1944 9. 1943 9. 1942 9. 1941 8. 0	6399. 65866. 62254. 59579. 56686. 55736. 53412. 51283. 46325. 37718. 26727. 20872. 19633. 18962. 18514. 18282.
01 SIMUL YEAR 2013 2012 2011 2010 2009 2008 2007 2006 2005 2004 2003 2002 2001 2000 1999 1998 1997 1996	32 ATED BALANCES 4094693. 3832111. 3800774. 3038249. 1200042. 1189355. 1172356. 1127800. 1092825. 1059891. 1001064. 975377. 927730. 902184. 850152. 821070. 788665. 737247.	.8 YRS. YEAR 1994 1993 1992 1991 1990 1989 1988 1987 1986 1985 1984 1983 1982 1981 1980 1979 1978 1977	0.82198 BALANCES 664218 648858 628859 609037 557583 536145 520352 508189 482924 469013 446468 422506 398830 384516 344029 306942 278546 261505	YEAR 1975 1974 1973 1972 1971 1970 1969 1968 1967 1966 1965 1964 1963 1962 1961 1960 1959	185 BALANCES 21650 20321 18012 15663 13343 12420 11818 11294 10454 9654 9398 8869 8315 7989 7792 7341 7088 6723	YEAR 13. 1956 6. 1955 8. 1954 7. 1953 3. 1952 2. 1951 5. 1950 4. 1949 2. 1948 1. 1947 3. 1946 2. 1945 0. 1944 9. 1943 9. 1942 9. 1941 8. 0 1. 0	6399. 65866. 62254. 59579. 56686. 55736. 53412. 51283. 46325. 37718. 26727. 20872. 19633. 18962. 18514. 18282. 0.
01 SIMUL YEAR 2013 2012 2011 2010 2009 2008 2007 2006 2005 2004 2003 2002 2001 2000 1999 1998 1997	32 ATED BALANCES 4094693. 3832111. 3800774. 3038249. 1200042. 1189355. 1172356. 1127800. 1092825. 1059891. 1001064. 975377. 927730. 902184. 850152. 821070. 788665.	.8 YRS. YEAR 1994 1993 1992 1991 1990 1989 1988 1987 1986 1985 1984 1983 1982 1981 1980 1979 1978	0.82198 BALANCES 664218 648859 628859 609037 557583 536145 520352 508189 482924 469013 446468 422506 398830 384516 344029 306942 278546	YEAR 1975 1974 1973 1972 1971 1970 1969 1968 1967 1966 1965 1964 1963 1962 1961 1960 1959	185 BALANCES 21650 20321 18012 15663 13343 12420 11818 11294 10454 9654 9398 8869 8315 7989 7792 7341 7088	YEAR 13. 1956 6. 1955 8. 1954 7. 1953 3. 1952 2. 1951 5. 1950 4. 1949 2. 1948 1. 1947 3. 1946 2. 1945 0. 1944 9. 1943 9. 1942 9. 1941 8. 0 1. 0	6399. 65866. 62254. 59579. 56686. 55736. 53412. 51283. 46325. 37718. 26727. 20872. 19633. 18962. 18514. 18282.

DISP	MEA	N	SSD		IV	REI	
02	36	.2 YRS.	0.8236E	+12	185	90.	90
SIMUL	ATED BALANC	ES					
YEAR	BALANCES	YEAR	BALANCES	ÝEAR	BALANCES		BALANCES
2013	4093830.	1994	662293.		21564		
2012	3831845.	1993	646901.	1974	20242	2. 1955	65696.
,2011	3800948.	1992	626891.	1973	17939	2. 1954	62103.
2010	3038717.	1991	607077.	1972	15595	3. 1953	59447.
2009	1200515.	1990	555644.	1971	13279	5. 1952	56570.
2008	1189653.	1989	534237.	1,970	12360	6. 1951	55638.
2007	1172521.	1988	518490.	1969	11762	9. 1950	53329.
2006	1127859.	1987	506386.	1968	11242	7. 1949	51215.
2005	1092678.	1986	481189.	1967	10406	1. 1948	46271.
2004	1059525.	1985	467355.	1966	9609	3. 1947	37675.
2003	1000423.	1984	444894.	1965	9356	8. 1946	26694.
2002	974490.	1983	421017.	1964	8830	7. 1945	20845.
2001	926625.	1982	397430.	1963	8279	3. 1944	19612.
2000	900892.	1981	383205.	1962	7956		18946.
1999	848697.	1980	342805.	1961	7762	5. 1942	18503.
1998	819477.	1979	305800.	1960	7314	0. 1941	18276.
1997	786959.	1978	277482.	1959	7063		0.
1996	735449.	1977	260514.	1958	6699	7. 0	0.
1995	693640.	1976	227686.	1957	6601		
DISP	MEA	N	SSD		IV	REI	
DISP O3	-	N .O YRS.	SSD 0.8188E	G+12	IV 184	REI 78.	83
03	-	.0 YRS.		+12	_		83
03	48	.0 YRS.		:+12 YEAR	_	78. YEAR	BALANCES
O3 SIMUL	48 ATED BALANC	.0 YRS. ES	0.8188E	YEAR	184	78. YEAR	BALANCES
O3 SIMUL YEAR	48 ATED BALANCES BALANCES	.0 YRS. ES YEAR	0.8188E	YEAR 1975	184 BALANCES	78. YEAR 9. 1956	BALANCES 65242.
O3 SIMUL YEAR 2013	48 ATED BALANC BALANCES 4087481.	.0 YRS. ES YEAR 1994	0.8188E BALANCES 659429.	YEAR 1975 1974	184 BALANCES 21406	78. YEAR 9. 1956 7. 1955	BALANCES 65242. 64807.
03 SIMUL YEAR 2013 2012	48 ATED BALANC BALANCES 4087481. 3828569.	.0 YRS. ES YEAR 1994 1993	0.8188E BALANCES 659429. 643979.	YEAR 1975 1974 1973	184 BALANCES 21406 20088	78. YEAR 9. 1956 7. 1955 4. 1954	BALANCES 65242. 64807. 61294.
03 SIMUL YEAR 2013 2012 2011	48 ATED BALANCES BALANCES 4087481. 3828569. 3800763.	.0 YRS. ES YEAR 1994 1993 1992	0.8188E BALANCES 659429. 643979. 623954.	YEAR 1975 1974 1973 1972	184 BALANCES 21406 20088 17789	78. YEAR 9. 1956 7. 1955 4. 1954 5. 1953	BALANCES 65242. 64807. 61294. 58718.
03 SIMUL YEAR 2013 2012 2011 2010	48 ATED BALANCES	.0 YRS. ES YEAR 1994 1993 1992 1991	0.8188E BALANCES 659429. 643979. 623954. 604160.	YEAR 1975 1974 1973 1972 1971	184 BALANCES 21406 20088 17789 15447	78. YEAR 9. 1956 7. 1954 4. 1954 5. 1953 8. 1952	BALANCES 65242. 64807. 61294. 58718. 55921.
O3 SIMUL YEAR 2013 2012 2011 2010 2009	48 ATED BALANCES BALANCES 4087481. 3828569. 3800763. 3041179. 1203520.	.0 YRS. ES YEAR 1994 1993 1992 1991	0.8188E BALANCES 659429. 643979. 623954. 604160. 552749.	YEAR 1975 1974 1973 1972 1971 1970	184 BALANCES 21406 20088 17789 15447 13131	78. YEAR 9. 1956 7. 1954 4. 1954 5. 1953 8. 1952 2. 1951	BALANCES 65242. 64807. 61294. 58718. 55921. 55069.
O3 SIMUL YEAR 2013 2012 2011 2010 2009 2008	48 ATED BALANCES	.0 YRS. ES YEAR 1994 1993 1992 1991 1990	0.8188E BALANCES 659429. 643979. 623954. 604160. 552749. 531362.	YEAR 1975 1974 1973 1972 1971 1970 1969	184 BALANCES 21406 20088 17789 15447 13131 12212	78. YEAR 9. 1956 7. 1954 5. 1953 8. 1952 2. 1951 5. 1950	BALANCES 65242. 64807. 61294. 58718. 55921. 55069. 52842.
O3 SIMUL YEAR 2013 2012 2011 2010 2009 2008 2007	48 ATED BALANCES 4087481. 3828569. 3800763. 3041179. 1203520. 1191715. 1173785.	.0 YRS. ES YEAR 1994 1993 1992 1991 1990 1989 1988	0.8188E BALANCES 659429. 643979. 623954. 604160. 552749. 531362. 515659.	YEAR 1975 1974 1973 1972 1971 1970 1969 1968	184 BALANCES 21406 20088 17789 15447 13131 12212 11614	78. YEAR 9. 1956 7. 1954 5. 1953 8. 1952 2. 1951 5. 1950 1. 1949	BALANCES 65242. 64807. 61294. 58718. 55921. 55069. 52842. 50808.
O3 SIMUL YEAR 2013 2012 2011 2010 2009 2008 2007 2006	48 ATED BALANCES 4087481. 3828569. 3800763. 3041179. 1203520. 1191715. 1173785. 1128434.	.0 YRS. ES YEAR 1994 1993 1992 1991 1990 1989 1988 1987	0.8188E BALANCES 659429. 643979. 623954. 604160. 552749. 531362. 515659. 503631.	YEAR 1975 1974 1973 1972 1971 1970 1969 1968 1967	184 BALANCES 21406 20088 17789 15447 13131 12212 11614 11095	78. YEAR 9. 1956 7. 1954 5. 1953 8. 1952 2. 1951 5. 1950 1. 1949 9. 1948	BALANCES 65242. 64807. 61294. 58718. 55921. 55069. 52842. 50808. 45941.
O3 SIMUL YEAR 2013 2012 2011 2010 2009 2008 2007 2006 2005	48 ATED BALANCES 4087481. 3828569. 3800763. 3041179. 1203520. 1191715. 1173785. 1128434. 1092651. 1058986.	.0 YRS. ES YEAR 1994 1993 1992 1991 1990 1989 1988 1987 1986	0.8188E BALANCES 659429. 643979. 623954. 604160. 552749. 531362. 515659. 503631. 478530.	YEAR 1975 1974 1973 1972 1971 1970 1969 1968 1967	184 BALANCES 21406 20088 17789 15447 13131 12212 11614 11095	78. YEAR 9. 1954 7. 1954 5. 1953 8. 1952 2. 1951 5. 1950 1. 1948 9. 1947	BALANCES 65242. 64807. 61294. 58718. 55921. 55069. 52842. 50808. 45941. 37413.
O3 SIMUL YEAR 2013 2012 2011 2010 2009 2008 2007 2006 2005 2004	48 ATED BALANCES 4087481. 3828569. 3800763. 3041179. 1203520. 1191715. 1173785. 1128434. 1092651.	.0 YRS. ES YEAR 1994 1993 1992 1991 1990 1989 1988 1987 1986 1985	0.8188E BALANCES 659429. 643979. 623954. 604160. 552749. 531362. 515659. 503631. 478530. 464807.	YEAR 1975 1974 1973 1972 1971 1970 1969 1968 1967 1966 1965	184 BALANCES 21406 20088 17789 15447 13131 12212 11614 11095 10259 9464	78. YEAR 9. 1956 7. 1954 5. 1953 8. 1952 2. 1951 5. 1950 1. 1949 9. 1948 9. 1947 7. 1946	65242. 64807. 61294. 58718. 55921. 55069. 52842. 50808. 45941. 37413. 26483.
O3 SIMUL YEAR 2013 2012 2011 2010 2009 2008 2007 2006 2005 2004 2003	48 ATED BALANCES 4087481. 3828569. 3800763. 3041179. 1203520. 1191715. 1173785. 1128434. 1092651. 1058986. 999433.	.0 YRS. ES YEAR 1994 1993 1992 1991 1990 1989 1988 1987 1986 1985 1984	0.8188E BALANCES 659429. 643979. 623954. 604160. 552749. 531362. 515659. 503631. 478530. 464807. 442472.	YEAR 1975 1974 1973 1972 1971 1970 1969 1968 1967 1966 1965 1964	184 BALANCES 21406 20088 17789 15447 13131 12212 11614 11095 10259 9464 9214	78. YEAR 9. 1954 7. 1954 5. 1953 8. 1952 2. 1951 5. 1950 1. 1948 9. 1947 7. 1946 7. 1945	65242. 64807. 61294. 58718. 55921. 55069. 52842. 50808. 45941. 37413. 26483.
O3 SIMUL YEAR 2013 2012 2011 2010 2009 2008 2007 2006 2005 2004 2003 2002	48 ATED BALANCES 4087481. 3828569. 3800763. 3041179. 1203520. 1191715. 1173785. 1128434. 1092651. 1058986. 999433. 973109.	.0 YRS. ES YEAR 1994 1993 1992 1991 1990 1989 1988 1987 1986 1985 1984 1983	0.8188E BALANCES 659429. 643979. 623954. 604160. 552749. 531362. 515659. 503631. 478530. 464807. 442472. 418725.	YEAR 1975 1974 1973 1972 1971 1970 1969 1968 1967 1966 1965 1964 1963	184 BALANCES 21406 20088 17789 15447 13131 12212 11614 11095 10259 9464 9214 8691	78. YEAR 9. 1956 7. 1954 5. 1953 8. 1952 2. 1951 5. 1950 1. 1948 9. 1947 7. 1946 7. 1945 8. 1944	65242. 64807. 61294. 58718. 55921. 55069. 52842. 50808. 45941. 37413. 26483. 20673. 19472.
O3 SIMUL YEAR 2013 2012 2011 2010 2009 2008 2007 2006 2005 2004 2003 2002 2001	48 ATED BALANCES 4087481. 3828569. 3800763. 3041179. 1203520. 1191715. 1173785. 1128434. 1092651. 1058986. 999433. 973109. 924918.	.0 YRS. ES YEAR 1994 1993 1992 1991 1990 1989 1988 1987 1986 1985 1984 1983 1982	0.8188E BALANCES 659429. 643979. 623954. 604160. 552749. 531362. 515659. 503631. 478530. 464807. 442472. 418725. 395269.	YEAR 1975 1974 1973 1972 1971 1970 1969 1968 1967 1966 1965 1964 1963 1962	184 BALANCES 21406 20088 17789 15447 13131 12212 11614 11095 10259 9464 9214 8691 8143	78. YEAR 9. 1954 7. 1954 5. 1953 8. 1952 2. 1951 5. 1950 1. 1948 9. 1947 7. 1946 7. 1945 8. 1944 4. 1943	BALANCES 65242. 64807. 61294. 58718. 55921. 55069. 52842. 50808. 45941. 37413. 26483. 20673. 19472. 18839.
O3 SIMUL YEAR 2013 2012 2011 2010 2009 2008 2007 2006 2005 2004 2003 2002 2001 2000	48 ATED BALANCES 4087481. 3828569. 3800763. 3041179. 1203520. 1191715. 1173785. 1128434. 1092651. 1058986. 999433. 973109. 924918. 898914.	.0 YRS. ES YEAR 1994 1993 1992 1991 1990 1989 1988 1987 1986 1985 1984 1983 1982 1981	0.8188E BALANCES 659429. 643979. 623954. 604160. 552749. 531362. 515659. 503631. 478530. 464807. 442472. 418725. 395269. 381182.	YEAR 1975 1974 1973 1972 1971 1970 1969 1968 1967 1966 1965 1964 1963 1962 1961	184 BALANCES 21406 20088 17789 15447 13131 12212 11614 11095 10259 9464 9214 8691 8143 7825	78. YEAR 9. 1954 7. 1954 5. 1953 8. 1952 2. 1951 5. 1950 1. 1948 9. 1947 7. 1946 7. 1945 8. 1944 4. 1943 7. 1942	BALANCES 65242. 64807. 61294. 58718. 55921. 55069. 52842. 50808. 45941. 37413. 26483. 20673. 19472. 18839. 18428.
O3 SIMUL YEAR 2013 2012 2011 2010 2009 2008 2007 2006 2005 2004 2003 2002 2001 2000 1999	48 ATED BALANCES 4087481. 3828569. 3800763. 3041179. 1203520. 1191715. 1173785. 1128434. 1092651. 1058986. 999433. 973109. 924918. 898914. 846495.	.0 YRS. ES YEAR 1994 1993 1992 1991 1990 1989 1988 1987 1986 1985 1984 1983 1982 1981	0.8188E BALANCES 659429. 643979. 623954. 604160. 552749. 531362. 515659. 503631. 478530. 464807. 442472. 418725. 395269. 381182. 340911.	YEAR 1975 1974 1973 1972 1971 1970 1969 1968 1967 1966 1965 1964 1963 1962 1961	184 BALANCES 21406 20088 17789 15447 13131 12212 11614 11095 10259 9464 9214 8691 8143 7825 7635	78. YEAR 9. 1954 7. 1954 5. 1953 8. 1952 2. 1951 5. 1950 1. 1948 9. 1947 7. 1946 7. 1945 8. 1944 4. 1943 7. 1942 5. 1941	BALANCES 65242. 64807. 61294. 58718. 55921. 55069. 52842. 50808. 45941. 37413. 26483. 20673. 19472. 18839. 18428. 18233.
O3 SIMUL YEAR 2013 2012 2011 2010 2009 2008 2007 2006 2005 2004 2003 2002 2001 2000 1999 1998	48 ATED BALANCES 4087481. 3828569. 3800763. 3041179. 1203520. 1191715. 1173785. 1128434. 1092651. 1058986. 999433. 973109. 924918. 898914. 846495. 817086.	.0 YRS. ES YEAR 1994 1993 1992 1991 1990 1989 1988 1987 1986 1985 1984 1983 1982 1981 1980 1979	0.8188E BALANCES 659429. 643979. 623954. 604160. 552749. 531362. 515659. 503631. 478530. 464807. 442472. 418725. 395269. 381182. 340911. 304001.	YEAR 1975 1974 1973 1972 1971 1970 1969 1968 1967 1966 1965 1964 1963 1962 1961 1960 1959	184 BALANCES 21406 20088 17789 15447 13131 12212 11614 11095 10259 9464 9214 8691 8143 7825 7635 7192	78. YEAR 9. 1954 7. 1954 5. 1953 8. 1952 2. 1951 5. 1950 1. 1948 9. 1947 7. 1946 7. 1945 8. 1944 4. 1943 7. 1942 5. 1941 3.	65242. 64807. 61294. 58718. 55921. 55069. 52842. 50808. 45941. 37413. 26483. 20673. 19472. 18839. 18428. 18233.
O3 SIMUL YEAR 2013 2012 2011 2010 2009 2008 2007 2006 2005 2004 2003 2002 2001 2000 1999 1998 1997	48 ATED BALANCES 4087481. 3828569. 3800763. 3041179. 1203520. 1191715. 1173785. 1128434. 1092651. 1058986. 999433. 973109. 924918. 898914. 846495. 817086. 784426.	.0 YRS. ES YEAR 1994 1993 1992 1991 1990 1989 1988 1987 1986 1985 1984 1983 1982 1981 1980 1979	0.8188E BALANCES 659429. 643979. 623954. 604160. 552749. 531362. 515659. 503631. 478530. 464807. 442472. 418725. 395269. 381182. 340911. 304001. 275754.	YEAR 1975 1974 1973 1972 1971 1970 1969 1968 1967 1966 1965 1964 1963 1962 1961 1960 1959 1958	184 BALANCES 21406 20088 17789 15447 13131 12212 11614 11095 10259 9464 9214 8691 8143 7825 7635 7192 6947	78. YEAR 9. 1954 7. 1954 5. 1953 8. 1952 2. 1951 5. 1950 1. 1948 9. 1947 7. 1946 7. 1945 8. 1944 4. 1943 7. 1942 5. 1941 3. 7.	BALANCES 65242. 64807. 61294. 58718. 55921. 55069. 52842. 50808. 45941. 37413. 26483. 20673. 19472. 18839. 18428. 18233. 0. 0.

DISP	MEA	N	SSD		IV	REI.	
04	62	.3 YRS.	0.8155	E+12	184	72.	35
SIMUL	ATED BALANC	ES					
YEAR	BALANCES	YEAR	BALANCES	YEAR	BALANCES	YEAR	BALANCES
2013	4087183.	1994	658868	. 1975	21367		
2012	3829621.	1993	643323		20050	5. 1955	64427.
2011	3803204.	1992	623231	. 1973	17751	6. 1954	60943.
2010	3044792.	1991	603394	. 1972	15409	1. 1953	58397.
2009	1207296.	1990	551949	. 1971	· 13091	8. 1952	55632.
2008	1194942.	1989	530532	. 1970	12170	2. 1951	54814.
2007	1176526.	1988	514820	. 1969	11570	6. 1950	52621.
2006	1130738.	1987	502801	. 1968	11049	7. 1949	50623.
2005	1094556.	1986	477725	. 1967	10213	3. 1948	45790.
2004	1060533.	1985	464038	. 1966	9417	1. 1947	37292.
2003	1000650.	1984	441750	. 1965	9166	1. 1946	26386.
2002	974026.	1983	418056	. 1964	8642	7. 1945	20593.
2001	925567.	1982	394654	. 1963	8094	7. 1944	19407.
2000	899324.	1981	380626	. 1962	7776	4. 1943	18789.
1999	846692.	1980	340409	. 1961	7587	2. 1942	18392.
1998	817092.	1979	303538	. 1960	7144	9. 1941	18212.
1997	784269.	1978	275318	. 1959	6900	9. 0	0.
1996	732492.	1977	258436.	. 1958	6544	9. 0	0.
1995	690432.	1976	225672	. 1957	6454	4. 0	0.
DISP	MEA1	.V	SSD		IV	REI	
DISE SO.		N .7 YRS.	SSD 0.9440H	E+12	IV 198	REI 100.	00
so.		.7 YRS.		E+12			00
so.	5 27 ATED BALANCI BALANCES	.7 YRS.	0.9440E	YEAR	198 BALANCES	100. YEAR	BALANCES
SO. SIMUL	5 27 ATED BALANC	.7 YRS. ES	0.9440	YEAR	198 BALANCES 21872	100. YEAR 2. 1956	BALANCES 71029.
S0. SIMUL YEAR 2013 2012	5 27 LATED BALANCE BALANCES 4167817. 3879594.	.7 YRS. ES YEAR 1994 1993	0.9440E	YEAR 1975	198 BALANCES	100. YEAR 2. 1956	BALANCES 71029.
SO. SIMUL YEAR 2013	5 27 ATED BALANCES BALANCES 4167817.	.7 YRS. ES YEAR 1994	0.9440E BALANCES 674374.	YEAR . 1975 . 1974 . 1973	198 BALANCES 21872	100. YEAR 2. 1956 9. 1955	BALANCES 71029. 70325.
S0. SIMUL YEAR 2013 2012	5 27 LATED BALANCE BALANCES 4167817. 3879594.	.7 YRS. ES YEAR 1994 1993	0.9440F BALANCES 674374. 659658.	YEAR . 1975 . 1974 . 1973	198 BALANCES 21872 20514	100. YEAR 2. 1956 9. 1955 0. 1954	BALANCES 71029. 70325. 66487.
S0. SIMUL YEAR 2013 2012 2011	5 27 ATED BALANCES BALANCES 4167817. 3879594. 3820702.	.7 YRS. ES YEAR 1994 1993 1992 1991	0.9440F BALANCES 674374 659658 640015 620295 568933	YEAR . 1975 . 1974 . 1973 . 1972 . 1971	198 BALANCES 21872 20514 18186 15834 13533	100. YEAR 2. 1956 9. 1955 0. 1954 9. 1953 2. 1952	BALANCES 71029. 70325. 66487. 63552. 60361.
S0. SIMUL YEAR 2013 2012 2011 2010 2009 2008	5 27 ATED BALANCE BALANCES 4167817. 3879594. 3820702. 3032577. 1185139. 1178073.	.7 YRS. ES YEAR 1994 1993 1992 1991 1990	0.9440F BALANCES 674374 659658 640015 620295 568933 547630	YEAR . 1975 . 1974 . 1973 . 1972 . 1971	198 BALANCES 21872 20514 18186 15834	100. YEAR 2. 1956 9. 1955 0. 1954 9. 1953 2. 1952	BALANCES 71029. 70325. 66487. 63552. 60361. 59070.
\$0. SIMUL YEAR 2013 2012 2011 2010 2009	5 27 ATED BALANCE BALANCES 4167817. 3879594. 3820702. 3032577. 1185139.	.7 YRS. ES YEAR 1994 1993 1992 1991	0.9440F BALANCES 674374 659658 640015 620295 568933	YEAR . 1975 . 1974 . 1973 . 1972 . 1971	198 BALANCES 21872 20514 18186 15834 13533	100. YEAR 2. 1956 9. 1954 9. 1953 2. 1952 0. 1951 4. 1950	BALANCES 71029. 70325. 66487. 63552. 60361. 59070. 56355.
S0. SIMUL YEAR 2013 2012 2011 2010 2009 2008	5 27 ATED BALANCE BALANCES 4167817. 3879594. 3820702. 3032577. 1185139. 1178073.	.7 YRS. ES YEAR 1994 1993 1992 1991 1990 1989 1988 1987	0.9440F BALANCES 674374 659658 640015 620295 568933 547630 531766 519262	YEAR . 1975 . 1974 . 1973 . 1972 . 1971 . 1970 . 1969 . 1968	198 BALANCES 21872 20514 18186 15834 13533 12641 12070 11574	100. YEAR 2. 1956 9. 1954 9. 1953 2. 1952 0. 1951 4. 1950 9. 1949	BALANCES 71029. 70325. 66487. 63552. 60361. 59070. 56355. 53800.
\$0. SIMUL YEAR 2013 2012 2011 2010 2009 2008 2007	5 27 ATED BALANCE BALANCES 4167817. 3879594. 3820702. 3032577. 1185139. 1178073. 1164096.	.7 YRS. ES YEAR 1994 1993 1992 1991 1990 1989 1988	0.9440F BALANCES 674374 659658 640015 620295 568933 547630 531766	YEAR . 1975 . 1974 . 1973 . 1972 . 1971 . 1970 . 1969 . 1968	198 BALANCES 21872 20514 18186 15834 13533 12641 12070	100. YEAR 2. 1956 9. 1954 9. 1953 2. 1952 0. 1951 4. 1950 9. 1949	BALANCES 71029. 70325. 66487. 63552. 60361. 59070. 56355. 53800.
\$0. SIMUL YEAR 2013 2012 2011 2010 2009 2008 2007 2006	5 27 ATED BALANCE BALANCES 4167817. 3879594. 3820702. 3032577. 1185139. 1178073. 1164096. 1122183.	.7 YRS. ES YEAR 1994 1993 1992 1991 1990 1989 1988 1987 1986 1985	0.9440F BALANCES 674374 659658 640015 620295 568933 547630 531766 519262	YEAR . 1975 . 1974 . 1973 . 1972 . 1971 . 1970 . 1969 . 1968 . 1967	198 BALANCES 21872 20514 18186 15834 13533 12641 12070 11574	YEAR 2. 1956 9. 1954 9. 1953 2. 1952 0. 1951 4. 1950 9. 1948	BALANCES 71029. 70325. 66487. 63552. 60361. 59070. 56355. 53800. 48402.
\$0. SIMUL YEAR 2013 2012 2011 2010 2009 2008 2007 2006 2005	5 27 ATED BALANCE BALANCES 4167817. 3879594. 3820702. 3032577. 1185139. 1178073. 1164096. 1122183. 1089496.	.7 YRS. ES YEAR 1994 1993 1992 1991 1990 1989 1988 1987 1986 1985	0.9440F BALANCES 674374 659658 640015 620295 568933 547630 531766 519262 493461	YEAR . 1975 . 1974 . 1973 . 1972 . 1971 . 1970 . 1969 . 1968 . 1966	198 BALANCES 21872 20514 18186 15834 13533 12641 12070 11574 10762	YEAR 2. 1956 9. 1954 9. 1953 2. 1952 0. 1951 4. 1950 9. 1948 7. 1947	BALANCES 71029. 70325. 66487. 63552. 60361. 59070. 56355. 53800. 48402. 39396.
\$0. SIMUL YEAR 2013 2012 2011 2010 2009 2008 2007 2006 2005 2004	5 27 ATED BALANCE BALANCES 4167817. 3879594. 3820702. 3032577. 1185139. 1178073. 1164096. 1122183. 1089496. 1058503.	.7 YRS. ES YEAR 1994 1993 1992 1991 1990 1989 1988 1987 1986 1985	0.9440B BALANCES 674374 659658 640015 620295 568933 547630 531766 519262 493461 478852	YEAR . 1975 . 1974 . 1973 . 1972 . 1971 . 1970 . 1969 . 1968 . 1966 . 1965	198 BALANCES 21872 20514 18186 15834 13533 12641 12070 11574 10762 9992	100. YEAR 2. 1956 9. 1954 9. 1953 2. 1952 0. 1951 4. 1950 9. 1948 7. 1947 3. 1946	BALANCES 71029. 70325. 66487. 63552. 60361. 59070. 56355. 53800. 48402. 39396. 28104.
\$0. SIMUL YEAR 2013 2012 2011 2010 2009 2008 2007 2006 2005 2004 2003 2002 2001	5 27 ATED BALANCE BALANCES 4167817. 3879594. 3820702. 3032577. 1185139. 1178073. 1164096. 1122183. 1089496. 1058503. 1001413. 977337. 931103.	7 YRS. ES YEAR 1994 1993 1992 1991 1990 1989 1988 1987 1986 1985 1984 1983	0.9440B BALANCES 674374 659658 640015 620295 568933 547630 531766 519262 493461 478852 455435	YEAR . 1974 . 1973 . 1972 . 1971 . 1970 . 1969 . 1968 . 1966 . 1966 . 1965	198 BALANCES 21872 20514 18186 15834 13533 12641 12070 11574 10762 9992 9765	YEAR 2. 1956 9. 1954 9. 1953 2. 1952 0. 1951 4. 1950 9. 1948 7. 1946 6. 1945	BALANCES 71029. 70325. 66487. 63552. 60361. 59070. 56355. 53800. 48402. 39396. 28104. 22036. 20610.
\$0. SIMUL YEAR 2013 2012 2011 2010 2009 2008 2007 2006 2005 2004 2003 2002 2001 2000	5 27 ATED BALANCES 4167817. 3879594. 3820702. 3032577. 1185139. 1178073. 1164096. 1122183. 1089496. 1058503. 1001413. 977337.	.7 YRS. ES YEAR 1994 1993 1992 1991 1990 1989 1988 1987 1986 1985 1984	0.9440B BALANCES 674374 659658 640015 620295 568933 547630 531766 519262 493461 478852 455435	YEAR 1975 1974 1973 1972 1971 1970 1969 1968 1967 1966 1965 1964	198 BALANCES 21872 20514 18186 15834 13533 12641 12070 11574 10762 9992 9765 9260 8729 8425	YEAR 2. 1956 9. 1954 9. 1953 2. 1952 0. 1951 4. 1950 9. 1948 7. 1946 6. 1945 5. 1944 0. 1943	BALANCES 71029. 70325. 66487. 63552. 60361. 59070. 56355. 53800. 48402. 39396. 28104. 22036. 20610. 19742.
\$0. SIMUL YEAR 2013 2012 2011 2010 2009 2008 2007 2006 2005 2004 2003 2002 2001 2000 1999	5 27 ATED BALANCE BALANCES 4167817. 3879594. 3820702. 3032577. 1185139. 1178073. 1164096. 1122183. 1089496. 1058503. 1001413. 977337. 931103.	7 YRS. ES YEAR 1994 1993 1992 1991 1990 1989 1988 1987 1986 1985 1984 1983 1982 1981	0.9440B BALANCES 674374 659658 640015 620295 568933 547630 531766 519262 493461 478852 455435 430520 405845	YEAR 1975 1974 1973 1972 1971 1970 1969 1968 1967 1966 1965 1964 1963 1962	198 BALANCES 21872 20514 18186 15834 13533 12641 12070 11574 10762 9992 9765 9260 8729 8425 8243	YEAR 2. 1956 9. 1954 9. 1953 2. 1952 0. 1951 4. 1950 9. 1948 7. 1948 7. 1946 6. 1945 5. 1944 0. 1943	BALANCES 71029. 70325. 66487. 63552. 60361. 59070. 56355. 53800. 48402. 39396. 28104. 22036. 20610. 19742. 19080.
\$0. SIMUL YEAR 2013 2012 2011 2010 2009 2008 2007 2006 2005 2004 2003 2002 2001 2000	5 27 ATED BALANCES 4167817. 3879594. 3820702. 3032577. 1185139. 1178073. 1164096. 1122183. 1089496. 1058503. 1001413. 977337. 931103. 906805.	.7 YRS. ES YEAR 1994 1993 1992 1991 1990 1989 1988 1987 1986 1985 1984 1983 1982 1981 1980 1979	0.9440B BALANCES 674374 659658 640015 620295 568933 547630 531766 519262 493461 478852 455435 430520 405845 390430 348882 310984	YEAR 1975 1974 1973 1972 1971 1970 1969 1968 1967 1966 1965 1964 1963 1962	198 BALANCES 21872 20514 18186 15834 13533 12641 12070 11574 10762 9992 9765 9260 8729 8425 8243 7803	YEAR 2. 1956 9. 1954 9. 1953 2. 1952 0. 1951 4. 1950 9. 1948 7. 1946 6. 1945 5. 1944 0. 1943 4. 1942 7. 1941	BALANCES 71029. 70325. 66487. 63552. 60361. 59070. 56355. 53800. 48402. 39396. 28104. 22036. 20610. 19742. 19080.
\$0. SIMUL YEAR 2013 2012 2011 2010 2009 2008 2007 2006 2005 2004 2003 2002 2001 2000 1999 1998 1997	5 27 ATED BALANCES 4167817. 3879594. 3820702. 3032577. 1185139. 1178073. 1164096. 1122183. 1089496. 1058503. 1001413. 977337. 931103. 906805. 855891. 827855. 796284.	.7 YRS. ES YEAR 1994 1993 1992 1991 1990 1989 1988 1987 1986 1985 1984 1983 1982 1981 1980 1979	0.9440B BALANCES 674374 659658 640015 620295 568933 547630 531766 519262 493461 478852 455435 430520 405845 390430 348882	YEAR 1975 1974 1972 1971 1970 1969 1968 1967 1966 1965 1964 1963 1962 1961	198 BALANCES 21872 20514 18186 15834 13533 12641 12070 11574 10762 9992 9765 9260 8729 8425 8243 7803 7558	YEAR 2. 1956 9. 1954 9. 1953 2. 1952 0. 1951 4. 1950 9. 1948 7. 1946 6. 1945 5. 1944 0. 1943 4. 1942 7. 1941	BALANCES 71029. 70325. 66487. 63552. 60361. 59070. 56355. 53800. 48402. 39396. 28104. 22036. 20610. 19742. 19080. 18617.
\$0. SIMUL YEAR 2013 2012 2011 2010 2009 2008 2007 2006 2005 2004 2003 2002 2001 2000 1999 1998 1997 1996	5 27 ATED BALANCES 4167817. 3879594. 3820702. 3032577. 1185139. 1178073. 1164096. 1122183. 1089496. 1058503. 1001413. 977337. 931103. 906805. 855891. 827855.	.7 YRS. ES YEAR 1994 1993 1992 1991 1990 1989 1988 1987 1986 1985 1984 1983 1982 1981 1980 1979 1978	0.9440B BALANCES 674374 659658 640015 620295 568933 547630 531766 519262 493461 478852 455435 430520 405845 390430 348882 310984 281976 264402	YEAR 1975 1974 1973 1972 1971 1970 1969 1968 1966 1965 1964 1963 1962 1961 1960 1959	198 BALANCES 21872 20514 18186 15834 13533 12641 12070 11574 10762 9992 9765 9260 8729 8425 8243 7803 7558 7196	100. YEAR 2. 1956 9. 1954 9. 1953 2. 1952 0. 1951 4. 1950 9. 1948 7. 1947 3. 1946 6. 1945 5. 1944 0. 1943 4. 1942 7. 1941 3. 0	BALANCES 71029. 70325. 66487. 63552. 60361. 59070. 56355. 53800. 48402. 39396. 28104. 22036. 20610. 19742. 19080. 18617. 0.
\$0. SIMUL YEAR 2013 2012 2011 2010 2009 2008 2007 2006 2005 2004 2003 2002 2001 2000 1999 1998 1997	5 27 ATED BALANCES 4167817. 3879594. 3820702. 3032577. 1185139. 1178073. 1164096. 1122183. 1089496. 1058503. 1001413. 977337. 931103. 906805. 855891. 827855. 796284.	.7 YRS. ES YEAR 1994 1993 1992 1991 1990 1989 1988 1987 1986 1985 1984 1983 1982 1981 1980 1979	0.94408 BALANCES 674374. 659658. 640015. 620295. 568933. 547630. 531766. 519262. 493461. 478852. 455435. 430520. 405845. 390430. 348882. 310984. 281976.	YEAR 1975 1974 1973 1972 1971 1970 1969 1968 1966 1965 1964 1963 1962 1961 1960 1959	198 BALANCES 21872 20514 18186 15834 13533 12641 12070 11574 10762 9992 9765 9260 8729 8425 8243 7803 7558	100. YEAR 2. 1956 9. 1954 9. 1953 2. 1952 0. 1951 4. 1950 9. 1948 7. 1947 3. 1946 6. 1945 5. 1944 0. 1943 4. 1942 7. 1941 3. 0	BALANCES 71029. 70325. 66487. 63552. 60361. 59070. 56355. 53800. 48402. 39396. 28104. 22036. 20610. 19742. 19080. 18617. 0.

DISP	MEA	N.	SSD		IV	REI	
S1.	5 26	.5 YRS.	0.9415	E+12	198	100.	00
SIMUL	ATED BALANCI	ES					
YEAR	BALANCES	YEAR	BALANCES	YEAR	BALANCES	YEAR	BALANCES
2013	4176965.	1994	685449	. 1975	218383	3. 1956	73402.
2012	3881323.	1993	670570	. 1974	204923	3. 1955	72502.
2011	3817544.	1992	650561	. 1973	18183	1. 1954	68451.
2010	3027543.	1991	630307	. 1972	15858	7. 1953	65292.
2009	1180973.	1990	578277	. 1971	13587	9. 1952	61873.
2008	1175304.	1989	556172	. 1970	127282	2. 1951	60355.
2007	1162718.	1988	539390	. 1969	12189	3. 1950	57424.
2006	1122214.	1,987	525892	. 1968	11725	5. 1949	54668.
2005	1090941.	1986	499067	. 1967	10942	9. 1948	49095.
2004	1061350.	1985	483434	. 1966	10199	9. 1947	39942.
2003	1005645.	1984	459032	. 1965	9995	9. 1946	28529.
2002	982883.	1983	433204	. 1964	9510	7. 1945	22358.
2001	937871.	1982	407709	. 1963	8994	6. 1944	20840.
2000	914667.	1981	391590	. 1962	8700	2. 1943	19892.
1999	864713.	1980	349481	. 1961	8523	3. 1942	19165.
1998	837477.	1979	311163	. 1960	8084	5. 1941	18655.
1997	806541.	1978	281861	. 1959	7834	6. 0	0.
1996	756399.	1977	264105	. 1958	7463	7. 0	
1995	715828.	1976 ′	230738	. 1957	7348	5. 0	0.
DISP	MEA	N	SSD		IV	REI	
DISP S2.		N .8 YRS.	SSD 0.9284	E+12	IV 196	REI 100.	00
S2.		.8 YRS.		E+12	-		00
S2.	5 25	.8 YRS. ES YEAR		YEAR	196 BALANCES	100. YEAR	BALANCES
S2. SIMUL	5 25 ATED BALANC	.8 YRS. ES	0.9284	YEAR . 1975	196	100. YEAR	BALANCES
S2. SIMUL YEAR 2013 2012	5 25 ATED BALANC BALANCES 4176051. 3878261.	.8 YRS. ES YEAR	0.9284	YEAR . 1975 . 1974	196 BALANCES 21728	100. YEAR 1. 1956 8. 1955	BALANCES 75217. 74087.
S2. SIMUL YEAR 2013 2012 2011	5 25 ATED BALANCE BALANCES 4176051. 3878261. 3813637.	.8 YRS. ES YEAR 1994 1993 1992	0.9284 BALANCES 697062	YEAR . 1975 . 1974 . 1973	196 BALANCES 21728 20404 18126	100. YEAR 1. 1956 8. 1955 3. 1954	BALANCES 75217. 74087. 69807.
S2. SIMUL YEAR 2013 2012	5 25 ATED BALANC BALANCES 4176051. 3878261.	.8 YRS. ES YEAR 1994 1993 1992 1991	0.9284 BALANCES 697062 681879 661337 640350	YEAR . 1975 . 1974 . 1973 . 1972	196 BALANCES 21728 20404 18126 15838	100. YEAR 1. 1956 8. 1955 3. 1954 4. 1953	BALANCES 75217. 74087. 69807. 66427.
S2. SIMUL YEAR 2013 2012 2011	5 25 ATED BALANCE BALANCES 4176051. 3878261. 3813637.	.8 YRS. ES YEAR 1994 1993 1992 1991 1990	0.9284 BALANCES 697062 681879 661337	YEAR . 1975 . 1974 . 1973 . 1972	196 BALANCES 21728 20404 18126	100. YEAR 1. 1956 8. 1955 3. 1954 4. 1953 6. 1952	BALANCES 75217. 74087. 69807. 66427. 62802.
S2. SIMUL YEAR 2013 2012 2011 2010	5 25 ATED BALANCE BALANCES 4176051. 3878261. 3813637. 3023700.	.8 YRS. ES YEAR 1994 1993 1992 1991 1990	0.9284 BALANCES 697062 681879 661337 640350 587421 564287	YEAR . 1975 . 1974 . 1973 . 1972 . 1971	196 BALANCES 21728 20404 18126 15838 13607 12789	100. YEAR 1. 1956 8. 1955 3. 1954 4. 1953 6. 1952 4. 1951	75217. 74087. 69807. 66427. 62802. 61098.
S2. SIMUL YEAR 2013 2012 2011 2010 2009	5 25 ATED BALANCE BALANCES 4176051. 3878261. 3813637. 3023700. 1177657.	.8 YRS. ES YEAR 1994 1993 1992 1991 1990	0.9284 BALANCES 697062 681879 661337 640350 587421 564287 546392	YEAR . 1975 . 1974 . 1973 . 1972 . 1971 . 1970 . 1969	196 BALANCES 21728 20404 18126 15838 13607 12789 12292	YEAR 1. 1956 8. 1955 3. 1954 4. 1953 6. 1952 4. 1951 2. 1950	75217. 74087. 69807. 66427. 62802. 61098. 58004.
S2. SIMUL YEAR 2013 2012 2011 2010 2009 2008 2007 2006	5 25 ATED BALANCE BALANCES 4176051. 3878261. 3813637. 3023700. 1177657. 1172736. 1161106. 1121748.	.8 YRS. ES YEAR 1994 1993 1992 1991 1990 1989 1988 1987	0.9284 BALANCES 697062 681879 661337 640350 587421 564287 546392 531740	YEAR . 1975 . 1974 . 1973 . 1972 . 1971 . 1970 . 1969 . 1968	196 BALANCES 21728 20404 18126 15838 13607 12789 12292 11867	YEAR 1. 1956 8. 1953 3. 1954 4. 1953 6. 1952 4. 1951 2. 1950 0. 1949	75217. 74087. 69807. 66427. 62802. 61098. 58004.
S2. SIMUL YEAR 2013 2012 2011 2010 2009 2008 2007 2006 2005	5 25 ATED BALANCE BALANCES 4176051. 3878261. 3813637. 3023700. 1177657. 1172736. 1161106. 1121748. 1091778.	.8 YRS. ES YEAR 1994 1993 1992 1991 1990 1989 1988 1987 1986	0.9284 BALANCES 697062 681879 661337 640350 587421 564287 546392 531740 503761	YEAR . 1975 . 1974 . 1973 . 1972 . 1971 . 1970 . 1969 . 1968 . 1967	196 BALANCES 21728 20404 18126 15838 13607 12789 12292 11867 11119	YEAR 1. 1956 8. 1953 3. 1954 4. 1953 6. 1952 4. 1951 2. 1950 0. 1949 8. 1948	75217. 74087. 69807. 66427. 62802. 61098. 58004. 55111. 49423.
S2. SIMUL YEAR 2013 2012 2011 2010 2009 2008 2007 2006	5 25 ATED BALANCE BALANCES 4176051. 3878261. 3813637. 3023700. 1177657. 1172736. 1161106. 1121748.	.8 YRS. ES YEAR 1994 1993 1992 1991 1990 1989 1988 1987 1986 1985	0.9284 BALANCES 697062 681879 661337 640350 587421 564287 546392 531740 503761 487013	YEAR . 1975 . 1974 . 1973 . 1972 . 1971 . 1970 . 1969 . 1968 . 1966	196 BALANCES 21728 20404 18126 15838 13607 12789 12292 11867 11119	YEAR 1. 1956 8. 1953 3. 1954 4. 1953 6. 1952 4. 1951 2. 1950 0. 1949 8. 1948 3. 1947	75217. 74087. 69807. 66427. 62802. 61098. 58004. 55111. 49423. 40177.
S2. SIMUL YEAR 2013 2012 2011 2010 2009 2008 2007 2006 2005	5 25 ATED BALANCE BALANCES 4176051. 3878261. 3813637. 3023700. 1177657. 1172736. 1161106. 1121748. 1091778.	.8 YRS. ES YEAR 1994 1993 1992 1991 1990 1989 1988 1987 1986	0.9284 BALANCES 697062 681879 661337 640350 587421 564287 546392 531740 503761 487013 461569	YEAR . 1975 . 1974 . 1973 . 1972 . 1971 . 1970 . 1969 . 1966 . 1966 . 1965	196 BALANCES 21728 20404 18126 15838 13607 12789 12292 11867 11119 10407	YEAR 1. 1956 8. 1953 3. 1954 4. 1953 6. 1952 4. 1951 2. 1950 0. 1949 8. 1948 3. 1947 8. 1946	75217. 74087. 69807. 66427. 62802. 61098. 58004. 55111. 49423. 40177. 28691.
S2. SIMUL YEAR 2013 2012 2011 2010 2009 2008 2007 2006 2005 2004	5 25 ATED BALANCE BALANCES 4176051. 3878261. 3813637. 3023700. 1177657. 1172736. 1161106. 1121748. 1091778. 1063607.	.8 YRS. ES YEAR 1994 1993 1992 1991 1990 1989 1988 1987 1986 1985 1984 1983	0.9284 BALANCES 697062 681879 661337 640350 587421 564287 546392 531740 503761 487013	YEAR . 1975 . 1974 . 1973 . 1972 . 1971 . 1970 . 1969 . 1966 . 1965 . 1964	196 BALANCES 21728 20404 18126 15838 13607 12789 12292 11867 11119 10407 10227	YEAR 1. 1956 8. 1953 3. 1954 4. 1953 6. 1952 4. 1951 2. 1950 0. 1949 8. 1948 3. 1946 5. 1945	75217. 74087. 69807. 66427. 62802. 61098. 58004. 55111. 49423. 40177. 28691. 22462.
S2. SIMUL YEAR 2013 2012 2011 2010 2009 2008 2007 2006 2005 2004 2003 2002 2001	5 25 ATED BALANCES BALANCES 4176051. 3878261. 3813637. 3023700. 1177657. 1172736. 1161106. 1121748. 1091778. 1063607. 1009386. 988117. 944550.	.8 YRS. ES YEAR 1994 1993 1992 1991 1990 1989 1988 1987 1986 1985 1984 1983	0.9284 BALANCES 697062 681879 661337 640350 587421 564287 546392 531740 503761 487013 461569 434798 408480	YEAR . 1975 . 1974 . 1973 . 1972 . 1971 . 1970 . 1969 . 1966 . 1965 . 1964 . 1963	196 BALANCES 21728 20404 18126 15838 13607 12789 12292 11867 11119 10407 10227 9760 9255	YEAR 1. 1956 8. 1953 3. 1954 4. 1953 6. 1952 4. 1951 2. 1950 0. 1949 8. 1948 3. 1947 8. 1945 5. 1944	75217. 74087. 69807. 69807. 62802. 61098. 58004. 55111. 49423. 40177. 28691. 22462. 20902.
S2. SIMUL YEAR 2013 2012 2011 2010 2009 2008 2007 2006 2005 2004 2003 2002 2001 2000	5 25 ATED BALANCES 4176051. 3878261. 3813637. 3023700. 1177657. 1172736. 1161106. 1121748. 1091778. 1063607. 1009386. 988117. 944550. 922688.	.8 YRS. ES YEAR 1994 1993 1992 1991 1990 1989 1988 1987 1986 1985 1984 1983 1982	0.9284 BALANCES 697062 681879 661337 640350 587421 564287 546392 531740 503761 487013 461569 434798 408480 391673	YEAR 1975 1974 1973 1972 1971 1970 1969 1968 1967 1966 1965 1964 1963	196 BALANCES 21728 20404 18126 15838 13607 12789 12292 11867 11119 10407 10227 9760 9255 8965	YEAR 1. 1956 8. 1953 3. 1954 4. 1953 6. 1952 4. 1951 2. 1950 0. 1949 8. 1948 3. 1947 8. 1946 5. 1943	75217. 74087. 69807. 66427. 62802. 61098. 58004. 55111. 49423. 40177. 28691. 22462. 20902.
S2. SIMUL YEAR 2013 2012 2011 2010 2009 2008 2007 2006 2005 2004 2003 2002 2001 2000 1999	5 25 ATED BALANCES 4176051. 3878261. 3813637. 3023700. 1177657. 1172736. 1161106. 1121748. 1091778. 1063607. 1009386. 988117. 944550. 922688. 873922.	.8 YRS. ES YEAR 1994 1993 1992 1991 1990 1989 1988 1987 1986 1985 1984 1983 1982 1981	0.9284 BALANCES 697062 681879 661337 640350 587421 564287 546392 531740 503761 487013 461569 434798 408480 391673 349020	YEAR . 1975 . 1974 . 1973 . 1972 . 1971 . 1970 . 1969 . 1966 . 1965 . 1964 . 1963 . 1962 . 1961	196 BALANCES 21728 20404 18126 15838 13607 12789 12292 11867 11119 10407 10227 9760 9255 8965 8786	YEAR 1. 1956 8. 1953 6. 1954 4. 1953 6. 1952 4. 1951 2. 1950 0. 1949 8. 1948 3. 1947 8. 1945 5. 1945 5. 1944 3. 1943	75217. 74087. 69807. 66427. 62802. 61098. 58004. 55111. 49423. 40177. 28691. 22462. 20902. 19924.
S2. SIMUL YEAR 2013 2012 2011 2010 2009 2008 2007 2006 2005 2004 2003 2002 2001 2000 1999 1998	5 25 ATED BALANCES 4176051. 3878261. 3813637. 3023700. 1177657. 1172736. 1161106. 1121748. 1091778. 1063607. 1009386. 988117. 944550. 922688. 873922. 847675.	.8 YRS. ES YEAR 1994 1993 1992 1991 1990 1989 1988 1987 1986 1985 1984 1983 1982 1981 1980 1979	0.9284 BALANCES 697062 681879 661337 640350 587421 564287 546392 531740 503761 487013 461569 434798 408480 391673 349020 310301	YEAR . 1975 . 1974 . 1973 . 1972 . 1971 . 1970 . 1969 . 1966 . 1965 . 1964 . 1963 . 1962 . 1961 . 1960	196 BALANCES 21728 20404 18126 15838 13607 12789 12292 11867 11119 10407 10227 9760 9255 8965 8786 8338	YEAR 1. 1956 3. 1954 4. 1953 6. 1952 4. 1951 2. 1950 0. 1949 8. 1948 3. 1947 8. 1944 5. 1942 9. 1941	75217. 74087. 69807. 66427. 62802. 61098. 58004. 55111. 49423. 40177. 28691. 22462. 20902. 19924. 19179. 18660.
S2. SIMUL YEAR 2013 2012 2011 2010 2009 2008 2007 2006 2005 2004 2003 2002 2001 2000 1999 1998 1997	5 25 ATED BALANCES 4176051. 3878261. 3813637. 3023700. 1177657. 1172736. 1161106. 1121748. 1091778. 1063607. 1009386. 988117. 944550. 922688. 873922. 847675. 817493.	.8 YRS. ES YEAR 1994 1993 1992 1991 1990 1989 1988 1987 1986 1985 1984 1983 1982 1981 1980 1979	0.9284 BALANCES 697062 681879 661337 640350 587421 564287 546392 531740 503761 487013 461569 434798 408480 391673 349020 310301 280742	YEAR . 1975 . 1974 . 1973 . 1972 . 1971 . 1970 . 1969 . 1966 . 1965 . 1964 . 1963 . 1962 . 1960 . 1959	196 BALANCES 21728 20404 18126 15838 13607 12789 12292 11867 11119 10407 10227 9760 9255 8965 8786 8338 8075	YEAR 1. 1956 8. 1953 8. 1954 4. 1953 6. 1952 4. 1951 2. 1950 0. 1949 8. 1946 5. 1945 5. 1944 3. 1943 5. 1942 9. 1941	75217. 74087. 69807. 66427. 62802. 61098. 58004. 55111. 49423. 40177. 28691. 22462. 20902. 19924. 19179. 18660.
S2. SIMUL YEAR 2013 2012 2011 2010 2009 2008 2007 2006 2005 2004 2003 2002 2001 2000 1999 1998 1997 1996	5 25 ATED BALANCES 4176051. 3878261. 3813637. 3023700. 1177657. 1172736. 1161106. 1121748. 1091778. 1063607. 1009386. 988117. 944550. 922688. 873922. 847675. 817493. 767844.	.8 YRS. ES YEAR 1994 1993 1992 1991 1990 1989 1988 1987 1986 1985 1984 1983 1982 1981 1980 1979 1978	0.9284 BALANCES 697062 681879 661337 640350 587421 564287 546392 531740 503761 487013 461569 434798 408480 391673 349020 310301 280742 262867	YEAR . 1975 . 1974 . 1973 . 1972 . 1971 . 1970 . 1969 . 1966 . 1966 . 1965 . 1964 . 1960 . 1959 . 1958	196 BALANCES 21728 20404 18126 15838 13607 12789 12292 11867 11119 10407 10227 9760 9255 8965 8786 8338 8075 7687	YEAR 1. 1956 8. 1953 3. 1954 4. 1953 6. 1952 4. 1951 2. 1950 0. 1949 8. 1946 5. 1945 5. 1944 3. 1943 5. 1942 9. 1941 8. 0	BALANCES 75217. 74087. 69807. 66427. 62802. 61098. 58004. 55111. 49423. 40177. 28691. 22462. 20902. 19924. 19179. 18660. 0.
S2. SIMUL YEAR 2013 2012 2011 2010 2009 2008 2007 2006 2005 2004 2003 2002 2001 2000 1999 1998 1997	5 25 ATED BALANCES 4176051. 3878261. 3813637. 3023700. 1177657. 1172736. 1161106. 1121748. 1091778. 1063607. 1009386. 988117. 944550. 922688. 873922. 847675. 817493.	.8 YRS. ES YEAR 1994 1993 1992 1991 1990 1989 1988 1987 1986 1985 1984 1983 1982 1981 1980 1979	0.9284 BALANCES 697062 681879 661337 640350 587421 564287 546392 531740 503761 487013 461569 434798 408480 391673 349020 310301 280742	YEAR . 1975 . 1974 . 1973 . 1972 . 1971 . 1970 . 1969 . 1966 . 1966 . 1965 . 1964 . 1960 . 1959 . 1958	196 BALANCES 21728 20404 18126 15838 13607 12789 12292 11867 11119 10407 10227 9760 9255 8965 8786 8338 8075	YEAR 1. 1956 8. 1953 3. 1954 4. 1953 6. 1952 4. 1951 2. 1950 0. 1949 8. 1946 5. 1945 5. 1944 3. 1943 5. 1942 9. 1941 8. 0	BALANCES 75217. 74087. 69807. 66427. 62802. 61098. 58004. 55111. 49423. 40177. 28691. 22462. 20902. 19924. 19179. 18660. 0.

DISP	MEA	N	SSD		IV	REI	
LO.	5 31	.1 YRS.	0.9288E+12		196	98.	37
SIMUL	ATED BALANC	ES					
YEAR	BALANCES	YEAR	BALANCES	YEAR	BALANCES	YEAR	BALANCES
2013	4152364.	1994	668260	. 1975	21738		
2012	3872070.	1993	653609		203770	0. 1955	
2011	3820454.	1992	634131		180398		
2010	3037496.	1991	614652	. 1972	15675	6. 1953	
2009	1190586.	1990	563540	. 1971	133563	3. 1952	58894.
2008	1181732.	1989	542505		12445		
2007	1166199.	1988	526967	. 1969	118579	9. 1950	55267.
2006	1122901.	1987	514847		11347		
2005	1088979.	1986	489456	. 1967	10522	5. 194 8	47673.
2004	1056909.	1985	475275		9741	5. 1947	
2003	998859.	1984	452290		95058	3. 1946	27635.
2002	973953.	1983	427788		89958		
2001	927015.	1982	403496	. 1963	84619	9. 1944	20308.
2000	902136.	1981	388441	. 1962	81572	2. 1943	19517.
1999	850742.	1980	347182	. 1961	7978		
1998	822333.	1979	309474		75438		18535.
1997	790510.	1978	280582	. 1959	73058	3. 0	0.
1996	739717.	1977	263078	. 1958	69533	3. 0	0.
1995	698744.	1976	229791	. 1957	68633	ι. ο	. 0.
DISP			SSD		IV	REI	
L1.	5 28	.4 YRS.	SSD 0.9597E	E+12	IV 200	REI 99.	93
L1. SIMUL	5 28 ATED BALANC	.4 YRS. ES	0.9597		200	99.	
L1. SIMUL YEAR	5 28 ATED BALANCI BALANCES	.4 YRS. ES ∙YEAR	0.9597F	YEAR	200 BALANCES	99. YEAR	BALANCES
L1. SIMUL YEAR 2013	5 28 ATED BALANCE BALANCES 4173822.	.4 YRS. ES YEAR 1994	0.9597F BALANCES 676440	YEAR . 1975	200 BALANCES 21780	99. YEAR 7. 1956	BALANCES 71503.
L1. SIMUL YEAR 2013 2012	5 28 ATED BALANCE BALANCES 4173822. 3881659.	.4 YRS. ES YEAR 1994 1993	0.9597F BALANCES 676440 662178	YEAR . 1975 . 1974	200 BALANCES 21780	99. YEAR 7. 1956 2. 1955	BALANCES 71503. 70816.
L1. SIMUL YEAR 2013 2012 2011	5 28 ATED BALANCE BALANCES 4173822. 3881659. 3820120.	.4 YRS. ES YEAR 1994 1993 1992	0.9597F BALANCES 676440 662178 642891	YEAR . 1975 . 1974 . 1973	200 BALANCES 21780 204072 180686	99. YEAR 7. 1956 2. 1955 D. 1954	BALANCES 71503. 70816. 66976.
L1. SIMUL YEAR 2013 2012 2011 2010	5 28 ATED BALANCE BALANCES 4173822. 3881659. 3820120. 3031031.	.4 YRS. ES YEAR 1994 1993 1992 1991	0.9597F BALANCES 676440 662178 642891 623434	YEAR . 1975 . 1974 . 1973 . 1972	200 BALANCES 21780 204072 180680 . 157120	99. YEAR 7. 1956 2. 1955 0. 1954 0. 1953	BALANCES 71503. 70816. 66976. 64022.
L1. SIMUL YEAR 2013 2012 2011 2010 2009	5 28 ATED BALANCE BALANCES 4173822. 3881659. 3820120. 3031031. 1183533.	.4 YRS. ES YEAR 1994 1993 1992 1991 1990	0.9597F BALANCES 676440 662178 642891 623434 572233	YEAR . 1975 . 1974 . 1973 . 1972	200 BALANCES 21780 204072 180686 157120 134098	99. YEAR 7. 1956 2. 1955 D. 1954 D. 1953 3. 1952	BALANCES 71503. 70816. 66976. 64022. 60794.
L1. SIMUL YEAR 2013 2012 2011 2010 2009 2008	5 28 ATED BALANCE BALANCES 4173822. 3881659. 3820120. 3031031. 1183533. 1176035.	.4 YRS. ES YEAR 1994 1993 1992 1991 1990	0.95978 BALANCES 676440 662178 642891 623434 572233 550971	YEAR . 1975 . 1974 . 1973 . 1972 . 1971 . 1970	200 BALANCES 21780 204072 180680 157120 134090 125200	99. YEAR 7. 1956 2. 1955 0. 1954 0. 1953 3. 1952 6. 1951	BALANCES 71503. 70816. 66976. 64022. 60794. 59451.
L1. SIMUL YEAR 2013 2012 2011 2010 2009 2008 2007	5 28 ATED BALANCES 4173822. 3881659. 3820120. 3031031. 1183533. 1176035. 1161711.	.4 YRS. ES YEAR 1994 1993 1992 1991 1990 1989 1988	0.9597F BALANCES 676440 662178 642891 623434 572233 550971 535039	YEAR . 1975 . 1974 . 1973 . 1972 . 1971 . 1970 . 1969	200 BALANCES 21780 204072 180686 157120 134098 125206 119565	99. YEAR 7. 1956 2. 1955 3. 1954 3. 1952 6. 1951 5. 1950	BALANCES 71503. 70816. 66976. 64022. 60794. 59451. 56678.
L1. SIMUL YEAR 2013 2012 2011 2010 2009 2008 2007 2006	5 28 ATED BALANCES 4173822. 3881659. 3820120. 3031031. 1183533. 1176035. 1161711. 1119565.	.4 YRS. ES YEAR 1994 1993 1992 1991 1990 1989 1988 1987	0.9597F BALANCES 676440 662178 642891 623434 572233 550971 535039 522372	YEAR . 1975 . 1974 . 1973 . 1972 . 1971 . 1970 . 1969 . 1968	200 BALANCES 21780 204072 180686 157120 134098 125206 119568	99. YEAR 7. 1956 2. 1955 3. 1954 3. 1952 6. 1951 5. 1950 8. 1949	BALANCES 71503. 70816. 66976. 64022. 60794. 59451. 56678.
L1. SIMUL YEAR 2013 2012 2011 2010 2009 2008 2007 2006 2005	5 28 ATED BALANCES 4173822. 3881659. 3820120. 3031031. 1183533. 1176035. 1161711. 1119565. 1086766.	.4 YRS. ES YEAR 1994 1993 1992 1991 1990 1989 1988 1987	0.95978 BALANCES 676440 662178 642891 623434 572233 550971 535039 522372 496325	YEAR . 1975 . 1974 . 1973 . 1972 . 1971 . 1970 . 1969 . 1968 . 1967	200 BALANCES 21780 204072 180686 157126 134098 125206 119565 114708 106719	99. YEAR 7. 1956 2. 1955 3. 1953 3. 1952 6. 1951 5. 1950 3. 1949	BALANCES 71503. 70816. 66976. 64022. 60794. 59451. 56678. 54066. 48618.
L1. SIMUL YEAR 2013 2012 2011 2010 2009 2008 2007 2006 2005 2004	5 28 ATED BALANCES 4173822. 3881659. 3820120. 3031031. 1183533. 1176035. 1161711. 1119565. 1086766. 1055792.	.4 YRS. ES YEAR 1994 1993 1992 1991 1990 1989 1988 1987 1986 1985	0.95978 BALANCES 676440 662178 642891 623434 572233 550971 535039 522372 496325 481395	YEAR . 1975 . 1974 . 1973 . 1972 . 1971 . 1970 . 1969 . 1968 . 1966	200 BALANCES 21780 204072 180686 . 157120 134098 125206 119568 114708 99164	99. YEAR 7. 1956 2. 1955 0. 1954 0. 1953 3. 1952 6. 1951 6. 1950 3. 1949 4. 1947	BALANCES 71503. 70816. 66976. 64022. 60794. 59451. 56678. 54066. 48618.
L1. SIMUL YEAR 2013 2012 2011 2010 2009 2008 2007 2006 2005 2004 2003	5 28 ATED BALANCES 4173822. 3881659. 3820120. 3031031. 1183533. 1176035. 1161711. 1119565. 1086766. 1055792. 998857.	.4 YRS. ES YEAR 1994 1993 1992 1991 1990 1989 1988 1987 1986 1985 1984	0.95978 BALANCES 676440 662178 642891 623434 572233 550971 535039 522372 496325 481395 457604	YEAR . 1975 . 1974 . 1973 . 1972 . 1971 . 1970 . 1969 . 1966 . 1966 . 1965	200 BALANCES 21780 204072 180686 . 157120 134098 125206 11956 114708 106719 99164	99. YEAR 7. 1956 2. 1954 0. 1953 3. 1952 6. 1951 6. 1949 6. 1948 4. 1947 3. 1946	BALANCES 71503. 70816. 66976. 64022. 60794. 59451. 56678. 54066. 48618. 39572. 28247.
L1. SIMUL YEAR 2013 2012 2011 2010 2009 2008 2007 2006 2005 2004 2003 2002	5 28 ATED BALANCES 4173822. 3881659. 3820120. 3031031. 1183533. 1176035. 1161711. 1119565. 1086766. 1055792. 998857. 975040.	.4 YRS. ES YEAR 1994 1993 1992 1991 1990 1989 1988 1987 1986 1985 1984 1983	0.95978 BALANCES 676440 662178 642891 623434 572233 550971 535039 522372 496325 481395 457604 432281	YEAR . 1975 . 1974 . 1973 . 1972 . 1971 . 1970 . 1969 . 1966 . 1966 . 1965 . 1964	200 BALANCES 21780 204072 180686 . 157120 134096 125206 119565 114708 99164 97053	99. YEAR 7. 1956 2. 1954 0. 1953 3. 1952 6. 1951 6. 1949 6. 1948 4. 1947 3. 1946 8. 1945	71503. 70816. 66976. 64022. 60794. 59451. 56678. 54066. 48618. 39572. 28247.
L1. SIMUL YEAR 2013 2012 2011 2010 2009 2008 2007 2006 2005 2004 2003 2002 2001	5 28 ATED BALANCES 4173822. 3881659. 3820120. 3031031. 1183533. 1176035. 1161711. 1119565. 1086766. 1055792. 998857. 975040. 929169.	.4 YRS. ES YEAR 1994 1993 1992 1991 1990 1989 1988 1987 1986 1985 1984 1983 1982	0.95978 BALANCES 676440 662178 642891 623434 572233 550971 535039 522372 496325 481395 457604 432281 407180	YEAR 1975 1974 1973 1972 1971 1970 1969 1968 1967 1966 1965 1964	200 BALANCES 21780 204072 180686 . 157126 134096 125206 119565 114706 99164 97053 92176 87046	99. YEAR 7. 1956 2. 1953 3. 1952 6. 1951 6. 1950 3. 1949 6. 1947 3. 1946 3. 1945 0. 1944	71503. 70816. 66976. 64022. 60794. 59451. 56678. 54066. 48618. 39572. 28247. 22146.
L1. SIMUL YEAR 2013 2012 2011 2010 2009 2008 2007 2006 2005 2004 2003 2002 2001 2000	5 28 ATED BALANCES 4173822. 3881659. 3820120. 3031031. 1183533. 1176035. 1161711. 1119565. 1086766. 1055792. 998857. 975040. 929169. 905317.	.4 YRS. ES YEAR 1994 1993 1992 1991 1990 1989 1988 1987 1986 1985 1984 1983 1982	0.95978 BALANCES 676440 662178 642891 623434 572233 550971 535039 522372 496325 481395 457604 432281 407180 391352	YEAR 1975 1974 1973 1972 1971 1970 1969 1968 1967 1966 1965 1964	200 BALANCES 21780 204072 180686 . 157126 134096 125206 119565 114706 106715 99164 97053 92176 87046 84163	99. YEAR 7. 1956 2. 1954 0. 1953 3. 1952 6. 1951 6. 1949 6. 1948 4. 1947 3. 1946 8. 1945 1. 1943	71503. 70816. 66976. 64022. 60794. 59451. 56678. 54066. 48618. 39572. 28247. 22146. 20686. 19787.
L1. SIMUL YEAR 2013 2012 2011 2010 2009 2008 2007 2006 2005 2004 2003 2002 2001 2000 1999	5 28 ATED BALANCES 4173822. 3881659. 3820120. 3031031. 1183533. 1176035. 1161711. 1119565. 1086766. 1055792. 998857. 975040. 929169. 905317. 854933.	.4 YRS. ES YEAR 1994 1993 1992 1991 1990 1989 1988 1987 1986 1985 1984 1983 1982 1981	0.95978 BALANCES 676440 662178 642891 623434 572233 550971 535039 522372 496325 481395 457604 432281 407180 391352 349421	YEAR 1975 1974 1973 1972 1971 1970 1969 1968 1967 1966 1965 1964 1963	200 BALANCES 21780 204072 180686 . 157126 134096 125206 119565 114706 106715 99164 97053 92176 87046 84163	99. YEAR 7. 1956 2. 1953 3. 1952 5. 1951 5. 1950 3. 1949 6. 1947 3. 1946 3. 1945 7. 1942	71503. 70816. 66976. 64022. 60794. 59451. 56678. 54066. 48618. 39572. 28247. 22146. 20686. 19787.
L1. SIMUL YEAR 2013 2012 2011 2010 2009 2008 2007 2006 2005 2004 2003 2002 2001 2000 1999 1998	5 28 ATED BALANCES 4173822. 3881659. 3820120. 3031031. 1183533. 1176035. 1161711. 1119565. 1086766. 1055792. 998857. 975040. 929169. 905317. 854933. 827480.	.4 YRS. ES YEAR 1994 1993 1992 1991 1990 1989 1988 1987 1986 1985 1984 1983 1982 1981 1980	0.95978 BALANCES 676440 662178 642891 623434 572233 550971 535039 522372 496325 481395 457604 432281 407180 391352 349421 311167	YEAR 1975 1974 1973 1972 1971 1970 1969 1968 1967 1966 1965 1964 1963	200 BALANCES 21780 204072 180686 . 157126 134096 125206 119565 114706 106715 99164 97053 92176 87046 84163 8249	99. YEAR 7. 1956 2. 1953 3. 1952 6. 1951 6. 1950 3. 1949 6. 1947 7. 1942 7. 1942	71503. 70816. 66976. 64022. 60794. 59451. 56678. 54066. 48618. 39572. 28247. 22146. 20686. 19787. 19100. 18622.
L1. SIMUL YEAR 2013 2012 2011 2010 2009 2008 2007 2006 2005 2004 2003 2002 2001 2000 1999 1998 1997	5 28 ATED BALANCES 4173822. 3881659. 3820120. 3031031. 1183533. 1176035. 1161711. 1119565. 1086766. 1055792. 998857. 975040. 929169. 905317. 854933. 827480. 796539.	.4 YRS. ES YEAR 1994 1993 1992 1991 1990 1989 1988 1987 1986 1985 1984 1983 1982 1981 1980 1979	0.95978 BALANCES 676440 662178 642891 623434 572233 550971 535039 522372 496325 481395 457604 432281 407180 391352 349421 311167 281829	YEAR 1975 1974 1973 1972 1971 1970 1969 1968 1967 1966 1965 1964 1963 1962 1961	200 BALANCES 21780 204072 180686 . 157126 134096 125206 119565 114706 106715 99164 97053 92176 87046 84163 8249 78232 75886	99. YEAR 7. 1956 2. 1953 3. 1952 5. 1951 5. 1950 3. 1949 6. 1947 7. 1942 7. 1942 6. 0	BALANCES 71503. 70816. 66976. 64022. 60794. 59451. 56678. 54066. 48618. 39572. 28247. 22146. 20686. 19787. 19100. 18622. 0.
L1. SIMUL YEAR 2013 2012 2011 2010 2009 2008 2007 2006 2005 2004 2003 2002 2001 2000 1999 1998	5 28 ATED BALANCES 4173822. 3881659. 3820120. 3031031. 1183533. 1176035. 1161711. 1119565. 1086766. 1055792. 998857. 975040. 929169. 905317. 854933. 827480.	.4 YRS. ES YEAR 1994 1993 1992 1991 1990 1989 1988 1987 1986 1985 1984 1983 1982 1981 1980	0.95978 BALANCES 676440 662178 642891 623434 572233 550971 535039 522372 496325 481395 457604 432281 407180 391352 349421 311167	YEAR 1974 1974 1973 1972 1971 1970 1969 1968 1967 1966 1965 1964 1963 1962 1961	200 BALANCES 21780 204072 180686 . 157126 134096 125206 119565 114706 106715 99164 97053 92176 87046 84163 8249	99. YEAR 7. 1956 2. 1953 3. 1952 5. 1951 5. 1950 3. 1949 6. 1947 7. 1942 7. 1942 7. 0	71503. 70816. 66976. 64022. 60794. 59451. 56678. 54066. 48618. 39572. 28247. 22146. 20686. 19787. 19100. 18622. 0.

DISE	P MEAN	N	SSD		IV	REI	
L2.	.5 27	.1 YRS.	. 0.9617	E+12	200	100.	00
SIMUI	LATED BALANCI	ES					
YEAR	BALANCES	YEAR	BALANCES	YEAR	BALANCES	YEAR	BALANCES
2013	4189466.	1994	690789	. 1975	21816	4. 1956	74048.
2012	3891666.	1993	676207	. 1974	20447	7. 1955	73089.
2011	3826088.	1992	656378	. 1973	18123	1. 1954	68970.
2010	3034565.	1991	636185	. 1972	15790	5. 1953	65737.
2009	1186636.	1990	584101	. 1971	13518	4. 1952	62242.
2008	1179726.	1989	561836	. 1970	12663	4. 1951	60650.
2007	1166066.	1988	544803	. 1969	12134	8. 1950	57650.
2006	1124694.	1987	530979		11684	3. 1949	54836.
2005	1092789.	1986	503766	. 1967	10917		
2004	1062820.	1985	487695	. 1966	10192	4. 1947	40025.
2003	1006984.	1984	462819		10005		
2002	984310.	1983	436490		9536		22394.
2001	939575.	1982	410482	. 1963	9035	0. 1944	
2000	916798.	1981	393852	. 1962	8752	7. 1943	19904.
1999	867378.	1980	351245		8585	6. 1942	19170.
1998	840736.	1979	312451	. 1960	8152	5. 1941	•
1997	810406.	1978	282702		7905	9. 0	
1996	760835.		264539		7535		
1995	720763.	1976	230815		7417		, 0.
							•
DIS	P MEAN	N.	SSD		IV	REI	İ
		N .5 YRS.	SSD 0.8666	E+12	IV 190	REI 100.	00
R1.		.5 YRS.		E+12			00
R1.	.5 27	.5 YRS.		E+12 YEAR		100.	00 BALANCES
R1. SIMUI	.5 27 LATED BALANCI	.5 YRS. ES	0.8666	YEAR	190	100. YEAR	BALANCES
R1. SIMUI YEAR	.5 27 LATED BALANCI BALANCES	.5 YRS. ES YEAR	0.8666	YEAR . 1975	190 BALANCES	100. YEAR 7. 1956	BALANCES 70406.
R1. SIMUI YEAR 2013 2012	.5 27 LATED BALANCI BALANCES 4128643. 3850255.	.5 YRS. ES YEAR 1994	0.8666 BALANCES 673512	YEAR . 1975 . 1974	190 BALANCES 21817	100. YEAR 7. 1956	BALANCES 70406. 69615.
R1. SIMUI YEAR 2013	.5 27 LATED BALANCI BALANCES 4128643.	.5 YRS. ES YEAR 1994 1993	0.8666 BALANCES 673512 658095	YEAR . 1975 . 1974 . 1973	190 BALANCES 21817 20502	100. YEAR 7. 1956 4. 1955 6. 1954	BALANCES 70406. 69615. 65718.
R1. SIMUI YEAR 2013 2012 2011 2010	.5 27 LATED BALANCI BALANCES 4128643. 3850255. 3802795.	.5 YRS. ES YEAR 1994 1993 1992	0.8666 BALANCES 673512 658095 637817	YEAR . 1975 . 1974 . 1973 . 1972	190 BALANCES 21817 20502 18211	100. YEAR 7. 1956 4. 1955 6. 1954	BALANCES 70406. 69615. 65718. 62745.
R1. SIMUI YEAR 2013 2012 2011	.5 27 LATED BALANCI BALANCES 4128643. 3850255. 3802795. 3026216.	.5 YRS. ES YEAR 1994 1993 1992 1991	0.8666 BALANCES 673512 658095 637817 617542	YEAR . 1975 . 1974 . 1973 . 1972 . 1971	190 BALANCES 21817 20502 18211 15889	YEAR 7. 1956 4. 1955 6. 1954 6. 1953	BALANCES 70406. 69615. 65718. 62745. 59542.
R1. SIMUI YEAR 2013 2012 2011 2010 2009 2008	.5 27 LATED BALANCE BALANCES 4128643. 3850255. 3802795. 3026216. 1184398.	.5 YRS. ES YEAR 1994 1993 1992 1991	0.8666 BALANCES 673512 658095 637817 617542 565628 543766	YEAR . 1975 . 1974 . 1973 . 1972 . 1971 . 1970	190 BALANCES 21817 20502 18211 15889 13606	YEAR 7. 1956 4. 1954 6. 1953 1. 1952 5. 1951	BALANCES 70406. 69615. 65718. 62745. 59542. 58267.
R1. SIMUI YEAR 2013 2012 2011 2010 2009	.5 27 LATED BALANCE BALANCES 4128643. 3850255. 3802795. 3026216. 1184398. 1177701.	.5 YRS. ES YEAR 1994 1993 1992 1991 1990	0.8666 BALANCES 673512 658095 637817 617542 565628	YEAR . 1975 . 1974 . 1973 . 1972 . 1971 . 1970 . 1969	190 BALANCES 21817 20502 18211 15889 13606 12723 12158	YEAR 7. 1956 4. 1954 6. 1953 1. 1952 5. 1951	BALANCES 70406. 69615. 65718. 62745. 59542. 58267. 55602.
R1. SIMUI YEAR 2013 2012 2011 2010 2009 2008 2007 2006	.5 27 LATED BALANCE BALANCES 4128643. 3850255. 3802795. 3026216. 1184398. 1177701. 1164207.	.5 YRS. ES YEAR 1994 1993 1992 1991 1990 1989 1988	0.8666 BALANCES 673512 658095 637817 617542 565628 543766 527457	YEAR . 1975 . 1974 . 1973 . 1972 . 1971 . 1970 . 1969 . 1968	190 BALANCES 21817 20502 18211 15889 13606 12723 12158	YEAR 7. 1956 4. 1954 6. 1953 1. 1952 5. 1951 3. 1950 62. 1949	BALANCES 70406. 69615. 65718. 62745. 59542. 58267. 55602.
R1. SIMUI YEAR 2013 2012 2011 2010 2009 2008 2007 2006 2005	.5 27 LATED BALANCES 4128643. 3850255. 3802795. 3026216. 1184398. 1177701. 1164207. 1122792. 1090542.	.5 YRS. ES YEAR 1994 1993 1992 1991 1990 1989 1988 1987 1986	0.8666 BALANCES 673512 658095 637817 617542 565628 543766 527457 514666 488725	YEAR . 1975 . 1974 . 1973 . 1972 . 1971 . 1970 . 1969 . 1968	190 BALANCES 21817 20502 18211 15889 13606 12723 12158 11665	YEAR 7. 1956 4. 1955 6. 1954 6. 1952 15. 1951 13. 1950 12. 1948	BALANCES 70406. 69615. 65718. 62745. 59542. 58267. 55602. 53125.
R1. SIMUI YEAR 2013 2012 2011 2010 2009 2008 2007 2006 2005 2004	.5 27 LATED BALANCES 4128643. 3850255. 3802795. 3026216. 1184398. 1177701. 1164207. 1122792. 1090542. 1059946.	.5 YRS. ES YEAR 1994 1993 1992 1991 1990 1989 1988 1987 1986 1985	0.8666 BALANCES 673512 658095 637817 617542 565628 543766 527457 514666	YEAR . 1975 . 1974 . 1973 . 1972 . 1971 . 1970 . 1969 . 1968 . 1966	190 BALANCES 21817 20502 18211 15889 13606 12723 12158 11665 10851	YEAR 7. 1956 4. 1954 6. 1953 7. 1952 7. 1951 7. 1952 7. 1954 7. 1954 7. 1948 7. 1948	BALANCES 70406. 69615. 65718. 62745. 59542. 58267. 55602. 53125. 47825.
R1. SIMUI YEAR 2013 2012 2011 2010 2009 2008 2007 2006 2005 2004 2003	.5 27 LATED BALANCES 4128643. 3850255. 3802795. 3026216. 1184398. 1177701. 1164207. 1122792. 1090542. 1059946.	.5 YRS. ES YEAR 1994 1993 1992 1991 1990 1989 1988 1987 1986	0.8666 BALANCES 673512 658095 637817 617542 565628 543766 527457 514666 488725 474115	YEAR . 1975 . 1974 . 1973 . 1972 . 1971 . 1970 . 1969 . 1966 . 1966 . 1965	190 BALANCES 21817 20502 18211 15889 13606 12723 12158 11665 10851 10075 9838	YEAR 7. 1956 4. 1954 6. 1953 1. 1952 5. 1951 3. 1950 6. 1948 6. 1948	BALANCES 70406. 69615. 65718. 62745. 59542. 58267. 55602. 53125. 47825. 38917. 27696.
R1. SIMUI YEAR 2013 2012 2011 2010 2009 2008 2007 2006 2005 2004	.5 27 LATED BALANCES 4128643. 3850255. 3802795. 3026216. 1184398. 1177701. 1164207. 1122792. 1090542. 1059946. 1003134. 979205.	YEAR 1994 1993 1992 1991 1990 1989 1988 1987 1986 1985 1984 1983	0.8666 BALANCES 673512 658095 637817 617542 565628 543766 527457 514666 488725 474115 450850 426205	YEAR . 1975 . 1974 . 1973 . 1972 . 1971 . 1970 . 1969 . 1966 . 1966 . 1965 . 1964	190 BALANCES 21817 20502 18211 15889 13606 12723 12158 11665 10851	YEAR 7. 1956 4. 1954 6. 1954 6. 1953 1. 1952 5. 1951 3. 1950 6. 1948 6. 1948 6. 1946	BALANCES 70406. 69615. 65718. 62745. 59542. 58267. 55602. 53125. 47825. 38917. 27696. 21673.
R1. SIMUI YEAR 2013 2012 2011 2010 2009 2008 2007 2006 2005 2004 2003 2002 2001	.5 27 LATED BALANCIS 4128643. 3850255. 3802795. 3026216. 1184398. 1177701. 1164207. 1122792. 1090542. 1059946. 1003134. 979205. 933018.	YEAR 1994 1993 1992 1991 1990 1989 1988 1987 1986 1985 1984 1983 1982	0.8666 BALANCES 673512 658095 637817 617542 565628 543766 527457 514666 488725 474115 450850 426205 401901	YEAR . 1975 . 1974 . 1973 . 1972 . 1971 . 1970 . 1969 . 1966 . 1966 . 1965 . 1964 . 1963	190 BALANCES 21817 20502 18211 15889 13606 12723 12158 11665 10851 10075 9838 9322 8776	YEAR 7. 1956 4. 1954 6. 1954 6. 1953 1. 1952 5. 1951 3. 1950 6. 1948 6. 1948 6. 1948 6. 1946	BALANCES 70406. 69615. 65718. 62745. 59542. 58267. 55602. 53125. 47825. 38917. 27696. 21673. 20288.
R1. SIMUI YEAR 2013 2012 2011 2010 2009 2008 2007 2006 2005 2004 2003 2002	.5 27 LATED BALANCES 4128643. 3850255. 3802795. 3026216. 1184398. 1177701. 1164207. 1122792. 1090542. 1059946. 1003134. 979205.	YEAR 1994 1993 1992 1991 1990 1989 1988 1987 1986 1985 1984 1983	0.8666 BALANCES 673512 658095 637817 617542 565628 543766 527457 514666 488725 474115 450850 426205 401901 386979	YEAR . 1975 . 1974 . 1973 . 1972 . 1971 . 1970 . 1969 . 1966 . 1965 . 1964 . 1963 . 1962	190 BALANCES 21817 20502 18211 15889 13606 12723 12158 11665 10851 10075 9838 9322 8776 8456	YEAR 7. 1956 4. 1954 6. 1954 6. 1953 1. 1952 5. 1951 3. 1950 6. 1948 6. 1948 6. 1946 6. 1948	BALANCES 70406. 69615. 65718. 62745. 59542. 58267. 55602. 53125. 47825. 38917. 27696. 21673. 20288.
R1. SIMUI YEAR 2013 2012 2011 2010 2009 2008 2007 2006 2005 2004 2003 2002 2001 2000	.5 27 LATED BALANCES 4128643. 3850255. 3802795. 3026216. 1184398. 1177701. 1164207. 1122792. 1090542. 1059946. 1003134. 979205. 933018. 908653.	YEAR 1994 1993 1992 1991 1990 1989 1988 1987 1986 1985 1984 1983 1982	0.8666 BALANCES 673512 658095 637817 617542 565628 543766 527457 514666 488725 474115 450850 426205 401901	YEAR . 1975 . 1974 . 1973 . 1972 . 1971 . 1970 . 1969 . 1966 . 1965 . 1964 . 1963 . 1962 . 1961	190 BALANCES 21817 20502 18211 15889 13606 12723 12158 11665 10851 10075 9838 9322 8776 8456 8258	YEAR 7. 1956 4. 1954 6. 1954 6. 1951 3. 1950 6. 1948 6. 1948 6. 1948 6. 1948 6. 1948 6. 1948	BALANCES 70406. 69615. 65718. 62745. 59542. 58267. 55602. 53125. 47825. 38917. 27696. 21673. 20288. 19472. 18875.
R1. SIMUI YEAR 2013 2012 2011 2010 2009 2008 2007 2006 2005 2004 2003 2002 2001 2000 1999	.5 27 LATED BALANCES 4128643. 3850255. 3802795. 3026216. 1184398. 1177701. 1164207. 1122792. 1090542. 1059946. 1003134. 979205. 933018. 908653. 857555. 829201.	YEAR 1994 1993 1992 1991 1990 1989 1988 1987 1986 1985 1984 1983 1982 1981	0.8666 BALANCES 673512 658095 637817 617542 565628 543766 527457 514666 488725 474115 450850 426205 401901 386979 345983	YEAR . 1975 . 1974 . 1973 . 1972 . 1971 . 1970 . 1969 . 1966 . 1966 . 1964 . 1963 . 1962 . 1961 . 1960	190 BALANCES 21817 20502 18211 15889 13606 12723 12158 11665 10851 10075 9838 9322 8776 8456	YEAR 7. 1956 4. 1954 6. 1954 6. 1954 6. 1954 6. 1954 6. 1948 6. 1948 6. 1946 6. 1948 6. 1946 6. 1948 6. 1948	BALANCES 70406. 69615. 65718. 62745. 59542. 58267. 55602. 53125. 47825. 38917. 27696. 21673. 20288. 19472. 18875. 18492.
R1. SIMUI YEAR 2013 2012 2011 2010 2009 2008 2007 2006 2005 2004 2003 2002 2001 2000 1999 1998	.5 27 LATED BALANCES 4128643. 3850255. 3802795. 3026216. 1184398. 1177701. 1164207. 1122792. 1090542. 1059946. 1003134. 979205. 933018. 908653. 857555. 829201. 797253.	YEAR 1994 1993 1992 1991 1990 1989 1988 1987 1986 1985 1984 1983 1982 1981 1980	0.8666 BALANCES 673512 658095 637817 617542 565628 543766 527457 514666 488725 474115 450850 426205 401901 386979 345983 308600	YEAR . 1975 . 1974 . 1973 . 1972 . 1971 . 1970 . 1969 . 1966 . 1965 . 1964 . 1963 . 1962 . 1960 . 1959	190 BALANCES 21817 20502 18211 15889 13606 12723 12158 11665 10851 10075 9838 9322 8776 8456 8258 7801	YEAR 7. 1956 4. 1954 6. 1954 6. 1954 6. 1954 6. 1954 6. 1948 6. 1948 6. 1946 6. 1948 6. 1946 6. 1948	BALANCES 70406. 69615. 65718. 62745. 59542. 58267. 55602. 53125. 47825. 38917. 27696. 21673. 20288. 19472. 18875. 18492. 0.
R1. SIMUI YEAR 2013 2012 2011 2010 2009 2008 2007 2006 2005 2004 2003 2002 2001 2000 1999 1998 1997	.5 27 LATED BALANCES 4128643. 3850255. 3802795. 3026216. 1184398. 1177701. 1164207. 1122792. 1090542. 1059946. 1003134. 979205. 933018. 908653. 857555. 829201.	YEAR 1994 1993 1992 1991 1990 1989 1988 1987 1986 1985 1984 1983 1982 1981 1980 1979	0.8666 BALANCES 673512 658095 637817 617542 565628 543766 527457 514666 488725 474115 450850 426205 401901 386979 345983 308600 280075	YEAR . 1975 . 1974 . 1973 . 1972 . 1971 . 1970 . 1969 . 1966 . 1966 . 1964 . 1963 . 1962 . 1961 . 1959 . 1958	190 BALANCES 21817 20502 18211 15889 13606 12723 12158 11665 10851 10075 9838 9322 8776 8456 8258 7801 7539	100. YEAR 7. 1956 4. 1953 6. 1954 6. 1953 1. 1950 6. 1948 3. 1947 4. 1946 6. 1948 3. 1947 4. 1946 6. 1948 6. 1948 6. 1948 6. 1948 6. 1948 6. 1948	BALANCES 70406. 69615. 65718. 62745. 59542. 58267. 55602. 53125. 47825. 38917. 27696. 21673. 20288. 19472. 18875. 18492. 0.

DISP			SSD		v	REI	
R2.	5 26.	3 YRS.	0.8876	E+12	192	100.	00
SIMUL	ATED BALANCE	S					
YEAR		YEAR	BALANCES	YEAR	BALANCES		BALANCES
2013	4155871.	1994	688519	. 1975	21811	7. 1956	73149.
2012	3866424.	1993	672733		20512		
2011	3808919.	1992	651834	. 1973	18245	2. 1954	68021.
2010	3024411.	1991	630727	. 1972	15956	0. 1953	
2009	1180549.	1990	577868	. 1971	13712	3. 1952	61380.
2008	1175812.	1989	554982	. 1970	12872	2. 1951	. 59870.
2007	1164271.	1988	537526	. 1969	12347	4. 1950	56969.
2006	1124827.	1987	523487	. 1968	11890	4. 1949	54261.
2005	1094554.	1986	496252	. 1967	11108	7. 1948	48744.
2004	1065864.	1985	480348	. 1966	10359	9. 1947	39646.
2003	1010891.	1984	455817	. 1965	10144	7. 1946	28278.
2002	988670.	1983	429987	. 1964	9643	9. 1945	22143.
2001	943997.	1982	404613	. 1963	9108	6. 1944	20662.
2000	920921.	1981	388739	. 1962	8792	6. 1943	19754.
1999	870879.	1980	346966	. 1961	8593	7. 1942	19068.
1998	843344.	1979	309035	. 1960	8131	8. 1941	. 18600.
1997	811937.	1978	280164	. 1959	7 860	4. 0	0.
1996	761149.	1977	262881	. 1958	7469	6. 0	0.
1995	719783.	1976	229997	. 1957	7337	1. 0	0.
S4	25.6 YRS.		9179E+12	195	5	100.00	
S 5	25.8 YRS.		9172E+12	195	5	100.00	
S6	25.9 YRS.	0.9	9186E+12	195	5	100.00	1
L0	32.9 YRS.	0.9	9110E+12	195	5	96.11	
L0.5	31.1 YRS.		9288E+12	196	5	98.37	
D1	00 7 457		2522112	100	-	100.00	
R1 R1.5	28.7 YRS. 27.5 YRS.		3572E+12 3666E+12	189 190	5 5	100.00	
1/1.0	ZI.J INS.	0.0	7000E11Z	150	J	100.00	'

Shelby Energy Cooperative August 2, 2014

CARRIERS - 030 Shelby Energy Cooperative

ACCOUNT - 370 Meters

- ACCOUNT CONTROL INFORMATION

EARLIEST ADDITION = 1939 LATEST ADDITION = 2013

EARLIEST BALANCE = 1941 LATEST BALANCE = 2013

EARLIEST RETIREMENT = 1941. LATEST RETIREMENT = 2013 INPUT = ADD & RET

SIMULATED PLANT RECORD ANALYSIS SIMULATED BALANCE METHOD

Shelby Energy Cooperative August 2, 2014

CE MEIROD August 2, 20

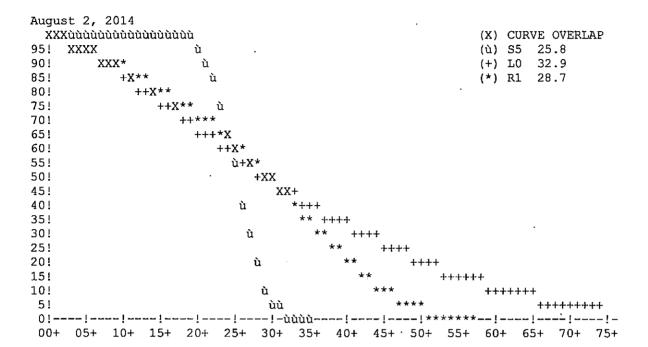
CARRIERS - 030 Shelby Energy Cooperative ACCOUNT - 370 Meters

ANALYSIS BAND = 1941 THRU 2013 INCREMENT = 1

CURVE IV CI REI

S0 - 28.6 198 5 100.00

S0.5 - 27.7 5 100.00 198 S1 - 26.8 5 100.00 199 S1.5 - 26.5 5 100.00 198 S2 - 26.2 5 100.00 197 S2.5 - 25.8 5 100.00 196 - 25.8 5 s3 196 100.00 - 25.6 5 S4 195 100.00 - 25.8 5 S5 195 100.00 - 25.9 S6 195 5 100.00 - 28.2 4 100.00 SQ 201 L0- 32.9 195 5 96.11 L0.5 - 31.1 196 5 98.37 L1 - 29.5 99.72 5 199 L1.5 - 28.4 5 200 99.93 L2 - 27.7 L2.5 - 27.1 201 4 100.00 5 200 100.00 - 26.5 L3 199 5 100.00 - 25.8 L4 197 5 100.00 - 25.7 L5 196 5 100.00 R1 - 28.7 189 5 100.00 R1.5 - 27.5190 5 100.00 R2 - 26.7 R2.5 - 26.3 191 5 100.00 192 5 100.00 R3 - 26.0 193 5 100.00 - 25.6 R4 194 5 100.00 R5 - 25.8 195 5 100.00 - 32.8 01 185 5 100.00 02 - 36.2 185 5 90.90 03 - 48.0 184 5 78.83 04 -62.3184 5 72.35



Shelby Energy Cooperative August 2, 2014

CARRIERS -

030 Shelby Energy Cooperative 371 Installations on Customers' Premises ACCOUNT

- ACCOUNT CONTROL INFORMATION -

EARLIEST ADDITION = 1958 LATEST ADDITION = 2013 EARLIEST BALANCE = 1958 LATEST BALANCE = 2013

EARLIEST RETIREMENT = 1958 LATEST RETIREMENT = 2013 INPUT = ADD & RET

Shelby Energy Cooperative August 2, 2014

CARRIERS -

030 Shelby Energy Cooperative 371 Installations on Customers' Premises ACCOUNT -

ANALYSIS BAND = 1958 THRU 2013 INCREMENT = 1

	,					_	
DISP	MEAI	N .	SSD		IA	REI	
S0	28	.0 YRS.	0.1728	E+12	86	99.95	
SIMULA	ATED BALANCI	ES					
YEAR	BALANCES	YEAR	BALANCES	YEAR	BALANCES	YEAR BAI	LANCES
2013	2209093.	1999	945960.	1985	511582	2. 1971	261942.
2012	2087818.	1998	881980.	1984	494593	3. `1970	234170.
2011	1901862.	1997	837614.	1983	472800	1969	199510.
2010	1678194.	1996	793044.	. 1982	464347	1968	164443.
2009	1608578.	1995	757702.	. 1981	445967	1967	133120.
2008	1537964.	1994	693085.	. 1980	430125	1966	112524.
2007	1453887.	1993	675438.	. 1979	415426	5. 1965	93901.
2 0 06	1359959.	1992	639222.	-	406160		79521.
2005	1310585.	1991	620032.		391629		63029.
2004	1257058.	1990	605016.		370580		52389.
2003	1192692.	1989	588198.		349525		35833.
2002	1148611.	1988	574458.		332376		18817.
2001	1056633.	1987	546190.		306580		16967.
2000	1007478.	1986	526504.	. 1972	280552	2. 1958	12618.
		_					
DISP	MEAN		SSD		IA	REI	
S1		.6 YRS.	0.2247E	5+12	98	100.00	
	ATED BALANCI		227 237 257 2		D# 7 % MODO	VD20 D21	711000
YEAR	BALANCES	YEAR	BALANCES	YEAR			LANCES
2013	2213831.		942073.		528242		267812.
2012	2089606.	1998	879615.		511576		238984.
2011	1901296.	1997	836929.		489880		203401.
2010	1675839. 1604700.	1996	794161.		481286 462545	•	167546. 135556.
2009 2008	1532806.	1995 1994	760703. 698031.		446132		114386.
2008	1447742.	1994			430665		95276.
2007	1353125.	1993	682281. 647883.		420452		80490.
2005	1303304.	1992	630376		404838		63674.
2003	1249585.	1991	616878.		382612		52785.
2004	1185324.	1989	601401.		360317		36060.
2003	1141646.	1988	588818.		341896		18939.
2002	1050421.	1987	561528.		314836		17016.
2001	10002298.	1986	542616.		287585		12626.
		2200	0 10 010	,_			

DISP	MEA	NT	SSD		· IV	REI	
S2		.4 YRS.	0.2710	7±10	107	100.00	
	ATED BALANCI		0.2710	STIZ	107	100.00	
			DATAMORG	VIII D	DATAMORO I	VERD DAT	221000
YEAR	BALANCES	YEAR	BALANCES	YEAR			ANCES
2013	2211764.	1999	926478		540975		271096.
2012	2085235.	1998	865866		524774		241568.
2011	1894621.	1997	825316		503222		205391.
2010	1666869.	1996	784909	. 1982	494471	. 1968	169040.
2009	1593496.	1995	753963	. 1981	475308	. 1967	136640.
2008	1519513.	1994	693878	. 1980	458243	. 1966	115142.
2007	1432586.	1993	680716	. 1979	441940	. 1965	95778.
2006	1336405.	1992	648843		430758		80803.
2005	1285385.	1991	633740		414088		63856.
2004	1230895.	1990	622473		390765		52882.
2003	1166328.	1989	609005		367373		36106.
2002	1122824.	1988	598170		347890		18956.
2001	1032244.	1987	572333		319835		17020.
2000	985210.	1986	554550	. 1972	291675	. 1958	12626.
DTOD			000				
DISP	MEAI		SSD	1110	IV	REI	
S3		.8 YRS.	0.3081	5+12	115	100.00	•
	ATED BALANCI		DAT 311000	VEND	DATAMORO 1	,,,,,,,,,,,,,,,,,,,,,,,,,,,,,,,,,,,,,,	211000
YEAR	BALANCES	YEAR	BALANCES	YEAR			ANCES
2013	2217067.	1999	913262		552326		272666.
2012	2088591.	1998	853808		536252		242700.
2011	1895852.	1997	814805		514504	=	206177.
2010	1665865.	1996	776283	. 1982	505281	. 1968	169562.
2009	1590223.	1995	747489	. 1981	485425	. 1967	136970.
2008	1514015.	1994	689745	. 1980	467503	. 1966	115339.
2007	1424981.	1993	679022	. 1979	450237	. 1965	95887.
2006	1326884.	1992	649590	. 1978	438037	. 1964	80859.
2005	1274204.	1991	636836		420345		63882.
2004	1218369.	1990	627737		396031		52893.
2003	1152819.	1989	616180		371712		36109.
2002	1108735.	1988	606941		351386		18957.
2001	1018003.	1987	582340		322585		17020.
2001	971260.	1986	565418		293783		12626.
2000	9/1200.	1900	363416	. 1972	293703	. 1930	12020.
DISP	MEAI	NT	SSD		IV	REI	
S4		.4 YRS.	0.34431	z +1 2	121	.100.00	
	ATED BALANCI		0.54452	J, 12	121	.100.00	
YEAR	BALANCES	YEAR	BALANCES	YEAR	BALANCES Y	YEAR BAL	ANCES
2013	2226114.	1999	901337		564266	•	273294.
2012	2095490.	1998	842507		547919		243080.
2011	1900670.	1997	804757		525611		206393.
2010	1668715.	1996	768068		515598		169678.
2009	1591220.	1995	741586		494776		137027.
2008	1513246.	1994	686485		475771.		115365.
2007	1422495.	1993	678565		457355.		95898.
2006	1322695.	1992	651916	. 1978	443995	. 1964	80863.
2005	1268326.	1991	641758		425182		63883.
2004	1210842.	1990	634936	. 1976	399831	. 1962	52893.
2003	1143754.	1989	625242		374592		36109.
2002	1098342.	1988	617401		353487		18957.
2001	1006614.	1987	593726		324056		17020.
2000	959326.	1986	577283		294768		12626.
				,			

DISP S5		.0 YRS.	SSD 0.3682	E+12	IV 125	REI 100.00	ı
SIMUL	ATED BALANCI						
YEAR	BALANCES	YEAR	BALANCES	YEAR	BALANCES		LANCES
2013	2224597.	1999	888053		569440		273352.
2012	2092592.		. 828938		553304		243102.
2011	1896894.	1997	791482		53110		206401.
2010	1664520.	1996	755773		521013		169680.
2009	1586890.	1995	731006		49987		137028.
2008	1508834.	1994	678284		48030		115365.
2007	1417842.	1993	673176		461150		95898.
2006	1317509.	1992	649416		446966		80863.
2005	1262263.	1991	641843		42734		63883.
2004	1203595.	1990	637026		40129		52893.
2003	1135119.	1989	628676		375500		36109.
2002	1088262.	1988	621619		354012		18957.
2001	995187.	1987	598377		324332		17020.
2000	946792.	1986	582213	. 1972	294900	0. 1958	12626.
DISP	MEA		SSD		IV	REI	
S6		.9 YRS.	0.3822	E+12	128	100.00	l
	ATED BALANCI						T 1176716
YEAR	BALANCES	YEAR	BALANCES	YEAR	BALANCES		LANCES
2013	2224296.	1999	882481		572382		273352.
2012	2091138.	1998	823286		556724	-	243102.
2011	1895449.	1997			534748		206401.
2010	1663661.	1996	749670		524625		169680.
2009	1586567.	1995	725089	_	503284		137028.
2008	1508733.	1994	673617		483305		115365.
2007	1417700.	1993	671004		463465		95898.
2006 2005	1317159. 1261533.	1992 1991	650305 645198		448473 42816		80863. 63883.
2003	1202185.	1990	641460		401669		52893.
2004	1132642.	1989	632861		375650		36109.
2003	1084512.	1988	624927		354059		18957.
2002	990376.	1987	600987		324345		17020.
2001	941402.	1986	584739		294903		12626.
2000			304/39	. 1972	23430.	5. 1936	12020.
DISP			SSD		IV	REI	
SQ	26	.0 YRS.	0.4631	E+12	141	100.00	l
SIMUL	ATED BALANCI						
YEAR	BALANCES	YEAR	BALANCES	YEAR	BALANCES		LANCES
2013	2294389.	1999	936554		595700		273352.
2012	2160630.	1998	881307		573023		243102.
2011	1959376.	1997	838814		554370		206401.
2010	1724207.	1996	805793		53700		169680.
2009	1649192.	1995	789372		510298		137028.
2008	1561039.	1994	744586		486697		115365.
2007	1470501.	1993	743478		46479		95898.
2006	1368655.	1992	713563		448883	•	80863.
2005	1311182.	1991	699180		428260		63883.
2004	1245045.	1990	685219		401684		52893.
2003	1174226.	1989	672075		375652		36109.
2002	1131040.	1988	656690		354059		18957.
2001	1040797.	1987	633244		324345		17020.
2000	990197.	1986	619391	. 1972	294903	3. 1958	12626.

DISP LO	MEAN 32	1 .0 YRS.	SSD 0.1221	E+12	IV 72	REI 86.17	
	ATED BALANCI						
YEAR	BALANCES	YEAR	BALANCES	YEAR	BALANCES	YEAR BA	LANCES
2013	2218190.	1999	941126	. 1985	49582	9. 1971	256487.
2012	2096970:	1998	875934		47894		229652.
2011	1910655.	1997	830358		45737		195827.
2010	1686057.	1996	784613		44928		161472.
2009	1615278.	1995	748138		43138		130743.
2008	1543526.	1994	682383		41613		110653.
2007	1458284.	1993	663660		40214		92468.
2006	1363121.	1992	626469		39370		78465.
2005	1312537.	1991	606418		38008		62288.
2003	1257872.	1990	590697		36001		51906.
2003	1192399.	1989	573327		33997		35543.
2003	1147246.	1988	575327 559187				
					32386		18647.
2001	1054141.	1987	530636		29911		16881.
2000	1003818.	1986	510782	. 1972	27410	6. 1958	1259 <u></u> 6.
DISP	MEA	Ŋ	SSD		IV	REI	
L1	28	.6 YRS.	0.1610	E+12	83	94.78	
SIMUL	ATED BALANCI	ES					
YEAR	BALANCES	YEAR	BALANCES	YEAR	BALANCES	YEAR BA	LANCES
2013	2214150.	1999	937824	. 1985	50881	6. 1971	263396.
2012	2091905.	1998	873481	. 1984	49268	2. 1970	235425.
2011	1905110.	1997	828891	. 1983	47170	7. 1969	200580.
2010	1680597.	1996	784251	. 1982	46400	3. 1968	165339.
2009	1609981.	1995	748990	. 1981	44629	3. 1967	133850.
2008	1538318.	1994	684595	1980	43101	5. 1966	113090.
2007	1453164.	1993	667260	. 1979	41676	2. 1965	94318.
2006	1358119.	1992	• 631466	. 1978	40782		79806.
2005	1307586.	1991	612775		39351		63208.
2004	1252928.	1990	598340		37257		52489.
2003	1187503.	1989	582184		35154		35886.
2002	1142470.	1988	569185		33433		18840.
2001	1049692.	1987	541725		30841		16967.
2000	999858.	1986	522881		28220		12613.
DISP	· MEAI		SSD		IV	REI	
L2		.6 YRS.	0.2080	E+12	94	98.72	
	ATED BALANCI		2222222	****		*****	
YEAR	BALANCES	YEAR	BALANCES	YEAR	BALANCES		LANCES
2013	2213953.	1999	928589		52445		268824.
2012	2089940.	1998	865457		50904		239799.
2011	1901495.	1997	822317		48846		204035.
2010	1675561.	1996	779337		48080		168021.
2009	1603640.	1995	745925		46282		135895.
2008	1530710.	1994	683563		44697		114618.
2007	1444411.	1993	. 668381		43191		95427.
2006	1348420.	1992	. 634794		42195		80583.
2005	1297147.	1991	618315		40647		63728.
2004	1241961.	1990	606028		38428		52814.
2003	1176279.	1989	591899		36195		36074.
2002	1131275.	1988	580752		34343		18944.
2001	1038852.	1987	554929		31622		17017.
2000	989684.	1986	537460	. 1972	28879	3. 1958	12626.

DISP	MEA	1	SSD		IV	RE]	r	
L3		.4 YRS.	0.2587	z+12	105		9.97	
	TED BALANCI		0.23011	3112	105			
YEAR	BALANCES	YEAR	BALANCES	YEAR	BALANCES	YEAR		ANCES
2013	2216903.	1999	919560	. 1985	54043	9. 197	71	271631.
2012	2090622.	1998	857745	. 1984	52505	2. 197	70	241939.
2011	1899996.	1997	816245	1983	50414	0. 196	59	205637.
2010	1672004.	1996	775203		49586			169197.
2009	1598195.	1995	743974		47702			136736.
2008	1523608.	1994	683974		46016			115199.
2007	1435922.	1993	671252.	. 1979	44393	9. 196	65	95811.
2006	1338833.	1992	640135.	. 1978	43273	7. 196	54	80821.
2005	1286758.	1991	626042.	. 1977	41596	1. 196	53	63866.
2004	1231069.	1990	615966.		39246			52888.
2003	1165172.	1989	603788		36884			36108.
2002	1120238.	1988	594261.		34911			18957.
2001	1028173.	1987	569674		32080			17020.
2000	97,9669.	1986	553030.	. 1972	29241	4. 195	58	12626.
DISP	· MEA	1	SSD		VI	RE	<u> </u>	
L4		.6 YRS.	0.3144	7+12	116		0.00	
	TED BALANCI		0.51441	1112	110	100	7.00	
YEAR	BALANCES	YEAR	BALANCES	YEAR	BALANCES	YEAR		ANCES
2013	2217205.	1999	905586	. 1985	55447	8. 197	71	272929.
2012	2088118.	1998	845607.	. 1984	53876	6. 197	70	242875.
2011	1894898.	1997	806372	. 1983	51731	0. 196	59	206289.
2010	1664618.	1996	767956.		50826			169631.
2009	1588829.	1995	739646.		48842			137010.
2008								
	1512514.	1994	682761.		47037			115360.
2007	1423308.	1993	673234.		45285			95897.
2006	1324896.	1992	645237	. 1978	44029	3. 196	54	80863.
2005	1271716.	1991	633995.	. 1977	42219	0. 196	53	63883.
2004	1215188.	1990	626304.	1976	39747	0. 196	52	52893.
2003	1148785.	1989	615914.		37278			36109.
2002	1103740.	1988	607554		35216			18957.
2001	1012017.	1987	583593		32313			17020.
2000	964348.	1986	567159.	. 1972	29416	9. 195	86	12626.
DISP	MEAI	V	SSD		IV	RE]	Γ	
L5	24.	.2 YRS.	0.3493	C+12	122	100	0.00	
	TED BALANCI						-	
YEAR	BALANCES	YEAR	BALANCES	YEAR	BALANCES	YEAR	DAT.	ANCES
2013	_	1999						
	2222710.		894779.		56449			273336.
2012	2091589.	1998	835439.		54862			243099.
2011	1896639.	1997	797276.		52673	2. 196	59	206401.
2010	1664861.	1996	760360.	. 1982	51699	4. 196	58	169680.
2009	1587676.	1995	734001.	. 1981	49629	5. 196	57	137028.
2008	1509987.	1994	679526		47727			115365.
2007	1419419.	1993	672756		45870			95898.
2006	1319679.	1992	647591.		44509			80863.
2005	1265215.	1991	638903		42598			63883.
2004	1207446.	1990	633211.	. 1976	40038			52893.
2003	1139867.	1989	624188.	. 1975	37494	7. 196	51	36109.
2002	1093799.	1988	616678.	. 1974	35371			18957.
2001 -	1001346.	1987	593229.		32419			17020.
2000	953369.	1986	577089		29484			12626.
2000	999909.	T 300	311009.	. 1312	23404	. 130	0	17070.

DISP	MEA	N	SSD		IV	REI	
R1	28	.3 YRS.	0.1816	E+12	88	99.90	
SIMUL	ATED BALANC	ES				•	
YEAR	BALANCES ·	YEAR	BALANCES	YEAR	BALANCES Y		ANCES
2013	. 2204472.	1999	952750		513473.	1971	258342.
2012	2084321.	1998	889380		495566.	1970	231001.
2011	1899558.	1997	845436		472850.	1969	196794.
2010	1676546.	1996	801151		463508.		162141.
2009	1607220.	1995	765959		444317.		131166.
2008	1537135.	1994	701253		427724.	1966	110872.
2007	1453735.	1993	683272		412361.	1965	92535.
2006	1360469.	1992	646595		402566.		78430.
2005	1311790.	1991	626781		387670.		62199.
2004	1259135.	1990	611072		366389.		51802.
2003	1195738.	1989	593511		345216.		35461.
2002	1152715.	1988	579003		328084.		18582.
2001	1061762.		549913		302429.		16821.
2000	1013471.	1986	529322	. 1972	276624.	1958	12568.
DISP	MEA	N	SSD		IV	REI	
. R2		.6 YRS.	0.2472	E+12	103	100.00	
	ATED BALANC						
YEAR	BALANCES	YEAR	BALANCES				ANCES
2013	2208247.	1999	946431		533003.	1971	265123.
2012	2083820.	1998	885423		515179.	1970	236612.
2011	1895326.	1997	844012		492319.		201356.
2010	1669511.	1996	802325		482603.		165807.
2009	1598074.	1995	769721		462822.		134087.
2008	1526221.	1994	707604		445466.	1966	113167.
2007	1441499.	1993	692125		429185.		94294.
2006	1347470.	1992	657751		418317.		79732.
2005	1298522.	1991	640022		402218.		63119.
2004	1245996.	1990	626101		379661.	1962	52409.
2003	1183164.	1989	610019		357176.	1961	35827.
2002 2001	1141100.	1988	596673		338708.		18798.
2001	1051543. 1005061.	1987 1986	568465 548501		311723. 284640.	1959	16939. 12603.
2000	1005061.	1980	346301	. 1972	284640.	1900	12003.
DISP			SSD		IA	REI	
R3		.4 YRS.	0.2992	E+12	113	100.00	
	ATED BALANC	-					
YEAR	BALANCES	YEAR	BALANCES	YEAR		_	ANCES
2013	2216214.	1999	928437		548929.	1971	269999.
2012	2088147.	1998	869572		531468.	1970	240586.
2011	1896030.	1997	830788		508634.	1969	204541.
2010	1666828.	1996	792071		498636.	1968	168326.
2009	1592153. 1517101.	1995	762651		478307.	1967	136057. 114683.
2008		1994	703846		460195.	1966	
2007	1429374.	1993	691672		442989.	1965	95431.
2006 2005	1332689.	1992	660465 645690		431064. 413816.	1964 1963	80554. 63687.
2003	1281498. 1227191.	1991 1990	634420		390070.	1962	52776.
2004	1163154.	1989	620635		366395.	1961	36045.
2003	1120523.	1988	609199		346753.	1960	18923.
2001	1031123.	1987	582513		318641.	1959	17004.
2000	985529.	1986	563686		290500.	1958	12622.
	20000					_ > • •	, , , , , , , , , , , , , , , , , ,

DISF R4		N .5 YRS.	SSD 0.3331	E+12	IV 119	RE	I 0.00	
	ATED BALANC		0.5551	11.12	113	10	0.00	
YEAR	BALANCES	YEAR	BALANCES	YEAR	BALANCES	YEAR	BALZ	NCES
2013	2216167.		905284		55825		71	272377.
2012	2086879.		847255		54160		70	242445.
2012	1893420.	1997	810026		51915		69	205966.
2011			773527					
	1662711.	.1996			50914		68	169398.
2009	1586285.	1995	746867		48849		67	136849.
2008	1509213.		691185		46979		66	115254.
2007	1419246.		682273		45182		65	95831.
2006	1320162.		654265		43902		64	80824.
2005	1266495.	1991	642498		42086		63	63861.
2004	1209763.	1990	633999		39621		62	52881.
2003	1143530.		622751		37165			36103.
2002	1099100.	1988	613606		35118		60	18954.
2001	1008455.	1987	588928	. 1973	32230	8. 19	59	17019.
2000	962269.	1986	571762	. 1972	29348	32. 19	58	12626.
DISP	MEA	N	SSD		IV	RE	I	
R5	24	.1 YRS.	0.3623	E+12	124	10	0.00	
SIMUL	ATED BALANC	ES						
YEAR	BALANCES	YEAR	BALANCES	YEAR	BALANCES	YEAR	BALA	NCES
2013	2224211.	1999	891737	. 1985	56822	8. 19	71	273319.
2012	2093047.	1998	832982	. 1984	55199	5. 19	70	243091.
2011	1898019.		795841		52963		69	206398.
2010	1666022.	1996	760419		51936			169679.
2009	1588485.	1995	735805		49809		67	137028.
2008	1510351.	1994	682910		47850		66	115365.
2007	1419225.	1993	677160		45947		65	95898.
2006	1318766.	1992	652343		44552		64	80863.
2005	1263475.	1991	643505		42621		63	63883.
2004	1204938.	1990	637479		40048			52893.
2003	1136792.	1989	628238		37497		61	36109.
2002	1090406.	1988	620706		35369			18957.
2002	997878.	1987	597276		32416		59	17020.
2001			581049					
2000	950023.	1986	281049	. 1972	29482	2. 19	38	12626.
DISP			SSD	T. 10 '	IV	RE		
01 .CTMII	ATED BALANC	.6 YRS.	0.1116	Ľ+1∠	69	Ö	7.71	
-			DETENDO	WD A D	D3.13.17.00.0	17 T T T	To bo at the	von o
YEAR	BALANCES	YEAR	BALANCES	YEAR	BALANCES	YEAR		NCES
2013	2219386.	1999	947926		49268			251441.
2012	2100158.	1998	882495		47507			225271.
2011	1915722.	1997	836533		45280			192122.
2010	1692052.	1996	790338		44406		68	158373.
2009	1621422.	1995	753372		42563		67	128144.
2008	1549896.	1994	686958		40990		66	108476.
2007	1464879.	1993	667380		39552		65	90678.
2006	1369744.	1992	629309		38682		64	77040.
2005	1319065.	1991	608292		37313		63	61204.
2004	1264430.	1990	591631		35312			51136.
2003	1199037.	1989	573376		33323			35056.
2002	1154049.	1988	558423	. 1974	31740	4. 19	60	18339.
2001	1061077.	1987	529089	. 1973	29305	0. 19	59	16686.
2000	1010698.	1986	508417	. 1972	26850	1. 19	58	12526.

DISP O2	MEA: 35	N .3 YRS.	SSD 0.1087	E+12	68 IV	REI 81.36	
SIMUL	ATED BALANC	ES	•				
YEAR	BALANCES	YEAR	BALANCES	YEAR	BALANCES	YEAR BAL	ANCES
2013	2221326.	1999	945961	. 1985	491818	. 1971	251291.
2012	2101262.	1998	880589	. 1984	474279	. 1970	225150.
2011	1916118.	1997	834697	. 1983	452074	. 1969	192026.
2010	1691847.	1996	788579	. 1982	443398	. 1968	158297.
2009	1620719.	1995	751696	. 1981	425025	. 1967	128085.
2008	1548794.	1994	685366	. 1980	409360	. 1966	108430.
2007	1463464.	1993	665873	. 1979	395033	. 1965	90644.
2006	1368091.	1992	. 627888	. 1978	386390	. 1964 `	77015.
2005	1317238.	1991	606956	. 1977	372750	. 1963	61186.
2004	1262488.	1990	590380	. 1976	352780	. 1962	51125.
2003	1197027.	1989	572207	. 1975	332935		35049.
2002	1152009.	1988	557335	. 1974	317149	. 1960	18335.
2001	1059040.	1987	528079		292834		16684.
2000	1008687.	1986	507482	. 1972	268320	. 1958	12526.
DISP	MEA	N	SSD		IV	REI	
03	46	.8 YRS.	0.8683	E+11	61	70.32	
SIMUL	ATED BALANCE	ES					
YEAR	BALANCES	YEAR	BALANCES	YEAR	BALANCES	YEAR BAL	ANCES
2013	2228244.	1999	940599	. 1985	484023	. 1971	249131.
2012	2107390.	1998	874659	. 1984	466748	. 1970	223369.
2011	1921381.	1997	828250	. 1983	444842	. 1969	190581.
2010	1696069.	1996	781679	. 1982	436502	. 1968	157139.
2009	1623820.	1995	744409	. 1981	418500	. 1967	127164.
2008	1550831.	1994	677734	. 1980	403229	. 1966	107706.
2007	1464478.	1993	657948	. 1979	389319	. 1965	90088.
2006	1368098.	1992	619743	. 1978	381116		76603.
2005	1316285.	1991	598655	. 1977	367937.	1963	60894.
2004	1260655.	1990	582003	. 1976	348433	. 1962	50932.
2003	1194380.	1989	563830	. 1975	329049	1961	34932.
2002	1148620.	1988	549029	. 1974	313720	. 1960	18265.
2001	1054951.	1987	519898	. 1973	289851		16646.
2000	1003933.	1986	499469	. 1972	265758	. 1958	12514.
		•					
DISP	MEA	N	SSD		IV	REI	
04	60	.1 YRS.	0.7861	E+11	58	65.93	
SIMUL	ATED BALANCI	ES		*			
YEAR	BALANCES	YEAR	BALANCES	YEAR	BALANCES	YEAR BAL	ANCES
2013	2227846.	1999	937643	. 1985	480003	. 1971	247912.
2012	2106942.	1998	871526	. 1984	462832	. 1970	222360.
2011	1920841.	1997	824942	. 1983	441049.	. 1969	189761.
2010	1695330.	1996	778208	. 1982	432855.	. 1968	156479.
2009	1622828.	1995	740789	. 1981	415021.	. 1967	126637.
2008	1549609.	1994	673967	. 1980	399935.	. 1966	107291.
2007	1463036.	1993	654044	. 1979	386226.	. 1965	89768.
2006	1366429.	1992	615727	. 1978	378242.	. 1964	76365.
2005	1314395.	1991	594548	. 1977	365297.	. 1963	60725.
2004	1258569.	1990	577838	. 1976	346034.	. 1962	50820.
2003	1192112.	1989	559640		326893.		34864.
2002	1146184.	1988	544846		311808		18225.
2001	1052345.	1987	515747	. 1973	288179	. 1959	16624.
2000	1001149.	1986	495371	. 1972	264317	1958	12507.

DISP	MEA		SSD	T. 10	IV	REI	
SO.5	TED BALANC	.2 YRS.	0.1987	E+12	92	100.	00
	TED BALANC. BALANCES	LS YEAR	DATANCEC	YEAR	BALANCES	YEAR	BALANCES
YEAR 2013	2208744.	1999	BALANCES 943578		51965		
2013	2086175.	1999	880433		50281		
2012	1899223.	1998	836965		48106		
2011	1674848.	1996	793342		47253		
2010	1604664.	1995	758974		45396		
2009	1533608.	1994	695349		43784		
2007	1449231.	1994	678662		42276		
2007	1355144.	1992	643359		41303		
2005	1305725.	1991	625008		39798		
2003	1252270.	1990	610746		37636		
2004	1188111.	1989	594588		35470		
2003	1144372.	1988	581416				
2002	1052893.	1987	553624		31053		
2001	1004360.	1986	534311		28392		
2000	1004300.	1900	224211	. 13/2	20352	r. 1990	12022.
DISP	MEA	N	SSD		IV	REI	
S1.5	26	.0 YRS.	0.2479	E+12	103	100.	00
	TED BALANC	ES					
	BALANCES	YEAR	BALANCES	YEAR	BALANCES	YEAR	BALANCES
2013	2212483.	1999	935025	. 1985	53483	4. 1971	269387.
2012	2087074.	1998	873552	. 1984	51832	7. 1970	
2011	1897604.	1997	831977		49663		
2010	1671020.	1996	790412	. 1982	48790		
2009	1598810.	1995	758212		46891		
2008	1525941.	1994	696816	. 1980	45213	6. 1966	114744.
2007	1440035.	1993	682326		43622		
2006	1344742.	1992	649141	. 1978	42550	9. 1964	80638.
2005	1294438.	1991	632773	. 1977	40935	8. 1963	63760.
2004	1240457.	1990	620317	. 1976	386583	1. 1962	52831.
2003	1176167.	1989	605764	. 1975	36374	0. 1961	36081.
2002	1132696.	1988	593971	. 1974	34479	4. 1960	18947.
2001	1041904.	1987	567321	. 1973	31724	6. 1959	17018.
2000	994422.	1986	548889	. 1972	28955	1. 1958	12626.
DISP	MEA		SSD		IV	REI	
S2.5		.1 YRS.	0.2895	E+12	. 111	100.	00
	TED BALANCI						
	BALANCES	YEAR	BALANCES	YEAR	BALANCES		BALANCES
2013	2214331.	1999	920144		54675		
2012	2086781.	1998	860165		53058		
2011	1895074.	1997	820449		508883		
2010	1666187.	1996	781030		49986		
2009	1591658.	1995	751187		48033		
2008	1516573.	1994	692281		46282		
2007	1428605.	1993	680327		44602		
2006	1331492.	1992	649657		43432		
2005	1279676.	1991	635696		. 41714		
2004	1224567.	1990	625474		39333:		
2003	1159572.	1989	612910		36948:		
2002	1115843.	1988	602827		34958		
2001	1025253.	1987	577554		321163		
2000	978441.	1986	560137	. 1972	29269	0. 1958	12626.

DISP	MEAI	N .2 YRS.	SSD 0.1409	ធ±12	IV 77	REI 90.75	
	ATED BALANCI		0.1405	012	,,	30.73	
YEAR	BALANCES	YEAR	BALANCES	YEAR	BALANCES	YEAR BA	LANCES
2013	2217239.	1999	940556		50269		259767.
2012	2095540.	1998	875774		48610		232383.
2011	1908991.	1997	830670		46475		198067.
2010	1684418.	1996	785449		45677		163288.
2009	1613700.	1995	749545		43889		132196.
2008	1541978.	1994	684426		42356		111788.
2007	1456768.	1993	666347		40938		93326.
2006	1361657.	1992	629801		40064		79084.
2005	1311100.	1991	610373		38664		62712.
2004	1256448.	1990	595236		36612		52174.
2003	1191013.	1989	578412		34556		35700.
2002	1145933.	1988	564777	. 1974	32890	0. 1960	18735.
2001	1053000.	1987	536703	. 1973	30356	5. 1959	16920.
2,000	1002924.	1986	517280	. 1972	27796	8. 1958	12604.
DISP	MEA		SSD	40	IV	REI	
L1.		.6 YRS.	0.1844	E+12	89	97.05	
	ATED BALANCI						
YEAR	BALANCES	YEAR	BALANCES	YEAR	BALANCES		LANCES
2013	2213401.	1999	933672		516848		265952.
2012	2090296.	1998	870007		500982		237480.
2011	1902708.	1997	826204	. 1983	480113		202200.
2010	1677533.	1996	782446	. 1982	47235	5. 1968	166596.
2009	1606327.	1995	748150	. 1981	454442	2. 1967	134808.
2008	1534109.	1994	684795	. 1980	438830	0. 1966	113807.
2007	1448473.	1993	668543	. 1979	424133	3. 1965	94839.
2006	1353054.	1992	633842	. 1978	414660	0. 1964	80172.
2005	1302255.	1991	616227	. 1977	399753	3. 1963	63453.
2004	1247440.	1990	602820	. 1976	378193	3. 1962	52643.
2003	1181993.	1989	587614	. 1975	35651	6. 1961	35975.
2002	1137077.	1988	575463		33866:		18890.
2001	1044571.	1987	548733		31211		16991.
2000	995158.	1986	530480		285319		12619.
DISP	MEA	N	SSD		IV	REI	
L2.	5 26	.2 YRS.	0.2331	E+12	100	99.45	
SIMUL	ATED BALANCI	ΞS					
YEAR	BALANCES	YEAR	BALANCES	YEAR	BALANCES	YEAR BA	LANCES
2013	2220168.	1999	927578	. 1985	533810	0. 1971	270206.
2012	2094779.	1998	865090	. 1984	51818	5. 1970	240849.
2011	1905044.	1997	822745	. 1983	497230	0. 1969	204819.
2010	1677921.	1996	780693	. 1982	489080	D. 1968	168595.
2009	1604928.	1995	748310		47050		136305.
2008	1531067.	1994	687039		454013		114900.
2007	1443990.	1993	672966		438249		95613.
2006	1347380.	1992	640460		427563		80698.
2005	1295645.	1991	624989		41135		63794.
2003	1240154.	1990	613594		388448		52849.
2003	1174320.	1989	600205		365430		36090.
2002	1129315.	1988	589619		34627		18950.
2001	1037047.	1987	564159		31850		17019.
2000	988193.	1986	546849		290582		12626.
	2.0230.	-500	010019		25050.		

DISP	MEA	Ŋ	SSD		IV	REI	
R1.	5 27	.5 YRS.	0.2147	C+12	96	100.	00
SIMUL	ATED BALANCI	ES	·				
YEAR	BALANCES	YEAR	BALANCES	YEAR	BALANCES	YEAR	BALANCES
2013	2209684.	1999	953338	. 1985	52409	6. 1971	261711.
2012	2087368.	1998	891016	. 1984	506079	9. 1970	233783.
2011	1900755.	1997	848174.	. 1983	483156	6. 1969	199053.
2010	1676388.	1996	804998	. 1982	473509	9. 1968	163953.
2009	1606082.	1995	770890.	. 1981	453922	2. 1967	132607.
2008	1535205.	1994	707251.	1980	436863	1. 1966	112002.
2007	1451245.	1993	690283	. 1979	420968	3. 1965	93400.
2006	1357698.	1992	654515	. 1978	410578	3. 1964	
2005	1308974.	1991	635501.	. 1977	395033	3. 1963	
2004	1256453.	1990	620448.	. 1976	373078	3. 1962	52099.
2003	1193380.	1989	603398	. 1975	351223		
2002	1150846.	1988	589255.	1974	333401	L. 1960	18688.
2001	1060564.	1987	560404.	•	307067		
2000	1013114.	1986	539939.		280615		
DISP	MEA	1	SSD		IV -	REI	
R2.	5 25	.9 YRS.	0.2736	5+12	108	100.	00
SIMUL	ATED BALANCI						
YEAR	BALANCES	YEAR	BALANCES	YEAR	BALANCES	YEAR	BALANCES
2013	2208623.	1999	935944.		540520		267461.
2012	2082412.	1998	876210.		522887		•
2011	1892147.	1997	836290.	1983	500053	3. 1969	202886.
2010	1664692.	1996	796240.		490213		
2009	1591711.	1995	765353.		470180	0. 1967	135034.
-2008	1518358.	1994	704994.		452472		
2007	1432260.	1993	691247.	1979	435756	5. 1965	94842.
2006	1337055.	1992	658519.		424391		
2005	1287164.	1991	642314.		407750		
2004	1233948.	1990	629752.		384630		
2003	1170735.	1989	614842.		361582		
2002	1128624.	1988	602466.		342556		
2001	1039386.	1987	575029		315035		
2000	993583.	1986	555640.		287448		
	,,,,,,,,,,,,,,,,,,,,,,,,,,,,,,,,,,,,,,,	2300	0000101		20,110	. 1500	12012.
S0	28.0 YRS	. 0.	1728E+12	86	11	99.95	
S0.5	27.2 YRS		1987E+12	92	10	100.00	
2010				-		200.00	
L0	32.0 YRS	0.	1221E+12	72	13	86.17	•
L0.5	30.2 YRS		1409E+12	77	12	90.75	
	5512 110				***	20.73	
R1	28.3 YRS.	. O = 1	1816E+12	88	11	99.90	
R1.5	27.5 YRS		2147E+12	96	10	100.00	
			- ·				

Shelby Energy Cooperative August 2, 2014

CARRIERS - 030 Shelby Energy Cooperative

ACCOUNT - 371 Installations on Customers' Premises

- ACCOUNT CONTROL INFORMATION -

EARLIEST ADDITION = 1958 LATEST ADDITION = 2013 EARLIEST BALANCE = 1958 LATEST BALANCE = 2013

EARLIEST RETIREMENT = 1958 LATEST RETIREMENT = 2013 INPUT = ADD & RET

SIMULATED PLANT RECORD ANALYSIS SIMULATED BALANCE METHOD

Shelby Energy Cooperative August 2, 2014

magao c 2,

CARRIERS - 030 Shelby Energy Cooperative ACCOUNT - 371 Installations on Customers' Premises

ANALYSIS BAND = 1958 THRU 2013 INCREMENT = 1

CURVE	IV	CI	REI
SO - 28.0	86	11	99.95
S0.5 - 27.2	92	10	100.00
S1 - 26.6	98	10	100.00
S1.5 - 26.0	103	9	100.00
S2 - 25.4	107	9	100.00
S2.5 - 25.1	111	9	100.00
S3 - 24.8	115	8	100.00
S4 - 24.4	121	8	100.00
S5 - 24.0	125	8	100.00
S6 - 23.9	128	7	100.00
SQ - 26.0	141	7	100.00
~			
LO - 32.0	72	13 ·	86.17
L0.5 - 30.2	77	12	90.75
L1 - 28.6	83	12	94.78
L1.5 - 27.6	89	11	97.05
L2 - 26.6	94	10	98.72
L2.5 - 26.2	100	10	99.45
L3 - 25.4	105	9	99.97
L4 - 24.6	116	8	100.00
L5 - 24.2	122	8	100.00
R1 - 28.3	88	11	99.90
R1.5 - 27.5	96	10	100.00
R2 - 26.6	103	9	100.00
R2.5 - 25.9	108	9	100.00
R3 - 25.4	113	8	100.00
R4 - 24.5	119	8	100.00
R5 - 24.1	124	8	100.00
01 - 31.6	69	14	87.71
02 - 35.3	68	14	81.36
03 - 46.8	. 61	16	70.32
04 - 60.1	58	17	65.93
0.1	50	Δ,	00.55

```
August 2, 2014
 ХХХù
                                                                (X) CURVE OVERLAP
95! XXXXù
                                                                (ù) SO 28.0
90!
     XXXX+.
                                                                (+) LO 32.0
85!
           ++XXX
                                                                (*) R1 28.3
80!
              ++XX*
75!
                  +XXX*
70!
                    ++XX*
                       +XX*
65!
60!
                         +XX*
55!
                            XXX
50!
                               ùXX
45!
                                 ùXX+
40!
                                   ùXX++
35!
                                     ùX*++++
30!
                                       ùX* +++
                                         ùXù
                                            *XX
15!
                                               XXù
                                                         ++++
10!
5!
                                                    *XXXù
 0.1 ----! ----! *XXXX----! ----! ----! ----! ----! ----! ----! ----! ----! ----! ----! ----! ----! ----! ----!
 00+ 05+ 10+ 15+ 20+ 25+ 30+ 35+ 40+ 45+ 50+ 55+ 60+ 65+ 70+ 75+
```

Shelby Energy Cooperative August 2, 2014

CARRIERS

030 Shelby Energy Cooperative373 Street Lighting & Signal Systems ACCOUNT -

- ACCOUNT CONTROL INFORMATION -

EARLIEST ADDITION = 1953 LATEST ADDITION = 2013

EARLIEST BALANCE = 2001 LATEST BALANCE = 2013 EARLIEST RETIREMENT = 2001 LATEST RETIREMENT = 2012 INPUT = ADD & RET

Shelby Energy Cooperative August 2, 2014

CARRIERS -

030 Shelby Energy Cooperative373 Street Lighting & Signal Systems ACCOUNT

UNWIT	BIS BAND =	2001 T	HRU 2013		INCREMENT	r = 1	
DISP	MEAN	J	SSD		TV	RET	
S0	9.	.6 YRS.	0.27231	E+1.0	IV 340	100.00	
	ATED BALANCE	ES			3.5		•
	BALANCES	YEAR	BALANCES	YEAR	BALANCES Y	CAR BAL	ANCES
2013	49076.	2009	60906	. 2005	46417.	2001	30666.
2012	51296.	2008	65393.	2004	40363.	. 0	0.
2011	53815.	2007	53973.	. 2003	36740.	0	· 0.
2010	59060.	2006	45840.	. 2002	46417. 40363. 36740. 28887.	0	0.
DISP	MEAN	Ŋ	SSD		·IA	REI	
S1	· 9.	.4 YRS.	0.3030	E+10	· IV 359	100.00	
SIMUL	ATED BALANCE	ES					
YEAR	BALANCES	YEAR	BALANCES	YEAR	BALANCES YE	EAR BAL	ANCES
2013	47814.	2009	61880.	. 2005	47645.	2001	31123.
2012	50696.	2008	66566.	. 2004	41455.	0	0.
2011	53865.	2007	55244.	. 2003	37658.	0	0.
2010	59642.	2006	47151.	. 2002	47645. 41455. 37658. 29615.	0	0.
DISP	MEAN	4	SSD		IV 375	REI	
S2	9.	.2 YRS.	0.3312	5+10	375	100.00	
	ATED BALANCE						
YEAR							****
1011/	BALANCES	YEAR	BALANCES	YEAR	BALANCES YE	EAR BAL	ANCES
2013	47282.	YEAR 2009	BALANCES 62318.	YEAR 2005	BALANCES YE	2001	ANCES 31050.
2013	47282. 50411.	YEAR 2009 2008	62318. 67413.	YEAR 2005 2004	BALANCES YE 49082. 42635.	EAR BAL 2001 0	ANCES 31050.
2013 2012 2011	47282. 50411. 53776.	YEAR 2009 2008 2007	62318. 67413. 56494.	YEAR 2005 2004 2003	BALANCES YE 49082. 42635. 38422.	EAR BAL 2001 0 0	ANCES 31050. 0.
2013 2012 2011 2010	47282. 50411. 53776. 59772.	YEAR 2009 2008 2007 2006	BALANCES 62318. 67413. 56494. 48620.	YEAR 2005 2004 2003 2002	BALANCES YE 49082. 42635. 38422. 29914.	EAR BAL 2001 0 0 0	ANCES 31050. 0. 0.
2013 2012 2011 2010	47282. 50411. 53776. 59772.	2009 2008 2007 2006	62318. 67413. 56494. 48620.	2005 2004 2003 2002	49082. 42635. 38422. 29914.	2001 0 0 0	ANCES 31050. 0. 0.
2013 2012 2011 2010	47282. 50411. 53776. 59772.	2009 2008 2007 2006	62318. 67413. 56494. 48620.	2005 2004 2003 2002	49082. 42635. 38422. 29914.	2001 0 0 0	ANCES 31050. 0. 0.
2013 2012 2011 2010 DISP S3 SIMULA	47282. 50411. 53776. 59772. MEAN 9. ATED BALANCE	2009 2008 2007 2006 N .1 YRS.	62318. 67413. 56494. 48620. SSD 0.3530E	2005 2004 2003 2002	49082. 42635. 38422. 29914. IV 387	2001 0 0 0 REI 100.00	31050. 0. 0.
2013 2012 2011 2010 DISP S3 SIMULF YEAR	47282. 50411. 53776. 59772. MEAN 9. ATED BALANCE BALANCES	2009 2008 2007 2006 N .1 YRS. ES YEAR	62318. 67413. 56494. 48620. SSD 0.3530E	2005 2004 2003 2002 E+10	49082. 42635. 38422. 29914. IV 387 BALANCES YE	2001 0 0 0 REI 100.00	31050. 0. 0. 0.
2013 2012 2011 2010 DISP S3 SIMULA YEAR 2013	47282. 50411. 53776. 59772. MEAN 9. ATED BALANCES BALANCES 47113	2009 2008 2007 2006 N .1 YRS. ES YEAR 2009	62318. 67413. 56494. 48620. SSD 0.3530E BALANCES	2005 2004 2003 2002 E+10 YEAR 2005	49082. 42635. 38422. 29914. IV 387 BALANCES YE	2001 0 0 0 REI 100.00	31050. 0. 0. 0.
2013 2012 2011 2010 DISP S3 SIMULA YEAR 2013	47282. 50411. 53776. 59772. MEAN 9. ATED BALANCES BALANCES 47113	2009 2008 2007 2006 N .1 YRS. ES YEAR 2009	62318. 67413. 56494. 48620. SSD 0.3530E BALANCES	2005 2004 2003 2002 E+10 YEAR 2005	49082. 42635. 38422. 29914. IV 387 BALANCES YE	2001 0 0 0 REI 100.00	31050. 0. 0. 0.
2013 2012 2011 2010 DISP S3 SIMULA YEAR 2013	47282. 50411. 53776. 59772. MEAN 9. ATED BALANCES BALANCES 47113	2009 2008 2007 2006 N .1 YRS. ES YEAR 2009	62318. 67413. 56494. 48620. SSD 0.3530E BALANCES	2005 2004 2003 2002 E+10 YEAR 2005	49082. 42635. 38422. 29914. IV 387 BALANCES YE	2001 0 0 0 REI 100.00	31050. 0. 0. 0.
2013 2012 2011 2010 DISP S3 SIMULA YEAR 2013	47282. 50411. 53776. 59772. MEAN 9. ATED BALANCES BALANCES 47113	2009 2008 2007 2006 N .1 YRS. ES YEAR 2009	62318. 67413. 56494. 48620. SSD 0.3530E BALANCES	2005 2004 2003 2002 E+10 YEAR 2005	49082. 42635. 38422. 29914. IV 387 BALANCES YE	2001 0 0 0 REI 100.00	31050. 0. 0. 0.
2013 2012 2011 2010 DISP S3 SIMULF YEAR 2013 2012 2011 2010	47282. 50411. 53776. 59772. MEAN 9. ATED BALANCES 47113. 50175. 53246. 59120.	2009 2008 2007 2006 N .1 YRS. ES YEAR 2009 2008 2007 2006	62318. 67413. 56494. 48620. SSD 0.3530E BALANCES 61866. 67586. 57281. 49927.	2005 2004 2003 2002 E+10 YEAR 2005 2004 2003 2002	49082. 42635. 38422. 29914. IV 387 BALANCES YE 50502. 43708. 38863. 29755.	2001 0 0 0 REI 100.00 EAR BAL 2001 0	31050. 0. 0. 0.
2013 2012 2011 2010 DISP S3 SIMULF YEAR 2013 2012 2011 2010	47282. 50411. 53776. 59772. MEAN 9. ATED BALANCES 47113. 50175. 53246. 59120.	2009 2008 2007 2006 N .1 YRS. ES YEAR 2009 2008 2007 2006	62318. 67413. 56494. 48620. SSD 0.3530E BALANCES 61866. 67586. 57281. 49927.	2005 2004 2003 2002 E+10 YEAR 2005 2004 2003 2002	49082. 42635. 38422. 29914. IV 387 BALANCES YE 50502. 43708. 38863. 29755.	2001 0 0 0 REI 100.00 EAR BAL 2001 0	31050. 0. 0. 0.
2013 2012 2011 2010 DISP S3 SIMULF YEAR 2013 2012 2011 2010	47282. 50411. 53776. 59772. MEAN 9. ATED BALANCES 47113. 50175. 53246. 59120. MEAN 8.	2009 2008 2007 2006 N.1 YRS. ES YEAR 2009 2008 2007 2006 N.9 YRS.	62318. 67413. 56494. 48620. SSD 0.3530E BALANCES 61866. 67586. 57281. 49927.	2005 2004 2003 2002 E+10 YEAR 2005 2004 2003 2002	49082. 42635. 38422. 29914. IV 387 BALANCES YE	2001 0 0 0 REI 100.00 EAR BAL 2001 0	31050. 0. 0. 0.
2013 2012 2011 2010 DISP S3 SIMUL# YEAR 2013 2012 2011 2010 DISP S4 SIMUL#	47282. 50411. 53776. 59772. MEAN 9. ATED BALANCES 47113. 50175. 53246. 59120. MEAN 8. ATED BALANCE	2009 2008 2007 2006 N.1 YRS. ES YEAR 2009 2008 2007 2006 N.9 YRS.	62318. 67413. 56494. 48620. SSD 0.3530E BALANCES 61866. 67586. 57281. 49927. SSD 0.3735E	2005 2004 2003 2002 E+10 YEAR 2005 2004 2003 2002	49082. 42635. 38422. 29914. IV 387 BALANCES YE 50502. 43708. 38863. 29755. IV 399	2001 0 0 0 REI 100.00 EAR BAL 2001 0 0 0	31050. 0. 0. 0. ANCES 30565. 0. 0.
2013 2012 2011 2010 DISP S3 SIMUL# YEAR 2013 2012 2011 2010 DISP S4 SIMUL# YEAR	47282. 50411. 53776. 59772. MEAN 9. ATED BALANCES 47113. 50175. 53246. 59120. MEAN 8. ATED BALANCE	2009 2008 2007 2006 N.1 YRS. ES YEAR 2009 2008 2007 2006 N.9 YRS. ES	62318. 67413. 56494. 48620. SSD 0.3530E BALANCES 61866. 67586. 57281. 49927. SSD 0.3735E	2005 2004 2003 2002 E+10 YEAR 2005 2004 2003 2002 E+10	49082. 42635. 38422. 29914. IV 387 BALANCES YE 50502. 43708. 38863. 29755. IV 399	2001 0 0 0 REI 100.00 CAR BAL 2001 0 0 0 REI 100.00	31050. 0. 0. 0. 0. ANCES 30565. 0. 0.
2013 2012 2011 2010 DISP S3 SIMUL# YEAR 2013 2012 2011 2010 DISP S4 SIMUL# YEAR	47282. 50411. 53776. 59772. MEAN 9. ATED BALANCES 47113. 50175. 53246. 59120. MEAN 8. ATED BALANCE	2009 2008 2007 2006 N.1 YRS. ES YEAR 2009 2008 2007 2006 N.9 YRS. ES	62318. 67413. 56494. 48620. SSD 0.3530E BALANCES 61866. 67586. 57281. 49927. SSD 0.3735E	2005 2004 2003 2002 E+10 YEAR 2005 2004 2003 2002 E+10	49082. 42635. 38422. 29914. IV 387 BALANCES YE 50502. 43708. 38863. 29755. IV 399	2001 0 0 0 REI 100.00 CAR BAL 2001 0 0 0 REI 100.00	31050. 0. 0. 0. 0. ANCES 30565. 0. 0.
2013 2012 2011 2010 DISP S3 SIMUL# YEAR 2013 2012 2011 2010 DISP S4 SIMUL# YEAR	47282. 50411. 53776. 59772. MEAN 9. ATED BALANCES 47113. 50175. 53246. 59120. MEAN 8. ATED BALANCE	2009 2008 2007 2006 N.1 YRS. ES YEAR 2009 2008 2007 2006 N.9 YRS. ES	62318. 67413. 56494. 48620. SSD 0.3530E BALANCES 61866. 67586. 57281. 49927. SSD 0.3735E	2005 2004 2003 2002 E+10 YEAR 2005 2004 2003 2002 E+10	49082. 42635. 38422. 29914. IV 387 BALANCES YE 50502. 43708. 38863. 29755. IV 399	2001 0 0 0 REI 100.00 CAR BAL 2001 0 0 0 REI 100.00	31050. 0. 0. 0. 0. ANCES 30565. 0. 0.
2013 2012 2011 2010 DISP S3 SIMUL# YEAR 2013 2012 2011 2010 DISP S4 SIMUL# YEAR	47282. 50411. 53776. 59772. MEAN 9. ATED BALANCES 47113. 50175. 53246. 59120. MEAN 8. ATED BALANCE	2009 2008 2007 2006 N.1 YRS. ES YEAR 2009 2008 2007 2006 N.9 YRS. ES	62318. 67413. 56494. 48620. SSD 0.3530E BALANCES 61866. 67586. 57281. 49927. SSD 0.3735E	2005 2004 2003 2002 E+10 YEAR 2005 2004 2003 2002 E+10	49082. 42635. 38422. 29914. IV 387 BALANCES YE 50502. 43708. 38863. 29755. IV 399	2001 0 0 0 REI 100.00 CAR BAL 2001 0 0 0 REI 100.00	31050. 0. 0. 0. 0. ANCES 30565. 0. 0.

DISP S5	MEAN 8.9 YRS.	SSD 0.3894E+	10	IV 407	REI 100.00	
SIMULATED	BALANCES					•
YEAR BAL	ANCES YEAR	BALANCES Y	EAR	BALANCES YE	AR BAL	ANCES
2.013	46849. 2009	58681.	2005	53274.	2001	29603.
2012	50473. 2008	65325.	2004	44869.	0	0.
2011	53656. 2007	59052.	2003	39157.	0	0.
2010	46849. 2009 50473. 2008 53656. 2007 57899. 2006	53814.	2002	29486.	0	0.
DISP	MEAN 8.9 YRS.	SSD		IV	REI	
S 6	8.9 YRS.	0.4017E+	10	413	100.00	
SIMULATED	BALANCES					
YEAR BAL	ANCES YEAR	BALANCES Y	EAR	BALANCES YE	AR BAL	ANCES
2013	46353. 2009 50271. 2008 54477. 2007 58035. 2006	57586.	2005	53473.	2001	29566.
2012	50271. 2008	62718.	2004	44774.	0	0.
2011	54477. 2007	60440.	2003	39205.	0	0.
						0.
DISP	MEAN 9.6 YRS.	SSD		IV	REI	
SQ	9.6 YRS.	0.4495E+	10	437	100.00	
SIMULATED	BALANCES					
YEAR BAL	ANCES YEAR	BALANCES Y	EAR	BALANCES YE	AR BAL	ANCES
2013	54009. 2009 60495. 2008 57539. 2007 61724. 2006	58681.	2005	53471.	2001	29566.
2012	60495. 2008	83190.	2004	45499.	0	0.
2011	5/539. 2007	6///1.	2003	39466.	Û	0.
2010	61724. 2006	56089.	2002	29566.	U	0.
DISP	MEAN	SSD		IV	REI	
DISP LO	MEAN 10.4 YRS.	SSD 0.2479E+	10	IV 325	REI 100.00	
SIMULATED	BALANCES					
SIMULATED YEAR BAL	BALANCES ANCES YEAR	BALANCES Y	EAR	BALANCES YE	AR BAL	ANCES
SIMULATED YEAR BAL	BALANCES ANCES YEAR	BALANCES Y	EAR	BALANCES YE	AR BAL	ANCES 29925.
SIMULATED YEAR BAL	BALANCES ANCES YEAR	BALANCES Y	EAR	BALANCES YE	AR BAL	ANCES 29925. 0.
SIMULATED YEAR BAL	BALANCES ANCES YEAR	BALANCES Y	EAR	BALANCES YE	AR BAL	ANCES 29925. 0.
SIMULATED YEAR BAL 2013 2012 2011 2010	BALANCES ANCES YEAR 50046. 2009 51431. 2008 53284. 2007 58103. 2006	BALANCES YE 59781. 64310. 52910. 44726.	EAR 2005 2004 2003 2002	BALANCES YE 45304. 39303. 35766. 28000.	AR BAL 2001 0 . 0	29925. 0. 0. 0.
SIMULATED YEAR BAL 2013 2012 2011 2010	BALANCES ANCES YEAR 50046. 2009 51431. 2008 53284. 2007 58103. 2006	BALANCES YE 59781. 64310. 52910. 44726.	EAR 2005 2004 2003 2002	BALANCES YE 45304. 39303. 35766. 28000.	AR BAL 2001 0 . 0	29925. 0. 0. 0.
SIMULATED YEAR BAL 2013 2012 2011 2010 DISP L1	BALANCES ANCES YEAR 50046. 2009 51431. 2008 53284. 2007 58103. 2006 MEAN 9.8 YRS.	BALANCES YI 59781. 64310. 52910. 44726. SSD 0.2767E+	EAR 2005 2004 2003 2002	BALANCES YE 45304. 39303. 35766. 28000.	AR BAL 2001 0 . 0	29925. 0. 0. 0.
SIMULATED YEAR BAL 2013 2012 2011 2010 . DISP L1 SIMULATED	BALANCES ANCES YEAR 50046. 2009 51431. 2008 53284. 2007 58103. 2006 MEAN 9.8 YRS. BALANCES	BALANCES YI 59781. 64310. 52910. 44726. SSD 0.2767E+	EAR 2005 2004 2003 2002	BALANCES YE 45304. 39303. 35766. 28000. IV 343	AR BALZ 2001 0 0 0 0 REI 100.00	29925. 0. 0. 0.
SIMULATED YEAR BAL 2013 2012 2011 2010 DISP L1 SIMULATED YEAR BAL	BALANCES ANCES YEAR 50046. 2009 51431. 2008 53284. 2007 58103. 2006 MEAN 9.8 YRS. BALANCES ANCES YEAR	BALANCES YI 59781. 64310. 52910. 44726. SSD 0.2767E+:	EAR 2005 2004 2003 2002	BALANCES YE 45304. 39303. 35766. 28000. IV 343 BALANCES YE	AR BALZ 2001 0 0 0 REI 100.00 AR BALZ	29925. 0. 0. 0.
SIMULATED YEAR BAL 2013 2012 2011 2010 DISP L1 SIMULATED YEAR BAL	BALANCES ANCES YEAR 50046. 2009 51431. 2008 53284. 2007 58103. 2006 MEAN 9.8 YRS. BALANCES ANCES YEAR	BALANCES YI 59781. 64310. 52910. 44726. SSD 0.2767E+:	EAR 2005 2004 2003 2002	BALANCES YE 45304. 39303. 35766. 28000. IV 343 BALANCES YE	AR BALZ 2001 0 0 0 REI 100.00 AR BALZ	29925. 0. 0. 0.
SIMULATED YEAR BAL 2013 2012 2011 2010 DISP L1 SIMULATED YEAR BAL	BALANCES ANCES YEAR 50046. 2009 51431. 2008 53284. 2007 58103. 2006 MEAN 9.8 YRS. BALANCES	BALANCES YI 59781. 64310. 52910. 44726. SSD 0.2767E+:	EAR 2005 2004 2003 2002	BALANCES YE 45304. 39303. 35766. 28000. IV 343 BALANCES YE	AR BALZ 2001 0 0 0 REI 100.00 AR BALZ	29925. 0. 0. 0.
SIMULATED YEAR BAL 2013 2012 2011 2010 DISP L1 SIMULATED YEAR BAL 2013 2012 2011	BALANCES ANCES YEAR 50046. 2009 51431. 2008 53284. 2007 58103. 2006 MEAN 9.8 YRS. BALANCES ANCES YEAR 48623. 2009 50784. 2008 53349. 2007	BALANCES YELD STATE OF THE PROPERTY OF THE PRO	EAR 2005 2004 2003 2002 10 EAR 2005 2004 2003	BALANCES YE 45304. 39303. 35766. 28000. IV 343 BALANCES YE 46338. 40388. 36905.	AR BALZ 2001 0 0 0 REI 100.00 AR BALZ	29925. 0. 0. 0.
SIMULATED YEAR BAL 2013 2012 2011 2010 DISP L1 SIMULATED YEAR BAL 2013 2012	BALANCES ANCES YEAR 50046. 2009 51431. 2008 53284. 2007 58103. 2006 MEAN 9.8 YRS. BALANCES ANCES YEAR 48623. 2009 50784. 2008 53349. 2007	BALANCES YELL STATE OF THE PROPERTY OF THE PRO	EAR 2005 2004 2003 2002 10 EAR 2005 2004 2003	BALANCES YE 45304. 39303. 35766. 28000. IV 343 BALANCES YE 46338. 40388. 36905.	AR BALE 2001 0 0 0 REI 100.00 AR BALE 2001 0	29925. 0. 0. 0. 4NCES 30820. 0.
SIMULATED YEAR BAL 2013 2012 2011 2010 DISP L1 SIMULATED YEAR BAL 2013 2012 2011 2010 DISP	BALANCES ANCES YEAR 50046. 2009 51431. 2008 53284. 2007 58103. 2006 MEAN 9.8 YRS. BALANCES ANCES YEAR 48623. 2009 50784. 2008 53349. 2007 58662. 2006 MEAN	BALANCES YI 59781. 64310. 52910. 44726. SSD 0.2767E+: BALANCES YI 60589. 65142. 53794. 45722.	EAR 2005 2004 2003 2002 10 EAR 2005 2004 2003 2002	BALANCES YE 45304. 39303. 35766. 28000. IV 343 BALANCES YE 46338. 40388. 36905. 29130.	AR BALE 2001 0 0 0 REI 100.00 AR BALE 2001 0 0 REI	29925. 0. 0. 0. ANCES 30820. 0.
SIMULATED YEAR BAL 2013 2012 2011 2010 DISP L1 SIMULATED YEAR BAL 2013 2012 2011 2010 DISP L2	BALANCES ANCES YEAR 50046. 2009 51431. 2008 53284. 2007 58103. 2006 MEAN 9.8 YRS. BALANCES ANCES YEAR 48623. 2009 50784. 2008 53349. 2007 58662. 2006 MEAN 9.4 YRS.	BALANCES YELL STATE OF THE PROPERTY OF THE PRO	EAR 2005 2004 2003 2002 10 EAR 2005 2004 2003 2002	BALANCES YE 45304. 39303. 35766. 28000. IV 343 BALANCES YE 46338. 40388. 36905. 29130.	AR BALE 2001 0 0 0 REI 100.00 AR BALE 2001 0 0	29925. 0. 0. 0. ANCES 30820. 0.
SIMULATED YEAR BAL 2013 2012 2011 2010 DISP L1 SIMULATED YEAR BAL 2013 2012 2011 2010 DISP L2 SIMULATED	BALANCES ANCES YEAR 50046. 2009 51431. 2008 53284. 2007 58103. 2006 MEAN 9.8 YRS. BALANCES ANCES YEAR 48623. 2009 50784. 2008 53349. 2007 58662. 2006 MEAN 9.4 YRS. BALANCES	BALANCES YI 59781. 64310. 52910. 44726. SSD 0.2767E+: BALANCES YI 60589. 65142. 53794. 45722. SSD 0.3078E+:	EAR 2005 2004 2003 2002 10 EAR 2005 2004 2003 2002	BALANCES YE 45304. 39303. 35766. 28000. IV 343 BALANCES YE 46338. 40388. 36905. 29130. IV 362	AR BALE 2001 0 0 0 REI 100.00 AR BALE 2001 0 0 REI 100.00	29925. 0. 0. 0. 0. ANCES 30820. 0. 0.
SIMULATED YEAR BAL 2013 2012 2011 2010 DISP L1 SIMULATED YEAR BAL 2013 2012 2011 2010 DISP L2 SIMULATED YEAR BAL	BALANCES ANCES YEAR 50046. 2009 51431. 2008 53284. 2007 58103. 2006 MEAN 9.8 YRS. BALANCES ANCES YEAR 48623. 2009 50784. 2008 53349. 2007 58662. 2006 MEAN 9.4 YRS. BALANCES ANCES YEAR	BALANCES YI 59781. 64310. 52910. 44726. SSD 0.2767E+: BALANCES YI 60589. 65142. 53794. 45722. SSD 0.3078E+:	EAR 2005 2004 2003 2002 10 EAR 2005 2004 2003 2002	BALANCES YE 45304. 39303. 35766. 28000. IV 343 BALANCES YE 46338. 40388. 36905. 29130. IV 362 BALANCES YE	AR BALE 2001 0 0 0 REI 100.00 AR BALE 2001 0 0 REI 100.00 REI 100.00	29925. 0. 0. 0. ANCES 30820. 0. 0.
SIMULATED YEAR BAL 2013 2012 2011 2010 DISP L1 SIMULATED YEAR BAL 2013 2012 2011 2010 DISP L2 SIMULATED YEAR BAL 2013	BALANCES ANCES YEAR 50046. 2009 51431. 2008 53284. 2007 58103. 2006 MEAN 9.8 YRS. BALANCES ANCES YEAR 48623. 2009 50784. 2008 53349. 2007 58662. 2006 MEAN 9.4 YRS. BALANCES ANCES YEAR 47199. 2009	BALANCES YI 59781. 64310. 52910. 44726. SSD 0.2767E+: BALANCES YI 60589. 65142. 53794. 45722. SSD 0.3078E+:	EAR 2005 2004 2003 2002 10 EAR 2005 2004 2003 2002 10 EAR 2005	BALANCES YE 45304. 39303. 35766. 28000. IV 343 BALANCES YE 46338. 40388. 36905. 29130. IV 362 BALANCES YE 47580.	AR BALZ 2001 0 0 0 REI 100.00 AR BALZ 2001 0 0 REI 100.00 REI 100.00	29925. 0. 0. 0. ANCES 30820. 0. 0. 0.
SIMULATED YEAR BAL 2013 2012 2011 2010 DISP L1 SIMULATED YEAR BAL 2013 2012 2011 2010 DISP L2 SIMULATED YEAR BAL 2013 2012	BALANCES ANCES YEAR 50046. 2009 51431. 2008 53284. 2007 58103. 2006 MEAN 9.8 YRS. BALANCES ANCES YEAR 48623. 2009 50784. 2008 53349. 2007 58662. 2006 MEAN 9.4 YRS. BALANCES ANCES YEAR 47199. 2009 50089. 2008	BALANCES YI 59781. 64310. 52910. 44726. SSD 0.2767E+: BALANCES YI 60589. 65142. 53794. 45722. SSD 0.3078E+: BALANCES YI 60789. 65491.	EAR 2005 2004 2003 2002 10 EAR 2005 2004 2003 2002 10 EAR 2005 2004	BALANCES YE 45304. 39303. 35766. 28000. IV 343 BALANCES YE 46338. 40388. 36905. 29130. IV 362 BALANCES YE 47580. 41791.	AR BALI 2001 0 0 0 REI 100.00 AR BALI 2001 0 REI 100.00 AR BALI 2001 0 0	29925. 0. 0. 0. ANCES 30820. 0. 0. 0. 0.
SIMULATED YEAR BAL 2013 2012 2011 2010 DISP L1 SIMULATED YEAR BAL 2013 2012 2011 2010 DISP L2 SIMULATED YEAR BAL 2013	BALANCES ANCES YEAR 50046. 2009 51431. 2008 53284. 2007 58103. 2006 MEAN 9.8 YRS. BALANCES ANCES YEAR 48623. 2009 50784. 2008 53349. 2007 58662. 2006 MEAN 9.4 YRS. BALANCES ANCES YEAR 47199. 2009	BALANCES YI 59781. 64310. 52910. 44726. SSD 0.2767E+: BALANCES YI 60589. 65142. 53794. 45722. SSD 0.3078E+: BALANCES YI 60789. 65491. 54356.	EAR 2005 2004 2003 2002 10 EAR 2005 2004 2003 2002 10 EAR 2005 2004	BALANCES YE 45304. 39303. 35766. 28000. IV 343 BALANCES YE 46338. 40388. 36905. 29130. IV 362 BALANCES YE 47580. 41791.	AR BALZ 2001 0 0 0 REI 100.00 AR BALZ 2001 0 0 REI 100.00 REI 100.00	29925. 0. 0. 0. ANCES 30820. 0. 0. 0.

DISP L3	MEAN 9.2 YRS.	SSD 0.3338E+10	IV _ 377	REI 100.00
SIMULA:	TED BALANCES			
YEAR 1	BALANCES YEAR	BALANCES YEAR	BALANCES YE	AR BALANCES
2013	46857. 2009	61063. 2009	49366.	2001 30927.
2012	50057. 2008	65861. 2004	43226.	2001 30927. 0 0.
2011	53284. 2007	55188. 2003	38855.	0 0.
2010	58968. 2006	48102. 2002	30063.	0 0.
DISP	MEAN	SSD 0.3597E+10	IV	REI
L4	9.0 YRS.	0.3597E+10	391	100.00
	TED BALANCES			
		BALANCES YEAR	BALANCES YE	AR BALANCES
2013	46703 2009	60844 200	51171	2001 30443
2013	50019 2008	66178 2004	44034	2001 30443. 0 0.
	53374 2007	56871. 2003	20055	0 0 0.
2011	50077 2007	50635. 2002	0 20051	0 0.
2010	30927. 2000	30033. 2002	. 29031.	. 0.
DISP	MEAN	SSD 0.3785E+10	IV	REI
L5	8.9 YRS.	0.3785E+10	401	100.00
	TED BALANCES			
	BALANCES YEAR	BALANCES YEAR	BALANCES YE	AR BALANCES
2013	46439. 2009	59573. 2005	52494.	2001 29920.
2012	49786. 2008	65106. 2004	44726.	0 0.
2011	53110. 2007	57626. 2003	39137.	0 0.
2010	58173. 2006	52389. 2002	29560.	0 0.
•				
				•
DISP	MEAN	SSD	IV	REI
DISP R1	MEAN 9.6 YRS.	SSD 0.2660E+10	IV 336	REI 100.00
SIMULAT	TED BALANCES	SSD 0.2660E+10		
SIMULAT	TED BALANCES BALANCES YEAR	BALANCES YEAR	BALANCES YE	AR BALANCES
SIMULAT YEAR I 2013	TED BALANCES BALANCES YEAR 49678. 2009	BALANCES YEAR 61304. 2005	BALANCES YE	ÀR BALANCES 2001 30279.
SIMULAT YEAR I 2013	TED BALANCES BALANCES YEAR 49678. 2009	BALANCES YEAR 61304. 2005	BALANCES YE	ÀR BALANCES 2001 30279.
SIMULAT YEAR I 2013 2012	TED BALANCES BALANCES YEAR 49678. 2009 51911. 2008	BALANCES YEAR 61304. 2005 65765. 2004	BALANCES YE 46366. 40184.	ÄR BALANCES 2001 30279. 0 0.
SIMULA: YEAR I 2013 2012 2011	TED BALANCES BALANCES YEAR 49678. 2009 51911. 2008 54373. 2007	BALANCES YEAR 61304. 2005 65765. 2006 54309. 2003	BALANCES YE 46366. 40184. 36464.	ÄR BALANCES 2001 30279. 0 0. 0 0.
SIMULA: YEAR I 2013 2012 2011 2010	TED BALANCES BALANCES YEAR 49678. 2009 51911. 2008 54373. 2007 59528. 2006	BALANCES YEAR 61304. 2005 65765. 2004 54309. 2003 45994. 2002	BALANCES YE 46366. 40184. 36464. 28537.	AR BALANCES 2001 30279. 0 0. 0 0. 0 0.
SIMULA: YEAR I 2013 2012 2011 2010	TED BALANCES BALANCES YEAR 49678. 2009 51911. 2008 54373. 2007 59528. 2006	BALANCES YEAR 61304. 2005 65765. 2004 54309. 2003 45994. 2002	BALANCES YE 46366. 40184. 36464. 28537.	AR BALANCES 2001 30279. 0 0. 0 0. 0 0.
SIMULA: YEAR I 2013 2012 2011 2010	TED BALANCES BALANCES YEAR 49678. 2009 51911. 2008 54373. 2007 59528. 2006	BALANCES YEAR 61304. 2005 65765. 2004 54309. 2003 45994. 2002	BALANCES YE 46366. 40184. 36464. 28537.	AR BALANCES 2001 30279. 0 0. 0 0. 0 0.
SIMULA: YEAR I 2013 2012 2011 2010 DISP R2	TED BALANCES BALANCES YEAR 49678. 2009 51911. 2008 54373. 2007 59528. 2006 MEAN 9.5 YRS.	BALANCES YEAR 61304. 2005 65765. 2006 54309. 2003	BALANCES YE 46366. 40184. 36464. 28537.	AR BALANCES 2001 30279. 0 0. 0 0. 0 0.
SIMULA: YEAR I 2013 2012 2011 2010 DISP R2 SIMULA:	TED BALANCES BALANCES YEAR	BALANCES YEAR 61304. 2005 65765. 2006 54309. 2003 45994. 2002 SSD 0.3027E+10	BALANCES YE 46366. 40184. 36464. 28537. IV 359	AR BALANCES 2001 30279. 0 0. 0 0. REI 100.00
SIMULAS YEAR II 2013 2012 2011 2010 DISP R2 SIMULAS YEAR II	TED BALANCES BALANCES YEAR 49678. 2009 51911. 2008 54373. 2007 59528. 2006 MEAN 9.5 YRS. TED BALANCES BALANCES YEAR	BALANCES YEAR 61304. 2005 65765. 2006 54309. 2003 45994. 2002 SSD 0.3027E+10 BALANCES YEAR	BALANCES YE 46366. 40184. 36464. 28537. IV 359 BALANCES YE	AR BALANCES 2001 30279. 0 0. 0 0. 0 0. REI 100.00 AR BALANCES
SIMULA: YEAR II 2013 2012 2011 2010 DISP R2 SIMULA: YEAR II 2013	TED BALANCES BALANCES YEAR 49678. 2009 51911. 2008 54373. 2007 59528. 2006 MEAN 9.5 YRS. TED BALANCES BALANCES BALANCES YEAR 48954. 2009	BALANCES YEAR 61304. 2005 65765. 2006 54309. 2003 45994. 2002 SSD 0.3027E+10 BALANCES YEAR 62973. 2005	BALANCES YE 46366. 40184. 36464. 28537. IV 359 BALANCES YE 48105.	AR BALANCES 2001 30279. 0 0. 0 0. REI 100.00 CAR BALANCES 2001 30821.
SIMULA: YEAR II 2013 2012 2011 2010 DISP R2 SIMULA: YEAR II 2013 2012	TED BALANCES BALANCES YEAR	BALANCES YEAR 61304. 2005 65765. 2004 54309. 2003 45994. 2002 SSD 0.3027E+10 BALANCES YEAR 62973. 2005 67803. 2004	BALANCES YE 46366. 40184. 36464. 28537. IV 359 BALANCES YE 48105. 41521.	AR BALANCES 2001 30279. 0 0. 0 0. REI 100.00 CAR BALANCES 2001 30821. 0 0.
SIMULA: YEAR II 2013 2012 2011 2010 DISP R2 SIMULA: YEAR II 2013 2012 2011	TED BALANCES BALANCES YEAR	BALANCES YEAR 61304. 2005 65765. 2004 54309. 2003 45994. 2002 SSD 0.3027E+10 BALANCES YEAR 62973. 2005 67803. 2004 56442. 2003	BALANCES YE 46366. 40184. 36464. 28537. IV 359 BALANCES YE 48105. 41521. 37429.	AR BALANCES 2001 30279. 0 0. 0 0. REI 100.00 CAR BALANCES 2001 30821. 0 0. 0 0.
SIMULA: YEAR II 2013 2012 2011 2010 DISP R2 SIMULA: YEAR II 2013 2012	TED BALANCES BALANCES YEAR	BALANCES YEAR 61304. 2005 65765. 2004 54309. 2003 45994. 2002 SSD 0.3027E+10 BALANCES YEAR 62973. 2005 67803. 2004	BALANCES YE 46366. 40184. 36464. 28537. IV 359 BALANCES YE 48105. 41521. 37429.	AR BALANCES 2001 30279. 0 0. 0 0. REI 100.00 CAR BALANCES 2001 30821. 0 0.
SIMULA: YEAR II 2013 2012 2011 2010 DISP R2 SIMULA: YEAR II 2013 2012 2011 2010	TED BALANCES BALANCES YEAR	BALANCES YEAR 61304. 2005 65765. 2004 54309. 2002 45994. 2002 SSD 0.3027E+10 BALANCES YEAR 62973. 2005 67803. 2004 56442. 2003 48029. 2002	BALANCES YE 46366. 40184. 36464. 28537. IV 359 BALANCES YE 48105. 41521. 37429. 29247.	AR BALANCES 2001 30279. 0 0. 0 0. 100.00 REI 100.00 CAR BALANCES 2001 30821. 0 0. 0 0. 0 0.
SIMULA: YEAR II 2013 2012 2011 2010 DISP R2 SIMULA: YEAR II 2013 2012 2011 2010 DISP	TED BALANCES BALANCES YEAR	BALANCES YEAR 61304. 2005 65765. 2004 54309. 2002 45994. 2002 SSD 0.3027E+10 BALANCES YEAR 62973. 2005 67803. 2004 56442. 2003 48029. 2002	BALANCES YE 46366. 40184. 36464. 28537. IV 359 BALANCES YE 48105. 41521. 37429. 29247.	AR BALANCES 2001 30279. 0 0. 0 0. 0 0. 0 0. REI 100.00 AR BALANCES 2001 30821. 0 0. 0 0. 0 0. REI
SIMULA: YEAR II 2013 2012 2011 2010 DISP R2 SIMULA: YEAR II 2013 2012 2011 2010 DISP R3	TED BALANCES BALANCES YEAR	BALANCES YEAR 61304. 2005 65765. 2004 54309. 2002 45994. 2002 SSD 0.3027E+10 BALANCES YEAR 62973. 2005 67803. 2004 56442. 2003 48029. 2002	BALANCES YE 46366. 40184. 36464. 28537. IV 359 BALANCES YE 48105. 41521. 37429. 29247.	AR BALANCES 2001 30279. 0 0. 0 0. 100.00 REI 100.00 CAR BALANCES 2001 30821. 0 0. 0 0. 0 0.
SIMULA: YEAR II 2013 2012 2011 2010 DISP R2 SIMULA: YEAR II 2013 2012 2011 2010 DISP R3 SIMULA:	TED BALANCES BALANCES YEAR	BALANCES YEAR 61304. 2005 65765. 2004 54309. 2003 45994. 2002 SSD 0.3027E+10 BALANCES YEAR 62973. 2005 67803. 2004 56442. 2003 48029. 2002 SSD 0.3379E+10	BALANCES YE 46366. 40184. 36464. 28537. IV 359 BALANCES YE 48105. 41521. 37429. 29247. IV 379	AR BALANCES 2001 30279. 0 0. 0 0. 100.00 REI 100.00 AR BALANCES 2001 30821. 0 0. 0 0. REI 100.00
SIMULA: YEAR II 2013 2012 2011 2010 DISP R2 SIMULA: YEAR II 2013 2012 2011 2010 DISP R3 SIMULA: YEAR II	TED BALANCES BALANCES YEAR	BALANCES YEAR 61304. 2005 65765. 2004 54309. 2003 45994. 2002 SSD 0.3027E+10 BALANCES YEAR 62973. 2005 67803. 2004 56442. 2003 48029. 2002 SSD 0.3379E+10 BALANCES YEAR	BALANCES YE 46366. 40184. 36464. 28537. IV 359 BALANCES YE 48105. 41521. 37429. 29247. IV 379 BALANCES YE	AR BALANCES 2001 30279. 0 0. 0 0. 0 0. REI 100.00 AR BALANCES 2001 30821. 0 0. 0 0. REI 100.00 REI 100.00
SIMULA: YEAR II 2013 2012 2011 2010 DISP R2 SIMULA: YEAR II 2013 2012 2011 2010 DISP R3 SIMULA: YEAR II 2013	TED BALANCES BALANCES YEAR	BALANCES YEAR 61304. 2005 65765. 2004 54309. 2003 45994. 2002 SSD 0.3027E+10 BALANCES YEAR 62973. 2005 67803. 2004 56442. 2003 48029. 2002 SSD 0.3379E+10 BALANCES YEAR 62806. 2005	BALANCES YE 46366. 40184. 36464. 28537. IV 359 BALANCES YE 48105. 41521. 37429. 29247. IV 379 BALANCES YE 49772.	AR BALANCES 2001 30279. 0 0. 0 0. 0 0. REI 100.00 AR BALANCES 2001 30821. 0 0. 0 0. REI 100.00 REI 100.00 REI 100.00 REI 30587.
SIMULA: YEAR II 2013 2012 2011 2010 DISP R2 SIMULA: YEAR II 2013 2012 2011 2010 DISP R3 SIMULA: YEAR II 2013 2012	TED BALANCES BALANCES YEAR	BALANCES YEAR 61304. 2005 65765. 2004 54309. 2003 45994. 2002 SSD 0.3027E+10 BALANCES YEAR 62973. 2005 67803. 2004 56442. 2003 48029. 2002 SSD 0.3379E+10 BALANCES YEAR 62806. 2005 68578. 2004	BALANCES YE 46366. 40184. 36464. 28537. IV 359 BALANCES YE 48105. 41521. 37429. 29247. IV 379 BALANCES YE 49772. 42719.	AR BALANCES 2001 30279. 0 0. 0 0. 0 0. REI 100.00 AR BALANCES 2001 30821. 0 0. 0 0. REI 100.00 REI 100.00 REI 100.00 REI 100.00 REI 0 0. O 0. O 0. O 0.
SIMULA: YEAR II 2013 2012 2011 2010 DISP R2 SIMULA: YEAR II 2013 2012 2011 2010 DISP R3 SIMULA: YEAR II 2013	TED BALANCES BALANCES YEAR	BALANCES YEAR 61304. 2005 65765. 2004 54309. 2003 45994. 2002 SSD 0.3027E+10 BALANCES YEAR 62973. 2005 67803. 2004 56442. 2003 48029. 2002 SSD 0.3379E+10 BALANCES YEAR 62806. 2005	BALANCES YE 46366. 40184. 36464. 28537. IV 359 BALANCES YE 48105. 41521. 37429. 29247. IV 379 BALANCES YE 49772. 42719. 38036.	AR BALANCES 2001 30279. 0 0. 0 0. 0 0. REI 100.00 AR BALANCES 2001 30821. 0 0. 0 0. REI 100.00 REI 100.00 REI 100.00 REI 30587.

DISP	MEAN .	SSD 0.3628E+10	IV	REI 100.00
R4	9.1 YR	3. 0.3628E+10	393	100.00
VID A D	ATED BALANCES	DATAMONO SINAD	DATAMONO W	ים מולי או או או או או או או או או או או או או
15AK	BALANCES YEAR	BALANCES YEAR	BALANCES YE	SAR BALANCES
2013	4/84/- 200	01543. 2003	31166.	2001 30036.
2012	50763. 200	68537. 2004	43876.	0 0.
2011	53125. 200	59114. 2003	38/14.	0 0.
. 2010	58369. 200	61543. 2005 68537. 2004 59114. 2003 5 51285. 2002	29329.	0 0.
DISP	MEAN	SSD 0.3848E+10	IV	REI
R5	8.9 YR	3. 0.3848E+10	405	100.00
SIMULZ	ATED BALANCES			
YEAR	BALANCES YEAR	BALANCES YEAR	BALANCES YE	EAR BALANCES
2013	46613. 200	58471. 2005	52607.	2001 29560.
2012	50338. 200	65874. 2004	44726.	0 0.
2011	53253. 200	59106. 2003	39149.	0 0.
2010	57388. 200	58471. 2005 65874. 2004 59106. 2003 52902. 2002	29453.	0 0.
DISP	MEAN	SSD 0.2363E+10	IV	REI
01.	10.0 YR	0.2363E+10	317	100.00
SIMUL	ATED BALANCES			
YEAR	BALANCES YEAR	BALANCES YEAR	BALANCES YE	EAR BALANCES
2013	50614. 200	59044. 2005	44813.	2001 29406.
2012	51788. 200	63633. 2004	38851	0 0-
2011	53260. 200	52418. 2003	35329.	0 0.
2010	57614. 200	59044. 2005 63633. 2004 52418. 2003 44262. 2002	27541.	0 0.
DISE	MEAN	SSD 0.2320E+10	1V	100 00
OZ	II.Z XK	0.2320E+10	314	100.00
SIMUL	ATED BALANCES	BALANCES YEAR		TAD DATAMONO
YEAR	BALANCES ILAR	BALANCES IEAR	BALANCES IF	SAK BALANCES
2013	514/9. 200	59800. 2005 64175. 2004 52780. 2003 644477. 2002	44916.	2001 29362.
2012	52540. 200	64175. 2004	38878.	0 0.
2011	54007. 200	52780. 2003	35311.	0 0.
2010	58435. 200	SSD 0.2163E+10	27502.	0 0.
DISP	MEAN	SSD	IA	REI
03	13.7 YR	6. (0.2163E+10	303	100.00
SIMUL	ATED BALANCES	<i>?</i>		
IDAN	DADANCES IEAK	DUTUMCEO LEVIV	DALIANCED II	TAIL DATIVICED
2013	51780. 200	58632. 2005	43926.	2001 28780.
2012	52287. 200	62994. 2004	38002.	0.
2011	53305. 200	62994. 2004 51659. 2003 43404. 2002	34544.	0 0.
2010	57425. 200	43404. 2002	26826.	0 0.

DISP O4	MEAN 16.8 YRS.	SSD 0.2085E+10	IV 298	REI 94.84	
SIMULATED YEAR BAL	BALANCES ANCES YEAR	BALANCES YEAR 58116. 2005 62461. 2004 51140. 2003 42886. 2002	BALANCES YE	AR BALANCES	0. 0. 0.
	MEAN 9.5 YRS. BALANCES	SSD 0.2871E+10	IV 349	REI 100.00	
YEAR BAL 2013 2012 2011 2010	ANCES YEAR 48590. 2009 51140. 2008 53977. 2007 59476. 2006	BALANCES YEAR 61503. 2005 66063. 2004 54671. 2003 46544. 2002	47069. 40941. 37226. 29275.	2001 3093 0 0 0	17. 0. 0.
DISP S1.5 SIMULATED	MEAN 9.3 YRS. BALANCES	SSD 0.3168E+10	IV 367	REI 100.00	
YEAR BAL	ANCES YEAR	BALANCES YEAR 61994. 2005 66903. 2004 55794. 2003 47817. 2002	BALANCES YE 48301. 41988. 37992. 29726.	AR BALANCES 2001 3105 0 0 0 0	58. 0. 0.
	MEAN 9.1 YRS. BALANCES	SSD 0.3419E+10	I V 381	REI 100.00	
YEAR BAL 2013 2012	ANCES YEAR 47010. 2009 50101. 2008	BALANCES YEAR 61966. 2005 67367. 2004 56804. 2003 49205. 2002	49734. 43119.	2001 3077	77. 0. 0.
DISP LO.5	MEAN 10.1 YRS. BALANCES	SSD 0.2618E+10	I V 334 .	REI 100.00	
YEAR BAL	ANCES YEAR	BALANCES YEAR 60102. 2005 64656. 2004 53290. 2003 45170. 2002	45776. 39809. 36299.	AR BALANCES 2001 3033 0 0 0	37. 0. 0.
DISP L1.5	MEAN 9.6 YRS.	SSD 0.2918E+10	I V 352	REI 100.00	
SIMULATED	BALANCES				

DISP	MEAI	3 VDG	SSD 0.32041	P.1.1	IV		REI 100.00	
	ATED BALANCI		0.52041	ETIO	303	,	100.00	
			BALANCES	YEAR	BALANCE	S YE	AR BAI	LANCES
			61094					31018.
2012	50299.	2008	65849	. 2004	4			0.
			54947					0.
2010	59005.	2006	47502	. 2002	. 2	9984.	0	0.
DISP	MEA	N	SSD		IV		REI	
			0.2836		347	•	100.00	
	ATED BALANCI							
YEAR	BALANCES	YEAR	BALANCES	YEAR	BALANCE	S YE	AR BAI	LANCES
			62152					
			66788					
			55369					0.
2010	60071.	2006	46996	. 2002	2	8889.	0	0.
DISP	MEA	N	SSD		IV			
R2.5	5 9	.3 YRS.	0.3199	E+10	369)	100.00	
	ATED BALANC	-						
			BALANCES					
2013			62694					
			68037					
			57065					0.
2010	59881.	2006	48828	. 2002	. 2	9208.	0	0.
so	9.6 YRS	. 0.:	2723E+10	340	2	. 10	00.00	
S0.5	9.5 YRS	. 0.		349			00.00	
LO	10.4 YRS	. 0.:	2479E+10	325	3	10	00.00	
L0.5			2618E+10			10	00.00	
R1	9.6 YRS	. 0.:	2660E+10	336	2	10	00.00	
R1.5	9.5 YRS	. 0.	2836E+10	347	2	10	00.00	

Shelby Energy Cooperative August 2, 2014

CARRIERS -

030 Shelby Energy Cooperative 373 Street Lighting & Signal Systems ACCOUNT -

- ACCOUNT CONTROL INFORMATION -

EARLIEST ADDITION = 1953 LATEST ADDITION = 2013 EARLIEST BALANCE = 2001 LATEST BALANCE = 2013

SIMULATED PLANT RECORD ANALYSIS SIMULATED BALANCE METHOD

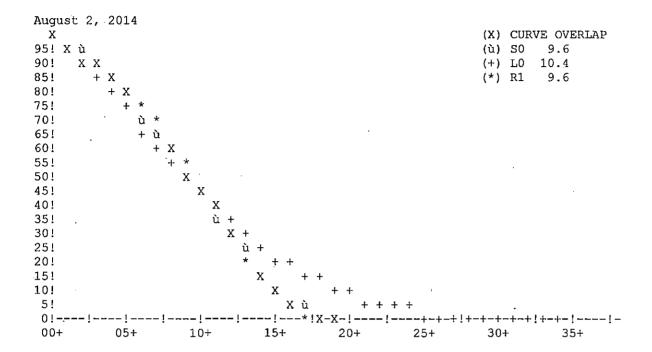
Shelby Energy Cooperative August 2, 2014

CARRIERS 030 Shelby Energy Cooperative

ACCOUNT 373 Street Lighting & Signal Systems

ANALYSIS BAND = 2001 THRU 2013 INCREMENT = 1

CURV	Æ	IV	CI	REI
S0 -	9.6	340	2	100.00
S0.5 -	9.5	349		100.00
S1 -	9.4	359	2 2	100.00
S1.5 -	9.3	367	2	100.00
S2 -	9.2	375	2	100.00
S2.5 -	9.1	381	2 2 2 2 2 2 2 2 2 2	100.00
S3 -	9.1	387	2	100.00
S4 -	8.9	399	2	100.00
S5 -	8.9	407	2	100.00
S6 -	8.9	413	2	100.00
SQ -	9.6	437	2	100.00
LO -	10.4	325	3	100.00
L0.5 -	10.1	334	2	100.00
L1 -	9.8	343	2 2 2 2 2 2 2 2 2	100.00
L1.5 -	9.6	352	2	100.00
L2 -	9.4	362	2	100.00
L2.5 -	9.3	369	2	100.00
T3 -	9.2	377	2	100.00
L4 -	9.0	391	2	100.00
L5 -	8.9	401	2	100.00
			•	
R1 -	9.6	336	2	100.00
R1.5 -	9.5	347	2 2 2 2 2 2	100.00
R2 -	9.5	359	2	100.00
R2.5 -	9.3	369	2	100.00
R3	9.2	379	2	100.00
R4 -	9.1	393	2	100.00
R5 -	8.9	405	2	100.00
01 -	10.0	317	3	100.00
02 -	11.2	314	3 .	100.00
03 -	13.7	303	3	100.00
04 -	16.8	298	3	94.84
- 20	10.0	250	J	24.04



	Account:	364 F	Poles, Towers &	Fixtures
	Beginning			Ending
Year	Balance	Additions	Retirements	Balance
1938		07.407		0
1939	-	67,437		67,437
1940	67,437	52,800		120,237
1941	120,237	6,138		126,375
1942	126,375	14,549		140,924
1943	140,924	14,548		155,472
1944	155,472	2,691	11	158,152
1945	158,152	4,920		163,072
1946	163,072	20,086	154	183,004
1947	183,004	3,125	133	185,996
1948	185,996	66,503	1,467	251,032
1949	251,032	244,830	15,089	480,773
1950	480,773	29,000	3,796	505,977
195 1	505,977	28,414	6,524	527,867
1952	527,867	37,653	9,246	556,274
1953	556,274	43,695	18,414	581,555
1954	581,555	37,916	15,371	604,100
1955	604,100	32,183	9,367	626,916
1956	626,916	33,210	8,287	651,839
1957	651,839	34,823	10,868	675,794
1958	675,794	45,072	7,474	713,392
1959	713,392	43,888	6,929	750,351
1960	750,351	45,908	15,221	781,038
1961	781,038	51,624	15,383	817,279
1962	817,279	59,177	14,407	862,049
1963	862,049	51,665	12,182	901,532
1964	901,532	53,968	7,043	948,457
1965	948,457	39,377	8,705	979,129
1966	979,129	57,878	6,347	1,030,660
1967	1,030,660	44,761	4,603	1,070,818
1968	1,070,818	156,748	26,901	1,200,665
1969	1,200,665	215,364	19,429	1,396,600
1970	1,396,600	122,227	20,313	1,498,514
1971	1,498,514	174,923	41,802	1,631,635
1972	1,631,635	128,936	22,425	1,738,146
1973	1,738,146	184,298	36,348	1,886,096
1974	1,886,096	195,197	36,432	2,044,861
1975	2,044,861	178,344	28,311	2,194,894
1976	2,194,894	259,105	47,327	2,406,672
1977	2,406,672	242,057	42,032	2,606,697
1978	2,606,697	217,038	29,616	2,794,119
1979	2,794,119	218,473	30,201	2,982,391
1980	2,982,391	414,471	92,465	3,304,397
1981	3,304,397	262,678	60,573	3,506,502
1982	3,506,502	261,844	46,239	3,722,107
1983	3,722,107	223,950	61,041	3,885,016

	Account:	364	Poles, Towers	& Fixtures
•	Beginning			Ending
Year	Balance	Additions	Retirements	Balance
1984	3,885,016	272,557	52,959	4,104,614
1985	4,104,614	379,462	59,391	4,424,685
1986	4,424,685	283,514	64,422	4,643,777
1987	4,643,777	334,864	77,265	4,901,376
1988	4,901,376	341,580	91,365	5,151,591
1989	5,151,591	318,662	42,273	5,427,980
1990	5,427,980	549,761	115,084	5,862,657
1991	5,862,657	682,000	244,265	6,300,392
1992	6,300,392	579,212	106,471	6,773,133
1993	6,773,133	589,921	121,463	7,241,591
1994	7,241,591	607,336	83,654	7,765,273
1995	7,765,273	1,085,171	213,178	8,637,266
1996	8,637,266	865,479	138,486	9,364,259
1997	9,364,259	1,116,984	271,360	10,209,883
1998	10,209,883	894,487	248,608	10,855,762
1999	10,855,762	. 688,333	115,315	11,428,780
2000	11,428,780	793,841	268,727	11,953,894
2001	11,953,894	836,709	206,443	12,584,160
2002	12,584,160	1,181,018	289,907	13,475,271
2003	13,475,271	1,088,869	260,250	14,303,890
2004	14,303,890	945,813	225,725	15,023,978
2005	15,023,978	1,090,540	287,390	15,827,128
2006	15,827,128	1,018,623	278,923	16,566,828
2007	16,566,828	1,015,500	255,346	17,326,982
2008	17,326,982	886,640	155,090	18,058,532
2009	18,058,532	818,627	115,072	18,762,087
2010	18,762,087	830,698	113,405	19,479,380
2011	19,479,380	1,629,475	401,066	20,707,789
2012	20,707,789	1,602,188	446,100	21,863,877
2013	21,863,877	794,019	225,233	22,432,663

	Account:	365	Overhead Conduc	
Year	Beginning Balance	Additions	Retirements	Ending Balance
1938	<u>Balarioo</u>	0	0	Dalance
1939	-	ō	Ö	0
1940	-	0	0	0
1941	-	95,242	0	95,242
1942	95,242	124	0	95,365
1943	95,365	30,005	0	125,370
1944	125,370	1,542	0	126,913
1945	126,913	2,594	0	129,506
1946	129,506	14,745	119	144,132
1947	144,132	1,948	96	145,983
1948	145,983	54,438	2,264	198,158
1949	198,158	285,003	13,434	469,727
1950	469,727	19,274	2,348	486,654
1951	486,654	21,061	6,152	501,563
1952	501,563	30,438	4,401	527,600
1953	527,600	33,781	16,880	544,501
1954	544,501	39,124	17,130	566,495
1955	566,495	45,557	12,638	599,415
1956	599,415	39,745	13,955	625,205
1957	625,205	49,818	18,724	656,299
1958	656,299	51,036	8,810	698,525
1959	698,525	47,978	16,016	730,487
1960	730,487	81,045	14,453	797,078
1961	797,078	94,530	14,561	877,047
1962	877,047	31,980	6,961	902,065
1963	902,065	30,445	6,917	925,593
1964	925,593	44,053	6,464	963,182
1965	963,182	25,533	4,943	983,772
1966	983,772	80,880	5,054	1,059,598
1967	1,059,598	52,123	3,096	1,108,624
. 1968	1,108,624	196,192	28,304 10,775	1,276,512
1969	1,276,512 1,371,462	114,725 130,270	19,775 18,029	1,371,462 1,483,702
1970 1971	1,483,702	202,067	31,641	1,654,128
1971	1,4654,128	105,684	12,911	1,746,901
1973	1,746,901	192,028	33,860	1,905,069
1974	1,905,069	153,452	23,735	2,034,786
1974	2,034,786	113,585	13,913	2,134,458
1976	2,134,458	201,943	34,989	2,301,411
1977	2,301,411	206,437	24,818	2,483,030
1978	2,483,030	229,835	24,995	2,687,870
1979	2,687,870	201,282	43,642	2,845,511
1980	2,845,511	368,471	76,305	3,137,677
1981	3,137,677	211,974	34,398	3,315,253
1982	3,315,253	175,205	26,143	3,464,315
1983	3,464,315	136,843	48,868	3,552,289

	Account:	365	Overhead Conduc	tors & Devices
	Beginning			Ending
Year_	Balance	Additions	Retirements	Balance
1984	3,552,289	182,083	39,020	3,695,352
1985	3,695,352	203,438	41,922	3,856,868
1986	3,856,868	165,987	26,151	3,996,705
1987 _.	3,996,705	211,299	58,921	4,149,082
1988	4,149,082	192,290	51,482	4,289,889
1989	4,289,889	205,552	26,408	4,469,034
1990	4,469,034	426,471	65,715	4,829,790
1991	4,829,790	468,062	98,080	5,199,772
1992	5,199,772	362,504	67,315	5,494,961
1993	5,494,961	350,461	59,819	5,785,603
1994	5,785,603	354,869	33,911	6,106,562
1995	6,106,562	797,131	133,052	6,770,641
1996	6,770,641	698,967	136,162	7,333,446
1997	7,333,446	985,337	167,746	8,151,037
1998	8,151,037	1,124,550	153,291	9,122,296
1999	9,122,296	575,350	86,122	9,611,524
2000	9,611,524	838,201	184,135	10,265,590
2001	10,265,590	735,465	159,573	10,841,482
2002	10,841,482	1,265,829	251,250	11,856,061
2003	11,856,061	1,115,763	195,912	12,775,912
2004	12,775,912	866,004	134,960	13,506,956
2005	13,506,956	1,130,993	274,879	14,363,070
2006	14,363,070	1,116,387	174,372	15,305,085
2007	15,305,085	990,652	213,037	16,082,700
2008	16,082,700	836,580	96;233	16,823,047
2009	16,823,047	462,757	68,109	17,217,695
2010	17,217,695	672,547	61,785	17,828,457
2011	17,828,457	1,854,886	298,275	19,385,068
2012	19,385,068	1,749,685	395,442	20,739,311
2013	20,739,311	756,057	256,745	21,238,623

Account: 366 Underground Cond	duit
Beginning	Ending
Year Balance Additions Retirements 1938	Balance
1939	0
1940	0
1941	0
1942	0
1943	0
1944	0
1945	0
1946	0
1947	0
1948 1949	0
1950	0
1951	0
1952	0
1953	0
1954	0
1955	0
1956	0
1957	0
1958	0
1959	0
1960	0
1961	0
1962	0
1963 1964	0
1965	0
1966	0
1967	0
1968	0
1969 -	0
1970 -	0
1971 -	278
1972 278 629	906
1973 906 2,288	3,194
1974 3,194 1,296	4,490
1975 4,490 1,309	5,799
1976 5,799 3,864	9,663 11,790
1977 9,663 2,127 1978 11,790 2,459 141	14,108
1976 11,790 2,459 141 1979 14,108 1,529	15,638
1980 15,638 5,086	20,723
1981 20,723 10,096	30,819
1982 30,819 1,195	32,014
1983 32,014 644	32,658

	Account:	366	Underground C	onduit
	Beginning			Ending
Year	Balance	Additions	Retirements	Balance
1984	32,658	12,702		45,360
1985	45,360	1,134	7,099	39,395
1986	39,395	9,897		49,293
1987	49,293	16,739		66,032
1988	66,032	977	2,108	64,901
1989	64,901	43,246	2,093	106,053
1990	106,053	55,207		161,260
1991	161,260	20,108		181,368
1992	181,368	19,692		201,059
1993	201,059	36,126		237,185
1994	237,185	8,620		245,805
1995	245,805	10,236	169	255,872
1996	255,872	3,123	169	258,826
1997	258,826	6,572	177	265,221
1998	265,221 .	12,204		277,425
1999	277,425	8,318	373	285,370
2000	285,370	13,552	284	298,638
2001	298,638	8,490	296	306,832
2002	306,832	687		307,519
2003	307,519			307,519
2004	307,519			307,519
2005	307,519			307,519
2006	307,519			307,519
. 2007	307,519	0	. 0	307,519
2008	307,519	0	0	307,519
2009	307,519	0	0	307,519
2010	307,519	0	0	307,519
2011	307,519	0	0	307,519
2012	307,519	0	0	307,519
2013	307.519	0	0	307.519

	Account: Beginning	367 U	Jnderground Cond	uctors & Devic Ending
Year	Balance	Additions	Retirements	Balance
1938				
1939	0			0
1940	0			0
1941	0			0
1942	0			. 0
1943	0			0
1944	0			0
1945	\ 0			0
1946	0			0
1947	0			0
1948	0			0
1949	0			0
1950 1951	0			0
1951	0		•	0 0
1952	0			0
1953 1954	0		•	0
1954	0			0
1955	0			0
1957	0			. 0
1957	0			0
1959	0			0
1960	0			Ö
1961	0			ő
1962	0			0
1963	0			Ō
1964	Ö			Ō
1965	Ö			0
1966	0			0
1967	0			0
1968	0	2,628		2,628
1969	2,628	613		3,241
1970	3,241	6,478		9,719
1971	9,719	194		9,912
1972	9,912	430		10,342
1973	10,342	14,733		25,075
1974	25,075	135		25,209
1975	25,209	-1,275		23,934
1976	23,934	102,894		126,828
1977	126,828	1,453		128,282
1978	128,282	-995	•	127,286
1979	127,286	-812		126,474
1980	126,474	4,039		130,513
1981	130,513	18,039	221	148,330
1982	148,330	6,345	· ·	154,675
1983	154,675	3,372		158,047

	Account:	367	Underground Cor	nductors & Devic
	Beginning			Ending
Year	Balance	Additions	Retirements	Balance
1984	158,047	11,496	1,071	168,472
1985	168,472	6,009	7,683	166,798
1986	166,798	8,544		175,342
1987	175,342	8,855	112	184,085
1988	184,085	4,854	2,124	186,815
1989	186,815	43,587	1,568	228,834
1990	228,834	83,787	1, 4 81	311,140
1991	311,140	50,528	1,465	360,203
1992	360,203	25,872	631	385,444
1993	385,444	62,861	4,395	443,910
1994	443,910	27,118	1,191	469,837
1995	469,837	28,683	18,126	480,394
1996	480,394	155,819	7,688	628,525
1997	628,525	160,749	7,397	781,877
1998	781,877	· 258,886	46,868	993,895
1999	993,895	157,264	24,413	1,126,746
2000	1,126,746	228,428	10,845	1,344,329
2001	1,344,329	261,656	10,852	1,595,133
2002	1,595,133	166,463	8,677	1,752,919
2003	1,752,919	383,767	95,939	2,040,747
2004	2,040,747	256,996	12,384	2,285,359
2005	2,285,359	309,035	8,084	2,586,310
2006	2,586,310	160,072	9,908	2,736,474
2007	2,736,474	413,686	7,726	3,142,434
2008	3,142,434	162,929	.569	3,304,794
2009	3,304,794	88,961	3,959	3,389,796
2010	3,389,796	311,070	816	3,700,050
2011	3,700,050	318,093	14,561	4,003,582
2012	4,003,582	347,201	5,572	4,345,211
2013	4,345,211	232,336	. 19,431	4,558,116

	Account:	368	368 Line Transformer	
	Beginning			Ending
Year	Balance	Additions	Retirements	Balance
1938		04.000		0.4.000
1939	. 0	34,903	404	34,903
1940	34,903	25,345	191	60,057
1941	60,057	7,632	2,037	65,652
1942	65,652	912		66,564
1943	66,564	14,316		80,880
1944	80,880	1,968	,	82,848
1945	82,848	8,395	50	91,243
1946	91,243	13,540	58	104,725
1947	104,725	43,199		147,924
1948	147,924	106,151	. 500	254,075
1949	254,075	43,677	503	297,249
1950	297,249	14,909	1,759	310,399
1951	310,399	19,935	4 000	330,334
1952	330,334	18,089	1,633	346,790
1953	346,790	22,667	0.047	369,457
1954	369,457	31,296	2,817	397,936
1955	397,936	22,955	1,491	419,399
1956	419,399	28,654	7,358	440,695
1957	440,695	16,828	4,083	453,440
1958	453,440	31,613	5,359	479,694
1959	479,694	39,740	5,624	513,811
1960	513,811	32,490	4,382	541,919
1961	541,919	11,740	1,856	551,803
1962	551,803	18,402	256	569,948
1963	569,948	23,892	7,792	586,048
1964	586,048	28,140	9,152	605,036
1965	605,036	24,683	8,028	621,691
1966	621,691	23,527	9,170	636,048
1967	636,048	35,128	11,425	659,751
1968	659,751	39,217	11,001	687,967
1969	687,967	46,083	14,785	719,265
1970	719,265	58,298	13,923	763,640
1971	763,640	76,450	18,512	821,578
1972	821,578	81,719	19,846	883,451
1973	883,451	98,355	29,284	952,523
1974 1075	952,523 1 031 591	106,833	27,775 20,707	1,031,581 1,097,286
1975 1076	1,031,581	95,411	29,707	
1976 1977	1,097,286 1,223,261	147,915 364 836	21,939 35,152	1,223,261 1,552,946
		364,836	35,152 12,788	1,682,180
1978 1979	1,552,946 1,682,180	142,022 174,228	12,788 44,304	1,812,104
1980	1,812,104	95,150	26,030	1,881,224
1981	1,881,224	143,111	29,920	1,994,415
1982	1,994,415	75,288	23,110	2,046,593
1983	2,046,593	155,971	52,514	2,150,049
1000	2,040,000	100,071	02,017	~, 100,0 1 0

	Account:	368	Line Transformers	
	Beginning			Ending
Year	Balance	Additions	Retirements	Balance
1984	2,150,049	84,901	17,286	2,217,665
1985	2,217,665	163,180	53,740	2,327,105
1986	2,327,105	208,734	51,148	2,484,691
1987	2,484,691	246,039	42,982	2,687,748
1988	2,687,748	171,873	38,063	2,821,557
1989	2,821,557	305,386	52,611	3,074,333
1990	3,074,333	401,652	44,097	3,431,888
1991	3,431,888	227,018	50,071	3,608,834
1992	3,608,834	272,024	38,179	3,842,679
1993	3,842,679	394,687	51,765	4,185,602
1994	4,185,602	288,350	8,784	4,465,168
1995	4,465,168	294,327	33,075	4,726,420
1996	4,726,420	388,928	77,652	5,037,696
1997	5,037,696	417,615	12,479	5,442,832
1998	5,442,832	340,752	10,289	5,773,295
1999	5,773,295	445,432	16,819	6,201,908
2000	6,201,908	340,051	2,766	6,539,193
2001	6,539,193	255,318	171,101	6,623,410
2002	6,623,410	360,622	233,393	6,750,639
2003	6,750,639	360,349	134,859	6,976,129
2004	6,976,129	416,103	66,110	7,326,122
2005	7,326,122	492,769	124,949	7,693,942
2006	7,693,942	564,103	86,676	8,171,369
2007	8,171,369	255,525	82,814	8,344,080
2008	8,344,080	349,090	83,237	8,609,933
2009	8,609,933	209,387	48,362	8,770,958
2010	8,770,958	335,484	123,827	8,982,615
2011	8,982,615	262,799	171,311	9,074,103
2012	9,074,103	343,824	121,509	9,296,418
2013	9,296;418	231,949	90,334	9,438,033

	Account:	369	Service (Pole-to	-House)
	Beginning			Ending
Year 1999	Balance	Additions	Retirements	Balance
1938 1939	0	0 8,720	0	8,720
1940	8,720	5,559		14,279
1941	14,279	2,644	134	16,790
1942	16,790	351	104	17,140
1943	17,140	4,227		21,368
1944	21,368	726	16	22,077
1945	22,077	539	10	22,617
1946	22,617	3,391	23	25,984
1947	25,984	612	28	26,567
1948	26,567	13,597	398	39,767
1949	39,767	12,644	1,144	51,266
1950	51,266	5,026	851	55,441
1951	55,441	4,255	1,004	58,692
1952	58,692	4,931	803	62,821
1953	62,821	6,480	1,075	68,226
1954	68,226	6,833	2,425	72,634
1955	72,634	5,338	1,057	76,915
1956	76,915	8,725	2,044	83,596
1957	83,596	6,851	1,003	89,443
1958	89,443	6,748	1,539	94,653
1959	94,653	6,174	1,135	99,692
1960	99,692	8,190	1,227	106,655
1961	106,655	3,864	1,241	109,278
1962	109,278	6,334	1,483	114,128
1963	114,128	7,345	•	119,670
1964	119,670	5,340	961	124,049
1965	124,049	6,899	1,378	129,570
1966	129,570	7,227	2,332	134,464
1967	134,464	8,793	2,691	140,566
1968	140,566	12,024	4,125	148,465
1969	148,465	9,811	3,398	154,878
1970	154,878	13,820	2,490	166,208
1971	166,208	19,096	3,501	181,803
1972	181,803	30,097	7,255	204,644
1973	204,644	33,998	4,405	234,237
1974	234,237	25,373	4,631	254,980
1975	254,980	27,471	4,714	277,736
1976	277,736	36,860	3,911	310,686
1977	310,686	59,673	4,824	365,535
1978	365,535	58,711	3,971	420,275
1979	420,275	60,272	5,412	475,134
1980	475,134	67,447	14,550	528,031
1981	528,031	76,642	8,577	596,096
1982	596,096	79,563	8,088	667,570
1983	667,570	73,764	14,150	727,184

	Account:	369	Service (Pole-to	-House)
	Beginning			Ending
Year	Balance	Additions	Retirements	Balance
1984	727,184	75,840	12,700	790,324
1985	790,324	77,476	11,349	856, 4 51
1986	856,451	74,731	11,967	919,215
1987	919,215	96,933	11,839	1,004,309
1988	1,004,309	152,327	12,603	1,144,033
1 9 89	1,144,033	207,539	12,629	1,338,943
1990	1,338,943	225,904	18,728	1,546,119
1991	1,546,119	230,159	24,811	1,751,467
1992	1,751,467	251,657	23,279	1,979,845
1993	1,979,845	300,317	25,763	2,254,399
1994	2,254,399	367,122	23,991	2,597,529
1995	2,5 97,529	559,056	46,080	3,110,505
1996	3,110,505	472,265	25,191	3,557,579
1997	3,557,579	566,321	38,746	4,085,154
1998	4,085,154	412,806	38,530	4,459,430
1999	4,459,430	516,860	39,955	4,936,335
2000	4,936,335	517,246	39,130	5,414,451
2001	5,414,451	443,910	31,945	5,826,416
2002	5,826,416	484,626	40,481	6,270,561
2003	6,270,561	528,007	44,541	6,754,027
2004	6,754,027	597,149	56,387	7,294,789
2005	7,294,789	585,684	61,058	7,819,415
2006	7,819,415	473,453	59,072	8,233,796
2007	8,233,796	468,826	79,937	8,622,685
2008	8,622,685	425,668	49,508	8,998,845
, 2009	8,998,845	505,028	80,676	9,423,197
2010	9,423,197	392,870	75,730	9,740,337
2011	9,740,337	473,910	83,807	10,130,440
2012	10,130,440	341,683	74,056	10,398,067
2013	10,398,067	325,360	66,280	10,657,147

	Account:	370	Meters	
V	Beginning	A =1=1101 = =	D. 11.	Ending
Year _	<u>Balance</u>	Additions	Retirements	Balance
1938 1939	0	6,253		6,253
1940	6,253	2,934		9,187
1941	9,187	9,473	2,210	16,451
1942	16,451	520	2,210	16,970
1943	16,970	747		17,717
1944	17,717	982	20	18,680
1945 .	18,680	1,570	. —	20,250
1946	20,250	6,246	1,400	25,096
1947	25,096	11,516	ŕ	36,612
1948	36,612	9,292	2,988	42,916
1949	42,916	5,758	120	48,554
1950	48,554	2,995	257	51,292
1951	51,292	3,238	175	54,356
1952	54,356	1,902		56,258
1953	56,258	3,891	199	59,950
1954	59,950	3,730	1,057	62,623
1955	62,623	4,732		67,354
1956	67,354	1,701	1,113	67,942
1957	67,942	1,014		68,956
1958	68,956	2,222	393	70,786
1959	70,786	4,926	780	74,931
1960	74,931	3,867	398	78,399
1961	78,399	5,920	730	83,590
1962	83,590 ·	3,452		87,042
1963	87,042	4,796	866	90,972
1964	90,972	7,178	1,018	97,132
1965	97,132	7,036		104,167
1966	104,167	4,389	1,756	106,800
1967	106,800	9,942	1,168	115,574
1968	115,574	10,499	1,323	124,749
1969	124,749	7,475	1,977	130,247
1970	130,247	8,372	675	137,944
1971	137,944	11,739	1,764	147,919
1972	147,919	26,000	3,307	170,612
1973	170,612	26,689		197,301
1974	197,301	26,693	40.000	223,993
1975	223,993	17,227	10,390	230,830
1976	230,830	16,300	8,222	238,907
1977	238,907	37,503	8,942	267,468
1978	267,468	22,102	8,839	280,732
1979	280,732	33,883	17,478	297,137
1980	297,137	43,162	3,293	337,006
1981	337,006	47,252	17,950	366,308
1982	366,308	21,604	13,237	374,676 204 547
1983	374,676	31,369	11,498	394,547

	Account:	370	Meters	
	Beginning			Ending
Year	Balance	Additions	Retirements	Balance
1984	394,547	32,141	10,053	416,636
1985	416,636	31,206	6,084	441,757
1986	441,757	22,985	3,341	461,401
1987	461,401	34,780	6,239	489,942
1988	489,942	22,112	1,820	510,234
1989	510,234	26,110	2,799	533,544
1990	533,544	32,200	1,913	563,831
1991	563,831	62,941	2,508	624,264
1992	624,264	32,033	5,441	650,856
1993	650,856	32,704	2,294	681,267
1994	681,267	28,532	2,572	707,226
1995	707,226	45,027	1,878	750,375
1996	750,375	56,241	5,810	800,806
1997	800,806	66,862	6,853	860,815
1998	860,815	48,731	2,054	907,492
1999	907,492	46,131	3,945	949,678
2000	949,678	69,967	6,644	1,013,001
2001	1,013,001	44,352	3,754	1,053,599
2002	1,053,599	67,306	4,073	1,116,832
2003	1,116,832	46,211	3,507	1,159,536
2004	1,159,536	80,315	5,835	1,234,016
2005	1,234,016	55,369	4,738	1,284,647
2006	1,284,647	58,227	17,608	1,325,266
2007	1,325,266	68,638	7,148	1,386,756
2008	1,386,756	41,907	3,394	1,425,269
2009	1,425,269	36,180	35,382	1,426,067
2010	1,426,067	1,878,286	547,935	2,756,418
2011	2,756,418	823,184	0	3,579,602
2012	3,579,602	98,937	278,955	3,399,584
2013	3,399,584	333,307	4,451	3,728,440

	Account: Beginning	371	Installations on C	Customers' Prer Ending
Year	Balance	Additions	Retirements	Balance
1938			-	_
1939	0			0
1940	0			0
1941	0			0
1942	0			0
1943	0			0
1944	0			0
1945	0			0
1946	0			0
1947	0			0
1948	0			0
1949	0			0
1950	0			0
1951	0,		•	0
1952	0			0
1953	0			0
1954	0			0
1955	0			0
1956	0			0
1957	. 0			0
1958	0	12,626	135	12,491
1959	12,491	4,394	638	16,247
1960	16,247	1,937	586	17,598
1961	17,598	17,152	570	34,180
1962	34,180	16,784	1,875	49,090
1963	49,090	10,990	1,200	58,880
1964	58,880	16,980	720	75,139
1965	75,139	15,035	1,320	88,854
1966	88,854	19,467	2,712	105,609
1967	105,609	21,663	2,717	124,554
1968	124,554	32,652	3,320	153,886
1969	153,886	36,721	5,848	184,759
1970	184,759	36,701	6,187	215,273
1971	215,273	30,250	10,236	235,287
1972	235,287	21,551	11,987	244,851
1973	244,851	29,442	13,283	261,010
1974	261,010	29,714	12,394	278,330
1975	278,330	21,593	13,910	286,013
1976	286,013	26,032	13,834	298,211
1977)	298,211	26,576	13,319	311,468
1978	311,468	20,621	8,793	323,296
1979	323,296	15,916	5,495	333,717
1980	333,717	21,900	9,276	346,342
1981	346,342	23,601	8,248	361,695
1982	361,695	26,709	8,740	379,664
1983	379,664	17,363	10,649	386,378

	Account:	371	Instaliations on (Customers' Prer
	Beginning			Ending
Year	Balance	Additions	Retirements	Balance
1984	386,378	31,279	11,202	406,454
1985	406,454	27,077	7,026	426,506
1986	426,506	25,622	7,674	444,455
1987	444,455	31,005	8,315	467,145
1988	467,145	40,230	12,602	494,772
1989	494,772	26,375	21,683	499,464
1990	499,464	30,124	-7,859	537,447
1991	537,447	28,996	9,624	556,819
1992	556,819	33,850	12, 4 25	578,243
1993	578,243	51,578	15,507	614,314
1994	614,314	33,760	8,939	639,135
1995	639,135	81,507	· 16,292	704,350
1996	704,350	53,122	9,625	747,847
1997	747,847	63,271	15,597	795,521
1998	795,521	64,044	13,914	845,651
1999	845,651	84,689	20,415	909,925
2000	909,925	83,357	19,396	973,886
2001	973,886	72,193	20,297	1,025,782
2002	1,025,782	116,275	2,163	1,139,894
2003	1,139,894	69,762	12,456	1,197,200
2004	1,197,200	91,440	20,770	1,267,870
2005	1,267,870	82,053	17,536	1,332,387
. 2006	1,332,387	79,373	16,935	1,394,825
2007	1,394,825	125,447	23,156	1,497,116
2008	1,497,116	117,247	15,326	1,599,037
2009	1,599,037	105,516	16,381	1,688,172
2010	1,688,172	106,294	15,926	1,778,540
2011	1,778,540	262,246	51,832	1,988,954
2012	1,988,954	226,876	81,088	2,134,742
2013	2,134,742	164,764	62,563	2,236,943

	Account: Beginning	373	Street Lighting & S	ignal System Ending
Year	Balance	Additions	Retirements	Balance
1938				
1939	0			0
1940	0			0
1941	0			0
1942	0			0
1943	0		·	0
1944	0			. 0
1945	. 0			0
1946	0			0
1947	0			0
1948	0			0
1949	0 0			0 0
1950 1951				0
1951	0 0			0
1953	0	1,118		1,118
1953	1,118	1,110		1,118
1955	· 1,118			1,118
1956	1,118			1,118
1957	1,118			1,118
1958	1,118	5		1,123
1959	1,123	Ü		1,123
1960	1,123			1,123
1961	1,123			1,123
1962	1,123			1,123
1963	1,123			1,123
1964	1,123			1,123
1965	1,123			1,123
1966	1,123			1,123
1967	1,123			1,123
1968	1,123			1,123
1969	1,123			1,123
1970	1,123			1,123
1971	1,123			1,123
1972	1,123			1,123
1973	1,123			1,123
1974	1,123		•	1,123
1975	1,123			1,123
1976	1,123			1,123
1977	1,123		•	1,123
1978	1,123			1,123
1979	1,123			1,123
1980	1,123			1,123
1981	1,123			1,123
1982	1,123			1,123
1983	1,123			1,123

	Account: Beginning	373	Street Lighting & S	ignal System Ending
Year	Balance	Additions	Retirements	Balance
1984	1,123			1,123
1985	1,123			1,123
1986	1,123			1,123
1987	1,123			1,123
1988	1,123			1,123
1989	1,123			1,123
1990	1,123	7,740		8,863
1991	8,863	·		8,863
1992	8,863			8,863
1993	8,863			8,863
1994	8,863			8,863
1995	8,863	872		9,735
1996	9,735			9,735
1997	9,735	0		9,735
1998	9,735	0		9,735
1999	9,735	24,509		34,244
2000	34,244			34,244
2001	34,244	4,185	1,965	36,464
2002	36,464		32,043	4,421
2003	4,421	9,900	•	14,321
2004	14,321	6,033	•	20,354
2005	20,354	8,844		29,198
2006	29,198	2,618		31,816
2007	31,816	11,682		43,498
2008	43,498	15,419	_	58,917
2009	58,917	0		58,917
2010	58,917	3,043	•	61,960
2011	61,960	0		61,960
2012	61,960	2,956	1,469	63,447
2013	63,447	3,414		66,861

1			Shelby Energy Services, LLC	
2			3 Years of Affiliate Transactions	
3			August 1, 2013 - July 31, 2016	
4				Exhibit 22
5				Page 1 of 1
6				Witness: Debra Martin
7	Date	Amount	Description	
8		_		
9			8/01/13 - 07/31/14	
10	12/31/13	\$264,135.95	2013 - Net Earnings Allocation	
11	01/06/14	2,192.13	2013 - Annual Labor Allocation	•
12				•
13		^	0/01/14 07/01/15	
14	10/21/14		8/01/14 - 07/31/15	
15	12/31/14 01/22/15	167,975.49	2014 - Net Earnings Allocation 2014 - Annual Labor Allocation	
16 17	01/22/13	3,288.16	2014 - Annual Labor Allocation	
17 18				
19		O:	<u>8/01/15 - 07/31/16</u>	
20	12/23/2015	2,091.44	2015 - Annual Labor Allocation	
21	12/31/2015	<u>35,101.41</u>	2015 - Net Earnings Allocaton	
22	12.01.2010	<u> </u>	2012 1.00 2	
23				
24		\$474,784.58		
25		•		
26				•
27				
28				
29				
30				
31				
32				
33		•		
34				