PURCHASED WATER ADJUSTMENT FOR WATER DISTRICTS & WATER ASSOCIATIONS (807 KAR 5:068)

R	EC		V	ED
	SEP	8-	20	1/1

ÇE

	(80)	I ILAIC J.	000)		OLI O L
					PUBLIC SER
Name of Utility	Knox Count	y Util	ity Co	ommission	COMMISSI
Name of Othicy	August 29	2014			
Date	August 25	2014			
	P O Box 16	30			
Address					40906
G': G' : G'	Barbourvil	Barbourville KY			
City, State, Zip	606 546 53	0.0			
Telephone Number	606-546-53	300			
Telephone Number	knoxcoutil	ity@ao	1 com		
Official Email Address	KIIOXCOUCII	ircyeao	r. com		
the event the water purch the entire rate schedule n	nust be shown. At		tional sl		
Supp					2.96/1000gal
Pineville Utility	Commission		2.11,	riooogai	2.90/1000ga1
1.b. A copy of the suppl	ier's notice of the	changed t	ate show	ving the effe	ctive date of the
increase is attached as Ex		changed i	ate sno	wing the effe	ctive date of the
2. Twelve-month period	d upon which the r	ourchased	water a	diustment is	based. (This twelve-
month period must end v					V 1000
August 2	2013			July 201	14
From		throug	h		
(month	and year)			(mor	th and year)
3. Statement of water pu					
purchases from each sup					
declining block rate sche sheet if necessary.	cause, purchases for	or each m	onth mu	isi de snown.	Attach an additional
sheet if ficeessaly.					
Supplier(s)			Gallon	s Purchased	during 12 month period

	11,207,000 gallons
TOTAL PURCHASES	11,207,000 gallons
4. Total gallons sold for the 12 month period	131,692,000
5. Increased water cost	2129.33
The increased water cost is the cost difference betwee purchases at new rate.	een purchases at base (current rate) and
6. Purchased water adjustment factor The purchased water adjustment factor is obtained by the total gallons sold. NOTE: The purchased water adjustment factor is a minimum usage is 2,000 gallons then the purchased the minimum bill twice.	ded to each thousand gallons sold. If the
7. Proposed effective date	October 1 2014
7. Proposed effective date	
7. Proposed effective date NOTE: The next 2-steps only apply to water district	ts.

SCHEDULE OF CURRENT AND PROPOSED WATER RATES

The Knox County Utility Commission has filed an application with the Public Service Commission to increase water rates as a result of an increase from supplier Pineville Utility Commission. The proposed effective date is October 1, 2014. The proposed changes are as follows:

Monthly Rates 5/8x3/4" Meter	Current Rates	Proposed Rates
First 1,000 gallons	\$ 15.41	\$ 15.43
Over 1,000 gallons	6.08/1,000 gal	6.10/1,000 gal
1" Meter		
First 5,000 gallons	\$ 39.73	\$ 39.83
Over 5,000 gallons	6.08/1,000 gal	6.10/1,000 gal
2" Meter		
First 20,000 gallons	\$130.93	\$131.33
Over 20,000 gallons	6.08/1,000 gal	6.10/1,000 gal
3" Meter		
First 30,000 gallons	\$191.73	\$192.33
Over 30,000 gallons	6.08/1,000 gal	6.10/1,000 gal
4" Meter		
First 50,000 gallons	\$313.33	\$314.33
Over 50,000 gallons	6.08/1,000 gal	6.10/1,000 gal
Multiple Meter Connections	\$15.41 per connection	\$15.43 per connection

The average bill for a customer using 5,000 gallons of water in a month would increase .25% from \$39.73 to \$39.83 for an increase of .10 cents in the average customer's monthly bill.

Knox County Utility Commission

VALLACHMENT A

NOTICE

Pineville Utility Commission is providing notice that on June 16, 2014, it filed with the Public Service Commission to increase the wholesale rate it charges Knox County Utility Commission effective for water service on and after August 1, 2014. The proposed rates are as follows:

	Current Rate	New Rate	\$ Change	% Change
Water Usage Rate	\$2.77 per 1000 gallons	\$2.96 per 1000 gallons	\$0.19 Increase	6.9% Increase

Water flowing through the meter(s) before the effective date will be charged at the current rates while water flowing through the meter(s) on and after the effective date will be charged at the new rates.

In accordance with Public Service Commission procedures, the effective date of the new rates cannot be prior to the expiration of a 30-day notice given to both the Commission and Knox County Utility Commission.

This filing may be examined at the offices of Pineville Utility Commission located at 151 N Pine Street in Pineville, Kentucky.

This filing may also be examined at the offices of the Public Service Commission located at 211 Sower Boulevard in Frankfort, Kentucky, Monday – Friday from 8:00 am – 4:30 pm or on the PSC website at http://psc.ky.gov.

Comments regarding this filing may be submitted by mail to the Public Service Commission, Post Office Box 615, Frankfort KY 40602; or through its website at http://psc.ky.gov.

The new rates are the rates proposed by Pineville Utility Commission in its filing but the Public Service Commission may order rates that differ from the proposed rates.

Intervention may be requested by submitting a timely written request for intervention by mail to the Public Service Commission, Post Office Box 615, Frankfort, KY 40602. The request for intervention must establish the grounds for the request including the status and interest of the party.

If the Public Service Commission does not receive a written request for intervention within thirty (30) days of the providing of this notice, the Public Service Commission may take final action on the filing.

	NEW RATE		OLD RATE		
SUPPLIER	(per 1,000)		(per 1,000)		
PINEVILLE	\$2.9600	T	\$2.7700		
INCVICE	\$2.9000		φ2.7700		
TWELVE MONTH TEST PE	ERIOD:	A	ıg 2013 - Jul 20	14	
		GAL	LONS PURCHA	SED	
SUPPLIER	1		NG TEST PE	The second secon	
PINEVILLE			11,207,000	-	†
TOTAL			11,207,000		
					+
	COST AT		COST AT		
SUPPLIER	NEW RATE		OLD RATE	-	
PINEVILLE	\$33,172.72		\$31,043.39		
					INCREASED
12.22			29, 201, 20	1	WATER COS
TOTAL	\$33,172.72	-	\$31,043.39		\$2,129.33
TOTAL GALLONS SOLD F	OR THE TEST PE	RIOD :		131,692,000	
				~~~~~~	
Increased Water Cost /( tol	tal gallons sold / 1,	000) = Purchas	ed Water Adjust	ment Factor	
\$2,129.33	1	131,692,000	/1000	=	0.016169016

#### KNOX COUNTY UTILITY COMMISSION P O BOX 1630 BARBOURVILLE KY 40906

Purchased Water from August 2013 - July 2014 from Pineville Utility Commission

#### 2013

August	606,000
September	1,129,000
October	676,000
November	595,000
December	602,000

#### 2014

January	912,000
February	1,213,000
March	1,489,000
April	1,032,000
May	1,183,000
June	772,000
July	998,000

Total 11,207,000

Water Sales from August 2013 - July 2014

#### 2013

August	12,737,000
September	11,447,000
October	11,281,000
November	10,160,000
December	10,182,000

#### 2014

January	11,391,000
February	10,688,000
March	8,975,000
April	10,544,000
May	10,772,000
June	10,893,000
July	12,622,000

Total 131,692,000

#### PINEVILLE WATER UTILITY 151 PINE STREET

Account Consumption History

#### **TESTING THIS**

PINEVILLE, KY 40977

Scrvice Address:

Billing Info:

Owner Info;

KNOX CO UTILITY COMMISSION PO BOX 8 ARTEMUS, KY 40903 606-546-5300 08/29/2013 0001001140.01 KNOX CO UTILITY COMMISSION PO BOX 1630 BARBOURVILLE, KY 40906

Account Consumption History

Mensure/Motor	Date	Reading	Dial 1 Consumption	Code	Reading	Die 2 Consumption	Code	Readings 100	
04178193	Active 08/01/2013	23,898.00	531 000 no		9.755.00	75 000 00		0.00	0.00
	08/01/2013	23,898.00	571.000.00	A	8,755.00	35,000.00	A	0.00	0.00
	07/02/2013	23,327.00	610,000.00	A	8,720.00	38,000.00	Λ	0.00	0.00
		04178193 Totals:	1,181,000.00			73,000.00			0.00
		Gallons Totals:	1,181,000,00			73,000.00			0.00

Marking Co. C.

571 000 35 000 606 000

#### PINEVILLE WATER UTILITY 151 PINE STREET

Account Consumption History

*TESTING THIS* 

PINEVILLE, KY 40977

Service Address:

Billing Info:

Owner Info:

KNOX CO UTILITY COMMISSION PO BOX 8 ARTEMUS, KY 40903 606-546-5300 10/03/2013 0001001140.01 KNOX CO UTILITY COMMISSION PO BOX 1630 BARBOURVILLE, KY 40906

1 Account Consumption History

Callons	Date (rist)	i engaland	Consumption	Gode	A Problem		de.	90. . <u>(279</u> 075 <u>- 3</u> 00	in. Karantan
04170193	Active 09/05/2013	24,965.00 04178193 Totals: Gallons Totals:	1,067,000.00 1,067,000.00 1,067,000.00	Α	8,817.00	62,000.00 62,000,00 62,000.00	Α	0.00	0.00 0.00 0.00

1,129,000

2042 40 02 42-20

**********

31/2013 0001001140.01

#### PINEVILLE WATER UTILITY 151 PINE STREET

Account Consumption History

**TESTING THIS** 

PINEVILLE, KY 40977

Service Address:

Billing Info:

Owner Info:

KNOX CO UTILITY COMMISSION PO BOX 8 ARTEMUS, KY 40903 606-546-5300 10/31/2013 0001001140.01 KNOX CO UTILITY COMMISSION PO BOX 1630 BARBOURVILLE, KY 40906

Account Consumption History

	Defa	Reading.	Consumention	one.	As Grading 1.4		in Drie	- 100 Egyptia	dendi <u>Sangarapág</u> a
Gallons 04178193	Active 10/09/2013	25,602,00 04178193 Totals: Gallons Totals:	637,000.00 637,000.00 637,000.00	A	8,856.00	39,000.00 39,000.00 39,000.00	Α	0.00	0.00 0.00 0.00

12/04/2013 0001001140.01

PINEVILLE WATER UTILITY
151 PINE STREET

PINEVILLE, KY 40977

Carder Scount Consumption History

Service Address:

**TESTING THIS** 

Billing Info:

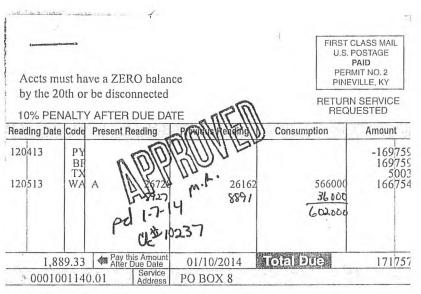
Owner Info:

KNOX CO UTILITY COMMISSION PO BOX 8 ARTEMUS, KY 40903 606-546-5300 12/04/2013 0001001140,01 KNOX CO UTILITY COMMISSION PO BOX 1630 BARBOURVILLE, KY 40906

Account Consumption History

Vicestire/Motor	Date	Roading	Diail Consimption	Code	Rending	Dint 2		Thursday, Co.	
04178193	Active 11/04/2013	26,162.00 04178193 Totals: Gallons Totals:	560,000.00 560,000.00 560,000.00	А	8,891.00	35,000.00 35,000.00 35,000.00	Α	0.00	0.00 0.00 0.00

540,000 35,000 595,000



1ISSION

KNOX CO UTILITY COMMISSION PO BOX 1630 BARBOURVILLE KY 40906



PINEVILLE WATER UTILITY
151 PINE STREET

5HO-30 Account Consumption History

PINEVILLE, KY 40977

**TESTING THIS** 

Service Address:

Billing Info:

Owner Info:

KNOX CO UTILITY COMMISSION PO BOX 8 ARTEMUS, KY 40903 606-546-5300 02/04/2014 0001001140.01 KNOX CO UTILITY COMMISSION PO BOX 1630 BARBOURVILLE, KY 40906

Account Consumption History

Mensin e/Meter Gallons	Dife	(fa.) (Reading	Dial 1 Consumption	Code	Reading	Dial 2 Consumption	Codie	Deme Rending Co	nd usumption
04178193	Active 01/08/2014	27,587.00 04178193 Totals: Gallons Totals:	859,000,00 859,000,00 859,000,00	٨	R'080'00	53,000.00 53,000.00 53,000.00	Α	0.00	0.00 0.00 0.00

رد /04/2014 0001001140,01

#### PINEVILLE WATER UTILITY 151 PINE STREET

PINEVILLE, KY 40977

546-3099

Account Consumption History

Service Address:

Billing Info:

Owner Info:

KNOX CO UTILITY COMMISSION PO BOX 8 ARTEMUS, KY 40903 606-546-5300 03/04/2014 0001001140.01 KNOX CO UTILITY COMMISSION PO BOX 1630 BARBOURVILLE, KY 40906

Account Consumption History

Measure/Moter	Dite.	Roading	Dialy Consumption	Code	i de duya d		A COL		erining (de 7
04178193	Active 02/04/2014	28.733.00 04178193 Totals: Gallons Totals:	1,146,000,00 1,146,000.00 1,146,000,00	Α	9,047.00	67,000.00 67,000.00	Α	0.00	0.00 0.00 0.00

03/31/2014

#### PINEVILLE WATER UTILITY 151 PINE STREET

Account Consumption History

PINEVILLE, KY 40977

Service Address:

0001001140.01

Billing Info:

Owner Info:

KNOX CO UTILITY COMMISSION PO BOX 8 ARTEMUS, KY 40903 606-546-5300 03/31/2014 KNOX CO UTILITY COMMISSION PO BOX 1630 BARBOURVILLE, KY 40906

> 1 Account Consumption History

Measure/Meter	Date	Reading	Dial I Consumption	Code	Roading	Dial 2 Consumption	Code	Reading Con	d 4.75. Sumption
04178193	Active								
	03/06/2014	30,142.00	1,409,000.00	Α	9,127.00	80,000.00	A	0.00	0.00
		04178193 Totals:	1,409,000.00			80,000.00			0.00
		Gallons Totals:	1,409,000.00			80,000.00			0.00

1409000

-03-31 11:17

4Eness7cn4c

10.40 FAA 10000010040

05/02/2014 0001001140.01

#### PINEVILLE WATER UTILITY 151 PINE STREET

Account Consumption History

#### PINEVILLE, KY 40977

Service Address:

0001001140.01

Billing Info:

Owner Info:

KNOX CO UTILITY COMMISSION PO BOX 8 ARTEMUS, KY 40903 606-546-5300 05/02/2014 KNOX CO UTILITY COMMISSION PO BOX 1630 BARBOURVILLE, KY 40906

Account Consumption History

Measuro/Morer	Date	Reading	Dial In	Code	Reading	Dialo K	Code		
Gallons	to the trade the scalinglists of America	has transference to the first of the second of the second transfer o	and the second and th	America Straturation of C	1 mail	worldbaren Marie I I I I I I I I I I I I I I I I I I I	والمراجع المستحدد		in a facilities.
04178193	Active								
	04/02/2014	31,261.00	1,119,000.00	٨	9,191,00	64,000.00	Α	0.00	0.00
		04178193 Totals:	1.119,000.00		9.27	64,000.00			0.00
		Gallons Totals:	1,119,000.00		9127	64,000.00			0.00



#### PINEVILLE, KY 40977

Service Address:

Billing Info:


Owner Info:

KNOX CO UTILITY COMMISSION PO BOX B ARTEMUS, KY 40903 606-546-5300 06/04/2014 0001001140,01 KNOX CO UTILITY COMMISSION PO BOX 1630 BARBOURVILLE, KY 40906

Account Consumption History

Measure/Meter	Date	Ronding	Dial 1 Consumption	Code	Reading	Dial 2 Consumption	Code	Den Reading	nand Consumption
04178193	Active 05/05/2014	32,235,00 04178193 Totals: Gallons Totals:	974,000.00 974,000.00 974.000.00	Α	9,249,00	58,000.00 58,000.00 58,000.00	A	0.00	0.00 0.00 0.00

974,000



**IISSION** 

KNOX CO UTILITY COMMISSION PO BOX 1630 BARBOURVILLE KY 40906



Pay online at www.mypuc.org

Office Location: 151 Pine Street Pineville, KY 40977

Mailing Address: P.O. Box 277 Pineville, KY 40977

<b>Due Date</b>
08/10/2014
Amount Due
\$ 2,847.39

 Service Address	
PO BOX 8	

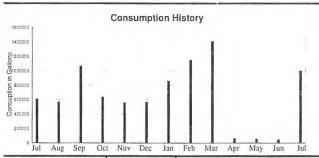
Պոլիուրնիքակիզվայիլինանանուրընթի

KNOX CO UTILITY COMMISSION PO BOX 1630

BARBOURVILLE KY 40906-5630

Phone: (606)337-6611 Fax: (606)337-6846 After Hours Emergency: (606)337-6613 Business Hours: Monday-Friday

Service	Meter No.	From Date	To Date	Days	Previous	Current	Consumption	Charge
Water	04178193	06/02/2014	07/08/2014	20	32961	33899	998,000	\$2,764.46
Water	04178193D2	06/02/2014	07/08/2014	30	9295	9355		
County School Tax								\$82.93
					Total Cu	rrent Char	ges	\$2,847.39



Period	Days	Consumption
Current	20	998000
Last Month	30	46000
12 months ago	30	610000

Service will be disconnected if not paid in full by 4 pm on the "Disconnect After" date below. No further notice will be sent.

A \$25 service charge will be assessed if a disconnect order is issued.

Account	Summary
Account	Summary

 Previous Balance
 \$2,202.59

 Payments
 -\$2,202.59

 Balance
 \$0.00

 Current Charges
 \$2,847.39

 Total Amount Due
 \$2,847.39

pd 8-5.14 Cett 10840

er Utility:	KNOX COUNTY UTILITY		
he Month of:	August	Year:	2013
	li fine (i)	(e/Nillio)	NS (Original)
and the second s	UCED, PURCHASED & DIST		
Water Produce	d		7,453
Water Purchas			8,389
	TOTAL PRODUCE	D AND PURCHASED	
WATER SALE	S		
Residential			11,885
Commercial			183
Industrial			
Bulk Loading S	stations		
Wholesale	TAN EVENIET		000
Other Sales	TAX EXEMPT		669
	Т	OTAL WATER SALES	
OTHER WATE			
	/ater Treatment Plant		155
Wastewater Pl			200
System Flushii			200
Fire Departme Other		NTS	250 159
Other	COMPUTER ADJUSTME	=1015	159
	TOTAL C	THER WATER USED	
WATER LOSS			
Tank Overflow	S		
Line Breaks			150
Line Leaks			2,191
Other			271
		TOTAL LINE LOSS	7.79
N 1 1 1 10		111222	
Note: Line 13	+ Line 21 + Line 28 Must Equ	al Line 4	
	PERCENTAGE		
	For Water (Line 28 divided by	line 4)	STATE STATE

r Utility:			
ne Month of:	September	Year:	2013
		GANLLO	140; (O); (III, 0)8(0)(3).
WATER PROD	UCED, PURCHASED & DISTRIBUT	ED	
Water Produce	d		9,430
Water Purchas	ed		6,873
	TOTAL PRODUCED AND	PURCHASED	400.000
WATER SALE	S		
Residential			10,567
Commercial			154
Industrial			
Bulk Loading S	tations		
Wholesale	TAVEVENDT		700
Other Sales	TAX EXEMPT		726
	TOTAL W	ATER SALES	
OTHER WATE			179
Wastewater Pla	ater Treatment Plant		179
System Flushir			800
Fire Departmen			300
Other	COMPUTER ADJUSTMENTS		523
Culci	COMI CTERTIBOCCTIMENTO		020
	TOTAL OTHER	WATER USED	man can a
WATER LOSS			
Tank Overflow	S		
Line Breaks			700
Line Leaks			2,354
Other			
	тот	AL LINE LOSS	1 1 V
Note: Line 13	+ Line 21 + Line 28 Must Equal Line 4	1	
WATERLOOD	PEDCENTACE		
	For Water (Line 28 divided by Line 4)		

the Month of:	October	Voor	2012
the Month of.	October	Year:	2013
		o residenta	es: (o);;;() (000);;()
	DUCED, PURCHASED & DISTRIBU		
Water Produc			8,752
Water Purcha			6,315
	TOTAL PRODUCED AN	D PURCHASED	
WATER SAL	ES		
Residential			10,265
Commercial			195
Industrial			
Bulk Loading	Stations		
Wholesale			
Other Sales	TAX EXEMPT		821
	IATOT	WATER SALES	
	TOTAL	WATEROALLO	
OTHER WAT	ER USED		
	Water Treatment Plant		156
Wastewater F			
System Flush	ning		300
Fire Departm	ent		400
Other	COMPUTER ADJUSTMENTS		434
	TOTAL OTHER	R WATER USED	1,7,90
WATER LOS	es.		
Tank Overflor			
Line Breaks			550
Line Leaks			1,946
7 Other			
3 L	ТО	TAL LINE LOSS	
) Note: Line 1	2 + Line 21 + Line 20 Must Equal Lin	0.4	
Note: Line 1	3 + Line 21 + Line 28 Must Equal Lin	C 4	
	S PERCENTAGE		

er Utility:	KNOX COUNTY UTILITY COMM		
the Month of:	November	Year:	2013
	nay.	(\$7.\\ .(\$);	
	UCED, PURCHASED & DISTRIBUT		
Water Produce	ed		9,325
Water Purchas	ed		6,105
	TOTAL PRODUCED AND	PURCHASED	
WATER SALE	S		
Residential			9,501
Commercial			159
Industrial	ACTION OF THE PROPERTY OF THE		
Bulk Loading S	Stations		
Wholesale	T. W. W. T. W. W. T. W.		<b>500</b>
Other Sales	TAX EXEMPT	<del></del>	500
1	TOTAL W	ATER SALES	541.
OTHER WATE		And the second s	404
Utility and/or W Wastewater Pl	/ater Treatment Plant		164
System Flushir			1,950
Fire Departme			500
Other	COMPUTER ADJUSTMENTS		205
	-	2011 1000000000000000000000000000000000	
	TOTAL OTHER	WATER USED	
WATER LOSS			
Tank Overflow	s		
Line Breaks			600
Line Leaks			1,851
7 Other			
3	тот	AL LINE LOSS	446
	+ Line 21 + Line 28 Must Equal Line 4	4	
WATER LOSS	S PERCENTAGE		
	For Water (Line 28 divided by Line 4)		National Section

er Utility:	KNOX COUNTY UTILITY COMM	11221011	
the Month of:	December	Year:	2013
		(27.3141.6)	NS (O)m((0410)(S)).
	OUCED, PURCHASED & DISTRIBUT	ED	
Water Produce	ed		7,704
Water Purchas	sed		6,724
	TOTAL PRODUCED AND	PURCHASED	
WATER SALE	S		
Residential			9,506
Commercial			217
Industrial			- 27
Bulk Loading S	Stations		
Wholesale			450
Other Sales	TAX EXEMPT		459
3	TOTAL W	ATER SALES	
4			
OTHER WATE			
	Vater Treatment Plant		134
Wastewater Pl System Flushing			800
System Flushii Fire Departme			670
Other	COMPUTER ADJUSTMENTS		292
Olliei	COMPOTER ADJUSTIMENTS	-	292
1	TOTAL OTHER	WATER USED	) (¥
WATER LOSS	3		
4 Tank Overflow	'S		
5 Line Breaks			550
6 Line Leaks			1,800
7 Other	/ <u> </u>	<del></del>	
8	тот	AL LINE LOSS	1 2 1 2 1 2 1 1 1 1 1 1 1 1 1 1 1 1 1 1
9 Note: Line 12	Alino 24 Alino 20 Must Equal line	4	
0 Note: Line 13 1	+ Line 21 + Line 28 Must Equal Line 4	+	
	PERCENTAGE		
	For Water (Line 28 divided by Line 4)		480,000

Utility:	KNOX COUNTY UTILITY COM	MISSION		
e Month of:	January	Year:	2014	]
	Taki	GA(HLO)	(S. (O)) ((C. (U)) (S.)	
WATER PROD	UCED, PURCHASED & DISTRIBU	TED		
Water Produce	d		9,385	
Water Purchas			8,376	
	TOTAL PRODUCED ANI	PURCHASED	No.	
WATER SALE	S			
Residential			10,783	
Commercial			279	
Industrial				
Bulk Loading S	tations			
Wholesale	and the automatical line		1222	1
Other Sales	TAX EXEMPT		329	
	TOTAL	WATER SALES		6
		- Control of the Cont		7
OTHER WATE	R USED /ater Treatment Plant		172	7
Wastewater Pla			172	
System Flushir			800	
Fire Departmen			500	
Other	COMP ADJ & 23 METERS BUS	STED	1,931	
Carlor	JOHN MED & 20 METERO BOX	<u> </u>	1,001	
	TOTAL OTHER	R WATER USED		1
WATER LOSS				
Tank Overflow	S			1
Line Breaks			700	
Line Leaks			2,267	
Other				
	TO	TAL LINE LOSS	. সূপ্র	1
.1.0.1.02.0.0.0.0.0				
Note: Line 13	+ Line 21 + Line 28 Must Equal Line	4		
	PERCENTAGE			

r Utility:	KNOX COUNTY UTILITY COMM	IIOOION	
ne Month of:	February	Year:	2014
	NEW .	CALLO	NS (Omic (19 <b>0</b> 6)).
WATER PRO	DUCED, PURCHASED & DISTRIBUT	ED	
Water Produc			8,872
Water Purcha			9,647
	TOTAL PRODUCED AND	PURCHASED	ja j
WATER SALI	≣S		
Residential			10,303
Commercial			135
Industrial			
Bulk Loading	Stations		
Wholesale			
Other Sales	TAX EXEMPT		250
	TOTAL W	ATER SALES	
OTHER WAT	ER USED		
Utility and/or \	Nater Treatment Plant		150
Wastewater F	Plant		
System Flush			1,050
Fire Departme	ent		900
Other	COMP ADJ & BUSTED METERS	<u>S</u>	1,541
	TOTAL OTHER	WATER USED	7.030
WATER LOS	S		
Tank Overflow	NS		
Line Breaks			1,750
Line Leaks			2,440
Other			
	тот	AL LINE LOSS	2(1())
Note: Line 13	3 + Line 21 + Line 28 Must Equal Line 4	4	
The state of the s	S PERCENTAGE		
Lineagarinted	-For Water (Line 28 divided by Line 4)		- 4,051,073

e Month of:	Month of: March Year:		2014
	[1] =[7]	GALLON	E. (Ommelejeks)
WATER PROD	UCED, PURCHASED & DISTRIBUT	ED	
Water Produce	d		7,668
Water Purchas	ed		7,383
	TOTAL PRODUCED AND	PURCHASED	
WATER SALE	S		
Residential			8,476
Commercial			157
Industrial			
Bulk Loading S	tations		
Wholesale			
Other Sales	TAX EXEMPT		342
	TOTAL V	VATER SALES	
OTHER WATE	R USED /ater Treatment Plant		163
Wastewater Pl			103
System Flushir			1,200
Fire Departmen			975
Other			817
Other	Computer Adj. & misc.		017
	TOTAL OTHER	WATER USED	in the
WATER LOSS			
Tank Overflow	S		
Line Breaks			984
Line Leaks			1,937
Other			
	тот	AL LINE LOSS	- 15 (A) (1
Nietes 133 46	. 1: 04 . 1: 00 14 . 15		
Note: Line 13	+ Line 21 + Line 28 Must Equal Line	4	
WATER LOSS	PERCENTAGE		
Unaccounted	For Water (Line 28 divided by Line 4)		

Month of:	April Year:	2014
, WOTH OT.	7\pm real.	201-
WATER PROD	UCED, PURCHASED & DISTRIBUTED	ALLONS (Omicionis
Water Produce		8,151
Water Purchase		9,087
	TOTAL PRODUCED AND PURCHASED	
WATER SALES	S	
Residential		9,859
Commercial		180
Industrial		
Bulk Loading S	tations	
Wholesale		
Other Sales	TAX EXEMPT	505
	TOTAL WATER SALES	
OTHER WATE	R USED /ater Treatment Plant	16°
Wastewater Pla		101
System Flushir		2,250
Fire Departmen		950
Other	COMPUTER ADJ & MISC.	409
0.1101	GOMIN OTERVIEW & MICO.	
	TOTAL OTHER WATER USED	
WATER LOSS		
Tank Overflows	S	
Line Breaks		870
Line Leaks		2,054
Other		
	TOTAL LINE LOSS	2) H : V
Note: Line 13	+ Line 21 + Line 28 Must Equal Line 4	
WATERLOSS	PERCENTAGE	
	For Water (Line 28 divided by Line 4)	

er Utility:			
he Month of:	May	Year:	2014
	May)	C/ALIL(0)	45 (000) (000)5).
WATER PROD	UCED, PURCHASED & DISTRIBUTE	D	and the second s
Water Produced	d	100	8,203
Water Purchase	ed		6,946
	TOTAL PRODUCED AND I	PURCHASED	
WATER SALES	3		
Residential			10,026
Commercial			199
Industrial			
Bulk Loading St	tations		
Wholesale	210202020		- 17
Other Sales	TAX EXEMPT		547
	TOTAL W	ATER SALES	
OTHER WATE	R USED		
Utility and/or W	ater Treatment Plant	The state of the s	175
Wastewater Pla	ant		
System Flushin			850
Fire Departmer			700
Other	COMPUTER ADJUSTMENTS	<del></del>	102
	TOTAL OTHER V	VATER USED	
WATER LOSS			
Tank Overflows	3		2.2
Line Breaks			800
Line Leaks			1,750
Other			
	TOTA	AL LINE LOSS	7
Note: Line 13	+ Line 21 + Line 28 Must Equal Line 4		
Note. Line 13	· Line 21 · Line 20 Must Equal Line 4		
	PERCENTAGE		

r Utility:	KNOX COUNTY UTILITY COM		
e Month of:	June	Year:	2014
	hradi	(O)ALL(O)	SES (OUTHER DEEDS)
WATER PROD	UCED, PURCHASED & DISTRIBU	TED	
Water Produce	d		9,070
Water Purchas	ed		5,237
	TOTAL PRODUCED ANI	DPURCHASED	
WATER SALE	S		
Residential			10,194
Commercial			179
Industrial			
Bulk Loading S	tations		
Wholesale			
Other Sales	TAX EXEMPT		520
	TOTAL	WATER SALES	-11391
OTHER WATE	RUSED		
	later Treatment Plant		180
Wastewater Pl			
System Flushir			500
Fire Departmen			200
Other	COMPUTER ADJUSTMENTS		244
	TOTAL OTHER	R WATER USED	1 6 5 5 5 5 5 5 5 5 5 5 5 5 5 5 5 5 5 5
WATER LOSS			
Tank Overflow	S		
Line Breaks			600
Line Leaks			1,690
Other	****		
	то	TAL LINE LOSS	1 00 1 1 0 1 1 1 1 1 1 1 1 1 1 1 1 1 1
Note: Line 13	+ Line 21 + Line 28 Must Equal Line	4	
	PERCENTAGE		
Unaccounted-	For Water (Line 28 divided by Line 4	)	141.7%

the Month of:	July Year:	2014			
tilo Month of.					
	and the second of the second o	RS (Omnuos)			
	OUCED, PURCHASED & DISTRIBUTED				
Water Produce		8,614			
Water Purchas		8,982			
	TOTAL PRODUCED AND PURCHASED				
WATER SALE	S				
Residential		11,887			
Commercial		182			
Industrial					
Bulk Loading S	Stations				
Wholesale Other Sales		5.02			
Other Sales	TAX EXEMPT	553			
3	TOTAL WATER SALES				
1					
OTHER WATE					
	Vater Treatment Plant	189			
Wastewater Pl		050			
System Flushii		850			
Fire Departme		675			
Other	COMPUTER ADJ & 2 METERS BUSTED	326			
1	TOTAL OTHER WATER USED	ita, etc.			
2 B WATER LOSS					
Tank Overflow					
Line Breaks		800			
6 Line Leaks		2,134			
7 Other					
3	TOTAL LINE LOSS	10 01 1 2 2 3 3 0 0			
9	+ Line 21 + Line 28 Must Equal Line 4				

#### RESOLUTION

# A RESOLUTION OF THE KNOX COUNTY UTILITY COMMISSION TO APPROVE A WATER RATE INCREASE FOR ITS CUSTOMERS EFFECTIVE OCTOBER 1, 2014

WHEREAS, the Pineville Utility Commission has increased the water rates to us from \$2.77 per 1,000 gallons to \$2.96 per 1,000 gallons, and

WHEREAS, an application to the Public Service Commission will be submitted for approval, and WHEREAS, the Public Service Commission may order rates that differ from these proposed rates NOW, THEREFORE, BE IT RESOLVED by the Knox County Utility Commission, as follows:

Monthly Rates 5/8x3/4" Meter	Current Rates	Proposed Rates	\$ & % Increase	
First 1,000 gallons	\$ 15.41	\$ 15.43	.02	.13%
Over 1,000 gallons	6.08/1,000 gal	6.10/1,000 gal	.02	.33%
1" Meter				
First 5,000 gallons	\$ 39.73	\$ 39.83	.10	.25%
Over 5,000 gallons	6.08/1,000 gal	6.10/1,000 gal	.02	.33%
2" Meter				
First 20,000 gallons	\$130.93	\$131.33	.40	.31%
Over 20,000 gallons	6.08/1,000 gal	6.10/1,000 gal	.02	.33%
3" Meter				
First 30,000 gallons	\$191.73	\$192.33	.60	.31%
Over 30,000 gallons	6.08/1,000 gal	6.10/1,000 gal	.02	.33%
4" Meter				
First 50,000 gallons	\$313.33	\$314.33	1.00	.32%
Over 50,000 gallons	6.08/1,000 gal	6.10/1,000 gal	.02	.33%

APPROVED AND ADOPTED at the regular meeting of the Commission on this the  $5^{th}$  day of Auqust, 2014.

Chairman

Attest:

Secretary

#### **LEGAL NOTICE**

Notice is hereby given that Knox County Utility Commission ("District") has filed an application with the Public Service Commission ("PSC") to adjust its water rates as a result of an increase from its supplier, Pineville Utility Commission. The proposed effective date is October 1, 2014. The proposed changes are as follows:

Monthly	<u> Rates</u>	Existing Rates P	roposed Rates	\$ Increase	% Increase
5/8" x 3	8/4" Meter				
First	1,000 gallons	\$15.41	\$15.43	.02	.13%
Over	1,000 gallons	6.08/1,000	6.10/1,000	.02	.33%
1" Mete	er				
First	5,000 gallons	\$39.73	\$39.83	.10	.25%
Over	5,000 gallons	6.08/1,000	6.10/1,000	.02	.33%
2" Mete	er				
First	20,000 gallons	\$130.93	\$131.33	.40	.31%
Over	20,000 gallons	6.08/1,000	6.10/1,000	.02	.33%
3" Mete	er				
First	30,000 gallons	\$191.73	\$192.33	.60	.31%
Over	30,000 gallons	6.08/1,000	6.10/1,000	.02	.33%
4" Mete	er				
First	50,000 gallons	\$313.33	\$314.33	1.00	.32%
Over	50,000 gallons	6.08/1,000	6.10/1,000	.02	.33%

The average bill for a customer using 5,000 gallons of water each month would increase .25% from \$39.73 to \$39.83 for an increase of .10 cents in the average customer's monthly bill.

Any person may examine this application at the district's office located at 1905 KY 930 Barbourville, Kentucky; telephone (606) 546-5600.

Any person may examine this application at the PSC located at 211 Sower Boulevard, Frankfort, Kentucky, Monday through Friday, 8:00 a.m. to 4:30 p.m. or on the PSC website at http://psc.ky.gov; telephone (502) 564-3940.