#### COMMONWEALTH OF KENTUCKY

#### BEFORE THE PUBLIC SERVICE COMMISSION

in the Matter of:

LOUISVILLE GAS AND ELECTRIC COMPANY

CASE NO. 2013-00373

ALLEGED FAILURE TO COMPLY WITH KRS 278.042

#### <u>ORDER</u>

Louisville Gas and Electric Company ("LG&E"), a Kentucky corporation which engages in the distribution for compensation of gas and electricity to the public for heat, light, power, and other uses, is a utility subject to Commission jurisdiction.<sup>1</sup>

KRS 278.042 requires the Commission to ensure that each electric utility constructs and maintains its plant and facilities in accordance with accepted engineering practices as set forth in the Commission's administrative regulations and orders and in the most recent edition of the National Electrical Safety Code ("NESC").

KRS 278.030 requires every utility to furnish adequate, efficient, and reasonable service. KRS 278.260 permits the Commission, upon its own motion, to investigate any act or practice of a utility that affects or is related to the service of a utility. KRS 278.280(1) further permits the Commission, after conducting such investigation and finding that a practice is unreasonable, unsafe, improper, or inadequate to determine the reasonable, safe, proper, or adequate practice or methods to be observed and to fix same by Order.

<sup>&</sup>lt;sup>1</sup> KRS 278.010(3)(a).

Pursuant to 278.280(2), which directs the Commission to prescribe rules and regulations for the performance of services by utilities, the Commission has promulgated Administrative Regulation 807 KAR 5:006, Section 25, which requires all utilities to adopt and execute a safety program. 807 KAR 5:006, Section 25(1) requires each utility to establish a safety manual with written guidelines for safe working practices and procedures to be followed by utility employees. Here, LG&E has adopted the LG&E Health and Safety Manual.

Commission Staff submitted to the Commission an Accident Investigation Staff Report ("Report") regarding this incident, which is attached to this Order as the Appendix. The Report alleges that on May 23, 2013, Seneca Newton, a LG&E employee, sustained injuries while replacing a 480-volt line in the underground network system at 719 West Jefferson Street in Louisville, Kentucky. The work crew at the job site included crew leader Robert Yates, victim Seneca Newton, Matt Bewley, and Scott Underwood. Preceding the incident, Mr. Newton was attempting to connect new energized secondary conductors. Mr. Newton was working on multiple energized conductors at the same time, and when the conductors were connected, an arc occurred, causing burns to Mr. Newton's right forearm. Mr. Newton admitted that he was not wearing his sleeves down and buttoned at the time of the incident.<sup>2</sup>

The access grate to the underground vault at the incident site was also not secured to prevent unauthorized entry, and the access ladder was not made of nonconductive material.

<sup>&</sup>lt;sup>2</sup> See Attachment A to the Report, Seneca Newton's written statement.

Based on Commission Staff's investigation of the incident as set forth in the

Report, the information provided by LG&E in its seven-day summary report (Attachment

A to the Report), Commission Staff alleges that LG&E has violated multiple provisions

of the NESC and of its safety manual. These violations are identified as follows:

1. Failure to properly phase the conductors prior to connecting the two conductors.

a. NESC, Part 3, Section 31, Rule 313.A.3 – General Requirements applying to Underground Lines – Tests – When considered necessary, lines and equipment shall be subjected to practical tests to determine required maintenance.

b. NESC, Part 4, Section 42, Rule 420.C.4 – General Rules for Employees – Safeguarding Oneself and Others – Employees who work on or in the vicinity of energized lines shall consider all of the effects of their actions, taking into account their own safety as well as the safety of other employees on the job site, or on some other part of the affected electric system, the property of others, and the public in general.

c. LG&E Health & Safety Manual, A.2.1 (Individual Responsibility) – General Rules – Individual Responsibility – It is the responsibility of each employee to perform assigned duties to assure:

- a. Safety to himself or herself.
- b. Safety to fellow employees.
- c. Protection of the public.
- d. Protection of company property

d. LG&E Health & Safety Manual, E.8.6 – Underground Residential Distribution – Entering Underground Structures – Before any work is done on a cable, it shall be identified by an approved method. If there is any doubt as to the identification, work shall not be started until checked and identified by a qualified employee.

2. Failure to work on only one energized conductor at a time.

a. LG&E Health & Safety Manual, E.5.7 – Underground Residential Distribution – Work on Energized Equipment – URD – Only one energized secondary or service conductor shall be worked on at any one time, and protective devices shall be used to insulate or isolate it from all others.

b. LG&E Health & Safety Manual, E.9.7 – Underground Residential Distribution – Work on Energized Cables, Manholes or Vaults – Immediately after each conductor of an energized cable less than 600 volts is cut in two, the ends shall be insulated before another conductor is cut. During the course of the work, only one insulated conductor shall be worked at any one time.

3. Failure to lock access grate to utility vault.

NESC, Part 3, Section 32, Rule 323.E.3 – Underground Conduit System – Vault and Utility Tunnel Access – Where accessible to the public, access doors to utility tunnels and vaults shall be locked unless qualified persons are in attendance to restrict entry by unqualified persons. When vaults and utility tunnels contain exposed live parts, prominent safety signs shall be visibly posted before entering the vault.

4. Failure to button sleeves while performing work on energized underground cables.

LG&E Health & Safety Manual, E.5.8 – Underground Residential Distribution – Work on Energized Equipment – URD – An approved shirt or coveralls, with full-length sleeves rolled down and cuffs buttoned, shall be worn when work is performed on any energized UG cable or apparatus.

5. Failure to use an approved nonconductive ladder to gain access to the vault.

LG&E Health & Safety Manual, E.8.4 – Underground Residential Distribution – Entering Underground Structures – An approved nonconductive straight ladder shall always be used in entering or leaving a manhole or vault. Climbing into or out of manholes by stepping on cables or hangers is forbidden.

Based on its review of the Report and being otherwise sufficiently advised, the

Commission finds that prima facie evidence exists that LG&E has failed to comply with

KRS 278.042, the most recent edition of the National Electrical Safety Code, and LG&E's Safety Manual. We further find that a formal investigation into the incident that is the subject matter of the Report should be conducted and that this investigation should also examine the adequacy, safety, and reasonableness of LG&E's practices related to the construction, installation, and repair of electric facilities.

The Commission, on its own motion, HEREBY ORDERS that:

1. LG&E shall submit to the Commission, within 20 days of the date of this Order, a written response to the allegations contained in the Report.

2. LG&E shall appear on Wednesday, January 29, 2014, at 10:00 a.m. Eastern Standard Time, in Hearing Room 1 of the Commission's offices at 211 Sower Boulevard, Frankfort, Kentucky, for the purpose of presenting evidence concerning the alleged violations of KRS 278.042, from the most recent edition of the National Electrical Safety Code, LG&E's Safety Manual, and showing cause why it should not be subject to the penalties prescribed in KRS 278.990(1) for these alleged violations.

3. At the scheduled hearing in this matter, LG&E shall also present evidence on the adequacy, safety, and reasonableness of its practices related to the construction, installation, and repair of electric facilities as they relate to the facts of this case and whether such practices require revision as related to this incident.

4. The January 29, 2014 hearing shall be recorded by videotape only.

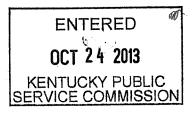
5. The Report in Appendix A is made a part of the record in this case.

6. Any requests for an informal conference with Commission Staff shall be set forth in writing and filed with the Commission within 20 days of the date of this Order.

Case No. 2013-00373

-5-

By the Commission



ATTEST Executive Director

Case No. 2013-00373

#### APPENDIX

# APPENDIX TO AN ORDER OF THE KENTUCKY PUBLIC SERVICE COMMISSION IN CASE NO. 2013-00373 DATED OCT 2 4 2013

Steven L. Beshear Governor

Leonard K. Peters Secretary Energy and Environment Cabinet



Commonwealth of Kentucky **Public Service Commission** 211 Sower Blvd. P.O. Box 615 Frankfort, Kentucky 40602-0615 Telephone: (502) 564-3940 Fax: (502) 564-3460 psc.ky.gov David L. Armstrong Chairman

James W. Gardner Vice Chairman

Charles Borders Commissioner

## ACCIDENT INVESTIGATION STAFF REPORT

Report Date: August 13, 2013

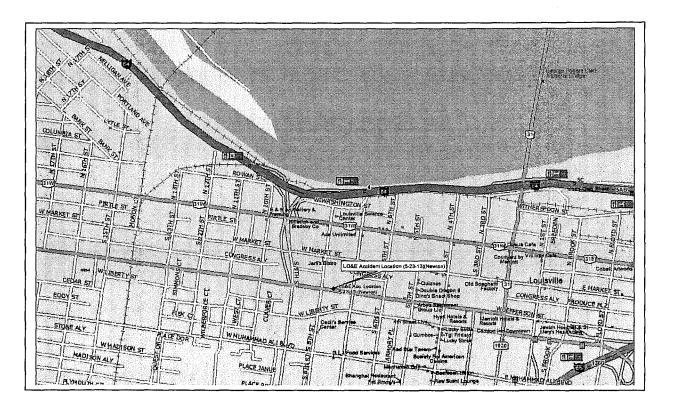
Accident Date: May 23, 2013

Serving Utility: Louisville Gas and Electric

Accident Location: 719 West Jefferson Street, Louisville, Kentucky

Accident Victims: Seneca Newton

PSC Investigator: Steve Kingsolver



KentuckyUnbridledSpirit.com



An Equal Opportunity Employer M/F/D



Electric Utility Personal Injury Incident Report

Utility:	Louisville Gas and Electric (LG&E)
Reported By:	Ken Sheridan Director of Operations and Security
Incident Occurred:	Approximately 12:39PM, May 23, 2013
Utility Discovered:	Approximately 12:39PM, May 23, 2013
Utility Discovered Treat	ment to the victim: Approximately 4:25PM, May 23, 2013
PSC Notified:	Approximately 4:30PM, May 23, 2013
PSC Investigated:	9:00 AM, May 24, 2013
Report Received:	May 30, 2013
Incident Location:	719 West Jefferson Street Louisville, Jefferson County, Kentucky

#### **Incident Description:**

This accident took place on May 23, 2013 at approximately 12:39 PM at 719 West Jefferson Street, Louisville, Kentucky. The victim, Seneca Newton, was working as a crew member on a crew that was in the process of replacing secondary conductors, 480 Volts, between two vaults that are part of the LG&E underground network system. The conductor being replaced had to pass through two manholes between the two vaults. The conductors were in place and had been energized from one of the vaults through the two manholes and into the vault where this accident happened. In the LG&E underground network system there are multiple sources feeding into a set of underground secondary conductors. The victim was in the process of connecting the new energized secondary conductors to a second source that would also be feeding the new secondary conductors. There is a process called phasing that will determine which conductors can and cannot be connected together. This process was not completed by the victim before he attempted to connect two of the conductors together. This action created an arc that caused burns to the victim's right forearm. The victim admits he did not have his sleeves down and buttoned as required by the LG&E safety manual. During my accident site visit it was noticed that the access grate to the below ground vault where this accident took place was not secured to prevent untrained persons from entering the vault as required by the National Electrical safety Code. Also during this accident site visit it was noticed that the access ladder used to gain entry into this vault was not made of non-conductive material as required by the LG&E Safety Manual.

Victim:	Name:	Address:	Employer:
-	Seneca Newton	6611 Fernbush Drive Louisville, Kentucky 40228	LG&E
Witnesses:	Name:	Position	Employer:
	Matt Bewley	Network Technician B	LG&E
	Scott Underwood	Network technician C	LG&E

#### Employee at job site but did not witness accident:

Name:	Position	Employer:
Robert Yates	Lead Network Technician	LG&E
(Employee in Ch	arge of this Job Site)	

Note: Statements from the 4 employees listed above are made part of the Utility Summary Report.

Information From: Name:	Position:	Employer:
Ken Sheridan	Director of Operations and Security	LG&E
Keith McBride	LG&E/KU Investigator	LG&E
Bill Harper	Group Leader	LG&E

Temp & Weather: 70-75 Clear and Dry

#### **FINDINGS:**

It is the investigator's opinion that LG&E did not meet or exceed the following requirements set forth in the Commission Regulations, the National Electrical Safety Code, and the LG&E Safety Manual.

#### RELEVANT CODES, STATUTES, REGULATIONS, OR SAFETY MANUAL ISSUES THAT ARE PERTINENT TO THE INVESTIGATION

#### 278.042 Service adequacy and safety standards for electric utilities National Electrical Safety Code

(1) For the purposes of this section, "NESC" means the National Electrical Safety Code as published by the Institute of Electrical and Electronics Engineers, Inc.

(2) Except as otherwise provided by law, the commission shall, in enforcing service adequacy and safety standards for electric utilities, ensure that each electric utility constructs and maintains its plant and facilities in accordance with accepted engineering practices as set forth in the commission's administrative regulations and orders and in the most recent edition of the NESC.

Effective: June 24, 2003 History: Created 2003 Ky. Acts Ch. 84, sec. 1, Effective June 24, 2003.

2012 National Electric Safety Code: See 2012 NESC Code to view each rule in its entirety.

#### National Electrical Safety Code

Part 3: Safety Rules for Underground Lines
Section 31: General Requirements applying to Underground Lines
313: Inspection and Tests of Lines and Equipment
A: Tests
3: When considered necessary, lines and equipment shall be subjected to practical tests to determine required maintenance.
(P-234)

#### National Electrical Safety Code

Part 3: Safety Rules for Underground Lines
Section 32: Underground Conduit System
323: Manholes, Hand holes, and Vaults
E: Vault and Utility Tunnel Access
3. Where accessible to the public, access doors to utility tunnels and vaults shall be locked unless qualified persons are in attendance to restrict entry by unqualified persons. When vaults and utility tunnels contain exposed live parts, prominent safety signs shall be visibly posted before entering the vault.

(P-241)

#### National Electrical Safety Code

Part 4: Work Rules for the Operation of Electric Supply and Communication Lines and Equipment

Lines and Equipment

Section 42: General Rules for Employees

420: General

**C:** Safeguarding Oneself and Others

4: Employees who work on or in the vicinity of energized lines shall consider all of the effects of their actions, taking into account their own safety as well as the safety of other employees on the job site, or on some other past of the affected electric system, the property of others, and the public in general.

(P-269)

#### 807 KAR 5:006. General rules.

RELATES TO: KRS 65.810, 74, 96.934, 220.510, 278, 49 C.F.R. Part 192, 49 U.S.C. 60105 STATUTORY AUTHORITY: KRS 278.230, 278.280(2), 49 C.F.R. 192

NECESSITY, FUNCTION, AND CONFORMITY: KRS 278.230(3) requires every utility to file with the commission reports, schedules, and other information that the commission requires. KRS 278.280(2) requires the commission to promulgate an administrative regulation for the performance of a service or the furnishing of a commodity by a utility. This administrative regulation establishes requirements that apply to electric, gas, water, sewage, and telephone utilities.

#### 807 KAR 5:006 General Rules Section 24: Safety Program

Section 24: Safety Program: Each utility shall adopt and execute a safety program, appropriate to the size and type of its operations. At a minimum, the safety program shall:

(1) Establish a safety manual with written guidelines for safe working practices and procedures to be followed by utility employees.

(2) Instruct employees in safe methods of performing their work.

(3) Instruct employees who, in the course of their work, are subject to the hazard of electrical shock, asphyxiation or drowning, in accepted methods of artificial respiration.

#### LG&E Safety Manual (May 23, 2013 Accident) (Victim: Newton) See LG&E Safety Manual to view each rule in its entirety.

#### LG&E Safety Manual

A. General Rules

A.2 Individual Responsibility

A.2.1 It is the responsibility of each employee to perform assigned duties to assure:

a. Safety to himself or herself.

- b. Safety to fellow employees.
- c. Protection of the public.
- d. Protection of company property

(P-25)

#### LG&E Safety Manual

E. Underground Residential Distribution
 E.5 Work on Energized Equipment — URD

**E.5.7** Only one energized secondary or service conductor shall be worked on at any one time, and protective devices shall be used to insulate or isolate it from all others. **(P-126)** 

#### LG&E Safety Manual

E. Underground Residential Distribution
E.5 Work on Energized Equipment — URD
E.5.8 An approved shirt or coveralls, with full-length sleeves rolled down and cuffs buttoned, shall be worn when work is performed on any energized UG cable or apparatus.
(P-126)

#### LG&E Safety Manual

E. Underground Residential Distribution
E.8 Entering Underground Structures
E.8.4 An approved nonconductive straight ladder shall always be used in entering or leaving a manhole or vault. Climbing into or out of manholes by stepping on cables or hangers is forbidden. (P-130)

#### LG&E Safety Manual

E. Underground Residential Distribution

E.8 Entering Underground Structures

**E.8.6** Before any work is done on a cable, it shall be identified by an approved method. If there is any doubt as to the identification, work shall not be started until checked and identified by a qualified employee.

(P-130)

#### LG&E Safety Manual

E. Underground Residential Distribution E.9 Work on Energized Cables, Manholes or Vaults

**E.9.7** Immediately after each conductor of an energized cable less than 600 volts is cut in two, the ends shall be insulated before another conductor is cut. During the course of the work, only one insulated conductor shall be worked at any one time. **(P-130)** 

#### **Recommendation:**

Information on Completed Job Briefing Forms: Insure that all signatures and employee numbers are legible. (Possibly print name and sign) Investigated By:

Name:

Company:

Signed:

Stine Kongaluer

Date:

8-13-13

Attachments:

A. Utility Incident Report

B. KPSC Photographs of Incident Site C. KPSC Map of Accident Location

Attachment A

**Utility Incident Report** 



May 29, 2013

Mr. Eric Bowman Kentucky Public Service Commission 211 Sower Blvd. P.O. Box 615 Frankfort, KY 40602

Re: Secondary Flash Burn Date of Incident: May 23, 2013

Dear Mr. Bowman:

I am forwarding the enclosed Investigation Report prepared by Keith McBride regarding the injury of LG&E employee Seneca Newton that occurred in Jefferson County, Kentucky on Thursday, May 25, 2013. Louisville Gas & Electric Company is providing this report to the KPSC in accordance with the applicable seven-day reporting requirement. Please return a file stamped copy of the report in the envelope provided.

Should you need additional information concerning this incident, please contact me at (502) 627-3203 so I can direct your request to the appropriate person.

Sincerely. Warren Jay

JW/kcg

Enclosures:

- 1) Area print
- 2) Utility photographs
- 3) Job briefing form
- 4) Written statements
- 5) Training excerpts

RECEIVED

MAY 80 2013

#### PUBLIC SERVICE COMMISSION

LG&E and KU Energy, LLC Corporate Law 220 W. Main Street Louisville, Kentucky 40202 www.lge-ku.com

Jay Warren Senior Corporate Attorney T 502-627-3203 F 502-627-3367 Jay.Warren@lge-ku.com

REVIEWE3

### **INVESTIGATION REPORT**

Secondary Flash Burn / LG&E Employee

Type of Report

Keith McBride

Investigator

13-ED-E-012 Report Number

May 23, 2013 Date of Incident

## Location: 719 West Jefferson Street Louisville, Jefferson County, Kentucky, 40203

### **Incident Summary**

On May 23, 2013 at approximately 12:39 P.M. Seneca Newton, LG&E-KU Network Technician-A was making a connection on a 480 volt line in a vault in front of 719 West Jefferson between 7<sup>th</sup> Street and 8<sup>th</sup> Street on the north side.

An arc occurred and Mr. Newton received a flash burn to his right forearm.

Ken Sheridan, Director of Operations and Security notified the Kentucky Public Service Commission (KPSC) of the incident.

### **Incident Investigation**

On May 23, 2013 at approximately 12:39 P.M. Seneca Newton, LG&E-KU Network Technician-A was making a connection on a 480 volt line in a vault in front of 719 West Jefferson between 7<sup>th</sup> Street and 8<sup>th</sup> Street on the north side.

While making the 480 volt connection, an arc occurred and Mr. Newton received a flash burn to his right forearm. Mr. Newton was taken to the hospital by an LG&E Team Leader where he received treatment.

On May 23, 2013 LG&E Network crews were replacing a 480 volt line because several days prior, voltage was detected on the outside of the insulation. The crews opened up the 480 volt line in the vault in front of 719 West Jefferson in preparation of replacing a section of the 480 volt line west of the vault near 8<sup>th</sup> Street.

Once the sections of conductors were replaced, Mr. Newton started making the 480 volt connection while energized. Mr. Newton installed a line limiter on one conductor and when Mr. Newton attempted to make the second connection on that phase, an arc occurred.

Investigation found that Mr. Newton was relying on markings placed on the cables and did not phase the conductors.

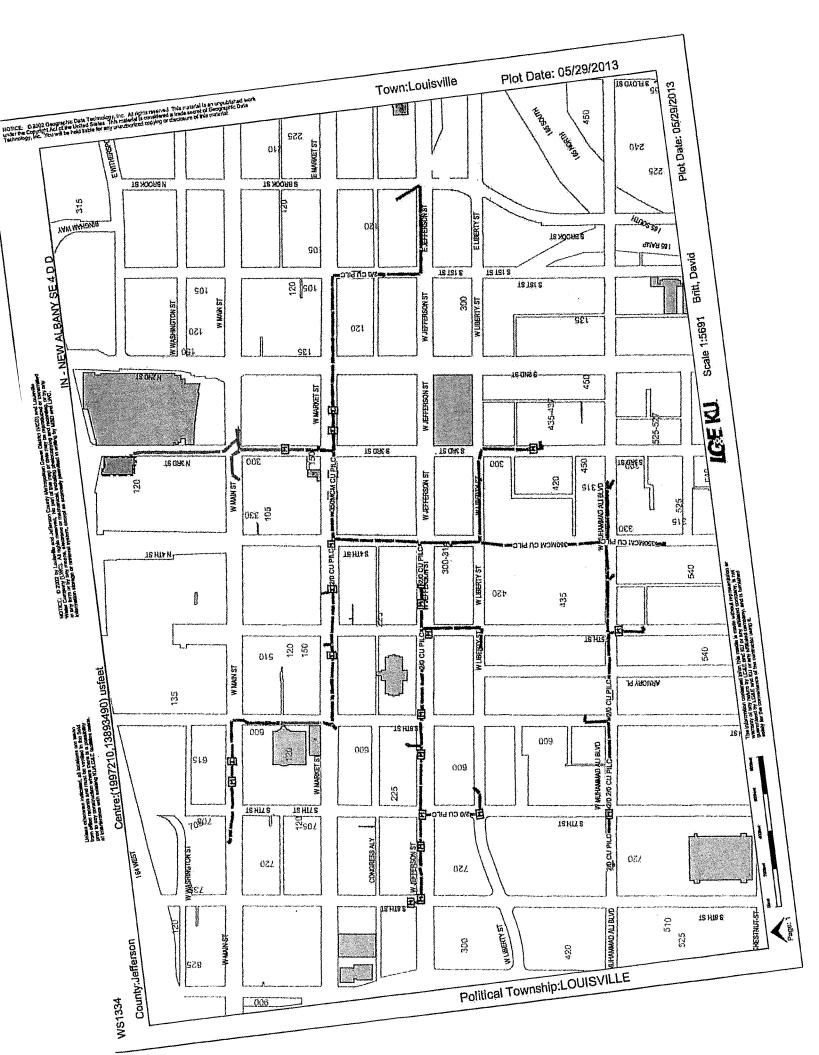
It appears that Mr. Newton bucked phases on this 480 volt line. Mr. Newton received burns to his right forearm and was taken to the hospital where he received treatment and was released that same day.


Injured Employee: Seneca Newton, Network Technician-A 6611 Fernbush Drive Louisville, Kentucky 40228 DOB:


Robert Yates, Lead Network Technician / Not in vault Matt Bewley, Network Technician-B / Co-worker Scott Underwood, Network Technician-C / Co-worker


- Temperature : 70 75 degrees / clear
- Secondary glove testing expiration date: July 5, 2013
- Leather protectors used

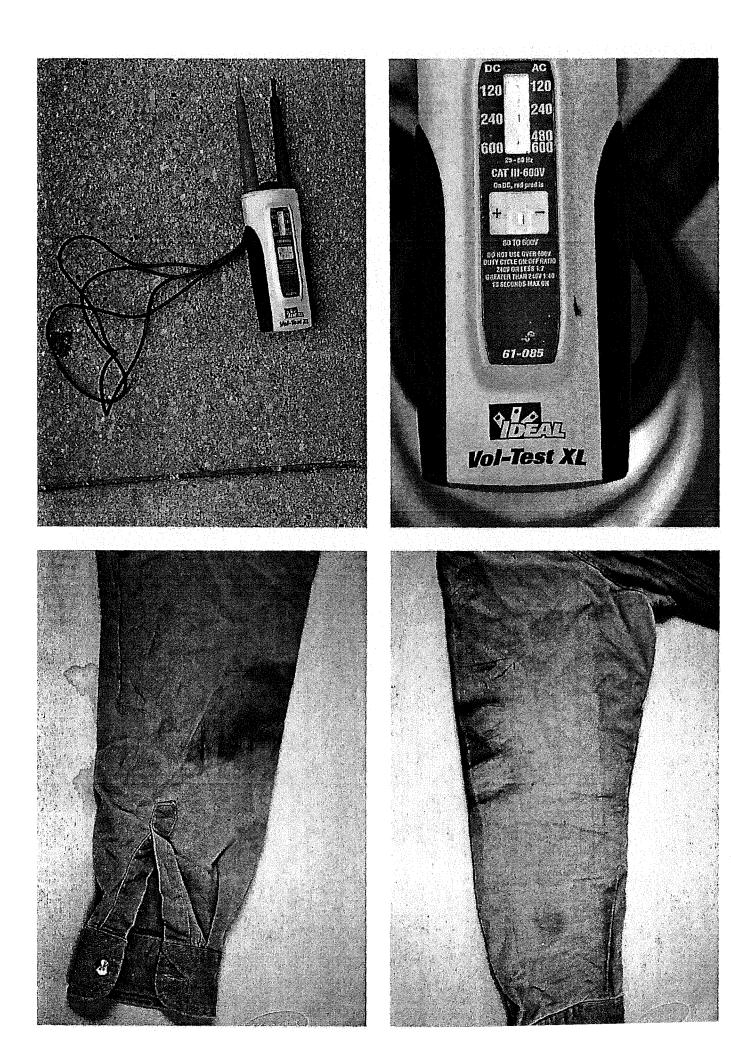
DATE OF REPORT: May 29, 2013 END OF REPORT

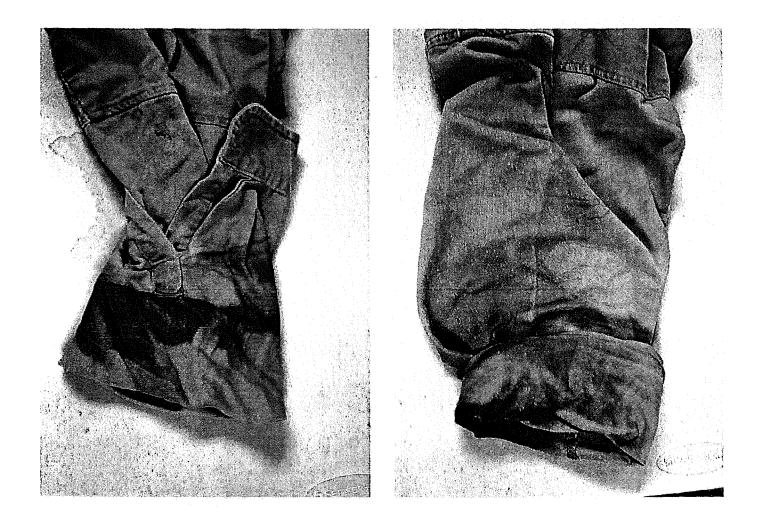












# Pre-job briefing

×	270 8404	
Date 5-23-13 Job	<u># 3708484</u>	
ocation 7th + Jefferson		a PPL company
2051319 Circuit # <u>1334, 1336</u> Voltage <u>13.8 KV</u> Circ	uit on "One-Shot" 🗹 Yes	□No
	eman/person in charge	Robert Yates
learest medical facility University of Lou	Emergency con	tact # (500)627-3366
art I — Provide work overview discussed with the cre		911
Isolate old section of 480 V	ties and pull o	out. Install 2
new sets of 500 mcm and c		
the vault. Phase in cable other		
The volu / . I mass In cubic with		
Part II – List recognized hazards and preventions disc Wear and use all proper PPE. ( and around the jobsite.	ussed with the crew: 06.serve all haza	ards with the job
wear and use all proper PPE. ( and around the jobsite.	ussed with the crew: 06 <i>serve all haze</i>	ards with the job
Wear and use all proper PPE. ( and around the jobsite.	<u>Observe all hazi</u>	ards with the job
Wear and use all proper PPE. ( and around the jobs, te iscussion topic guide (check all that apply) Work procedures involved	Ob <u>serve all haza</u>	
Wear and use all proper PPE. ( and around the jobsite. iscussion topic guide (check all that apply) Work procedures involved Bucket or line truck placement	Ob <u>serve all haza</u> ⊡Cover-up required ⊡Assignment of work	c tasks
Wear and use all proper PPE. ( and around the jobs, te iscussion topic guide (check all that apply) Work procedures involved Bucket or line truck placement Material handling and rigging	Ob <u>serve all haza</u> [] Cover-up required [] Assignment of work [] Traffic control requi	c tasks rements
Wear and use all proper PPE. ( and around the jobs, te. iscussion topic guide (check all that apply) Work procedures involved Bucket or line truck placement Material handling and rigging Special precautions needed	○ bserve all haze         ○ Cover-up required         ○ Assignment of work         ○ Traffic control requi         ○ Public safety precau	ctasks rements itions
Wear and use all proper PPE. ( and around the jobs, te. iscussion topic guide (check all that apply) Work procedures involved Bucket or line truck placement Material handling and rigging Special precautions needed Energy source controls (cut-outs, switches, reclosers,	○ bserve all haze         ○ Cover-up required         ○ Assignment of work         ○ Traffic control required         ○ Public safety precau         ○ Utility locates (mark	tasks rements utions xed/unmarked)
Wear and use all proper PPE. ( and around the jobs, te iscussion topic guide (check all that apply) Work procedures involved Bucket or line truck placement Material handling and rigging Special precautions needed Energy source controls (cut-outs, switches, reclosers, grounds, generator backfeed, "open points")	Cover-up required Cover-up required Assignment of work Traffic control requi Public safety precau Utility locates (mark	c tasks rements utions red/unmarked)
Wear and use all proper PPE. ( and around the jobs, te.) iscussion topic guide (check all that apply) Work procedures involved Bucket or line truck placement Material handling and rigging Special precautions needed Energy source controls (cut-outs, switches, reclosers, grounds, generator backfeed, "open points") Grounding (when necessary)	Cover-up required Cover-up required Assignment of work Traffic control requi Public safety precau Utility locates (mark Environmental issue	c tasks rements utions xed/unmarked) es groups in area
Wear and use all proper PPE. ( and around the jobs, te iscussion topic guide (check all that apply) Work procedures involved Bucket or line truck placement Material handling and rigging Special precautions needed Energy source controls (cut-outs, switches, reclosers, grounds, generator backfeed, "open points") Grounding (when necessary) Personal protective equipment (PPE)	Cover-up required Cover-up required Assignment of work Traffic control requi Public safety precau Utility locates (mark Environmental issue identify other work	c tasks rements itions red/unmarked) es groups in area y change during the day
Wear and use all proper PPE. and around the jobs, te. iscussion topic guide (check all that apply) Work procedures involved Bucket or line truck placement Material handling and rigging Special precautions needed Energy source controls (cut-outs, switches, reclosers, grounds, generator backfeed, "open points") Grounding (when necessary) Personal protective equipment (PPE) Observer responsibilities	Cover-up required Cover-up required Assignment of work Traffic control requi Public safety precau Utility locates (mark Environmental issue Identify other work Conditions that may Confined-space entit	c tasks rements utions ted/unmarked) es groups in area y change during the day ty procedures
Wear and use all proper PPE. and around the 'obsite' Discussion topic guide (check all that apply) Work procedures involved Bucket or line truck placement Material handling and rigging Special precautions needed Energy source controls (cut-outs, switches, reclosers,	Cover-up required Cover-up required Assignment of work Traffic control requi Public safety precau Utility locates (mark Environmental issue identify other work	c tasks rements utions ted/unmarked) es groups in area y change during the day ty procedures

Each of the following crew members has been included in this discussion involving the potential risks of the works at this location and understands the necessary precautions to ensure the safety of everyone involved:

Signature	Employee # 	Signature	Employee # 26575
MANDY	2000	Source	27253
		·····	

. (

Wiggyadow Ceble to the west installed fust = Un conced He blace place on both of der to englet the Job. 大岛 Crimps ouse limiters and getergue 3 torch 3 Opered Clayt West down setlened The secondary cable that again. may af Closed Men by to there to vark - 755M ends in acdar to vill all the rebie headed tepe then by the Goles and reced the bet mercul both s'ided of the able WHG place 1777 Me Scott Servera and what in Réconstad Secondary Cables to remove to cerrere Burndy Holds And then Set up lares Tripodered signs. Serves and I marked in markale Closed hele when finished and moved job. इंहरें वर्ट ईस्करपेटांय हिंदीह Screece worked. It whole while we pelled 2 while servere gat in the hole Opered Merhols 7-561 40 2000 - 51000 Set up some Trigod 3.5 gas المعود وددادد بعد في مل بعد ادج عمط طاء وحدد اعد All he de the Jab site a polued thom (1)

$\mathcal{D}$	
مر بر این	And stripped the other cuble to make connections. When tried to make connections the cable
مە «ە «ايىلى باغ» چەر «بىرىيەنىڭ - - - بىرىيە «بىرىيەر» بىرىيە مەرەبىيە س	1 Section of the sect
	1
• ••••	
ana an	an analy interesting and a second of the same of the same of the same and the same of
ana	and a set of
-	namena ( sama man) — na ja jaman fan ( a Capito) (pa) a na 10 ( a Capito) (pa) ( a Capito)
م <sup>ر</sup> مەنسىرىم بېرچە سورە مەر <sup>ى</sup> م	**************************************
	an a
1999 1999 1999 1999 1999 1999 1999 199	
	une neues, where it is not the states and the second states and th
	an management of the second
۲) ( ( ( ( ( ( ( ( ( ( ( ( ( ( ( ( ( ( (	n na anderen na na provinsi ogen stander ogen stander i de stander ogen som en

Burn in Park E-Z Woult an Poblet MATES - Accived at the jobsite around 8:15 am the side in the - Wroth out a job briefing and had a 10 min discussion ... with the crew about the job. Crew included Yates, Newton, Bewley, and Underwood Mindow, course and some how we want over the job which included de-energizing the 4800 tie between Park E-z and the Juvenile Vault. Cutting out and replacing a section of cable, the section have - Discussed the hazards involved, aic testing manholes and Vaults, Using all required PPE and testing equipment. Set up jobsite with cones and signs. - Opened Juvenile vault and the manhole across the street from Juvenile Vault. - Installed 2 new sets of 500 mcm secondary from the manhale to the vault. - De-energized the 480 v tie between vaults by cutting cables in each vault. - Tested cables in 2 manholes to verify cables were de-mergized. - After testing was complete we removed burndy molds and crimped the dead cable back together. Mike Byrum's crew re-energized the 2 sets of cable at the Juvenile Vault back to the Park E-2 vault Senecal Scott, + Matt worked in the vault and Yates was the top man. We talked about the proper steps to reconnecting the 2 setts back together. Seneca verified with a wiggy that the cables had voltage both ways.

$\tilde{\mathcal{V}}$	
- I heard a bang and fire coming out of the vau	£
- I yelled to see if everyone was fine but it was	allor
30 sec. before there was any response.	
- All 3 guys came out of the vault and seemed the	
- Seneca showed me his arm, which was burned, and	
called Neal Purvis at 12: 42 pm to inform him ab	
situation.	a day any fit the second second second
- Neal took Seneca to the University of Louisville +	PCint
treatment.	
- We completed the work shortly after the accident	a an
	e our constant and a second and a
	- naving a contractor of the second
an examination of the termination of the second of the sec	a meren affire and the states are assessed
	e minimum internet and a second second
and the second method of the second	
	felinterenter to the second
	and a start of the second s
1977 - TO THE REPORT OF THE RE	a forme of the state of the sta
and a second s	ing an
	adaanan maanaa muuqamuu muunayaana
the course that allowed an else states and a second a	network any of a strain device of a subgroup to be a strain one
	an ta junta harinta hari a ya an an a na an an an an an an an an an
a contraction of the manufacture of the second of the seco	and a second

	Scott UNDERWOOD
ىلىرىيىنى ئۇرۇپىيە بەۋىرۇر يېرىلىرىكى بىرىيە مەربىيە مەربىيە بىرىيە بىرىيە بىرىيە بىرىيە بىرىيە بىرىيە بىرىيە ب تەربىيە بىرىيە	- Arrived to job on Jefferson
a. 1999 - 1999 - 1999 - 1999 - 1999 - 1999 - 1999 - 1999 - 1999 - 1999 - 1999 - 1999 - 1999 - 1999 - 1999 - 19	- Did job bricking and discussed jeb.
re no terming mug ketäring keredi Zimerin dirkon	- Popped manhole ild on Jefferson accross From
	Juvenille vault.
، سند، دو نځهمه نه کې ويو و وي و ور و کې و ور و کې و و و و و و و و و و و و و و و و و	Contraction for the second state of the second
unt die der nie eine gester gester die die seine d	1- Set up tripodict and put up cones in the
مى دەر مىسىرى مەركىر <u>ھەركەر مەركە تەركە تەركە تەركە مەركەر مەركەر مەركەر مەركەر مەركەر مەركەر مەركەر مەركەر مە</u>	work submean with the submean
	- Saneca went into manhele and began to
e e e e e e e e e e e e e e e e e e e	Snake waits agoing with south the gurenille waits
1 <b></b>	- He pulled back out snalse putting mule string
	in conduit and did their same for the marked
ىرىمىيە ھەرەرەر يۈكۈمەر ھايىر <sup>2</sup> ىمىيە بەرەمىيەت ي	next duct - within the house billion high
	- I helpedie pulli of winch line anto pull vion
	new cable it is in the internet when the planter with
L'and the foregoing of the first state of the state of th	- We pulled in 2 sets of 500 copper
۲۰۰۹ مند معد معد معد المعرف المعرف المعالي و المعرف المعالي المعالي المعالي المعالي المعالي المعالي المعالي ال المعالي المعالي	Secondary All his house here the dealer and the day in the second s
*****	- we closed up manhole and went to
Sencea, Matt B	- Packseasy - vaultistic geometry and the state of the second stat
- Me A	- ukat down into man vault i ton cut. the 1980 r
	the between Parkensy vaultion and Juvenille vault with
ana ana di supanse di Yasali akabaste ya wasannya.	- we taped each slde what cable and we cut it
۵. پېرېمېنې وهور کې کې کې د د د د ور د ور د ور د ور د ور د ور د	and immediately put fingers idni each end
	- Once Sinisted we came out of vault
	- we set up and popped manhole infront
a anna ann an Star Strage a 1997 an 1996 an 1996 a strans a dhùir a st	of Parkensy voult.
٠ ٤ ٩٠٠٠٠٠ ٠٠٠٠٠ - ١٩٠٠ - ١٩٠٠ - ١٩٩٩ - ١٩٩٩ - ١٩٩٩ - ١٩٩٩ - ١٩٩٩ - ١٩٩٩ - ١٩٩٩ - ١٩٩٩ - ١٩٩٩ - ١٩٩٩ - ١٩٩٩ - ١٩٩٩	- Serieca and Matt went down to remove
*	old been burndy moles and make straight

- I worked the top of the hole for a	5
Few montes	
- Then went and got an extra air monitor fro.	
Typene Dursey to go back down into:	
Packensy vault to hang new racks for the	
480 r. tie we was working it en	
- Then matt and Seneca came down while in E	a a na na fairte francés ar sain ar la na sain ar sain A sain
was finishing up the racks	ال المعاد المعادية ا
- They began to check the cables with the	
wigi	a tanan a faran a faran a tanan
· Robert to ld us that Mille Byrums crew-had	
made 2 All cables hot to using the same	the second se
- Senera and Matt sturked using the wight with ind I	ر از این ه شده کاره سری انتراز معروف میرون این و معروف میرون این و میرون میرون میرون میرون میرون میرون میرون م
	ار این میروند این میروند. این میروند این میروند این میروند میروند این م میروند این میروند این م
- Senera and Matt sturked using the wight and I	ی از می در ۲۹ می در این
- Seners and Matt sturked using the wight with ind I- was picking some stiff up off of the Sloer.	
- Seners and Matt sturked using the wight and I was picking some stiff up off of the Sloer. They asked me: to been help and hold is cable. We made sure both cables were not with the wight	•
- Seners and Matt sturked using the wight and I was picking some stiff up off of the Sloer. They asked me: to both help and hold is cable. We made sure both cables were hot with	•
- Seners and Matt started using the wight which I was picking some stiff up off of the Sloer. They asked me: to keep and hold in cable: We made sure both cables were not with the wight we put Suse limiter on my cable and slid tube when we want to tap both cables logether thats	en
- Seners and Matt sturked using the wight which I was picking some stiff up off of the Sloor. They asked me to know help and hold in cable. We made sure both cables were not with the wight we put Suse limiter on my cable and slid the	en
- Seners and Matt started using the wight which I was picking some stiff up off of the Sloer. They asked me: to keep and hold in cable: We made sure both cables were not with the wight we put Suse limiter on my cable and slid tube when we want to tap both cables logether thats	0 <b>-</b> 8
- Seners and Matt started using the wight and I use picking some striff up off of the Sloor. They asked me to help and hold in cable. We made sure both cables were both with the wight we put Size limiter on my cables and slid tube when we want to tap both cables bogether thats when we explosion occured	<b>0.</b> 5 - 1 - 3 ( - 7 - 9 - 1 2
- Senera and Matt started using the wight with and I was picking some stift up off of the Sloor They asked me to both help and hold in cable. We made sure both cables were both with the wight We put Suse limiter on my cables and slid tube when we wint to top both cables and slid tube We made sure both cables and slid tube when we wint to top both cables and came	<b>0.</b> 5 - 1 - 3 ( - 7 - 9 - 1 2
- Senera and Matt sturked using the wight and I uss picking some stuff up off of the Silver. They asked me to both help and hold ha cable: We made sure both cables were not with the wight We put Suse limiter on my cable and shid tube when we wint to top both cables bogether thats when we wint to top both cables bogether thats	<b>0.</b> 5 - 1 - 3 ( - 7 - 9 - 1 2
- Senece and Matt starled using the wight and I was picking some stift up off of the Sloor. They asked me to both help and hold he cable: We made sure both cables were not with the wight We put Suse limiter on my cable and slid tube when we want to top both cables bogether thats when in the explosion occured Merrine Covered back up both ends and came up out of vault.	<b>0.</b> 5 - 1 - 3 ( - 7 - 9 - 1 2
- Senece and Matt stacked using the wight and I use picking some stiff up off of the Sloor. They asked me to held held a cable. We made sure both cables were not with the wigh We put suse limiter on my cables and slid the when we want to top both cables logether thats when we want to top both cables logether thats when in the mere plosion occured meter of back up both ends and came up out of vault.	<b>0.</b> 5 - 1 - 3 ( - 7 - 9 - 1 2

SENECA NEWTON -Arrived downtown around 8:30 nm - Went over Job briefing - Read tob briefing & signed it .... Pu Setup robsite, Cones, tripod, arrow board & sign One crew is set up at rune wile would and our crew is set up at much de Pulled we cable 2 New sets of cable from manhale to vault Put phase tape on New cable Got out of manhole & closed it up Got back in manhole be cause the crew wanted to phone & phase the cable Cut off phase tape and phone the cable out taget phases that the crew in the vault wanted Got out of man hole Set up at Park EZ vault Ctripod, somes, barricades, Went down in vault Found two sets of cable, marked cable on each side with phase type, onice that was done we proceeded to cut the cable one at a time & put fingers on them Got out of vault Walted on the othe crew to cut the cable this the other vault to Kill the cable between Junerile vault & Park EZ vault best set up at one manhole infront of ParkEZ vault Found two sets of cable that we were working on, we cut the burndy nots. out a put straight crimp on them with ashrived sleeve, we did one phase at a time so nothing would be out of phase Finished the work in our manhale Got out of manhole Waited on other crew to finish up in the other manhole

once they were done, they moved to the Juvenile vault , we went down in the park EZ vault the other crew made I phase out of each set hot coming from the. Turenile vault to the ParKEZ vault. So we hot 2 hot legs in the Park EZ rault, we had out PPE on , I did not have my shirt buttoned on the sleeves, we found the hot legs with a voltage indicator so we know which legs are hot. Both phases that we had were the black ones, one on each set On the phases we had, Just on the black ones we had to put . fuse limiters on both phase, the reason why we had to is from a previous failure Proceeded to put both black cables together and weekathat was when we had the explosion and my Forearm got Flashed got out of sault a went to hospital

## USING ELECTRICAL TEST EQUIPMENT Glossary (continued)

Ohmeter

Ohm's Law

Parallel (in parallel)

Phase-to-phase line check \*---

PMMC (permanent magnet moving coil) arrangment

Resistance

Resistor

Series (in series)

Shunt resistor

A meter used to measure resistance (ohms).

The law that relates current, voltage, and resistance: voltage is equal to current times resistance (E = IR).

Connections that provide alternate paths for current to follow.

A check of power lines that is done by checking each individual line against every other line in the group.

A type of meter movement consisting of a coil of wire and a permanent magnet and activated by current flowing through the coil.

The opposition offered by a body or substance to the passage of electric current.

A component capable of providing resistance to the passage of current.

An arrangement of the parts or elements in an electrical circuit in which the current passes through each element without branching off.

A resistor that Joins two points in an electrical circuit so as to form a parallel or alternative path through which a portion of the current may pass.

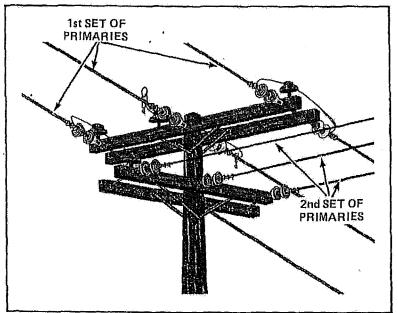
G- 4

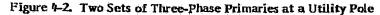
#### USING LINE TEST EQUIPMENT 4. Application of Voltmeters (continued)

The recording voltmeters are left to record changes in voltage levels over a specific period of time. When the lineman returns to check the readings, he uses an indicating voltmeter as a final check to make sure that the recording voltmeters are accurate. Then, the readings on the recording voltmeters' paper charts are checked. (The action to be taken if the readings show a voltage problem is beyond the scope of this program.)

#### 4.2 Using a Phasing Tool to "Phase Out a Corner"

A common use of a phasing tool is to measure the potential difference between sets of primary conductors to see if the phases match. This type of measurement is essential whenever two sets of primary conductors are to be connected without interrupting service to customers. The example described in this section shows how a phasing tool can be used to match two sets of three-phase primary conductors at a utility pole. This job is often referred to as "phasing out a corner." As shown in Figure 4-2, one set of three-phase primaries crosses over the top crossarms of the utility pole, and the other set terminates at the lower crossarms.





The conductors in this example are two three-phase primaries energized at 13.2 KV. The potential difference between any two phases in the same primary or between any two unmatched phases of different primaries is the full 13.2 KV. The potential difference between two matched phases is nearly zero. Matched phases with a potential difference near zero can be connected safely, but the connecting of two unmatched phases could result in a dangerous short circuit. Phases are often labeled on a pole. However, conditions may have changed since the labeling, so a phasing tool should be used to test the conductors before any connections are made.

Before a phasing tool is used in the field, it should be inspected to make sure that it is in good condition. Particular attention should be paid to the condition of the cable that connects the probes. If there are signs of cracking, chafing, or other indications of wear, the device may be unsafe to use.

The first step in using a phasing tool is to test it to make sure that it is working. Also, each phase of the two sets of primaries to be connected is tested to make sure that it is energized. First, the probes of the phasing tool are hooked between the first two conductors of the same set of primaries.


If the phasing tool is operating correctly, and if the two phases being tested are energized, the phasing tool should read the full potential difference of 13.2 KV. The procedure is then repeated by hooking the phasing tool between the first conductor and the third conductor of the same primary. If the phasing tool reads the full potential difference of 13.2 KV between these two conductors, then this first set of primaries is energized.

The procedure is then repeated for the conductors of the second set of primaries. 'If the phasing tool indicates a reading substantially less than 13.2 KV between any two conductors of the same primary, there may be a problem that will prevent the two sets of conductors from being matched and connected.


のないという

Attachment B

**KPSC** Photographs of Incident Site





<u>#1</u>






<u>#3</u>





<u>#5</u>





<u>#7</u>





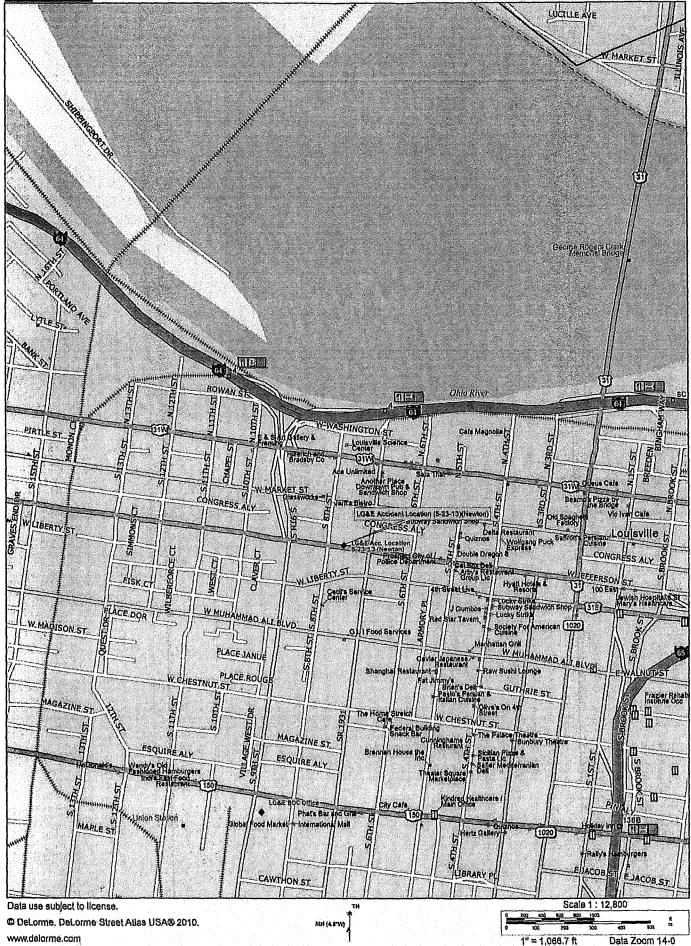
<u>#9</u>



Attachment C

**KPSC Map of Accident Location** 





Ed Staton LG&E and KU Energy LLC 220 West Main Street Louisville, KENTUCKY 40202