# COMMONWEALTH OF KENTUCKY

# BEFORE THE PUBLIC SERVICE COMMISSION

1		1.1		N 4	4		of:
	ın	Tr	תב	11//	ЭΠ	$\sim$ r	OT.
		1.1		1 1			vi.

BELLSOUTH TELECOMMUNICATIONS, INC. D\B\A AT&T SOUTHEAST D\B\A AT&T KENTUCKY	) ) )
COMPLAINANT	) ) ) CASE NO.
V.	) 2010-00026
LIFECONNEX TELECOM, LLC F\K\A SWIFTEL LLC	) ) )
DEFENDANT	)

# ORDER TO SATISFY OR ANSWER

LifeConnex Telecom, LLC f/k/a Swiftel LLC ("Swiftel") is hereby notified that it has been named as defendant in a formal complaint filed on January 21, 2010, a copy of which is attached hereto.

Pursuant to 807 KAR 5:001, Section 12, Swiftel is HEREBY ORDERED to satisfy the matters complained of or file a written answer to the complaint within 10 days of the date of service of this Order.

Should documents of any kind be filed with the Commission in the course of this proceeding, the documents shall also be served on all parties of record.

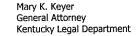
ATTEST:

By the Commission

Executive Directo

FEB - 2 2010

SERVICE COMMISSION



AT&T Kentucky 601 W. Chestnut Street Room 407 Louisville, KY 40203 T 502-582-8219 F 502-582-1573 mary.keyer@att.com

2010 -00026

January 20, 2010

PECEVED

JAN 21 2010

PUBLIC SERVICE COMMISSION

# **VIA OVERNIGHT MAIL**

Mr. Jeff Derouen
Executive Director
Kentucky Public Service Commission
211 Sower Boulevard
P.O. Box 615
Frankfort, KY 40602

Re: BellSouth Telecommunications, Inc., d/b/a AT&T Southeast d/b/a AT&T

Kentucky, Complainant v. Lifeconnex Telecom, LLC f/k/a Swiftel LLC,

Defendant

Dear Mr. Derouen:

Enclosed for filing in the above-reference case are the original and five (5) copies of AT&T Kentucky's Formal Complaint along with a CD containing the applicable Interconnection Agreement.

Should you have any questions, please let me know.

Sincerely,

Mary K. Keyer

**Enclosures** 

cc: Registered Agent for Lifeconnex Telecom, LLC f/k/a Swiftel LLC

772773

## COMMONWEALTH OF KENTUCKY

BEFORE THE PUBLIC SERVICE COMMISSION

# MECEIVEL In the Matter of: BELLSOUTH TELECOMMUNICATIONS, INC. ) d/b/a AT&T SOUTHEAST

Complainant

LIFECONNEX TELECOM, LLC

f/k/a SWIFTEL LLC

٧.

d/b/a AT&T KENTUCKY

Defendant

Case No.:

## FORMAL COMPLAINT

Pursuant to KRS 278.260(1) and 807 KAR 5:001, Section 12, and 47 U.S.C. § 252, BellSouth Telecommunications, Inc. d/b/a AT&T Southeast d/b/a AT&T Kentucky ("AT&T Kentucky") respectfully requests that the Public Service Commission of Kentucky ("the Commission") convene a docket for the purposes of: resolving billing disputes between LifeConnex Telecom, LLC f/k/a Swiftel LLC ("LifeConnex") and AT&T Kentucky: determining the amount that LifeConnex owes AT&T Kentucky<sup>1</sup> under the Parties' Interconnection Agreement, and requiring LifeConnex to pay that amount to AT&T Kentucky.<sup>2</sup>

In September 2009, AT&T Kentucky began applying a new methodology for calculating the resale promotional credits it will provide LifeConnex and other CLECs with regard to the cashback component of certain retail promotional offerings. AT&T Kentucky is not seeking any amounts billed under this new methodology in this docket.

AT&T Kentucky is filing similar Complaints with the Commission against three other CLECs. Because of the commonality of the issues set forth in Section IV of this Complaint and those set forth in Section IV of the other three Complaints, AT&T Kentucky plans to file a motion to consolidate these four dockets for the purposes of resolving these common issues.

# I. BACKGROUND AND SUMMARY OF COMPLAINT

LifeConnex owes AT&T Kentucky a past-due and unpaid balance for telecommunications services that AT&T Kentucky provided to LifeConnex for resale under the terms and conditions of the Parties' Interconnection Agreement entered into in 2007. As of November 9, 2009, this past-due and unpaid balance totals, in the aggregate, more than \$400,000 in the Commonwealth of Kentucky.<sup>3</sup> To the extent that LifeConnex has disputed AT&T Kentucky's bills, AT&T Kentucky has denied those disputes as required by its Interconnection Agreement with LifeConnex. LifeConnex, however, has declined to pay AT&T Kentucky the amounts associated with these denied disputes. A substantial amount of this past-due and unpaid balance is the result of LifeConnex's withholding payments to AT&T Kentucky for one or both of the following reasons:<sup>4</sup> (1) LifeConnex erroneously asserts that AT&T Kentucky cannot apply the resale discount approved by this Commission to the cashback component of various promotional offers that AT&T Kentucky makes available for resale:5 and (2) LifeConnex erroneously asserts that AT&T Kentucky's customer referral

\_\_\_

Kentucky will file that motion in each of these dockets after the Commission assigns them docket numbers.

<sup>&</sup>lt;sup>3</sup> As of November 9, 2009, LifeConnex's unpaid and past-due balance is over \$6.2 million across the nine AT&T Southeast states.

<sup>&</sup>lt;sup>4</sup> A more detailed description of LifeConnex's assertions, and a brief explanation of why they are erroneous, are set forth in Section IV of this Complaint.

For one-time "cashback" promotions, AT&T Kentucky contends that resellers should receive less than the face amount of the promotion minus the wholesale discount because such valuation does not reflect the true economic value of the promotion on retail rates. Among other things, it does not consider the redemption rate, the in-service life of the subject customer, or the net present value of a one-time upfront payment associated with the promotion. Recently, AT&T implemented a new methodology aimed at providing the true economic value of the promotion to resellers. Several resellers are challenging the methodology in other proceedings, but that issue is not before the Commission in this docket because AT&T Kentucky is not seeking any amounts billed under this new methodology in this docket.

marketing promotions (such as the "word-of-mouth" promotion) are subject to resale.

The Interconnection Agreement between AT&T Kentucky and LifeConnex provides that disputes like these are to be resolved in the first instance by this Commission. AT&T Kentucky, therefore, respectfully requests that the Commission resolve the outstanding disputes, determine the amount that LifeConnex owes AT&T Kentucky under the Parties' Interconnection Agreement, and require LifeConnex to pay that amount to AT&T Kentucky.

### II. PARTIES

- 1. AT&T Kentucky, a Georgia corporation, is an incumbent local exchange carrier providing telecommunications services in 78 counties in the Commonwealth of Kentucky. AT&T Kentucky's address in Kentucky is 601 W. Chestnut Street, Louisville, Kentucky, 40203.
- 2. The full name and address of the authorized representative for AT&T Kentucky in this proceeding is:

Mary K. Keyer 601 Chestnut Street, Suite 407 Louisville, KY 40203 (502) 582-8219 mary.keyer@att.com

3. LifeConnex is organized under the laws of the State of Florida and is a competitive local exchange carrier ("CLEC") authorized to provide resold local exchange telecommunications services within the Commonwealth of Kentucky.

## III. LIFECONNEX'S BREACH OF ITS INTERCONNECTION AGREEMENT

- 4. In 2007, AT&T Kentucky and LifeConnex entered into a negotiated interconnection agreement ("Interconnection Agreement") in which AT&T Kentucky agreed, among other things, to offer various telecommunications services for resale to LifeConnex at specified wholesale rates and subject to specified terms and conditions. A copy of the Interconnection Agreement is on a CD attached hereto as **Exhibit A**.<sup>6</sup>
- 5. As of November 9, 2009, LifeConnex owes a past due and unpaid balance to AT&T Kentucky in the amount of \$424,964.07 (the "Past Due Balance"). The Past Due Balance represents the amounts AT&T Kentucky billed LifeConnex for telecommunications services provided to LifeConnex in Kentucky pursuant to the Parties' Interconnection Agreement less: payments made by LifeConnex, and credits provided by AT&T Kentucky to LifeConnex in connection with valid disputes and approved promotional credit requests submitted by LifeConnex as of November 9, 2009.
- 6. The Past Due Balance does not include any amounts related to disputes or promotional credit requests submitted by LifeConnex, but not yet reviewed by AT&T Kentucky.
- 7. To the extent that the Past Due Balance includes any charges on AT&T Kentucky's invoices that LifeConnex has disputed, AT&T Kentucky has denied those disputes as required by the Interconnection Agreement with LifeConnex.

4

<sup>&</sup>lt;sup>6</sup> AT&T Kentucky will make copies of this CD available to the Parties upon request.

8. LifeConnex has breached the Interconnection Agreement by refusing to pay amounts that are due and owing to AT&T Kentucky under that agreement.

## IV. LIFECONNEX'S ERRONEOUS REASONS FOR NONPAYMENT

9. As noted above, a substantial amount of LifeConnex's unpaid balance is the result of LifeConnex's withholding payments to AT&T Kentucky for one or both of the following reasons.

# A. Application of the resale discount to the "cashback" component of promotional offerings.

- 10. LifeConnex asserts that AT&T Kentucky cannot apply the resale discount approved by this Commission to the cashback component of various promotional offerings that AT&T Kentucky makes available for resale. Assume, for example, AT&T Kentucky's retail promotional offering provides a coupon that can be redeemed for a \$50 check to a retail residential customer who purchases Telecommunications Service A under certain conditions. When LifeConnex resells that promotional offering to qualifying end users and submits to AT&T Kentucky an appropriate promotional credit request, AT&T Kentucky provides LifeConnex a bill credit of \$41.60 (\$50 less the 16.79% resale discount established by this Commission). LifeConnex, however, erroneously contends that it is entitled to a bill credit for the full \$50 "face value" of the cashback amount.
- 11. There is no basis in logic or law for LifeConnex's assertions. If AT&T Kentucky were to reduce the retail price of a telecommunications service by \$50 in a given month (say from \$200 to \$150), LifeConnex would not receive the full \$50 "face value" of the reduction when it purchased that service for resale.

Instead, LifeConnex would receive a \$41.60 reduction – the \$50 face value of the reduction less the 16.79% avoided cost discount established by the Commission.<sup>7</sup> LifeConnex clearly should not receive a greater wholesale reduction merely because the retail reduction takes the form of a "cashback" offer rather than a price reduction.

12. The federal Act expressly contemplates that when an incumbent LEC resells services under § 251(c)(4), "a State commission shall determine wholesale rates on the basis of retail rates charged to subscribers for the telecommunications service requested, excluding the portion thereof attributable to any marketing, billing, collection, and other costs that will be avoided by the local exchange carrier." 47 U.S.C. § 252(c)(3). Using this "costs avoided" standard, this Commission determined a state-wide percentage discount from the retail rate that is used to determine the wholesale rate at which the incumbent LEC, AT&T Kentucky, is to sell its services to CLECs for resale. Far from being inappropriate, subtracting the wholesale discount from the face value of the promotion is exactly what is contemplated by the federal Act.

## B. Customer Referral Marketing Promotions.

13. LifeConnex asserts that AT&T Kentucky's customer referral marketing promotions (such as the "word-of-mouth" promotion) are subject to resale. Assume, for example, that AT&T Kentucky gives retail customers who qualify a

When the retail price of the service was \$200, LifeConnex paid AT&T Kentucky \$166.42 (\$200 less the 16.79% resale discount) when it purchased the service for resale. When the retail price of the service is reduced to \$150, LifeConnex pays AT&T Kentucky \$124.82 (\$150 less the 16.79% resale discount) when it purchases the service for resale. In other words, a \$50 reduction in the retail price of the service results in a \$41.60 reduction in the price LifeConnex pays for the service (from \$166.42 to \$124.82), which is the \$50 "face value" of the reduction less the 16.79% resale discount.

\$50 bill credit when they refer others who purchase AT&T services. LifeConnex contends that it is entitled to resell this customer referral marketing promotion and that it, therefore, is entitled to a \$50 bill credit when one of LifeConnex's end users refers others who purchase services from LifeConnex.

- 14. Subject to certain conditions and limitations, AT&T Kentucky is required "to offer for resale at wholesale rates any *telecommunications service* that [it] provides at retail to subscribers who are not telecommunications carriers." 47 U.S.C. § 251(c)(4)(A) (emphasis added). Customer referral marketing promotions, however, are not telecommunications services that are subject to resale obligations. An end user does not receive any benefit under these promotions for purchasing telecommunications services from AT&T Kentucky. Instead, an end user receives benefits under these promotions only if he or she successfully markets AT&T Kentucky's services to others who then purchase services from AT&T Kentucky. LifeConnex obviously is free to give similar benefits to its end users who successfully market its services to others, but it is not entitled to have AT&T Kentucky finance any such marketing programs that LifeConnex may employ.
- 15. The federal Act makes it clear that CLECs must finance their own marketing programs when it directs state commissions to "determine wholesale rates on the basis of retail rates charged to subscribers for the telecommunications service requested, excluding the portion thereof attributable to any marketing . . . costs that will be avoided by the local exchange carrier." 47 U.S.C. § 252(d)(3). Accordingly, the resale discount rate that this Commission

established (and that is incorporated in the Interconnection Agreement) already excludes the costs of customer referral marketing promotions like the "word of mouth" promotion. To go further and also require AT&T Kentucky to give LifeConnex additional promotional credits for these customer referral marketing promotions would impermissibly force AT&T Kentucky to double-count its marketing expenses -- first in the wholesale rate, and again in the promotional credit.

## V. JURISDICTION

17. The Commission has jurisdiction to interpret and enforce the terms of the Interconnection Agreement at issue in this docket. The 1996 Act expressly authorizes state commissions to mediate interconnection agreement negotiations,<sup>8</sup> arbitrate interconnection agreements,<sup>9</sup> and approve or reject interconnection agreements.<sup>10</sup> In addition, the courts have held that § 252 implicitly authorizes state commissions to interpret and enforce the interconnection agreements they approve.<sup>11</sup>

## VI. REQUEST FOR RELIEF

WHEREFORE, AT&T Kentucky respectfully requests that the

Commission:

<sup>&</sup>lt;sup>8</sup> 47 U.S.C. § 252(a)(2)

<sup>&</sup>lt;sup>9</sup> *Id.* § 252(b)

<sup>&</sup>lt;sup>10</sup> *Id.* § 252(e)

See, e.g., Bell Atl. Md., Inc. v. MCI WorldCom, Inc., 240 F.3d 279, 304 (4th Cir. 2001) ("The critical question is not whether State commissions have authority to interpret and enforce interconnection agreements – we believe they do"), vacated on other grounds in Verizon Md., Inc. v. Pub. Serv. Comm'n of Md., 535 U.S. 65 (2002). See also Core Commc'ns v. Verizon Pennsylvania, Inc., 493 F.3d 333, 342 n.7 (3rd Cir. 2007) ("[E]very federal appellate court to consider the issue has determined or assumed that state commissions have authority to hear interpretation and enforcement actions regarding approved interconnection agreements").

(1) Serve a copy of this Complaint upon LifeConnex and require LifeConnex to answer the Complaint;

(2) Find that LifeConnex has breached the Interconnection Agreement by wrongfully withholding amounts due and payable to AT&T Kentucky for

services provided in accordance with the Parties' Interconnection Agreement;

(3) Find that AT&T Kentucky has been financially harmed as a direct

result of LifeConnex's breach;

(4) Find that LifeConnex is liable to AT&T Kentucky for all amounts

wrongfully withheld by it, including without limitation late payment charges and

interest;

(5) Require LifeConnex to pay AT&T Kentucky all amounts wrongfully

withheld by it, including without limitation late payment charges and interest; and

(6) Grant AT&T Kentucky such additional relief as the Commission may

deem just and proper.

Respectfully submitted,

Mary K. Keyer

601 West Chestnut Street

Suite 407

Louisville, Kentucky 43203

(502)582-8219

COUNSEL FOR BELLSOUTH TELECOMMUNICATIONS, INC. d/b/a AT&T SOUTHEAST

d/b/a AT&T SOUTHEAST

771936

# Customer Name: Swiftel, LLC

Swiftel, LLC - 2007 ICA	2
Table of Contents	3
General Terms and Conditions	5
Signature Page	25
Att 1 - Resale	26
Att 1 - Resale Discounts & Rates	44
Att 2 - Network Elements & Other Services	45
Att 2 - Network Element Rates - Exhibit A	97
Att 2 - Network Elements Rates - Exhibit B	108
Att 3 - Network Interconnection	110
Att 3 - Local Interconnection Rates - New CLEC	140
Att 4 - Collocation	142
Att 4 - Collocation Rates - Exhibit B	197
Att 5 - Access to Numbers and Number Portability	202
Att 6 - Ordering	207
Att 7 - Billing	216
Att 8 - Rights of Way	227
Att 9 - Service Quality Measurements	229
Att 10 - Disaster Recovery Plan	231
Att 11 - BFR and NBR Process	240
Swiftel, LLC - Amendment to add AL	247
Swiftel, LLC - Amendment Add TIC Charges	271
Swiftel, LLC - Amendment add state of KY	274
Swiftel, LLC - Amendment add NC	297
Swiftel, LLC - Amendment to add TN	314

**CLEC Agreement:** 

Swiftel, LLC

# TABLE OF CONTENTS

### **General Terms and Conditions**

T	600			
1)	efin	nti	Λn	C

- 1. CLEC Certification
- 2. Term of the Agreement
- 3. Nondiscriminatory Access
- 4. Court Ordered Requests for Call Detail Records and Other Subscriber Information
- 5. Liability and Indemnification
- 6. Intellectual Property Rights and Indemnification
- 7. Proprietary and Confidential Information
- 8. Resolution of Disputes
- 9. Taxes
- 10. Force Majeure
- 11. Adoption of Agreements
- 12. Modification of Agreement
- 13. Intervening Law
- 14. Legal Rights
- 15. Indivisibility
- 16. Severability
- 17. Non-Waivers
- 18. Governing Law
- 19. Assignments and Transfers
- 20. Notices
- 21. Rule of Construction
- 22. Headings of No Force or Effect
- 23. Multiple Counterparts
- 24. Filing of Agreement
- 25. Compliance with Law
- 26. Necessary Approvals
- 27. Good Faith Performance
- 28. Rates
- 29. Rate True-Up
- 30. Survival
- 31. Entire Agreement

Version: 2Q07 Standard ICA

# **TABLE OF CONTENTS (cont'd)**

Attachment 1 - Resale

**Attachment 2 - Network Elements and Other Services** 

**Attachment 3 - Network Interconnection** 

**Attachment 4 - Collocation** 

Attachment 5 - Access to Numbers and Number Portability

Attachment 6 - Pre-Ordering, Ordering, Provisioning and Maintenance and Repair

Attachment 7 - Billing

Attachment 8 - Rights-of-Way, Conduits and Pole Attachments

**Attachment 9 - Service Quality Measurements** 

Attachment 10 - AT&T Disaster Recovery Plan

**Attachment 11 - Bona Fide Request and New Business Request Process** 

Version: 2Q07 Standard ICA

# AGREEMENT GENERAL TERMS AND CONDITIONS

THIS AGREEMENT is made by and between BellSouth Telecommunications, Inc., d/b/a AT&T Alabama, AT&T Florida, AT&T Georgia, AT&T Kentucky, AT&T Louisiana, AT&T Mississippi, AT&T North Carolina, AT&T South Carolina and AT&T Tennessee, (AT&T), and Swiftel, LLC (Swiftel, LLC), a Florida limited liability company, and shall be effective on the Effective Date, as defined herein. This Agreement may refer to either AT&T or Swiftel, LLC or both as a "Party" or "Parties."

## WITNESSETH

WHEREAS, AT&T is a local exchange telecommunications company authorized to provide Telecommunications Services (as defined below) in the states of Alabama, Florida, Georgia, Kentucky, Louisiana, Mississippi, North Carolina, South Carolina and Tennessee; and

**WHEREAS**, Swiftel, LLC is or seeks to become a CLEC authorized to provide telecommunications services in the state of Florida; and

WHEREAS, pursuant to Sections 251 and 252 of the Act; Swiftel, LLC wishes to purchase certain services from AT&T; and

WHEREAS, the Parties wish to interconnect their facilities, exchange traffic, and perform Local Number Portability (LNP) pursuant to Sections 251 and 252 of the Act as set forth herein; and

**WHEREAS,** Swiftel, LLC wishes to purchase and AT&T wishes to provide other services as described in this Agreement;

**NOW THEREFORE**, in consideration of the mutual agreements contained herein, AT&T and Swiftel, LLC agree as follows:

## **Definitions**

**Affiliate** is defined as a person that (directly or indirectly) owns or controls, is owned or controlled by, or is under common ownership or control with, another person. For purposes of this paragraph, the term "own" means to own an equity interest (or equivalent thereof) of more than ten percent (10%).

**Commission** is defined as the appropriate regulatory agency in each state of AT&T Southeast Region 9-State (Alabama, Florida, Georgia, Kentucky, Louisiana, Mississippi, North Carolina, South Carolina, and Tennessee).

Version: 2Q07 Standard ICA

Competitive Local Exchange Carrier (CLEC) means a telephone company certificated by the Commission to provide local exchange service within AT&T's franchised area.

Effective Date is defined as the date that the Agreement is effective for purposes of rates, terms and conditions and shall be thirty (30) days after the date of the last signature executing the Agreement. Future amendments for rate changes will also be effective thirty (30) days after the date of the last signature executing the amendment.

**FCC** means the Federal Communications Commission.

**Telecommunications** means the transmission, between or among points specified by the user, of information of the user's choosing, without change in the form or content of the information as sent and received.

**Telecommunications Service** means the offering of telecommunications for a fee directly to the public, or to such classes of users as to be effectively available directly to the public, regardless of the facilities used.

**Telecommunications Act of 1996 (Act)** means Public Law 104-104 of the United States Congress effective February 8, 1996. The Act amended the Communications Act of 1934 (47 U.S.C. Section 1 et. seq.).

#### 1 CLEC Certification

- 1.1 Swiftel, LLC agrees to provide AT&T in writing Swiftel, LLC's CLEC certification from the Commission for all states covered by this Agreement except Kentucky prior to AT&T filing this Agreement with the appropriate Commission for approval. Additionally, Swiftel, LLC shall provide to AT&T an effective certification to do business issued by the secretary of state or equivalent authority in each state covered by this Agreement.
- To the extent Swiftel, LLC is not certified as a CLEC in each state covered by this Agreement as of the execution hereof, Swiftel, LLC may not purchase services hereunder in that state. Swiftel, LLC will notify AT&T in writing and provide CLEC certification from the Commission when it becomes certified to operate in, as well as an effective certification to do business issued by the secretary of state or equivalent authority for, any other state covered by this Agreement. Upon receipt thereof, AT&T will file this Agreement in that state, and Swiftel, LLC may purchase services pursuant to this Agreement in that state, subject to establishing appropriate accounts in the additional state as described in Attachment 7.
- 1.3 Should Swiftel, LLC's certification in any state be rescinded or otherwise terminated, AT&T may, at its election, suspend or terminate this Agreement immediately and all monies owed on all outstanding invoices for services provided

Version: 2Q07 Standard ICA

in that state shall become due, or AT&T may refuse to provide services hereunder in that state until certification is reinstated in that state, provided such notification is made prior to expiration of the term of this Agreement. Swiftel, LLC shall provide an effective certification to do business issued by the secretary of state or equivalent authority in each state covered by this Agreement.

# 2 Term of the Agreement

- 2.1 The initial term of this Agreement shall be five (5) years, beginning on the Effective Date and shall apply to the AT&T Southeast Region 9-State in the state of Florida. Notwithstanding any prior agreement of the Parties, the rates, terms and conditions of this Agreement shall not be applied retroactively prior to the Effective Date.
- The Parties agree that by no earlier than two hundred seventy (270) days and no later than one hundred eighty (180) days prior to the expiration of the initial term of this Agreement, the Parties shall commence negotiations for a new agreement to be effective beginning on the expiration date of this Agreement (Subsequent Agreement). If as of the expiration of the initial term of this Agreement, a Subsequent Agreement has not been executed by the Parties, then except as set forth in Sections 2.3.1 and 2.3.2 below, this Agreement shall continue on a month-to-month basis while a Subsequent Agreement is being negotiated. The Parties' rights and obligations with respect to this Agreement after expiration of the initial term shall be as set forth in Section 2.3 below.
- If, within one hundred thirty-five (135) days of commencing the negotiation referred to in Section 2.2 above, the Parties are unable to negotiate new terms, conditions and prices for a Subsequent Agreement, either Party may petition the Commission to establish appropriate rates, terms and conditions for the Subsequent Agreement pursuant to 47 U.S.C. § 252.
- 2.3.1 Swiftel, LLC may request termination of this Agreement only if it is no longer purchasing services pursuant to this Agreement. Except as set forth in Section 2.3.2 below, notwithstanding the foregoing, in the event that as of the date of expiration of the initial term of this Agreement and conversion of this Agreement to a month-to-month term, the Parties have not entered into a Subsequent Agreement and no arbitration proceeding has been filed in accordance with Section 2.3 above, then AT&T may terminate this Agreement upon sixty (60) days notice to Swiftel, LLC. In the event that AT&T terminates this Agreement as provided above, AT&T shall continue to offer services to Swiftel, LLC pursuant to the rates, terms and conditions set forth in AT&T's then current standard interconnection agreement. In the event that AT&T's standard interconnection agreement becomes effective between the Parties, the Parties may continue to negotiate a Subsequent Agreement.
- 2.3.2 Notwithstanding Section 2.2 above, in the event that as of the expiration of the initial term of this Agreement the Parties have not entered into a Subsequent

Version: 2Q07 Standard ICA

Agreement and no arbitration proceeding has been filed in accordance with Section 2.3 above and AT&T is not providing any services under this Agreement as of the date of expiration of the initial term of this Agreement, then this Agreement shall not continue on a month-to-month basis but shall be deemed terminated as of the expiration date hereof.

- If, at any time during the term of this Agreement, AT&T is unable to contact Swiftel, LLC pursuant to the Notices provision hereof or any other contact information provided by Swiftel, LLC under this Agreement, and there are no active services being provisioned under this Agreement, then AT&T may, at its discretion, terminate this Agreement, without any liability whatsoever, upon sending of notification to Swiftel, LLC pursuant to the Notices section hereof. Furthermore, if after eighteen (18) months following the Effective Date of this Agreement Swiftel, LLC has no active services pursuant to this Agreement, AT&T may terminate this Agreement, without any liability to AT&T, upon notification to Swiftel, LLC pursuant to the Notices section hereof.
- In addition to as otherwise set forth in this Agreement, AT&T reserves the right to suspend access to ordering systems, refuse to process additional or pending applications for service, or terminate service in the event of prohibited, unlawful or improper use of AT&T's facilities or service, abuse of AT&T's facilities or any other material breach of this Agreement, and all monies owed on all outstanding invoices shall become due. In such event, Swiftel, LLC is solely responsible for notifying its customers of any discontinuance of service.

## 3 Nondiscriminatory Access

When Swiftel, LLC purchases Telecommunications Services from AT&T pursuant to Attachment 1 of this Agreement for the purposes of resale to customers, such services shall be equal in quality, subject to the same conditions, and provided within the same provisioning time intervals that AT&T provides to others, including its customers. To the extent technically feasible, the quality of a Network Element, as well as the quality of the access to such Network Element provided by AT&T to Swiftel, LLC shall be at least equal to that which AT&T provides to itself and shall be the same for all Telecommunications carriers requesting access to that Network Element. The quality of the interconnection between the network of AT&T and the network of Swiftel, LLC shall be at a level that is equal to that which AT&T provides itself, a subsidiary, an Affiliate, or any other party. The interconnection facilities shall be designed to meet the same technical criteria and service standards that are used within AT&T's network and shall extend to a consideration of service quality as perceived by AT&T's customers and service quality as perceived by Swiftel, LLC.

# 4 Court Ordered Requests for Call Detail Records and Other Subscriber Information

4.1 <u>Subpoenas Directed to AT&T.</u> Where AT&T provides resold services for Swiftel, LLC, AT&T shall respond to subpoenas and court ordered requests delivered

Version: 2Q07 Standard ICA

directly to AT&T for the purpose of providing call detail records when the targeted telephone numbers belong to Swiftel, LLC customers. Billing for such requests will be generated by AT&T and directed to the law enforcement agency initiating the request. AT&T shall maintain such information for Swiftel, LLC customers for the same length of time it maintains such information for its own customers.

- 4.2 <u>Subpoenas Directed to Swiftel, LLC.</u> Where AT&T is providing resold services to Swiftel, LLC, then Swiftel, LLC agrees that in those cases where Swiftel, LLC receives subpoenas or court ordered requests regarding targeted telephone numbers belonging to Swiftel, LLC customers, and where Swiftel, LLC does not have the requested information, Swiftel, LLC will advise the law enforcement agency initiating the request to redirect the subpoena or court ordered request to AT&T for handling in accordance with Section 4.1 above.
- In all other instances, where either Party receives a request for information involving the other Party's customer, the Party receiving the request will advise the law enforcement agency initiating the request to redirect such request to the other Party.

# 5 Liability and Indemnification

- 5.1 <u>Swiftel, LLC Liability.</u> In the event that Swiftel, LLC consists of two (2) or more separate entities as set forth in this Agreement and/or any Amendments hereto, or any third party places orders under this Agreement using Swiftel, LLC's company codes or identifiers, all such entities shall be jointly and severally liable for the obligations of Swiftel, LLC under this Agreement.
- 5.2 <u>Liability for Acts or Omissions of Third Parties.</u> AT&T shall not be liable to Swiftel, LLC for any act or omission of another entity providing any services to Swiftel, LLC.
- Except for any indemnification obligations of the Parties hereunder, each Party's liability to the other for any loss, cost, claim, injury, liability or expense, including reasonable attorneys' fees relating to or arising out of any cause whatsoever, whether based in contract, negligence or other tort, strict liability or otherwise, relating to the performance of this Agreement, shall not exceed a credit for the actual cost of the services or functions not performed or improperly performed. Any amounts paid to Swiftel, LLC pursuant to Attachment 9 hereof shall be credited against any damages otherwise payable to Swiftel, LLC pursuant to this Agreement.
- 5.3.1 <u>Limitations in Tariffs.</u> A Party may, in its sole discretion, provide in its tariffs and contracts with its customers and third parties that relate to any service, product or function provided or contemplated under this Agreement, that to the maximum extent permitted by Applicable Law, such Party shall not be liable to the customer or third party for (i) any loss relating to or arising out of this Agreement, whether

Version: 2Q07 Standard ICA

in contract, tort or otherwise, that exceeds the amount such Party would have charged that applicable person for the service, product or function that gave rise to such loss and (ii) consequential damages. To the extent that a Party elects not to place in its tariffs or contracts such limitations of liability, and the other Party incurs a loss as a result thereof, such Party shall, except to the extent caused by the other Party's gross negligence or willful misconduct, indemnify and reimburse the other Party for that portion of the loss that would have been limited had the first Party included in its tariffs and contracts the limitations of liability that such other Party included in its own tariffs at the time of such loss.

- 5.3.2 Neither AT&T nor Swiftel, LLC shall be liable for damages to the other Party's terminal location, equipment or customer premises resulting from the furnishing of a service, including, but not limited to, the installation and removal of equipment or associated wiring, except to the extent caused by a Party's negligence or willful misconduct or by a Party's failure to ground properly a local loop after disconnection.
- Under no circumstance shall a Party be responsible or liable for indirect, incidental, or consequential damages, including, but not limited to, economic loss or lost business or profits, damages arising from the use or performance of equipment or software, or the loss of use of software or equipment, or accessories attached thereto, delay, error, or loss of data. In connection with this limitation of liability, each Party recognizes that the other Party may, from time to time, provide advice, make recommendations, or supply other analyses related to the services or facilities described in this Agreement, and, while each Party shall use diligent efforts in this regard, the Parties acknowledge and agree that this limitation of liability shall apply to provision of such advice, recommendations, and analyses.
- To the extent any specific provision of this Agreement purports to impose liability, or limitation of liability, on either Party different from or in conflict with the liability or limitation of liability set forth in this Section, then with respect to any facts or circumstances covered by such specific provisions, the liability or limitation of liability contained in such specific provision shall apply.
- Indemnification for Certain Claims. Except as otherwise set forth in this Agreement and except to the extent caused by the indemnified Party's gross negligence or willful misconduct, the Party providing services hereunder, its Affiliates and its parent company, shall be indemnified, defended and held harmless by the Party receiving services hereunder against any claim, loss or damage arising from the receiving Party's use of the services provided under this Agreement pertaining to (1) claims for libel, slander or invasion of privacy arising from the content of the receiving Party's own communications, or (2) any claim, loss or damage claimed by any third party (including, but not limited to, a customer of the Party receiving services) arising from the third party's use or reliance on and arising from the Party receiving services use or reliance on the providing Party's services, actions, duties, or obligations arising out of this Agreement.

Version: 2Q07 Standard ICA

Disclaimer. EXCEPT AS SPECIFICALLY PROVIDED TO THE CONTRARY IN THIS AGREEMENT, NEITHER PARTY MAKES ANY REPRESENTATIONS OR WARRANTIES TO THE OTHER PARTY CONCERNING THE SPECIFIC QUALITY OF ANY SERVICES, OR FACILITIES PROVIDED UNDER THIS AGREEMENT. THE PARTIES DISCLAIM, WITHOUT LIMITATION, ANY WARRANTY OR GUARANTEE OF MERCHANTABILITY OR FITNESS FOR A PARTICULAR PURPOSE, ARISING FROM COURSE OF PERFORMANCE, COURSE OF DEALING, OR FROM USAGES OF TRADE.

# 6 Intellectual Property Rights and Indemnification

- No License. Except as expressly set forth in Section 6.2 below, no patent, copyright, trademark or other proprietary right is licensed, granted or otherwise transferred by this Agreement. The Parties are strictly prohibited from any use, including but not limited to, in the selling, marketing, promoting or advertising of telecommunications services, of any name, service mark, logo or trademark (collectively, the "Marks") of the other Party. The Marks include those Marks owned directly by a Party or its Affiliate(s) and those Marks that a Party has a legal and valid license to use. The Parties acknowledge that they are separate and distinct and that each provides a separate and distinct service and agree that neither Party may, expressly or impliedly, state, advertise or market that it is or offers the same service as the other Party or engage in any other activity that may result in a likelihood of confusion between its own service and the service of the other Party.
- 6.2 Ownership of Intellectual Property. Any intellectual property that originates from or is developed by a Party shall remain the exclusive property of that Party. Except for a limited, non-assignable, non-exclusive, non-transferable license to use patents or copyrights to the extent necessary for the Parties to use any facilities or equipment (including software) or to receive any service solely as provided under this Agreement, no license in patent, copyright, trademark or trade secret, or other proprietary or intellectual property right, now or hereafter owned, controlled or licensable by a Party, is granted to the other Party. Neither shall it be implied nor arise by estoppel. Any trademark, copyright or other proprietary notices appearing in association with the use of any facilities or equipment (including software) shall remain on the documentation, material, product, service, equipment or software. It is the responsibility of each Party to ensure at no additional cost to the other Party that it has obtained any necessary licenses in relation to intellectual property of third Parties used in its network that may be required to enable the other Party to use any facilities or equipment (including software), to receive any service, or to perform its respective obligations under this Agreement.

# 6.3 Intellectual Property Remedies

6.3.1 <u>Indemnification.</u> The Party providing a service pursuant to this Agreement will defend the Party receiving such service or data provided as a result of such service against claims of infringement arising solely from the use by the receiving Party of

Version: 2Q07 Standard ICA

such service in the manner contemplated under this Agreement and will indemnify the receiving Party for any damages awarded based solely on such claims in accordance with Section 5 above.

# 6.3.2 <u>Claim of Infringement</u>

- 6.3.2.1 In the event that use of any facilities or equipment (including software), becomes, or in the reasonable judgment of the Party who owns the affected network is likely to become, the subject of a claim, action, suit, or proceeding based on intellectual property infringement, then said Party, promptly and at its sole expense and sole option, but subject to the limitations of liability set forth below, shall:
- 6.3.2.2 modify or replace the applicable facilities or equipment (including software) while maintaining form and function, or
- 6.3.2.3 obtain a license sufficient to allow such use to continue.
- In the event Sections 6.3.2.2 or 6.3.2.3 above are commercially unreasonable, then said Party may terminate, upon reasonable notice, this contract with respect to use of, or services provided through use of, the affected facilities or equipment (including software), but solely to the extent required to avoid the infringement claim.
- 6.3.3 Exception to Obligations. Neither Party's obligations under this Section shall apply to the extent the infringement is caused by: (i) modification of the facilities or equipment (including software) by the indemnitee; (ii) use by the indemnitee of the facilities or equipment (including software) in combination with equipment or facilities (including software) not provided or authorized by the indemnitor, provided the facilities or equipment (including software) would not be infringing if used alone; (iii) conformance to specifications of the indemnitee which would necessarily result in infringement; or (iv) continued use by the indemnitee of the affected facilities or equipment (including software) after being placed on notice to discontinue use as set forth herein.
- 6.3.4 <u>Exclusive Remedy.</u> The foregoing shall constitute the Parties' sole and exclusive remedies and obligations with respect to a third party claim of intellectual property infringement arising out of the conduct of business under this Agreement.
- 6.3.5 <u>Dispute Resolution.</u> Any claim arising under Sections 6.1 and 6.2 above shall be excluded from the dispute resolution procedures set forth in Section 8 below and shall be brought in a court of competent jurisdiction.

# 7 Proprietary and Confidential Information

7.1 <u>Proprietary and Confidential Information.</u> It may be necessary for AT&T and Swiftel, LLC, each as the "Discloser," to provide to the other Party, as "Recipient," certain proprietary and confidential information (including trade secret information) including but not limited to technical, financial, marketing, staffing

Version: 2Q07 Standard ICA

and business plans and information, strategic information, proposals, request for proposals, specifications, drawings, maps, prices, costs, costing methodologies, procedures, processes, business systems, software programs, techniques, customer account data, call detail records and like information (collectively the "Information"). All such Information conveyed in writing or other tangible form shall be clearly marked with a confidential or proprietary legend. Information conveyed orally by the Discloser to Recipient shall be designated as proprietary and confidential at the time of such oral conveyance, shall be reduced to writing by the Discloser within forty-five (45) days thereafter, and shall be clearly marked with a confidential or proprietary legend.

- 7.2 Use and Protection of Information. Recipient agrees to protect such Information of the Discloser provided to Recipient from whatever source from distribution, disclosure or dissemination to anyone except employees consultants, contractors and agents of Recipient or its Affiliates with a need to know such Information solely in conjunction with Recipient's analysis of the Information and for no other purpose except as authorized herein or as otherwise authorized in writing by the Discloser. Recipients may make tangible or electronic copies, notes, summaries or extracts of Information only as necessary for use as authorized herein. All tangible or electronic copies, notes, summaries or extracts must be marked with the same confidential and proprietary notice as appears on the original. Information remains at all times the property of Discloser. Upon Discloser's request, all or any requested portion of the Information (including, but not limited to, tangible and electronic copies, notes, summaries or extracts of any Information) will be promptly returned to Discloser or destroyed, and Recipient will provide Discloser with written certification stating that such information has been returned or destroyed.
- 7.3 Exceptions
- 7.3.1 Recipient will not have an obligation to protect any portion of the Information which:
- 7.3.2 (a) is made publicly available by the Discloser or lawfully by a nonparty to this Agreement; (b) is lawfully obtained by Recipient from any source other than Discloser; (c) is previously known to Recipient without an obligation to keep it confidential; or (d) is released from the terms of this Agreement by Discloser upon written notice to Recipient.
- Recipient agrees to use the Information solely for the purposes of negotiations pursuant to 47 U.S.C. § 251 or in performing its obligations under this Agreement and for no other entity or purpose, except as may be otherwise agreed to in writing by the Parties. Nothing herein shall prohibit Recipient from providing information requested by the FCC or a state regulatory agency with jurisdiction over this matter, or to support a request for arbitration or an allegation of failure to negotiate in good faith.

Version: 2Q07 Standard ICA

- 7.5 Recipient agrees not to publish or use the Information for any advertising, sales or marketing promotions, press releases, or publicity matters that refer either directly or indirectly to the Information or to the Discloser or any of its affiliated companies.
- 7.6 The disclosure of Information neither grants nor implies any license to the Recipient under any trademark, patent, copyright, application or other intellectual property right that is now or may hereafter be owned by the Discloser.
- 7.7 Survival of Confidentiality Obligations. The Parties' rights and obligations under this Section 7 shall survive and continue in effect until two (2) years after the expiration or termination date of this Agreement with regard to all Information exchanged during the term of this Agreement. Thereafter, the Parties' rights and obligations hereunder survive and continue in effect with respect to any Information that is a trade secret under applicable law.

# **8** Resolution of Disputes

Except as otherwise stated in this Agreement, if any dispute arises as to the interpretation of any provision of this Agreement or as to the proper implementation of this Agreement, the aggrieved Party, if it elects to pursue resolution of the dispute, shall petition the Commission for a resolution of the dispute. However, each Party reserves any rights it may have to seek judicial review of any ruling made by the Commission concerning this Agreement.

## 9 Taxes

- 9.1 <u>Definition.</u> For purposes of this Section, the terms "taxes" and "fees" shall include but not be limited to federal, state or local sales, use, excise, gross receipts or other taxes or tax-like fees of whatever nature and however designated (including tariff surcharges and any fees, charges or other payments, contractual or otherwise, for the use of public streets or rights of way, whether designated as franchise fees or otherwise) imposed, or sought to be imposed, on or with respect to the services furnished hereunder or measured by the charges or payments therefor, excluding any taxes levied on income.
- 9.2 <u>Taxes and Fees Imposed Directly On Either Providing Party or Purchasing Party</u>
- 9.2.1 Taxes and fees imposed on the providing Party, which are not permitted or required to be passed on by the providing Party to its customer, shall be borne and paid by the providing Party.
- 9.2.2 Taxes and fees imposed on the purchasing Party, which are not required to be collected and/or remitted by the providing Party, shall be borne and paid by the purchasing Party.

Version: 2Q07 Standard ICA

- 9.3 <u>Taxes and Fees Imposed on Purchasing Party But Collected And Remitted By Providing Party</u>
- 9.3.1 Taxes and fees imposed on the purchasing Party shall be borne by the purchasing Party, even if the obligation to collect and/or remit such taxes or fees is placed on the providing Party.
- 9.3.2 To the extent permitted by applicable law, any such taxes and/or fees shall be shown on applicable billing documents between the Parties. Notwithstanding the foregoing, the purchasing Party shall remain liable for any such taxes and fees regardless of whether they are actually billed by the providing Party at the time that the respective service is billed.
- 9.3.3 If the purchasing Party determines that in its opinion any such taxes or fees are not applicable, the providing Party shall not bill such taxes or fees to the purchasing Party if the purchasing Party provides written certification, reasonably satisfactory to the providing Party, stating that it is exempt or otherwise not subject to the tax or fee, setting forth the basis therefor, and satisfying any other requirements under applicable law. If any authority seeks to collect any such tax or fee that the purchasing Party has determined and certified not to be applicable, or any such tax or fee that was not billed by the providing Party, the purchasing Party may contest the same in good faith, at its own expense. In any such contest, the purchasing Party shall promptly furnish the providing Party with copies of all filings in any proceeding, protest, or legal challenge, all rulings issued in connection therewith, and all correspondence between the purchasing Party and the taxing authority.
- 9.3.4 In the event that all or any portion of an amount sought to be collected must be paid in order to contest the imposition of any such tax or fee, or to avoid the existence of a lien on the assets of the providing Party during the pendency of such contest, the purchasing Party shall be responsible for such payment and shall be entitled to the benefit of any refund or recovery. The purchasing Party shall have the right to contest, at its own expense, any such tax or fee that it believes is not applicable or was paid by it in error. If requested in writing by the purchasing Party, the providing Party shall facilitate such contest either by assigning to the purchasing Party its right to claim a refund of such tax or fee, if such an assignment is permitted under applicable law, or, if an assignment is not permitted, by filing and pursuing a claim for refund on behalf of the purchasing Party but at the purchasing Party's expense.
- 9.3.5 If it is ultimately determined that any additional amount of such a tax or fee is due to the imposing authority, the purchasing Party shall pay such additional amount, including any interest and penalties thereon.
- 9.3.6 Notwithstanding any provision to the contrary, the purchasing Party shall protect, indemnify and hold harmless (and defend at the purchasing Party's expense) the providing Party from and against any such tax or fee, interest or penalties thereon, or other charges or payable expenses (including reasonable attorney fees) with

Version: 2Q07 Standard ICA

respect thereto, which are incurred by the providing Party in connection with any claim for or contest of any such tax or fee.

- 9.3.7 Each Party shall notify the other Party in writing of any assessment, proposed assessment or other claim for any additional amount of such a tax or fee by a taxing authority; provided, however, that the failure of a Party to provide notice shall not relieve the other Party of any obligations hereunder.
- 9.4 Taxes and Fees Imposed on Providing Party But Passed On To Purchasing Party
- 9.4.1 Taxes and fees imposed on the providing Party, which are permitted or required to be passed on by the providing Party to its customer, shall be borne by the purchasing Party.
- 9.4.2 To the extent permitted by applicable law, any such taxes and/or fees shall be shown on applicable billing documents between the Parties. Notwithstanding the foregoing, the purchasing Party shall remain liable for any such taxes and fees regardless of whether they are actually billed by the providing Party at the time that the respective service is billed.
- 9.4.3 If the purchasing Party disagrees with the providing Party's determination as to the application of or basis for any such tax or fee, the Parties shall consult with respect to the imposition and billing of such tax or fee. Notwithstanding the foregoing, the providing Party shall retain ultimate responsibility for determining whether and to what extent any such taxes or fees are applicable, and the purchasing Party shall abide by such determination and pay such taxes or fees to the providing Party. The providing Party shall further retain ultimate responsibility for determining whether and how to contest the imposition of such taxes and fees; provided, however, that any such contest undertaken at the request of the purchasing Party shall be at the purchasing Party's expense.
- In the event that all or any portion of an amount sought to be collected must be paid in order to contest the imposition of any such tax or fee, or to avoid the existence of a lien on the assets of the providing Party during the pendency of such contest, the purchasing Party shall be responsible for such payment and shall be entitled to the benefit of any refund or recovery. The purchasing Party shall have the right to contest, at its own expense, any such tax or fee that it believes is not applicable or was paid by it in error. If requested in writing by the purchasing Party, the providing Party shall facilitate such contest either by assigning to the purchasing Party its right to claim a refund of such tax or fee, if such an assignment is permitted under applicable law, or, if an assignment is not permitted, by filing and pursuing a claim for refund on behalf of the purchasing Party but at the purchasing Party's expense.
- 9.4.5 If it is ultimately determined that any additional amount of such a tax or fee is due to the imposing authority, the purchasing Party shall pay such additional amount, including any interest and penalties thereon.

Version: 2Q07 Standard ICA

- 9.4.6 Notwithstanding any provision to the contrary, the purchasing Party shall protect, indemnify and hold harmless (and defend at the purchasing Party's expense) the providing Party from and against any such tax or fee, interest or penalties thereon, or other charges or payable expenses (including reasonable attorneys' fees) with respect thereto, which are incurred by the providing Party in connection with any claim for or contest of any such tax or fee.
- 9.4.7 Each Party shall notify the other Party in writing of any assessment, proposed assessment or other claim for any additional amount of such a tax or fee by a taxing authority; provided, however, that the failure of a Party to provide notice shall not relieve the other Party of any obligations hereunder.
- 9.5 Additional Provisions Applicable to All Taxes and Fees
- 9.5.1 In any contest of a tax or fee by one Party, the other Party shall cooperate fully by providing records, testimony and such additional information or assistance as may reasonably be necessary to pursue the contest. Further, the other Party shall be reimbursed for any reasonable and necessary out-of-pocket copying and travel expenses incurred in assisting in such contest.
- 9.5.2 Notwithstanding any provision of this Agreement to the contrary, any administrative, judicial, or other proceeding concerning the application or amount of a tax or fee shall be maintained in accordance with the provisions of this Section and any applicable federal, state or local law governing the resolution of such disputed tax or fee; and under no circumstances shall either Party have the right to bring a dispute related to the application or amount of a tax or fee before a regulatory authority.

# 10 Force Majeure

In the event performance of this Agreement, or any obligation hereunder, is either directly or indirectly prevented, restricted, or interfered with by reason of fire, flood, earthquake or like acts of God, wars, revolution, civil commotion, explosion, acts of public enemy, embargo, acts of the government in its sovereign capacity, labor difficulties, including without limitation, strikes, slowdowns, picketing, or boycotts, unavailability of equipment from vendor, changes requested by Swiftel, LLC, or any other circumstances beyond the reasonable control and without the fault or negligence of the Party affected, the Party affected shall be excused from such performance on a day-to-day basis to the extent of such prevention, restriction, or interference (and the other Party shall likewise be excused from performance of its obligations on a day-to-day basis until the delay, restriction or interference has ceased); provided, however, that the Party so affected shall use diligent efforts to avoid or remove such causes of non-performance and both Parties shall proceed whenever such causes are removed or cease. The Party affected shall provide notice of the Force Majeure event within a reasonable period of time following such an event.

Version: 2Q07 Standard ICA

# 11 Adoption of Agreements

Pursuant to 47 U.S.C. § 252(i) and 47 C.F.R. § 51.809, AT&T shall make available to Swiftel, LLC any entire interconnection agreement filed and approved pursuant to 47 U.S.C. § 252. The adopted agreement shall apply to the same states as the agreement that was adopted, and the term of the adopted agreement shall expire on the same date as set forth in the agreement that was adopted.

# 12 Modification of Agreement

- If Swiftel, LLC changes its name or makes changes to its company structure or identity due to a merger, acquisition, transfer or any other reason, it is the responsibility of Swiftel, LLC to notify AT&T of said change, request that an amendment to this Agreement, if necessary, be executed to reflect said change and notify the Commission of such modification of company structure in accordance with the state rules governing such modification in company structure if applicable. Additionally, Swiftel, LLC shall provide AT&T with any necessary supporting documentation, which may include, but is not limited to, a credit application, Application for Master Account, proof of authority to provide telecommunications services, the appropriate Operating Company Number (OCN) for each state as assigned by National Exchange Carrier Association (NECA), Carrier Identification Code (CIC), Access Customer Name and Abbreviation (ACNA), AT&T's blanket form letter of authority (LOA), Misdirected Number form and a tax exemption certificate.
- 12.2 No modification, amendment, supplement to, or waiver of the Agreement or any of its provisions shall be effective and binding upon the Parties unless it is made in writing and duly signed by the Parties.

# 13 Intervening Law

This Agreement is the result of negotiations between the Parties and may incorporate certain provisions that resulted from arbitration by the appropriate state Commission(s). In entering into this Agreement and any Amendments to such Agreement and carrying out the provisions herein, neither Party waives, but instead expressly reserves, all of its rights, remedies and arguments with respect to any orders, decisions, legislation or proceedings and any remands thereof and any other federal or state regulatory, legislative or judicial action(s) which the Parties have not yet fully incorporated into this Agreement or which may be the subject of further review. If any action by any state or federal regulatory or legislative body or court of competent jurisdiction invalidates, modifies, or stays the enforcement of laws or regulations that were the basis or rationale for any rate(s), term(s) and/or condition(s) ("Provisions") of the Agreement and/or otherwise affects the rights or obligations of either Party that are addressed by this Agreement, the affected Provision(s) shall be immediately invalidated, modified or stayed consistent with the action of the regulatory or legislative body or court of competent jurisdiction upon the written request of either Party in accordance with Section 20.1 below ("Written Notice"). With respect to any Written Notices

Version: 2Q07 Standard ICA

hereunder, the Parties shall have sixty (60) days from the Written Notice to attempt to reach agreement on appropriate conforming modifications to the Agreement. If the Parties are unable to agree upon the conforming modifications within sixty (60) days from the Written Notice, any disputes between the Parties concerning such actions shall be resolved pursuant to the dispute resolution process provided for in this Agreement.

# 14 Legal Rights

Execution of this Agreement by either Party does not confirm or imply that the executing Party agrees with any decision(s) issued pursuant to the Telecommunications Act of 1996 and the consequences of those decisions on specific language in this Agreement. Neither Party waives its rights to appeal or otherwise challenge any such decision(s) and each Party reserves all of its rights to pursue any and all legal and/or equitable remedies, including appeals of any such decision(s).

# 15 Indivisibility

Subject to Section 15 below, the Parties intend that this Agreement be indivisible and nonseverable, and each of the Parties acknowledges that it has assented to all of the covenants and promises in this Agreement as a single whole and that all of such covenants and promises, taken as a whole, constitute the essence of the contract. Without limiting the generality of the foregoing, each of the Parties acknowledges that any provision by AT&T of collocation space under this Agreement is solely for the purpose of facilitating the provision of other services under this Agreement as set forth in Attachment 4. The Parties further acknowledge that this Agreement is intended to constitute a single transaction and that the obligations of the Parties under this Agreement are interdependent.

# 16 Severability

If any provision of this Agreement, or part thereof, shall be held invalid or unenforceable in any respect, the remainder of the Agreement or provision shall not be affected thereby, provided that the Parties shall negotiate in good faith to reformulate such invalid provision, or part thereof, or related provision, to reflect as closely as possible the original intent of the parties, consistent with applicable law, and to effectuate such portions thereof as may be valid without defeating the intent of such provision. In the event the Parties are unable to mutually negotiate such replacement language, either Party may elect to pursue the dispute resolution process set forth in Section 8 above.

## 17 Non-Waivers

A failure or delay of either Party to enforce any of the provisions hereof, to exercise any option which is herein provided, or to require performance of any of the provisions hereof shall in no way be construed to be a waiver of such provisions or options, and each Party, notwithstanding such failure, shall have the right thereafter to insist upon the performance of any and all of the provisions of this Agreement.

Version: 2Q07 Standard ICA

## 18 Governing Law

Where applicable, this Agreement shall be governed by and construed in accordance with federal and state substantive telecommunications law, including rules and regulations of the FCC and appropriate Commission. In all other respects, this Agreement shall be governed by and construed and enforced in accordance with the laws of the State of Georgia without regard to its conflict of laws principles.

# 19 Assignments and Transfers

- 19.1 Any assignment by either Party to any entity of any right, obligation or duty, or of any other interest hereunder, in whole or in part, without the prior written consent of the other Party shall be void. The assignee must provide evidence of a Commission approved certification to provide Telecommunications Service in each state that Swiftel, LLC is entitled to provide Telecommunications Service. After AT&T's consent, the Parties shall amend this Agreement to reflect such assignments and shall work cooperatively to implement any changes required due to such assignment. All obligations and duties of any Party under this Agreement shall be binding on all successors in interest and assigns of such Party. No assignment or delegation hereof shall relieve the assignor of its obligations under this Agreement in the event that the assignee fails to perform such obligations. Notwithstanding anything to the contrary in this Section, Swiftel, LLC shall not be permitted to assign this Agreement in whole or in part to any entity unless either (1) Swiftel, LLC pays all bills, past due and current, under this Agreement, or (2) Swiftel, LLC's assignee expressly assumes liability for payment of such bills.
- In the event that Swiftel, LLC desires to transfer any services hereunder to another provider of Telecommunications Service, or Swiftel, LLC desires to assume hereunder any services provisioned by AT&T to another provider of Telecommunications Service, such transfer of services shall be subject to separately negotiated rates, terms and conditions.

### 20 Notices

20.1 Every notice, consent or approval of a legal nature, required or permitted by this Agreement shall be in writing and shall be delivered either by hand, by overnight courier or by US mail postage prepaid, or email if an email address is listed below, addressed to:

#### AT&T

AT&T Local Contract Manager 600 North 19<sup>th</sup> Street, 10<sup>th</sup> floor Birmingham, AL 35203

Version: 2Q07 Standard ICA

and

Business Markets Attorney Suite 4300 675 West Peachtree Street Atlanta, GA 30375

## Swiftel, LLC

Angie M. Franco 3048 Cobblestone Dr. Pace, FL 32571 813-915-6201 Phone 850-995-0165 Fax 850-304-1496 Cell angie.franco@mchsi.com

or at such other address as the intended recipient previously shall have designated by written notice to the other Party.

- Unless otherwise provided in this Agreement, notice by mail shall be effective on the date it is officially recorded as delivered by return receipt or equivalent, and in the absence of such record of delivery, it shall be presumed to have been delivered the fifth day, or next business day after the fifth day, after it was deposited in the mails.
- 20.3 Notwithstanding the above, AT&T will post to AT&T's Interconnection Web site changes to business processes and policies and shall post to AT&T's Interconnection Web site or submit through applicable electronic systems, other service and business related notices not requiring an amendment to this Agreement.

# 21 Rule of Construction

No rule of construction requiring interpretation against the drafting Party hereof shall apply in the interpretation of this Agreement.

# **Headings of No Force or Effect**

The headings of Articles and Sections of this Agreement are for convenience of reference only, and shall in no way define, modify or restrict the meaning or interpretation of the terms or provisions of this Agreement.

# 23 Multiple Counterparts

This Agreement may be executed in multiple counterparts, each of which shall be deemed an original, but all of which shall together constitute but one and the same document.

Version: 2Q07 Standard ICA

## 24 Filing of Agreement

This Agreement, and any amendments hereto, shall be filed with the appropriate state regulatory agency pursuant to the requirements of Section 252 of the Act, or as otherwise required by the state and the Parties shall share equally in any applicable fees. Notwithstanding the foregoing, this Agreement shall not be submitted for approval by the appropriate state regulatory agency unless and until such time as Swiftel, LLC is duly certified as a local exchange carrier in such state, except as otherwise required by a Commission.

## 25 Compliance with Law

The Parties have negotiated their respective rights and obligations pursuant to substantive Federal and State Telecommunications law and this Agreement is intended to memorialize the Parties' mutual agreement with respect to each Party's rights and obligations under the Act and applicable FCC and Commission orders, rules and regulations. Nothing contained herein, nor any reference to applicable rules and orders, is intended to expand on the Parties' rights and obligations as set forth herein. This Agreement also contains certain provisions that were negotiated without regard to the Parties' obligations as set forth Section 251 of the Act. To the extent the provisions of this Agreement differ from the provisions of any Federal or State Telecommunications statute, rule or order in effect as of the execution of this Agreement, this Agreement shall control. Each Party shall comply at its own expense with all other laws of general applicability.

# 26 Necessary Approvals

Each Party shall be responsible for obtaining and keeping in effect all approvals from, and rights granted by, governmental authorities, building and property owners, other carriers, and any other persons that may be required in connection with the performance of its obligations under this Agreement. Each Party shall reasonably cooperate with the other Party in obtaining and maintaining any required approvals and rights for which such Party is responsible.

# **27** Good Faith Performance

Each Party shall act in good faith in its performance under this Agreement and, in each case in which a Party's consent or agreement is required or requested hereunder, such Party shall not unreasonably withhold or delay such consent or agreement.

## 28 Rates

Swiftel, LLC shall pay the charges set forth in this Agreement. In the event that AT&T is unable to bill the applicable rate or no rate is established or included in this Agreement for any services provided pursuant to this Agreement, AT&T reserves the right to back bill Swiftel, LLC for such rate or for the difference between the rate actually billed and the rate that should have been billed pursuant to this Agreement; provided, however, that subject to Swiftel, LLC's agreement to the limitation regarding billing disputes as described in Section 2.2 of Attachment 7 hereof, AT&T shall not back bill any amounts for services rendered more than

Version: 2Q07 Standard ICA

twelve (12) months prior to the date that the charges or additional charges for such services are actually billed. Notwithstanding the foregoing, both Parties recognize that situations may exist which could necessitate back billing beyond twelve (12) months. These exceptions are:

- Charges connected with jointly provided services whereby meet point billing guidelines require either Party to rely on records provided by a third party and such records have not been provided in a timely manner;
- Charges incorrectly billed due to erroneous information supplied by the non-billing Party;
- Charges for which a regulatory body has granted, or a regulatory change permits, the billing Party the authority to back bill.
- To the extent a rate element is omitted or no rate is established, AT&T has the right not to provision such service until the Agreement is amended to include such rate.
- To the extent Swiftel, LLC requests services not included in this Agreement, such services shall be provisioned pursuant to the rates, terms and conditions set forth in the applicable tariffs or a separately negotiated Agreement, unless the Parties agree to amend this Agreement to include such service prospectively.

# 29 Rate True-Up

- 29.1 This section applies to rates that are expressly subject to true-up.
- The rates shall be trued-up, either up or down, based on final prices determined either by further agreement between the Parties, or by a final and effective order of the Commission. The Parties shall implement the true-up by comparing the actual volumes and demand for each item, together with the rates for each item, with the final prices determined for each item. Each Party shall keep its own records upon which the true-up can be based, and any final payment from one Party to the other shall be in an amount agreed upon by the Parties based on such records. In the event of any discrepancy between the records or disagreement between the Parties regarding the amount of such true-up, the dispute shall be subject to the dispute resolution process set forth in this Agreement.
- A final and effective order of the Commission that forms the basis of a true-up shall be based upon cost studies submitted by either or both Parties to the Commission and shall be binding upon AT&T and Swiftel, LLC specifically or upon all carriers generally, such as a generic cost proceeding.

Version: 2Q07 Standard ICA

### 30 Survival

The Parties' obligations under this Agreement which by their nature are intended to continue beyond the termination or expiration of this Agreement shall survive the termination or expiration of this Agreement.

# 31 Entire Agreement

- 31.1 This Agreement means the General Terms and Conditions, the Attachments hereto and all documents identified therein, as such may be amended from time to time and which are incorporated herein by reference, all of which, when taken together, are intended to constitute one indivisible agreement. This Agreement sets forth the entire understanding and supersedes prior agreements between the Parties relating to the subject matter contained in this Agreement and merges all prior discussions between them. Any orders placed under prior agreements between the Parties shall be governed by the terms of this Agreement and Swiftel, LLC acknowledges and agrees that any and all amounts and obligations owed for services provisioned or orders placed under prior agreements between the Parties, related to the subject matter hereof, shall, as of the Effective Date, be due and owing under this Agreement and be governed by the terms and conditions of this Agreement as if such services or orders were provisioned or placed under this Agreement. Neither Party shall be bound by any definition, condition, provision, representation, warranty, covenant or promise other than as expressly stated in this Agreement or as is contemporaneously or subsequently set forth in writing and executed by a duly authorized officer or representative of the Party to be bound thereby.
- 31.2 Any reference throughout this Agreement to a tariff, industry guideline, AT&T's technical guideline or reference, AT&T business rule, guide or other such document containing processes or specifications applicable to the services provided pursuant to this Agreement, shall be construed to refer to only those provisions thereof that are applicable to these services, and shall include any successor or replacement versions thereof, all as they are amended from time to time and all of which are incorporated herein by reference, and may be found at AT&T's Interconnection Web site at: www.interconnection.bellsouth.com. References to state tariffs throughout this Agreement shall be to the tariff for the state in which the services were provisioned; provided, however, that in any state where certain AT&T services or tariff provisions have been or become deregulated or detariffed, any reference in this Agreement to a detariffed or deregulated service or provision of such tariff shall be deemed to refer to the service description, price list or other agreement pursuant to which AT&T provides such services as a result of detariffing or deregulation.

Version: 2Q07 Standard ICA

IN WITNESS WHEREOF, the Parties have executed this Agreement the day and year written below.

BellSouth Telecommunications, Inc. d/b/a AT&T Alabama, AT&T Florida, AT&T Georgia, AT&T Kentucky, AT&T Louisiana, AT&T Mississippi, AT&T North Carolina, AT&T South Carolina and AT&T Tennessee

Swiftel, LLC

J. Jan J. J.

Name: Kristen E. Shore

Title: Director

Date: 5/29/07

Name: Andie M. France

Title: President

Date: 5.18.07

Version: 2Q07 Standard ICA 04/26/07

# **Attachment 1**

Resale

Version: 2Q07 Standard ICA

# **Table of Contents**

1.	Discount Rates	3
2.	Definition of Terms	3
3.	General Provisions	3
4	AT&T's Provision of Services to Swiftel, LLC	6
5.	Maintenance of Services	7
6.	Discontinuance of Service	7
7.	White Pages Listings	8
8.	Operator Services (Operator Call Processing and Directory Assistance)	9
9.	Branding for Wholesale OCP and DA	11
10.	LIDB	11
11.	Revenue Accounting Office (RAO) Hosting	12
12.	Optional Daily Usage File (ODUF)	12
13.	Enhanced Optional Daily Usage File (EODUF)	12
Res	ale RestrictionsExhibi	it A
Opt	cional Daily Usage File (ODUF)Exhibi	it B
Enh	nanced Option Daily Usage File (EODUF)Exhibi	it C
Res	ale Discounts and RatesExhibi	it D

Version: 2Q07 Standard ICA 04/26/07

#### RESALE

#### 1. Discount Rates

- The discounts rates applied to Swiftel, LLC's purchases of AT&T
  Telecommunications Services for the purpose of resale shall be as set forth in
  Exhibit D. Such discounts have been determined by the applicable Commission
  to reflect the costs avoided by AT&T when selling a service for wholesale
  purposes.
- The Telecommunications Services available for purchase by Swiftel, LLC for the purposes of resale to Swiftel, LLC's customers shall be available at AT&T's tariffed rates less the discount reflected in Exhibit D and subject to the exclusions and limitations in Exhibit A.

#### 2. Definition of Terms

For purposes of this Attachment only, the following terms shall have the definitions as set forth below:

- 2.1 Customer of Record means the entity responsible for placing application for service; requesting additions, rearrangements, maintenance or discontinuance of service; payment in full of charges incurred such as nonrecurring, monthly recurring, toll, directory assistance, etc.
- 2.2 End User Customer Location means the physical location of the premises where a customer makes use of the Telecommunications Services.
- 2.3 New Services means functions, features or capabilities that are not currently offered by AT&T. This includes packaging of existing services or combining a new function, feature or capability with an existing service.
- 2.4 Resale means an activity wherein a certificated CLEC, such as Swiftel, LLC, subscribes to the retail Telecommunications Services of AT&T and then offers those retail Telecommunications Services to the public.

#### 3. General Provisions

- All of the negotiated rates, terms and conditions set forth in this Attachment pertain to the resale of AT&T's retail Telecommunications Services and other services specified in this Attachment. Subject to effective and applicable FCC and Commission rules and orders, AT&T shall make available to Swiftel, LLC for resale those Telecommunications Services AT&T makes available, pursuant to its General Subscriber Services Tariff (GSST) and Private Line Services Tariff, to customers who are not Telecommunications carriers.
- 3.1.1 When Swiftel, LLC provides Resale service in a cross boundary area (customer is physically located in a particular state and is served by a central office in an adjoining state) the rates, regulations and discounts for the state in which the serving central office is located will apply. Billing will be from the state in which the customer is located.

Version: 2Q07 Standard ICA

- Swiftel, LLC as a reseller of Lifeline and Link-Up Services hereby certifies that it has and will comply with the FCC requirements governing the Lifeline and Link-Up programs as set forth in 47 C.F.R. § 54.417(a) and (b). This includes the requirements set forth in AT&T's GSST, Sections A3.31 and A4.7.
- 3.2.1 Swiftel, LLC shall maintain records to document FCC or applicable state eligibility and verification records to document compliance governing the Lifeline/Link-Up programs for the three (3) full preceding calendar years, and Swiftel, LLC shall provide such documentation to the FCC or it's Administrator upon request.
- In Tennessee, if Swiftel, LLC does not resell Lifeline service to any end users, and if Swiftel, LLC agrees to order an appropriate Operator Services/Directory Assistance block as set forth in AT&T's GSST, the discount shall be twenty-one point fifty-six percent (21.56%).
- 3.2.2.1 In the event Swiftel, LLC resells Lifeline service to any end user in Tennessee, AT&T will begin applying the sixteen percent (16%) discount rate to all services. Upon Swiftel, LLC and AT&T's implementation of a billing arrangement whereby a separate Master Account (Q-account) associated with a separate OCN is established for billing of Lifeline service end users, the discount shall be applied as set forth in Section 3.2.2 above for the non-Lifeline affected Master Account (Q-account).
- 3.2.2.2 Swiftel, LLC must provide written notification to AT&T within thirty (30) days prior to either providing its own operator services/directory services or ordering the appropriate operator services/directory assistance blocking, to qualify for the higher discount rate of twenty-one point fifty-six percent (21.56%).
- 3.3 Swiftel, LLC may purchase resale services from AT&T for its own use in operating its business. The resale discount will apply to those services under the following conditions:
- 3.3.1 Swiftel, LLC must resell services to other end users.
- 3.3.2 Swiftel, LLC cannot be a CLEC for the single purpose of selling to itself.
- 3.3.3 Swiftel, LLC will be the Customer of Record for all services purchased from AT&T. Except as specified herein, AT&T will take orders from, bill and receive payment from Swiftel, LLC for said services.
- 3.4 Swiftel, LLC will be AT&T's single point of contact for all services purchased pursuant to this Agreement. AT&T shall have no contact with the customer except to the extent provided for herein.
- 3.5 AT&T will continue to bill the customer for any services that the customer specifies it wishes to receive directly from AT&T. AT&T maintains the right to serve directly any customer within the service area of Swiftel, LLC. AT&T will continue to market directly its own Telecommunications products and services and in doing so may establish independent relationships with customers of Swiftel, LLC. Neither Party shall interfere with the right of any person or entity to obtain service directly from the other Party.

Version: 2007 Standard ICA

- 3.5.1 AT&T will accept a request from another CLEC for conversion of the customer's service from Swiftel, LLC to such other CLEC. Upon completion of the conversion AT&T will notify Swiftel, LLC that such conversion has been completed.
- When a customer of Swiftel, LLC or AT&T elects to change his/her carrier to the other Party, both Parties agree to release the customer's service to the other Party concurrent with the due date of the service order, which shall be established based on the standard interval for the customer's requested service as set forth in the AT&T Product and Services Interval Guide.
- 3.5.3 AT&T and Swiftel, LLC will refrain from contacting an customer who has placed or whose selected carrier has placed on the customer's behalf an order to change the customer's service provider from AT&T or Swiftel, LLC to the other Party until such time that the order for service has been completed.
- 3.6 Current telephone numbers may normally be retained by the customer and are assigned to the service furnished. However, neither Party nor the customer has a property right to the telephone number or any other call number designation associated with services furnished by AT&T, and no right to the continuance of service through any particular central office. AT&T reserves the right to change such numbers, or the central office designation associated with such numbers, or both, whenever AT&T deems it necessary to do so in the conduct of its business and in accordance with AT&T practices and procedures on a nondiscriminatory basis.
- 3.7 Service is furnished subject to the condition that it will not be used for any unlawful purpose.
- 3.8 Service will be discontinued if any law enforcement agency advises that the service being used is in violation of the law.
- 3.9 AT&T can refuse service when it has grounds to believe that service will be used in violation of the law.
- 3.10 If Swiftel, LLC or its customers utilize an AT&T resold Telecommunications Service in a manner other than that for which the service was originally intended as described in AT&T's retail tariffs Swiftel, LLC has the responsibility to notify AT&T. AT&T will only provision and maintain said service consistent with the terms and conditions of the tariff describing said service.
- Facilities and/or equipment utilized by AT&T to provide service to Swiftel, LLC remain the property of AT&T.
- 3.12 Service Ordering and Operations Support Systems (OSS)
- 3.12.1 Swiftel, LLC must order services through resale interfaces, i.e., the Local Carrier Service Center (LCSC) and/or appropriate Complex Resale Support Group (CRSG) pursuant to this Agreement. Swiftel, LLC may submit a Local Service Request (LSR) electronically as set forth in Attachment 6. Service orders will be in a standard format designated by AT&T.
- 3.12.2 AT&T messaging services set forth inAT&T's Messaging Service Re-Seller

Version: 2Q07 Standard ICA

Information Package shall be made available for resale without the wholesale discount.

- 3.13 AT&T's Inside Wire Maintenance Service Plan is available for resale at rates, terms and conditions as set forth by AT&T and without the wholesale discount.
- In the event Swiftel, LLC acquires a customer whose service is provided pursuant to an AT&T Special Assembly, AT&T shall make available to Swiftel, LLC that Special Assembly at the wholesale discount at Swiftel, LLC's option. Swiftel, LLC shall be responsible for all terms and conditions of such Special Assembly including but not limited to termination liability if applicable.
- 3.15 AT&T shall provide 911/E911 for Swiftel, LLC customers in the same manner that it is provided to AT&T customers. AT&T shall provide and validate Swiftel, LLC customer information to the Public Safety Answering Point (PSAP). AT&T shall use its service order process to update and maintain, on the same schedule that it uses for its customers, the Swiftel, LLC customer information in the Automatic Location Identification/Data Management System (ALI/DMS) databases used to support 911/E911 services.
- Pursuant to 47 C.F.R. § 51.617, AT&T shall bill to Swiftel, LLC, and Swiftel, LLC shall pay, the End User Common Line (EUCL) charges identical to the EUCL charges AT&T bills its customers.

## 4 AT&T's Provision of Services to Swiftel, LLC

- 4.1 Resale of AT&T services shall be as follows:
- 4.1.1 The resale of Telecommunications Services shall be limited to users and uses conforming to the class of service restrictions.
- 4.1.2 Hotel and Hospital PBX services are the only Telecommunications Services available for resale to Hotel/Motel and Hospital customers, respectively. Similarly, Access Line Service for Customer Provided Coin Telephones is the only local service available for resale to Payphone Service Provider (PSP) customers. Shared Tenant Service customers can only be sold those local exchange access services available in AT&T's GSST Section A23, Shared Tenant Service Section in the states of Florida, Georgia, North Carolina and South Carolina, and in A27 in the states of Alabama, Kentucky, Louisiana, Mississippi and Tennessee.
- 4.1.3 AT&T reserves the right to periodically audit services purchased by Swiftel, LLC to establish authenticity of use. Such audit shall not occur more than once in a calendar year. Swiftel, LLC shall make any and all records and data available to AT&T or AT&T's auditors on a reasonable basis. AT&T shall bear the cost of said audit. Any information provided by Swiftel, LLC for purposes of such audit shall be deemed Confidential Information pursuant to the General Terms and Conditions.
- 4.2 Subject to Exhibit A hereto, resold services can only be used in the same manner as specified in AT&T's Tariffs. Resold services are subject to the same terms and conditions as are specified for such services when furnished to an individual

Version: 2Q07 Standard ICA

- customer of AT&T in the appropriate section of AT&T's Tariffs. Specific tariff features (e.g., a usage allowance per month) shall not be aggregated across multiple resold services.
- 4.3 If Swiftel, LLC cancels an order for resold services, any costs incurred by AT&T in conjunction with provisioning of such order will be recovered in accordance with AT&T's GSST and Private Line Services Tariffs.
- 4.4 Service Jointly Provisioned with an Independent Company or CLEC
- 4.4.1 AT&T will in some instances provision resold services in accordance with AT&T's GSST and Private Line Tariffs jointly with an Independent Company (ICO) or other CLEC.
- 4.4.2 When Swiftel, LLC assumes responsibility for such service, all terms and conditions defined in the Tariff will apply for services provided within the AT&T service area only.
- 4.4.3 Service terminating in an ICO or other CLEC area will be provisioned and billed by the ICO or other CLEC directly to Swiftel, LLC.
- 4.4.4 Swiftel, LLC must establish a billing arrangement with the ICO or other CLEC prior to assuming a customer account where such circumstances apply.
- 4.4.5 Specific guidelines regarding such services are available on the AT&T Interconnection Web site.

#### 5. Maintenance of Services

- 5.1 Services resold pursuant to this Attachment and AT&T's GSST and Private Line Service Tariff and facilities and equipment provided by AT&T shall be maintained by AT&T.
- 5.2 Swiftel, LLC or its customers may not rearrange, move, disconnect, remove or attempt to repair any facilities owned by AT&T except with the written consent of AT&T.
- 5.3 Swiftel, LLC accepts responsibility to notify AT&T of situations that arise that may result in a service problem.
- 5.4 Swiftel, LLC will contact the appropriate repair centers in accordance with procedures established by AT&T.
- For all repair requests, Swiftel, LLC shall adhere to AT&T's prescreening guidelines prior to referring the trouble to AT&T.
- AT&T reserves the right to contact Swiftel, LLC's customers, if deemed necessary, for maintenance purposes.

#### 6. Discontinuance of Service

- 6.1 The procedures for discontinuing service to a customer are as follows:
- 6.1.1 AT&T will deny service to Swiftel, LLC's customer on behalf of, and at the request of, Swiftel, LLC. Upon restoration of the customer's service, restoral charges will apply and will be the responsibility of Swiftel, LLC.

Version: 2007 Standard ICA

- 6.1.2 At the request of Swiftel, LLC, AT&T will disconnect a Swiftel, LLC customer.
- All requests by Swiftel, LLC for denial or disconnection of a customer for nonpayment must be in writing.
- 6.1.4 Swiftel, LLC will be made solely responsible for notifying the customer of the proposed disconnection of the service.
- AT&T will continue to process calls made to the Annoyance Call Center and will advise Swiftel, LLC when it is determined that annoyance calls are originated from one of its customer's locations. AT&T shall be indemnified, defended and held harmless by Swiftel, LLC and/or the customer against any claim, loss or damage arising from providing this information to Swiftel, LLC. It is the responsibility of Swiftel, LLC to take the corrective action necessary with its customer who make annoying calls. (Failure to do so will result in AT&T's disconnecting the customer's service.)

## 7. White Pages Listings

- 7.1 AT&T shall provide Swiftel, LLC and its end users access to white pages directory listings under the following terms:
- 7.1.1 Listings. Swiftel, LLC shall provide all new, changed and deleted listings on a timely basis and AT&T or its agent will include Swiftel, LLC residential and business customer listings in the appropriate White Pages (residential and business) or alphabetical directories in the geographic areas covered by this Agreement. Directory listings will make no distinction between Swiftel, LLC and AT&T customers. Swiftel, LLC shall provide listing information in accordance with the procedures set forth in The AT&T Business Rules for Local Ordering found at AT&T's Interconnection Services Web site.
- 7.1.2 <u>Unlisted/Non-Published Customers.</u> Swiftel, LLC will be required to provide to AT&T the names, addresses and telephone numbers of all Swiftel, LLC customers who wish to be omitted from directories. Unlisted/Non-Published listings will be subject to the rates as set forth in AT&T's GSST and shall not be subject to the wholesale discount.
- 7.1.3 <u>Inclusion of Swiftel, LLC Customers in Directory Assistance Database.</u> AT&T will include and maintain Swiftel, LLC customer listings inAT&T's Directory Assistance databases. Swiftel, LLC shall provide such Directory Assistance listings to AT&T at no charge.
- 7.1.4 <u>Listing Information Confidentiality.</u> AT&T will afford Swiftel, LLC's directory listing information the same level of confidentiality that AT&T affords its own directory listing information.
- 7.1.5 Additional and Designer Listings. Additional and designer listings will be offered by AT&T at tariffed rates as set forth in AT&T's GSST and shall not be subject to the wholesale discount.
- 7.1.6 Rates. So long as Swiftel, LLC provides listing information to AT&T as set forth in Section 7.1.2 above, AT&T shall provide to Swiftel, LLC one (1) basic White Pages directory listing per Swiftel, LLC customer at no charge other than the

Version: 2Q07 Standard ICA

manual service order charge or the electronic service order charge, as appropriate, as described in Attachment 6.

- 7.2 <u>Directories.</u> AT&T or its agent shall make available White Pages directories to Swiftel, LLC customer at no charge or as specified in a separate agreement between Swiftel, LLC and AT&T's agent.
- 7.3 Procedures for submitting Swiftel, LLC Subscriber Listing Information (SLI) are found in The AT&T Business Rules for Local Ordering found at AT&T's Interconnection Services Web site.
- 7.3.1 Swiftel, LLC authorizes AT&T to release all Swiftel, LLC SLI provided to AT&T by Swiftel, LLC to qualifying third parties pursuant to either a license agreement or AT&T's Directory Publishers Database Service (DPDS) in AT&T's GSST. Such Swiftel, LLC SLI shall be intermingled with AT&T's own customer listings and listings of any other CLEC that has authorized a similar release of SLI.
- No compensation shall be paid to Swiftel, LLC for AT&T's receipt of Swiftel, LLC's SLI, or for the subsequent release to third parties of such SLI. In addition, to the extent AT&T incurs costs to modify its systems to enable the release of Swiftel, LLC's SLI, or costs on an ongoing basis to administer the release of Swiftel, LLC's SLI, Swiftel, LLC shall pay to AT&T its proportionate share of the reasonable costs associated therewith. At any time that costs may be incurred to administer the release of Swiftel, LLC's SLI, Swiftel, LLC will be notified. If Swiftel, LLC does not wish to pay its proportionate share of these reasonable costs, Swiftel, LLC may instruct AT&T that it does not wish to release its SLI to independent publishers, and Swiftel, LLC shall amend this Agreement accordingly. Swiftel, LLC will be liable for all costs incurred until the effective date of the amendment.
- 7.3.3 Neither AT&T nor any agent shall be liable for the content or accuracy of any SLI provided by Swiftel, LLC under this Agreement. Swiftel, LLC shall indemnify, except to the extent caused by AT&T's gross negligence or willful misconduct, hold harmless and defend AT&T and its agents from and against any damages, losses, liabilities, demands, claims, suits, judgments, costs and expenses (including but not limited to reasonable attorneys' fees and expenses) arising from AT&T's Tariff obligations or otherwise and resulting from or arising out of any third party's claim of inaccurate Swiftel, LLC listings or use of the SLI provided pursuant to this Agreement. AT&T may forward to Swiftel, LLC any complaints received by AT&T relating to the accuracy or quality of Swiftel, LLC listings.
- 7.3.4 Listings and subsequent updates will be released consistent with AT&T system changes and/or update scheduling requirements.

#### 8. Operator Services (Operator Call Processing and Directory Assistance)

8.1 Operator Call Processing (OCP) provides: (1) operator handling for call completion (for example, collect, third number billing, and manual calling-card calls); (2) operator or automated assistance for billing after the customer has dialed the called number (for example, calling card calls); and (3) special services including but not limited to Busy Line Verification and Emergency Line Interrupt

Version: 2Q07 Standard ICA

	(ELI), Emergency Agency Call and operator-assisted Directory Assistance (DA).
8.2	Upon request for AT&T OCP, AT&T shall:
8.2.1	Process 0+ and 0- dialed local calls.
8.2.2	Process 0+ and 0- intraLATA toll calls.
8.2.3	Process calls that are billed to Swiftel, LLC customer's calling card that can be validated by AT&T.
8.2.4	Process person-to-person calls.
8.2.5	Process collect calls.
8.2.6	Provide the capability for callers to bill a third party and shall also process such calls.
8.2.7	Process station-to-station calls.
8.2.8	Process Busy Line Verify and ELI requests.
8.2.9	Process emergency call trace originated by PSAP.
8.2.10	Process operator-assisted DA calls.
8.2.11	Adhere to equal access requirements, providing Swiftel, LLC local customer the same IXC access that AT&T provides its own operator service (OS).
8.2.12	Exercise at least the same level of fraud control in providing OS to Swiftel, LLC that AT&T provides for its own OS.
8.2.13	Perform Billed Number Screening when handling Collect, Person-to-Person, and Billed-To-Third-Party calls.
8.2.14	Direct customer account and other similar inquiries to the customer service center designated by Swiftel, LLC.
8.3	Upon Swiftel, LLC's request AT&T shall provide call records to Swiftel, LLC in accordance with Optional Daily Usage File (ODUF) standards.
8.4	The interface requirements shall conform to the interface specifications for the platform used to provide OS as long as the interface conforms to industry standards.
8.5	DA Service
8.5.1	DA Service provides local and non-local customer telephone number listings with the option to complete the call at the caller's direction separate and distinct from local switching.
8.5.2	DA Service shall provide up to two (2) listing requests per call, if available and if requested by Swiftel, LLC's customer. AT&T shall provide caller-optional DA call completion service at rates set forth in AT&T's GSST to one of the provided listings.
8.6	<u>DA Service Updates.</u> AT&T shall update customer listings changes daily. These changes include:

Version: 2Q07 Standard ICA 04/26/07

- 8.6.1 New customer connections;
- 8.6.2 Customer disconnections;
- 8.6.3 Customer address changes; and
- Non-listed and non-published numbers for use in emergencies.

## 9. Branding for Wholesale OCP and DA

- 9.1 AT&T's branding feature provides a definable announcement to Swiftel, LLC's customers using AT&T's DA/OCP prior to placing such customers in queue or connecting them to an available operator or automated operator system. This feature allows Swiftel, LLC to have its calls custom branded with Swiftel, LLC's name on whose behalf AT&T is providing DA and/or OCP. Rates for the branding features are set forth in Exhibit D.
- 9.2 AT&T offers three (3) branding options to Swiftel, LLC when ordering AT&T's DA and OCP: AT&TBranding, Unbranding and Custom Branding.
- 9.3 Swiftel, LLC's order for Custom Branding is considered firm ten (10) business days after AT&T's receipt of the order. Swiftel, LLC may cancel its order more than ten (10) business days after AT&T's receipt of the order. Swiftel, LLC shall notify AT&T in writing and shall pay all charges per the order. For branding and unbranding via Originating Line Number Screening (OLNS), Swiftel, LLC must contact its Local Contract Manager to initiate the order via the OLNS Branding Order form.

## 9.4 Branding via OLNS

- 9.4.1 AT&T Branding, Unbranding and Custom Branding are also available for DA, OCP or both via OLNS software. When utilizing this method of Unbranding or Custom Branding, Swiftel, LLC shall not be required to purchase dedicated trunking.
- 9.4.2 AT&T Branding is the default branding offering.
- 9.4.3 For AT&T to provide Unbranding or Custom Branding via OLNS software for OCP or for DA, Swiftel, LLC must have its OCN(s) and telephone numbers reside in AT&T's Line Information Database (LIDB). To implement Unbranding and Custom Branding via OLNS software, Swiftel, LLC must submit a manual order form which requires, among other things, Swiftel, LLC's OCN and a forecast, pursuant to the appropriate AT&T form provided, for the traffic volume anticipated for each AT&T Traffic Operator Position System (TOPS) during the peak busy hour. Swiftel, LLC shall provide updates to such forecast on a quarterly basis and at any time such forecasted traffic volumes are expected to change significantly. Upon Swiftel, LLC's purchase of Unbranding or Custom Branding using OLNS software for any particular TOPS, all Swiftel, LLC customers served by that TOPS will receive the Unbranded "no announcement" or the Custom Branded announcement.

#### 10. LIDB

10.1 AT&T LIDB stores current information on working telephone numbers and

Version: 2Q07 Standard ICA

- billing account numbers.
- Where Swiftel, LLC is purchasing Resale services AT&T shall utilize AT&T's service order generated from Swiftel, LLC LSR's to populate LIDB with Swiftel, LLC's customer information. AT&T provides access to information in its LIDB, including Swiftel, LLC customer information, to its LIDB customers via queries to LIDB.
- 10.2.1 When necessary for fraud control measures, AT&T may perform additions, updates and deletions of Swiftel, LLC data to the LIDB (e.g., calling card deactivation).
- Swiftel, LLC will not be charged a fee for LIDB storage services provided by AT&T to Swiftel, LLC pursuant to this Attachment.
- 10.3 <u>Responsibilities of the Parties</u>
- 10.3.1 AT&T will administer the data provided by Swiftel, LLC pursuant to this Agreement in the same manner as AT&T administers its own data.
- Swiftel, LLC is responsible for completeness and accuracy of the data being provided to AT&T.
- 10.3.3 AT&T shall not be responsible to Swiftel, LLC for any lost revenue which may result from AT&T's administration of the LIDB pursuant to its established practices and procedures as they exist and as they may be changed by AT&T in its sole discretion from time to time.
- 11. Revenue Accounting Office (RAO) Hosting
- 11.2 RAO Hosting is not required for resale in the AT&T Southeast Region 9-State.
- 12. Optional Daily Usage File (ODUF)
- 12.1 The ODUF Agreement with terms and conditions is included in this Attachment as Exhibit B. Rates for ODUF are as set forth in Exhibit D.
- 12.2 AT&T will provide ODUF service upon written request.
- 13. Enhanced Optional Daily Usage File (EODUF)
- The EODUF service Agreement with terms and conditions is included in this Attachment as Exhibit C. Rates for EODUF are as set forth in Exhibit D.
- 13.2 AT&T will provide EODUF service upon written request.

Version: 2007 Standard ICA

## **EXCLUSIONS AND LIMITATIONS ON SERVICES AVAILABLE FOR RESALE (Note 4)**

Type of Service	AL		FL		GA		KY		LA		MS		NC		SC		- 1	TN
Type of Service	Resale	Discount	Resale	Discount	Resale	Discount	Resale	Discount	Resale	Discount	Resale	Discount	Resale	Discount	Resale	Discount	Resale	Discount
1 Grandfathered Services (Note 1)	Yes	Yes	Yes	Yes	Yes	Yes	Yes	Yes	Yes	Yes	Yes	Yes	Yes	Yes	Yes	Yes	Yes	Yes
2 Promotions - > 90 Days(Note 2 &3)	Yes	Yes	Yes	Yes	Yes	Yes	Yes	Yes	Yes	Yes	Yes	Yes	Yes	Yes	Yes	Yes	Yes	Yes
3 Promotions - < 90 Days (Note 2 & 3)	Yes	No	No	No	Yes	No	No	No	No	No								
4 Lifeline/Link Up Services	Yes	Yes	Yes	Yes	Yes	Yes	Yes	Yes	Yes	Yes	Yes	Yes	Yes	Yes	Yes	Yes	Yes	Yes
5 911/E911 Services	Yes	Yes	Yes	Yes	Yes	Yes	Yes	Yes	No	No	Yes	Yes	Yes	Yes	Yes	Yes	Yes	Yes
6 N11 Services (Note 1)	Yes	Yes	Yes	Yes	Yes	Yes	No	No	No	No	Yes	Yes	Yes	Yes	No	No	Yes	Yes
7 MemoryCall®Service	Yes	No	Yes	No	Yes	No	Yes	No	Yes	No	Yes	No	Yes	No	Yes	No	Yes	No
8 Mobile Services	Yes	No	Yes	No	Yes	No	Yes	No	Yes	No	Yes	No	Yes	No	Yes	No	Yes	No
9 Federal Subscriber Line Charges	Yes	No	Yes	No	Yes	No	Yes	No	Yes	No	Yes	No	Yes	No	Yes	No	Yes	No
10 Nonrecurring Charges	Yes	Yes	Yes	Yes	Yes	Yes	Yes	Yes	Yes	Yes	Yes	Yes	Yes	Yes	Yes	Yes	Yes	No
11 EUCL Charge	Yes	No	Yes	No	Yes	No	Yes	No	Yes	No	Yes	No	Yes	No	Yes	No	Yes	No
12 Public Telephone Access Svc(PTAS)	Yes	Yes	Yes	Yes	Yes	Yes	Yes	Yes	Yes	Yes	Yes	Yes	Yes	Yes	Yes	No	Yes	Yes
13 Inside Wire Maint Service Plan	Yes	No	Yes	No	Yes	No	Yes	No	Yes	No	Yes	No	Yes	No	Yes	No	Yes	No
Applicable No																		
1. Grandfathere																		
	Where available for resale, <b>promotions</b> will be made available only to customers who would have qualified for the promotion had it been provided by AT&T directly. Promotions, if any, which are not required to be resold under applicable state or federal law or regulation may not be available.																	

Version: 2Q07 Standard ICA

04/26/07

3.

4.

Promotions shall be available only for the term set forth in the applicable tariff or other promotion documentation.

Some of AT&T's local exchange and toll Telecommunications Services are not available in certain central offices and areas.

#### **Optional Daily Usage File**

Upon written request from Swiftel, LLC, AT&T will provide the ODUF service to Swiftel, LLC pursuant to the terms and conditions set forth in this section.

2. Swiftel, LLC shall furnish all relevant information required by AT&T for the provision of the ODUF. The ODUF feed provides Swiftel, LLC messages that were carried over the 3. AT&T network and processed by AT&T for Swiftel, LLC. Charges for ODUF will appear on Swiftel, LLC's monthly bills for the previous 4. month's usage in arrears. The charges are as set forth in Exhibit D. 5. The ODUF feed will contain both rated and unrated messages. All messages will be in the standard Alliance for Telecommunications Industry Solutions (ATIS) Exchange Message Interface (EMI) record format. 6. **ODUF** Specifications 6.1 ODUF Message to be Transmitted 6.1.1 The following messages recorded by AT&T will be transmitted to Swiftel, LLC: 6.1.1.1 Message recording for per use/per activation type services (examples: Three Way Calling, Verify, Interrupt, Call Return, etc.); 6.1.1.2 Measured local calls; 6.1.1.3 Directory Assistance messages; 6.1.1.4 IntraLATA Toll: 6.1.1.5 WATS and 800 Service: 6.1.1.6 N11;

6.1.1.11 Usage for Voice Mail Message Service.

OS Message Attempted Calls;

Credit/Cancel Records: and

OS Messages;

Information Service Provider Messages;

- Rated Incollects (messages AT&T receives from other revenue accounting offices) appear on ODUF. Rated Incollects will be intermingled with AT&T recorded rated and unrated usage. Rated Incollects will not be packed separately.
- 6.1.3 AT&T will perform duplicate record checks on records processed to ODUF. Any duplicate messages detected will be deleted and not sent to Swiftel, LLC.
- 6.1.4 In the event that Swiftel, LLC detects a duplicate on ODUF they receive from AT&T, Swiftel, LLC will drop the duplicate message and will not return the duplicate to AT&T.

Version: 2Q07 Standard ICA

04/26/07

6.1.1.7

6.1.1.8

6.1.1.9

6.1.1.10

1.

## 6.2 ODUF Physical File Characteristics

- 6.2.1 ODUF will be distributed to Swiftel, LLC via Secure File Transfer Protocol (FTP). The ODUF feed will be a variable block format. The data on the ODUF feed will be in a non-compacted EMI format (one hundred seventy-five (175) byte format plus modules). It will be created on a daily basis Monday through Friday except holidays. Details such as dataset name and delivery schedule will be addressed during negotiations of the distribution medium. There will be a maximum of one (1) dataset per workday per OCN. If AT&T determines the Secure FTP Mailbox is nearing capacity levels, AT&T may move the customer to CONNECT:Direct file delivery.
- 6.2.2 If the customer is moved, CONNECT:Direct data circuits (private line or dial-up) will be required between AT&T and Swiftel, LLC for the purpose of data transmission. Where a dedicated line is required, Swiftel, LLC will be responsible for ordering the circuit, overseeing its installation and coordinating the installation with AT&T. Swiftel, LLC will also be responsible for any charges associated with this line. Equipment required on the AT&T end to attach the line to the mainframe computer and to transmit messages successfully on an ongoing basis will be negotiated on an individual case basis. Any costs incurred for such equipment will be Swiftel, LLC's responsibility. Where a dial-up facility is required, dial circuits will be installed in the AT&T data center by AT&T and the associated charges assessed to Swiftel, LLC. Additionally, all message toll charges associated with the use of the dial circuit by Swiftel, LLC will be the responsibility of Swiftel, LLC. Associated equipment on the AT&T end, including a modem, will be negotiated on an individual case basis between the Parties. All equipment, including modems and software, that is required on Swiftel, LLC's end for the purpose of data transmission will be the responsibility of Swiftel, LLC.
- 6.2.3 If Swiftel, LLC utilizes FTP for data file transmission, purchase of the FTP software will be the responsibility of Swiftel, LLC.
- 6.3 ODUF Packing Specifications
- 6.3.1 The data will be packed using ATIS EMI records. A pack will contain a minimum of one (1) message record or a maximum of ninety-nine thousand nine hundred and ninety-nine (99,999) message records plus a pack header record and a pack trailer record. One transmission can contain a maximum of ninety-nine (99) packs and a minimum of one (1) pack.
- The OCN, From RAO, and Invoice Number will control the invoice sequencing. The From RAO will be used to identify to Swiftel, LLC which AT&T RAO is sending the message. AT&T and Swiftel, LLC will use the invoice sequencing to control data exchange. AT&T will be notified of sequence failures identified by Swiftel, LLC and resend the data as appropriate.
- 6.4 ODUF Pack Rejection
- 6.4.1 Swiftel, LLC will notify AT&T within one (1) business day of rejected packs (via the mutually agreed medium). Packs could be rejected because of pack

Version: 2Q07 Standard ICA

sequencing discrepancies or a critical edit failure on the Pack Header or Pack Trailer records (e.g., out-of-balance condition on grand totals, invalid data populated). Standard ATIS EMI error codes will be used. Swiftel, LLC will not be required to return the actual rejected data to AT&T. Rejected packs will be corrected and retransmitted to Swiftel, LLC by AT&T.

### 6.5 ODUF Control Data

Swiftel, LLC will send one confirmation record per pack that is received from AT&T. This confirmation record will indicate Swiftel, LLC's receipt of the pack and the acceptance or rejection of the pack. Pack Status Code(s) will be populated using standard ATIS EMI error codes for packs that were rejected by Swiftel, LLC for reasons stated in the above section.

## 6.6 <u>ODUF Testing</u>

Upon request from Swiftel, LLC, AT&T shall send ODUF test files to Swiftel, LLC. The Parties agree to review and discuss the ODUF file content and/or format. For testing of usage results, AT&T shall request that Swiftel, LLC set up a production (live) file. The live test may consist of Swiftel, LLC's employees making test calls for the types of services Swiftel, LLC requests on ODUF. These test calls are logged by Swiftel, LLC, and the logs are provided to AT&T. These logs will be used to verify the files. Testing will be completed within thirty (30) days from the date on which the initial test file was sent.

Version: 2Q07 Standard ICA

## **Enhanced Optional Daily Usage File**

- 1. Upon written request from Swiftel, LLC, AT&T will provide the EODUF service to Swiftel, LLC pursuant to the terms and conditions set forth in this section. EODUF will only be sent to existing ODUF subscribers who request the EODUF option.
- 2. Swiftel, LLC shall furnish all relevant information required by AT&T for the provision of the EODUF.
- 3. The EODUF will provide usage data for local calls originating from resold Flat Rate Business and Residential Lines.
- 4. Charges for EODUF will appear on Swiftel, LLC's monthly bills for the previous month's usage in arrears. The charges are as set forth in Exhibit D.
- 5. All messages will be in the standard ATIS EMI record format.
- Messages that error in the billing system of Swiftel, LLC will be the responsibility of Swiftel, LLC. If, however, Swiftel, LLC should encounter significant volumes of errored messages that prevent processing by Swiftel, LLC within its systems, AT&T will work with Swiftel, LLC to determine the source of the errors and the appropriate resolution.
- 7. EODUF Specifications
- 7.1 EODUF Usage To Be Transmitted
- 7.1.1 The following messages recorded by AT&T will be transmitted to Swiftel, LLC:
- 7.1.1.1 Customer usage data for flat rated local calls originating from Swiftel, LLC's customer lines (1FB or 1FR). The EODUF record for flat rate messages will include:
- 7.1.1.1.1 Date of Call
- 7.1.1.1.2 From Number
- 7.1.1.1.3 To Number
- 7.1.1.1.4 Connect Time
- 7.1.1.1.5 Conversation Time
- 7.1.1.1.6 Method of Recording
- 7.1.1.1.7 From RAO
- 7.1.1.1.8 Rate Class
- 7.1.1.1.9 Message Type
- 7.1.1.1.10 Billing Indicators
- 7.1.1.1.11 Bill to Number

Version: 2Q07 Standard 1CA

- 7.1.2 AT&T will perform duplicate record checks on EODUF records processed to ODUF. Any duplicate messages detected will be deleted and not sent to Swiftel, LLC.
- 7.1.3 In the event that Swiftel, LLC detects a duplicate on EODUF they receive from AT&T, Swiftel, LLC will drop the duplicate message and will not return the duplicate to AT&T.
- 7.2 <u>EODUF Physical File Characteristics</u>
- 7.2.1 EODUF feed will be distributed to Swiftel, LLC via FTP. The EODUF messages will be intermingled among Swiftel, LLC's ODUF messages. The EODUF will be a variable block format. The data on the EODUF will be in a non-compacted EMI format (one hundred seventy-five (175) byte format plus modules). It will be created on a daily basis Monday through Friday except holiday. If AT&T determines the Secure FTP mailbox is nearing capacity levels, AT&T may move the customer to CONNECT:Direct file delivery.
- 7.2.2 Data circuits (private line or dial-up) may be required between AT&T and Swiftel, LLC for the purpose of data transmission. Where a dedicated line is required, Swiftel, LLC will be responsible for ordering the circuit, overseeing its installation and coordinating the installation with AT&T. Swiftel, LLC will also be responsible for any charges associated with this line. Equipment required on the AT&T end to attach the line to the mainframe computer and to transmit successfully ongoing will be negotiated on an individual case basis. Where a dialup facility is required, dial circuits will be installed in the AT&T data center by AT&T and the associated charges assessed to Swiftel, LLC. Additionally, all message toll charges associated with the use of the dial circuit by Swiftel, LLC will be the responsibility of Swiftel, LLC. Associated equipment on the AT&T end, including a modem, will be negotiated on an individual case basis between the Parties. All equipment, including modems and software, that is required on Swiftel, LLC's end for the purpose of data transmission will be the responsibility of Swiftel, LLC.
- 7.2.3 If Swiftel, LLC utilizes FTP for data file transmission, purchase of the FTP software will be the responsibility of Swiftel, LLC.
- 7.3 <u>EODUF Packing Specifications</u>
- 7.3.1 The data will be packed using ATIS EMI records. A pack will contain a minimum of one (1) message record or a maximum of ninety-nine thousand nine hundred and ninety-nine (99,999) message records plus a pack header record and a pack trailer record. One transmission can contain a maximum of ninety-nine (99) packs and a minimum of one (1) pack.
- The OCN, From RAO, and Invoice Number will control the invoice sequencing. The From RAO will be used to identify to Swiftel, LLC which AT&T RAO is sending the message. AT&T and Swiftel, LLC will use the invoice sequencing to control data exchange. AT&T will be notified of sequence failures identified by Swiftel, LLC and resend the data as appropriate.

Version: 2007 Standard ICA

RESALE DISCOUNTS & RATES - Florida												Att: 1 Exh: D			
ATEGORY RATE ELEMENTS	Interim	Zone	BCS	usoc	RATES(\$)					Svc Order Submitted Elec per LSR			Charge - Manual Svc Order vs.	Charge -	Charge -
	1					Nonrec	urring	Nonrecurring	Disconnect			OSS	Rates(\$)		-
					Rec	First	Add'l	First	Add'l	SOMEC	SOMAN	SOMAN	SOMAN	SOMAN	SOMAN
FOALS APPLICABLE PROCESSING	-														-
ESALE APPLICABLE DISCOUNTS	1				21.22										
Residence %	-				21.83										<del></del>
Business %		-			16.81										<b></b>
CSAs % PERATIONS SUPPORT SYSTEMS (OSS) - "REGIONAL RATES"		$\perp$			16.81										<b></b>
NOTE: (1) CLEC should contact its contract negotiator if it prefers the	"state s	oecific" (	OSS charges as or	dered by the S	tate Commission	ns. The OSS c	harges current	ly contained in	this rate exhibi	are the AT	T "regional	" service orde	ring charges.	CLEC may ele	ect either th
state specific Commission ordered rates for the service ordering charge	es, or C	LEC may	y elect the regional	service order	ing charge, howe	ever, CLEC car	not obtain a n	nixture of the tv	o regardless it	CLEC has a	interconne	ction contract	established in	each of the 9	states.
OSS - Electronic Service Order Charge, Per Local Service	T		•												
Request (LSR) - Resale Only		1 1		SOMEC		3.50	0.00	3.50	0.00						1
OSS - Manual Service Order Charge, Per Local Service Request						-41									
(LSR) - Resale Only				SOMAN		19.99	0.00	19.99	0.00						l .
DUF/EODUF SERVICES															
OPTIONAL DAILY USAGE FILE (ODUF)	•					•									
ODUF: Recording, per message					0.0000071										
ODUF: Message Processing, per message					0.002146										
ODUF: Message Processing, per Magnetic Tape provisioned					35.91										
ODUF: Data Transmission (CONNECT:DIRECT), per message					0.00010375										
ENHANCED OPTIONAL DAILY USAGE FILE (EODUF)															
EODUF: Message Processing, per message					0.080698										
ELECTIVE CALL ROUTING USING LINE CLASS CODES (SCR-LCC)															
Selective Routing Per Unique Line Class Code Per Request Per Switch						00.55	93.55	12.71	12.71						
SWITCH RECTORY ASSISTANCE CUSTOM BRANDING ANNOUNCEMENT via OLN:	COETY	MADE			-	93.55	93.55	12./1	12.71						<b>—</b>
Recording of DA Custom Branded Announcement	SOFIN	WARE			-	3.000.00	3,000.00								<del></del>
Loading of DA Custom Branded Annual Certaint  Loading of DA Custom B	-	+ +			1	3,000.00	3,000.00								
OCN						1,170.00	1,170.00								1
RECTORY ASSISTANCE UNBRANDING via OLNS SOFTWARE						1,110.00	1,110.00								
Loading of DA per OCN (1 OCN per Order)						420.00	420.00								
Loading of DA per Switch per OCN						16.00	16.00								
PERATOR ASSISTANCE CUSTOM BRANDING ANNOUNCEMENT via OLNS	SOFTV	VARE		1		10.00									
Recording of Custom Branded OA Announcement						7,000.00	7,000.00								
Loading of Custom Branded OA Announcement per shelf/NAV per	1					,	,								
OCN						500.00	500.00								1
Loading of OA Custom Branded Announcement per Switch per		1 1													
OCN						1,170.00	1,170.00								1
PERATOR ASSISTANCE UNBRANDING via OLNS SOFTWARE															[
Loading of OA per OCN (Regional)						1,200.00	1,200.00								

# **Attachment 2**

**Network Elements and Other Services** 

Version: 2Q07 Standard ICA

# **TABLE OF CONTENTS**

1	Introduction	3
2	Loops	10
3	Line Splitting	33
4	Unbundled Network Element Combinations	36
5	Dedicated Transport and Dark Fiber Transport	40
6	Automatic Location Identification/Data Management System (ALI/DMS)	47
7	White Pages Listings	50
Rat	tesE	xhibit A
Rat	tes	xhibit B

Version: 2Q07 Standard ICA

#### ACCESS TO NETWORK ELEMENTS AND OTHER SERVICES

#### 1 Introduction

- Except as set forth in Exhibit 1 hereto, this Attachment sets forth rates, terms and conditions for unbundled network elements (Network Elements) and combinations of Network Elements (Combinations) that AT&T offers to Swiftel, LLC for Swiftel, LLC's provision of Telecommunications Services in accordance with its obligations under Section 251(c)(3) of the Act. Additionally, this Attachment sets forth the rates, terms and conditions for other facilities and services AT&T makes available to Swiftel, LLC (Other Services). Additionally, the provision of a particular Network Element or Other Service may require Swiftel, LLC to purchase other Network Elements or services. In the event of a conflict between this Attachment and any other section or provision of this Agreement, the provisions of this Attachment shall control.
- 1.2 The rates for Network Elements, Combinations and Other Services are set forth in Exhibits A and B. If no rate is identified in this Agreement, the rate will be as set forth in the applicable AT&T tariff or as negotiated by the Parties upon request by either Party. If Swiftel, LLC purchases service(s) from a tariff, all terms and conditions and rates as set forth in such tariff shall apply. A one-month minimum billing period shall apply to all Network Elements, Combinations and Other Services.
- In some cases, Commissions have ordered AT&T to separate its disconnect costs and its installation costs into two separate nonrecurring charges. Accordingly, unless otherwise noted in this Agreement, the Commission ordered disconnect charges will be applied at the time the disconnect activity is performed by AT&T, regardless of whether or not a disconnect order is issued by Swiftel, LLC. Disconnect charges are set forth in the rate exhibit of this Attachment. Swiftel, LLC may purchase and use Network Elements and Other Services from AT&T in accordance with 47 C.F.R § 51.309.
- 1.4 The Parties shall comply with the requirements as set forth in the technical references within this Attachment 2.
- 1.5 Swiftel, LLC shall not obtain a Network Element for the exclusive provision of mobile wireless services or interexchange services.
- 1.6 Conversion of Wholesale Services to Network Elements or Network Elements to Wholesale Services. Upon request, AT&T shall convert a wholesale service, or group of wholesale services, to the equivalent Network Element or Combination that is available to Swiftel, LLC pursuant to Section 251 of the Act and under this Agreement or convert a Network Element or Combination that is available to Swiftel, LLC pursuant to Section 251 of the Act and under this Agreement to an

Version: 2Q07 Standard ICA

equivalent wholesale service or group of wholesale services offered by AT&T (collectively "Conversion"). AT&T shall charge the applicable nonrecurring switch-as-is rates for Conversions to specific Network Elements or Combinations found in Exhibit A. AT&T shall also charge the same nonrecurring switch-as-is rates when converting from Network Elements or Combinations. Any rate change resulting from the Conversion will be effective as of the next billing cycle following AT&T's receipt of a complete and accurate Conversion request from Swiftel, LLC. A Conversion shall be considered termination for purposes of any volume and/or term commitments and/or grandfathered status between Swiftel, LLC and AT&T. Any change from a wholesale service/group of wholesale services to a Network Element/Combination, or from a Network Element/Combination to a wholesale service/group of wholesale services, that requires a physical rearrangement will not be considered to be a Conversion for purposes of this Agreement. AT&T will not require physical rearrangements if the Conversion can be completed through record changes only. Orders for Conversions will be handled in accordance with the guidelines set forth in the Ordering Guidelines and Processes and CLEC Information Packages as referenced in Sections 1.13.1 and 1.13.2 below.

- 1.7 Except to the extent expressly provided otherwise in this Attachment, in all states, Swiftel, LLC may not maintain unbundled network elements or combinations of unbundled network elements, that are no longer offered pursuant to this Agreement (collectively "Arrangements"). In the event AT&T determines that Swiftel, LLC has in place any Arrangements after the Effective Date of this Agreement, AT&T will identify such Arrangements and provide Swiftel, LLC with thirty (30) days written notice to disconnect or convert such Arrangements. For orders submitted by Swiftel, LLC within such thirty (30) day period, AT&T will charge the applicable switch-as-is charge set forth in Exhibit A. If Swiftel, LLC fails to submit orders to disconnect or convert such Arrangements within such thirty (30) day period, AT&T will transition such circuits to the equivalent tariffed AT&T service(s), and shall charge Swiftel, LLC all applicable disconnect charges as set forth in this Agreement and the full nonrecurring charges for installation of the equivalent tariffed AT&T service as set forth in AT&T's tariffs. For all transitions pursuant to this Section 1.7 that require a physical rearrangement, AT&T shall charge any applicable nonrecurring installation charges. To the extent no tariff equivalent service exists, AT&T shall disconnect such facility or Arrangement. The applicable recurring tariff charge shall apply to each circuit as of the Effective Date of this Agreement.
- 1.7.1 In addition to the foregoing, for the state of Florida, the applicable recurring tariff charges shall apply to each circuit beginning the day following the thirty (30) day notice period.

Version: 2Q07 Standard ICA

- 1.7.2 Notwithstanding the foregoing, for the state of Georgia, those circuits for which Swiftel, LLC failed to submit a disconnect or conversion order within such thirty (30) day period and are subsequently transitioned by AT&T pursuant to this Section 1.7.2 shall be subject to the applicable switch-as-is charges set forth in Exhibit A. If an equivalent service is set forth in Exhibit 1, AT&T shall transition to such service. Otherwise, AT&T shall transition to the equivalent tariff service. To the extent no tariff equivalent service exists and no equivalent service is set forth in Exhibit 1, AT&T shall disconnect such facility or Arrangement. The applicable recurring 271 rate, resale or tariffed charge shall apply to each circuit as of March 11, 2006.
- 1.7.3 Notwithstanding the foregoing, for the state of North Carolina, those circuits for which Swiftel, LLC failed to submit a disconnect or conversion order within such thirty (30) day period and are subsequently transitioned by AT&T pursuant to this Section 1.7.3 shall be subject to applicable switch-as-is charges.
- 1.7.4 Notwithstanding the foregoing, for the state of Alabama, the written notice provided by AT&T, as described in Section 1.7, must identify by circuit identification number the specific Arrangements to be converted or disconnected. If Swiftel, LLC fails to dispute AT&T's identified Arrangements or fails to submit orders to disconnect or convert such Arrangements within the established thirty (30) day period, AT&T will transition such circuits to the equivalent tariffed AT&T service(s) subject to the Commission-established switch-as-is rate. The full nonrecurring charges for installation of the equivalent tariffed AT&T service as set forth in AT&T's tariffs will not apply to such conversions. However, the applicable recurring tariff charges shall apply to each circuit upon conversion.
- 1.7.5 Notwithstanding the foregoing, for the state of Louisiana, AT&T will provide Swiftel, LLC with written notice identifying the specific Arrangements which must be converted or disconnected. Swiftel, LLC shall have thirty (30) days from the date of the notice to submit orders to disconnect or convert the Arrangements. Those circuits to be converted to other AT&T services shall be subject to nonrecurring charges associated with that conversion. If Swiftel, LLC disputes AT&T's identification of Arrangements to be disconnected or converted, Swiftel, LLC shall send written notice of its dispute within thirty (30) days of AT&T's notice. AT&T shall not disconnect the disputed Arrangements while the dispute is being resolved. If the Parties are unable to reach a voluntary resolution of the dispute, they may petition the Commission for assistance. If Swiftel, LLC does not dispute AT&T's identification of Arrangements and fails to submit orders to disconnect or convert such Arrangements within the established thirty (30) day period, AT&T will transition such circuits to the equivalent tariffed AT&T services subject to the full nonrecurring charges for installation of the equivalent tariffed AT&T services as set forth in AT&T's tariffs. The applicable recurring tariff charges shall apply to each circuit upon conversion.

Version: 2Q07 Standard ICA

1.8 AT&T's Master List of Unimpaired Wire Centers as Approved by State Commissions in its Region (Master List of Unimpaired Wire Centers), located on the AT&T Interconnection Web site designates those wire centers that, in accordance with state Commission orders, met the FCC's established criteria for non-impairment, as of March 11, 2005, where certain high capacity (DS1 and above) Loops and high capacity Dedicated Transport are no longer available as Network Elements. AT&T's List of Unimpaired Wire Centers in Kentucky and Tennessee (AT&T's List of Unimpaired Wire Centers), also located on the AT&T Interconnection Web site, are those wire centers that AT&T proposed met the FCC's established criteria for non-impairment as of March 11, 2005 but have not yet been approved by these respective Commissions. The Master List of Unimpaired Wire Centers and AT&T's List of Unimpaired Wire Centers shall be subject to modification and/or the addition of wire centers without amendment to this Agreement upon subsequent orders from state Commissions in the respective generic dockets establishing the wire centers that as of March 11, 2005, were unimpaired. Notification of such modification, addition or deletion of wire centers shall be made via AT&T's Carrier Notification process on AT&T's Interconnection Web site. Upon the Effective Date of this Agreement, Swiftel, LLC may not place any new orders for high capacity Dedicated Transport or high capacity Loops, as applicable, in those wire centers listed on the Master List of Unimpaired Wire Centers. In those wire centers set forth on AT&T's List of Unimpaired Wire Centers, Swiftel, LLC may place new orders for high capacity Loops and high capacity Dedicated Transport pursuant to Section 1.8.1 (selfcertification) until such wire centers are approved by the Commissions. To the extent Swiftel, LLC placed orders after March 10, 2005 for high capacity Loops or high capacity Dedicated Transport in wire centers designated on the Master List of Unimpaired Wire Centers, as amended as specified above, within thirty (30) days after the Effective Date of this Agreement, or in the case of additions to the Master List of Unimpaired Wire Centers, within thirty (30) days after the notice of such addition, Swiftel, LLC shall submit an LSR(s) or spreadsheet(s), as applicable, identifying those non-compliant circuits to be disconnected or converted to the equivalent AT&T tariffed service or, in the state of Georgia, to the equivalent 271 service set forth in Exhibit 1. AT&T shall bill Swiftel, LLC the difference between the UNE recurring rates for such circuits pursuant to this Agreement and the applicable recurring charges for the equivalent AT&T tariffed service or 271 service in the state of Georgia from the date UNE circuit was installed in the unimpaired wire center to the date the circuit is disconnected or transitioned to the equivalent AT&T tariffed service. If Swiftel, LLC fails to submit an LSR or spreadsheet identifying such de-listed circuits within thirty (30) days as set forth above, AT&T will identify such circuits and convert them to the equivalent AT&T tariffed service, and charge Swiftel, LLC applicable disconnect charges for the UNE circuit and the difference between the UNE recurring rate billed for such circuit and the full non-recurring and recurring charges for the tariffed service from the date the UNE circuit was installed in the unimpaired wire center to the date the

Version: 2Q07 Standard ICA

circuit is transitioned to the equivalent AT&T tariffed service. To the extent there is no equivalent AT&T tariffed service for the de-listed UNE circuit, AT&T will disconnect the circuit and bill Swiftel, LLC full disconnect charges.

- 1.8.1 Prior to submitting an order pursuant to this Agreement for high capacity Dedicated Transport or high capacity Loops, Swiftel, LLC shall undertake a reasonably diligent inquiry to determine whether Swiftel, LLC is entitled to unbundled access to such Network Elements in accordance with the terms of this Agreement. By submitting any such order, Swiftel, LLC self-certifies that to the best of Swiftel, LLC's knowledge, the high capacity Dedicated Transport or high capacity Loop requested is available as a Network Element pursuant to this Agreement. Upon receiving such order, except in wire centers set forth on the Master List of Unimpaired Wire Centers, or AT&T's List of Unimpaired Wire Centers, AT&T shall process the request in reliance upon Swiftel, LLC's selfcertification. To the extent AT&T believes that such request does not comply with the terms of this Agreement, AT&T shall seek dispute resolution in accordance with the General Terms and Conditions of this Agreement. In the event such dispute is resolved in AT&T's favor, AT&T shall bill Swiftel, LLC the difference between the rates for such circuits pursuant to this Agreement and the applicable nonrecurring and recurring charges for the equivalent tariffed service from the date of installation to the date the circuit is transitioned to the equivalent tariffed service. Within thirty (30) days following a decision finding in AT&T's favor, Swiftel, LLC shall submit an LSR(s) or spreadsheet(s) identifying those non-compliant circuits to be transitioned to tariffed services or disconnected.
- 1.8.2 In the event that (1) AT&T designated a wire center as unimpaired as set forth on the Master List of Unimpaired Wire Centers on the AT&T Interconnection Web site, or AT&T's List of Unimpaired Wire Centers, (2) as a result of such designation, Swiftel, LLC converted high capacity Dedicated Transport or high capacity Loops to other services or ordered new services as services other than high capacity Dedicated Transport or high capacity Loop Network Elements subsequent to March 10, 2005, (3) Swiftel, LLC otherwise would have been entitled to high capacity Dedicated Transport or high capacity Loops in such wire center at the time such alternative services were provisioned, and (4) AT&T acknowledges, or a state or federal regulatory body with authority determines, that, at the time AT&T designated such wire center as unimpaired, such wire center did not meet the FCC's unimpairment criteria, then upon request of Swiftel, LLC consistent with the applicable ordering processes as reflected in the Guides located on AT&T's Interconnection Web site no later than sixty (60) days after AT&T acknowledges or the state or federal regulatory body issues an order making such a finding, AT&T shall transition to high capacity Dedicated Transport or high capacity Loops, as appropriate, any alternative services in such wire center that were established after such wire center was designated as unimpaired. In such instances, AT&T shall refund to Swiftel, LLC the difference between the rate paid

Version: 2Q07 Standard ICA

by Swiftel, LLC for such services and the applicable rates set forth herein for high capacity Dedicated Transport or high capacity Loops, including but not limited to any charges associated with the Conversion (as defined in Section 1.6 above) from high capacity Dedicated Transport or high capacity Loops to other wholesale services, if applicable, for the period from the later of March 11, 2005, or the date the circuit became a wholesale service to the date the circuit is transitioned to high capacity Dedicated Transport or high capacity Loop as described in this Section.

- 1.9 Swiftel, LLC may utilize Network Elements and Other Services to provide services in accordance with this Agreement, as long as such services are consistent with industry standards and applicable AT&T Technical References.
- AT&T will perform Routine Network Modifications (RNM) in accordance with FCC 47 C.F.R. § 51.319 (a)(7) and (e)(4) for Loops and Dedicated Transport provided under this Attachment. If AT&T has anticipated such RNM and performs them during normal operations and has recovered the costs for performing such modifications through the rates set forth in Exhibit A, then AT&T shall perform such RNM at no additional charge. RNM shall be performed within the intervals established for the Network Element and subject to the service quality measurements and associated remedies set forth in Attachment 9 to the extent such RNM were anticipated in the setting of such intervals. If AT&T has not anticipated a requested network modification as being a RNM and has not recovered the costs of such RNM in the rates set forth in Exhibit A, then such request will be handled as a project on an individual case basis. AT&T will provide a price quote for the request and, upon receipt of payment from Swiftel, LLC, AT&T shall perform the RNM.
- 1.10.1 Notwithstanding the foregoing, for the states of Alabama and Georgia, AT&T shall perform RNM at no additional charge, provided however, for any RNM performed by AT&T for which costs are not recovered through existing rates, AT&T can seek resolution from the Commission.

#### 1.11 Commingling of Services

- 1.11.1 Commingling means the connecting, attaching, or otherwise linking of a Network Element, or a Combination, to one or more Telecommunications Services or facilities that Swiftel, LLC has obtained at wholesale from AT&T, or the combining of a Network Element or Combination with one or more such wholesale Telecommunications Services or facilities. Swiftel, LLC must comply with all rates, terms or conditions applicable to such wholesale Telecommunications Services or facilities.
- 1.11.2 Subject to the limitations set forth elsewhere in this Attachment, AT&T shall not deny access to a Network Element or a Combination on the grounds that one or more of the elements: (1) is connected to, attached to, linked to, or combined with

Version: 2Q07 Standard ICA

such a facility or service obtained from AT&T; or (2) shares part of AT&T's network with access services or inputs for mobile wireless services and/or interexchange services.

- 1.11.3 Except for the state of Georgia, notwithstanding any other provision of this Agreement, AT&T shall not be obligated to commingle or combine, pursuant to this Agreement, Network Elements or Combinations with any service, network element or other offering that it is obligated to make available pursuant only to Section 271 of the Act.
- 1.11.4 Unless otherwise agreed to by the Parties, the Network Element portion of a commingled circuit will be billed at the rates set forth in this Agreement and the remainder of the circuit or service will be billed in accordance with AT&T's tariffed rates, rates set forth in a separate agreement between the Parties, or in the state of Georgia only, in accordance with the rates set forth in Exhibit 1 of this Attachment, as applicable.
- 1.11.5 When multiplexing equipment is attached to a commingled circuit, the multiplexing equipment will be billed from the same agreement or tariff as the higher bandwidth circuit. Central Office Channel Interfaces (COCI) will be billed from the same agreement or tariff as the lower bandwidth circuit.
- 1.11.6 The Commingling process and requirements will be handled in accordance with the guidelines set forth in the Ordering Guidelines and Processes and CLEC Information Packages as referenced in Sections 1.13.1 and 1.13.2 below.
- 1.12 Terms and conditions for order cancellation charges and Service Date Advancement Charges will apply in accordance with Attachment 6 and are incorporated herein by this reference. The charges shall be as set forth in Exhibit A.
- 1.13 Ordering Guidelines and Processes
- 1.13.1 For information regarding Ordering Guidelines and Processes for various Network Elements, Combinations and Other Services, Swiftel, LLC should refer to the "Guides" section of the AT&T Interconnection Web site.
- 1.13.2 Additional information may also be found in the individual CLEC Information Packages, located at the "CLEC UNE Products" on AT&T's Interconnection Web site.
- 1.13.3 The provisioning of Network Elements, Combinations and Other Services to Swiftel, LLC's Collocation Space will require cross-connections within the central office to connect the Network Element, Combinations or Other Services to the demarcation point associated with Swiftel, LLC's Collocation Space. These cross-

Version: 2Q07 Standard ICA

connects are separate components that are not considered a part of the Network Element, Combinations or Other Services and, thus, have a separate charge pursuant to Attachment 4.

## 1.13.4 <u>Testing/Trouble Reporting</u>

- 1.13.4.1 Swiftel, LLC will be responsible for testing and isolating troubles on Network Elements. Swiftel, LLC must test and isolate trouble to the AT&T network before reporting the trouble to the Network Elements Customer Wholesale Interconnection Network Services (CWINS) Center. Upon request from AT&T at the time of the trouble report, Swiftel, LLC will be required to provide the results of the Swiftel, LLC test which indicate a problem on the AT&T network.
- 1.13.4.2 Once Swiftel, LLC has isolated a trouble to the AT&T network, and has issued a trouble report to AT&T, AT&T will take the actions necessary to repair the Network Element when trouble is found. AT&T will repair its network facilities to its wholesale customers in the same time frames that AT&T repairs similar services to its retail customers.
- 1.13.4.3 If Swiftel, LLC reports a trouble on an AT&T Network Element and no trouble is found in AT&T's network, AT&T will charge Swiftel, LLC a Maintenance of Service Charge for any dispatching and testing (both inside and outside the CO) required by AT&T in order to confirm the Network Element's working status. AT&T will assess the applicable Maintenance of Service rates from BellSouth's FCC No.1 Tariff, Section 13.3.1.
- In the event AT&T must dispatch to the customer's location more than once due to incorrect or incomplete information provided by Swiftel, LLC (e.g., incomplete address, incorrect contact name/number, etc.), AT&T will bill Swiftel, LLC for each additional dispatch required to repair the Network Element due to the incorrect/incomplete information provided. AT&T will assess the applicable Maintenance of Service rates from BellSouth's FCC No.1 Tariff, Section 13.3.1.

## 2 Loops

2.1 General. The local loop Network Element is defined as a transmission facility that AT&T provides pursuant to this Attachment between a distribution frame (or its equivalent) in AT&T's central office and the loop demarcation point at a customer premises (Loop). Facilities that do not terminate at a demarcation point at a customer premises, including, by way of example, but not limited to, facilities that terminate to another carrier's switch or premises, a cell site, Mobile Switching Center or base station, do not constitute local Loops. The Loop Network Element includes all features, functions, and capabilities of the transmission facilities, including the network interface device, and attached electronics (except those used for the provision of advanced services, such as Digital Subscriber Line Access

Version: 2007 Standard ICA

Multiplexers (DSLAMs)), optronics and intermediate devices (including repeaters and load coils) used to establish the transmission path to the customer's premises, including inside wire owned or controlled by AT&T. Swiftel, LLC shall purchase the entire bandwidth of the Loop and, except as required herein or as otherwise agreed to by the Parties, AT&T shall not subdivide the frequency of the Loop.

- 2.1.1 The Loop does not include any packet switched features, functions or capabilities.
- 2.1.2 Fiber to the Home (FTTH) loops are local loops consisting entirely of fiber optic cable, whether dark or lit, serving a customer's premises or, in the case of predominantly residential multiple dwelling units (MDUs), a fiber optic cable, whether dark or lit, that extends to the MDU minimum point of entry (MPOE). Fiber to the Curb (FTTC) loops are local loops consisting of fiber optic cable connecting to a copper distribution plant that is not more than five hundred (500) feet from the customer's premises or, in the case of predominantly residential MDUs, not more than five hundred (500) feet from the MDU's MPOE. The fiber optic cable in a FTTC loop must connect to a copper distribution plant at a serving area interface from which every other copper distribution subloop also is not more than five hundred (500) feet from the respective customer's premises.
- 2.1.2.1 In new build (Greenfield) areas, where AT&T has only deployed FTTH/FTTC facilities, AT&T is under no obligation to provide Loops. FTTH facilities include fiber loops deployed to the MPOE of a MDU that is predominantly residential regardless of the ownership of the inside wiring from the MPOE to each customer in the MDU.
- 2.1.2.2 In FTTH/FTTC overbuild situations where AT&T also has copper Loops, AT&T will make those copper Loops available to Swiftel, LLC on an unbundled basis, until such time as AT&T chooses to retire those copper Loops using the FCC's network disclosure requirements. In these cases, AT&T will offer a sixty-four (64) kilobits per second (kbps) voice grade channel over its FTTH/FTTC facilities.
- 2.1.2.3 Notwithstanding the foregoing, in the states of Alabama and Louisiana, AT&T shall make available DS1 and DS3 Loops in any wire center where AT&T is required to provide such Loop facilities. In the states of North Carolina and South Carolina, AT&T shall make available DS1 Loops in any wire center where AT&T is required to provide such Loop facilities.
- 2.1.2.4 Furthermore, in FTTH/FTTC overbuild areas where AT&T has not yet retired copper facilities, AT&T is not obligated to ensure that such copper Loops in that area are capable of transmitting signals prior to receiving a request for access to such Loops by Swiftel, LLC. If a request is received by AT&T for a copper Loop, and the copper facilities have not yet been retired, AT&T will restore the copper Loop to serviceable condition if technically feasible. Except for the state of Georgia, in these instances of Loop orders in an FTTH/FTTC overbuild area,

Version: 2Q07 Standard ICA

AT&T's standard Loop provisioning interval will not apply, and the order will be handled on a project basis by which the Parties will negotiate the applicable provisioning interval. For the state of Georgia, in these instances of Loop orders in an FTTH/FTTC overbuild area, AT&T's standard Loop provisioning interval will apply.

- A hybrid Loop is a local Loop, composed of both fiber optic cable, usually in the feeder plant, and copper twisted wire or cable, usually in the distribution plant. AT&T shall provide Swiftel, LLC access to hybrid Loops pursuant to the requirements of 47 C.F.R. § 51.319(a)(2). AT&T is not required to provide access to the packet switched features, functions and capabilities of its hybrid Loops.
- 2.1.3.1 AT&T shall not engineer the transmission capabilities of its network in a manner, or engage in any policy, practice, or procedure, that disrupts or degrades access to a local Loop or Subloop, including the time division multiplexing-based features, functions and capabilities of a hybrid Loop, for which a requesting telecommunications carrier may obtain or has obtained access pursuant to this Attachment.
- 2.1.4 <u>DS1 and DS3 Loop Requirements</u>
- 2.1.4.1 For purposes of this Section 2, a Business Line is defined in 47 C.F.R. § 51.5.
- 2.1.4.2 For purposes of this Section 2, a "Fiber-Based Collocator" is defined in 47 C.F.R. § 51.5.
- 2.1.4.3 Notwithstanding anything to the contrary in this Agreement, AT&T shall make available DS1 and DS3 Loops as described in this Agreement, except in any wire center meeting the criteria described below:
- 2.1.4.3.1 DS1 Loops at any location within the service area of a wire center containing sixty thousand (60,000) or more Business Lines and four (4) or more fiber-based collocators.
- 2.1.4.3.2 DS3 Loops at any location within the service area of a wire center containing thirty-eight thousand (38,000) or more Business Lines and four (4) or more fiber-based collocators.
- 2.1.4.4 The Master List of Unimpaired Wire Centers and AT&T's List of Unimpaired Wire Centers as described in Section 1.8 sets forth the list of wire centers meeting the criteria set forth in Sections 2.1.4.3.1 and 2.1.4.3.2 above as of March 11, 2005.
- 2.1.4.5 Once any wire center exceeds both of the thresholds set forth in Section 2.1.4.3.1 above, no future DS1 Loop unbundling will be required in that wire center.

Version: 2Q07 Standard ICA

- 2.1.4.6 Once any wire center exceeds both of the thresholds set forth in Section 2.1.4.3.2 above, no future DS3 Loop unbundling will be required in that wire center.
- 2.1.4.7 <u>Modifications and Updates to the Wire Center Lists and Subsequent Transition</u>
  Periods
- 2.1.4.7.1 In the event AT&T identifies additional wire centers that meet the criteria set forth in Section 2.1.4.3 above but that were not included in the Master List of Unimpaired Wire Centers and AT&T's List of Unimpaired Wire Centers, AT&T shall include such additional wire centers in a carrier notification letter (CNL). Each such list of additional wire centers shall be considered a "Subsequent Wire Center List". AT&T will follow any notification procedures set forth in applicable Commission orders.
- 2.1.4.7.2 Swiftel, LLC shall have thirty (30) business days to dispute the additional wire centers listed on AT&T's CNL. Absent such dispute, effective thirty (30) business days after the date of an AT&T CNL providing a Subsequent Wire Center List, AT&T shall not be required to unbundle DS1 and/or DS3 Loops, as applicable, in such additional wire center(s), except pursuant to the self-certification process as set forth in Section 1.8 of this Attachment.
- 2.1.4.7.2.1 For purposes of Section 2.1.4.7 above, AT&T shall make available DS1 and DS3 Loops that were in service for Swiftel, LLC in a wire center on the Subsequent Wire Center List as of the thirtieth (30<sup>th</sup>) business day after the date of AT&T's CNL identifying the Subsequent Wire Center List (Subsequent Embedded Base) until one hundred eighty (180) days after the thirtieth (30th) business day from the date of AT&T's CNL identifying the Subsequent Wire Center List (Subsequent Transition Period).
- 2.1.4.7.2.2 The rates set forth in Exhibit B shall apply to the Subsequent Embedded Base during the Subsequent Transition Period.
- 2.1.4.7.2.3 No later than one hundred eighty (180) days from AT&T's CNL identifying the Subsequent Wire Center List, Swiftel, LLC shall submit an LSR(s) or spreadsheet(s) as applicable, identifying the Subsequent Embedded Base of circuits to be disconnected or converted to other AT&T services.
- 2.1.4.7.2.3.1 In the case of disconnection, the applicable disconnect charges set forth in this Agreement shall apply.
- 2.1.4.7.2.3.2 If Swiftel, LLC fails to submit the LSR(s) or spreadsheet(s) for all of its Subsequent Embedded Base by one hundred eighty (180) days after the date of AT&T's CNL identifying the Subsequent Wire Center List, AT&T will identify Swiftel, LLC's remaining Subsequent Embedded Base, if any, and will transition such circuits to the equivalent tariffed AT&T service(s), or in the case of Georgia,

Version: 2Q07 Standard ICA

to the equivalent 271 service(s) set forth in Exhibit 1. In the states of Florida, Mississippi and South Carolina, those circuits identified and transitioned by AT&T shall be subject to the applicable disconnect charges as set forth in this Agreement and the full nonrecurring charges for installation of the equivalent tariffed AT&T service as set forth in AT&T's tariffs. In the states of Alabama, Georgia, and North Carolina, those circuits identified and transitioned by AT&T shall be subject to the applicable switch-as-is rates set forth in Exhibit A of Attachment 2. In the state of Louisiana, those circuits identified and transitioned by AT&T shall be subject to the full nonrecurring charges for installation of the equivalent tariffed AT&T service as set forth in AT&T's tariffs.

- 2.1.4.7.2.3.3 For Subsequent Embedded Base circuits converted pursuant to Section 2.1.4.7.2.3 above or transitioned pursuant to Section 2.1.4.7.2.3.2 above, the applicable recurring tariff charges shall apply as of the earlier of the date each circuit is converted or transitioned, as applicable, or the first day after the end of the Subsequent Transition Period.
- 2.1.5 Where facilities are available, AT&T will install Loops in compliance with AT&T's Products and Services Interval Guide available at AT&T's Interconnection Web site. For orders of fifteen (15) or more Loops, the installation and any applicable Order Coordination (OC) as described below will be handled on a project basis, and the intervals will be set by the AT&T project manager for that order. When Loops require a Service Inquiry (SI) prior to issuing the order to determine if facilities are available, the interval for the SI process is separate from the installation interval.
- 2.1.6 The Loop shall be provided to Swiftel, LLC in accordance with AT&T's TR73600 Unbundled Local Loop Technical Specification and applicable industry standard technical references.
- 2.1.7 AT&T will only provision, maintain and repair the Loops to the standards that are consistent with the type of Loop ordered.
- 2.1.7.1 When an AT&T technician is required to be dispatched to provision the Loop, AT&T will tag the Loop with the Circuit ID number and the name of the ordering CLEC. When a dispatch is not required to provision the Loop, AT&T will tag the Loop on the next required visit to the customer's location. If Swiftel, LLC wants to ensure the Loop is tagged during the provisioning process for Loops that may not require a dispatch (e.g., UVL-SL1, UVL-SL2, and UCL-ND), Swiftel, LLC may order Loop Tagging. Rates for Loop Tagging are as set forth in Exhibit A.
- 2.1.7.2 For voice grade Loop orders (or orders for Loops intended to provide voice grade services), Swiftel, LLC shall have dial-tone available for that Loop forty-eight (48) hours prior to the Loop order completion due date. This applies to all conversions from one provider to another provider as well as Service Rearrangements as set

Version: 2Q07 Standard ICA

forth in Section 2.1.12. Where Swiftel, LLC dial-tone is not available on the conversion date the Loop will not be cut over and the Loop order will be returned to Swiftel, LLC for rescheduling.

- 2.1.8 OC and Order Coordination-Time Specific (OC-TS)
- 2.1.8.1 OC allows AT&T and Swiftel, LLC to coordinate the installation of the SL2 Loops, Unbundled Digital Loops (UDL) and other Loops where OC may be purchased as an option, to Swiftel, LLC's facilities to limit customer service outage. OC is available when the Loop is provisioned over an existing circuit that is currently providing service to the customer. OC for physical conversions will be scheduled at AT&T's discretion during normal working hours on the committed due date. OC shall be provided in accordance with the chart set forth below.
- 2.1.8.2 OC-TS allows Swiftel, LLC to order a specific time for OC to take place. AT&T will make commercially reasonable efforts to accommodate Swiftel, LLC's specific conversion time request. However, AT&T reserves the right to negotiate with Swiftel, LLC a conversion time based on load and appointment control when necessary. This OC-TS is a chargeable option for all Loops except Unbundled Copper Loops (UCL) and is billed in addition to the OC charge. Swiftel, LLC may specify a time between 9:00 a.m. and 4:00 p.m. (location time) Monday through Friday (excluding holidays). If Swiftel, LLC specifies a time outside this window, or selects a time or quantity of Loops that requires AT&T technicians to work outside normal work hours, overtime charges will apply in addition to the OC and OC-TS charges. Overtime charges will be applied based on the amount of overtime worked and in accordance with the rates established in AT&T's intrastate Access Services Tariff, Section E13.2, for each state. The OC-TS charges for an order due on the same day at the same location will be applied on a per LSR basis.

Version: 2007 Standard ICA

### 2.1.9

	Order Coordination (OC)	Order Coordination  - Time Specific (OC-TS)	Test Points	DLR	Charge for Dispatch and Testing if No Trouble Found		
SL-1 (Non- Designed)	Chargeable Option	Chargeable Option	Not available	Chargeable Option — ordered as Engineering Information Document	Charged for Dispatch inside and outside Central Office		
UCL-ND (Non- Designed)	Chargeable Option	Not Available	Not Available	Chargeable Option — ordered as Engineering Information Document	Charged for Dispatch inside and outside Central Office		
Unbundled Voice Loops - SL-2 (including 2- and 4-wire UVL) (Designed)	Included	Chargeable Option	Included	Included	Charged for Dispatch outside Central Office		
Unbundled Digital Loop (Designed)	Included	Chargeable Option	Included (where appropriate)	Included	Charged for Dispatch outside Central Office		
Unbundled Copper Loop (Designed)	Chargeable in accordance with Section 2	Not available	Included	Included	Charged for Dispatch outside Central Office		

For UVL-SL1 and UCLs, Swiftel, LLC must order and will be billed for both OC and OC-TS if requesting OC-TS.

# 2.1.10 <u>CLEC to CLEC Conversions for Unbundled Loops</u>

2.1.10.1 The CLEC to CLEC conversion process for Loops may be used by Swiftel, LLC when converting an existing Loop from another CLEC for the same customer. The Loop type being converted must be included in Swiftel, LLC's Agreement before requesting a conversion.

Version: 2Q07 Standard ICA

- 2.1.10.2 To utilize the CLEC to CLEC conversion process, the Loop being converted must be the same Loop type with no requested changes to the Loop, must serve the same customer location from the same serving wire center, and must not require an outside dispatch to provision.
- 2.1.10.3 The Loops converted to Swiftel, LLC pursuant to the CLEC to CLEC conversion process shall be provisioned in the same manner and with the same functionality and options as described in this Agreement for the specific Loop type.

## 2.1.11 Bulk Migration

- 2.1.11.1 AT&T will make available to Swiftel, LLC a Bulk Migration process pursuant to which Swiftel, LLC may request to migrate port/loop combinations, provisioned pursuant to a separate agreement between the parties, to Loops (UNE-L). The Bulk Migration process may be used if such loop/port combinations are (1) associated with two (2) or more Existing Account Telephone Numbers (EATNs); and (2) located in the same Central Office. The terms and conditions for use of the Bulk Migration process are described in the AT&T CLEC Information Package. The CLEC Information Package is located on AT&T's Interconnection Web site. The rates for the Bulk Migration process shall be the nonrecurring rates associated with the Loop type being requested on the Bulk Migration, as set forth in Exhibit A. Additionally, OSS charges will also apply. Loops connected to Integrated Digital Loop Carrier (IDLC) systems will be migrated pursuant to Section 2.6 below.
- 2.1.11.2 Should Swiftel, LLC request migration for two (2) or more EATNs containing fifteen (15) or more circuits, Swiftel, LLC must use the Bulk Migration process referenced in 2.1.11.1 above.
- 2.1.12 Unbundled Loop (DS1 and below) Service Rearrangements
- 2.1.12.1 The Unbundled Loop Service Rearrangement processes will allow changes to be made to a working Loop facility assignment within the same end-user serving wire center. Service Rearrangements will result in service outages to the customer during the time the Loop is being moved.
- 2.1.12.2 An Unbundled Loop Service Rearrangement connecting facility change (CFC) allows Swiftel, LLC to change its installed Loop from one working facility assignment to another facility assignment. CFC includes Connecting Facility Assignment (CFA) and Cable ID & Pair changes within same collocation arrangement or from collocation to collocation. CFA changes are allowed within the same multiplexer or from one multiplexer to another multiplexer. For a CFC, the Loop class of service, Loop type and the customer must remain the same.

Version: 2Q07 Standard ICA

- 2.1.12.3 An Unbundled Loop Service Rearrangement connecting facility move (CFM) allows Swiftel, LLC to move the Loop facility assignment from a collocation arrangement to a multiplexer or from a multiplexer to a collocation arrangement. CFMs require a change to the Loop basic class of service. The Loop type and the customer must remain the same.
- 2.1.12.4 For Unbundled Loop Service Rearrangements, AT&T shall charge the applicable "Service Rearrangement change in Loop facility" rate found in Exhibit A.
- 2.1.12.5 The Unbundled Loop Service Rearrangement process and requirements will be handled in accordance with the guidelines set forth in the Ordering Guidelines and CLEC Information Packages as referenced in Sections 1.13.1 and 1.13.2 above.
- 2.1.13 <u>EEL to Loop Retermination</u>
- 2.1.13.1 Swiftel, LLC may utilize the EEL to Loop Retermination process to disconnect an EEL circuit and reterminate the Loop portion of the former EEL circuit to a collocation arrangement in the end-user's Serving Wire Center (EU SWC).
- 2.1.13.2 This process is available when the existing Loop portion of the EEL will be reused and the resulting Loop will be subject to the rates, terms and conditions for that particular Loop as set forth in this Attachment. This process will apply only to EELs that include as a part of its combination a DS1 Loop, UVL-SL2 Loop, 4-Wire UDL Loop (64, 56 kbs) and a 2-Wire ISDN Loop.
- 2.1.13.3 AT&T shall charge the applicable EEL to Loop Retermination rates found in Exhibit A. Swiftel, LLC shall also be charged applicable manual service order, collocation cross-connect and EEL (including the Transport and Loop portions of the EEL) disconnect charges as set forth in Exhibit A of this Attachment.
- 2.1.13.4 The EEL to Loop Retermination process is not available when a dispatch outside the serving wire center where the Loop terminates is required. If an outside dispatch is required, or if the Loop portion of the EEL is not one of the Loop types referenced in Section 2.1.13.2 above, or if Swiftel, LLC elects not to utilize the EEL to Loop Retermination process, Swiftel, LLC must submit an LSR to disconnect the entire EEL circuit, and must submit a separate LSR for the requested standalone Loop. In such cases, Swiftel, LLC will be charged the EEL disconnect charges and the full nonrecurring rates for installation of a new Loop, as set forth in Exhibit A.
- 2.1.13.5 The EEL to Loop Retermination process and requirements will be handled in accordance with the guidelines set forth in the Ordering Guidelines and CLEC Information Packages as referenced in Sections 1.13.1 and 1.13.2 above.

- 2.2 <u>Unbundled Voice Loops (UVLs)</u>
- 2.2.1 AT&T shall make available the following UVLs:
- 2.2.1.1 2-wire Analog Voice Grade Loop SL1 (Non-Designed);
- 2.2.1.2 2-wire Analog Voice Grade Loop SL2 (Designed); or
- 2.2.1.3 4-wire Analog Voice Grade Loop (Designed).
- UVL may be provisioned using any type of facility that will support voice grade services. This may include loaded copper, non-loaded copper, digital loop carrier systems, fiber/copper combination (hybrid loop) or a combination of any of these facilities. AT&T, in the normal course of maintaining, repairing, and configuring its network, may also change the facilities that are used to provide any given voice grade circuit. This change may occur at any time. In these situations, AT&T will only ensure that the newly provided facility will support voice grade services. AT&T will not guarantee that Swiftel, LLC will be able to continue to provide any advanced services over the new facility. AT&T will offer UVL in two different service levels Service Level One (SL1) and Service Level Two (SL2).
- 2.2.3 <u>Unbundled Voice Loop SL1 (UVL-SL1).</u> Loops are 2-wire loop start circuits, will be non-designed, and will not have remote access test points. OC will be offered as a chargeable option on SL1 Loops when reuse of existing facilities has been requested by Swiftel, LLC, however, OC is always required on UCLs that involve the reuse of facilities that are currently providing service. Swiftel, LLC may also order OC-TS when a specified conversion time is requested. OC-TS is a chargeable option for any coordinated order and is billed in addition to the OC charge. An Engineering Information (EI) document can be ordered as a chargeable option. The EI document provides Loop Make-Up information which is similar to the information normally provided in a Design Layout Record (DLR). Upon issuance of a non-coordinated order in the service order system, SL1 Loops will be activated on the due date in the same manner and time frames that AT&T normally activates POTS-type Loops for its customers.
- 2.2.4 For an additional charge AT&T will make available Loop Testing so that Swiftel, LLC may request further testing on new UVL-SL1 Loops. Rates for Loop Testing are as set forth in Exhibit A.
- 2.2.5 <u>Unbundled Voice Loop SL2 (UVL-SL2).</u> Loops may be 2-wire or 4-wire circuits, shall have remote access test points, and will be designed with a DLR provided to Swiftel, LLC. SL2 circuits can be provisioned with loop start, ground start or reverse battery signaling. OC is provided as a standard feature on SL2 Loops. The OC feature will allow Swiftel, LLC to coordinate the installation of the Loop with the disconnect of an existing customer's service and/or number

portability service. In these cases, AT&T will perform the order conversion with standard order coordination at its discretion during normal work hours.

- 2.3 <u>Unbundled Digital Loops</u>
- 2.3.1 AT&T will offer UDLs. UDLs are service specific, will be designed, will be provisioned with test points (where appropriate), and will come standard with OC and a DLR. The various UDLs are intended to support a specific digital transmission scheme or service.
- 2.3.2 AT&T shall make available the following UDLs, subject to restrictions set forth herein:
- 2.3.2.1 2-wire Unbundled ISDN Digital Loop;
- 2.3.2.2 2-wire Unbundled ADSL Compatible Loop;
- 2.3.2.3 2-wire Unbundled HDSL Compatible Loop;
- 2.3.2.4 4-wire Unbundled HDSL Compatible Loop;
- 2.3.2.5 4-wire Unbundled DS1 Digital Loop;
- 2.3.2.6 4-wire Unbundled Digital Loop/DS0 64 kbps, 56 kbps and below;
- 2.3.2.7 DS3 Loop; or
- 2.3.2.8 STS-1 Loop.
- 2.3.3 <u>2-wire Unbundled ISDN Digital Loops.</u> These will be provisioned according to industry standards for 2-Wire Basic Rate ISDN services and will come standard with a test point, OC, and a DLR. Swiftel, LLC will be responsible for providing AT&T with a Service Profile Identifier (SPID) associated with a particular ISDN-capable Loop and customer. With the SPID, AT&T will be able to adequately test the circuit and ensure that it properly supports ISDN service.
- 2.3.4 <u>2-wire ADSL-Compatible Loop.</u> This is a designed Loop that is provisioned according to Revised Resistance Design (RRD) criteria and may be up to eighteen thousand (18,000) feet long and may have up to six thousand (6,000) feet of bridged tap (inclusive of Loop length). The Loop is a 2-wire circuit and will come standard with a test point, OC, and a DLR.
- 2.3.5 <u>2-wire or 4-wire HDSL-Compatible Loop.</u> This is a designed Loop that meets Carrier Serving Area (CSA) specifications, may be up to twelve thousand (12,000) feet long and may have up to twenty-five hundred (2,500) feet of bridged tap

Version: 2007 Standard ICA

(inclusive of Loop length). It may be a 2-wire or 4-wire circuit and will come standard with a test point, OC, and a DLR.

- 2.3.6 <u>4-wire Unbundled DS1 Digital Loop.</u>
- 2.3.6.1 This is a designed 4-wire Loop that is provisioned according to industry standards for DS1 or Primary Rate ISDN services and will come standard with a test point, OC, and a DLR. A DS1 Loop may be provisioned over a variety of loop transmission technologies including copper, HDSL-based technology or fiber optic transport systems. It will include a 4-wire DS1 Network Interface at the customer's location. For the purposes of AT&T's unbundling obligations pursuant to this Agreement, for the states of Alabama, Florida, Georgia, Mississippi and South Carolina, DS1 Loops include 2-wire and 4-wire copper Loops capable of providing high-bit rate digital subscriber line services, such as 2-wire and 4-wire HDSL Compatible Loops. For the state of Louisiana, DS1 Loops include 2-wire and 4-wire HDSL-Compatible Loops to which the necessary electronics have been added to provide service speeds of 1.544 megabytes per second.
- 2.3.6.2 AT&T shall not provide more than ten (10) unbundled DS1 Loops to Swiftel, LLC at any single building in which DS1 Loops are available as unbundled Loops.
- 2.3.7 4-wire Unbundled Digital/DS0 Loop. These are designed 4-wire Loops that may be configured as sixty-four (64)kbps, fifty-six (56)kbps, nineteen (19)kbps, and other sub-rate speeds associated with digital data services and will come standard with a test point, OC, and a DLR.
- 2.3.8 <u>DS3 Loop.</u> DS3 Loop is a two-point digital transmission path which provides for simultaneous two-way transmission of serial, bipolar, return-to-zero isochronous digital electrical signals at a transmission rate of forty-four point seven thirty-six (44.736) megabits per second (Mbps) that is dedicated to the use of the ordering CLEC. It may provide transport for twenty-eight (28) DS1 channels, each of which provides the digital equivalent of twenty-four (24) analog voice grade channels. The interface to unbundled dedicated DS3 transport is a metallic-based electrical interface. For the purpose of AT&T's unbundling obligations pursuant to this Agreement, DS3 Loops include STS-1 Loops.
- 2.3.9 <u>STS-1 Loop.</u> STS-1 Loop is a high-capacity digital transmission path with SONET VT1.5 mapping that is dedicated for the use of the ordering customer. It is a two-point digital transmission path which provides for simultaneous two-way transmission of serial bipolar return-to-zero synchronous digital electrical signals at a transmission rate of fifty-one point eighty-four (51.84) Mbps. It may provide transport for twenty-eight (28) DS1 channels, each of which provides the digital equivalent of twenty-four (24) analog voice grade channels. The interface to unbundled dedicated STS-1 transport is a metallic-based electrical interface.

Version: 2Q07 Standard ICA

- 2.3.10 Both DS3 Loop and STS-1 Loop require a SI in order to ascertain availability.
- 2.3.11 DS3 services come with a test point and a DLR. Mileage is airline miles, rounded up and a minimum of one (1) mile applies. AT&T's TR73501 LightGate<sup>®</sup> Service Interface and Performance Specifications, Issue D, June 1995 applies to DS3 services.
- 2.3.12 Swiftel, LLC may obtain a maximum of a single Unbundled DS3 Loop to any single building in which DS3 Loops are available as Unbundled Loops.
- 2.4 Unbundled Copper Loops (UCL).
- 2.4.1 AT&T shall make available UCLs. The UCL is a copper twisted pair Loop that is unencumbered by any intervening equipment (e.g., filters, load coils, range extenders, digital loop carrier, or repeaters) and is not intended to support any particular telecommunications service. The UCL will be offered in two (2) types Designed and Non-Designed.
- 2.4.2 <u>Unbundled Copper Loop Designed (UCL-D)</u>
- 2.4.2.1 The UCL-D will be provisioned as a dry copper twisted pair (2-wire or 4-wire) Loop that is unencumbered by any intervening equipment (e.g., filters, load coils, range extenders, digital loop carrier, or repeaters).
- 2.4.2.2 A UCL-D will be eighteen thousand (18,000) feet or less in length and is provisioned according to Resistance Design parameters, may have up to six thousand (6,000) feet of bridged tap and will have up to thirteen hundred (1300) Ohms of resistance.
- 2.4.2.3 The UCL-D is a designed circuit, is provisioned with a test point, and comes standard with a DLR. OC is a chargeable option for a UCL-D; however, OC is always required on UCLs where a reuse of existing facilities has been requested by Swiftel, LLC.
- 2.4.2.4 These Loops are not intended to support any particular services and may be utilized by Swiftel, LLC to provide a wide-range of telecommunications services as long as those services do not adversely affect AT&T's network. This facility will include a Network Interface Device (NID) at the customer's location for the purpose of connecting the Loop to the customer's inside wire.
- 2.4.3 Unbundled Copper Loop Non-Designed (UCL-ND)
- 2.4.3.1 The UCL–ND is provisioned as a dedicated 2-wire metallic transmission facility from AT&T's Main Distribution Frame (MDF) to a customer's premises (including the NID). The UCL-ND will be a "dry copper" facility in that it will not

have any intervening equipment such as load coils, repeaters, or digital access main lines (DAMLs), and may have up to six thousand (6,000) feet of bridged tap between the customer's premises and the serving wire center. The UCL-ND typically will be thirteen hundred (1300) Ohms resistance and in most cases will not exceed eighteen thousand (18,000) feet in length, although the UCL-ND will not have a specific length limitation. For Loops less than eighteen thousand (18,000) feet and with less than thirteen hundred (1300) Ohms resistance, the Loop will provide a voice grade transmission channel suitable for loop start signaling and the transport of analog voice grade signals. The UCL-ND will not be designed and will not be provisioned with either a DLR or a test point.

- 2.4.3.2 The UCL-ND facilities may be mechanically assigned using AT&T's assignment systems. Therefore, the Loop Makeup (LMU) process is not required to order and provision the UCL-ND. However, Swiftel, LLC can request LMU for which additional charges would apply.
- 2.4.3.3 For an additional charge, AT&T also will make available Loop Testing so that Swiftel, LLC may request further testing on the UCL-ND. Rates for Loop Testing are as set forth in Exhibit A.
- 2.4.3.4 UCL-ND Loops are not intended to support any particular service and may be utilized by Swiftel, LLC to provide a wide-range of telecommunications services as long as those services do not adversely affect AT&T's network. The UCL-ND will include a NID at the customer's location for the purpose of connecting the Loop to the customer's inside wire.
- 2.4.3.5 OC will be provided as a chargeable option and may be utilized when the UCL-ND provisioning is associated with the reuse of AT&T facilities. OC-TS does not apply to this product.
- 2.4.3.6 Swiftel, LLC may use AT&T's Unbundled Loop Modification (ULM) offering to remove excessive bridged taps and/or load coils from any copper Loop within the AT&T network. Therefore, some Loops that would not qualify as UCL-ND could be transformed into Loops that do qualify, using the ULM process.
- 2.5 <u>Unbundled Loop Modifications (Line Conditioning)</u>
- 2.5.1 Line Conditioning is defined as routine network modification that AT&T regularly undertakes to provide xDSL services to its own customers. This may include the removal of any device, from a copper Loop or copper Subloop that may diminish the capability of the Loop or Subloop to deliver high-speed switched wireline telecommunications capability, including xDSL service. Such devices include, load coils, excessive bridged taps, low pass filters, and range extenders. Excessive bridged taps are bridged taps that serves no network design purpose and that are beyond the limits set according to industry standards and/or the AT&T's TR

Version: 2Q07 Standard ICA

73600 Unbundled Local Loop Technical Specification. AT&T shall provide Line Conditioning on Loops, as requested by Swiftel, LLC, even in instances where AT&T does not provide advanced services to the end user on that Loop.

- AT&T will remove load coils only on copper Loops that are equal to or less than eighteen thousand (18,000) feet in length. AT&T will remove load coils on copper Subloops where the total loop distance (feeder plus distribution) from the AT&T central office to the end user is equal to or less than 18,000 feet or, if there is no copper feeder, the distance from the remote terminal (RT) to the end user is equal to or less than 18,000 feet.
- 2.5.3 For any copper loop being ordered by Swiftel, LLC which has over six thousand (6,000) feet of combined bridged tap will be modified, upon request from Swiftel, LLC, so that the loop will have a maximum of six thousand (6,000) feet of bridged tap. This modification will be performed at no additional charge to Swiftel, LLC. Loop conditioning orders that require the removal of bridged tap that serves no network design purpose on a copper Loop that will result in a combined total of bridged tap between two thousand five hundred (2,500) and six thousand (6,000) feet will be performed at the rates set forth in Exhibit A.
- 2.5.4 Swiftel, LLC may request removal of any unnecessary and non-excessive bridged tap (bridged tap between zero (0) and two thousand five hundred (2,500) feet which serves no network design purpose), at rates pursuant to AT&T's SC Process as mutually agreed to by the Parties.
- 2.5.5 Rates for ULM are as set forth in Exhibit A.
- 2.5.6 AT&T will not modify a Loop in such a way that it no longer meets the technical parameters of the original Loop type (e.g., voice grade, ADSL, etc.) being ordered.
- 2.5.7 If Swiftel, LLC requests ULM on a reserved facility for a new Loop order, AT&T may perform a pair change and provision a different Loop facility in lieu of the reserved facility with ULM if feasible. The Loop provisioned will meet or exceed specifications of the requested Loop facility as modified. Swiftel, LLC will not be charged for ULM if a different Loop is provisioned. For Loops that require a DLR or its equivalent, AT&T will provide LMU detail of the Loop provisioned.
- 2.5.8 Swiftel, LLC shall request Loop make up information pursuant to this Attachment prior to submitting a service inquiry and/or a LSR for the Loop type that Swiftel, LLC desires AT&T to condition.
- 2.5.9 When requesting ULM for a Loop that AT&T has previously provisioned for Swiftel, LLC, Swiftel, LLC will submit a SI to AT&T. If a spare Loop facility that meets the Loop modification specifications requested by Swiftel, LLC is available

Version: 2Q07 Standard ICA

at the location for which the ULM was requested, Swiftel, LLC will have the option to change the Loop facility to the qualifying spare facility rather than to provide ULM. In the event that AT&T changes the Loop facility in lieu of providing ULM, Swiftel, LLC will not be charged for ULM but will only be charged the service order charges for submitting an order.

# 2.6 <u>Loop Provisioning Involving IDLC</u>

- 2.6.1 Where Swiftel, LLC has requested an Unbundled Loop and AT&T uses IDLC systems to provide the local service to the customer and AT&T has a suitable alternate facility available, AT&T will make such alternative facilities available to Swiftel, LLC. If a suitable alternative facility is not available, then to the extent it is technically feasible, AT&T will implement one of the following alternative arrangements for Swiftel, LLC (e.g., hairpinning):
  - 1. Roll the circuit(s) from the IDLC to any spare copper that exists to the customer premises.
  - 2. Roll the circuit(s) from the IDLC to an existing DLC that is not integrated.
  - 3. If capacity exists, provide "side-door" porting through the switch.
  - 4. If capacity exists, provide "Digital Access Cross-Connect System (DACS)-door" porting (if the IDLC routes through a DACS prior to integration into the switch).
- 2.6.2 Arrangements 3 and 4 above require the use of a designed circuit. Therefore, non-designed Loops such as the SL1 voice grade and UCL-ND may not be ordered in these cases.
- 2.6.2.1 If no alternate facility is available, and upon request from Swiftel, LLC, and if agreed to by both Parties, AT&T may utilize its SC process to determine the additional costs required to provision facilities. Swiftel, LLC will then have the option of paying the one-time SC rates to place the Loop.

#### 2.7 Network Interface Device

2.7.1 The NID is defined as any means of interconnection of the customer's customer premises wiring to AT&T's distribution plant, such as a cross-connect device used for that purpose. The NID is a single line termination device or that portion of a multiple line termination device required to terminate a single line or circuit at the premises. The NID features two (2) independent chambers or divisions that separate the service provider's network from the customer's premises wiring. Each chamber or division contains the appropriate connection points or posts to which the service provider and the customer each make their connections. The NID provides a protective ground connection and is capable of terminating cables such as twisted pair cable.

Version: 2Q07 Standard ICA

2.7.2 AT&T shall permit Swiftel, LLC to connect Swiftel, LLC's Loop facilities to the customer's customer premises wiring through the AT&T NID or at any other technically feasible point.

# 2.7.3 Access to NID

- 2.7.3.1 Swiftel, LLC may access the customer's premises wiring by any of the following means and Swiftel, LLC shall not disturb the existing form of electrical protection and shall maintain the physical integrity of the NID:
- 2.7.3.1.1 AT&T shall allow Swiftel, LLC to connect its Loops directly to AT&T's multi-line residential NID enclosures that have additional space and are not used by AT&T or any other telecommunications carriers to provide service to the premises;
- 2.7.3.1.2 Where an adequate length of the customer's customer premises wiring is present and environmental conditions permit, either Party may remove the customer premises wiring from the other Party's NID and connect such wiring to that Party's own NID;
- 2.7.3.1.3 Either Party may enter the subscriber access chamber or dual chamber NID enclosures for the purpose of extending a cross-connect or spliced jumper wire from the customer premises wiring through a suitable "punch-out" hole of such NID enclosures; or
- 2.7.3.1.4 Swiftel, LLC may request AT&T to make other rearrangements to the customer premises wiring terminations or terminal enclosure on a time and materials cost basis.
- In no case shall either Party remove or disconnect the other Party's loop facilities from either Party's NIDs, enclosures, or protectors unless the applicable Commission has expressly permitted the same and the disconnecting Party provides prior notice to the other Party. In such cases, it shall be the responsibility of the Party disconnecting loop facilities to leave undisturbed the existing form of electrical protection and to maintain the physical integrity of the NID. It will be Swiftel, LLC's responsibility to ensure there is no safety hazard, and Swiftel, LLC will hold AT&T harmless for any liability associated with the removal of the AT&T Loop from the AT&T NID. Furthermore, it shall be the responsibility of the disconnecting Party, once the other Party's loop has been disconnected from the NID, to reconnect the disconnected loop to a nationally recognized testing laboratory listed station protector, which has been grounded as per Article 800 of the National Electrical Code. If no spare station protector exists in the NID, the disconnected loop must be appropriately cleared, capped and stored.
- 2.7.3.3 Swiftel, LLC shall not remove or disconnect ground wires from AT&T's NIDs, enclosures, or protectors.

Version: 2Q07 Standard ICA

- 2.7.3.4 Swiftel, LLC shall not remove or disconnect NID modules, protectors, or terminals from AT&T's NID enclosures.
- 2.7.3.5 Due to the wide variety of NID enclosures and outside plant environments, AT&T will work with Swiftel, LLC to develop specific procedures to establish the most effective means of implementing this section if the procedures set forth herein do not apply to the NID in question.
- 2.7.4 <u>Technical Requirements</u>
- 2.7.4.1 The NID shall provide an accessible point of interconnection and shall maintain a connection to ground.
- 2.7.4.2 If an existing NID is accessed, it shall be capable of transferring electrical analog or digital signals between the customer's customer premises and the distribution media and/or cross-connect to Swiftel, LLC's NID.
- 2.7.4.3 Existing AT&T NIDs will be operational and provided in "as is" condition. Swiftel, LLC may request AT&T to do additional work to the NID on a time and material basis. When Swiftel, LLC deploys its own local loops in a multiple-line termination device, Swiftel, LLC shall specify the quantity of NID connections that it requires within such device.
- 2.8 <u>Subloop Distribution Elements.</u>
- 2.8.1 Where facilities permit, AT&T shall offer access to its Unbundled Subloop Distribution (USLD) elements in accordance with 47 C.F.R. § 51.319(b) as specified herein.
- 2.8.2 Unbundled Subloop Distribution
- 2.8.2.1 The USLD facility is a dedicated transmission facility that AT&T provides from a customer's point of demarcation to an AT&T cross-connect device. The AT&T cross-connect device may be located within a remote terminal (RT) or a standalone cross-box in the field or in the equipment room of a building. The USLD media is a copper twisted pair that can be provisioned as a 2-wire or 4-wire facility. AT&T will make available the following subloop distribution offerings where facilities exist:

USLD – Voice Grade (USLD-VG)
Unbundled Copper Subloop (UCSL)
USLD – Intrabuilding Network Cable (USLD-INC (aka riser cable))

Version: 2Q07 Standard ICA

- 2.8.2.2 USLD-VG is a copper subloop facility from the cross-box in the field up to and including the point of demarcation at the customer's premises and may have load coils.
- 2.8.2.3 UCSL is a copper facility eighteen thousand (18,000) feet or less in length provided from the cross-box in the field up to and including the customer's point of demarcation. If available, this facility will not have any intervening equipment such as load coils between the customer and the cross-box.
- 2.8.2.3.1 If Swiftel, LLC requests a UCSL and it is not available, Swiftel, LLC may request the copper Subloop facility be modified pursuant to the ULM process to remove load coils and/or excessive bridged taps. If load coils and/or excessive bridged taps are removed, the facility will be classified as a UCSL.
- 2.8.2.4 USLD-INC is the distribution facility owned or controlled by AT&T inside a building or between buildings on the same property that is not separated by a public street or road. USLD-INC includes the facility from the cross-connect device in the building equipment room up to and including the point of demarcation at the customer's premises.
- 2.8.2.4.1 Upon request for USLD-INC from Swiftel, LLC, AT&T will install a cross-connect panel in the building equipment room for the purpose of accessing USLD-INC pairs from a building equipment room. The cross-connect panel will function as a single point of interconnection (SPOI) for USLD-INC and will be accessible by multiple carriers as space permits. AT&T will place cross-connect blocks in twenty five (25) pair increments for Swiftel, LLC's use on this cross-connect panel. Swiftel, LLC will be responsible for connecting its facilities to the twenty five (25) pair cross-connect block(s).
- 2.8.2.5 For access to Voice Grade USLD and UCSL, Swiftel, LLC shall install a cable to the AT&T cross-box pursuant to the terms and conditions for physical collocation for remote sites set forth in Attachment 4. This cable would be connected by an AT&T technician within the AT&T cross-box during the set-up process. Swiftel, LLC's cable pairs can then be connected to AT&T's USL within the AT&T cross-box by the AT&T technician.
- 2.8.2.6 Through the SI process, AT&T will determine whether access to USLs at the location requested by Swiftel, LLC is technically feasible and whether sufficient capacity exists in the cross-box. If existing capacity is sufficient to meet Swiftel, LLC's request, then AT&T will perform the site set-up as described in the CLEC Information Package, located at AT&T's Interconnection Web site.
- 2.8.2.7 The site set-up must be completed before Swiftel, LLC can order Subloop pairs. For the site set-up in an AT&T cross-connect box in the field, AT&T will perform the necessary work to splice Swiftel, LLC's cable into the cross-connect box. For

the site set-up inside a building equipment room, AT&T will perform the necessary work to install the cross-connect panel and the connecting block(s) that will be used to provide access to the requested USLs.

- 2.8.2.8 Once the site set-up is complete, Swiftel, LLC will request Subloop pairs through submission of a LSR form to the LCSC. OC is required with USL pair provisioning when Swiftel, LLC requests reuse of an existing facility, and the OC charge shall be billed in addition to the USL pair rate. For expedite requests by Swiftel, LLC for Subloop pairs, expedite charges will apply for intervals less than five (5) days.
- 2.8.2.9 USLs will be provided in accordance with AT&T's TR 73600 Unbundled Local Loop Technical Specifications.
- 2.8.3 <u>Unbundled Network Terminating Wire (UNTW)</u>
- 2.8.3.1 UNTW is unshielded twisted copper wiring that is used to extend circuits from an intra-building network cable terminal or from a building entrance terminal to an individual customer's point of demarcation. It is the final portion of the Loop that in multi-subscriber configurations represents the point at which the network branches out to serve individual subscribers.
- 2.8.3.2 This element will be provided in MDUs and/or Multi-Tenants Units (MTUs) where either Party owns wiring all the way to the customer's premises. Neither Party will provide this element in locations where the property owner provides its own wiring to the customer's premises, where a third party owns the wiring to the customer's premises.
- 2.8.3.3 Requirements
- 2.8.3.3.1 On a multi-unit premises, upon request of the other Party (Requesting Party), the Party owning the network terminating wire (Provisioning Party) will provide access to UNTW pairs on an Access Terminal that is suitable for use by multiple carriers at each Garden Terminal or Wiring Closet.
- 2.8.3.3.2 The Provisioning Party shall not be required to install new or additional NTW beyond existing NTW to provision the services of the Requesting Party.
- 2.8.3.3.3 In existing MDUs and/or MTUs in which AT&T does not own or control wiring (INC/NTW) to the customers premises, and Swiftel, LLC does own or control such wiring, Swiftel, LLC will install UNTW Access Terminals for AT&T under the same terms and conditions as AT&T provides UNTW Access Terminals to Swiftel, LLC.

Version: 2Q07 Standard ICA

- 2.8.3.3.4 In situations in which AT&T activates a UNTW pair, AT&T will compensate Swiftel, LLC for each pair activated commensurate to the price specified in Swiftel, LLC's Agreement.
- Upon receipt of the UNTW SI requesting access to the Provisioning Party's 2.8.3.3.5 UNTW pairs at a multi-unit premises, representatives of both Parties will participate in a meeting at the site of the requested access. The purpose of the site visit will include discussion of the procedures for installation and location of the Access Terminals. By request of the Requesting Party, an Access Terminal will be installed either adjacent to each of the Provisioning Party's Garden Terminal or inside each Wiring Closet. The Requesting Party will deliver and connect its central office facilities to the UNTW pairs within the Access Terminal. The Requesting Party may access any available pair on an Access Terminal. A pair is available when a pair is not being utilized to provide service or where the customer has requested a change in its local service provider to the Requesting Party. Prior to connecting the Requesting Party's service on a pair previously used by the Provisioning Party, the Requesting Party is responsible for ensuring the customer is no longer using the Provisioning Party's service or another CLEC's service before accessing UNTW pairs.
- 2.8.3.3.6 Access Terminal installation intervals will be established on an individual case basis.
- 2.8.3.3.7 The Requesting Party is responsible for obtaining the property owner's permission for the Provisioning Party to install an Access Terminal(s) on behalf of the Requesting Party. The submission of the SI by the Requesting Party will serve as certification by the Requesting Party that such permission has been obtained. If the property owner objects to Access Terminal installations that are in progress or within thirty (30) days after completion and demands removal of Access Terminals, the Requesting Party will be responsible for costs associated with removing Access Terminals and restoring the property to its original state prior to Access Terminals being installed.
- 2.8.3.3.8 The Requesting Party shall indemnify and hold harmless the Provisioning Party against any claims of any kind that may arise out of the Requesting Party's failure to obtain the property owner's permission. The Requesting Party will be billed for nonrecurring and recurring charges for accessing UNTW pairs at the time the Requesting Party activates the pair(s). The Requesting Party will notify the Provisioning Party within five (5) business days of activating UNTW pairs using the LSR form.
- 2.8.3.3.9 If a trouble exists on a UNTW pair, the Requesting Party may use an alternate spare pair that serves that customer if a spare pair is available. In such cases, the Requesting Party will re-terminate its existing jumper from the defective pair to the spare pair. Alternatively, the Requesting Party will isolate and report troubles in

the manner specified by the Provisioning Party. The Requesting Party must tag the UNTW pair that requires repair. If the Provisioning Party dispatches a technician on a reported trouble call and no UNTW trouble is found, the Provisioning Party will charge Requesting Party for time spent on the dispatch and testing the UNTW pair(s).

- 2.8.3.3.10 If the Requesting Party initiates the Access Terminal installation and the Requesting Party has not activated at least ten percent (10%) of the capacity of the Access Terminal installed pursuant to the Requesting Party's request for an Access Terminal within six (6) months of installation of the Access Terminal, the Provisioning Party will bill the Requesting Party a nonrecurring charge equal to the actual cost of provisioning the Access Terminal.
- 2.8.3.3.11 If the Provisioning Party determines that the Requesting Party is using the UNTW pairs without reporting the activation of the pairs, the Requesting Party will be billed for the use of that pair back to the date the customer began receiving service from the Requesting Party at that location. Upon request, the Requesting Party will provide copies of its billing record to substantiate such date. If the Requesting Party fails to provide such records, then the Provisioning Party will bill the Requesting Party back to the date of the Access Terminal installation.
- 2.9 <u>Loop Makeup</u>
- 2.9.1 Description of Service
- 2.9.1.1 AT&T shall make available to Swiftel, LLC LMU information with respect to Loops that are required to be unbundled under this Agreement so that Swiftel, LLC can make an independent judgment about whether the Loop is capable of supporting the advanced services equipment Swiftel, LLC intends to install and the services Swiftel, LLC wishes to provide. LMU is a preordering transaction, distinct from Swiftel, LLC ordering any other service(s). Loop Makeup Service Inquiries (LMUSI) and mechanized LMU queries for preordering LMU are likewise unique from other preordering functions with associated SIs as described in this Agreement.
- 2.9.1.2 AT&T will provide Swiftel, LLC LMU information consisting of the composition of the Loop material (copper/fiber); the existence, location and type of equipment on the Loop, including but not limited to digital loop carrier or other remote concentration devices, feeder/distribution interfaces, bridged taps, load coils, pairgain devices; the Loop length; the wire gauge and electrical parameters.
- 2.9.1.3 AT&T's LMU information is provided to Swiftel, LLC as it exists either in AT&T's databases or in its hard copy facility records. AT&T does not guarantee accuracy or reliability of the LMU information provided.

Version: 2007 Standard ICA

- 2.9.1.4 AT&T's provisioning of LMU information to the requesting CLEC for facilities is contingent upon either AT&T or the requesting CLEC controlling the Loop(s) that serve the service location for which LMU information has been requested by the CLEC. The requesting CLEC is not authorized to receive LMU information on a facility used or controlled by another CLEC unless AT&T receives a LOA from the voice CLEC (owner) or its authorized agent on the LMUSI submitted by the requesting CLEC.
- 2.9.1.5 Swiftel, LLC may choose to use equipment that it deems will enable it to provide a certain type and level of service over a particular AT&T Loop as long as that equipment does not disrupt other services on the AT&T network. The determination shall be made solely by Swiftel, LLC and AT&T shall not be liable in any way for the performance of the advanced data services provisioned over said Loop. The specific Loop type (e.g., ADSL, HDSL, or otherwise) ordered on the LSR must match the LMU of the Loop reserved taking into consideration any requisite line conditioning. The LMU data is provided for informational purposes only and does not guarantee Swiftel, LLC's ability to provide advanced data services over the ordered Loop type. Furthermore, the LMU information for Loops other than copper-only Loops (e.g., ADSL, UCL-ND, etc.) that support xDSL services, is subject to change at any time due to modifications and/or upgrades to AT&T's network. Except as set forth in Section 2.9.1.6 below, copper-only Loops will not be subject to change due to modification and/or upgrades to AT&T's network and will remain on copper facilities until the Loop is disconnected by Swiftel, LLC or the customer, or until AT&T retires the copper facilities via the FCC's and any applicable Commission's requirements. Swiftel, LLC is fully responsible for any of its service configurations that may differ from AT&T's technical standard for the Loop type ordered.
- 2.9.1.6 If AT&T retires its copper facilities using 47 C.F.R § 51.325(a) requirements; or is required by a governmental agency or regulatory body to move or replace copper facilities as a maintenance procedure, AT&T will notify Swiftel, LLC, according to the applicable network disclosure requirements. It will be Swiftel, LLC's responsibility to move any service it may provide over such facilities to alternative facilities. If Swiftel, LLC fails to move the service to alternative facilities by the date in the network disclosure notice, AT&T may terminate the service to complete the network change.

#### 2.9.2 Submitting LMUSI

2.9.2.1 Swiftel, LLC may obtain LMU information and reserve facilities by submitting a mechanized LMU query or a manual LMUSI according to the terms and conditions as described in the LMU CLEC Information Package, incorporated herein by reference as it may be amended from time to time. The CLEC Information Package is located at the "CLEC UNE Product" on AT&T's Interconnection Web site. After obtaining the Loop information from the

Version: 2Q07 Standard ICA

mechanized LMU process, if Swiftel, LLC needs further Loop information in order to determine Loop service capability, Swiftel, LLC may initiate a separate Manual SI for a separate nonrecurring charge as set forth in Exhibit A.

- All LSRs issued for reserved facilities shall reference the facility reservation number as provided by AT&T. Swiftel, LLC will not be billed any additional LMU charges for the Loop ordered on such LSR. If, however, Swiftel, LLC does not reserve facilities upon an initial LMUSI, Swiftel, LLC's placement of an order for an advanced data service type facility will incur the appropriate billing charges to include SI and reservation per Exhibit A.
- 2.9.2.3 Where Swiftel, LLC has reserved multiple Loop facilities on a single reservation, Swiftel, LLC may not specify which facility shall be provisioned when submitting the LSR. For those occasions, AT&T will assign to Swiftel, LLC, subject to availability, a facility that meets the AT&T technical standards of the AT&T type Loop as ordered by Swiftel, LLC.
- 2.9.2.4 Charges for preordering manual LMUSI or mechanized LMU are separate from any charges associated with ordering other services from AT&T.

## 3 Line Splitting

- Line splitting shall mean that a provider of data services (a Data LEC) and a provider of voice services (a Voice CLEC) to deliver voice and data service to customers over the same Loop. The Voice CLEC and Data LEC may be the same or different carriers. AT&T will provide Line Splitting over a Loop (UNE-L) purchased by Swiftel, LLC pursuant to this Agreement.
- 3.2 <u>Line Splitting UNE-L.</u> In the event Swiftel, LLC provides its own switching or obtains switching from a third party, Swiftel, LLC may engage in line splitting arrangements with another CLEC using a splitter, provided by Swiftel, LLC, in a Collocation Space at the central office where the loop terminates into a distribution frame or its equivalent.
- AT&T must make all necessary network modifications, including providing nondiscriminatory access to OSS necessary for pre-ordering, ordering, provisioning, maintenance and repair, and billing for Loops used in line splitting arrangements. The Parties may use the Change Control Process to address necessary OSS modifications.
- 3.4 <u>Provisioning Line Splitting UNE-L</u>
- 3.4.1 The Voice CLEC provides the splitter when providing Line Splitting with UNE-L. When Swiftel, LLC owns the splitter, Line Splitting requires the following: a loop

Version: 2Q07 Standard ICA

from NID at the customer's location to the serving wire center and terminating into a distribution frame or its equivalent.

- 3.4.2 An unloaded 2-wire copper Loop must serve the customer. The meet point for the Voice CLEC and the Data LEC is the point of termination on the MDF for the Data LEC's cable and pairs.
- 3.4.3 To order Line Splitting utilizing UNE-L on a particular Loop, Swiftel, LLC must have a DSLAM collocated in the central office that serves the customer of such Loop.
- 3.4.4 Swiftel, LLC may purchase, install and maintain central office POTS splitters in its collocation arrangements. Swiftel, LLC may use such splitters for access to its customers and to provide digital line subscriber services to its customers using the high frequency spectrum of the UNE-L. Existing Collocation rules and procedures and the terms and conditions relating to Collocation set forth in Attachment 4-Central Office shall apply.
- 3.5 Maintenance Line Splitting UNE-L
- 3.5.1 AT&T will be responsible for repairing voice troubles and the troubles with the physical loop between the NID at the customer's premises and the termination point.
- 3.5.2 Swiftel, LLC shall indemnify, defend and hold harmless AT&T from and against any claims, losses, actions, causes of action, suits, demands, damages, injury, and costs including reasonable attorney fees, which arise out of actions related to the other service provider, except to the extent caused by AT&T's gross negligence or willful misconduct.
- For the state of Alabama, the following rights are in addition to the general indemnification rights set forth above:
- 3.5.3.1 PROVIDED, HOWEVER, that all amounts advanced in respect of such claims, losses and costs shall be repaid to Swiftel, LLC by AT&T if it shall ultimately be determined in a final judgment without further appeal by a court of appropriate jurisdiction that AT&T is not entitled to be indemnified for such claims, losses and costs because the Claims, Losses and Costs arose as a result of AT&T's gross negligence or willful misconduct.
- 3.5.3.2 AT&T will indemnify, defend and hold harmless Swiftel, LLC from and against any Claims, Losses and Costs which arise out of actions related to the other service provider (i.e. CLEC party to the line splitting arrangement who is not Swiftel, LLC brought against Swiftel, LLC to the extent such Claim alleges that

Version: 2007 Standard ICA

the cause of Claim, Loss and Cost was found to be the result of AT&T's gross negligence or willful misconduct.

- 3.5.3.3 PROVIDED, HOWEVER, that AT&T shall have no obligation to indemnify Swiftel, LLC under this section unless Swiftel, LLC provides AT&T with prompt written notice of any such Claim; Swiftel, LLC permits AT&T to assume and control the defense to such action, with counsel chosen by AT&T; and AT&T does not enter into any settlement or compromise of such Claim.
- 3.5.3.4 PROVIDED, HOWEVER, that all amounts advanced in respect of such Claims, Losses and Costs shall be repaid to AT&T by Swiftel, LLC if it shall ultimately be determined in a final judgment without further appeal by a court of appropriate jurisdiction that Swiftel, LLC is not entitled to be indemnified for such Claims, Losses and Costs because the Claims, Losses and Costs did not arises as a result of AT&T's gross negligence or willful misconduct.
- 3.5.3.5 Definitions:
- 3.5.3.5.1 "Claim" means any threatened, pending or completed action, suit or proceeding, or any inquiry or investigation that AT&T or Swiftel, LLC in good faith believes might lead to the institution of any such action, suit or proceeding.
- 3.5.3.5.2 "Loss" means any and all damages, injuries, judgments, fines penalties, amounts paid or payable in settlement, deficiencies, and expenses (including all interest, assessments, and other charges paid or payable in connection with or respect of such Losses) incurred in connection with the Claim.
- 3.5.3.5.3 "Costs" means all reasonable attorney's fees and all other reasonable fees, expenses and obligations paid or incurred in connection with the Claim or related matters, including without limitation, investigating, defending, or participating (as a party, witness or otherwise) in (including on appeal), or preparing to defend or participate in any Claim.
- 3.6 Line Splitting Loop and Port for the states of Georgia and North Carolina only
- 3.6.1 To the extent Swiftel, LLC is using a commingled arrangement that consists of a Loop purchased pursuant to this Agreement and Local Switching provided by AT&T pursuant to Section 271, AT&T will permit Swiftel, LLC to utilize Line Splitting. AT&T shall charge the applicable line splitting rates set forth in Exhibit A of this Agreement.
- 3.6.2 Swiftel, LLC shall provide AT&T with a signed LOA between it and the third party CLEC (Data CLEC or Voice CLEC) with which it desires to provision Line Splitting services, where Swiftel, LLC will not provide voice and data services.

Version: 2Q07 Standard ICA

# 3.6.3 Provisioning Line Splitting and Splitter Space – Loop and Port

- 3.6.3.1 The Data LEC, Voice CLEC, or a third party may provide the splitter. When Swiftel, LLC or its authorized agent owns the splitter, Line Splitting requires the following: a non-designed analog Loop from the serving wire center to the NID at the customer's location; a collocation cross-connection connecting the Loop to the collocation space; and a second collocation cross-connection from the collocation space connected to a voice port.
- 3.6.3.2 An unloaded 2-wire copper Loop must serve the customer. The meet point for the Voice CLEC and the Data CLEC is the point of termination on the MDF for the Data CLEC's cable and pairs.

# 3.6.4 <u>CLEC Provided Splitter – Line Splitting – Loop and Port</u>

- 3.6.4.1 Swiftel, LLC or its authorized agent may purchase, install and maintain central office line splitters in its collocation arrangements. Swiftel, LLC or its authorized agent may use such splitters for access to its customers and to provide digital line subscriber services to its customers using the High Frequency Spectrum. Existing collocation rules and procedures and the terms and conditions relating to collocation set forth in Attachment 4-Central Office shall apply.
- Any splitters installed by Swiftel, LLC or its authorized agent in its collocation arrangement shall comply with ANSI T1.413, Annex E, or any future ANSI splitter standards. Swiftel, LLC or its authorized agent may install any splitters that AT&T deploys or permits to be deployed for itself or any AT&T affiliate.

#### 3.6.5 Maintenance – Line Splitting – Loop and Port

3.6.5.1 AT&T will be responsible for repairing troubles with the physical Loop between the NID at the customer's premises and the termination point.

#### 4 Unbundled Network Element Combinations

4.1 For purposes of this Section, references to "Currently Combined" Network Elements shall mean that the particular Network Elements requested by Swiftel, LLC are in fact already combined by AT&T in the AT&T network. References to "Ordinarily Combined" Network Elements shall mean that the particular Network Elements requested by Swiftel, LLC are not already combined by AT&T in the location requested by Swiftel, LLC but are elements that are typically combined in AT&T's network. References to "Not Typically Combined" Network Elements shall mean that the particular Network Elements requested by Swiftel, LLC are not elements that AT&T combines for its use in its network.

Version: 2007 Standard ICA

- 4.1.1 Except as otherwise set forth in this Agreement, upon request, AT&T shall perform the functions necessary to combine Network Elements that AT&T is required to provide under this Agreement in any manner, even if those elements are not ordinarily combined in AT&T's network, provided that such Combination is technically feasible and will not undermine the ability of other carriers to obtain access to Network Elements or to interconnect with AT&T's network.
- 4.1.2 To the extent Swiftel, LLC requests a Combination for which AT&T does not have methods and procedures in place to provide such Combination, rates and/or methods or procedures for such Combination will be developed pursuant to the BFR process.

#### 4.2 Rates

- 4.2.1 The rates for the Currently Combined Network Elements specifically set forth in Exhibit A shall be the rates associated with such Combinations. Where a Currently Combined Combination is not specifically set forth in Exhibit A, the rate for such Currently Combined Combination shall be the sum of the recurring rates for those individual Network Elements as set forth in Exhibit A and/or Exhibit B in addition to the applicable nonrecurring switch-as-is charge set forth in Exhibit A.
- 4.2.2 The rates for the Ordinarily Combined Network Elements specifically set forth in Exhibit A shall be the nonrecurring and recurring charges for those Combinations. Where an Ordinarily Combined Combination is not specifically set forth in Exhibit A, the rate for such Ordinarily Combined Combination shall be the sum of the recurring rates for those individual Network Elements as set forth in Exhibit A and/or Exhibit B and nonrecurring rates for those individual Network Elements as set forth in Exhibit A.
- 4.2.3 The rates for Not Typically Combined Combinations shall be developed pursuant to the BFR process upon request of Swiftel, LLC.

#### 4.3 Enhanced Extended Links (EELs)

- 4.3.1 EELs are combinations of Loops and Dedicated Transport as defined in this Attachment, together with any facilities, equipment, or functions necessary to combine those Network Elements. AT&T shall provide Swiftel, LLC with EELs where the underlying Network Element are available and are required to be provided pursuant to this Agreement and in all instances where the requesting carrier meets the eligibility requirements, if applicable.
- 4.3.2 High-capacity EELs are (1) combinations of Loop and Dedicated Transport, (2) Dedicated Transport commingled with a wholesale loop, or (3) a loop commingled with wholesale transport at the DS1 and/or DS3 level as described in 47 C.F.R. § 51.318(b).

Version: 2007 Standard ICA

4.3.3 By placing an order for a high-capacity EEL, Swiftel, LLC thereby certifies that the service eligibility criteria set forth herein are met for access to a converted high-capacity EEL, a new high-capacity EEL, or part of a high-capacity commingled EEL as a Network Element. AT&T shall have the right to audit Swiftel, LLC's high-capacity EELs as specified below.

# 4.3.4 <u>Service Eligibility Criteria</u>

- 4.3.4.1 High capacity EELs must comply with the following service eligibility requirements. Swiftel, LLC must certify for each high-capacity EEL that all of the following service eligibility criteria are met:
- 4.3.4.1.1 Swiftel, LLC has received state certification to provide local voice service in the area being served;
- 4.3.4.2 For each combined circuit, including each DS1 circuit, each DS1 EEL, and each DS1-equivalent circuit on a DS3 EEL:
- 4.3.4.2.1 1) Each circuit to be provided to each customer will be assigned a local number prior to the provision of service over that circuit;
- 4.3.4.2.2 2) Each DS1-equivalent circuit on a DS3 EEL must have its own local number assignment so that each DS3 must have at least twenty-eight (28) local voice numbers assigned to it;
- 4.3.4.2.3 3) Each circuit to be provided to each customer will have 911 or E911 capability prior to provision of service over that circuit;
- 4.3.4.2.4 4) Each circuit to be provided to each customer will terminate in a collocation arrangement that meets the requirements of 47 C.F.R. § 51.318(c);
- 4.3.4.2.5 5) Each circuit to be provided to each customer will be served by an interconnection trunk over which Swiftel, LLC will transmit the calling party's number in connection with calls exchanged over the trunk;
- 4.3.4.2.6 6) For each twenty-four (24) DS1 EELs or other facilities having equivalent capacity, Swiftel, LLC will have at least one (1) active DS1 local service interconnection trunk over which Swiftel, LLC will transmit the calling party's number in connection with calls exchanged over the trunk; and
- 4.3.4.2.7 7) Each circuit to be provided to each customer will be served by a switch capable of switching local voice traffic.
- 4.3.4.3 AT&T may, on an annual basis, audit Swiftel, LLC's records in order to verify compliance with the qualifying service eligibility criteria. To invoke the audit, AT&T will send a Notice of Audit to Swiftel, LLC. Such Notice of Audit will be

Version: 2Q07 Standard ICA

delivered to Swiftel, LLC no less than thirty (30) days prior to the date upon which AT&T seeks to commence an audit.

- 4.3.4.3.1 Such Notice of Audit to Swiftel, LLC shall state AT&T's concern that Swiftel, LLC is not complying with the service eligibility requirements as set forth above and a concise statement of the reasons therefor. AT&T is not required to provide documentation, as distinct from a statement of concern, to support its basis for an audit, or seek the concurrence of the requesting carrier before selecting the location of the audit. AT&T may select the independent auditor without the prior approval of Swiftel, LLC or the Commission. Challenges to the independence of the auditor may be filed with the Commission only after the audit has been concluded.
- 4.3.4.3.2 For the state of Alabama, Swiftel, LLC may, however, challenge the legal qualifications of the auditor selected by filing an objection to that effect with the Commission within 10 days of receiving AT&T's Notice of Audit.
- 4.3.4.3.3 For the state of Louisiana, AT&T's notice to Swiftel, LLC shall include a listing of the circuits for which AT&T alleges noncompliance, including all supporting documentation and a list of three auditors from which Swiftel, LLC may choose one to conduct the audit.
- 4.3.4.4 The audit shall be conducted by a third party independent auditor, and the audit must be performed in accordance with the standards established by the American Institute for Certified Public Accountants (AICPA) which will require the auditor to perform an "examination engagement" and issue a report regarding Swiftel, LLC's compliance with the high capacity EEL eligibility criteria. AICPA standards and other AICPA requirements will be used to determine the independence of an auditor. The independent auditor's report will conclude whether Swiftel, LLC complied in all material respects with the applicable service eligibility criteria. Consistent with standard auditing practices, such audits require compliance testing designed by the independent auditor.
- 4.3.4.5 To the extent the independent auditor's report concludes that Swiftel, LLC failed to comply with the service eligibility criteria, Swiftel, LLC must true-up any difference in payments, convert all noncompliant circuits to the appropriate service, and make the correct payments on a going-forward basis. In the event the auditor's report concludes that Swiftel, LLC did not comply in any material respect with the service eligibility criteria, Swiftel, LLC shall reimburse AT&T for the cost of the independent auditor. To the extent the auditor's report concludes that Swiftel, LLC did comply in all material respects with the service eligibility criteria, AT&T will reimburse Swiftel, LLC for its reasonable and demonstrable costs associated with the audit. Swiftel, LLC will maintain appropriate documentation to support its certifications. The Parties shall provide such reimbursement within thirty (30) days of receipt of a statement of such costs.

Version: 2Q07 Standard ICA

- 4.3.4.5.1 For the state of Alabama, Swiftel, LLC will maintain appropriate documentation to support its certifications and may dispute any portion of the findings of an audit by petitioning the Commission for a review within twenty (20) days of receiving the reported findings of the auditor.
- 4.3.4.6 In the event Swiftel, LLC converts special access services to Network Elements, Swiftel, LLC shall be subject to the termination liability provisions in the applicable special access tariffs, if any.

# 5 Dedicated Transport and Dark Fiber Transport

- 5.1 <u>Dedicated Transport.</u> Dedicated Transport is defined as AT&T's transmission facilities between wire centers or switches owned by AT&T, or between wire centers or switches owned by AT&T and switches owned by Swiftel, LLC, including but not limited to DS1, DS3 and OCn level services, as well as dark fiber, dedicated to Swiftel, LLC. AT&T shall not be required to provide access to OCn level Dedicated Transport under any circumstances pursuant to this Agreement.
- 5.2 DS1 and DS3 Dedicated Transport Requirements
- 5.2.1 For purposes of this Section 5.2, a Business Line is as defined in 47 C.F.R. § 51.5.
- 5.2.2 Notwithstanding anything to the contrary in this Agreement, AT&T shall make available Dedicated Transport as described in this Agreement, except in any wire center meeting the criteria described below:
- 5.2.2.1 DS1 Dedicated Transport where both wire centers at the end points of the route contain thirty-eight thousand (38,000) or more Business Lines or four (4) or more fiber-based collocators.
- 5.2.2.2 DS3 Dedicated Transport where both wire centers at the end points of the route contain twenty-four thousand (24,000) or more Business Lines or three (3) or more fiber-based collocators.
- 5.2.2.3 The Master List of Unimpaired Wire Centers and AT&T's List of Unimpaired Wire Centers, as described in Section 1.8, sets forth the list of wire centers meeting the criteria set forth in Sections 5.2.2.1 and 5.2.2.2 above as of March 11, 2005.
- Once a wire center meets or exceeds either of the thresholds set forth in Section 5.2.2.1 above, no future DS1 Dedicated Transport unbundling will be required between that wire center and any other wire center exceeding these same thresholds.

Version: 2Q07 Standard ICA

- 5.2.2.5 Once a wire center meets or exceeds either of the thresholds set forth in Section 5.2.2.2 above, no future DS3 Dedicated Transport will be required between that wire center and any other wire center meeting or exceeding these same thresholds.
- 5.2.2.6 <u>Modifications and Updates to the Wire Center List and Subsequent Transition</u>
  Periods
- 5.2.2.6.1 In the event AT&T identifies additional wire centers that meet the criteria set forth in Sections 5.2.2.1 or 5.2.2.2 above, but that were not included in the Master List of Unimpaired Wire Centers or AT&T's List of Unimpaired Wire Centers, AT&T shall include such additional wire centers in a CNL. Each such list of additional wire centers shall be considered a Subsequent Wire Center List. AT&T will follow any notification procedures set forth in applicable Commission orders.
- 5.2.2.6.2 Swiftel, LLC shall have thirty (30) business days to dispute the additional wire centers listed on AT&T's CNL. Absent such dispute, effective thirty (30) business days after the date of an AT&T CNL providing a Subsequent Wire Center List, AT&T shall not be required to provide DS1 and DS3 Dedicated Transport, as applicable, in such additional wire center(s), except pursuant to the self-certification process as set forth in Section 1.8 of this Attachment.
- 5.2.2.6.3 For purposes of Section 5.2.2.6 above, AT&T shall make available DS1 and DS3 Dedicated Transport that were in service for Swiftel, LLC in a wire center on the Subsequent Wire Center List as of the thirtieth (30<sup>th</sup>) business day after the date of AT&T's CNL identifying the Subsequent Wire Center List (Subsequent Embedded Base) until one hundred eighty (180) days after the thirtieth (30th) business day from the date of AT&T's CNL identifying the Subsequent Wire Center List (Subsequent Transition Period).
- 5.2.2.6.4 The rates set forth in Exhibit B shall apply to the Subsequent Embedded Base during the Subsequent Transition Period.
- 5.2.2.6.5 No later than one hundred eighty (180) days from AT&T's CNL identifying the Subsequent Wire Center List, Swiftel, LLC shall submit an LSR(s) or spreadsheet(s) as applicable, identifying the Subsequent Embedded Base of circuits to be disconnected or converted to other AT&T services.
- 5.2.2.6.6 In the case of disconnection, the applicable disconnect charges set forth in this Agreement shall apply.
- 5.2.2.6.6.1 If Swiftel, LLC fails to submit the LSR(s) or spreadsheet(s) for all of its Subsequent Embedded Base by one hundred eighty (180) days after the date of AT&T's CNL identifying the Subsequent Wire Center List, AT&T will identify Swiftel, LLC's remaining Subsequent Embedded Base, if any, and will transition such circuits to the equivalent tariffed AT&T service(s), or in the case of Georgia,

to the equivalent 271 service(s) set forth in Exhibit 1. In the states of Florida, Mississippi and South Carolina, those circuits identified and transitioned by AT&T shall be subject to the applicable disconnect charges as set forth in this Agreement and the full nonrecurring charges for installation of the equivalent tariffed AT&T service as set forth in AT&T's tariffs. In the states of Alabama, Georgia and North Carolina, those circuits identified and transitioned by AT&T shall be subject to the applicable switch-as-is rates set forth in Exhibit A of Attachment 2. For the state of Louisiana, those circuits identified and transitioned by AT&T shall be subject to the applicable switch-as-is rates set forth in AT&T's tariffs.

- 5.2.2.6.7 For Subsequent Embedded Base circuits converted pursuant to Section 5.2.2.6.5 above or transitioned pursuant to Section 5.2.2.6.6.1 above, the applicable recurring tariff charges shall apply as of the earlier of the date each circuit is converted or transitioned, as applicable, or the first day after the end of the Subsequent Transition Period.
- 5.2.3 AT&T shall:
- 5.2.4 Provide Swiftel, LLC exclusive use of Dedicated Transport to a particular customer or carrier;
- 5.2.5 Provide all technically feasible features, functions, and capabilities of Dedicated Transport as outlined within the technical requirements of this section;
- 5.2.6 Permit, to the extent technically feasible, Swiftel, LLC to connect Dedicated Transport to equipment designated by Swiftel, LLC, including but not limited to, Swiftel, LLC's collocated facilities; and
- 5.2.7 Permit, to the extent technically feasible, Swiftel, LLC to obtain the functionality provided by AT&T's digital cross-connect systems.
- 5.3 AT&T shall offer Dedicated Transport:
- 5.3.1 As capacity on a shared facility; and
- 5.3.2 As a circuit (i.e., DS0, DS1, DS3, STS-1) dedicated to Swiftel, LLC.
- 5.4 Dedicated Transport may be provided over facilities such as optical fiber, copper twisted pair, and coaxial cable, and shall include transmission equipment such as line terminating equipment, amplifiers, and regenerators.
- 5.5 Swiftel, LLC may obtain a maximum of twelve (12) unbundled DS3 Dedicated Transport circuits on each Route where DS3 Dedicated Transport is available as a Network Element, and a maximum of ten (10) unbundled DS1 Dedicated Transport circuits on each Route where there is no 251(c)(3) unbundling obligation for DS3 Dedicated Transport, but for which impairment exists for DS1

Version: 2Q07 Standard ICA

Dedicated Transport. For purposes of this Section 5, a "Route" is defined in 47 C.F.R. § 51.319 (e) as a transmission path between one of an incumbent LEC's wire centers or switches and another of the incumbent LECs wire centers or switches. A route between two (2) points (e.g. wire center or switch "A" and wire center or switch "Z") may pass through one or more intermediate wire centers or switches (e.g. wire center or switch "X"). Transmission paths between the same end points (e.g. wire center or switch "A" and wire center or switch "Z") are the same "route", irrespective of whether they pass through the same intermediate wire centers or switches, if any.

# 5.6 <u>Technical Requirements</u>

- AT&T shall offer DS0 equivalent interface transmission rates for DS0 or voice grade Dedicated Transport. For DS1 or DS3 circuits, Dedicated Transport shall at a minimum meet the performance, availability, jitter, and delay requirements specified for Customer Interface to Central Office (CI to CO) connections in the applicable industry standards.
- 5.6.2 AT&T shall offer the following interface transmission rates for Dedicated Transport:
- 5.6.2.1 DS0 Equivalent;
- 5.6.2.2 DS1;
- 5.6.2.3 DS3;
- 5.6.2.4 STS-1; and
- 5.6.2.5 SDH (Synchronous Digital Hierarchy) Standard interface rates are in accordance with International Telecommunications Union (ITU) Recommendation G.707 and Plesiochronous Digital Hierarchy (PDH) rates per ITU Recommendation G.704.
- 5.6.3 AT&T shall design Dedicated Transport according to its network infrastructure. Swiftel, LLC shall specify the termination points for Dedicated Transport.
- At a minimum, Dedicated Transport shall meet each of the requirements set forth in the applicable industry technical references and AT&T Technical References;
- 5.6.4.1 Telcordia TR-TSY-000191 Alarm Indication Signals Requirements and Objectives, Issue 1, May 1986.
- 5.6.4.2 AT&T's TR73501 LightGate®Service Interface and Performance Specifications, Issue D, June 1995.

Version: 2Q07 Standard ICA

- 5.6.4.3 AT&T's TR73525 MegaLink®Service, MegaLink Channel Service and MegaLink Plus Service Interface and Performance Specifications, Issue C, May 1996.
- 5.7 <u>Unbundled Channelization (Multiplexing)</u>
- To the extent Swiftel, LLC is purchasing DS1 or DS3 or STS-1 Dedicated Transport pursuant to this Agreement, Unbundled Channelization (UC) provides the optional multiplexing capability that will allow a DS1 (1.544 Mbps) or DS3 (44.736 Mbps) or STS-1 (51.84 Mbps) Network Elements to be multiplexed or channelized at an AT&T central office. Channelization can be accomplished through the use of a multiplexer or a digital cross-connect system at the discretion of AT&T. Once UC has been installed, Swiftel, LLC may request channel activation on a channelized facility and AT&T shall connect the requested facilities via COCIs. The COCI must be compatible with the lower capacity facility and ordered with the lower capacity facility. This service is available as defined in NECA 4.
- 5.7.2 AT&T shall make available the following channelization systems and interfaces:
- 5.7.2.1 DS1 Channelization System: channelizes a DS1 signal into a maximum of twenty-four (24) DS0s. The following COCI are available: Voice Grade, Digital Data and ISDN.
- 5.7.2.2 DS3 Channelization System: channelizes a DS3 signal into a maximum of twenty-eight (28) DS1s. A DS1 COCI is available with this system.
- 5.7.2.3 STS-1 Channelization System: channelizes a STS-1 signal into a maximum of twenty-eight (28) DS1s. A DS1 COCI is available with this system.
- 5.7.3 <u>Technical Requirements.</u> In order to assure proper operation with AT&T provided central office multiplexing functionality, Swiftel, LLC's channelization equipment must adhere strictly to form and protocol standards. Swiftel, LLC must also adhere to such applicable industry standards for the multiplex channel bank, for voice frequency encoding, for various signaling schemes, and for sub rate digital access.
- 5.8 <u>Dark Fiber Transport.</u> Dark Fiber Transport is defined as Dedicated Transport that consists of unactivated optical interoffice transmission facilities without attached signal regeneration, multiplexing, aggregation or other electronics.
- 5.8.1 Dark Fiber Transport Requirements
- 5.8.1.1 For purposes of this Section 5.8, a Business Line is as defined in 47 C.F.R. § 51.5.

- 5.8.1.2 Notwithstanding anything to the contrary in this Agreement, AT&T shall make available Dark Fiber Transport as described in this Agreement, except in any wire center meeting the criteria described below:
- 5.8.1.2.1 Dark Fiber Transport where both wire centers at the end points of the route contain twenty-four thousand (24,000) or more Business Lines or three (3) or more fiber-based collocators.
- 5.8.1.3 The Master List of Unimpaired Wire Centers or AT&T's List of Unimpaired Wire Centers, as described in Section 1.8, sets forth the list of wire centers meeting the criteria set forth in Section 5.8.1.2.1 above as of March 11, 2005.
- 5.8.1.4 Once any wire center exceeds either of the thresholds set forth in Section 5.8.1.2.1 above, no future Dark Fiber Transport unbundling will be required in that wire center.
- 5.8.1.5 <u>Modifications and Updates to the Wire Center List and Subsequent Transition Periods</u>
- 5.8.1.5.1 In the event AT&T identifies additional wire centers that meet the criteria set forth in Section 5.8.1.2.1 above, but that were not included in the Master List of Unimpaired Wire Centers or AT&T's List of Unimpaired Wire Centers, AT&T shall include such additional wire centers in a CNL. Each such list of additional wire centers shall be considered a "Subsequent Wire Center List". AT&T will follow any notification procedures in applicable Commission orders.
- 5.8.1.5.2 Swiftel, LLC shall have thirty (30) business days to dispute the additional wire centers listed on AT&T's CNL. Absent such dispute, effective thirty (30) business days after the date of an AT&T CNL providing a Subsequent Wire Center List, AT&T shall not be required to provide unbundled access to Dark Fiber Transport, as applicable, in such additional wire center(s), except pursuant to the self-certification process as set forth in Section 1.8 of this Attachment.
- 5.8.1.5.3 For purposes of Section 5.8.1.5 above, AT&T shall make available Dark Fiber Transport that was in service for Swiftel, LLC in a wire center on the Subsequent Wire Center List as of the thirtieth (30) business day after the date of AT&T's CNL identifying the Subsequent Wire Center List (Subsequent Embedded Base) until one hundred eighty (180) days after the thirtieth (30<sup>th</sup>) business day from the date of AT&T's CNL identifying the Subsequent Wire Center List (Subsequent Transition Period).
- 5.8.1.5.4 The rates set forth in Exhibit B shall apply to the Subsequent Embedded Base during the Subsequent Transition Period.

- 5.8.1.5.5 No later than one hundred eighty (180) days from AT&T's CNL identifying the Subsequent Wire Center List, Swiftel, LLC shall submit an LSR(s) or spreadsheet(s) as applicable, identifying the Subsequent Embedded Base of circuits to be disconnected or converted to other AT&T services.
- 5.8.1.5.6 In the case of disconnection, the applicable disconnect charges set forth in this Agreement shall apply.
- 5.8.1.5.6.1 If Swiftel, LLC fails to submit the LSR(s) or spreadsheet(s) for all of its Subsequent Embedded Base by one hundred eighty (180) days after the date of AT&T's CNL identifying the Subsequent Wire Center List, AT&T will identify Swiftel, LLC's remaining Subsequent Embedded Base, if any, and will transition such circuits to the equivalent tariffed AT&T service(s), or in the case of Georgia, to the equivalent 271 service set forth in Exhibit 1.
- 5.8.1.5.6.2 In the states of Florida, Mississippi and South Carolina, those circuits identified and transitioned by AT&T shall be subject to the applicable disconnect charges as set forth in this Agreement and the full nonrecurring charges for installation of the equivalent tariffed AT&T service as set forth in AT&T's tariffs. In the states of Alabama, Georgia and South Carolina, those circuits identified and transitioned by AT&T shall be subject to the applicable switch-as-is rates set forth in Exhibit A of Attachment 2. In the state of Louisiana, those circuits identified and transitioned by AT&T shall be subject to the full nonrecurring charges for installation of the equivalent tariffed AT&T service as set forth in AT&T's tariffs.
- 5.8.1.5.6.3 For Subsequent Embedded Base circuits converted pursuant to Section 5.8.1.5.5 above or transitioned pursuant to Section 5.8.1.5.6.1 above, the applicable recurring tariff charges shall apply as of the earlier of the date each circuit is converted or transitioned, as applicable, or the first day after the end of the Subsequent Transition Period.

#### 5.9 Rearrangements

- 5.9.1 A request to move a working Swiftel, LLC Dedicated Transport circuit or a Combination including Dedicated Transport from one connecting facility assignment (CFA) to another CFA in the same AT&T Central Office (Change in CFA), shall not constitute the establishment of new service. The applicable Rearrangement rates for the Change in CFA are set forth in Exhibit A.
- A request to reterminate one end of a Dedicated Transport facility that is not a Change in CFA and thus results in retermination in a different AT&T Central Office (Retermination) shall constitute disconnection of existing service and the establishment of new service. Disconnect charges and full nonrecurring charges for establishment of service, as set forth in Exhibit A, shall apply.

Version: 2007 Standard ICA

- 5.9.3 Upon request of Swiftel, LLC, AT&T shall project manage the Change in CFA or Retermination of Dedicated Transport and Combinations that include Dedicated Transport as described in Sections 5.9.1 and 5.9.2 above and Swiftel, LLC may request OC-TS for such orders.
- AT&T shall accept a LOA between Swiftel, LLC and another carrier that will allow Swiftel, LLC, in connection with a Change in CFA or Retermination, to connect Dedicated Transport or a Combination that includes Dedicated Transport, via a CFA, to the other carrier's collocation space or to another carrier's Multiplexer.

## 6 Automatic Location Identification/Data Management System (ALI/DMS)

- 6.1 911 and E911 Databases
- 6.1.1 AT&T shall provide Swiftel, LLC with nondiscriminatory access to 911 and E911 databases on an unbundled basis, in accordance with 47 C.F.R. § 51.319 (f).
- 6.1.2 The ALI/DMS database contains end user information (including name, address, telephone information, and sometimes special information from the local service provider or end user) used to determine to which PSAP to route the call. The ALI/DMS database is used to provide enhanced routing flexibility for E911. Swiftel, LLC will be required to provide the AT&T 911 database vendor daily service order updates to E911 database in accordance with Section 6.2.1 below.
- 6.2 <u>Technical Requirements</u>
- AT&T's 911 database vendor shall provide Swiftel, LLC the capability of providing updates to the ALI/DMS database through a specified electronic interface. Swiftel, LLC shall contact AT&T's 911 database vendor directly to request interface. Swiftel, LLC shall provide updates directly to AT&T's 911 database vendor on a daily basis. Updates shall be the responsibility of Swiftel, LLC and AT&T shall not be liable for the transactions between Swiftel, LLC and AT&T's 911 database vendor.
- 6.2.2 It is Swiftel, LLC's responsibility to retrieve and confirm statistical data and to correct errors obtained from AT&T's 911 database vendor on a daily basis. All errors will be assigned a unique error code and the description of the error and the corrective action is described in the CLEC Users Guide for Facility Based Providers that is found on the AT&T Interconnection Web site.
- 6.2.3 Swiftel, LLC shall conform to the AT&T standards as described in the CLEC Users Guide to E911 for Facilities Based Providers that is located on the AT&T Interconnection Web site.

Version: 2007 Standard ICA

- 6.2.4 Stranded Unlocks are defined as end user records in AT&T's ALI/DMS database that have not been migrated for over ninety (90) days to Swiftel, LLC, as a new provider of local service to the end user. Stranded Unlocks are those end user records that have been "unlocked" by the previous local exchange carrier that provided service to the end user and are open for Swiftel, LLC to assume responsibility for such records.
- 6.2.4.1 Based upon end user record ownership information available in the NPAC database, AT&T shall provide a Stranded Unlock annual report to Swiftel, LLC that reflects all Stranded Unlocks that remain in the ALI/DMS database for over ninety (90) days. Swiftel, LLC shall review the Stranded Unlock report, identify its end user records and request to either delete such records or migrate the records to Swiftel, LLC within two (2) months following the date of the Stranded Unlock report provided by AT&T. Swiftel, LLC shall reimburse AT&T for any charges AT&T's database vendor imposes on AT&T for the deletion of Swiftel, LLC's records.
- 6.3 <u>911 PBX Locate Service®</u>. 911 PBX Locate Service is comprised of a database capability and a separate transport component.
- 6.3.1 <u>Description of Product.</u> The transport component provides a dedicated trunk path from a Private Branch Exchange (PBX) switch to the appropriate AT&T 911 tandem.
- 6.3.1.1 The database capability allows Swiftel, LLC to offer an E911 service to its PBX end users that identifies to the PSAP the physical location of the Swiftel, LLC PBX 911 end user station telephone number for the 911 call that is placed by the end user.
- 6.3.2 Swiftel, LLC may order either the database capability or the transport component as desired or Swiftel, LLC may order both components of the service.
- 6.3.3 <u>911 PBX Locate Database Capability.</u> Swiftel, LLC's end user or Swiftel, LLC's end user's database management agent (DMA) must provide the end user PBX station telephone numbers and corresponding address and location data to AT&T's 911 database vendor. The data will be loaded and maintained in AT&T's ALI database.
- 6.3.4 Ordering, provisioning, testing and maintenance shall be provided by Swiftel, LLC pursuant to the 911 PBX Locate Marketing Service Description (MSD) that is located on the AT&T Interconnection Web site.
- 6.3.5 Swiftel, LLC's end user, or Swiftel, LLC's end user DMA must provide ongoing updates to AT&T's 911 database vendor within a commercially reasonable timeframe of all PBX station telephone number adds, moves and deletions. It will

be the responsibility of Swiftel, LLC to ensure that the end user or DMA maintain the data pertaining to each end user's extension managed by the 911 PBX Locate Service product. Swiftel, LLC should not submit telephone number updates for specific PBX station telephone numbers that are submitted by Swiftel, LLC's end user, or Swiftel, LLC's end user DMA under the terms of 911 PBX Locate product.

- 6.3.5.1 Swiftel, LLC must provision all PBX station numbers in the same LATA as the E911 tandem.
- 6.3.6 Swiftel, LLC agrees to release, indemnify, defend and hold harmless AT&T from any and all loss, claims, demands, suits, or other action, or any liability whatsoever, whether suffered, made, instituted or asserted by Swiftel, LLC's end user or by any other party or person, for any personal injury to or death of any person or persons, or for any loss, damage or destruction of any property, whether owned by Swiftel, LLC or others, or for any infringement or invasion of the right of privacy of any person or persons, caused or claimed to have been caused, directly or indirectly, by the installation, operation, failure to operate, maintenance, removal, presence, condition, location or use of PBX Locate Service features or by any services which are or may be furnished by AT&T in connection therewith, including but not limited to the identification of the telephone number, address or name associated with the telephone used by the party or parties accessing 911 services using 911 PBX Locate Service hereunder, except to the extent caused by AT&T's gross negligence or wilful misconduct. Swiftel, LLC is responsible for assuring that its authorized end users comply with the provisions of these terms and that unauthorized persons do not gain access to or use the 911 PBX Locate Service through user names, passwords, or other identifiers assigned to Swiftel, LLC's end user or DMA pursuant to these terms. Specifically, Swiftel, LLC's end user or DMA must keep and protect from use by any unauthorized individual identifiers, passwords, and any other security token(s) and devices that are provided for access to this product.
- 6.3.7 Swiftel, LLC may only use AT&T PBX Locate Service solely for the purpose of validating and correcting 911 related data for Swiftel, LLC's end users' telephone numbers for which it has direct management authority.
- 6.3.8 <u>911 PBX Locate Transport Component.</u> The 911 PBX Locate Service transport component requires Swiftel, LLC to order a CAMA type dedicated trunk from Swiftel, LLC's end user premise to the appropriate AT&T 911 tandem pursuant to the following provisions.
- Except as otherwise set forth below, a minimum of two (2) end user specific, dedicated 911 trunks are required between the Swiftel, LLC's end user premise and the AT&T 911 tandem as described in AT&T's TR 73576 and in accordance with the 911 PBX Locate Marketing Service Description located on the AT&T

Version: 2Q07 Standard ICA

Interconnection Web site. Swiftel, LLC is responsible for connectivity between the end user's PBX and Swiftel, LLC's switch or POP location. Swiftel, LLC will then order 911 trunks from their switch or POP location to the AT&T 911 tandem. The dedicated trunks shall be, at a minimum, DS0 level trunks configured as part of a digital interface (delivered over a Swiftel, LLC purchased DS1 facility that hands off at a DS1 or higher level digital or optical interface). Swiftel, LLC is responsible for ensuring that the PBX switch is capable of sending the calling station's Direct Inward Dial (DID) telephone number to the AT&T 911 tandem in a specified Multi-frequency (MF) Address Signaling Protocol. If the PBX switch supports Primary Rate ISDN (PRI) and the calling stations are DID numbers, then the 911 call can be transmitted using PRI, and there will be no requirement for the PBX Locate Transport component.

- 6.3.9 Ordering and Provisioning. Swiftel, LLC will submit an Access Service Request (ASR) to AT&T to order a minimum of two (2) end user specific 911 trunks from its switch or POP location to the AT&T 911 tandem.
- 6.3.9.1 Testing and maintenance shall be provided by Swiftel, LLC pursuant to the 911 PBX Locate Marketing Service description that is located on the AT&T Interconnection Web site.
- Rates. Rates for the 911 PBX Locate Service database component are set forth in Exhibit A. Trunks and facilities for 911 PBX Locate transport component may be ordered by Swiftel, LLC pursuant to the terms and conditions set forth in Attachment 3.

# 7 White Pages Listings

- 7.1 AT&T shall provide Swiftel, LLC and its customers access to white pages directory listings under the following terms:
- 7.1.1 <u>Listings.</u> Swiftel, LLC shall provide all new, changed and deleted listings on a timely basis and AT&T or its agent will include Swiftel, LLC residential and business customer listings in the appropriate White Pages (residential and business) or alphabetical directories in the geographic areas covered by this Agreement. Directory listings will make no distinction between Swiftel, LLC and AT&T customers. Swiftel, LLC shall provide listing information in accordance with the procedures set forth in The AT&T Business Rules for Local Ordering found at AT&T's Interconnection Services Web site.
- 7.1.2 <u>Unlisted/Non-Published Customers.</u> Swiftel, LLC will be required to provide to AT&T the names, addresses and telephone numbers of all Swiftel, LLC customers who wish to be omitted from directories. Unlisted/Non-Published listings will be subject to the rates as set forth in AT&T's GSST and shall not be subject to wholesale discount.

Version: 2007 Standard ICA

- 7.1.3 Inclusion of Swiftel, LLC Customers in Directory Assistance Database. AT&T will include and maintain Swiftel, LLC customer listings in AT&T's DA databases. Swiftel, LLC shall provide such Directory Assistance listings to AT&T at no charge.
- 7.1.4 <u>Listing Information Confidentiality.</u> AT&T will afford Swiftel, LLC's directory listing information the same level of confidentiality that AT&T affords its own directory listing information.
- 7.1.5 Additional and Designer Listings. Additional and designer listings will be offered by AT&T at tariffed rates as set forth in AT&T's GSST and shall not be subject to the wholesale discount.
- 7.1.6 Rates. So long as Swiftel, LLC provides listing information to AT&T as set forth in Section 7.1.2 above, AT&T shall provide to Swiftel, LLC one (1) basic White Pages directory listing per Swiftel, LLC customer at no charge other than applicable service order charges as set forth in AT&T's tariffs. Except in the case of a LSR submitted solely to port a number from AT&T, if such listing is requested on the initial LSR associated with the request for services, a single manual service order charge or electronic service order charge, as appropriate, as described in Attachment 6, will apply to both the request for service and the request for the directory listing. Where a subsequent LSR is placed solely to request a directory listing, or is placed to port a number and request a directory listing, separate service order charges as set forth in AT&T's tariffs shall apply, as well as the manual service order charge or the electronic service order charge, as appropriate, as described in Attachment 6.
- 7.2 <u>Directories.</u> AT&T or its agent shall make available White Pages directories to Swiftel, LLC customer at no charge or as specified in a separate agreement between Swiftel, LLC and AT&T's agent.
- 7.3 Procedures for submitting Swiftel, LLC Subscriber Listing Information (SLI) are found in The AT&T Business Rules for Local Ordering found at AT&T's Interconnection Services Web site.
- 7.3.1 Swiftel, LLC authorizes AT&T to release all Swiftel, LLC SLI provided to AT&T by Swiftel, LLC to qualifying third parties. Such Swiftel, LLC SLI shall be intermingled with AT&T's own customer listings and listings of any other CLEC that has authorized a similar release of SLI.
- 7.3.2 No compensation shall be paid to Swiftel, LLC for AT&T's receipt of Swiftel, LLC SLI, or for the subsequent release to third parties of such SLI. In addition, to the extent AT&T incurs costs to modify its systems to enable the release of Swiftel, LLC's SLI, or costs on an ongoing basis to administer the release of Swiftel, LLC SLI, Swiftel, LLC shall pay to AT&T its proportionate share of the

reasonable costs associated therewith. At any time that costs may be incurred to administer the release of Swiftel, LLC's SLI, Swiftel, LLC will be notified. If Swiftel, LLC does not wish to pay its proportionate share of these reasonable costs, Swiftel, LLC may instruct AT&T that it does not wish to release its SLI to independent publishers, and Swiftel, LLC shall amend this Agreement accordingly. Swiftel, LLC will be liable for all costs incurred until the effective date of the agreement.

- 7.3.3 Neither AT&T nor any agent shall be liable for the content or accuracy of any SLI provided by Swiftel, LLC under this Agreement. Swiftel, LLC shall indemnify, except to the extent caused by AT&T's gross negligence or willful misconduct, hold harmless and defend AT&T and its agents from and against any damages, losses, liabilities, demands, claims, suits, judgments, costs and expenses (including but not limited to reasonable attorneys' fees and expenses) arising from AT&T's tariff obligations or otherwise and resulting from or arising out of any third party's claim of inaccurate Swiftel, LLC listings or use of the SLI provided pursuant to this Agreement. AT&T may forward to Swiftel, LLC any complaints received by AT&T relating to the accuracy or quality of Swiftel, LLC listings.
- 7.3.4 Listings and subsequent updates will be released consistent with AT&T system changes and/or update scheduling requirements.

Version: 2Q07 Standard ICA

UNBU	NDLE	D NETWORK ELEMENTS - Florida												Att: 2 Exh: A			
CATEGORY		RATE ELEMENTS	Interim	Zone	BCS	usoc	RATES(\$)					Svc Order Submitted Elec per LSR		Incremental Charge - Manual Svc Order vs. Electronic- 1st	Incremental Charge - Manual Svc Order vs.	Incremental Charge - Manual Svc Order vs. Electronic- Disc 1st	Incrementa Charge - Manual Svo Order vs. Electronic Disc Add'l
							Rec	Nonre First	curring Add'I	Nonrecurring First	Disconnect Add'l	SOMEC	SOMAN	OSS SOMAN	Rates(\$)	SOMAN	SOMAN
								7.4									
		one" shown in the sections for stand-alone loops or loops as par			tion refers to Geograp	phically Deav	eraged UNE Zo	nes. To view 0	Seographically	Deaveraged UN	NE Zone Design	nations by Ce	entral Office,	refer to interr	net Website:		
		ww.interconnection.bellsouth.com/become_a_clec/html/interco	nnection	n.htm								1	1				1
OPERA	I IONS S	SUPPORT SYSTEMS (OSS) - "REGIONAL RATES"															
	NOTE:	(1) CLEC should contact its contract negotiator if it prefers the "	state sp	ecific"	OSS charges as orde	red by the S	tate Commissio	ns. The OSS o	harges current	ly contained in	this rate exhibi	t are the AT	T "regional	" service orde	ring charges.	CLEC may el	ect either ti
	state sp	pecific Commission ordered rates for the service ordering charge	es, or Cl	LEC ma	y elect the regional s	ervice orderi	ng charge, how	ever, CLEC car	not obtain a n	nixture of the to	vo regardless i	f CLEC has a	interconne	ction contract	established in	each of the 9	states.
		(2) Any element that can be ordered electronically will be billed															
		electronically at present per the LOH, the listed SOMEC rate in bill when it submits an LSR to AT&T.	this cate	egory re	enects the charge tha	would be b	illed to a CLEC	once electronic	ordering capai	ollities come on	-line for that ele	ement. Otne	rwise, the it	ianuai orderin	g cnarge, SUN	tan, will be ap	piled to a
		OSS - Electronic Service Order Charge. Per Local Service															
		Request (LSR) - UNE Only				SOMEC		3.50	0.00	3.50	0.00						
		OSS - Manual Service Order Charge, Per Local Service Request								,							
INFOF	DV/ICE I	(LSR) - UNE Only DATE ADVANCEMENT CHARGE				SOMAN		11.90	0.00	1.83	0.00						-
		The Expedite charge will be maintained commensurate with Be	diSouth'	e FCC	No 1 Tariff Section 5	ae annlicahl											
- 1		The Expedite officings will be financially confined and with be			UAL, UEANL, UCL,	ас арричаел											
					UEF, UDF, UEQ,												
					UDL, UENTW, UDN,												
					UEA, UHL, ULC,												
					USL, U1T12, U1T48, U1TD1, U1TD3,												
					U1TDX, U1TO3,												
					U1TS1, U1TVX,												
					UC1BC, UC1BL,												
					UC1CC, UC1CL,												
					UC1DC, UC1DL,												
					UC1EC, UC1EL, UC1FC, UC1FL,												
					UC1GC, UC1GL,												
					UC1HC, UC1HL,												
					UDL12, UDL48,												
					UDLO3, UDLSX,												
					UE3, ULD12,												
					ULD48, ULDD1,												
					ULDD3, ULDDX, ULDO3, ULDS1,												
					ULDVX, UNC1X.												
					UNC3X, UNCDX,												
					UNCNX, UNCSX,												
					UNCVX, UNLD1,												
					UNLD3, UXTD1, UXTD3, UXTS1,												
					U1TUC, U1TUD,												
					U1TUB,												
		UNE Expedite Charge per Circuit or Line Assignable USOC, per			U1TUA,NTCVG,			100000									
DD		Day			NTCUD, NTCD1	SDASP		200.00		-	-						<del></del>
KUER		CATION CHARGE Order Modification Charge (OMC)	_					26.21	0.00	0.00	0.00	_					
_		Order Modification Charge (OMC)  Order Modification Additional Dispatch Charge (OMCAD)						150.00	0.00	0.00							
	DLED E	XCHANGE ACCESS LOOP															
	2-WIRE	ANALOG VOICE GRADE LOOP															
		2-Wire Analog Voice Grade Loop - Service Level 1- Zone 1		1	UEANL	UEAL2	10.69	49.57	22.83	25.62	6.57						
$\rightarrow$		2-Wire Analog Voice Grade Loop - Service Level 1- Zone 2		3	UEANL UEANL	UEAL2 UEAL2	15.20 26.97	49.57 49.57	22.83 22.83	25.62 25.62	6.57 6.57						
-+		2-Wire Analog Voice Grade Loop - Service Level 1- Zone 3 2-Wire Analog Voice Grade Loop - Service Level 1- Zone 1		1	UEANL	UEASL	10.69	49.57	22.83	25.62							
		2-Wire Analog Voice Grade Loop - Service Level 1- Zone 2		2	UEANL	UEASL	15.20	49.57	22.83	25.62							
		2-Wire Analog Voice Grade Loop - Service Level 1- Zone 3		3	UEANL	UEASL	26.97	49.57	22.83	25.62	6.57			-			
		Tag Loop at End User Premise			UEANL	URETL		8.93	0.88								$\perp$
		Loop Testing - Basic 1st Half Hour		_	UEANL	URET1		77.09	0.00		-						<del></del>
$\rightarrow$		Loop Testing - Basic Additional Half Hour  Manual Order Coordination for UVL-SL1s (per loop)			UEANL UEANL	URETA UEAMC		33.12 9.00	33.12 9.00		1						$\vdash$
		Order Coordination for Specified Conversion Time for UVL-SL1			want of the	O LA MINO		5.00	0.00								
- 1		(per LSR)	1	1	UEANL	OCOSL	I	23.02		1	1						1

Version: 2Q07 Std ICA 04/26/07

UNBUNDL	ED NETWORK ELEMENTS - Florida												Att: 2 Exh: A			
CATEGORY	RATE ELEMENTS	Interim	Zone	BCS	USOC			RATES(\$)			Svc Order Submitted Elec per LSR	Svc Order Submitted Manually per LSR	Incremental Charge - Manual Svc Order vs. Electronic- 1st	Incremental Charge - Manual Svc Order vs. Electronic- Add'I	Incremental Charge - Manual Svc Order vs. Electronic- Disc 1st	Charge -
						Rec	Nonrec		Nonrecurring					Rates(\$)		
						rece	First	Add'I	First	Add'l	SOMEC	SOMAN	SOMAN	SOMAN	SOMAN	SOMAN
	Unbundled Non-Design Voice Loop, billing for AT&T providing make-up (Engineering Information - E.l.)			UEANL	UEANM		13.49									
	Unbundled Loop Service Rearrangement, change in loop facility, per circuit			UEANL	UREWO		15.78	8.94	25.62	6.57						
	Bulk Migration, per 2 Wire Voice Loop-SL1			UEANL	UREPN		49.57	22.83	25.62	6.57						
	Bulk Migration Order Coordination, per 2 Wire Voice Loop-SL1			UEANL	UREPM		9.00	9.00								
2-WIR	E Unbundled COPPER LOOP															
	2-Wire Unbundled Copper Loop - Non-Designed Zone 1		1	UEQ	UEQ2X	7.69	44.98	20.90	24.88	6.45						
	2 Wire Unbundled Copper Loop - Non-Designed - Zone 2		2	UEQ	UEQ2X	10.92	44.98	20.90	24.88	6.45						
	2 Wire Unbundled Copper Loop - Non-Designed - Zone 3		3	UEQ	UEQ2X	19.38	44.98	20.90	24.88	6.45						
	Tag Loop at End User Premise			UEQ	URETL		8.93	0.88								
	Loop Testing - Basic 1st Half Hour			UEQ	URET1		48.65	0.00								
	Loop Testing - Basic Additional Half Hour			UEQ	URETA		23.95	23.95								
	Manual Order Coordination 2 Wire Unbundled Copper Loop - Non-															
	Designed (per loop)  Unbundled Copper Loop - Non-Design, billing for AT&T providing			UEQ	USBMC		9.00	9.00	10							
	make-up (Engineering Information - E.I.)			UEQ	UEQMU		13.49									
	Unbundled Loop Service Rearrangement, change in loop facility,			LIFO	LIDEWO		44.07	7.40	04.00	0.45						
	per circuit			UEQ	UREWO		14.27	7.43	24.88	6.45						
	Bulk Migration, per 2 Wire UCL-ND  Bulk Migration Order Coordination, per 2 Wire UCL-ND			UEQ UEQ	UREPM		44.98 9.00	20.90 9.00	24.88	6.45						-
IBUNDI ED	EXCHANGE ACCESS LOOP			UEQ	UKEPM		9.00	9.00								
	E ANALOG VOICE GRADE LOOP															
Z-WIK	2-Wire Analog Voice Grade Loop - Service Level 2 w/Loop or															
	Ground Start Signaling - Zone 1		1	UEA	UEAL2	12.24	135.75	82.47	63.53	12.01						
	2-Wire Analog Voice Grade Loop - Service Level 2 w/Loop or Ground Start Signaling - Zone 2		2	UEA	UEAL2	17.40	135.75	82.47	63.53	12.01						
	2-Wire Analog Voice Grade Loop - Service Level 2 w/Loop or Ground Start Signaling - Zone 3		3	UEA	UEAL2	30.87	135.75	82.47	63.53	12.01						
	2-Wire Analog Voice Grade Loop - Service Level 2 w/Reverse			1-21	0.00	F.O (1)										
_	Battery Signaling - Zone 1  2-Wire Analog Voice Grade Loop - Service Level 2 w/Reverse		1	UEA	UEAR2	12.24	135.75	82.47	63.53	12.01						
	Battery Signaling - Zone 2		2	UEA	UEAR2	17.40	135.75	82.47	63.53	12.01						
	2-Wire Analog Voice Grade Loop - Service Level 2 w/Reverse Battery Signaling - Zone 3		3	UEA	UEAR2	30.87	135.75	82.47	63.53	12.01						
	Switch-As-Is Conversion rate per UNE Loop, Single LSR, (per			LIEA	LIDEOL		0.00	0.00								
+	DS0) Switch-As-Is Conversion rate per UNE Loop, Spreadsheet, (per			UEA	URESL		8.98	8.98								
	DS0) Unbundled Loop Service Rearrangement, change in loop facility,			UEA	URESP		8.98	8.98	10.							
	per circuit			UEA	UREWO		87.71	36.35								
	Loop Tagging - Service Level 2 (SL2)			UEA	URETL		11.21	1.10								
	Bulk Migration, per 2 Wire Voice Loop-SL2			UEA	UREPN		135.75	82.47								
	Bulk Migration Order Coordination, per 2 Wire Voice Loop-SL2			UEA	UREPM		0.00	0.00								
4-WIR	E ANALOG VOICE GRADE LOOP															
	4-Wire Analog Voice Grade Loop - Zone 1		1	UEA	UEAL4	18.89	167.86	115.15	67.08	15.56						
	4-Wire Analog Voice Grade Loop - Zone 2		2	UEA	UEAL4	26.84	167.86	115.15	67.08	15.56						
	4-Wire Analog Voice Grade Loop - Zone 3		3	UEA	UEAL4	47.62	167.86	115.15	67.08	15.56						
	Switch-As-Is Conversion rate per UNE Loop, Single LSR, (per DS0)			UEA	URESL		8.98	8.98								
$\neg$	Switch-As-Is Conversion rate per UNE Loop, Spreadsheet, (per															
-	DS0) Unbundled Loop Service Rearrangement, change in loop facility,			UEA	URESP		8.98	8.98	1							
2 14//0	per circuit E ISDN DIGITAL GRADE LOOP			UEA	UREWO		87.71	36.35								
2-WIR	2-Wire ISDN Digital Grade Loop - Zone 1		1	UDN	U1L2X	19.28	147.69	94.41	62.23	10.71						
_	2-Wire ISDN Digital Grade Loop - Zone 1  2-Wire ISDN Digital Grade Loop - Zone 2		2	UDN	U1L2X	27.40	147.69	94.41	62.23	10.71						
_	2-Wire ISDN Digital Grade Loop - Zone 2  2-Wire ISDN Digital Grade Loop - Zone 3	_	3	UDN	U1L2X	48.62	147.69	94.41	62.23	10.71						<del></del>
	Unbundled Loop Service Rearrangement, change in loop facility,		3	CDIN	UILZA	40.02	141.09	34.41	02.23	10.71						
0.1477	per circuit	TIDI E :	OOR	UDN	UREWO		91.61	44.15								
2-WIR	E ASYMMETRICAL DIGITAL SUBSCRIBER LINE (ADSL) COMPA  2 Wire Unbundled ADSL Loop including manual service inquiry &	IBLEL	JUP													

ONRONDI	LED NETWORK ELEMENTS - Florida												Att: 2 Exh: A			
CATEGORY	RATE ELEMENTS	Interim	Zone	BCS	usoc			RATES(\$)				Svc Order Submitted Manually per LSR	Incremental Charge - Manual Svc Order vs. Electronic- 1st	Incremental Charge - Manual Svc Order vs. Electronic- Add'l	Incremental Charge - Manual Svc Order vs. Electronic- Disc 1st	Incrementa Charge - Manual Sv Order vs. Electronic Disc Add'
						Rec	Nonre		Nonrecurring					Rates(\$)		
						Kec	First	Add'I	First	Add'l	SOMEC	SOMAN	SOMAN	SOMAN	SOMAN	SOMAN
	2 Wire Unbundled ADSL Loop including manual service inquiry & facility reservation - Zone 2		2	UAL	UAL2X	11.80	149.53	103,85	75.05	15.63						
	2 Wire Unbundled ADSL Loop including manual service inquiry &			OAL	UALZA	11.00	149.55	103.03	15.05	15.63						
	facility reservation - Zone 3		3	UAL	UAL2X	20.94	149.53	103.85	75.05	15.63						
	2 Wire Unbundled ADSL Loop without manual service inquiry &				771 FEET /			12000	128166							
	facility reservaton - Zone 1  2 Wire Unbundled ADSL Loop without manual service inquiry &	-	1	UAL	UAL2W	8.30	124.83	71.12	60.64	9.12						
	facility reservation - Zone 2		2	UAL	UAL2W	11.80	124.83	71.12	60.64	9.12						
	2 Wire Unbundled ADSL Loop without manual service inquiry &															
	facility reservaton - Zone 3		3	UAL	UAL2W	20.94	124.83	71.12	60.64	9.12						
	Unbundled Loop Service Rearrangement, change in loop facility, per circuit			UAL	UREWO		86.19	40.39								
2-WI	RE HIGH BIT RATE DIGITAL SUBSCRIBER LINE (HDSL) COMPAT	TIBLE LO	OOP	JOAL	OKEWO		00.19	40.55					l .			
	2 Wire Unbundled HDSL Loop including manual service inquiry &															
	facility reservation - Zone 1		1	UHL	UHL2X	7.22	159.09	113.41	75.05	15.63						
	2 Wire Unbundled HDSL Loop including manual service inquiry & facility reservation - Zone 2		2	UHL	UHL2X	10.26	159.09	113.41	75.05	15.63						
	2 Wire Unbundled HDSL Loop including manual service inquiry &			OTIL	OTILZX	10.20	159.09	113.41	13.03	15.65						
	facility reservation - Zone 3		3	UHL	UHL2X	18.21	159.09	113.41	75.05	15.63						
	2 Wire Unbundled HDSL Loop without manual service inquiry and					= 00	101.10		00.04	0.40						
	facility reservation - Zone 1  2 Wire Unbundled HDSL Loop without manual service inquiry and		1	UHL	UHL2W	7.22	134.40	80.69	60.64	9.12						
	facility reservation - Zone 2		2	UHL	UHL2W	10.26	134.40	80.69	60.64	9.12						
	2 Wire Unbundled HDSL Loop without manual service inquiry and															
	facility reservation - Zone 3		3	UHL	UHL2W	18.21	134.40	80.69	60.64	9.12						
	Unbundled Loop Service Rearrangement, change in loop facility, per circuit			UHL	UREWO		86.12	40.39								
4-WI	RE HIGH BIT RATE DIGITAL SUBSCRIBER LINE (HDSL) COMPAT	IBLE LO	OOP	OTIL	DILLING		00. IZ	10.00					ı			
	4 Wire Unbundled HDSL Loop including manual service inquiry and			Sec.			-		1000							
	facility reservation - Zone 1		1	UHL	UHL4X	10.86	193.31	138.98	77.15	12.61						
	4-Wire Unbundled HDSL Loop including manual service inquiry and facility reservation - Zone 2		2	UHL	UHL4X	15.44	193.31	138.98	77.15	12.61						
	4-Wire Unbundled HDSL Loop including manual service inquiry and	1		OTIL	OTILIA	10.44	100.01	100.00	11.10	12.01						
	facility reservation - Zone 3		3	UHL	UHL4X	27.39	193.31	138.98	77.15	12.61						
	4-Wire Unbundled HDSL Loop without manual service inquiry and			UHL	LILII ANA	40.00	400.00	445.47	62.74	44.00						
	facility reservation - Zone 1  4-Wire Unbundled HDSL Loop without manual service inquiry and		1	UHL	UHL4W	10.86	168.62	115.47	62.14	11.22						
	facility reservation - Zone 2		2	UHL	UHL4W	15.44	168.62	115.47	62.74	11.22						
	4-Wire Unbundled HDSL Loop without manual service inquiry and															
	facility reservation - Zone 3		3	UHL	UHL4W	27.39	168.62	115.47	62.74	11.22						
	Unbundled Loop Service Rearrangement, change in loop facility, per circuit			UHL	UREWO		86.12	40.39								
4-WI	RE DS1 DIGITAL LOOP															
	4-Wire DS1 Digital Loop - Zone 1			USL	USLXX	70.74	313.75	181.48	61.22							
	4-Wire DS1 Digital Loop - Zone 2		2	USL	USLXX	100.54 178.39	313.75	181.48	61.22	13.53						
	4-Wire DS1 Digital Loop - Zone 3 Switch-As-Is Conversion rate per UNE Loop, Single LSR, (per		3	USL	USLXX	178.39	313.75	181.48	61.22	13.53						
	DS1)			USL	URESL		8.98	8.98								
	Switch-As-Is Conversion rate per UNE Loop, Spreadsheet, (per															
	DS1) Unbundled Loop Service Rearrangement, change in loop facility,			USL	URESP		8.98	8.98								
	per circuit			USL	UREWO		101.07	43.04								
4-WI	RE 19.2, 56 OR 64 KBPS DIGITAL GRADE LOOP															
	4 Wire Unbundled Digital Loop 2.4 Kbps - Zone 1			UDL	UDL2X	22.20	161.56	108.85	67.08	15.56						
	4 Wire Unbundled Digital Loop 2.4 Kbps - Zone 2			UDL	UDL2X	31.56	161.56	108.85	67.08	15.56						
	4 Wire Unbundled Digital Loop 2.4 Kbps - Zone 3 4 Wire Unbundled Digital Loop 4.8 Kbps - Zone 1	-		UDL	UDL2X UDL4X	55.99 22.20	161.56 161.56	108.85 108.85	67.08 67.08	15.56 15.56						-
	4 Wire Unbundled Digital Loop 4.8 Kbps - Zone 1		-	UDL	UDL4X	31.56	161.56	108.85	67.08	15.56						
	4 Wire Unbundled Digital Loop 4.8 Kbps - Zone 3			UDL	UDL4X	55.99	161.56	108.85	67.08	15.56						
	4 Wire Unbundled Digital Loop 9.6 Kbps - Zone 1		1	UDL	UDL9X	22.20	161.56	108.85	67.08	15.56						
	4 Wire Unbundled Digital Loop 9.6 Kbps - Zone 2		2	UDL	UDL9X	31.56	161.56	108.85	67.08	15.56						
	4 Wire Unbundled Digital Loop 9.6 Kbps - Zone 3		3	UDL	UDL9X UDL19	55.99 22.20	161.56 161.56	108.85 108.85	67.08 67.08	15.56 15.56						
	4 Wire Unbundled Digital 19.2 Kbps - Zone 1															

UNBUNDLE	D NETWORK ELEMENTS - Florida												Att: 2 Exh: A			
CATEGORY	RATE ELEMENTS	Interim	Zone	BCS	usoc			RATES(\$)			Svc Order Submitted Elec per LSR	Svc Order Submitted Manually per LSR	Incremental Charge - Manual Svc Order vs. Electronic-	Incremental Charge - Manual Svc Order vs. Electronic-	Incremental Charge - Manual Svc Order vs. Electronic-	Charge - Manual Svo Order vs. Electronic-
													1st	Add'I	Disc 1st	Disc Add'l
						Rec	Nonrec First		Nonrecurring First	Disconnect Add'I	SOMEC	SOMAN	SOMAN	Rates(\$) SOMAN	SOMAN	SOMAN
	4 Wire Unbundled Digital 19.2 Kbps - Zone 3		3	UDL	UDL19	55,99	161.56	Add'I 108.85	67.08	15.56	SOMEC	SUMAN	SUMAN	SUMAN	SOWIAN	SUMAN
	4 Wire Unbundled Digital Loop 56 Kbps - Zone 1			UDL	UDL56	22.20	161.56	108.85	67.08	15.56						
	4 Wire Unbundled Digital Loop 56 Kbps - Zone 2			UDL	UDL56	31.56	161.56	108.85	67.08	15.56						
	4 Wire Unbundled Digital Loop 56 Kbps - Zone 3			UDL	UDL56	55.99	161.56	108.85	67.08	15.56						ſ
	4 Wire Unbundled Digital Loop 64 Kbps - Zone 1		1	UDL	UDL64	22.20	161.56	108.85	67.08	15.56						
	4 Wire Unbundled Digital Loop 64 Kbps - Zone 2			UDL	UDL64	31.56	161.56	108.85	67.08	15.56						(
	4 Wire Unbundled Digital Loop 64 Kbps - Zone 3		3	UDL	UDL64	55.99	161.56	108.85	67.08	15.56						
	Switch-As-Is Conversion rate per UNE Loop, Single LSR, (per															1
	DS0)			UDL	URESL		8.98	8.98								-
	Switch-As-Is Conversion rate per UNE Loop, Spreadsheet, (per DS0)			UDL	URESP		8.98	8.98								
	Unbundled Loop Service Rearrangement, change in loop facility,				111											1
	per circuit			UDL	UREWO		102.11	49.74								L
2-WIRE	Unbundled COPPER LOOP						1		I				1	1		
	2-Wire Unbundled Copper Loop-Designed including manual service inquiry & facility reservation - Zone 1		1	UCL	UCLPB	8.30	148.50	102.82	75.05	15.63						
	2-Wire Unbundled Copper Loop-Designed including manual						440.50	100.00		15.00						1
	service inquiry & facility reservation - Zone 2		2	UCL	UCLPB	11.80	148.50	102.82	75.05	15.63						<del></del>
	2 Wire Unbundled Copper Loop-Designed including manual service inquiry & facility reservation - Zone 3		3	UCL	UCLPB	20.94	148.50	102.82	75.05	15.63						1
	2-Wire Unbundled Copper Loop-Designed without manual service		3													
	inquiry and facility reservation - Zone 1  2-Wire Unbundled Copper Loop-Designed without manual service		1	UCL	UCLPW	8.30	123.81	70.09	60.64	9.12						
	inquiry and facility reservation - Zone 2		2	UCL	UCLPW	11.80	123.81	70.09	60.64	9.12						
	2-Wire Unbundled Copper Loop-Designed without manual service inquiry and facility reservation - Zone 3		3	UCL	UCLPW	20.94	123.81	70.09	60.64	9.12						İ
	CLEC to CLEC Conversion Charge without outside dispatch (UCL					20.04			00.0-7	0.12						
	-Des) Unbundled Loop Service Rearrangement, change in loop facility,			UCL	UREWO		97.21	42.47								<u> </u>
	per circuit			UCL	UCLMC		9.00	9.00								1
4-WIRE	COPPER LOOP															
	Wire Copper Loop-Designed including manual service inquiry     and facility reservation - Zone 1		1	UCL	UCL4S	11.83	177.87	132.76	77.15	17.73						ĺ
	4-Wire Copper Loop-Designed including manual service inquiry and facility reservation - Zone 2		2	UCL	UCL4S	16.81	177.87	132.76	77.15	17.73						
	4-Wire Copper Loop-Designed including manual service inquiry			OOL	UUL43	10.01	177.07	192.70	77.13	17.75						
	and facility reservation - Zone 3		3	UCL	UCL4S	29.82	177.87	132.76	77.15	17.73						1
	4-Wire Copper Loop-Designed without manual service inquiry and															
	facility reservation - Zone 1  4-Wire Copper Loop-Designed without manual service inquiry and		1	UCL	UÇL4W	11.83	153.18	100.03	62.74	11.22						
	facility reservation - Zone 2		2	UCL	UCL4W	16.81	153.18	100.03	62.74	11.22						-
1	4-Wire Copper Loop-Designed without manual service inquiry and		3	UCL	UCL4W	29.82	152 10	100.03	62.74	11.22						1
	facility reservation - Zone 3 Order Coordination for Unbundled Copper Loops (per loop)		3	UCL	UCLMC	29.02	153.18 9.00	9.00	02.14	11.22						<u> </u>
	Unbundled Loop Service Rearrangement, change in loop facility,			UCL	UCLIVIC		5.00	3.00								
	per circuit			UCL	UREWO		97.21	42.47								1
				UEA, UDN, UAL,												
	Order Coordination for Specified Conversion Time (per LSR)			UHL, UDL,USL	OCOSL		23.02									
Rearra	ngements															
	EEL to UNE-L Retermination, per 2 Wire Unbundled Voice Loop- SL2			UEA	UREEL		87.71	36.35								
																1
	EEL to UNE-L Retermination, per 4 Wire Unbundled Voice Loop			UEA	UREEL		87.71	36.35								-
	EEL to UNE-L Retermination, per 2 Wire ISDN Loop			UDN	UREEL		91.61	44.15								
	SSI to UNIS I Determination was 4 Miles Unbroadled Digital Language			UDL	HDEEL		400 44	49.74								1
	EEL to UNE-L Retermination, per 4 Wire Unbundled Digital Loop EEL to UNE-L Retermination, per 4 Wire Unbundled DS1 Loop		-	USL	UREEL		102.11 101.07	49.74								
UNE LOOP CO			1	USL	UKEEL	<del>                                     </del>	101.07	43.04								
	E ANALOG VOICE GRADE LOOP - COMMINGLING															
2	2-Wire Analog Voice Grade Loop - Service Level 2 w/Loop or Ground Start Signaling - Zone 1		1	NTCVG	UEAL2	12.24	135.75	82.47	63.53	12.01						
	2-Wire Analog Voice Grade Loop - Service Level 2 w/Loop or															
	Ground Start Signaling - Zone 2		2	NTCVG	UEAL2	17.40	135.75	82.47	63.53	12.01						

DIVERDIVE	ED NETWORK ELEMENTS - Florida												Att: 2 Exh: A			
ATEGORY	RATE ELEMENTS	Interim	Zone	BCS	usoc			RATES(\$)			Svc Order Submitted Elec per LSR	Svc Order Submitted Manually per LSR	Incremental Charge - Manual Svc Order vs. Electronic- 1st	Incremental Charge - Manual Svc Order vs. Electronic- Add'I	Incremental Charge - Manual Svc Order vs. Electronic- Disc 1st	Charge - Manual Sv Order vs Electronic Disc Add
						Rec	Nonrec	urring	Nonrecurring	Disconnect				Rates(\$)		
						Rec	First	Add'I	First	Add'l	SOMEC	SOMAN	SOMAN	SOMAN	SOMAN	SOMAN
	2-Wire Analog Voice Grade Loop - Service Level 2 w/Loop or Ground Start Signaling - Zone 3		3	NTCVG	UEAL2	30.87	135.75	82.47	63.53	12.01						
	2-Wire Analog Voice Grade Loop - Service Level 2 w/Reverse Battery Signaling - Zone 1		1	NTCVG	UEAR2	12.24	135.75	82.47	63.53	12.01						
	2-Wire Analog Voice Grade Loop - Service Level 2 w/Reverse Battery Signaling - Zone 2		2	NTCVG	UEAR2	17.40	135.75	82.47	63.53	12.01						
	2-Wire Analog Voice Grade Loop - Service Level 2 w/Reverse Battery Signaling - Zone 3		3	NTCVG	UEAR2	30.87	135.75	82.47	63.53	12.01						
	Switch-As-Is Conversion rate per UNE Loop, Single LSR, (per DS0)			NTCVG	URESL		8.98	8.98								
	Switch-As-Is Conversion rate per UNE Loop, Spreadsheet, (per DS0)			NTCVG	URESP		8.98	8.98								
	Unbundled Loop Service Rearrangement, change in loop facility,															
-	per circuit Loop Tagging - Service Level 2 (SL2)	-		NTCVG NTCVG	UREWO URETL	-	87.71 11.21	36.35 1.10								$\vdash$
4.WIR	E ANALOG VOICE GRADE LOOP - COMMINGLING	1		NICVG	JUNETE		11.21	1.10								<u> </u>
7-4711	4-Wire Analog Voice Grade Loop - Zone 1		1	NTCVG	UEAL4	18.89	167.86	115.15	67.08	15.56						
	4-Wire Analog Voice Grade Loop - Zone 2		2	NTCVG	UEAL4	26.84	167.86	115.15	67.08	15.56						
	4-Wire Analog Voice Grade Loop - Zone 3			NTCVG	UEAL4	47.62	167.86	115.15	67.08							
	Switch-As-Is Conversion rate per UNE Loop, Single LSR, (per		_				101100	.,,,,,,		10.00						
	DS0) Switch-As-Is Conversion rate per UNE Loop, Spreadsheet, (per			NTCVG	URESL		8.98	8.98								-
	DS0)			NTCVG	URESP		8.98	8.98								
	Unbundled Loop Service Rearrangement, change in loop facility, per circuit			NTCVG	UREWO		87.71	36.35								
4-WIR	E DS1 DIGITAL LOOP - COMMINGLING				luar voi				21.22	10.50						
	4-Wire DS1 Digital Loop - Zone 1		1	NTCD1 NTCD1	USLXX	70.74	313.75	181.48	61.22	13.53						
	4-Wire DS1 Digital Loop - Zone 2	_	2	NTCD1	USLXX	100.54 178.39	313.75	181.48	61.22 61.22	13.53						-
	4-Wire DS1 Digital Loop - Zone 3 Switch-As-Is Conversion rate per UNE Loop, Single LSR, (per		3		USLXX	176.39	313.75	181.48	61.22	13.53						
	DS1) Switch-As-Is Conversion rate per UNE Loop, Spreadsheet, (per			NTCD1	URESL		8.98	8.98								
	DS1) Unbundled Loop Service Rearrangement, change in loop facility,			NTCD1	URESP		8.98	8.98								-
4 WID	per circuit E 19.2, 56 OR 64 KBPS DIGITAL GRADE LOOP - COMMINGLING			NTCD1	UREWO		101.07	43.04								
7-44117	3 Wire Unbundled Digital Loop 2.4 Kbps - Zone 1		1	NTCUD	UDL2X	22.20	161.56	108.85	67.08	15.56						
	4 Wire Unbundled Digital Loop 2.4 Kbps - Zone 2		2	NTCUD	UDL2X	31.56	161.56	108.85	67.08	15.56						
	4 Wire Unbundled Digital Loop 2.4 Kbps - Zone 3			NTCUD	UDL2X	55.99	161.56	108.85	67.08	15.56						
	4 Wire Unbundled Digital Loop 4.8 Kbps - Zone 1		1	NTCUD	UDL4X	22.20	161.56	108.85	67.08	15.56						
	4 Wire Unbundled Digital Loop 4.8 Kbps - Zone 2		2	NTCUD	UDL4X	31.56	161.56	108.85	67.08	15.56						
	4 Wire Unbundled Digital Loop 4.8 Kbps - Zone 3		3	NTCUD	UDL4X	55.99	161.56	108.85	67.08	15.56						
	4 Wire Unbundled Digital Loop 9.6 Kbps - Zone 1		1	NTCUD	UDL9X	22.20	161.56	108.85	67.08	15.56						
	4 Wire Unbundled Digital Loop 9.6 Kbps - Zone 2			NTCUD	UDL9X	31.56	161.56	108.85	67.08	15.56						
	4 Wire Unbundled Digital Loop 9.6 Kbps - Zone 3			NTCUD	UDL9X	55.99	161.56	108.85	67.08	15.56						
	4 Wire Unbundled Digital 19.2 Kbps - Zone 1			NTCUD	UDL19	22.20	161.56	108.85	67.08	15.56						-
	4 Wire Unbundled Digital 19.2 Kbps - Zone 2	_		NTCUD	UDL19	31.56	161.56	108.85	67.08	15.56						
_	4 Wire Unbundled Digital 19.2 Kbps - Zone 3	_		NTCUD	UDL19 UDL56	55.99 22.20	161.56	108.85	67.08 67.08	15.56						-
	4 Wire Unbundled Digital Loop 56 Kbps - Zone 1 4 Wire Unbundled Digital Loop 56 Kbps - Zone 2	_		NTCUD NTCUD	UDL56	31.56	161.56 161.56	108.85 108.85	67.08	15.56 15.56						<del></del>
_	4 Wire Unbundled Digital Loop 56 Kbps - Zone 3	_		NTCUD	UDL56	55.99	161.56	108.85	67.08	15.56	_					
_	4 Wire Unbundled Digital Loop 64 Kbps - Zone 1		1	NTCUD	UDL64	22.20	161.56	108.85	67.08	15.56						
	4 Wire Unbundled Digital Loop 64 Kbps - Zone 2		2	NTCUD	UDL64	31.56	161.56	108.85	67.08	15.56						
	4 Wire Unbundled Digital Loop 64 Kbps - Zone 3			NTCUD	UDL64	55.99	161.56	108.85	67.08	15.56						
	Switch-As-Is Conversion rate per UNE Loop, Single LSR, (per															
	DS0) Switch-As-Is Conversion rate per UNE Loop, Spreadsheet, (per			NTCUD	URESL		8.98	8.98								
_	DS0) Unbundled Loop Service Rearrangement, change in loop facility,			NTCUD	URESP		8.98	8.98								
	per circuit			NTCUD NTCVG, NTCUD,	UREWO		102.11	49.74								
	Order Coordination for Specified Conversion Time (per LSR)			NTCD1	OCOSL		23.02									İ
	E OF SERVICE	1				t					1					

UNBUNDLE	ED NETWORK ELEMENTS - Florida												Att: 2 Exh: A			
CATEGORY	RATE ELEMENTS	Interim	Zone	BCS	usoc		N	RATES(\$)	N	Diamond	Svc Order Submitted Elec per LSR	Svc Order Submitted Manually per LSR	Incremental Charge - Manual Svc Order vs. Electronic- 1st	Charge - Manual Svc Order vs. Electronic- Add'l	Incremental Charge - Manual Svc Order vs. Electronic- Disc 1st	Incremental Charge - Manual Svc Order vs. Electronic- Disc Add'l
$\vdash$						Rec	Nonrec First	Add'I	Nonrecurring First	Add'l	SOMEC	SOMAN	SOMAN	Rates(\$) SOMAN	SOMAN	SOMAN
				UDC, UEA, UDL, UDN, USL, UAL, UHL, UCL, NTCVG, NTCUD, NTCD1, U1TD1, U1TD3, U1TDX, U1TS1, U1TVX, UDF, UDFCX, UDLSX, UE3, ULDD1, ULDD3, ULDDX,												
	Maintenance of Service Charge, Basic Time, per half hour			ULDS1, ULDVX, UNC1X, UNC3X, UNCDX, UNCSX, UNCVX, ULS UDC, UEA, UDL,	MVVBT		80.00	55.00								
				UDN, USL, UAL, UHL, UCL, NTCVG, NTCUD, NTCD1, U1TD1, U1TD3, U1TD1, U1TVX, UDF, UDFCX, UDLSX, UE3, ULDD1, ULDD3, ULDDX, ULDS1, ULDVX, UNC1X, UNC3X,												
	Maintenance of Service Charge, Overtime, per half hour			UNCDX, UNCSX, UNCSX, UNCYX, ULS UDC, UEA, UDL, UDN, USL, UAL, UHL, UCL, NTCVG, NTCUD, NTCD1, U1TD1, U1TD3, U1TDX, UTS1, U1TVX, UDF, UDFCX, UDLSX, UES, ULDD1, ULDD3, ULDDX, ULDS1, ULDVX, UNC1X, UNC3X, UNCDX, UNCSX,	MVVOT		90.00	65.00								
	Maintenance of Service Charge, Premium, per half hour			UNCVX, ULS	MVVPT		100.00	75.00								
LOOP MODIFIC	Unbundled Loop Modification, Removal of Load Coils - 2 Wire pair less than or equal to 18k ft, per Unbundled Loop			UAL, UHL, UCL, UEQ, ULS, UEA, UEANL, UEPSR, UEPSB	ULM2L		0.00	0.00								
	Unbundled Loop Modification Removal of Load Coils - 4 Wire less than or equal to 18K ft, per Unbundled Loop			UHL, UCL, UEA UAL, UHL, UCL,	ULM4L		0.00	0.00								
SUB-LOOPS	Unbundled Loop Modification Removal of Bridged Tap Removal, per unbundled loop			UEQ, ULS, UEA, UEANL, UEPSR, UEPSB	ULMBT		10.52	10.52								
	oop Distribution	1							1		1			1		
	Sub-Loop - Per Cross Box Location - CLEC Feeder Facility Set- Up			UEANL, UEF	USBSA		487.23									
	Sub-Loop - Per Cross Box Location - Per 25 Pair Panel Set-Up Sub-Loop - Per Building Equipment Room - CLEC Feeder Facility			UEANL, UEF	USBSB		6.25									
	Set-Up Sub-Loop - Per Building Equipment Room - Per 25 Pair Panel Set- Up			UEANL	USBSC		169.25 38.65									

UNBUNDLE	D NETWORK ELEMENTS - Florida												Att: 2 Exh: A			
ATEGORY	RATE ELEMENTS	Interim	Zone	BCS	usoc			RATES(\$)			Svc Order Submitted Elec per LSR	Svc Order Submitted Manually per LSR	Incremental Charge - Manual Svc Order vs. Electronic- 1st	Incremental Charge - Manual Svc Order vs. Electronic- Add'I	Incremental Charge - Manual Svc Order vs. Electronic- Disc 1st	Charge Manual St Order vs Electroni Disc Add
						Rec		curring	Nonrecurring	Disconnect				Rates(\$)		
						Rec	First	Add'I	First	Add'l	SOMEC	SOMAN	SOMAN	SOMAN	SOMAN	SOMAN
	Sub-Loop Distribution Per 2-Wire Analog Voice Grade Loop - Zone 1		1	UEANL	USBN2	6.46	60.19	21.78	47.50	5.26						
	Sub-Loop Distribution Per 2-Wire Analog Voice Grade Loop - Zone 2		2	UEANL	USBN2	9.18	60.19	21.78	47.50	5.26						
	Sub-Loop Distribution Per 2-Wire Analog Voice Grade Loop - Zone 3		3	UEANL	USBN2	16.29	60.19	21.78	47.50	5.26						
	Order Coordination for Unbundled Sub-Loops, per sub-loop pair			UEANL	USBMC		9.00	9.00								
	Sub-Loop Distribution Per 4-Wire Analog Voice Grade Loop - Zone 1		1	UEANL	USBN4	7.37	68.83	30.42	49.71	6.60						
	Sub-Loop Distribution Per 4-Wire Analog Voice Grade Loop - Zone 2		2	UEANL	USBN4	10.47	68.83	30.42	49.71	6.60						
	Sub-Loop Distribution Per 4-Wire Analog Voice Grade Loop - Zone 3		3	UEANL	USBN4	18.58	68.83	30.42	49.71	6.60						
	Order Coordination for Unbundled Sub-Loops, per sub-loop pair			UEANL	USBMC		9.00	9.00								
	Sub-Loop 2-Wire Intrabuilding Network Cable (INC)			UEANL	USBR2	3.96	51.84	13.44	47.50	5.26						
	Order Coordination for Unbundled Sub-Loops, per sub-loop pair			UEANL	USBMC		9.00	9.00								1
	Sub-Loop 4-Wire Intrabuilding Network Cable (INC)			UEANL	USBR4	9.37	55.91	17.51	49.71	6.60						
	Order Coordination for Unbundled Sub-Loops, per sub-loop pair			UEANL	USBMC		9.00	9.00								
	Loop Testing - Basic 1st Half Hour	-		UEANL	URET1		77.09 33.12	0.00 33.12								
	Loop Testing - Basic Additional Half Hour  2 Wire Copper Unbundled Sub-Loop Distribution - Zone 1		1	UEANL UEF	URETA UCS2X	5.15	60.19	21.78	47.50	5.26						
	2 Wire Copper Unbundled Sub-Loop Distribution - Zone 1			UEF	UCS2X	7.31	60.19	21.78	47.50	5.26						
	2 Wire Copper Unbundled Sub-Loop Distribution - Zone 3			UEF	UCS2X	12.98	60.19	21.78	47.50	5.26						
	2 The copper of builded day good brothouter. Letter		_		00021	12.00	30.10	21110	11.00	0.20						
	Order Coordination for Unbundled Sub-Loops, per sub-loop pair			UEF	USBMC		9.00	9.00								
	4 Wire Copper Unbundled Sub-Loop Distribution - Zone 1		1	UEF	UCS4X	5.36	68.83	30.42	49.71	6.60						
	4 Wire Copper Unbundled Sub-Loop Distribution - Zone 2			UEF	UCS4X	7.61	68.83	30.42	49.71	6.60						
	4 Wire Copper Unbundled Sub-Loop Distribution - Zone 3		3	UEF	UCS4X	13.51	68.83	30.42	49.71	6.60						
	Order Coordination for Unbundled Sub-Loops, per sub-loop pair			UEF	USBMC		9.00	9.00								
	Loop Tagging Service Level 1, Unbundled Copper Loop, Non- Designed and Distribution Subloops			UEF, UEANL	URETL		8.93	0.88								
	Loop Testing - Basic 1st Half Hour	-		UEF DEANL	URET1		48.65	0.00								
	Loop Testing - Basic Additional Half Hour	_		UEF	URETA		23.95	23.95								
Unbun	dled Sub-Loop Modification	1		021	ONLIN		20.00	20.00								
	Unbundled Sub-Loop Modification - 2-W Copper Dist Load															
	Coil/Equip Removal per 2-W PR Unbundled Sub-loop Modification - 4-W Copper Dist Load			UEF	ULM2X		10.11	10.11								
	Coil/Equip Removal per 4-W PR Unbundled Loop Modification, Removal of Bridge Tap, per			UEF	ULM4X		10.11	10.11								
Unbun	unbundled loop dled Network Terminating Wire (UNTW)			UEF	ULMBT		15.58	15.58								
	Unbundled Network Terminating Wire (UNTW) per Pair			UENTW	UENPP	0.4572	18.02									
Netwo	k Interface Device (NID)			T. Correction												
	Network Interface Device (NID) - 1-2 lines			UENTW	UND12		71.49	48.87								
	Network Interface Device (NID) - 1-6 lines	_		UENTW	UND16		113.89	89.07								
	Network Interface Device Cross Connect - 2 W	-		UENTW	UNDC2		7.63	7.63								-
UNE OTHER	Network Interface Device Cross Connect - 4W PROVISIONING ONLY - NO RATE	_		UENTW	UNDC4		7.63	7.63			_					
ONE OTHER, I				UAL, UCL, UDC, UDL, UDN, UEA, UHL, UEANL, UEF, UEQ, UENTW, NTCVG, NTCUD, NTCD1. USL	UNECN	0.00	0.00									
	Unbundled Contact Name, Provisioning Only - no rate Unbundled DS1 Loop - Superframe Format Option - no rate	+	-	USL, NTCD1	CCOSF	0.00	0.00				-					
	Unbundled DS1 Loop - Superframe Format Option - no rate Unbundled DS1 Loop - Expanded Superframe Format option - no rate			USL, NTCD1	CCOSF		0.00									
	NID - Dispatch and Service Order for NID installation			UENTW	UNDBX	0.00	0.00									
	UNTW Circuit Establishment, Provisioning Only - No Rate	_	-	UENTW	UENCE	0.00	0.00									

UNBUNDLE	ED NETWORK ELEMENTS - Florida												Att: 2 Exh: A			
CATEGORY	RATE ELEMENTS	Interim	Zone	BCS	USOC			RATES(\$)			Svc Order Submitted Elec per LSR	Svc Order Submitted Manually per LSR	Incremental Charge - Manual Svc Order vs. Electronic- 1st	Incremental Charge - Manual Svc Order vs. Electronic- Add'l	Incremental Charge - Manual Svc Order vs. Electronic- Disc 1st	Incrementa Charge - Manual Svo Order vs. Electronic- Disc Add'l
			-		+	Rec	Nonred First	Add'I	Nonrecurring First	Add'I	SOMEC	SOMAN	SOMAN	Rates(\$) SOMAN	SOMAN	SOMAN
LOOP MAKE-U	JP						7 11 31	Auu	1 1131	Audi	DOMEO	OOMFAI	COMPA	COMPAN	COMPAN	COMPAN
12.11.11	Loop Makeup - Preordering Without Reservation, per working or															
	spare facility queried (Manual).			UMK	UMKLW		52.17	52.17								
	Loop Makeup - Preordering With Reservation, per spare facility queried (Manual).			UMK	UMKLP		55.07	55.07								
	Loop MakeupWith or Without Reservation, per working or spare	_		OWIK	OWINE		33.07	55.01								
	facility queried (Mechanized)			UMK	UMKMQ		0.6784	0.6784								
LINE SPLITTIN																
END U	ISER ORDERING-CENTRAL OFFICE BASED Line Splitting - per line activation DLEC owned splitter	_	_	UEPSR UEPSB	UREOS	0.61										
	Line Splitting - per line activation DEEC owned splitter  Line Splitting - per line activation AT&T owned - physical			UEPSR UEPSB	UREBP	0.61	29.68	21.28	19.57	9.61						
	Line Splitting - per line activation AT&T owned - virtual			UEPSR UEPSB	UREBV	1.134	29.68	21.28	19.57	9.61						
	ISER ORDERING - REMOTE SITE LINE SPLITTING															
	NDLED EXCHANGE ACCESS LOOP															
Z-VVIKE	E ANALOG VOICE GRADE LOOP  2 Wire Analog Voice Grade Loop-Service Level 1-Line Splitting-	1			1											
	Zone 1		1	UEPSR UEPSB	UEALS	10.69	49.57	22.83	25.62	6.57						
	2 Wire Analog Voice Grade Loop-Service Level 1-Line Splitting-					Tact										
	Zone 1		1	UEPSR UEPSB	UEABS	10.69	49.57	22.83	25.62	6.57						
	2 Wire Analog Voice Grade Loop- Service Level 1-Line Splitting- Zone 2		2	UEPSR UEPSB	UEALS	15.20	49.57	22.83	25.62	6.57						
	2 Wire Analog Voice Grade Loop- Service Level 1-Line Splitting-			UEFSK UEFSB	UEALS	15.20	49.57	22.03	25.02	0.57						
	Zone 2		2	UEPSR UEPSB	UEABS	15.20	49.57	22.83	25.62	6.57						
	2 Wire Analog Voice Grade Loop-Service Level 1-Line Splitting-					274				2.00						
	Zone 3		3	UEPSR UEPSB	UEALS	26.97	49.57	22.83	25.62	6.57						
	2 Wire Analog Voice Grade Loop-Service Level 1-Line Splitting- Zone 3		3	UEPSR UEPSB	UEABS	26.97	49.57	22.83	25.62	6.57						
PHYSI	ICAL COLLOCATION			02. 0.1.02. 00	02.100	20.01	10.01	22.00	20.02	0.01				I .		
	Physical Collocation-2 Wire Cross Connects (Loop) for Line				in	17473		7.45.70								
MIDTH	Splitting			UEPSR UEPSB	PE1LS	0.0276	8.22	7.22	5.74	4.58						
VIRTU	AL COLLOCATION	1	1	1	1									1		
	Virtual Collocation-2 Wire Cross Connects (Loop) for Line Splitting			UEPSR UEPSB	VE1LS	0.0502	11.57	11.57	0.00	0.00						
	DEDICATED TRANSPORT															
INTER	OFFICE CHANNEL - DEDICATED TRANSPORT		_	III.	Lat exce	0.0004										
	Interoffice Channel - 2-Wire Voice Grade - per mile Interoffice Channel - 2-Wire Voice Grade - Facility Termination		_	U1TVX	1L5XX U1TV2	0.0091 25.32	47.35	31.78	18.31	7.03						
	Interoffice Channel - 2-Wire Voice Grade - Pacinity Fernination			U1TVX	1L5XX	0.0091	41.00	31.70	10.51	7.00						
	Interoffice Channel - 4-Wire Voice Grade - per mile			U1TVX	1L5XX	0.0091										
	Interoffice Channel - 4- Wire Voice Grade - Facility Termination Interoffice Channel - 56 kbps - per mile			U1TVX U1TDX	U1TV4 1L5XX	22.58 0.0091	47.35	31.78	18.31	7.03						
	Interoffice Channel - 56 kbps - Facility Termination	<del>                                     </del>		U1TDX	U1TD5	18.44	47.35	31.78	18.31	7.03						
	Interoffice Channel - 64 kbps - per mile			U1TDX	1L5XX	0.0091										
	Interoffice Channel - 64 kbps - Facility Termination			U1TDX	U1TD6	18.44	47.35	31.78	18.31	7.03						
	Interoffice Channel - DS1 - per mile Interoffice Channel - DS1 - Facility Termination	-		U1TD1 U1TD1	1L5XX U1TF1	0.1856 88.44	105.54	98.47	21.47	19.05						
	Interoffice Channel - DS3 - per mile	_		U1TD3	1L5XX	3.87	100.04	90.47	21.47	19.05						
	Interoffice Channel - DS3 - Facility Termination			U1TD3	U1TF3	1,071.00	335.46	219.28	72.03	70.56						
	Interoffice Channel - STS-1 - per mile			U1TS1	1L5XX	3.87										
UNDU	Interoffice Channel - STS-1 - Facility Termination			U1TS1	U1TFS	1,056.00	335.46	219.28	72.03	70.56						
UNBUI	NDLED DARK FIBER - Stand Alone or in Combination  Dark Fiber - Interoffice Transport, Per Four Fiber Strands, Per	1														
	Route Mile Or Fraction Thereof			UDF, UDFCX	1L5DF	26.85										
$\overline{}$	Dark Fiber - Interoffice Transport, Per Four Fiber Strands, Per						_600									
1	Route Mile Or Fraction Thereof	_	_	UDF, UDFCX	UDF14		751.34	193.88								
		1	1													
	TY UNBUNDLED LOCAL LOOP		•													
	STS-1 UNBUNDLED LOCAL LOOP - Stand Alone			UE3	1L5ND	10.92										
				UE3	UE3PX	386.88	556.37	343.01	139.13	96.84						
	STS-1 UNBUNDLED LOCAL LOOP - Stand Alone  DS3 Unbundled Local Loop - per mile  DS3 Unbundled Local Loop - Facility Termination  STS-1Unbundled Local Loop - per mile			UE3 UDLSX	UE3PX 1L5ND	386.88 10.92										
DS-3/S	BTS-1 UNBUNDLED LOCAL LOOP - Stand Alone DS3 Unbundled Local Loop - per mile DS3 Unbundled Local Loop - Facility Termination			UE3	UE3PX	386.88	556.37 556.37	343.01 343.01	139.13	96.84 96.84						

UNBUNDLE	D NETWORK ELEMENTS - Florida												Att: 2 Exh: A			
CATEGORY	RATE ELEMENTS	Interim	Zone	BCS	usoc			RATES(\$)			Svc Order Submitted Elec per LSR	Svc Order Submitted Manually per LSR	Incremental Charge - Manual Svc Order vs. Electronic- 1st	Incremental Charge - Manual Svc Order vs. Electronic- Add'I	Incremental Charge - Manual Svc Order vs. Electronic- Disc 1st	Incremental Charge - Manual Svc Order vs. Electronic- Disc Add'l
						Rec	Nonrec		Nonrecurring					Rates(\$)		
							First	Add'I	First	Add'I	SOMEC	SOMAN	SOMAN	SOMAN	SOMAN	SOMAN
	2-Wire VG Loop (SL2) in Combination - Zone 1			UNCVX	UEAL2 UEAL2	12.24	127.59	60.54	48.00	6.31						
	2-Wire VG Loop (SL2) in Combination - Zone 2			UNCVX	UEAL2	17.40	127.59	60.54 60.54	48.00 48.00	6.31	-					
	2-Wire VG Loop (SL2) in Combination - Zone 3	_		UNCVX	UEAL2 UEAL4	30.87	127.59	60.54	48.00	6.31						
	4-Wire Analog Voice Grade Loop in Combination - Zone 1			UNCVX	UEAL4	18.89 26.84	127.59 127.59	60.54	48.00	6.31						
	4-Wire Analog Voice Grade Loop in Combination - Zone 2     4-Wire Analog Voice Grade Loop in Combination - Zone 3			UNCVX	UEAL4	47.62	127.59	60.54	48.00	6.31 6.31						
	2-Wire ISDN Loop in Combination - Zone 3	_		UNCNX	U1L2X	19.28	127.59	60.54	48.00	6.31						
	2-Wire ISDN Loop in Combination - Zone 2			UNCNX	U1L2X	27.40	127.59	60.54	48.00	6.31						
	2-Wire ISDN Loop in Combination - Zone 3			UNCNX	U1L2X	48.62	127.59	60.54	48.00	6.31						
	4-Wire 56Kbps Digital Grade Loop in Combination - Zone 1			UNCDX	UDL56	22.20	127.59	60.54	48.00	6.31						
	4-Wire 56Kbps Digital Grade Loop in Combination - Zone 2			UNÇDX	UDL56	31.56	127.59	60.54	48.00	6.31						
	4-Wire 56Kbps Digital Grade Loop in Combination - Zone 3			UNCDX	UDL56	55.99	127.59	60.54	48.00	6.31						
	4-Wire 64Kbps Digital Grade Loop in Combination - Zone 1			UNCDX	UDL64	22.20	127.59	60.54	48.00	6.31						
	4-Wire 64Kbps Digital Grade Loop in Combination - Zone 2			UNCDX	UDL64	31.56	127.59	60.54	48.00	6.31						
	4-Wire 64Kbps Digital Grade Loop in Combination - Zone 3	i –		UNCDX	UDL64	55.99	127.59	60.54	48.00	6.31						
	4-Wire DS1 Digital Loop in Combination - Zone 1			UNC1X	USLXX	70.74	217.75	121.62	51.44	14.45						
	4-Wire DS1 Digital Loop in Combination - Zone 2		2	UNC1X	USLXX	100.54	217.75	121.62	51.44	14.45						
	4-Wire DS1 Digital Loop in Combination - Zone 3		3	UNC1X	USLXX	178.39	217.75	121.62	51.44	14.45						
	DS3 Local Loop in combination - per mile			UNC3X	1L5ND	10.92										
	DS3 Local Loop in combination - Facility Termination			UNC3X	UE3PX	386.88	244.42	154.73	67.10	26.27						
	STS-1 Local Loop in combination - per mile			UNCSX	1L5ND	10.92										
	STS-1 Local Loop in combination - Facility Termination			UNCSX	UDLS1	426.60	244.42	154.73	67.10	26.27						
	Interoffice Channel in combination - 2-wire VG - per mile			UNCVX	1L5XX	0.0091										
	Interoffice Channel in combination - 2-wire VG - Facility								4.50							
	Termination			UNCVX	U1TV2	25.32	94.70	52.59	45.28	18.03						
	Interoffice Channel in combination - 4-wire VG - per mile			UNCVX	1L5XX	0.0091										
	Interoffice Channel in combination - 4-wire VG - Facility															
	Termination			UNCVX	U1TV4	22.58	94.70	52.59	45.28	18.03						
	Interoffice Channel in combination - 4-wire 56 kbps - per mile			UNCDX	1L5XX	0.0091										
	Interoffice Channel in combination - 4-wire 56 kbps - Facility						12022									
	Termination			UNCDX	U1TD5	18.44	94.70	52.59	45.28	18.03						
	Interoffice Channel in combination - 4-wire 64 kbps - per mile			UNCDX	1L5XX	0.0091										
	Interoffice Channel in combination - 4-wire 64 kbps - Facility			LINIODY		40.44	0.4 770	#0 #0	45.00	40.00						
	Termination			UNCDX	U1TD6 1L5XX	18.44	94.70	52.59	45.28	18.03						
	Interoffice Channel in combination - DS1 - per mile		_	UNC1X		0.1856 88.44	474.40	400.40	45.04	47.05	-					
	Interoffice Channel in combination - DS1 Facility Termination			UNC1X	U1TF1 1L5XX		174.46	122.46	45.61	17.95	-					
	Interoffice Channel in combination - DS3 - per mile			UNC3X	U1TF3	3.87 1,071.00	320.00	138.20	38.60	18.81	-					
	Interoffice Channel in combination - DS3 - Facility Termination Interoffice Channel in combination - STS-1 - per mile			UNC3X UNCSX	1L5XX	3.87	320.00	130.20	30.00	10.01						
	Interoffice Channel in combination - STS-1 - per fille	_		UNCSX	U1TFS	1,056.00	320.00	138.20	38.60	18.81	-					
ADDITIONAL N	ETWORK ELEMENTS			DINCOX	01173	1,030.00	320.00	136.20	36.00	10.01						
	al Features & Functions:			l												
Орион	Clear Channel Capability Extended Frame Option - per DS1	ı		U1TD1, ULDD1,UNC1X	CCOEF		0.00									
	Oldar Orialisci Gapability Exterided France Option - per 201			U1TD1.	COOL		0.00									
	Clear Channel Capability Super FrameOption - per DS1	1		ULDD1,UNC1X	CCOSF		0.00									
	Clear Channel Capability (SF/ESF) Option - Subsequent Activity -			ULDD1, U1TD1.	0000		0.00									
	per DS1	1		UNC1X, USL	NRCCC		184.92	23.82	2.07	0.80						
				U1TD3, ULDD3,				20.02	2.01	3.00						
	C-bit Parity Option - Subsequent Activity - per DS3	i		UE3, UNC3X	NRCC3		219.09	7.67	0.773	0.00						
	DS1/DS0 Channel System	_		UNC1X	MQ1	146.77	57.28	14.74		1.34						
	DS3/DS1Channel System			UNC3X, UNCSX	MQ3	211.19	115.60	56.54		4.26						
	Voice Grade COCI in combination			UNCVX	1D1VG	1.38	6.71	4.84								
	Voice Grade COCI - for 2W-SL2 & 4W Voice Grade Local Loop			UEA	1D1VG	1.38	6.71	4.84	0.00	0.00						
	Voice Grade COCI - for connection to a channelized DS1 Local															
	Channel in the same SWC as collocation			U1TUC	1D1VG	1.38	6.71	4.84	0.00	0.00						
	OCU-DP COCI (2.4-64kbs) in combination			UNCDX	1D1DD	2.10	6.71	4.84	0.00	0.00						
	OCU-DP COCI (2.4-64kbs) - for Unbundled Digital Loop			UDL	1D1DD	2.10	6.71	4.84	0.00	0.00						
	OCU-DP COCI (2.4-64kbs) - for connection to a channelized DS1			A syre	111		100									
	Local Channel in the same SWC as collocation			U1TUD	1D1DD	2.10	6.71	4.84	0.00	0.00						
	2-wire ISDN COCI (BRITE) in combination			UNCNX	UC1CA	3.66	6.71	4.84	0.00	0.00						
1 1	2-wire ISDN COCI (BRITE) - for a Local Loop	1	1	UDN	UC1CA	3.66	6.71	4.84	0.00	0.00						1

ONDONDE	ED NETWORK ELEMENTS - Florida		_										Att: 2 Exh: A			
CATEGORY	RATE ELEMENTS	Interim	Zone	BCS	usoc			RATES(\$)			Svc Order Submitted Elec per LSR	Svc Order Submitted Manually per LSR		Incremental Charge - Manual Svc Order vs. Electronic- Add'I	Incremental Charge - Manual Svc Order vs. Electronic- Disc 1st	Increments Charge - Manual Sv Order vs. Electronic Disc Add
						Rec	Nonrec		Nonrecurring					Rates(\$)		
						1100	First	Add'I	First	Add'l	SOMEC	SOMAN	SOMAN	SOMAN	SOMAN	SOMAN
	2-wire ISDN COCI (BRITE) - for connection to a channelized DS1			CUTUD		0.00	0.74	4.04	0.00	0.00						
	Local Channel in the same SWC as collocation			U1TUB	UC1CA	3.66	6.71	4.84 4.84	0.00	0.00						-
	DS1 COCI in combination DS1 COCI - for Stand Alone Local Channel			UNC1X ULDD1	UC1D1 UC1D1	13.76 13.76	6.71 6.71	4.84	0.00	0.00						-
	DS1 COCI - for Stand Alone Interoffice Channel			U1TD1	UC1D1	13.76	6.71	4.84	0.00	0.00						
	DS1 COCI - for DS1 Local Loop			USL, NTCD1	UC1D1	13.76	6.71	4.84	0.00	0.00				+		
	DS1 COCI - for connection to a channelized DS1 Local Channel in			002,111021	00.5.	10.10	0.11	4.07	0.00	0.00						
	the same SWC as collocation			U1TUA	UC1D1	13.76	6.71	4.84	0.00	0.00						
				UNCVX, UNCDX, UNC1X, UNC3X, UNCSX, UDFCX, XDH1X, HFQC6, XDD2X, XDV6X, XDDFX, XDD4X.												
	Wholesale - UNE, Switch-As-Is Conversion Charge			HFRST, UNCNX	UNCCC		8.98	8.98								
	Wholesale - ONE, Owitch-As-is Conversion Charge			U1TVX, U1TDX,	011000		0.30	0.30								
	Unbundled Misc Rate Element, SNE SAI, Single Network Element - Switch As Is Non-recurring Charge, per circuit (LSR)			U1TD1, U1TD3, U1TS1, UDF, UE3	URESL		8.98	8.98								
	Unbundled Misc Rate Element, SNE SAI, Single Network Element			U1TVX, U1TDX,												
	Switch As Is Non-recurring Charge, incremental charge per circuit			U1TD1, U1TD3,			0.00	0.00								
	on a spreadsheet ss to DCS - Customer Reconfiguration (FlexServ)			U1TS1, UDF, UE3	URESP		8.98	8.98								
Acces	Customer Reconfiguration Establishment						1.63		1.63				T			
	DS1 DCS Termination with DS0 Switching					27.39	32.89	23.58	16.96	12.77						
	DS1 DCS Termination with DS1 Switching					11.70	25.07	15.76	13.05	8.86						
	DS3 DCS Termination with DS1 Switching					146.81	32.89	23.58	16.96	12.77						
Node	(SynchroNet)				•	•									•	
	Node per month			UNCDX	UNCNT	16.35										
Servi	ce Rearrangements															
	NRC - Change in Facility Assignment per circuit Service Rearrangement	I		U1TVX, U1TDX, U1TUC, U1TUD, U1TUB, ULDVX, ULDDX, UNCVX, UNCDX, UNC1X	URETD		101.07	43.04								
	NRC - Change in Facility Assignment per circuit Project Management (added to CFA per circuit if project managed) NRC - Order Coordination Specific Time - Dedicated Transport	l I		U1TVX, U1TDX, U1TUC, U1TUD, U1TUB, ULDVX, ULDDX, UNCVX, UNCDX, UNC1X UNC1X, UNC3X	URETB OCOSR		3.67 18.90	3.67 18.90								
COMMINGLIN	G															
	Commingling Authorization			UNCVX, UNCDX, UNC1X, UNC3X, UNCSX, U1TD1, U1TD3, U1TS1, UE3, UDLSX, U1TVX, U1TDX, U1TUB, ULDVX, ULDV1, ULDD3, ULDS1	CMGAU	0.00	0.00	0.00	0.00	0.00						
Comn	ningled (UNE part of single bandwidth circuit)		_	XDV2X	1D1VG	1.38	6.71	4.84	0.00	0.00						
$\vdash$	Commingled VG COCI Commingled Digital COCI		-	XDV2X XDV6X	1D1VG 1D1DD	1.38 2.10	6.71	4.84	0.00	0.00			+	+		<del></del>
	Commingled ISDN COCI		-	XDD4X	UC1CA	3.66	6.71	4.84	0.00	0.00						
	Commingled 2-wire VG Interoffice Channel			XDV2X	U1TV2	25.32	94.70	52.59	45.28	18.03				<u> </u>		<b>+</b>
	Commingled 4-wire VG Interoffice Channel			XDV6X	U1TV4	22.58	94.70	52.59	45.28	18.03						
	Commingled 56kbps Interoffice Channel			XDD4X	U1TD5	18.44	94.70	52.59	45.28	18.03						
	Commingled 64kbps Interoffice Channel			XDD4X	U1TD6	18.44	94.70	52.59	45.28	18.03						
	Jan San San San San San San San San San S			XDV2X, XDV6X,	1	13.44	00	52.55		.0.50						
	Commingled VG/DS0 Interoffice Channel Mileage			XDD4X	1L5XX	0.0091										
	Commingled 2-wire Local Loop Zone 1		1	XDV2X	UEAL2	12.24	127.59	60.54	48.00	6.31				1		
			2	XDV2X	UEAL2	17.40	127.59	60.54	48.00	6.31						
	Commingled 2-wire Local Loop Zone 2															
	Commingled 2-wire Local Loop Zone 2  Commingled 2-wire Local Loop Zone 3		3	XDV2X	UEAL2	30.87	127.59	60.54	48.00	6.31						

UNBUNDLE	ED NETWORK ELEMENTS - Florida												Att: 2 Exh: A			
											Svc Order	Svc Order	Incremental	Incremental	Incremental	Incrementa
											Submitted	Submitted	Charge -	Charge -	Charge -	Charge -
											Elec	Manually	Manual Svc	Manual Svc	Manual Svc	Manual Sv
CATEGORY	RATE ELEMENTS	Interim	Zone	BCS	USOC			RATES(\$)			per LSR	per LSR	Order vs.		Order vs.	Order vs.
DAILOOKI	TOTAL ELEMENTO	IIII CI III	Lone	500	0000			1011 20(4)			per Lak	per Lak		Order vs.		
													Electronic-	Electronic-	Electronic-	Electronic
													1st	Add'l	Disc 1st	Disc Add'l
						Rec	Nonreci		Nonrecurring					Rates(\$)		
							First	Add'I	First	Add'I	SOMEC	SOMAN	SOMAN	SOMAN	SOMAN	SOMAN
	Commingled 4-wire Local Loop Zone 2		2	XDV6X	UEAL4	26.84	127.59	60.54	48.00	6.31						
	Commingled 4-wire Local Loop Zone 3		3	XDV6X	UEAL4	47.62	127.59	60.54	48.00	6.31						
	Commingled 56kbps Local Loop Zone 1		1	XDD4X	UDL56	22.20	127.59	60.54	48.00	6.31						
	Commingled 56kbps Local Loop Zone 2		2	XDD4X	UDL56	31.56	127.59	60.54	48.00	6.31						
	Commingled 56kbps Local Loop Zone 3		3	XDD4X	UDL56	55.99	127.59	60.54	48.00	6.31						
	Commingled 64kbps Local Loop Zone 1		1	XDD4X	UDL64	22.20	127.59	60.54	48.00	6.31						
	Commingled 64kbps Local Loop Zone 2		2	XDD4X	UDL64	31.56	127.59	60.54	48.00	6.31						
	Commingled 64kbps Local Loop Zone 3		3	XDD4X	UDL64	55.99	127.59	60.54	48.00	6.31						
	Commingled ISDN Local Loop Zone 1		1	XDD4X	U1L2X	19.28	127.59	60.54	48.00	6.31						
	Commingled ISDN Local Loop Zone 2		2	XDD4X	U1L2X	27.40	127.59	60.54	48.00	6.31						
	Commingled ISDN Local Loop Zone 3	+	3	XDD4X	U1L2X	48.62	127.59	60.54	48.00	6.31						
	Commingled ISDN Local Loop Zone 3	+	3	XDH1X	UC1D1	13.76	6.71	4.84	0.00	0.00	-					
		_		XDH1X	U1TF1	88.44	174.46	122.46	45.61	17.95	-					+
	Commingled DS1 Interoffice Channel	_			1L5XX	0.1856	174.40	122.40	40.01	17.95						+
	Commingled DS1 Interoffice Channel Mileage	+		XDH1X			57.00	44.74	4.50	1.01						-
	Commingled DS1/DS0 Channel System			XDH1X	MQ1	146.77	57.28	14.74	1.50	1.34						
	Commingled DS1 Local Loop Zone 1		1	XDH1X	USLXX	70.74	217.75	121.62		14.45						
	Commingled DS1 Local Loop Zone 2		2	XDH1X	USLXX	100.54	217.75	121.62		14.45						
	Commingled DS1 Local Loop Zone 3		3	XDH1X	USLXX	178.39	217.75	121.62	51.44	14.45						
	Commingled DS3 Local Loop			HFQC6	UE3PX	386.88	244.42	154.73	67.10	26.27						
	Commingled DS3/STS-1 Local Loop Mileage			HFQC6, HFRST	1L5ND	10.92										
	Commingled STS-1 Local Loop			HFRST	UDL\$1	426.60	244.42	154.73	67.10	26.27						
	Commingled DS3/DS1 Channel System			HFQC6	MQ3	211.19	115.60	56.54	12.16	4.26						
	Commingled DS3 Interoffice Channel			HFQC6	U1TF3	1,071.00	320.00	138.20	38.60	18.81						
	Commingled DS3 Interoffice Channel Mileage			HFQC6	1L5XX	3.87										
	Commingled STS-1Interoffice Channel			HFRST	U1TFS	1,056.00	320.00	138.20	38.60	18.81						
	Commingled STS-1Interoffice Channel Mileage			HFRST	1L5XX	3.87										
	Commingled Dark Fiber - Interoffice Transport, Per Four Fiber															
	Strands, Per Route Mile Or Fraction Thereof			HEQDL	1L5DF	26.85										
	Commingled Dark Fiber - Interoffice Transport, Per Four Fiber			7,222	12021	20.00										
	Strands, Per Route Mile Or Fraction Thereof			HEQDL	UDF14		751.34	193.88								
	UNE to Commingled Conversion Tracking			XDH1X, HFQC6	CMGUN	0.00	0.00	0.00	0.00	0.00						
	SPA to Commingled Conversion Tracking	_		XDH1X, HFQC6	CMGSP	0.00	0.00	0.00	0.00	0.00						-
LNP Query Se				ADITIA, HI QCO	CIVICOF	0.00	0.00	0.00	0.00	0.00						
LNF Query Se	LNP Charge Per guery				_	0.000852					-			-		
	LNP Service Establishment Manual	_				0.000652	13.83	13.83	12.71	12.71						
		_					655.50	334.88	297.03	218.40	-					+
244 5574 55	LNP Service Provisioning with Point Code Establishment	_			_		000.00	334.88	297.03	218.40						
911 PBX LOCA																
911 PE	BX LOCATE DATABASE CAPABILITY			I	I.e.											т
	Service Establishment per CLEC per End User Account			9PBDC	9PBEU		1,820.00									
	Changes to TN Range or Customer Profile			9PBDC	9PBTN		182.14									
	Per Telephone Number (Monthly)			9PBDC	9PBMM	0.07										
	Change Company (Service Provider) ID			9PBDC	9PBPC		534.66									
	PBX Locate Service Support per CLEC (Monthit)			9PBDC	9PBMR	178.80	47.5									
	Service Order Charge			9PBDC	9PBSC	7.1	11.90									
911 PE	BX LOCATE TRANSPORT COMPONENT															
See At	tt 3															
Maker	Rates displaying an "I" in Interim column are interim as a result of	of a Come	niesio	order							1			1		

UNBUNDLE	D NETWORK ELEMENTS - Florida												Attachmen	t: 2 Exh. B		
CATEGORY	RATE ELEMENTS	Interi m	Zone	BCS	USOC			RATES (\$)				Submitted		Incremental Charge -	Charge -	Charge -
		1000											Electronic- 1st	Electronic- Add'l	Electronic- Disc 1st	Electronic- Disc Add'l
						Rec		curring		g Disconnect				Rates (\$)		
						IXEC	First	Add'l	First	Add'l	SOMEC	SOMAN	SOMAN	SOMAN	SOMAN	SOMAN
									100							
	EXCHANGE ACCESS LOOP															
2-WIRI	HIGH BIT RATE DIGITAL SUBSCRIBER LINE (HDSL) COMPA	ATIBLE	LOOP		_					-						
	2 Wire Unbundled HDSL Loop including manual service inquiry & facility reservation - Zone 1		1	UHL	UHL2X	8.30										
	2 Wire Unbundled HDSL Loop including manual service inquiry															
	& facility reservation - Zone 2		2	UHL	UHL2X	11.80										
	2 Wire Unbundled HDSL Loop including manual service inquiry		_													
	& facility reservation - Zone 3		3	UHL	UHL2X	20.94										-
	2 Wire Unbundled HDSL Loop without manual service inquiry and facility reservation - Zone 1		1	UHL	UHL2W	8.30										
	2 Wire Unbundled HDSL Loop without manual service inquiry			STEEL STEEL	7.7 × 3.200.1	100										
	and facility reservation - Zone 2		2	UHL	UHL2W	11.80										
	2 Wire Unbundled HDSL Loop without manual service inquiry		_													
4 10/15/1	and facility reservation - Zone 3  HIGH BIT RATE DIGITAL SUBSCRIBER LINE (HDSL) COMPA	TIDLE	3	UHL	UHL2W	20.94					1					
4-WIRI		TIBLE	LOOP													
	4 Wire Unbundled HDSL Loop including manual service inquiry and facility reservation - Zone 1		1	UHL	UHL4X	12.49										
	4-Wire Unbundled HDSL Loop including manual service inquiry															
	and facility reservation - Zone 2  4-Wire Unbundled HDSL Loop including manual service inquiry		2	UHL	UHL4X	17.76					+					<del>                                     </del>
	and facility reservation - Zone 3		3	UHL	UHL4X	31.50										
	4-Wire Unbundled HDSL Loop without manual service inquiry															
	and facility reservation - Zone 1		1	UHL	UHL4W	12.49										
	4-Wire Unbundled HDSL Loop without manual service inquiry and facility reservation - Zone 2		2	UHL	UHL4W	17.76										
	4-Wire Unbundled HDSL Loop without manual service inquiry										i i					
	and facility reservation - Zone 3		3	UHL	UHL4W	31.50										
4-WIRE	DS1 DIGITAL LOOP		- 11	29-2												
	4-Wire DS1 Digital Loop - Zone 1			USL	USLXX	81.35										
	4-Wire DS1 Digital Loop - Zone 2			USL	USLXX	115.62										
	4-Wire DS1 Digital Loop - Zone 3		3	USL	USLXX	205.15										
HIGH CAPACI	TY UNBUNDLED LOCAL LOOP															
	High Capacity Unbundled Local Loop - DS3 - Per Mile per month			UE3	1L5ND	12.56										
	High Capacity Unbundled Local Loop - D\$3 - Facility			Witness Co.												
	Termination per month			UE3	UE3PX	444.91										
	High Capacity Unbundled Local Loop - STS-1 - Per Mile per month			UDLSX	1L5ND	12.56										
	High Capacity Unbundled Local Loop - STS-1 - Facility Termination per month			UDLSX	UDL\$1	490.59										
LINBUNDI ED	DEDICATED TRANSPORT		<u> </u>	UDLOX	UDL\$ I	490.59					1					
	OFFICE CHANNEL - DEDICATED TRANSPORT										1					
1111211	Interoffice Channel - Dedicated Channel - DS1 - Per Mile per			LIATEM	41.5307	0.04										
	month Interoffice Channel - Dedicated Tranport - DS1 - Facility			U1TD1	1L5XX	0.21			1		1					
	Termination Interoffice Channel - Dedicated Transport - DS3 - Per Mile per			U1TD1	U1TF1	101.71										
	month Interoffice Channel - Dedicated Transport - DS3 - Facility			U1TD3	1L5XX	4.45			-		-					
	Termination per month			U1TD3	U1TF3	1231.65			1							
	Interoffice Channel - Dedicated Transport - STS-1 - Per Mile per month			U1TS1	1L5XX	4.45										
	Interoffice Channel - Dedicated Transport - STS-1 - Facility Termination			U1TS1	U1TFS	1214.40							<u> </u>			
UNBUI	NDLED DARK FIBER - Stand Alone or in Combination			001	31110	12.11.40			1							
	Dark Fiber - Interoffice Transport, Per Four Fiber Strands, Per	<u> </u>			1000											
	Route Mile Or Fraction Thereof			UDF, UDFCX	1L5DF	30.88										
ENHANCED E	XTENDED LINK (EELs)															

Version: 2Q07 Standard ICA 04/26/07

UNBU	UNDLE	D NETWORK ELEMENTS - Florida												Attachmen	t: 2 Exh. B		
CATE	GORY	RATE ELEMENTS	Interi m	Zone	BCS	usoc			RATES (\$)				Submitted Manually	Charge -	Charge -	Incremental Charge - Manual Svc Order vs. Electronic- Disc 1st	Charge -
							Rec	Nonn	ecurring	Nonrecurrin	g Disconnect		•	oss	Rates (\$)		
							Rec	First	Add'l	First	Add'l	SOMEC	SOMAN	SOMAN	SOMAN	SOMAN	SOMAN
	NOTE:	The monthly recurring and non-recurring charges below will	apply a	nd the	Switch-As-Is Charg	e will not app	oly for UNE com	binations pr	ovisioned as ' (	Ordinarily Com	bined' Networ	k Elements.					
	NOTE:	The monthly recurring and the Switch-As-Is Charge and not t	he non-	recurr	ing charges below v	vill apply for	<b>UNE</b> combination	ns provisio	ned as ' Curren	tly Combined'	Network Eleme	ents.					
	EXTEN	DED 4-WIRE DS1 DIGITAL EXTENDED LOOP WITH DEDICAT	ED DS1	INTER	OFFICE TRANSPOR	रा											
		4-Wire DS1 Digital Loop in Combination - Zone 1		1	UNC1X	USLXX	81.35										
		4-Wire DS1 Digital Loop in Combination - Zone 2		2	UNC1X	USLXX	115.62										
		4-Wire DS1 Digital Loop in Combination - Zone 3		3	UNC1X	USLXX	205.15										
		Interoffice Transport - Dedicated - DS1 combination - Per Mile per month			UNC1X	1L5XX	0.21										
		Interoffice Transport - Dedicated - DS1 combination - Facility Termination per month			UNC1X	U1TF1	101.71				11						
	EXTEN	DED DS3 DIGITAL EXTENDED LOOP WITH DEDICATED DS3	INTERC	FFICE	TRANSPORT												
		DS3 Local Loop in combination - per mile per month			UNC3X	1L5ND	12.56										
		DS3 Local Loop in combination - Facility Termination per month			UNC3X	UE3PX	444.91										
		Interoffice Transport - Dedicated - DS3 - Per Mile per month			UNC3X	1L5XX	4.45										
		Interoffice Transport - Dedicated - DS3 combination - Facility Termination per month			UNC3X	U1TF3	1231.65										
	EXTEN	DED STS-1 DIGITAL EXTENDED LOOP WITH DEDICATED ST	S-1 INT	EROFF	ICE TRANSPORT												
		STS-1 Local Loop in combination - per mile per month			UNCSX	1L5ND	12.56			İ							
		STS-1 Local Loop in combination - Facility Termination per month			UNCSX	UDLS1	490.59										
		Interoffice Transport - Dedicated - STS-1 combination - per mile per month			UNCSX	1L5XX	4.45										
		Interoffice Transport - Dedicated - STS-1 combination - Facility Termination per month			UNCSX	U1TFS	1214.40										

Version: 2Q07 Standard ICA

# **Attachment 3**

**Network Interconnection** 

Version: 2Q07 Standard ICA

## **TABLE OF CONTENTS**

1	General	
2	Definitions: (For the purpose of this Attachment)	
3	Network Interconnection	
4	Interconnection Trunk Group Architectures	
5	Network Design And Management For Interconnection	13
6	Forecasting for Trunk Provisioning	14
7	Local Dialing Parity	16
8	Interconnection Compensation	16
9	Ordering Charges	22
10	Basic 911 and E911 Interconnection	22
11	SS7 Network Interconnection	23
Rates		Exhibit A
Basic Architecture		Exhibit B
One Way Architecture		Exhibit C
Two Way Architecture		Exhibit D
Supergroup Architecture		Exhibit E

Version: 2Q07 Standard ICA 04/26/07

## **NETWORK INTERCONNECTION**

1	General
1.1	The Parties shall provide interconnection with each other's networks for the transmission and routing of telephone exchange service (Local Traffic), ISP-Bound Traffic, and exchange access (Switched Access Traffic) on the following terms:
2	<b>Definitions:</b> (For the purpose of this Attachment)
	For purposes of this attachment only, the following terms shall have the definitions set forth below:
2.1	<b>Automatic Location Identification (ALI)</b> is a feature by which the address associated with the calling party's telephone number (ANI) is forwarded to the PSAP for display. Access to the ALI database is described in Attachment 2 to this Agreement.
2.2	Automatic Number Identification (ANI) corresponds to the seven-digit telephone number assigned by the serving local exchange carrier.
2.3	<b>AT&amp;T Trunk Group</b> is defined as a one-way trunk group carrying AT&T originated traffic to be terminated by Swiftel, LLC.
2.4	911 Service is as described in this Attachment.
2.5	<b>Call Termination</b> has the meaning set forth for "termination" in 47 C.F.R. § 51.701(d).
2.6	Call Transport has the meaning set forth for "transport" in 47 C.F.R. § 51.701(c).
2.7	<b>Call Transport and Termination</b> is used collectively to mean the switching and transport functions from the Interconnection Point to the last point of switching.
2.8	Common (Shared) Transport is defined as the transport of the originating Party's traffic by the terminating Party over the terminating Party's common (shared) facilities between (1) the terminating Party's tandem switch and end office switch, (2) between the terminating Party's tandem switches, and/or (3) between the terminating Party's host and remote end office switches. All switches referred herein must be entered into the The Telcordia® LERG <sup>TM</sup> Routing Guide (LERG).
2.9	<b>Dedicated Interoffice Facility</b> is defined as a switch transport facility between a Party's Serving Wire Center and the first point of switching within the LATA on the other Party's network.

Version: 2Q07 Standard ICA

04/26/07

2.10

path between the trunk side and line side of the End Office switch.

End Office Switching is defined as the function that establishes a communications

2.11 **Fiber Meet** is an interconnection arrangement whereby the Parties physically interconnect their networks via an optical fiber interface at which one Party's facilities, provisioning, and maintenance responsibility begins and the other Party's responsibility ends. 2.12 **Final Trunk Group** is defined as the last choice trunk group between two (2) switches for which there is no alternate route. 2.13 Integrated Services Digital Network User Part (ISUP) is a message protocol to support call set-up and release for interoffice voice connections over SS7 signaling. 2.14 **Interconnection Point (IP)** is the physical telecommunications equipment interface that interconnects the networks of AT&T and Swiftel, LLC for the exchange of telecommunications traffic between the Parties. 2.15 **IntraLATA Toll Traffic** is as defined in this Attachment. 2.16 **ISP-Bound Traffic** is as defined in this Attachment. 2.17 Local Channel is defined as a switched transport facility between a Party's Interconnection Point and the IP's Serving Wire Center. 2.18 **Local Traffic** is as defined in this Attachment. 2.19 **Public Safety Answering Point (PSAP)** is the answering location for 911 calls. 2.20 **Selective Routing (SR)** is a standard feature that routes an E911 call from the tandem to the designated PSAP based upon the address of the ANI of the calling party. 2.21 **Serving Wire Center (SWC)** is defined as the wire center owned by one Party from which the other Party would normally obtain dial tone for its IP. 2.22 Signaling System 7 (SS7)/Common Channel Signaling 7 (CCS7) is an out-of-band signaling system used to provide basic routing information, call set-up and other call termination functions. Signaling is removed from the voice channel and put on a separate data network. 2.23 **Tandem Switching** is defined as the function that establishes a communications path between two switching offices through a third switching office through the provision of trunk side to trunk side switching. 2.24 **Transit Traffic** is traffic originating on Swiftel, LLC's network that is switched and/or transported by AT&T and delivered to a third party's network, or traffic originating on a third party's network that is switched and/or transported by

Version: 2Q07 Standard ICA

04/26/07

AT&T and delivered to Swiftel, LLC's network.

#### 3 Network Interconnection

- 3.1 This Attachment pertains only to the provision of network interconnection where Swiftel, LLC owns, leases from a third party or otherwise provides its own switch(es).
- Network interconnection may be provided by the Parties at any technically feasible point within AT&T's network. Requests to AT&T for interconnection at points other than as set forth in this Attachment may be made through the Bona Fide Request/New Business Request (BFR/NBR) Process set forth in Attachment 11.
- 3.2.1 Each Party is responsible for providing, engineering and maintaining the network on its side of the IP. The IP must be located within AT&T's serving territory in the LATA in which traffic is originating. The IP determines the point at which the originating Party shall pay the terminating Party for the Call Transport and Termination of Local Traffic, ISP-Bound Traffic and IntraLATA Toll Traffic. In selecting the IP, both Parties will act in good faith and select the point that is most efficient for both Parties.
- 3.2.2 Pursuant to the provisions of this Attachment, the location of the initial IP in a given LATA shall be established by mutual agreement of the Parties. Subject to the requirements for installing additional IPs, as set forth below, any IPs existing prior to the Effective Date of the Agreement will be accepted as initial IPs and will not require re-grooming. When the Parties mutually agree to utilize two-way interconnection trunk groups for the exchange of Local Traffic, ISP-Bound Traffic and IntraLATA Toll Traffic between each other, the Parties shall mutually agree to the location of IP(s). If the Parties are unable to agree to a mutual initial IP, each Party, as originating Party, shall establish a single IP in the LATA for the delivery of its originated Local Traffic, ISP-Bound Traffic and IntraLATA Toll Traffic to the other Party for Call Transport and Termination by the terminating Party.
- 3.2.3 Additional IP(s) in a LATA may be established by mutual agreement of the Parties. Notwithstanding the foregoing, additional IP(s) in a particular LATA shall be established, at the request of either Party, when the Local Traffic and ISP-Bound Traffic exceeds eight point nine (8.9) million minutes per month for three (3) consecutive months at the proposed location of the additional IP. AT&T will not request the establishment of an IP in an AT&T Central Office where physical or virtual collocation space is not available or where AT&T fiber connectivity is not available. When the Parties agree to utilize two-way interconnection trunk groups for the exchange of Local Traffic, ISP-Bound Traffic and IntraLATA Toll Traffic the Parties must agree to the location of the IP(s).

#### 3.3 Interconnection via Dedicated Facilities

3.3.1 <u>Local Channel Facilities.</u> As part of Call Transport and Termination, the originating Party may obtain Local Channel facilities from the terminating Party. The percentage of Local Channel facilities utilized for Local Traffic and

Version: 2Q07 Standard ICA

ISP-Bound Traffic shall be determined based upon the application of the Percent Local Facility (PLF) Factor as set forth in this Attachment. The charges applied to the percentage of Local Channel facilities used for Local Traffic and ISP-Bound Traffic as determined by the PLF factor are as set forth in Exhibit A. The remaining percentage of Local Channel facilities shall be billed at AT&T's intrastate Access Services Tariff or BellSouth's FCC No. 1 Tariff rates.

- 3.3.2 <u>Dedicated Interoffice Facilities.</u> As a part of Call Transport and Termination, the originating Party may obtain Dedicated Interoffice Facilities from the terminating Party. The percentage of Dedicated Interoffice Facilities utilized for Local Traffic and ISP-Bound Traffic shall be determined based upon the application of the PLF factor as set forth in this Attachment. The charges applied to the percentage of the Dedicated Interoffice Facilities used for Local Traffic and ISP-Bound Traffic as determined by the PLF factor are as set forth in Exhibit A. The remaining percentage of the Dedicated Interoffice Facilities shall be billed at AT&T's intrastate Access Services Tariff or BellSouth's FCC No. 1 Tariff rates.
- Fiber Meet. Notwithstanding Sections 3.2.1, 3.2.2, and 3.2.3 above, if Swiftel, LLC elects to establish interconnection with AT&T pursuant to a Fiber Meet Local Channel, Swiftel, LLC and AT&T shall jointly engineer, operate and maintain a Synchronous Optical Network (SONET) transmission system by which they shall interconnect their transmission and routing of Local Traffic and ISP-Bound Traffic via a Local Channel at either the DS1 or DS3 level. The Parties shall work jointly to determine the specific transmission system. However, Swiftel, LLC's SONET transmission system must be compatible with AT&T's equipment, and the Data Communications Channel (DCC) must be turned off.
- Each Party, at its own expense, shall procure, install and maintain the agreed upon SONET transmission system in its network.
- 3.4.2 The Parties shall agree to a Fiber Meet point between the AT&T Serving Wire Center and the Swiftel, LLC Serving Wire Center. The Parties shall deliver their fiber optic facilities to the Fiber Meet point with sufficient spare length to reach the fusion splice point for the Fiber Meet point. AT&T shall, at its own expense, provide and maintain the fusion splice point for the Fiber Meet. A building type CLLI code will be established for each Fiber Meet point. All orders for interconnection facilities from the Fiber Meet point shall indicate the Fiber Meet point as the originating point for the facility.
- 3.4.3 Upon verbal request by Swiftel, LLC, AT&T shall allow Swiftel, LLC access to the fusion splice point for the Fiber Meet point for maintenance purposes on Swiftel, LLC's side of the Fiber Meet point.
- 3.4.4 Neither Party shall charge the other for its Local Channel portion of the Fiber Meet facility used exclusively for Local Traffic and ISP-Bound Traffic. The percentage of Local Channel facilities utilized for Local Traffic and ISP-Bound Traffic shall be determined based upon the application of the PLF factor as set forth in this

Version: 2Q07 Standard ICA

Attachment. The charges applied to the percentage of Local Channel facilities used for Local Traffic and ISP-Bound Traffic as determined by the PLF factor are as set forth in Exhibit A. The remaining percentage of Local Channel facilities shall be billed at AT&T's applicable access tariff rates. Charges for switched and special access services shall be billed in accordance with the applicable AT&T intrastate Access Services Tariff and or BellSouth's FCC No. 1 Tariff.

## 4 Interconnection Trunk Group Architectures

- 4.1 AT&T and Swiftel, LLC shall establish interconnecting trunk groups and trunk group configurations between networks, including the use of one-way or two-way trunks in accordance with the following provisions set forth in this Attachment. For trunking purposes, traffic will be routed based on the digits dialed by the originating end user and in accordance with the LERG.
- 4.2 Swiftel, LLC shall establish an interconnection trunk group(s) to at least one (1) AT&T access tandem within the LATA for the delivery of Swiftel, LLC's originated Local Traffic, ISP-Bound Traffic and IntraLATA Toll Traffic and for the receipt and delivery of Transit Traffic. To the extent Swiftel, LLC desires to deliver Local Traffic, ISP-Bound Traffic, IntraLATA Toll Traffic and/or Transit Traffic to AT&T access tandems within the LATA, other than the tandems(s) to which Swiftel, LLC has established interconnection trunk groups, Swiftel, LLC shall pay the appropriate rates for Multiple Tandem Access, as described in this Attachment.
- 4.2.1 Notwithstanding the forgoing, Swiftel, LLC shall establish an interconnection trunk group(s) to all AT&T access and local tandems in the LATA where Swiftel, LLC has homed (i.e., assigned) its NPA/NXXs. Swiftel, LLC shall home its NPA/NXXs on the AT&T tandems that serve the exchange rate center areas to which the NPA/NXXs are assigned. The specified exchange rate center assigned to each AT&T tandem is defined in the LERG. Swiftel, LLC shall enter its NPA/NXX access and/or local tandem homing arrangements into the LERG.
- 4.3 Switched access traffic will be delivered to and from IXCs based on Swiftel, LLC's NXX access tandem homing arrangement as specified by Swiftel, LLC in the LERG.
- Any Swiftel, LLC interconnection request that (1) deviates from the interconnection trunk group architectures as described in this Agreement, (2) affects traffic delivered to Swiftel, LLC from an AT&T switch, and (3) requires special AT&T switch translations and other network modifications will require Swiftel, LLC to submit a BFR/NBR via the BFR/NBR Process as set forth in Attachment 11.
- 4.5 Recurring and nonrecurring rates associated with interconnecting trunk groups between AT&T and Swiftel, LLC are set forth in Exhibit A. To the extent a rate associated with the interconnecting trunk group is not set forth in Exhibit A, the

Version: 2Q07 Standard ICA

rate shall be as set forth in the appropriate AT&T intrastate Access Services Tariff or BellSouth's FCC No. 1 Tariff.

- For two-way trunk groups that carry only both Parties' Local Traffic, the Parties shall be compensated at fifty percent (50%) of the nonrecurring and recurring rates for dedicated trunks and DS1 facilities. Swiftel, LLC shall be responsible for ordering and paying for any two-way trunks carrying Transit Traffic.
- 4.7 All trunk groups will be provisioned as SS7 capable where technically feasible. If SS7 is not technically feasible, multi-frequency (MF) protocol signaling shall be used.
- In cases where Swiftel, LLC is also an IXC, the IXC's Feature Group D (FG D) trunk group(s) must remain separate from the local interconnection trunk group(s).
- Each Party shall order interconnection trunks and trunk group including trunk and trunk group augmentations via the Access Service Request (ASR) process. A Firm Order Confirmation (FOC) shall be returned to the ordering Party, after receipt of a valid, error free ASR, within the timeframes set forth in each state's applicable Performance Measures. Notwithstanding the foregoing, blocking situations and projects shall be managed through AT&T's Carrier Interconnection Switching Center (CISC) Project Management Group and Swiftel, LLC's equivalent trunking group, and FOCs for such orders shall be returned in the timeframes applicable to the project. A project is defined as (1) a new trunk group or (2) a request for more than one hundred ninety-two (192) trunks on a single or multiple group(s) in a given AT&T local calling area.
- 4.10 <u>Interconnection Trunk Groups for Exchange of Local Traffic and Transit Traffic</u>
- 4.10.1 Upon mutual agreement of the Parties in a joint planning meeting, the Parties shall exchange Local Traffic on two-way interconnection trunk group(s) with the quantity of trunks being mutually determined and the provisioning being jointly coordinated. Furthermore, the Parties shall agree upon the IP(s) for two-way interconnection trunk groups transporting both Parties' Local Traffic, ISP-Bound Traffic and IntraLATA Toll Traffic. Swiftel, LLC shall order such two-way trunks via the ASR process. AT&T will use the Trunk Group Service Request (TGSR) to request changes in trunking. Furthermore, the Parties shall jointly review trunk performance and forecasts in accordance with Section 6 below. The Parties' use of two-way interconnection trunk groups for the transport of Local Traffic, ISP-Bound Traffic and IntraLATA Toll Traffic between the Parties does not preclude either Party from establishing additional one-way interconnection trunks for the delivery of its originated Local Traffic, ISP-Bound Traffic and IntraLATA Toll Traffic to the other Party. Other trunk groups for operator services, directory assistance and intercept must be established pursuant to AT&T's intrastate Access Services Tariff and/or BellSouth's FCC No. 1 Tariff.

Version: 2Q07 Standard ICA

- 4.10.2 <u>AT&T Access Tandem Interconnection.</u> AT&T Access Tandem interconnection at a single Access Tandem provides access to those End Offices subtending that access tandem (Intratandem Access). Access Tandem interconnection is available for any of the following access tandem architectures:
- 4.10.2.1 Basic Architecture. In the basic architecture, Swiftel, LLC's originating Local Traffic, ISP-Bound Traffic and IntraLATA Toll Traffic and originating and terminating Transit Traffic is transported on a single two-way trunk group between Swiftel, LLC and AT&T Access Tandem(s) within a LATA to provide Intratandem Access. This trunk group carries Transit Traffic between Swiftel, LLC and ICOs, IXCs, other CLECs, CMRS providers that have a Meet Point Billing arrangement with AT&T, and other network providers with which Swiftel, LLC desires to exchange traffic. This trunk group also carries Swiftel, LLC originated Transit Traffic transiting a single AT&T Access Tandem destined to third party tandems such as an ICO tandem or other CLEC tandem. AT&T originated Local Traffic, ISP-Bound Traffic and IntraLATA Toll Traffic is transported on a separate single one-way trunk group terminating to Swiftel, LLC. The LERG contains current routing and tandem serving arrangements. The basic Architecture is illustrated in Exhibit B.
- 4.10.2.2 One-Way Trunk Group Architecture. In one-way trunk group architecture, the Parties interconnect using three (3) separate trunk groups. A one-way trunk group provides Intratandem Access for Swiftel, LLC-originated Local Traffic, ISP-Bound Traffic and IntraLATA Toll Traffic destined for AT&T end users. A second one-way trunk group carries AT&T-originated Local Traffic, ISP-Bound Traffic and IntraLATA Toll Traffic destined for Swiftel, LLC end users. A twoway trunk group provides Intratandem Access for Swiftel, LLC's originating and terminating Transit Traffic. This trunk group carries Transit Traffic between Swiftel, LLC and ICOs, IXCs, other CLECs, CMRS providers that have a Meet Point Billing arrangement with AT&T, and other network providers with which Swiftel, LLC exchanges traffic. This trunk group also carries Swiftel, LLC originated Transit Traffic transiting a single AT&T Access Tandem destined to third party tandems such as an ICO tandem or other CLEC tandem. AT&T originated Local Traffic, ISP-Bound Traffic and IntraLATA Toll Traffic is transported on a separate single one-way trunk group terminating to Swiftel, LLC. The LERG contains current routing and tandem serving arrangements. The oneway trunk group architecture is illustrated in Exhibit C.
- 4.10.2.3 Two-Way Trunk Group Architecture. The two-way trunk group Architecture establishes one (1) two-way trunk group to provide Intratandem Access for the exchange of Local Traffic, ISP-Bound Traffic and IntraLATA Toll Traffic between Swiftel, LLC and AT&T. In addition, a separate two-way transit trunk group must be established for Swiftel, LLC's originating and terminating Transit Traffic. This trunk group carries Transit Traffic between Swiftel, LLC and ICOs, IXCs, other CLECs, CMRS providers that have a Meet Point Billing arrangement with AT&T, and other network providers with which Swiftel, LLC exchanges traffic.

Version: 2Q07 Standard ICA

This trunk group also carries Swiftel, LLC originated Transit Traffic transiting a single AT&T Access Tandem destined to third party tandems such as an ICO tandem or other CLEC tandem. AT&T originated traffic may, in order to prevent or remedy traffic blocking situations, be transported on a separate single one-way trunk group terminating to Swiftel, LLC. However, where Swiftel, LLC is responsive in a timely manner to AT&T's transport needs for its originated traffic, AT&T originating traffic will be placed on the two-way Local Traffic trunk group carrying ISP-Bound Traffic and IntraLATA Toll Traffic. The LERG contains current routing and tandem serving arrangements. The two-way trunk group architecture is illustrated in Exhibit D.

4.10.2.4 Supergroup Architecture. In the supergroup architecture, the Parties' Local Traffic, ISP-Bound Traffic and IntraLATA Toll Traffic and Swiftel, LLC's Transit Traffic are exchanged on a single two-way trunk group between Swiftel, LLC and AT&T to provide Intratandem Access to Swiftel, LLC. This trunk group carries Transit Traffic between Swiftel, LLC and ICOs, IXCs, other CLECs, CMRS providers that have a Meet Point Billing arrangement with AT&T, and other network providers with which Swiftel, LLC desires to exchange traffic. This trunk group also carries Swiftel, LLC originated Transit Traffic transiting a single AT&T Access Tandem destined to third party tandems such as an ICO tandem or other CLEC tandem. AT&T originated traffic may, in order to prevent or remedy traffic blocking situations, be transported on a separate single one-way trunk group terminating to Swiftel, LLC. However, where Swiftel, LLC is responsive in a timely manner to AT&T's transport needs for its originated traffic, AT&T originating traffic will be placed on the Supergroup. Other trunk groups for operator services, directory assistance, emergency services and intercept must be established pursuant to the applicable AT&T tariff if service is requested. The LERG contains current routing and tandem serving arrangements. The supergroup architecture is illustrated in Exhibit E.

## 4.10.2.5 <u>Multiple Tandem Access (MTA) Interconnection</u>

4.10.2.5.1 Where Swiftel, LLC does not choose access tandem interconnection at every AT&T Access Tandem within a LATA, Swiftel, LLC must utilize AT&T's MTA interconnection. To utilize MTA Swiftel, LLC must establish an interconnection trunk group(s) at a minimum of one (1) AT&T Access Tandem within each LATA as required. AT&T will route Swiftel, LLC's originated Local Traffic, ISP-Bound Traffic and IntraLATA Toll Traffic for LATA wide transport and termination. Swiftel, LLC must also establish an interconnection trunk group(s) at all AT&T Access Tandems where Swiftel, LLC NXXs are homed as described in Section 4.2.1 above. If Swiftel, LLC does not have NXXs homed at any particular AT&T Access Tandem within a LATA and elects not to establish an interconnection trunk group(s) at such AT&T Access Tandem, Swiftel, LLC can order MTA in each AT&T Access Tandem within the LATA where it does have an interconnection trunk group(s) and AT&T will terminate Swiftel, LLC's Local Traffic, ISP-Bound Traffic and IntraLATA Toll Traffic to end users served through those AT&T

Version: 2Q07 Standard ICA

Access Tandems where Swiftel, LLC does not have an interconnection trunk group(s). MTA shall be provisioned in accordance with AT&T's Ordering Guidelines.

- 4.10.2.5.2 Swiftel, LLC may also utilize MTA to route its originated Transit Traffic; provided, however, that MTA may not be utilized to route switched access traffic that transits the AT&T network to an IXC. Switched access traffic originated by or terminated to Swiftel, LLC will be delivered to and from IXCs based on Swiftel, LLC's NXX access tandem homing arrangement as specified by Swiftel, LLC in the LERG.
- 4.10.2.5.3 Compensation for MTA shall be at the applicable tandem switching and transport charges specified in Exhibit A and shall be billed in addition to any Call Transport and Termination charges.
- 4.10.2.5.4 To the extent Swiftel, LLC does not purchase MTA in a LATA served by multiple Access Tandems, Swiftel, LLC must establish an interconnection trunk group(s) to every Access Tandem in the LATA to serve the entire LATA. To the extent Swiftel, LLC routes its traffic in such a way that utilizes AT&T's MTA service without properly ordering MTA, Swiftel, LLC shall pay AT&T the associated MTA charges.

#### 4.10.3 Local Tandem Interconnection

- 4.10.3.1 Local Tandem Interconnection arrangement allows Swiftel, LLC to establish an interconnection trunk group(s) at AT&T local tandems for: (1) the delivery of Swiftel, LLC-originated Local Traffic and ISP-Bound Traffic transported and terminated by AT&T to AT&T End Offices served by those AT&T local tandems, and (2) for local Transit Traffic transported by AT&T for third party network providers who have also established an interconnection trunk group(s) at those AT&T local tandems.
- When a specified local calling area is served by more than one (1) AT&T local tandem, Swiftel, LLC must designate a "home" local tandem for each of its assigned NPA/NXXs and establish trunk connections to such local tandems. Additionally, Swiftel, LLC may choose to establish an interconnection trunk group(s) at the AT&T local tandems where it has no codes homing but is not required to do so. Swiftel, LLC may deliver Local Traffic and ISP-Bound Traffic to a "home" AT&T local tandem that is destined for other AT&T or third party network provider end offices subtending other AT&T local tandems in the same local calling area where Swiftel, LLC does not choose to establish an interconnection trunk group(s). It is Swiftel, LLC's responsibility to enter its own NPA/NXX local tandem homing arrangements into the LERG either directly or via a vendor in order for other third party network providers to determine appropriate traffic routing to Swiftel, LLC's codes. Likewise, Swiftel, LLC shall obtain its routing information from the LERG.

Version: 2Q07 Standard ICA

- 4.10.3.3 Notwithstanding establishing an interconnection trunk group(s) to AT&T's local tandems, Swiftel, LLC must also establish an interconnection trunk group(s) to AT&T Access Tandems within the LATA on which Swiftel, LLC has NPA/NXXs homed for the delivery of Interexchange Carrier Switched Access and toll traffic, and traffic to Type 2A CMRS connections located at the Access Tandems. AT&T shall not switch SWA traffic through more than one AT&T access tandem. SWA, Type 2A CMRS or toll traffic routed to the local tandem in error will not be backhauled to the AT&T Access Tandem for completion. (Type 2A CMRS interconnection is defined in Section A35 of AT&T's GSST).
- 4.10.3.4 AT&T's provisioning of Local Tandem Interconnection assumes that Swiftel, LLC has executed the necessary local interconnection agreements with the other third party network providers subtending those local tandems as required by the Act.
- 4.10.4 Direct End Office-to-End Office Interconnection
- 4.10.4.1 Direct End Office-to-End Office one-way or two-way interconnection trunk groups allow for the delivery of a Party's originating Local Traffic, ISP-Bound Traffic and IntraLATA Toll Traffic to the terminating Party on a direct end office-to-end office basis.
- 4.10.4.2 The Parties shall utilize direct end office-to-end office trunk groups under any one (1) of the following conditions:
- 4.10.4.2.1 <u>Tandem Exhaust.</u> If a tandem through which the Parties are interconnected is unable to, or is forecasted to be unable to support additional traffic loads for any period of time, the Parties will mutually agree on an end office trunking plan that will alleviate the tandem capacity shortage and ensure completion of traffic between Swiftel, LLC and AT&T.
- 4.10.4.2.2 Traffic Volume. To the extent either Party has the capability to measure the amount of traffic between Swiftel, LLC's switch and an AT&T End Office and where such traffic exceeds or is forecasted to exceed a single DS1 of traffic per month, then the Parties shall install and retain direct end office trunking sufficient to handle such traffic volumes. Either Party will install additional capacity between such points when overflow traffic exceeds or is forecasted to exceed a single DS1 of traffic per month. In the case of one-way trunking, additional trunking shall only be required by the Party whose trunking has achieved the preceding usage threshold.
- 4.10.4.2.3 <u>Mutual Agreement.</u> The Parties may install direct end office trunking upon mutual agreement in the absence of conditions (1) or (2) above.
- 4.10.5 <u>Transit Traffic Trunk Group</u>
- 4.10.5.1 Transit Traffic trunks can either be two-way trunks or two (2) one-way trunks ordered by Swiftel, LLC to deliver and receive Transit Traffic. Establishing

Version: 2Q07 Standard ICA

Transit Traffic trunks at AT&T Access and Local Tandems provides Intratandem Access to the third parties also interconnected at those tandems. Swiftel, LLC shall be responsible for all recurring and nonrecurring charges associated with Transit Traffic trunks and facilities.

#### 4.10.5.2 Toll Free Traffic

- 4.10.5.2.1 If Swiftel, LLC chooses AT&T to perform the Service Switching Point (SSP)
  Function (i.e., handle Toll Free database queries) from AT&T's switches, all
  Swiftel, LLC originating Toll Free traffic will be routed over the Transit Traffic
  Trunk Group and shall be delivered using GR-394 format. Carrier Code "0110"
  and Circuit Code (to be determined for each LATA) shall be used for all such calls.
- 4.10.5.2.2 Swiftel, LLC may choose to perform its own Toll Free database queries from its switch. In such cases, Swiftel, LLC will determine the nature (local/intraLATA/interLATA) of the Toll Free call (local/IntraLATA/InterLATA) based on the response from the database. If the call is an AT&T local or intraLATA Toll Free call, Swiftel, LLC will route the post-query local or IntraLATA converted ten (10)-digit local number to AT&T over the local or intraLATA trunk group. If the call is a third party (ICO, IXC, CMRS or other CLEC) local or intraLATA Toll Free call, Swiftel, LLC will route the post-query local or intraLATA converted ten (10)-digit local number to AT&T over the Transit Traffic Trunk Group and Swiftel, LLC shall provide to AT&T a Toll Free billing record when appropriate. If the query reveals the call is an interLATA Toll Free call, Swiftel, LLC will route the post-query interLATA Toll Free call (1) directly from its switch for carriers interconnected with its network or (2) over the Transit Traffic Trunk Group to carriers that are not directly connected to Swiftel, LLC's network but that are connected to AT&T's Access Tandem.
- 4.10.5.2.3 All post-query Toll Free calls for which Swiftel, LLC performs the SSP function, if delivered to AT&T, shall be delivered using GR-394 format for calls destined to IXCs, and GR-317 format for calls destined to end offices that directly subtend an AT&T Access Tandem within the LATA.

## 5 Network Design And Management For Interconnection

- 5.1 <u>Network Management and Changes.</u> The Parties will exchange toll-free maintenance contact numbers and escalation procedures. The Parties will provide public notice of network changes in accordance with applicable federal and state rules and regulations.
- 5.2 <u>Interconnection Technical Standards.</u> The interconnection of all networks will be based upon accepted industry/national guidelines for transmission standards and traffic blocking criteria. Interconnecting facilities shall conform, at a minimum, to the telecommunications industry standard of DS1 pursuant to Telcordia Standard No. GR-NWT-00499. Where Swiftel, LLC chooses to utilize SS7 signaling, also known as CCS7, SS7 connectivity is required between the Swiftel, LLC switch

Version: 2Q07 Standard ICA

and the AT&T STP. AT&T will provide SS7 signaling using Common Channel Signaling Access Capability in accordance with the technical specifications set forth in the AT&T Guidelines to Technical Publication, GR-905-Core. Facilities of each Party shall provide the necessary on-hook, off-hook answer and disconnect supervision and shall provide calling number ID (Calling Party Number) when technically feasible.

5.3 <u>Network Management Controls.</u> Both Parties will work cooperatively to apply sound network management principles by invoking appropriate network management controls (e.g., call gapping) to alleviate or prevent network congestion.

## **6** Forecasting for Trunk Provisioning

- Within six (6) months after execution of this Agreement, Swiftel, LLC shall provide an initial interconnection trunk group forecast for each LATA in which it plans to provide service within AT&T's Southeast region. Upon receipt of Swiftel, LLC's forecast, the Parties shall conduct a joint planning meeting to develop a joint interconnection trunk group forecast. Each forecast provided under this Section shall be deemed Confidential Information under the General Terms and Conditions.
- At a minimum, the forecast shall include the projected quantity of Transit Trunks, Swiftel, LLC-to-AT&T one-way trunks (Swiftel, LLC Trunks), AT&T-to-Swiftel, LLC one-way trunks (AT&T Trunk Groups) and/or two-way interconnection trunks, if the Parties have agreed to interconnect using two-way trunking to transport the Parties' Local Traffic, ISP-Bound Traffic and IntraLATA Toll Traffic. The quantities shall be projected for a minimum of six (6) months and shall include an estimate of the current year plus the next two (2) years total forecasted quantities. The Parties shall mutually develop AT&T Trunk Groups and/or two-way interconnection trunk forecast quantities.
- All forecasts shall include, at a minimum, Access Carrier Terminal Location (ACTL), trunk group type (e.g., local/intraLATA toll, Transit, Operator Services, 911, etc.), A location/Z location (CLLI codes for Swiftel, LLC location and AT&T location where the trunks shall terminate), interface type (e.g., DS1), Direction of Signaling, Trunk Group Number, if known, (commonly referred to as the 2-6 code) and forecasted trunks in service each year (cumulative).
- Once initial interconnection trunk forecasts have been developed, Swiftel, LLC shall continue to provide interconnection trunk forecasts at mutually agreeable intervals. Swiftel, LLC shall use its best efforts to make the forecasts as accurate as possible based on reasonable engineering criteria. The Parties shall continue to develop Reciprocal Trunk Group and/or two-way interconnection trunk forecasts as described in Section 6.1.1 above.

Version: 2Q07 Standard ICA

6.3 The submission and development of interconnection trunk forecasts shall not replace the ordering process for local interconnection trunks. Each Party shall exercise its best efforts to provide the quantity of interconnection trunks mutually forecasted. However, the provision of the forecasted quantity of interconnection trunks is subject to trunk terminations and facility capacity existing at the time the trunk order is submitted. Furthermore, the receipt and development of trunk forecasts does not imply any liability for failure to perform if capacity (trunk terminations or facilities) is not available for use at the forecasted time.

## 6.4 Trunk Utilization

- 6.4.1 For the AT&T Trunk Groups that are Final Trunk Groups (AT&T Final Trunk Groups), AT&T and Swiftel, LLC shall monitor traffic on each AT&T Final Trunk Group that is ordered and installed. The Parties agree that the AT&T Final Trunk Groups will be utilized at sixty percent (60%) of the time consistent busy hour utilization level within ninety (90) days of installation. The Parties agree that the AT&T Final Trunk Groups will be utilized at eighty percent (80%) of the time consistent busy hour utilization level within one hundred eighty (180) days of installation. Any AT&T Final Trunk Group not meeting the minimum thresholds set forth in this Section are defined as "under-utilized" trunks. Subject to Section 6.4.2 below, AT&T may disconnect any under-utilized AT&T Final Trunk Groups and Swiftel, LLC shall refund to AT&T the associated nonrecurring and recurring trunk and facility charges paid by AT&T, if any.
- 6.4.2 AT&T's CISC will notify Swiftel, LLC of any under-utilized AT&T Trunk Groups and the number of such trunk groups that AT&T wishes to disconnect. AT&T will provide supporting information either by email or facsimile to the designated Swiftel, LLC interface. Swiftel, LLC will provide concurrence with the disconnection in seven (7) business days or will provide specific information supporting why the trunks should not be disconnected. Such supporting information should include expected traffic volumes (including traffic volumes generated due to Local Number Portability) and the timeframes within which Swiftel, LLC expects to need such trunks. AT&T's CISC Project Manager and Circuit Capacity Manager (CCM) will discuss the information with Swiftel, LLC to determine if agreement can be reached on the number of AT&T Final Trunk Groups to be removed. If no agreement can be reached, AT&T will issue disconnect orders to Swiftel, LLC. The due date of these orders will be four (4) weeks after Swiftel, LLC was first notified in writing of the underutilization of the trunk groups.
- 6.4.3 To the extent that any interconnection trunk group is utilized at a time-consistent busy hour of eighty percent (80%) or greater, the Parties may review the trunk groups and, if necessary, shall negotiate in good faith for the installation of augmented facilities.

Version: 2Q07 Standard ICA

- 6.4.4 For the two-way trunk groups, AT&T and Swiftel, LLC shall monitor traffic on each interconnection trunk group that is ordered and installed. The Parties agree that within ninety (90) days of the installation of the AT&T two-way trunk or trunks, the trunks will be utilized at 60 percent (60%) of the time consistent busy hour utilization level. The Parties agree that within one hundred eighty (180) days of the installation of a trunk or trunks, the trunks will be utilized at eighty percent (80%) of the time consistent busy hour utilization level. Any trunk or trunks not meeting the minimum thresholds set forth in this Section are defined as "under-utilized" trunks. AT&T will request the disconnection of any under-utilized two-way trunk(s) and Swiftel, LLC shall refund to AT&T the associated nonrecurring and recurring trunk and facility charges paid by AT&T, if any.
- 6.4.4.1 AT&T's CISC will notify Swiftel, LLC of any under-utilized two-way trunk groups and the number of trunks that AT&T wishes to disconnect. AT&T will provide supporting information either by email or facsimile to the designated Swiftel, LLC interface. Swiftel, LLC will provide concurrence with the disconnection in seven (7) business days or will provide specific information supporting why the two-way trunks should not be disconnected. Such supporting information should include expected traffic volumes (including traffic volumes generated due to Local Number Portability) and the timeframes within which Swiftel, LLC expects to need such trunks. AT&T's CISC Project Manager and CCM will discuss the information with Swiftel, LLC to determine if agreement can be reached on the number of trunks to be removed. If no agreement can be reached, Swiftel, LLC will issue disconnect orders to AT&T. The due date of these orders will be four (4) weeks after Swiftel, LLC was first notified in writing of the under-utilization of the trunk groups.
- 6.4.4.2 To the extent that any interconnection trunk group is utilized at a time-consistent busy hour of eighty percent (80%) or greater, the Parties may review the trunk groups and, if necessary, shall negotiate in good faith for the installation of augmented facilities.

## 7 Local Dialing Parity

7.1 AT&T and Swiftel, LLC shall provide local and toll dialing parity, as defined in FCC rules and regulations, with no unreasonable dialing delays. Dialing parity shall be provided for all originating Telecommunications Services that require dialing to route a call.

## 8 Interconnection Compensation

- 8.1 Compensation for Call Transport and Termination for Local Traffic, ISP-Bound Traffic and IntraLATA Toll Traffic
- 8.1.1 For the purposes of this Attachment and for intercarrier compensation for Local Traffic exchanged between the Parties pursuant to this Attachment, Local Traffic is defined as any telephone call that originates from one Party's customer located

Version: 2Q07 Standard ICA

in one exchange and terminates to the other Party's customer in either the same exchange, or other local calling area associated with the originating calling party's exchange as defined and specified in Section A3 of AT&T's GSST.

- 8.1.1.1 Additionally, Local Traffic includes any cross boundary, voice-to-voice intrastate, interLATA or interstate, interLATA calls established as a local call by the ruling regulatory body.
- 8.1.2 For purposes of this Attachment and for intercarrier compensation for ISP-Bound Traffic exchanged between the Parties, ISP-Bound Traffic is defined as calls to an information service provider or Internet Service Provider (ISP) that are dialed by using a local dialing pattern (seven (7) or ten (10) digits) by a calling party in one (1) exchange to an ISP server or modem in either the same exchange or other local calling area associated with the originating exchange as defined and specified in Section A3 of AT&T's GSST. ISP-Bound Traffic is not Local Traffic subject to reciprocal compensation, but instead is information access traffic subject to the FCC's jurisdiction.
- 8.1.3 Neither Party shall pay compensation to the other Party for per minute of use rate elements as set forth in Exhibit A associated with the Call Transport and Termination of Local Traffic or ISP-Bound Traffic.
- 8.1.4 The appropriate elemental rates set forth in Exhibit A shall apply for Transit Traffic as described in this Attachment and for MTA as described in this Attachment.
- 8.1.5 Neither Party shall represent Switched Access Traffic as Local Traffic or ISP-Bound Traffic for purposes of determining compensation for the call. If Swiftel, LLC delivers Switched Access Traffic to AT&T for termination in violation of this Section, AT&T shall charge Swiftel, LLC terminating switched access charges as set forth in AT&T's Intrastate Access Services Tariff and/or BellSouth's FCC No. 1 Tariff, as appropriate. Additionally, such delivery of traffic shall constitute improper use of AT&T facilities as set forth in Section 1.5.2 of Attachment 7 of this Agreement.
- 8.1.6 IntraLATA Toll Traffic is defined as all traffic, regardless of transport protocol method, that originates and terminates within a single LATA that is not Local Traffic or ISP-Bound traffic under this Attachment.
- 8.1.6.1 For terminating its intraLATA toll traffic on the other Party's network, the originating Party will pay the terminating Party AT&T's current intrastate or interstate, whichever is appropriate, terminating switched access tariff rates as set forth in AT&T's intrastate Access Services Tariffs and/or BellSouth's FCC No. 1 Tariff as filed and in effect with the FCC or appropriate Commission. The appropriate charges will be determined by the routing of the call. Additionally, if one (1) Party is the other Party's customer's presubscribed interexchange carrier or if one (1) Party's customer uses the other Party as an interexchange carrier on a

Version: 2Q07 Standard ICA

101XXXX basis, the originating party will charge the other Party the appropriate AT&T originating switched access tariff rates as set forth in AT&T's intrastate Access Services Tariff and/or BellSouth's FCC No. 1 Tariff as filed and in effect with the FCC or appropriate Commission.

- 8.1.7 If Swiftel, LLC assigns NPA/NXXs to specific AT&T rate centers within the LATA and assigns numbers from those NPA/NXXs to Swiftel, LLC customer physically located outside of that LATA, AT&T traffic originating from within the LATA where the NPA/NXXs are assigned and delivered to a Swiftel, LLC customer physically located outside of such LATA, shall not be deemed Local Traffic. Further, Swiftel, LLC agrees to identify such interLATA traffic to AT&T and to compensate AT&T for originating and transporting such interLATA traffic to Swiftel, LLC at BellSouth's FCC No. 1 Tariff rates.
- 8.2 If Swiftel, LLC does not identify such interLATA traffic to AT&T, AT&T will determine which whole Swiftel, LLC NPA/NXXs on which to charge the applicable rates for originating network access service as reflected in AT&T's intrastate Access Services Tariff and/or BellSouth's FCC No. 1 Tariff. AT&T shall make appropriate billing adjustments if Swiftel, LLC can provide sufficient information for AT&T to determine whether or not said traffic is Local or ISP-Bound Traffic.

## 8.3 <u>Jurisdictional Reporting</u>

- 8.3.1 Percent Local Use (PLU). Each Party shall report to the other a PLU factor. The application of the PLU will determine the amount of local or ISP-Bound minutes to be billed to the other Party. Each Party shall update its PLU on the first of January, April, July and October of the year and shall send it to the other Party to be received no later than thirty (30) days after the first of each such month based on local and ISP-Bound usage for the past three (3) months ending the last day of December, March, June and September, respectively. Requirements associated with PLU calculation and reporting shall be as set forth in AT&T's Jurisdictional Factors Reporting Guide.
- 8.3.2 Percent Local Facility (PLF). Each Party shall report to the other a PLF factor. The application of the PLF will determine the portion of switched dedicated transport to be billed per the local jurisdiction rates. The PLF shall be applied to Multiplexing, Local Channel and Interoffice Channel Switched Dedicated Transport utilized in the provision of local interconnection trunks. Each Party shall update its PLF on the first of January, April, July and October of the year and shall send it to the other Party to be received no later than thirty (30) days after the first of each such month to be effective the first bill period the following month, respectively. Requirements associated with PLF calculation and reporting shall be as set forth in AT&T's Jurisdictional Factors Reporting Guide.
- 8.3.3 <u>Percent Interstate Usage (PIU).</u> Each Party shall report to the other the projected PIU factors, including but not limited to PIU associated with facilities (PIUE) and

Version: 2Q07 Standard ICA

Terminating PIU (TPIU) factors. The application of the PIU will determine the respective interstate traffic percentages to be billed at BellSouth's FCC No. 1 Tariff rates. All jurisdictional report requirements, rules and regulations for Interexchange Carriers specified in AT&T's intrastate Access Services Tariff will apply to Swiftel, LLC. After interstate and intrastate traffic percentages have been determined by use of PIU procedures, the PLU and PLF factors will be used for application and billing of local traffic and facilities. The intrastate toll traffic shall be billed at AT&T's intrastate Access Services Tariff rates. Each Party shall update its PIUs on the first of January, April, July and October of the year and shall send it to the other Party to be received no later than thirty (30) days after the first of each such month, for all services showing the percentages of use for the past three (3) months ending the last day of December, March, June and September. Additional requirements associated with PIU calculations and reporting shall be as set forth in AT&T's Jurisdictional Factors Reporting Guide.

- 8.3.4 Notwithstanding the provisions in Sections 8.3.1, 8.3.2, and 8.3.3 above, where AT&T has message recording technology that identifies the jurisdiction of traffic terminated as defined in this Agreement, such information shall, at AT&T's option, be utilized to determine the appropriate jurisdictional reporting factors (i.e., PLU, PIU, and/or PLF), in lieu of those provided by Swiftel, LLC. In the event that AT&T opts to utilize its own data to determine jurisdictional reporting factors, AT&T shall notify Swiftel, LLC at least fifteen (15) days prior to the beginning of the calendar quarter in which AT&T will begin to utilize its own data.
- 8.3.5 Audits. On thirty (30) days written notice, Swiftel, LLC must provide AT&T the ability and opportunity to conduct an annual audit to ensure the proper billing of traffic. Swiftel, LLC shall retain records of call detail for a minimum of nine (9) months from which the PLU, PLF and/or PIU can be ascertained. The audit shall be conducted during normal business hours at an office designated by Swiftel, LLC. Audit requests shall not be submitted more frequently than one (1) time per calendar year. Audits shall be performed by an independent auditor chosen by AT&T. The audited factor (PLF, PLU and/or PIU) shall be adjusted based upon the audit results and shall apply to the usage for the audited period through the time period when the audit is completed, to the usage for the quarter prior to the audit period, and to the usage for the two (2) quarters following the completion of the audit. If, as a result of an audit, Swiftel, LLC is found to have overstated the PLF, PLU and/or PIU by twenty percentage points (20%) or more, Swiftel, LLC shall reimburse AT&T for the cost of the audit.
- 8.4 <u>Compensation for IntraLATA 8XX Traffic.</u> Swiftel, LLC shall pay the appropriate switched access charges set forth in the AT&T's intrastate Access Services tariff and/or BellSouth's FCC No. 1 Tariff. Swiftel, LLC will pay AT&T the database query charge as set forth in the applicable AT&T intrastate Access Services Tariff and/or BellSouth's FCC No. 1 Tariff. Swiftel, LLC will be responsible for any applicable Common Channel Signaling (SS7) charges.

Version: 2Q07 Standard ICA

- 8.4.1 Records for 8XX Billing. Where technically feasible, each Party will provide to the other Party the appropriate records, in accordance with industry standards, necessary for billing intraLATA 8XX providers. The records provided will be in a standard EMI format.
- 8.4.2 8XX Toll Free Dialing Ten Digit Screening Service (8XX TFD). AT&T's provision of 8XX TFD to Swiftel, LLC requires interconnection from Swiftel, LLC to AT&T's 8XX Signal Channel Point. Such interconnections shall be established pursuant to AT&T's Common Channel Signaling Interconnection Guidelines and Telcordia's CCS Network Interface Specification document, TR-TSV-000905. Swiftel, LLC shall establish SS7 interconnection at the AT&T LSTPs serving the AT&T 8XX Signal Channel Points that Swiftel, LLC desires to query. The terms and conditions for 8XX TFD are set out in the appropriate AT&T Access Services Tariff.

#### 8.5 Mutual Provision of Switched Access Service

- 8.5.1 Switched Access Traffic. Switched Access Traffic is described as telephone calls requiring local transmission or switching services for the purpose of the origination or termination of Telephone Toll Service. Switched Access Traffic includes, but is not limited to, the following types of traffic: Feature Group A, Feature Group B, Feature Group C, Feature Group D, toll free access (e.g., 8XX), 900 access and their successors. Additionally, any PSTN interexchange telecommunications traffic, regardless of transport protocol method, where the originating and terminating points, end-to-end points, are in different LATAs, or are in the same LATA and the Parties' Switched Access services are used for the origination or termination of the call, shall be considered Switched Access Traffic. Irrespective of transport protocol method or method of originating or terminating the call, a call that originates in one LATA and terminates in another LATA (i.e., the end-toend points of the call) or a call in which the Parties' Switched Access Services are used for the origination or termination of the call, shall be considered Switched Access Traffic.
- 8.5.2 If an AT&T end user chooses Swiftel, LLC as their presubscribed interexchange carrier, or if an AT&T end user uses Swiftel, LLC as an interexchange carrier on a 101XXXX basis, AT&T will charge Swiftel, LLC the appropriate AT&T tariff charges for originating switched access services.
- Where the originating Party delivers a call to the terminating Party over switched access facilities, the originating Party will pay the terminating Party terminating, switched access charges as set forth in AT&T's intrastate Access Services Tariff and/or BellSouth's FCC No. 1 Tariff, as appropriate.
- When Swiftel, LLC's end office switch provides an access service connection to or from an IXC by a direct trunk group to the IXC utilizing AT&T facilities, each Party will provide its own access services to the IXC and bill on a multi-bill, multi-tariff meet-point basis. Each Party will bill its own access services rates to the IXC

Version: 2Q07 Standard ICA

with the exception of the interconnection charge. The interconnection charge will be billed by Swiftel, LLC as the Party providing the end office function. Each party will use the Multiple Exchange Carrier Access Billing (MECAB) guidelines to establish Meet Point Billing for all applicable traffic. The Parties shall utilize a thirty (30) day billing period.

- 8.5.4.1 In cases where Swiftel, LLC has a unique hosted Revenue Accounting Office (RAO) code and Swiftel, LLC's end office subtends the AT&T Access Tandem switch for receipt or delivery of switched access traffic and provides an access service connection to or from an IXC via AT&T's Access Tandem switch, AT&T, as the tandem company agrees to provide to Swiftel, LLC, as the End Office Company, as defined in MECAB, at no charge, all the switched access detail usage data, recorded at the access tandem, within no more than sixty (60) days after the recording date. Each Party will notify the other when it is not feasible to meet these requirements. As business requirements change, data reporting requirements may be modified as necessary.
- 8.5.5 AT&T, as the tandem provider company, will retain for a minimum period of sixty (60) days, access message detail sufficient to recreate any data that is lost or damaged by the tandem provider company or any third party involved in processing or transporting data.
- 8.5.6 Swiftel, LLC shall not deliver switched access traffic to AT&T for termination over any trunks and facilities other than Swiftel, LLC ordered switched access trunks and facilities.

## 8.6 Transit Traffic

- 8.6.1 AT&T shall provide tandem switching and transport services for Swiftel, LLC's Transit Traffic. Rates for local Transit Traffic and ISP-Bound Transit Traffic shall be the applicable rate elements for Tandem Switching, Common Transport and Tandem Intermediary Charge as set forth in Exhibit A. Rates for Switched Access Transit Traffic shall be the applicable charges as set forth in AT&T's intrastate Access Services Tariff and/or BellSouth's FCC No. 1 Tariff. Billing associated with all Transit Traffic shall be pursuant to MECAB guidelines. Traffic between Swiftel, LLC and Wireless Type 1 third parties or Wireless Type 2A third parties that do not engage in Meet Point Billing with AT&T shall not be treated as Transit Traffic from a routing or billing perspective until such time as such traffic is identifiable as Transit Traffic.
- 8.6.2 The delivery of traffic that transits the AT&T network is excluded from any AT&T billing guarantees. AT&T agrees to deliver Transit Traffic to the terminating carrier; provided, however, that Swiftel, LLC is solely responsible for negotiating and executing any appropriate contractual agreements with the terminating carrier for the exchange of Transit Traffic through the AT&T network. AT&T will not be liable for any compensation to the terminating carrier or to Swiftel, LLC. In the event that the terminating third party carrier imposes on AT&T any charges or

Version: 2Q07 Standard ICA

costs for the delivery of Transit Traffic, Swiftel, LLC shall reimburse AT&T for such charges or costs.

- 8.7 For purposes of intercarrier compensation, AT&T will not be responsible for any compensation associated with the exchange of traffic between Swiftel, LLC and a CLEC utilizing AT&T switching. Where technically feasible, AT&T will use commercially reasonable efforts to provide records to Swiftel, LLC to identify those CLECs utilizing AT&T switching with whom Swiftel, LLC has exchanged traffic. Such traffic shall not be considered Transit Traffic from a routing or billing perspective, but instead will be considered as traffic exchanged solely between Swiftel, LLC and the CLEC utilizing AT&T switching.
- 8.7.1 Swiftel, LLC is solely responsible for negotiating and executing any appropriate contractual agreements with the terminating carrier for the exchange of traffic with a CLEC utilizing AT&T switching. AT&T will not be liable for any compensation to the terminating carrier or to Swiftel, LLC. In the event that the terminating third party carrier imposes on AT&T any charges or costs for the delivery of such traffic, Swiftel, LLC shall reimburse AT&T for all such charges or costs.
- 8.8 Swiftel, LLC shall send all IntraLATA toll traffic to be terminated by an independent telephone company to the End User's IntraLATA toll provider and shall not send such traffic to AT&T as Transit Traffic. IntraLATA toll traffic shall be any traffic that originates outside of the terminating independent telephone company's local calling area.

## 9 Ordering Charges

- 9.1 The facilities purchased pursuant to this Attachment shall be ordered via the ASR process.
- 9.2 The rates, terms and conditions associated with submission and processing of ASRs are as set forth in BellSouth's FCC No. 1 Tariff, Section 5.

#### 10 Basic 911 and E911 Interconnection

- Basic 911 and E911 provides a caller access to the applicable emergency service bureau by dialing 911.
- Basic 911 Interconnection. AT&T will provide to Swiftel, LLC a list consisting of each municipality that subscribes to Basic 911 service. The list will also provide, if known, the E911 conversion date for each municipality and, for network routing purposes, a ten (10) digit directory number representing the appropriate emergency answering position for each municipality subscribing to 911. Swiftel, LLC will be required to arrange to accept 911 calls from its end users in municipalities that subscribe to Basic 911 service and translate the 911 call to the appropriate ten (10) digit directory number as stated on the list provided by AT&T. Swiftel, LLC will be required to route that call to the appropriate PSAP.

Version: 2Q07 Standard ICA

When a municipality converts to E911 service, Swiftel, LLC will be required to begin using E911 procedures.

- 10.3 E911 Interconnection. Swiftel, LLC shall install a minimum of two (2) dedicated trunks originating from its SWC and terminating to the appropriate E911 tandem. The SWC must be in the same LATA as the E911 tandem. The dedicated trunks shall be, at a minimum, DS0 level trunks configured as part of a digital (one point five forty-four (1.544) Mb/s) interface (DS1 facility). The configuration shall use CAMA-type signaling with MF pulsing or SS7/ISUP signaling either of which shall deliver ANI with the voice portion of the call. If SS7/ISUP connectivity is used, Swiftel, LLC shall follow the procedures as set forth in Appendix A of the CLEC Users Guide to E911 for Facility Based Providers that is located on the AT&T Interconnection Web site. If the user interface is digital, MF pulses as well as other AC signals shall be encoded per the u-255 Law convention. Swiftel, LLC will be required to provide AT&T daily updates to the E911 database. Swiftel, LLC will be required to forward 911 calls to the appropriate E911 tandem along with ANI based upon the current E911 end office to tandem homing arrangement as provided by AT&T. If the E911 tandem trunks are not available, Swiftel, LLC will be required to route the call to a designated seven (7) digit or ten (10) digit local number residing in the appropriate PSAP. This call will be transported over AT&T's interoffice network and will not carry the ANI of the calling party. Swiftel, LLC shall be responsible for providing AT&T with complete and accurate data for submission to the 911/E911 database for the purpose of providing 911/E911 to its end users.
- Trunks and facilities for 911 Interconnection may be ordered by Swiftel, LLC from AT&T pursuant to the terms and conditions set forth in this Attachment.
- The detailed practices and procedures for 911/E911 interconnection are contained in the E911 Local Exchange Carrier Guide For Facility-Based Providers that is located on the AT&T Interconnection Services Web site.

#### 11 SS7 Network Interconnection

11.1 SS7 Signaling. Both Parties will utilize LEC-to-LEC SS7 Signaling, where available, in conjunction with all traffic in order to enable interoperability of CLASS features and functions except for call return. SS7 signaling parameters will be provided, including but not limited to ANI, originating line information (OLI) calling company category and charge number. Privacy indicators will be honored, and the Parties will exchange Transactional Capabilities Application Part (TCAP) messages to facilitate SS7 based features between the respective networks. Neither Party shall alter the SS7 parameters, or be a party to altering such parameters, or knowingly pass SS7 parameters that have been altered in order to circumvent appropriate interconnection charges. Nothing herein shall obligate or otherwise require AT&T to send SS7 messages or call-related database queries

Version: 2Q07 Standard ICA

to Swiftel, LLC's or any other third party's call-related database, unless otherwise agreed to by the Parties under a separate agreement.

- 11.2 <u>Signaling Call Information.</u> AT&T and Swiftel, LLC will send and receive ten (10) digits for Local Traffic. Additionally, AT&T and Swiftel, LLC will exchange the proper call information, (i.e., originated call company number and destination call company number, CIC, and OZZ) including all proper translations for routing between networks and any information necessary for billing.
- 11.3 SS7 Network Interconnection is the interconnection of Swiftel, LLC LSTP switches or Swiftel, LLC local or tandem switching systems with AT&T STP switches. This interconnection provides connectivity that enables the exchange of SS7 messages among AT&T switching systems and databases, Swiftel, LLC local or tandem switching systems, and other third party switching systems directly connected to the AT&T SS7 network.
- 11.3.1 The connectivity provided by SS7 Network Interconnection shall fully support the functions of AT&T switching systems and databases and Swiftel, LLC or other third party switching systems with A-link access to the AT&T SS7 network.
- 11.3.2 If traffic is routed based on dialed or translated digits between a Swiftel, LLC local switching system and an AT&T or other third party local switching system, either directly or via an AT&T tandem switching system, then it is a requirement that the AT&T SS7 network convey via SS7 Network Interconnection the TCAP messages that are necessary to provide Call Management services (i.e., Automatic Callback, Automatic Recall, and Screening List Editing) between the Swiftel, LLC LSTP switches and AT&T or other third party local switch.
- 11.3.3 SS7 Network Interconnection shall provide:
- 11.3.3.1 Signaling Data Link functions, as specified in ANSI T1.111.2;
- 11.3.3.2 Signaling Link functions, as specified in ANSI T1.111.3; and
- 11.3.3.3 Signaling Network Management functions, as specified in ANSI T1.111.4.
- SS7 Network Interconnection shall provide all functions of the SCCP necessary for Class 0 (basic connectionless) service as specified in ANSI T1.112. This includes GTT and SCCP Management procedures as specified in ANSI T1.112.4. Where the destination signaling point is an AT&T switching system or DB, or is another third party local or tandem switching system directly connected to the AT&T SS7 network, SS7 Network Interconnection shall include final GTT of messages to the destination and SCCP Subsystem Management of the destination. Where the destination signaling point is a Swiftel, LLC local or tandem switching system, SS7 Network Interconnection shall include intermediate GTT of messages to a gateway pair of Swiftel, LLC LSTPs and shall not include SCCP Subsystem Management of the destination.

Version: 2Q07 Standard ICA

- 11.3.5 SS7 Network Interconnection shall provide all functions of the ISUP as specified in ANSI T1.113.
- 11.3.6 SS7 Network Interconnection shall provide all functions of the TCAP as specified in ANSI T1.114.
- 11.3.7 If Internetwork MRVT and SRVT become approved ANSI standards and available capabilities of AT&T STPs, SS7 Network Interconnection may provide these functions of the OMAP.
- Interface Requirements. The following SS7 Network Interconnection interface options are available to connect Swiftel, LLC or Swiftel, LLC-designated local or tandem switching systems or signaling transfer point switches to the AT&T SS7 network:
- 11.4.1 A-link interface from Swiftel, LLC local or tandem switching systems; and
- 11.4.2 B-link interface from Swiftel, LLC STPs.
- The Signaling Point of Interconnection for each link shall be located at a cross-connect element in the central office where the AT&T STP is located. There shall be a DS1 or higher rate transport interface at each of the signaling points of interconnection. Each signaling link shall appear as a DS0 channel within the DS1 or higher rate interface.
- 11.4.4 AT&T shall provide intraoffice diversity between the Signaling Point of Interconnection and the AT&T STP, so that no single failure of intraoffice facilities or equipment shall cause the failure of both B-links in a layer connecting to an AT&T STP.
- 11.4.5 The protocol interface requirements for SS7 Network Interconnection include the MTP, ISUP, SCCP, and TCAP. These protocol interfaces shall conform to the applicable industry standard technical references.
- 11.4.6 AT&T shall set message screening parameters to accept messages from Swiftel, LLC local or tandem switching systems destined to any signaling point in the AT&T SS7 network with which the Swiftel, LLC switching system has a valid signaling relationship.
- 11.5 Rates. The Parties shall institute a "bill and keep" compensation plan under which neither Party will charge the other Party for ISUP CCS7 signaling messages associated with Local Traffic. The portion of ISUP CCS7 signaling messages utilized for Local Traffic, which is subject to bill and keep in accordance with this section, shall be determined based upon the application of the applicable signaling factors set forth in AT&T's Jurisdictional Factors Reporting Guide. All other CCS7 signaling messages associated with Local Traffic will be billed at the rates set forth in Exhibit A. In addition, CCS7 facility charges, including charges for

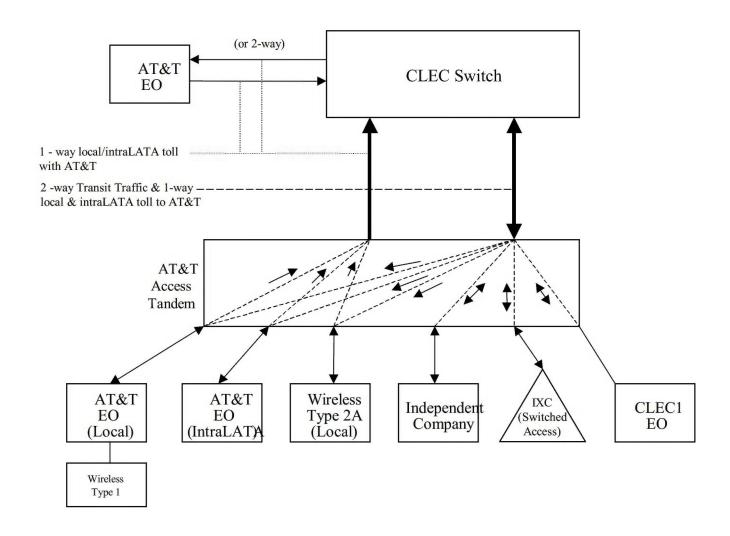
Version: 2Q07 Standard ICA

signaling ports and signaling links, utilized for Local Traffic will be billed at the rates set forth in Exhibit A. CCS7 signaling messages, signaling ports, and signaling links associated with interstate calls and with intrastate non-local calls, shall be billed in accordance with the applicable AT&T intrastate Access Services Tariff and BellSouth's FCC No. 1 Tariff for switched access services.

Version: 2Q07 Standard ICA

# **Basic Architecture**

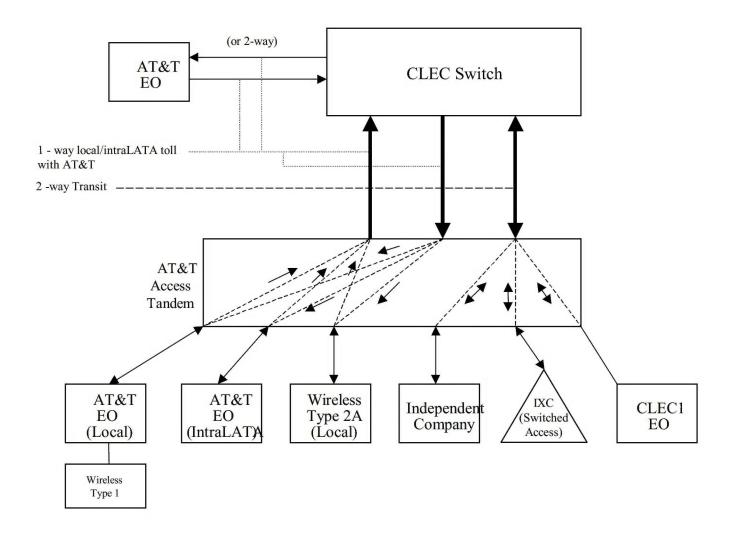
#### Exhibit B



Version: 2Q0 04/26/07

# **One-Way Architecture**

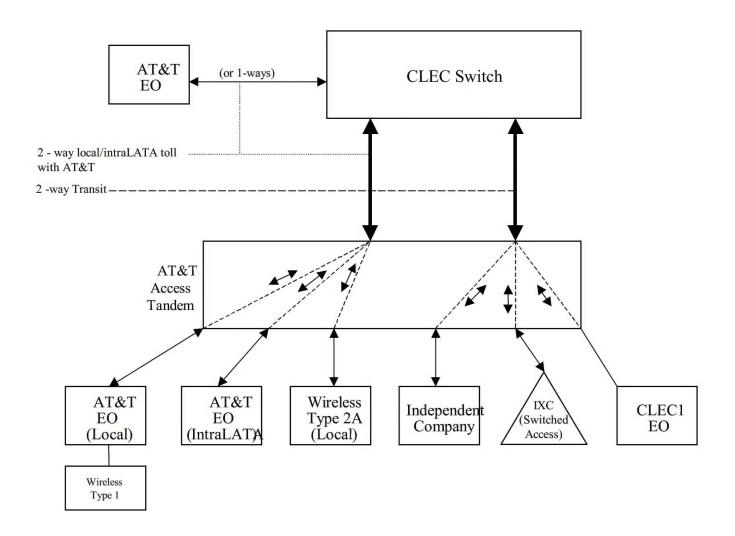
#### **Exhibit C**



Version: 2Q0 04/26/07

# **Two-Way Architecture**

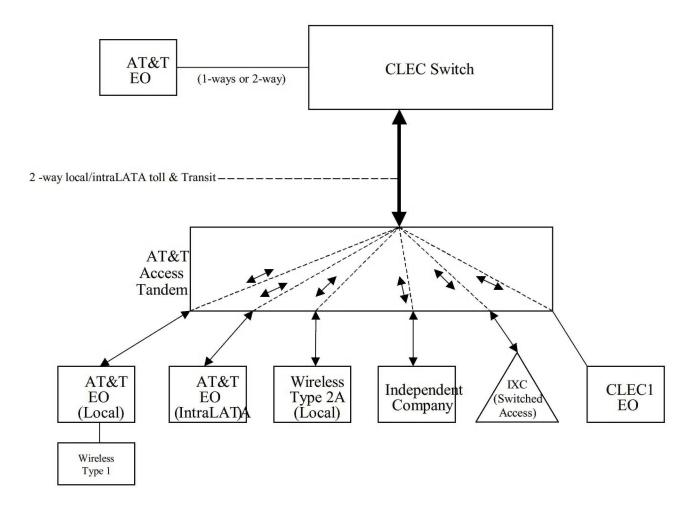
#### **Exhibit D**



Version: 2Q0 04/26/07

# **Supergroup Architecture**

#### **Exhibit E**



Version: 2Q07 Standard ICA

OCAL IN	ERCONNECTION - Florida												Att: 3 Exh: A			
CATEGORY	RATE ELEMENTS	Interim	n Zone	BCS	usoc	RATES(\$)					Svc Order Submitted Elec per LSR		Incremental Charge - Manual Svc Order vs. Electronic- 1st	Incremental Charge - Manual Svc Order vs. Electronic- Add'I	Incremental Charge - Manual Svc Order vs. Electronic- Disc 1st	Incrementa Charge - Manual Svo Order vs. Electronic- Disc Add'l
-					_	Rec	Nonred		Nonrecurring		001150	004444	OSS	Rates(\$)		
							First	Add'I	First	Add'l	SOMEC	SOMAN	SOMAN	SOMAN	SOMAN	SOMAN
OCAL INTER	CONNECTION (CALL TRANSPORT AND TERMINATION)															+
	: "bk" beside a rate indicates that the Parties have agreed to bill a	and keer	fortha	t alament nursuan	t to the terms	and conditions is	Attachment 2									
	EM SWITCHING	ina keep	IOI IIIa	u element pursuan	it to the terms a	and conditions ii	Attacilinent 3.									
17012	Tandem Switching Function Per MOU					0.0006019bk										
	Multiple Tandem Switching, per MOU (applies to intial tandem					0.00000										+
	only)					0.0006019										
	Tandem Intermediary Charge, per MOU*					0.0025										
* This	charge is applicable only to transit traffic and is applied in addition	n to app	licable	switching and/or ir	nterconnection	charges.										
TRUN	K CHARGE															
	Installation Trunk Side Service - per DS0			OHD	TPP6X		21.73	8.19								
	Installation Trunk Side Service - per DS0			OHD	TPP9X	0.00	21.73	8.19								
-	Dedicated End Office Trunk Port Service-per DS0**			OHD OH1 OH1MS	TDEOP TDE1P	0.00										+
	Dedicated End Office Trunk Port Service-per DS1**  Dedicated Tandem Trunk Port Service-per DS0**			OHI OHIMS OHD	TDWOP	0.00										
	Dedicated Tandem Trunk Port Service-per DS0**  Dedicated Tandem Trunk Port Service-per DS1**			OH1 OH1MS	TDW0P	0.00										+
** Thi	s rate element is recovered on a per MOU basis and is included in	the Ene	Office				olomonte									
	s rate element is recovered on a per MOO basis and is included in MON TRANSPORT (Shared)	THE LINE	. Onlice	ownering and Tal		y, per mou rate	oranient8									
00	Common Transport - Per Mile, Per MOU					0.0000035bk										T
	Common Transport - Facilities Termination Per MOU					0.0004372bk										
OCAL INTER	CONNECTION (DEDICATED TRANSPORT)															
	ROFFICE CHANNEL - DEDICATED TRANSPORT															
	Interoffice Channel - Dedicated Transport - 2-Wire Voice Grade -			- 110 ·												
	Per Mile per month			ОНМ	1L5NF	0.0091										
	Interoffice Channel - Dedicated Transport- 2- Wire Voice Grade -								23000							
	Facility Termination per month			ОНМ	1L5NF	25.32	47.35	31.78	18.31	7.03						
	Interoffice Channel - Dedicated Transport - 56 kbps - per mile per															
	month			OHM	1L5NK	0.0091										
	Interoffice Channel - Dedicated Transport - 56 kbps - Facility					10.11		0.4 =0	40.04							
	Termination per month			ОНМ	1L5NK	18.44	47.35	31.78	18.31	7.03						
	Interoffice Channel - Dedicated Transport - 64 kbps - per mile per month			ОНМ	1L5NK	0.0091										
_	Interoffice Channel - Dedicated Transport - 64 kbps - Facility			Onivi	ILDINK	0.0091										+
	Termination per month			ОНМ	1L5NK	18.44	47.35	31.78	18.31	7.03						
_	Interoffice Channel - Dedicated Channel - DS1 - Per Mile per			OT IIVI	ILDIVIC	10.44	47.00	01.70	10.01	7.00						
	month			OH1, OH1MS	1L5NL	0.1856										
	Interoffice Channel - Dedicated Tranport - DS1 - Facility						121			F						+
	Termination per month			OH1, OH1MS	1L5NL	88.44	105.54	98.47	21.47	19.05						
	Interoffice Channel - Dedicated Transport - DS3 - Per Mile per															
	month			OH3, OH3MS	1L5NM	3.87										
	Interoffice Channel - Dedicated Transport - DS3 - Facility															
	Termination per month			OH3, OH3MS	1L5NM	1,071.00	335.46	219.28	72.03	70.56						
LOCA	L CHANNEL - DEDICATED TRANSPORT															
	Local Channel - Dedicated - 2-Wire Voice Grade per month			OHM	TEFV2	19.66	265.84	46.97	37.63	4.00						
	Local Channel - Dedicated - 4-Wire Voice Grade per month			OHM	TEFV4	20.45	266.54	47.67	44.22	5.33						
_	Local Channel - Dedicated - DS1 per month			OH1	TEFHG	36.49	216.65	183.54	24.30	16.95						+
	Local Channel - Dedicated - DS3 Facility Termination per month			ОНЗ	TEFHJ	531.91	556.37	343.01	139.13	96.84						
LOCA	L INTERCONNECTION MID-SPAN MEET		$\overline{}$	Q1 l3	LIELUA	551.91	550.37	343.01	139.13	90.64						
LUCA	Local Channel - Dedicated - DS1 per month			OH1MS	TEFHG	0.00	0.00									
	Local Channel - Dedicated - DS3 per month			OH3MS	TEFHJ	0.00	0.00									
MULT	IPLEXERS			01101110	1.2	0.00	0.00									
	Channelization - DS1 to DS0 Channel System			OH1, OH1MS	SATN1	146.77	101.42	71.62	11.09	10.49						
	DS3 to DS1 Channel System per month			OH3, OH3MS	SATNS	211.19	199.28	118.64	40.34	39.07						
	DS3 Interface Unit (DS1 COCI) per month			OH1, OH1MS	SATCO	13.76	10.07	7.08								
	: If no rate is identified in the contract, the rates, terms, and cond	itions fo	r the sp	ecific service or fu	ınction will be	as set forth in ap	plicable BellSo	uth tariff.								
IGNALING (C																
NOTE	:"bk" beside a rate indicates that the parties have agreed to bill a	nd keep	for that				Attachment 3.		,							
	CCS7 Signaling Termination, Per STP Port			UDB	PT8SX	135.05										+
	CCS7 Signaling Usage, Per TCAP Message CCS7 Signaling Connection, Per DS1 level link (A link)			LIDD	TPP6A	0.0000607	40.57	40.57	40.04	40.04						+
	IUUS/ Signaling Connection, Per DS1 level link (A link)	1		UDB		17.93	43.57	43.57	18.31	18.31						4
				LIDB	TDDOA	47.00	40 50	40 57	40.04	40.01						
$\equiv$	CCS7 Signaling Connection, Per DS3 level link (A link) CCS7 Signaling Connection, Per DS1 level link (B link) (also known			ŲDB	TPP9A	17.93	43.57	43.57	18.31	18.31						

LOCAL INT	ERCONNECTION - Florida												Att: 3 Exh: A			
CATEGORY	RATE ELEMENTS	Interim	Zone	BCS	usoc	RATES(\$)						Svc Order Submitted Manually per LSR		Charge -	Incremental Charge - Manual Svc Order vs. Electronic- Disc 1st	Charge -
							Nonrecurring		Nonrecurring D	isconnect			oss	Rates(\$)		
	The same of the sa					Rec	First	Add'l	First	Add'l	SOMEC	SOMAN	SOMAN	SOMAN	SOMAN	SOMAN
	CCS7 Signaling Connection, Per DS3 level link (B link) (also known as D link)			UDB	TPP9B	17.93	43.57	43.57	18.31	18.31						
	CCS7 Signaling Usage, Per ISUP Message					0.0000152bk										
	CCS7 Signaling Usage Surrogate, per link per LATA			UDB	STU56	694.32bk										
	CCS7 Signaling Point Code, per Originating Point Code Establishment or Change, per STP affected			UDB	CCAPO		46.03	46.03	46.03	46.03						
	CCS7 Signaling Point Code, per Destination Point Code Establishment or Change, Per Stp Affected			UDB	CCAPD											
	CCS7 Signaling Connection, Switched access service, interface groups, transmissiom paths 6 DS1 level path with bit stream signaling			UDB	TPP6X	17.93	43.57	43.57	18.31	18.31						
	CCS7 Signaling Connection, Switched access service, interface groups, transmissiom paths 9 DS3 level path with bit stream signaling			UDB	TPP9X	17.93	43.57	43.57	18.31	18.31						

# **Attachment 4**

# **AT&T Collocation**

Version: 2Q07 Standard ICA

# **Table of Contents**

1.	Scope of Attachment
2	Optional Reports6
3	Collocation Options
4	Occupancy12
5	Use of Collocation Space14
6	Ordering and Preparation of Collocation Space22
7	Construction and Provisioning26
8	Rates and Charges
9	Insurance
10	Mechanics Lien
11	Inspections
12	Security and Safety Requirements46
13	Destruction of Collocation Space
14	Eminent Domain50
15	Nonexclusivity50
Env	rironmental & Safety PrinciplesExhibit A
Rat	esExhibit B
Ten	nessee Regulatory Authority (TRA) Offered Language and RatesExhibit C

Version: 2Q07 Standard ICA

#### AT&T COLLOCATION

#### 1. Scope of Attachment

#### 1.1 AT&T Premises

- 1.1.1 The rates, terms and conditions contained within this Attachment shall only apply when Swiftel, LLC is physically collocated as a sole occupant or as a Host within an AT&T Premises pursuant to this Attachment. AT&T Premises, as defined in this Attachment includes AT&T Central Offices, and Remote Terminals (hereinafter "AT&T Premises"). This Attachment is applicable to AT&T Premises owned or leased by AT&T. Where not specified, the language in this Attachment applies to both Central Office and Remote Site Collocation.
- Third Party Property. If the AT&T Premises, or the property on which it is located, is leased by AT&T from a third party or otherwise controlled by a third party, special considerations and intervals may apply in addition to the terms and conditions of this Attachment. Additionally, where AT&T notifies Swiftel, LLC that AT&T's agreement with a third party does not grant AT&T the ability to provide access and use rights to others, upon Swiftel, LLC's request, AT&T will use commercially reasonable efforts to obtain the owner's consent and to otherwise secure such rights for Swiftel, LLC. Swiftel, LLC agrees to reimburse AT&T for all costs incurred by AT&T in obtaining such rights for Swiftel, LLC. In cases where a third party agreement does not grant AT&T the right to provide access and use rights to others as contemplated by this Attachment and AT&T, is unable to secure such access and use rights for Swiftel, LLC, Swiftel, LLC shall be responsible for obtaining such permission to access and use such property. AT&T shall cooperate with Swiftel, LLC in obtaining such permission.

#### 1.2 Right to Occupy

- 1.2.1 AT&T shall offer to Swiftel, LLC collocation on rates, terms and conditions that are just, reasonable, nondiscriminatory and consistent with the rules of the FCC. Subject to the rates, terms and conditions of this Attachment, where space is available and it is technically feasible, AT&T will allow Swiftel, LLC to occupy a certain area designated by AT&T within an AT&T Premises, or on AT&T property upon which the AT&T Premises is located, of a size which is specified by Swiftel, LLC and agreed to by AT&T (hereinafter "Collocation Space"). Except as otherwise specified, any references to Collocation Space shall be for physical collocation. The necessary rates, terms and conditions for a premises as defined by the FCC, other than AT&T Premises, shall be negotiated upon reasonable request for collocation at such premises.
- 1.2.2 Neither AT&T nor any of AT&T's affiliates may reserve space for future use on more preferential terms than those set forth in this Attachment.
- 1.2.2.1 In all states other than Florida, the size specified by Swiftel, LLC may contemplate a request for space sufficient to accommodate Swiftel, LLC's growth within a twenty-four (24) month period.

Version: 2Q07 Standard ICA

- 1.2.2.2 In the state of Florida, the size specified by Swiftel, LLC may contemplate a request for space sufficient to accommodate Swiftel, LLC's growth within an eighteen (18) month period.
- 1.3 Space Allocation. AT&T shall assign Swiftel, LLC Collocation Space that utilizes existing infrastructure (e.g., heating, ventilation, air conditioning (HVAC), lighting and available power), if such space is available for collocation. Otherwise, AT&T shall attempt to accommodate Swiftel, LLC's requested space preferences, if any, including the provision of contiguous space for any subsequent request for collocation. In allocating Collocation Space, AT&T shall not materially increase Swiftel, LLC's cost or materially delay Swiftel, LLC's occupation and use of the Collocation Space, assign Collocation Space that will impair the quality of service or otherwise limit the service Swiftel, LLC wishes to offer, reduce unreasonably the total space available for physical collocation or preclude reasonable physical collocation within the AT&T Premises. Space shall not be available for collocation if it is: (a) physically occupied by non-obsolete equipment: (b) assigned to another collocated telecommunications carrier: (c) used to provide physical access to occupied space; (d) used to enable technicians to work on equipment located within occupied space; (e) properly reserved for future use, either by AT&T or another collocated telecommunications carrier; or (f) essential for the administration and proper functioning of the AT&T Premises. AT&T may segregate Collocation Space and require separate entrances for collocated telecommunications carriers to access their Collocation Space, pursuant to FCC Rules.

### 1.4 <u>Transfer of Collocation Space</u>

- 1.4.1 Swiftel, LLC shall be allowed to transfer Collocation Space to another CLEC under the following conditions: (1) the AT&T Premises is not at or near space exhaustion; (2) the transfer of space shall be contingent upon AT&T's approval, which will not be unreasonably withheld; (3) Swiftel, LLC has no unpaid, undisputed collocation charges; and (4) the transfer of the Collocation Space is in conjunction with Swiftel, LLC's sale of all or substantially all, of the in-place collocation equipment to the same CLEC.
- 1.4.2 The responsibilities of Swiftel, LLC shall include: (1) submitting a letter of authorization to AT&T for the transfer; (2) entering into a transfer agreement with AT&T and the acquiring CLEC; and (3) returning all Security Access Devices to AT&T. The responsibilities of the acquiring CLEC shall include: (1) submitting an application to AT&T for the transfer of the Collocation Space; (2) satisfying all requirements of its interconnection agreement with AT&T; (3) submitting a letter to AT&T for the assumption of services; and (4) entering into a transfer agreement with AT&T and Swiftel, LLC.
- 1.4.3 In conjunction with a transfer of Collocation Space, any services associated with the Collocation Space shall be transferred pursuant to separately negotiated rates, terms and conditions.

Version: 2007 Standard ICA

#### 1.5 Space Reclamation

- 1.5.1 In the event of space exhaust within an AT&T Premises, AT&T may include in its documentation for the Petition for Waiver filed with the Commission, any unutilized space in the AT&T Premises. Swiftel, LLC will be responsible for the justification of unutilized space within its Collocation Space, if the Commission requires such justification.
- 1.5.2 AT&T may reclaim unused Collocation Space when an AT&T Premises is at, or near, space exhaustion and Swiftel, LLC cannot demonstrate that Swiftel, LLC will utilize the Collocation Space in the time frames set forth below in Section 1.5.3. In the event of space exhaust or near exhaust within an AT&T Premises, AT&T will provide written notice to Swiftel, LLC requesting that Swiftel, LLC release non-utilized Collocation Space to AT&T, when one hundred percent (100%) of the Collocation Space in Swiftel, LLC's collocation arrangement is not being utilized.
- 1.5.3 Within twenty (20) days of receipt of written notification from AT&T, Swiftel, LLC shall either: (1) return the non-utilized Collocation Space to AT&T in which case Swiftel, LLC shall be relieved of all obligations for charges associated with that portion of the Collocation Space applicable from the date the Collocation Space is returned to AT&T; or (2) for all states, with the exception of Florida, provide AT&T with information demonstrating that the Collocation Space will be utilized within twenty-four (24) months from the date Swiftel, LLC accepted the Collocation Space (Acceptance Date) from AT&T. For Florida, Swiftel, LLC shall provide information to AT&T demonstrating that the Collocation Space will be utilized within eighteen (18) months from the Acceptance Date.
- 1.5.4 Disputes concerning AT&T's claim of space exhaust, or near exhaust, or Swiftel, LLC's refusal to return requested Collocation Space should be resolved by AT&T and Swiftel, LLC pursuant to the dispute resolution language contained in the General Terms and Conditions.
- 1.6 <u>Use of Space.</u> Swiftel, LLC may only place in the Collocation Space equipment necessary for interconnection with AT&T's services/facilities or for accessing AT&T's unbundled network elements for the provision of Telecommunications Services, as specifically set forth in this Agreement. The Collocation Space assigned to Swiftel, LLC may not be used for any purposes other than as specifically described herein, including, but not limited to office space or a place of reporting for Swiftel, LLC's employees or certified suppliers.
- 1.7 <u>Rates and Charges.</u> Swiftel, LLC agrees to pay the rates and charges identified in Exhibit B.
- 1.8 <u>Due Dates.</u> If any due date contained in this Attachment falls on a weekend or a national holiday, then the due date will be the next business day thereafter. For intervals of ten (10) days or less, national holidays will be excluded. For purposes of this Attachment, national holidays include the following: New Year's Day,

Version: 2Q07 Standard ICA

Martin Luther King, Jr. Day, President's Day (Washington's Birthday), Memorial Day, Independence Day, Labor Day, Columbus Day, Veteran's Day, Thanksgiving Day and Christmas Day.

1.9 <u>Compliance.</u> Subject to Section 24 of the General Terms and Conditions of this Agreement, the Parties agree to comply with all applicable federal, state, county, local and administrative laws, rules, ordinances, regulations and codes in the performance of their obligations hereunder.

### 2 Optional Reports

- 2.1 Space Availability Report. Upon request from Swiftel, LLC and at Swiftel, LLC's expense, AT&T will provide a written report (Space Availability Report) describing in detail the space that is currently available for collocation at a particular AT&T Premises. This report will include the amount of Collocation Space available at the AT&T Premises requested, the number of collocators present at the AT&T Premises, any modifications in the use of the space since the last report on the AT&T Premises requested and the measures AT&T is taking to make additional space available for collocation arrangements. A Space Availability Report does not reserve space at the AT&T Premises for which the Space Availability Report was requested by Swiftel, LLC.
- 2.1.1 The request from Swiftel, LLC for a Space Availability Report must be in writing and include the AT&T Premises street address, as identified in the LERG, and the CLLI code for the AT&T Premises requested. CLLI code information is located in the NECA Tariff FCC No. 4.
- 2.1.2 AT&T will respond to a request for a Space Availability Report for a particular AT&T Premises within ten (10) days of the receipt of such request.
- 2.1.3 AT&T will use commercially reasonable efforts to respond in ten (10) days to a Space Availability Report request when the request includes from two (2) to five (5) AT&T Premises within the same state. The response time for Space Availability Report requests of more than five (5) AT&T Premises, whether the request is for the same state or for two (2) or more states within the AT&T Southeast Region 9-State, shall be negotiated between the Parties.
- 2.2 Remote Terminal Information. Upon request, AT&T will provide Swiftel, LLC with the following information concerning AT&T's remote terminals: (i) the address of the remote terminal; (ii) the CLLI code of the remote terminal; (iii) the carrier serving area of the remote terminal; (iv) the designation of which remote terminals subtend a particular central office; and (v) the number and address of customers that are served by a particular remote terminal.
- 2.2.1 AT&T will provide this information within thirty (30) days of a Swiftel, LLC request subject to the following conditions: (i) the information will only be provided on a CD in the same format in which it appears in AT&T's systems; and (ii) the information will only be provided for each serving wire center designated by Swiftel, LLC, up to a maximum of thirty (30) wire centers per Swiftel, LLC request per month per state. AT&T will bill the nonrecurring charge pursuant to

Version: 2Q07 Standard ICA

the rates in Exhibit B at the time AT&T sends the CD.

## **3 Collocation Options**

3.1 Cageless Collocation. AT&T shall allow Swiftel, LLC to collocate Swiftel, LLC's equipment and facilities without requiring the construction of a cage or similar structure. AT&T shall allow Swiftel, LLC to have direct access to Swiftel, LLC's equipment and facilities in accordance with Section 5.1.2 below. AT&T shall make cageless collocation available in single bay increments. Except where Swiftel, LLC's equipment requires special technical considerations (e.g., special cable racking or isolated ground plane), AT&T shall assign cageless Collocation Space in conventional equipment rack lineups where feasible. For equipment requiring special technical considerations, Swiftel, LLC must provide the equipment layout, including spatial dimensions for such equipment pursuant to generic requirements contained in Telcordia GR-63-Core, and shall be responsible for compliance with all special technical requirements associated with such equipment.

#### 3.2 <u>Caged Collocation</u>

- 3.2.1 AT&T will make caged Collocation Space in Central Offices available in fifty (50) square foot increments. At Swiftel, LLC's option and expense, Swiftel, LLC will arrange with a Supplier certified by AT&T (AT&T Certified Supplier) to construct a collocation arrangement enclosure in accordance with AT&T's specifications for a wire mesh enclosure prior to starting equipment installation. Where local building codes require enclosure specifications more stringent than AT&T's wire mesh enclosure specifications, Swiftel, LLC and Swiftel, LLC's AT&T Certified Supplier must comply with the more stringent local building code requirements. Swiftel, LLC's AT&T Certified Supplier shall be responsible for filing and obtaining any and all necessary permits and/or licenses for such construction. AT&T or AT&T's designated agent or contractor shall provide, at Swiftel, LLC's expense, documentation, which may include existing building architectural drawings, enclosure drawings, specifications, etc., necessary for Swiftel, LLC's AT&T Certified Supplier to obtain all necessary permits and/or other licenses. Swiftel, LLC's AT&T Certified Supplier shall bill Swiftel, LLC directly for all work performed for Swiftel, LLC. AT&T shall have no liability for, nor responsibility to pay, such charges imposed by Swiftel, LLC's AT&T Certified Supplier. Swiftel, LLC must provide the local AT&T Central Office Building Contact with two (2) Access Keys that will allow entry into the locked enclosure. Except in the case of an emergency, AT&T will not access Swiftel, LLC's locked enclosure prior to notifying Swiftel, LLC at least forty-eight (48) hours or two (2) business days, whichever is greater, before access to Swiftel, LLC's Collocation Space is required. Upon request, AT&T shall construct the enclosure for Swiftel, LLC.
- 3.2.2 In the event Swiftel, LLC's AT&T Certified Supplier will construct the collocation arrangement enclosure, AT&T may elect to review Swiftel, LLC's plans and specifications, prior to allowing the construction to start, to ensure

Version: 2Q07 Standard ICA

compliance with AT&T's wire mesh enclosure specifications. AT&T will notify Swiftel, LLC of its desire to conduct this review in AT&T's Application Response, as defined herein, to Swiftel, LLC's Initial Application. If Swiftel, LLC's Initial Application does not indicate its desire to construct its own enclosure and Swiftel, LLC subsequently decides to construct its own enclosure prior to AT&T's Application Response, then Swiftel, LLC will resubmit its Initial Application, indicating its desire to construct its own enclosure. If Swiftel, LLC subsequently decides construct its own enclosure after the bona fide firm order (hereinafter "BFFO") has been accepted by AT&T, Swiftel, LLC will submit a Subsequent Application, as defined in Section 6.2 below. If AT&T elects to review Swiftel, LLC's plans and specifications, then AT&T will provide notification to Swiftel, LLC within ten (10) days after the Initial Application BFFO date or, if a Subsequent Application is submitted as set forth in the preceding sentence, then the Subsequent Application BFFO date. AT&T shall complete its review within fifteen (15) days after AT&T's receipt of Swiftel, LLC's plans and specifications. Regardless of whether or not AT&T elects to review Swiftel, LLC's plans and specifications, AT&T reserves the right to inspect the enclosure after construction has been completed to ensure that it is constructed according to Swiftel, LLC's submitted plans and specifications and/or AT&T's wire mesh enclosure specifications, as applicable. If AT&T decides to inspect the constructed Collocation Space, AT&T will complete its inspection within fifteen (15) days after receipt of Swiftel, LLC's written notification that the enclosure has been completed. Within seven (7) days after AT&T has completed its inspection of Swiftel, LLC's caged Collocation Space, AT&T shall require Swiftel, LLC, at Swiftel, LLC's expense, to remove or correct any structure that does not meet Swiftel, LLC's plans and specifications or AT&T's wire mesh enclosure specifications, as applicable.

### 3.3 <u>Shared Caged Collocation</u>

- Swiftel, LLC may allow other telecommunications carriers to share Swiftel, LLC's caged Collocation Space, pursuant to the terms and conditions agreed to by Swiftel, LLC (Host) and the other telecommunications carriers (Guests) contained in this Section, except where the AT&T Premises is located within a leased space and AT&T is prohibited by said lease from offering such an option to Swiftel, LLC. AT&T shall be notified in writing by Swiftel, LLC upon the execution of any agreement between the Host and its Guest(s) prior to the submission of an application. Further, such notification shall include the name of the Guest(s), the term of the agreement, and a certification by Swiftel, LLC that said agreement imposes upon the Guest(s) the same terms and conditions for Collocation Space as set forth in this Attachment between AT&T and Swiftel, LLC. The term of the agreement between the Host and its Guest(s) shall not exceed the term of this Agreement between AT&T and Swiftel, LLC.
- 3.3.2 Swiftel, LLC, as the Host, shall be the sole interface and responsible Party to AT&T for the assessment and billing of rates and charges contained within this Attachment and for the purposes of ensuring that the safety and security

Version: 2Q07 Standard ICA

requirements of this Attachment are fully complied with by the Guest(s), its employees and agents. AT&T shall provide Swiftel, LLC with a pro-ration of the costs of the Collocation Space based on the number of collocators and the space used by each. There will be a minimum charge of one (1) bay/rack per Host/Guest. In addition to the above, for all states other than Florida, Swiftel, LLC shall be the responsible Party to AT&T for the purpose of submitting applications for initial and additional equipment placement for the Guest(s). In Florida, the Guest(s) may submit its own Initial Application and Subsequent Applications for equipment placement using the Host's ACNA. A separate Guest application shall result in the assessment of an Initial Application Fee or a Subsequent Application Fee, as set forth in Exhibit B, which will be billed to the Host on the date that AT&T provides its written Application Response to the Guest(s) Bona Fide application.

- 3.3.3 Notwithstanding the foregoing, the Guest(s) may submit service orders directly to AT&T to request the provisioning of interconnecting facilities between AT&T and the Guest(s), the provisioning of services, and/or access to Network Elements. The bill for these interconnecting facilities, services and Network Elements will be charged to the Guest(s) pursuant to the applicable AT&T Tariff or the Guest's Interconnection Agreement with AT&T.
- 3.3.4 Swiftel, LLC shall indemnify and hold harmless AT&T from any and all claims, actions, causes of action, of whatever kind or nature arising out of the presence of Swiftel, LLC's Guest(s) in the Collocation Space, except to the extent caused by AT&T's sole negligence, gross negligence, or willful misconduct.
- 3.4 Adjacent Collocation
- 3.4.1 Subject to technical feasibility and space availability, AT&T will permit an adjacent collocation arrangement (Adjacent Arrangement) on AT&T Premises' property only when space within the requested AT&T Premises is legitimately exhausted and where the Adjacent Arrangement does not interfere with access to existing or planned structures or facilities on the AT&T Premises' property. An Adjacent Arrangement shall be constructed or procured by Swiftel, LLC or Swiftel, LLC's AT&T Certified Supplier and must be in conformance with the provisions of AT&T's design and construction specifications. Further, Swiftel, LLC shall construct, procure, maintain and operate said Adjacent Arrangement pursuant to all of the applicable rates, terms and conditions set forth in this Attachment.
- 3.4.2 If Swiftel, LLC requests Adjacent Collocation, pursuant to the conditions stated in Section 3.4 above, Swiftel, LLC must arrange with an AT&T Certified Supplier to construct or procure the Adjacent Arrangement structure in accordance with AT&T's specifications. AT&T will provide the appropriate specifications upon request. Where local building codes require specifications more stringent than AT&T's own specifications, Swiftel, LLC and Swiftel, LLC's AT&T Certified Supplier shall comply with the more stringent local building code requirements. Swiftel, LLC's AT&T Certified Supplier shall be responsible for filing and

Version: 2007 Standard ICA

obtaining any and all necessary zoning, permits and/or licenses for such construction. Swiftel, LLC's AT&T Certified Supplier shall bill Swiftel, LLC directly for all work performed for Swiftel, LLC to comply with this Attachment. AT&T shall have no liability for, nor responsibility to pay such charges imposed by Swiftel, LLC's AT&T Certified Supplier. Swiftel, LLC must provide the local AT&T contact with two (2) cards, keys or other access devices used to gain entry into the locked enclosure. Except in the case of an emergency, AT&T will not access Swiftel, LLC's locked enclosure prior to notifying Swiftel, LLC at least forty-eight (48) hours or two (2) business days, whichever is greater, before access to the Collocation Space is required.

- 3.4.3 Swiftel, LLC must submit its Adjacent Arrangement construction plans and specifications to AT&T when it places its Firm Order. AT&T shall review Swiftel, LLC's plans and specifications prior to the construction of an Adjacent Arrangement to ensure Swiftel, LLC's compliance with AT&T's specifications. AT&T shall complete its review within fifteen (15) days after receipt of the plans and specifications from Swiftel, LLC for the Adjacent Arrangement. AT&T may inspect the Adjacent Arrangement during and after construction is completed to ensure that it is constructed according to Swiftel, LLC's submitted plans and specifications. If AT&T decides to inspect the completed Adjacent Arrangement, AT&T will complete its inspection within fifteen (15) days after receipt of Swiftel, LLC's written notification that the Adjacent Arrangement has been completed. Within seven (7) days after AT&T has completed its inspection of Swiftel, LLC's Adjacent Arrangement, AT&T shall require Swiftel, LLC, at Swiftel, LLC's expense, to remove or correct any structure that does not meet its submitted plans and specifications or AT&T's specifications, as applicable.
- 3.4.4 Swiftel, LLC shall provide a concrete pad, the structure housing the Adjacent Arrangement, HVAC, lighting and all of the facilities that are required to connect the structure (i.e., racking, conduits, etc.) to the AT&T point of demarcation. At Swiftel, LLC's option and where the local authority having jurisdiction permits, AT&T shall provide an AC power source and access to physical Collocation services and facilities, subject to the same nondiscriminatory requirements as those applicable to any other physical Collocation arrangement. In Alabama and Louisiana, at Swiftel, LLC's request and expense, AT&T will provide Direct Current (DC) power to an Adjacent Collocation site where technically feasible, as that term has been defined by the FCC, and in accordance with applicable law. AT&T will provide DC power in an Adjacent Arrangement provided that such provisioning can be done in compliance with the National Electric Code (NEC), all safety and building codes and any local codes, such as, but not limited to, local zoning codes, and upon completion of negotiations between the Parties on the applicable rates and provisioning intervals. Swiftel, LLC will pay for any and all DC power construction and provisioning costs to an Adjacent Arrangement through individual case basis (ICB) pricing that must be paid as follows: fifty percent (50%) before the DC installation work begins and fifty percent (50%) at completion of the DC installation work to the Adjacent Arrangement. Swiftel, LLC's AT&T Certified Supplier shall be responsible, at Swiftel, LLC's sole

Version: 2Q07 Standard ICA

expense, for filing the required documentation to obtain any and all necessary permits and/or licenses for an Adjacent Arrangement. AT&T shall allow Shared Caged Collocation within an Adjacent Arrangement, pursuant to the terms and conditions set forth in Section 3.3 above.

#### 3.5 Direct Connect

- 3.5.1 AT&T will permit Swiftel, LLC to directly interconnect between its own physical/virtual Collocation Spaces within the same AT&T Premises (Direct Connect). Swiftel, LLC shall contract with an AT&T Certified Supplier to place the Direct Connect, which shall be provisioned using facilities owned by Swiftel, LLC. A Direct Connect shall utilize AT&T common cable support structure. There will be a recurring charge per linear foot, per cable, of the actual common cable support structure used by Swiftel, LLC to provision the Direct Connect between its physical/virtual Collocation Spaces. In those instances where Swiftel, LLC's physical/virtual Collocation Spaces are contiguous in the central office, Swiftel, LLC will have the option of using Swiftel, LLC's own technicians to deploy the Direct Connect using either electrical or optical facilities between its Collocation Spaces by constructing its own dedicated cable support structure. Swiftel, LLC will deploy such electrical or optical connections directly between its own equipment without being routed through AT&T's equipment or common cable support structure. Swiftel, LLC may not self-provision a Direct Connect on any AT&T distribution frame, Point of Termination (POT) Bay, Digital System Cross-Connect (DSX) panel or Light Guide Cross-Connect (LGX) panel. Swiftel, LLC is solely responsible for ensuring the integrity of the signal.
- 3.5.2 To place an order for a Direct Connect, Swiftel, LLC must submit an Initial Application or Subsequent Application to AT&T. If no modification to the Collocation Space is requested other than the placement of a Direct Connect, the Co-Carrier Cross Connect/Direct Connect Application Fee for Direct Connect, as defined in Exhibit B, will apply. If other modifications are requested, in addition to the placement of a Direct Connect, either an Initial Application Fee or a Subsequent Application Fee will apply, pursuant to Section 6.2 below. AT&T will bill this nonrecurring charge on the date that AT&T provides an Application Response to Swiftel, LLC.

#### 3.6 <u>Co-Carrier Cross Connect (CCXC)</u>

3.6.1 A CCXC is a cross connection between Swiftel, LLC and another collocated telecommunications carrier, other than AT&T, in the same AT&T Premises. Where technically feasible, AT&T will permit Swiftel, LLC to interconnect between its Collocation Space(s) and the physical/virtual collocation space(s) of another collocated telecommunications carrier(s) within the same AT&T Premises via a CCXC, pursuant to the FCC's Rules. The other collocated telecommunications carrier's agreement must also contain CCXC rates, terms and conditions before AT&T will permit the provisioning of a CCXC between the two (2) collocated carriers. The applicable AT&T charges will be assessed to Swiftel, LLC upon Swiftel, LLC's request for the CCXC. Swiftel, LLC is prohibited from

Version: 2Q07 Standard ICA

using the Collocation Space for the sole or primary purpose of cross-connecting to other collocated telecommunications carriers.

- 3.6.2 Swiftel, LLC must contract with an AT&T Certified Supplier to place the CCXC. The CCXC shall be provisioned using facilities owned by Swiftel, LLC. Such cross-connections to other collocated telecommunications carriers may be made using either electrical or optical facilities. Swiftel, LLC shall be responsible for providing a LOA, with the application, to AT&T from the other collocated telecommunications carrier to which it will be cross-connecting. The CCXC shall utilize AT&T common cable support structure. There will be a recurring charge per linear foot, per cable, of the common cable support structure used by Swiftel, LLC to provision the CCXC to the other collocated telecommunications carrier. In those instances where Swiftel, LLC's equipment and the equipment of the other collocated telecommunications carrier are located in contiguous caged Collocation Space, Swiftel, LLC may use its own technicians to install the CCXC using either electrical or optical facilities between the equipment of both collocated telecommunications carriers by constructing a dedicated cable support structure between the two (2) contiguous cages. Swiftel, LLC shall deploy such electrical or optical cross-connections directly between its own equipment and the equipment of the other collocated telecommunications carrier without being routed through AT&T's equipment or, in the case of a CCXC provisioned between contiguous collocation spaces, common cable support structure. Swiftel, LLC shall not provision CCXC on any AT&T distribution frame, POT Bay, DSX panel or LGX panel. Swiftel, LLC is solely responsible for ensuring the integrity of the signal.
- 3.6.3 To place an order for a CCXC, Swiftel, LLC must submit an application to AT&T. If no modification to the Collocation Space is requested other than the placement of a CCXC, the Co-Carrier Cross Connect/Direct Connect Application Fee for a CCXC, as defined in Exhibit B, will apply. If other modifications are requested, in addition to the placement of a CCXC, either an Initial Application or a Subsequent Application Fee will apply, pursuant to Section 6.2 below. AT&T will bill this nonrecurring charge on the date that it provides an Application Response to Swiftel, LLC.

#### 4 Occupancy

- 4.1 <u>Space Ready Notification.</u> AT&T will notify Swiftel, LLC in writing when the Collocation Space is ready for occupancy (Space Ready Date).
- 4.2 Acceptance Walkthrough. Swiftel, LLC will schedule and complete an acceptance walkthrough of new or additional provisioned Collocation Space with AT&T within fifteen (15) days after the Space Ready Date. AT&T will correct any identified deviations from Swiftel, LLC's original or jointly amended application within seven (7) days after the walkthrough, unless the Parties mutually agree upon a different time frame. AT&T will then establish a new Space Ready Date. Another acceptance walkthrough will be scheduled and conducted within fifteen (15) days after the new Space Ready Date. This follow-

Version: 2007 Standard ICA

up acceptance walkthrough will be limited to only those deviations identified in the initial walkthrough. If Swiftel, LLC completes its acceptance walkthrough within the fifteen (15) day interval associated with the applicable Space Ready Date, billing will begin upon the date of Swiftel, LLC's acceptance of the Collocation Space (Space Acceptance Date). In the event Swiftel, LLC fails to complete an acceptance walkthrough within the fifteen (15) day interval associated with the applicable Space Ready Date, the Collocation Space shall be deemed accepted by Swiftel, LLC on the Space Ready Date and billing will commence from that date.

- 4.3 <u>Early Space Acceptance.</u> If Swiftel, LLC decides to occupy the Collocation Space prior to the Space Ready Date, the date Swiftel, LLC executes the Agreement for Customer Access and Acceptance to Unfinished Collocation Space is the date that will be deemed the Space Acceptance Date and billing will begin from that date.
- 4.4 <u>Equipment Installation.</u> Swiftel, LLC shall notify AT&T in writing that its collocation equipment installation is complete. Swiftel, LLC's collocation equipment installation is complete when Swiftel, LLC's equipment is connected to AT&T's network for the purpose of provisioning Telecommunication Services to Swiftel, LLC's customers. AT&T may refuse to accept any orders for cross-connects until it has received such notice from Swiftel, LLC.
- 4.5 Termination of Occupancy.
- 4.5.1 In addition to any other provisions addressing termination of occupancy in this Agreement, Swiftel, LLC may terminate its occupancy of a particular Collocation Space by submitting a Subsequent Application requesting termination of occupancy for such Collocation Space. Such termination shall be effective upon AT&T's acceptance of the Space Relinquishment Form. Billing for monthly recurring charges will cease on the date that Swiftel, LLC and AT&T conduct an inspection of the terminated space and jointly sign off on the Space Relinquishment Form or on the date that Swiftel, LLC signs off on the Space Relinquishment Form and sends this form to AT&T, provided no discrepancies are found during AT&T's subsequent inspection of the terminated space. If the subsequent inspection by AT&T reveals any discrepancies, billing will cease on the date that AT&T and Swiftel, LLC jointly conduct an inspection, confirming that Swiftel, LLC has corrected all of the noted discrepancies identified by AT&T. A Subsequent Application Fee will not apply for the termination of occupancy; however, specific disconnect fees may apply to the services terminating to such Collocation Space. The particular disconnect fees that would apply in each state are contained in Exhibit B.
- 4.5.2 Upon termination of occupancy, Swiftel, LLC, at its sole expense, shall remove its equipment and any other property owned, leased or controlled by Swiftel, LLC from the Collocation Space. Swiftel, LLC shall have thirty (30) days from the Bona Fide Firm Order (BFFO) date (Termination Date) to complete such removal, including the removal of all equipment and facilities of Swiftel, LLC's

Version: 2007 Standard ICA

Guest(s), unless Swiftel, LLC's Guest(s) has assumed responsibility for the Collocation Space housing the Guest(s)'s equipment and executed the appropriate documentation required by AT&T to transfer the Collocation Space to the Guest(s) prior to Swiftel, LLC's Termination Date.

- 4.5.3 Swiftel, LLC shall continue the payment of all monthly recurring charges to AT&T until the date Swiftel, LLC, and if applicable Swiftel, LLC's Guest(s), has fully vacated the Collocation Space and the Space Relinquishment Form has been accepted by AT&T. If Swiftel, LLC or Swiftel, LLC's Guest(s) fails to vacate the Collocation Space within thirty (30) days from the Termination Date, AT&T shall have the right to remove and dispose of the equipment and any other property of Swiftel, LLC or Swiftel, LLC's Guest(s), in any manner that AT&T deems fit, at Swiftel, LLC's expense and with no liability whatsoever for Swiftel, LLC's property or Swiftel, LLC's Guest(s) property.
- 4.5.4 Upon termination of Swiftel, LLC's right to occupy specific Collocation Space, the Collocation Space will revert back to AT&T's central office space inventory. Swiftel, LLC shall surrender the Collocation Space to AT&T in the same condition as when it was first occupied by Swiftel, LLC, with the exception of ordinary wear and tear, unless otherwise agreed to by the Parties. Swiftel, LLC's AT&T Certified Supplier shall be responsible for updating and making any necessary changes to AT&T's records as required by AT&T specifications including, but not limited to, AT&T's Central Office Record Drawings and ERMA Records. Swiftel, LLC shall be responsible for the cost of removing any Swiftel, LLC constructed enclosure, as well as any supporting structures (e.g., racking, conduits, power cables, etc.), by the Termination Date and restoring the grounds to their original condition.

### 5 Use of Collocation Space

- 5.1 Equipment Type
- 5.1.1 AT&T shall permit the collocation and use of any equipment necessary for interconnection to AT&T's network and/or access to AT&T's unbundled network elements in the provision of Telecommunications Services, as the term "necessary" is defined by FCC 47 C.F.R. § 51.323 (b). The primary purpose and function of any equipment collocated in an AT&T Premises must be for interconnection to AT&T's network or access to AT&T's unbundled network elements in the provision of Telecommunications Services. Equipment is necessary for interconnection if an inability to deploy that equipment would, as a practical, economical, or operational matter, preclude the requesting carrier from obtaining interconnection with AT&T at a level equal in quality to that which AT&T obtains within its own network or what AT&T provides to any affiliate, subsidiary, or other party.
- Examples of equipment that would not be considered necessary include, but are not limited to: traditional circuit switching equipment, equipment used exclusively for call-related databases, computer servers used exclusively for providing information services, OSS equipment used to support collocated

Version: 2Q07 Standard ICA

telecommunications carrier network operations, equipment that generates customer orders, manages trouble tickets or inventory, or stores customer records in centralized databases, etc. AT&T will determine upon receipt of an application if the requested equipment is necessary based on the criteria established by the FCC. Multifunctional equipment placed on an AT&T Premises must not place any greater relative burden on AT&T's property than comparable single-function equipment. AT&T reserves the right to allow the collocation of any equipment on a nondiscriminatory basis.

- 5.1.3 Such equipment must, at a minimum, meet the following Telcordia Network Equipment Building Systems (NEBS) General Equipment Requirements: for Central Offices Criteria Level 1 requirements as outlined in Telcordia Special Report SR-3580, Issue 1 and for Remote Sites Criteria Level 3 requirements as outlined in the Telcordia Special report SR-3580, Issue 1. Except where otherwise required by a Commission, AT&T shall comply with the applicable FCC rules relating to denial of collocation equipment based on Swiftel, LLC's failure to comply with this Section.
- 5.1.3.1 To the extent Swiftel, LLC wishes to place equipment in its collocation that does not meet the standards set forth in 5.1.3, Swiftel, LLC may request in writing, pursuant to the Notices section of the General Terms & Conditions, a waiver to such standards. AT&T may provide a waiver in its sole discretion.
- At a Remote Site, all Swiftel, LLC equipment installation shall comply with AT&T TR 73503-11h, "Grounding Engineering Procedures". Metallic cable sheaths and metallic strength members of optical fiber cables as well as the metallic cable sheaths of all copper conductor cables shall be bonded to the designated grounding bus for the Remote Site Location. All copper conductor pairs, working and non-working, shall be equipped with a solid-state protector unit (over-voltage protection only), which has been listed by a nationally recognized testing laboratory.
- Terminations. Swiftel, LLC shall not request more DS0, DS1, DS3 and/or optical terminations for a collocation arrangement than the total port or termination capacity of the equipment physically installed in the Collocation Space. The total capacity of the equipment collocated in the Collocation Space will include equipment contained in an application, as well as any equipment already placed in the Collocation Space. If full network termination capacity of the equipment being installed is not requested in the application submitted by Swiftel, LLC, additional network terminations for the installed equipment will require the submission of a Subsequent Application. In the event Swiftel, LLC submits an application for terminations that will exceed the total capacity of the collocated equipment, Swiftel, LLC will be informed of the discrepancy by AT&T and required to submit a revision to the application.
- 5.3 <u>Security Interest in Equipment.</u> Commencing with the most current calendar quarter after the Effective Date of this Agreement, and thereafter with respect to each subsequent calendar quarter during the term of this Agreement, Swiftel, LLC

Version: 2Q07 Standard ICA

will, no later than thirty (30) days after the close of such calendar quarter, provide a report to ICS Collocation Product Management, Room 34th Floor, 675 W. Peachtree Street, Atlanta, Georgia 30375, listing any equipment in the Collocation Space (i) that was added during the calendar quarter to which such report pertains, and (ii) for which there is a UCC-1 lien holder or to another entity that has a secured financial interest in such equipment (Secured Equipment). If no Secured Equipment has been installed within a given calendar quarter, no report shall be due hereunder in connection with such calendar quarter.

- No Marketing. Swiftel, LLC shall not use the Collocation Space for marketing purposes, nor shall it place any identifying signs or markings outside the Collocation Space or on the grounds of the AT&T Premises.
- Equipment Identification. Swiftel, LLC shall place a plaque or affix other identification (e.g., stenciling or labeling) to each piece of Swiftel, LLC's equipment, including the appropriate emergency contacts with their corresponding telephone numbers, in order for AT&T to properly identify Swiftel, LLC's equipment in the case of an emergency. For caged Collocation Space, such identification must be placed on a plaque affixed to the outside of the caged enclosure.
- 5.6 Entrance Facilities.
- 5.6.1 Swiftel, LLC may elect to place Swiftel, LLC-owned or Swiftel, LLC leased fiber entrance facilities into its Collocation Space. AT&T will designate the point of interconnection in close proximity to the AT&T Premises housing the Collocation Space, such as at an entrance manhole or a cable vault for Central Offices, which is physically accessible by both Parties. For Central Offices, Swiftel, LLC will provide and place fiber cable in the entrance manhole of sufficient length to be pulled through conduit and into the splice location. Swiftel, LLC will provide and install a sufficient length of fire retardant riser cable, to which AT&T will splice the entrance cable. The fire retardant riser cable will extend from the splice location to Swiftel, LLC's equipment in Swiftel, LLC's Collocation Space. In the event Swiftel, LLC utilizes a non-metallic, riser-type entrance facility, a splice will not be required. For Remote Terminals Swiftel, LLC will provide and place copper cable through conduit from the Remote Site Collocation Space to the feeder distribution interface. Such copper cable must be of sufficient length to reach the splice location for splicing by AT&T. Swiftel, LLC must contact AT&T for authorization and instruction prior to placing any entrance facility cable in an entrance manhole or cable vault. Swiftel, LLC is responsible for the maintenance of the entrance facilities. Nonrecurring charges for cable installation will be assessed on a per cable basis as set forth in Exhibit B upon receipt of Swiftel, LLC's BFFO. Recurring charges for the cable support structure will be billed at the rates set forth in Exhibit B.
- 5.6.2 <u>Central Office Microwave Transmission Facilities.</u> At Swiftel, LLC's request, AT&T will accommodate, where technically feasible and space is available, a

Version: 2Q07 Standard ICA

microwave entrance facility, pursuant to separately negotiated rates, terms and conditions.

- 5.6.3 Central Office Copper and Coaxial Cable Entrance Facilities. In Florida and Georgia, AT&T shall permit Swiftel, LLC to use copper or coaxial cable entrance facilities, if approved by the Commission, but only in those rare instances where Swiftel, LLC demonstrates a necessity and entrance capacity is not at or near exhaust in a particular AT&T Premises in which Swiftel, LLC's Collocation Space is located. In Florida, Swiftel, LLC must have approval by the Commission before it submits a request for copper entrance facilities. Notwithstanding the foregoing, in the case of adjacent collocation, copper facilities may be used between the adjacent collocation arrangement and the central office demarcation point, unless AT&T determines that limited space is available for the placement of these entrance facilities.
- 5.7 <u>Dual Entrance Facilities at a Central Office.</u> AT&T will provide at least two (2) interconnection points at each Central Office where at least two (2) such interconnection points are available and capacity exists. Upon receipt of a request by Swiftel, LLC for dual entrance facilities to its physical Collocation Space, AT&T shall provide Swiftel, LLC with information regarding AT&T's capacity to accommodate the requested dual entrance facilities. If conduit in the serving manhole(s) is available and is not reserved for another purpose or for utilization within twelve (12) months of the receipt of an application for collocation, AT&T will make the requested conduit space available for the installation of a second entrance facility to Swiftel, LLC's Collocation Space. The location of the serving manhole(s) will be determined at the sole discretion of AT&T. Where dual entrance facilities are not available due to a lack of capacity, AT&T will provide this information to Swiftel, LLC in the Application Response.

#### 5.8 Shared Use

- 5.8.1 Swiftel, LLC may utilize spare capacity on an existing telecommunications carrier's entrance facility for the purpose of obtaining an entrance facility to Swiftel, LLC's Collocation Space within the same AT&T Premises.
- AT&T shall allow the splice, as long as the fiber is non-working dark fiber. Swiftel, LLC must arrange with AT&T in accordance with AT&T's Special Construction Procedures, RL93-11-030BT, and provide a LOA from the other telecommunications carrier authorizing AT&T to perform the splice of the Swiftel, LLC-provided riser cable to the spare capacity on the other telecommunications carrier's entrance facility. If Swiftel, LLC desires to allow another telecommunications carrier to use its entrance facilities, the telecommunications carrier must arrange with AT&T in accordance with AT&T's Special Construction Procedures, RL93-11-030BT, and provide a LOA from Swiftel, LLC authorizing AT&T to perform the splice of the telecommunications carrier's provided riser cable to the spare capacity on Swiftel, LLC's entrance facility.

#### 5.9 Demarcation Point

Version: 2Q07 Standard ICA

- 5.9.1 In Tennessee, if Swiftel, LLC elects the Tennessee Regulatory Authority (TRA) rates as set forth in Exhibit C, the additional language also set forth in Exhibit C for Demarcation Point, will be effective in conjunction with the remaining terms and conditions of this Attachment.
- 5.9.2 AT&T will designate the point(s) of demarcation between Swiftel, LLC's equipment and/or network facilities and AT&T's network facilities. For 2-wire and 4-wire connections, the demarcation point shall be a common block on the AT&T designated conventional distribution frame. Swiftel, LLC shall be responsible for providing the common block and cabling and Swiftel, LLC's AT&T Certified Supplier shall be responsible for installing and properly labeling/stenciling the common block and any necessary cabling identified in Section 7 below. For DS1, DS3, STS1, and optical terminations, AT&T shall designate, provide, and install demarcation point hardware on a per arrangement basis. Swiftel, LLC shall be responsible for providing, and Swiftel, LLC's AT&T Certified Supplier shall be responsible for installing any necessary cabling and properly labeling/stenciling the demarcation point hardware for terminations identified in Section 7 below.
- 5.9.3 Swiftel, LLC or its agent must install, maintain and operate the equipment/facilities on its side of the demarcation point, pursuant to Section 5.10 below and may self-provision cross-connects that may be required within its own Collocation Space to activate service requests.
- Equipment and Facilities. Swiftel, LLC, or if required by this Attachment, Swiftel, LLC's AT&T Certified Supplier, is solely responsible for the design, engineering, installation, testing, provisioning, performance, monitoring and maintenance/repair of the equipment and network facilities used by Swiftel, LLC, which must be performed in compliance with all applicable AT&T specifications. Such equipment and network facilities may include, but are not limited to, cable(s), equipment, and POT connections. Swiftel, LLC and its designated AT&T Certified Supplier must follow and comply with all AT&T specifications outlined in the following AT&T Technical Requirements: TR 73503, TR 73519, TR 73572 and TR 73564.

#### 5.11 AT&T's Access to Collocation Space

- 5.11.1 From time to time, AT&T may require access to Swiftel, LLC's Collocation Space. AT&T retains the right to access Swiftel, LLC's Collocation Space for the purpose of making AT&T equipment and building modifications (e.g., installing, altering or removing racking, ducts, electrical wiring, HVAC, and cabling). In such cases, AT&T will give notice to Swiftel, LLC at least forty-eight (48) hours before access to Swiftel, LLC's Collocation Space is required. Swiftel, LLC may elect to be present whenever AT&T performs work in the Swiftel, LLC's Collocation Space. The Parties agree that Swiftel, LLC will not bear any of the expense associated with this type of work.
- 5.11.2 In the case of an emergency, AT&T will provide oral notice of entry as soon as reasonably practicable after such entry.

Version: 2Q07 Standard ICA

- 5.11.3 Swiftel, LLC must provide the local AT&T Central Office Building Contact with two (2) Access Devices that will allow AT&T entry into any enclosed and locked Collocation Space including, but not limited to, an Adjacent Arrangement, pursuant to the requirements contained in this Section.
- 5.12 Swiftel, LLC's Access
- 5.12.1 Pursuant to Section 12 below, Swiftel, LLC shall have access to its Collocation Space twenty-four (24) hours a day, seven (7) days a week. Swiftel, LLC agrees to provide the name, date of birth and either the social security number or driver's license number of each employee, supplier or agent of Swiftel, LLC or Swiftel, LLC's Guest(s) with Swiftel, LLC's written request for access keys or cards (Access Devices) for specific AT&T Premises, prior to the issuance of said Access Devices, using Form RF-2906-C, the "CLEC and CLEC Certified Supplier Access Request and Acknowledgement" form. The appropriate key acknowledgement forms (the "Collocation Acknowledgement Sheet" for access cards and the "Key Acknowledgement Form" for keys) must be signed by Swiftel, LLC and returned to AT&T Access Management within fifteen (15) days of Swiftel, LLC's receipt of these forms. Failure to return these properly acknowledged forms will result in the subsequent access key or card requests being held by AT&T until the proper acknowledgement documents have been received by AT&T and reflect current information. Charges for Security Access System and for Security Access Devices will be billed at the rates set forth in Exhibit B. Access Devices may not be duplicated under any circumstances. Swiftel, LLC agrees to be responsible for all Access Devices and for the return of all Access Devices in the possession of Swiftel, LLC's employees, suppliers, agents or Guests after termination of the employment relationship, the contractual obligation with Swiftel, LLC ends, upon the termination of this Agreement, or upon the termination of occupancy of Collocation Space in a specific AT&T Premises. Swiftel, LLC shall pay all applicable charges associated with lost or stolen Access Devices.
- 5.12.2 Swiftel, LLC must submit to AT&T the completed Access Control Request Form for all employees, suppliers, agents or Guests requiring access to an AT&T Premises at least thirty (30) days prior to the date Swiftel, LLC desires to gain access to the Collocation Space. In order to permit reasonable access during construction of the Collocation Space, Swiftel, LLC may submit a request for its one (1) free accompanied site visit to its designated Collocation Space at any time subsequent to AT&T's receipt of the BFFO. In the event Swiftel, LLC desires access to its designated Collocation Space after the first accompanied free visit and Swiftel, LLC's access request form(s) has not been approved by AT&T or Swiftel, LLC has not yet submitted an access request form to AT&T, Swiftel, LLC shall be permitted to access the Collocation Space accompanied by an AT&T security escort, at Swiftel, LLC's expense, which will be assessed pursuant to the Security Escort fees contained in Exhibit B. Swiftel, LLC must request that escorted access be provided by AT&T to Swiftel, LLC's designated Collocation Space at least three (3) business days prior to the date such access is desired. An

Version: 2Q07 Standard ICA

AT&T security escort will be required whenever Swiftel, LLC or its approved agent or supplier requires access to the entrance manhole.

Lost or Stolen Access Devices. Swiftel, LLC shall immediately notify AT&T in writing when any of its Access Devices have been lost or stolen. If it becomes necessary for AT&T to re-key buildings or deactivate an Access Device as a result of a lost or stolen Access Device(s) or for failure of Swiftel, LLC's employees, suppliers, agents or Guest(s) to return an Access Device(s), Swiftel, LLC shall pay for the costs of re-keying the building or deactivating the Access Device(s).

## 5.14 <u>Interference or Impairment</u>

- 5.14.1 Notwithstanding any other provisions of this Attachment, Swiftel, LLC shall not use any product or service provided under this Agreement, any other service related thereto or used in combination therewith, or place or use any equipment or facilities in any manner that (1) significantly degrades, interferes with or impairs service provided by AT&T or any other entity or any person's use of its telecommunications services; (2) endangers or damages the equipment, facilities or any other property of AT&T or any other entity or person; (3) compromises the privacy of any communications routed through the AT&T Premises; or (4) creates an unreasonable risk of injury or death to any individual or to the public. If AT&T reasonably determines that any equipment or facilities of Swiftel, LLC violates the provisions of this paragraph, AT&T shall provide written notice to Swiftel, LLC, which shall direct Swiftel, LLC to cure the violation within fortyeight (48) hours of Swiftel, LLC's receipt of written notice or, if such cure is not feasible, at a minimum, to commence curative measures within twenty-four (24) hours and exercise reasonable diligence to complete such measures as soon as possible thereafter. After receipt of the notice, the Parties agree to consult immediately and, if necessary, to conduct an inspection of the Collocation Space.
- 5.14.2 Except in the case of the deployment of an advanced service which significantly degrades the performance of other advanced services or traditional voice band services, if Swiftel, LLC fails to cure the violation within forty-eight (48) hours or, if such cure is not possible, to commence curative action within twenty-four (24) hours and exercise reasonable diligence to complete such action as soon as possible, or if the violation is of a character that poses an immediate and substantial threat of damage to property or injury or death to any person, or any other significant degradation, interference or impairment of AT&T's or another entity's service, then and only in that event, AT&T may take such action as it deems necessary to eliminate such threat including, without limitation, the interruption of electrical power to Swiftel, LLC's equipment and/or facilities. AT&T will endeavor, but is not required, to provide notice to Swiftel, LLC prior to the taking of such action and AT&T shall have no liability to Swiftel, LLC for any damages arising from such action, except to the extent that such action by AT&T constitutes willful misconduct.
- 5.14.3 For purposes of this Section, the term "significantly degrades" shall be defined as

Version: 2Q07 Standard ICA

an action that noticeably impairs a service from a user's perspective. In the case of the deployment of an advanced service which significantly degrades the performance of other advanced services or traditional voice band services and Swiftel, LLC fails to cure the violation within forty-eight (48) hours, or if such cure is not possible, to commence curative action within twenty-four (24) hours and exercise reasonable diligence to complete such action as soon as possible, AT&T will establish before the appropriate Commission that the technology deployed is causing the significant degradation. Any claims of network harm presented to Swiftel, LLC or, if subsequently necessary, the Commission must be provided by AT&T with specific and verifiable information. When AT&T demonstrates that a certain technology deployed by Swiftel, LLC is significantly degrading the performance of other advanced services or traditional voice band services, Swiftel, LLC shall discontinue deployment of that technology and migrate its customers to other technologies that will not significantly degrade the performance of such services. Where the only degraded service itself is a known disturber, and the newly deployed technology satisfies at least one of the criteria for a presumption that it is acceptable for deployment, pursuant to 47 C.F.R. § 51.230, the degraded service shall not prevail against the newly-deployed technology.

- Personalty and Its Removal. Facilities and equipment placed by Swiftel, LLC in the Collocation Space shall not become a part of the Collocation Space, even if nailed, screwed or otherwise fastened to the Collocation Space, but shall retain their status as personal property and may be removed by Swiftel, LLC at any time. Any damage caused to the Collocation Space by Swiftel, LLC's employees, suppliers, agents or Guests during the installation or removal of such property shall be promptly repaired by Swiftel, LLC at its sole expense. If Swiftel, LLC decides to remove equipment and/or facilities from its Collocation Space and the removal requires no physical work be performed by AT&T and Swiftel, LLC's physical work includes, but is not limited to, power reduction, cross-connects, or tie pairs, AT&T will bill Swiftel, LLC the Administrative Only Application Fee associated with the type of removal activity performed by Swiftel, LLC, as set forth in Exhibit B. This nonrecurring fee will be billed on the date that AT&T provides an Application Response to Swiftel, LLC.
- Alterations. Under no condition shall Swiftel, LLC or any person acting on behalf of Swiftel, LLC make any rearrangement, modification, augment, improvement, addition, and/or other alteration which could affect in any way space, power, HVAC, and/or safety considerations to the Collocation Space or the AT&T Premises, hereinafter referred to individually or collectively as "Alterations", without the express written consent of AT&T, which shall not be unreasonably withheld. The cost of any such Alteration shall be paid by Swiftel, LLC. An Alteration shall require the submission of a Subsequent Application and will result in the assessment of the applicable application fee associated with the type of alteration requested, as set forth in Sections 6.2.1 and 7.1.4 below, which will be billed by AT&T on the date that AT&T provides Swiftel, LLC with an

Version: 2Q07 Standard ICA

Application Response.

- 5.17 <u>Central Office Janitorial Service.</u> Swiftel, LLC shall be responsible for the general upkeep of its Collocation Space. Swiftel, LLC shall arrange directly with an AT&T Certified Supplier for janitorial services applicable to caged Collocation Space. Upon request, AT&T shall provide a list of such suppliers on an AT&T Premises-specific basis.
- 5.18 <u>Upkeep of Remote Collocation Space.</u> Swiftel, LLC shall be responsible for the general upkeep and cleaning of the Remote Collocation Space. Swiftel, LLC shall be responsible for removing any of Swiftel, LLC's debris from the Remote Collocation Space and from in and around the Remote Site Location on each visit.

### 6 Ordering and Preparation of Collocation Space

- 6.1 <u>Initial Application.</u> For Swiftel, LLC's or Swiftel, LLC's Guest's(s') initial equipment placement, Swiftel, LLC shall input a physical Expanded Interconnection Application Document (Initial Application) for physical Collocation Space directly into AT&T's electronic application (e.App) system for processing. The Initial Application is considered Bona Fide when it is complete and accurate, meaning that all of the required fields on the Initial Application are completed with the appropriate type of information. An Initial Application Fee, as set forth in Exhibit B, will apply to each Initial Application submitted by Swiftel, LLC for Central Office or Remote Site Collocation, as applicable, and will be billed by AT&T on the date AT&T provides Swiftel, LLC with an Application Response.
- 6.1.1 For Remote Site Collocation, a request for additional space at a later date will require the submission of an Initial Application. The installation of additional shelves/equipment within an existing bay does not require an Initial Application.
- 6.2 <u>Subsequent Application.</u> In the event Swiftel, LLC or Swiftel, LLC's Guest(s) desires to modify its use of the Collocation Space in a Central Office after a BFFO, Swiftel, LLC shall complete an application that contains all of the detailed information associated with a requested Alteration of the Collocation Space, as defined in Section 5.15 above (Subsequent Application). The Subsequent Application will be considered Bona Fide when it is complete and accurate, meaning that all of the required fields on the Subsequent Application have been completed with the appropriate type of information associated with the requested Alteration. AT&T shall determine what modifications, if any, to the AT&T Premises are required to accommodate the change(s) requested by Swiftel, LLC in the Subsequent Application. Such modifications to the AT&T Premises may include, but are not limited to, floor loading changes, changes necessary to meet HVAC requirements, changes to power plant requirements, equipment additions, etc.
- 6.2.1 <u>Subsequent Application Fees.</u> The application fee paid by Swiftel, LLC for an Alteration in a Central Office shall be dependent upon the level of assessment

Version: 2Q07 Standard ICA

needed to provide a complete Application Response for the Alteration requested. Where the Subsequent Application does not require provisioning or construction work, but requires AT&T to perform an administrative activity, an Administrative Only Application Fee shall apply as set forth in Exhibit B. The Administrative Only Application Fee will apply to Subsequent Applications associated with a transfer of ownership of the Collocation Space, the addition, exchange or removal of equipment from the Collocation Space (where the removal requires no physical work to be performed by AT&T which require no additional space, power or terminations to be provided to Swiftel, LLC's collocation arrangement), and a virtual-to-physical conversion (in place). The Co-Carrier Cross Connect/Direct Connect Application Fee will apply when Swiftel, LLC submits a Subsequent Application for a direct connection between its own physical and virtual Collocation Space(s) in the same AT&T Central Office or between its physical or virtual Collocation Space and that of another collocated telecommunications carrier within the same AT&T Central Office. In Florida and Tennessee, the Power Reconfiguration Only Application Fee will apply when Swiftel, LLC submits a Subsequent Application that reflects only an upgrade or reduction in the amount of power that AT&T is currently providing to Swiftel, LLC's physical Collocation Space in a Central Office. The fee for a Subsequent Application, for which the Alteration requested has limited effect (e.g., requires limited assessment and sufficient cable support structure, HVAC, power and terminations are available), shall be the Subsequent Application Fee, as set forth in Exhibit B. The appropriate nonrecurring application fee will be billed on the date that AT&T provides Swiftel, LLC with an Application Response.

Space Preferences. If Swiftel, LLC has previously requested and received a Space Availability Report for the AT&T Premises, Swiftel, LLC may submit up to three (3) space preferences on its application by identifying the specific space identification numbers referenced on the Space Availability Report for the space it is requesting. In the event AT&T cannot accommodate Swiftel, LLC's space preference(s), Swiftel, LLC may accept the space allocated by AT&T or cancel its application and submit another application requesting additional space preferences for the same AT&T Premises. This application will be treated as a new application and the appropriate application fee will apply. The application fee will be billed by AT&T on the date that AT&T provides Swiftel, LLC with an Application Response.

#### 6.4 Space Availability Notification

6.4.1 For all states except Florida and Tennessee, AT&T will respond to an application within ten (10) days as to whether space is available or not available within the requested AT&T Premises. In Florida and Tennessee, AT&T will respond to an application within fifteen (15) days as to whether space is available or not available within an AT&T Premises. AT&T's e.App system will reflect when Swiftel, LLC's application is Bona Fide. If the application cannot be Bona Fide, AT&T will identify what revisions are necessary for the application to become Bona Fide.

Version: 2Q07 Standard ICA

- 6.4.2 If the amount of space requested is not available, AT&T will notify Swiftel, LLC of the amount of space that is available and no application fee will apply. When AT&T's response includes an amount of space less than that requested by Swiftel, LLC or space that is configured differently, no application fee will apply. If Swiftel, LLC decides to accept the available space, Swiftel, LLC must resubmit its application to reflect the actual space available, including the configuration of the space, prior to submitting a BFFO. When Swiftel, LLC resubmits its application to accept the available space, AT&T will bill Swiftel, LLC the appropriate application fee.
- 6.5 <u>Denial of Application.</u> If AT&T notifies Swiftel, LLC that no space is available (Denial of Application), AT&T will not assess an application fee to Swiftel, LLC. After notifying Swiftel, LLC that AT&T has no available space in the requested AT&T Premises, AT&T will allow Swiftel, LLC, upon request, to tour the entire AT&T Premises within ten (10) days of such Denial of Application. In order to schedule this tour, AT&T must receive the request for the tour of the AT&T Premises within five (5) days of the Denial of Application.
- Petition for Waiver. Upon Denial of Application, AT&T will timely file a petition with the appropriate Commission pursuant to 47 U.S.C. § 251(c)(6). AT&T shall provide to the Commission any information requested by that Commission. Such information shall include which space, if any, AT&T or any of AT&T's affiliates have reserved for future use and a detailed description of the specific future uses for which the space has been reserved. Subject to an appropriate nondisclosure agreement or provision, AT&T shall permit Swiftel, LLC to inspect any floor plans or diagrams that AT&T provides to the Commission.

## 6.7 <u>Waiting List</u>

- On a first-come, first-serve basis, which is governed by the date of receipt of an application or Letter of Intent, AT&T will maintain a waiting list of requesting telecommunications carriers that have either received a Denial of Application or, where it is publicly known that an AT&T Premises is out of space, have submitted a Letter of Intent to collocate in that AT&T Premises. AT&T will notify each telecommunications carrier on the waiting list that can be accommodated by the amount of space that becomes available, according to the position of the telecommunications carrier on said waiting list.
- In Florida, on a first-come, first-serve basis, which is governed by the date of receipt of an application or Letter of Intent, AT&T will maintain a waiting list of requesting telecommunications carriers that have either received a Denial of Application or, where it is publicly known that an AT&T Premises is out of space, have submitted a Letter of Intent to collocate in that AT&T Premises. Sixty (60) days prior to space becoming available, if known, AT&T will notify the Commission and the telecommunications carriers on the waiting list by mail when space will become available. If AT&T does not know sixty (60) days in advance of when space will become available, AT&T will notify the Commission and the

Version: 2007 Standard ICA

telecommunications carriers on the waiting list within two (2) business days of the determination that space will become available. A telecommunications carrier that, upon denial of physical Collocation Space, requests virtual Collocation Space shall automatically be placed on the waiting list for physical Collocation Space that may become available in the future.

- When physical Collocation Space becomes available, Swiftel, LLC must submit an updated, complete and accurate application to AT&T within thirty (30) days of notification by AT&T that physical Collocation Space will be available in the requested AT&T Premises previously out of space. If Swiftel, LLC has originally requested caged Collocation Space and cageless Collocation Space becomes available, Swiftel, LLC may refuse such space and notify AT&T in writing, within the thirty (30) day timeframe referenced above, that Swiftel, LLC wishes to maintain its place on the waiting list for caged physical Collocation Space, without accepting the available cageless Collocation Space.
- 6.7.4 Swiftel, LLC may accept an amount of space less than what it originally requested by submitting an application as set forth above, and upon request, may maintain its position on the waiting list for the remaining space that was initially requested. If Swiftel, LLC does not submit an application or notify AT&T in writing within the thirty (30) day timeframe as described in Section 6.7.2 above, AT&T will offer the available space to the next telecommunications carrier on the waiting list and remove Swiftel, LLC from the waiting list. Upon request, AT&T will advise Swiftel, LLC as to its position on the waiting list for a particular AT&T Premises.
- 6.8 Public Notification. AT&T will maintain on its Interconnection Web site, a notification document that will indicate all AT&T Premises that are without available space. AT&T shall update such document within ten (10) days of the date that AT&T becomes aware that insufficient space is available to accommodate physical Collocation. AT&T will also post a document on its Interconnection Web site that contains a general notice when space becomes available in an AT&T Premises previously on the space exhaust list.

## 6.9 Application Response

- In Alabama, Georgia, Kentucky, Louisiana, Mississippi, North Carolina and South Carolina, when space has been determined to be available for physical (caged or cageless) Collocation arrangements, AT&T will provide an Application Response within twenty (20) days of receipt of a Bona Fide application. The Application Response will be a written response that includes sufficient information to enable Swiftel, LLC to place a Firm Order, which, at a minimum, will include the configuration of the space, the Cable Installation Fee, the Cable Records Fee, and any other applicable space preparation fees, as described in Section 8 below.
- 6.9.2 In Florida and Tennessee, within fifteen (15) days of receipt of a Bona Fide application, when space has been determined to be available or when a lesser amount of space than that requested is available, then with respect to the space

Version: 2Q07 Standard ICA

available, AT&T will provide an Application Response including sufficient information to enable Swiftel, LLC to place a Firm Order. The Application Response will include, at a minimum, the configuration of the space, the Cable Installation Fee, the Cable Records Fee and any other applicable space preparation fees, as described in Section 8 below. When Swiftel, LLC submits ten (10) or more applications within ten (10) days, the initial fifteen (15) day response interval will increase by ten (10) days for every additional ten (10) applications or fraction thereof.

Application Modifications. If a modification or revision is made to any information in the Bona Fide application after AT&T has provided the Application Response and prior to a BFFO, with the exception of modifications to (1) Customer Information, (2) Contact Information or (3) Billing Contact Information, whether at the request of Swiftel, LLC or as necessitated by technical considerations, the application shall be considered a new application and handled as a new application with respect to the response and provisioning intervals. AT&T will charge Swiftel, LLC the appropriate application fee associated with the level of assessment performed by AT&T, pursuant to Sections 6.1 and 6.2 above.

#### 6.11 Bona Fide Firm Order

- 6.11.1 Swiftel, LLC shall indicate its intent to proceed with a Collocation Space request in an AT&T Premises by submitting a BFFO to AT&T. The BFFO must be received by AT&T no later than thirty (30) days after AT&T's Application Response to Swiftel, LLC's Bona Fide application or Swiftel, LLC's application will expire.
- AT&T will establish a Firm Order date based upon the date AT&T is in receipt of Swiftel, LLC's BFFO. AT&T will acknowledge the receipt of Swiftel, LLC's BFFO within seven (7) days of receipt, so that Swiftel, LLC will have positive confirmation that its BFFO has been received. AT&T's response to a BFFO will include a Firm Order Confirmation, which contains the firm order date. No revisions may be made to a BFFO.

#### 7 Construction and Provisioning

#### 7.1 Construction and Provisioning Intervals

7.1.1 In Florida and Tennessee, AT&T will complete construction of physical Collocation Space as soon as possible within a maximum of ninety (90) days from receipt of a BFFO or as agreed to by the Parties. For virtual Collocation Space, AT&T will complete construction as soon as possible within a maximum of sixty (60) days from receipt of a BFFO or as agreed to by the Parties. For Alterations requested to Collocation Space after the initial space has been completed, AT&T will complete construction for Collocation Space as soon as possible within a maximum of forty-five (45) days from receipt of a BFFO or as agreed to by the Parties, as long as no additional space has been requested by Swiftel, LLC. If additional space has been requested by Swiftel, LLC, AT&T will complete construction for the requested Collocation Space as soon as possible within a

Version: 2Q07 Standard ICA

maximum of ninety (90) days from receipt of a BFFO for physical Collocation Space and forty five (45) days from receipt of a BFFO for virtual Collocation Space. If AT&T does not believe that construction will be completed within the relevant provisioning interval and AT&T and Swiftel, LLC cannot agree upon a completion date, within forty-five (45) days of receipt of the BFFO for an initial request, or within thirty (30) days of receipt of the BFFO for an Alteration, AT&T may seek an extension from the Commission.

- 7.1.2 In Alabama, Georgia, Kentucky, Louisiana, Mississippi, North Carolina and South Carolina, AT&T will complete construction for caged physical Collocation Space under ordinary conditions as soon as possible within a maximum of ninety (90) days from receipt of a BFFO or as agreed to by the Parties. AT&T will complete construction for cageless physical Collocation Space under ordinary conditions as soon as possible within a maximum of sixty (60) days from receipt of a BFFO and ninety (90) days from receipt of a BFFO for extraordinary conditions, or as agreed to by the Parties. Ordinary conditions are defined as space available with only minor changes required to AT&T's support systems. (Examples include, but are not limited to: minor modifications to HVAC, cabling and AT&T's power plant.) Extraordinary conditions include, but may not be limited to: major AT&T equipment rearrangements or additions; power plant additions or upgrades; major mechanical additions or upgrades; major upgrades for ADA compliance; environmental hazards or hazardous materials abatement; and arrangements for which equipment shipping intervals are extraordinary in length. The Parties may mutually agree to renegotiate an alternative provisioning interval for the Collocation Space requested or AT&T may seek a waiver from the ordered interval, as set forth above, from the appropriate Commission, if AT&T does not believe that construction will be completed within the relevant provisioning interval.
- 7.1.3 Records Only Change. When Swiftel, LLC adds equipment, that was originally included on Swiftel, LLC's Initial Application or a Subsequent Application, and the installation of this equipment requires no additional space preparation work or cable terminations on the part of AT&T, then AT&T will impose no additional charges or intervals.
- 7.1.4 For Central Offices in the states of Alabama, Georgia, Kentucky, Louisiana, Mississippi, North Carolina, and South Carolina, AT&T will provide the reduced intervals outlined below to Swiftel, LLC, when Swiftel, LLC requests an Alteration specifically identified in Sections 7.1.4.1 through 7.1.4.9 below as an "Augment". Except as otherwise set forth in Section 7.1.4.10 below, such Augment will require a Subsequent Application and will result in the assessment of the appropriate application fee associated with the type of Augment requested by Swiftel, LLC. AT&T will assess the appropriate nonrecurring application fee set forth in Exhibit B on the date that it provides an Application Response to Swiftel, LLC.
- 7.1.4.1 Simple Augments will be completed within twenty (20) days after receipt of the

Version: 2Q07 Standard ICA

#### BFFO for an:

- Extension of Existing AC Circuit Capacity within Arrangement where Sufficient Circuit Capacity is Available
- Fuse Change and/or Increase or Decrease -48 Volt (-48V) DC Power
- 7.1.4.2 Minor Augments will be completed within forty-five (45) days after receipt of the BFFO for:
  - 168 DS1 Terminations at the AT&T Demarcation Frame (Databasing Only; Panels, Relay Racks and Overhead Racking Exist)
  - 96 DS3 Terminations at the AT&T Demarcation Frame (Databasing Only; Panels, Relay Racks and Overhead Racking Exist)
  - 99 Fiber terminations at the AT&T Demarcation Frame (Databasing Only; Panels, Relay Racks and Overhead Racking Exist)
  - Maximum of 2000 Service Ready DS0 Terminations at the AT&T Demarcation Frame (Databasing Only; Panels, Relay Racks and Overhead Racking Exist)
- 7.1.4.3 Intermediate Augments will be completed within sixty (60) days after receipt of the BFFO for:
  - 168 DS1s (Databasing and Installation of Termination Panels, Relay Racks or Additional Structure, as Required)
  - 96 DS3s (Databasing and Installation of Termination Panels, Relay Racks or Additional Structure, as Required)
  - 99 Fiber Terminations (Databasing and Installation of Termination Panels, Relay Racks or Additional Structure, as Required)
  - 2000 DS0s (Databasing and Installation of Termination Panels, Relay Racks or Additional Structure, as Required)
  - Installation of Cable Racking or Other Support Structure, as Required, to Support CCXCs (Adequate Floor or Ceiling Structural Capacity Exists and Support/Protection structure for Fiber Patch Cord is Excluded)
- 7.1.4.4 Major Augments of physical Collocation Space will be completed within ninety (90) days after BFFO. All requests for additional Physical Collocation Space (caged or cageless) are included in this category.
- 7.1.4.5 Major Augments of virtual Collocation Space will be completed within seventy-five (75) days after BFFO. This category includes all requests for additional virtual Collocation Space.
- 7.1.4.6 If Swiftel, LLC submits an Augment that includes two (2) Augment items from the same category in either Sections 7.1.4.1, 7.1.4.2 or 7.1.4.3 above, the provisioning interval associated with the next highest Augment category will apply (e.g., if two (2) items from the Minor Augment category are requested on the same request, then an interval of sixty (60) days from the receipt of the BFFO

Version: 2007 Standard ICA

would apply, which is the interval associated with the Intermediate Augment category).

- 7.1.4.7 If Swiftel, LLC submits an Augment that includes three (3) Augment items from the same category in either Sections 7.1.4.1, 7.1.4.2, or 7.1.4.3 above, the Major Augment interval of ninety (90) days from the receipt of the BFFO would apply (e.g., if three (3) items from the Simple Augment category are requested on the same request for a physical Collocation arrangement, then an interval of ninety (90) days from the receipt of the BFFO would apply, which is the Major physical Augment interval; likewise if three (3) items from the Simple Augment category are requested on the same request for a virtual Collocation arrangement, then an interval of seventy-five (75) days from the receipt of the BFFO would apply, which is the Major virtual Augment interval).
- 7.1.4.8 If Swiftel, LLC submits an Augment that includes one (1) Augment item from two (2) separate categories in Sections 7.1.4.1, 7.1.4.2 and 7.1.4.3 above, the Augment interval associated with the highest Augment category will apply (e.g., if an item from the Minor Augment category and an item from the Intermediate Augment category are requested on the same request, then an interval of sixty (60) days from the receipt of the BFFO would apply, which is the interval associated with the Intermediate Augment category).
- All Augments not expressly included in the Simple, Minor, Intermediate or Major Augment categories, as outlined above, will be placed into the appropriate category as negotiated by Swiftel, LLC and AT&T. If Swiftel, LLC and AT&T are unable to determine the appropriate category through negotiation, then the appropriate Major Augment category, identified in Sections 7.1.4.4 and Section 7.1.4.5 above, would apply based on whether the Augment is for Swiftel, LLC's physical or virtual Collocation Space.
- 7.1.4.10 Individual application fees associated with Simple, Minor and Intermediate Augments are contained in Exhibit B. If Swiftel, LLC requests multiple items from different Augment categories, AT&T will bill Swiftel, LLC the Augment application fee, as identified in Exhibit B, associated with the higher Augment category only. The appropriate application fee will be assessed to Swiftel, LLC at the time AT&T provides Swiftel, LLC with the Application Response. Swiftel, LLC will be assessed a Subsequent Application Fee for all Major Augments (Major Augments are defined above in Sections 7.1.4.4 and 7.1.4.5 above for physical and virtual Collocation Space, respectively). The Subsequent Application Fee is also reflected in Exhibit B.
- Joint Planning. Unless otherwise agreed to by the Parties, a joint planning meeting or other method of joint planning between AT&T and Swiftel, LLC will commence within a maximum of twenty (20) days from AT&T's receipt of a BFFO. At such meeting, the Parties will agree to the preliminary design of the Collocation Space and the equipment configuration requirements, as reflected in the application and affirmed in the BFFO.

Version: 2Q07 Standard ICA

- 7.3 Permits. Each Party, its agent(s) or AT&T Certified Supplier(s) will diligently pursue filing for the permits required for the scope of work to be performed by that Party, its agent(s) or AT&T Certified Supplier(s) within ten (10) days of the completion of the finalized construction design and specifications.
- 7.4 Central Office Circuit Facility Assignments
- 7.4.1 Unless otherwise specified, AT&T will provide Circuit Facility Assignments (CFAs) to Swiftel, LLC prior to the applicable provisioning interval set forth herein (Provisioning Interval) for those AT&T Premises in which Swiftel, LLC has physical Collocation Space with no POT bay or with a grandfathered POT bay provided by AT&T. AT&T cannot provide CFAs to Swiftel, LLC prior to the Provisioning Interval for those AT&T Premises in which Swiftel, LLC has physical Collocation Space with a POT bay provided by Swiftel, LLC or virtual Collocation Space, until Swiftel, LLC has provided AT&T with the following information:
- 7.4.1.1 For physical Central Office Collocation Space with a Swiftel, LLC-provided POT bay, Swiftel, LLC shall provide AT&T with a complete layout of the POT panels on an Equipment Inventory Update (EIU) form that shows the locations, speeds, etc.; or
- 7.4.1.2 For virtual Central Office Collocation Space, Swiftel, LLC shall provide AT&T with a complete layout of Swiftel, LLC's equipment on an EIU form, that includes the locations of the low speed ports and the specific frame terminations to which the equipment will be wired by Swiftel, LLC's AT&T Certified Supplier.
- AT&T cannot begin work on the CFAs until the complete and accurate EIU form has been received from Swiftel, LLC. If the EIU form is provided within ten (10) days prior to the ending date of the Provisioning Interval, then the CFAs will be made available by the ending date of the Provisioning Interval. If the EIU form is not received ten (10) days prior to the ending date of the Provisioning Interval, then the CFAs will be provided within ten (10) days of AT&T's receipt of the EIU form.
- 7.4.3 AT&T will bill Swiftel, LLC a nonrecurring charge, as set forth in Exhibit B, each time Swiftel, LLC requests a resend of its original CFA information for any reason other than an AT&T error in the CFAs initially provided to Swiftel, LLC.
- Use of AT&T Certified Supplier. Swiftel, LLC shall select a supplier which has been approved as an AT&T Certified Supplier to perform all engineering and installation work. Swiftel, LLC, if an AT&T Certified Supplier or Swiftel, LLC's AT&T Certified Supplier must follow and comply with all of AT&T's specifications and the following AT&T Technical Requirements: TR 73503, TR 73519, TR 73572 and TR 73564. Unless the AT&T Certified Supplier has met the requirements for all of the required work activities, Swiftel, LLC must use a different AT&T Certified Supplier for the work activities associated with transmission equipment, switching equipment and power equipment. AT&T shall provide Swiftel, LLC with a list of AT&T Certified Suppliers, upon request.

Version: 2Q07 Standard ICA

Swiftel, LLC, if an AT&T Certified Supplier, or Swiftel, LLC's AT&T Certified Supplier(s) shall be responsible for installing Swiftel, LLC's equipment and associated components, extending power cabling to the AT&T power distribution frame, performing operational tests after installation is complete, and notifying AT&T's equipment engineers and Swiftel, LLC upon successful completion of the installation and any associated work. When an AT&T Certified Supplier is used by Swiftel, LLC, the AT&T Certified Supplier shall bill Swiftel, LLC directly for all work performed for Swiftel, LLC pursuant to this Attachment. AT&T shall have no liability for nor responsibility to pay, such charges imposed by Swiftel, LLC's AT&T Certified Supplier. AT&T shall make available its supplier certification program to Swiftel, LLC or any supplier proposed by Swiftel, LLC and will not unreasonably withhold certification. All work performed by or for Swiftel, LLC shall conform to generally accepted industry standards.

- Alarms and Monitoring. AT&T shall place environmental alarms in the AT&T Premises for the protection of AT&T equipment and facilities. Swiftel, LLC shall be responsible for the placement, monitoring and removal of environmental and equipment alarms used to service Swiftel, LLC's Collocation Space. Upon request, AT&T will provide Swiftel, LLC with an applicable AT&T tariffed service(s) to facilitate remote monitoring of collocated equipment by Swiftel, LLC. Both Parties shall use best efforts to notify the other of any verified environmental condition (e.g., temperature extremes or excess humidity) known to that Party.
- Virtual to Physical Relocation. In the event physical Collocation Space was previously denied at an AT&T Central Office due to technical reasons or space limitations and physical Collocation Space has subsequently become available, Swiftel, LLC may relocate its existing virtual Collocation arrangement(s) to a physical Collocation arrangement(s) and pay the appropriate fees associated with the rearrangement or reconfiguration of the services being terminated into the virtual Collocation arrangement, as set forth in Exhibit B. If AT&T knows when additional physical Collocation Space may become available at the AT&T Central Office requested by Swiftel, LLC, such information will be provided to Swiftel, LLC in AT&T's written denial of physical Collocation Space. Swiftel, LLC must arrange with an AT&T Certified Supplier for the relocation of equipment from a virtual Collocation Space to a physical Collocation Space and will bear the cost of such relocation, including the costs associated with moving the services from the virtual Collocation Space to the new physical Collocation Space.
- 7.7.1 In Alabama, AT&T will complete a relocation of a virtual collocation arrangement to a cageless physical collocation arrangement within sixty (60) days from AT&T's receipt of a BFFO and from a virtual collocation arrangement to a caged physical collocation arrangement within ninety (90) days from AT&T's receipt of a BFFO.

Version: 2Q07 Standard ICA

## 7.8 <u>Virtual to Physical Conversion (In-Place)</u>

- Virtual collocation arrangements in Central Offices may be converted to "in-place" physical caged collocation arrangements if the potential conversion meets all of the following criteria: (1) there is no change in the amount of equipment or the configuration of the equipment that was in the virtual Collocation Space; (2) the conversion of the virtual collocation arrangement will not cause the equipment or the results of that conversion to be located in a space that AT&T has reserved for its own future needs; and (3) any changes to the arrangement can be accommodated by existing power, HVAC, and other requirements. Unless otherwise specified herein, AT&T will complete virtual to physical Collocation Space conversions (in-place) within sixty (60) days from receipt of the BFFO. AT&T will bill Swiftel, LLC an Administrative Only Application Fee, as set forth in Exhibit B, on the date AT&T provides an Application Response to Swiftel, LLC.
- 7.8.2 In Alabama and Tennessee, AT&T will complete virtual to physical conversions (in place) within thirty (30) days from receipt of the BFFO as long as the conversion meets all of the criteria specified in Section 7.8.1 above.
- Cancellation. Unless otherwise specified in this Attachment, if at any time prior to Space Acceptance, Swiftel, LLC cancels its order for Collocation Space (Cancellation), AT&T will bill the applicable nonrecurring charge(s) for any and all work processes for which work has begun or been completed. In Florida, if Swiftel, LLC cancels its order for Collocation Space at any time prior to the Space Ready Date, no cancellation fee shall be assessed by AT&T; however, Swiftel, LLC will be responsible for reimbursing AT&T for any costs specifically incurred by AT&T on behalf of Swiftel, LLC up to the date that the written notice of cancellation was received by AT&T. In Georgia, if Swiftel, LLC cancels its order for Collocation Space at any time prior to space acceptance, AT&T will bill Swiftel, LLC for all costs incurred prior to the date of Cancellation and for any costs incurred as a direct result of the Cancellation, not to exceed the total amount that would have been due had the Firm Order not been canceled.
- 7.10 <u>Licenses.</u> Swiftel, LLC, at its own expense, will be solely responsible for obtaining from governmental authorities, and any other appropriate agency, entity, or person, all rights, privileges, permits, licenses and certificates necessary or required to operate as a provider of telecommunications services to the public or to build-out, equip and/or occupy Collocation Space in an AT&T Premises.
- 7.11 <u>Environmental Compliance.</u> The Parties agree to utilize and adhere to the Environmental Hazard Guidelines identified in Exhibit A attached hereto.

## **8** Rates and Charges

- 8.1 <u>Rates.</u> Swiftel, LLC agrees to pay the rates and charges identified in Exhibit B attached hereto.
- 8.1.1 In Tennessee, if Swiftel, LLC elects the TRA rates as set forth in Exhibit C, the additional language also set forth in Exhibit C for Application Fee, Space

Version: 2007 Standard ICA

Preparation, Floor Space and Caged Collocation Power Usage metering, will be effective in conjunction with the remaining terms and conditions of this Attachment.

- 8.1.2 Should Swiftel, LLC elect to transition to the TRA Option after the execution of this Agreement, Swiftel, LLC shall notify AT&T in writing sixty (60) days prior to the implementation of this election.
- 8.2 <u>Application Fees.</u> AT&T shall assess any nonrecurring application fees within thirty (30) days of the date that AT&T provides an Application Response to Swiftel, LLC or on Swiftel, LLC's next scheduled monthly billing statement.
- 8.3 <u>Recurring Charges</u>
- 8.3.1 If Swiftel, LLC has met the applicable fifteen (15) day acceptance walk through interval specified in Section 4.2 above, billing for recurring charges will begin upon the Space Acceptance Date. In the event Swiftel, LLC fails to complete an acceptance walk through within the applicable fifteen (15) day interval, billing for recurring charges will commence on the Space Ready Date. If Swiftel, LLC occupies the space prior to the Space Ready Date, the date Swiftel, LLC occupies the space is deemed the Space Acceptance Date and billing for recurring charges will begin on that date. The billing for all applicable monthly recurring charges will begin in Swiftel, LLC's next billing cycle and will include any prorated charges for the period from Swiftel, LLC's Space Acceptance Date or Space Ready Date, whichever is appropriate pursuant to Section 4.2 above, to the date the bill is issued by AT&T.
- 8.3.2 Unless otherwise stated in Section 8.6 below, monthly recurring charges for -48V DC power will be assessed per fused ampere (amp), per month, based upon the total number of fused amps of power capacity requested by Swiftel, LLC on Swiftel, LLC's Initial Collocation Application and all Subsequent Collocation Applications, which may either increase or decrease the originally requested, and any subsequently augmented, number of fused amps of power capacity requested, consistent with Commission orders.
- 8.3.3 AT&T shall have the right to inspect and inventory any DC power fuse installations at an AT&T BDFB or DC power circuit installations at AT&T's main power board for any Swiftel, LLC collocation arrangement, to verify that the total number of fused amps of power capacity installed by Swiftel, LLC's AT&T Certified Supplier matches the number of fused amps of DC power capacity requested by Swiftel, LLC on Swiftel, LLC's Initial Application and all Subsequent Applications. If AT&T determines that Swiftel, LLC's AT&T Certified Supplier has installed more DC capacity than Swiftel, LLC requested on its Initial Application and all Subsequent Applications, AT&T shall notify Swiftel, LLC in writing of such discrepancy and shall assess Swiftel, LLC for the additional DC power fuse/circuit capacity from the Space Acceptance Date or Space Ready Date, whichever is applicable pursuant to Section 8.3.1 above, for the most recent Initial Application or Subsequent Application, submitted for such collocation arrangement. AT&T shall also revise Swiftel, LLC's recurring DC

Version: 2Q07 Standard ICA

power charges, on a going-forward basis, to reflect the higher number of fused amps of power capacity available for the collocation arrangement.

- Nonrecurring Charges. Unless specified otherwise herein, AT&T shall assess nonrecurring charges, including all application fees, within thirty (30) days of the date that AT&T provides an Application Response to Swiftel, LLC or on Swiftel, LLC's next scheduled monthly billing statement, if Swiftel, LLC's current month's billing cycle has already closed. Nonrecurring charges associated with the processing of the Firm Order for collocation space preparation (Firm Order Processing Fee) shall be billed by AT&T within thirty (30) days of AT&T's confirmation of Swiftel, LLC's BFFO or on Swiftel, LLC's next scheduled monthly billing statement.
- In some cases, Commissions have ordered AT&T to separate its disconnect costs and its installation costs into two separate nonrecurring charges. Accordingly, unless otherwise noted in this Agreement, the Commission ordered disconnect charges will be applied at the time the disconnect activity is performed by AT&T, regardless of whether or not a disconnect order is issued by Swiftel, LLC. Disconnect charges are set forth in Exhibit B of this Attachment.
- 8.6 Central Office Space Preparation. Space preparation fees consist of a nonrecurring charge for Firm Order Processing and monthly recurring charges for Central Office Modifications and Common Systems Modifications. For all states except Florida, Swiftel, LLC shall remit the payment of the nonrecurring Firm Order Processing Fee coincident with the submission of Swiftel, LLC's BFFO. In Florida, the nonrecurring Firm Order Processing Fee will be billed by AT&T, pursuant to Section 8.4 above. The monthly recurring charge for Central Office Modifications will be assessed per arrangement, per square foot, for both caged and cageless physical Collocation Space. The monthly recurring charge for Common Systems Modifications will be assessed per arrangement, per square foot for cageless physical Collocation Space and on a per cage basis for caged physical Collocation Space. These charges recover the costs associated with preparing the Collocation Space, which includes, but is not limited to, the following items: a survey, engineering of the Collocation Space, and design and modification costs for network, building and support systems.
- 8.7 <u>Central Office Floor Space.</u> The Floor Space Charge includes reasonable charges for lighting, HVAC, and other allocated expenses associated with maintenance of the AT&T Premises; however, this charge does not include any expenses associated with AC or DC power supplied to Swiftel, LLC's Collocation Space for the operation of Swiftel, LLC's equipment. For caged physical Collocation Space, Swiftel, LLC shall pay floor space charges based upon the number of square feet enclosed. The minimum size for caged Collocation Space is fifty (50) square feet. Additional caged Collocation Space may be requested in increments of fifty (50) square feet. For cageless Collocation Space, Swiftel, LLC shall pay floor space charges based upon the following floor space calculation: [(depth of the equipment lineup in which the rack is placed) + (0.5 x maintenance aisle depth) + (0.5 x wiring aisle depth)] x (width of rack and spacers). For purposes of

Version: 2Q07 Standard ICA

this calculation, the depth of the equipment lineup shall consider the footprint of equipment racks plus any equipment overhang. AT&T will assign cageless Collocation Space in conventional equipment rack lineups where feasible. In the event Swiftel, LLC's collocated equipment requires special cable racking, an isolated ground plane, or any other considerations and treatment which prevents placement within conventional equipment rack lineups, Swiftel, LLC shall be required to request an amount of floor space sufficient to accommodate the total equipment arrangement.

- 8.8 Remote Site Bay Space. In a Remote Site, the bay space charge recovers the costs associated with air conditioning, ventilation and other allocated expenses for the maintenance of the Remote Site Location, and includes the amperage necessary to power Swiftel, LLC's equipment. Swiftel, LLC shall remit bay space charges based upon the number of bays requested. AT&T will assign Remote Site Collocation Space in conventional Remote Site bay lineups where feasible.
- 8.9 Power
- 8.9.1 In a Central Office AT&T shall make available -48V DC power for Swiftel, LLC's Collocation Space at an AT&T BDFB. When obtaining DC power from an AT&T BDFB, Swiftel, LLC's fuses and power cables (for the A & B feeds) must be engineered (sized), and installed by Swiftel, LLC's AT&T Certified Supplier, in accordance with the number of fused amps of DC power requested by Swiftel, LLC on Swiftel, LLC's Initial Application and any Subsequent Applications. Swiftel, LLC is also responsible for contracting with an AT&T Certified Supplier to run the power distribution feeder cable from the AT&T BDFB to the equipment in Swiftel, LLC's Collocation Space. The AT&T Certified Supplier contracted by Swiftel, LLC must provide AT&T with a copy of the engineering power specifications prior to the day on which Swiftel, LLC's equipment becomes operational (hereinafter "Commencement Date"). AT&T will provide the common power feeder cable support structure between the AT&T BDFB and Swiftel, LLC's Collocation Space. Swiftel, LLC shall contract with an AT&T Certified Supplier who shall be responsible for performing those power provisioning activities required to enable Swiftel, LLC's equipment to become operational, which may include, but are not limited to, the installation, removal or replacement of the following: dedicated power cable support structure within Swiftel, LLC's Collocation Space, power cable feeds and terminations of the power cabling. Swiftel, LLC and Swiftel, LLC's AT&T Certified Supplier shall comply with all applicable NEC, AT&T TR 73503, Telcordia and ANSI Standards that address power cabling, installation and maintenance.
- 8.9.1.1 At a Remote Site, AT&T shall make available -48V DC power for Swiftel, LLC's Remote Collocation Space at a BDFB within the Remote Site Location. The charge for power shall be assessed as part of the recurring charge for bay space, as referenced in Section 8.7 above. If the power requirements for Swiftel, LLC's equipment exceed the capacity available, then such additional power requirements shall be assessed on an individual case basis.

Version: 2007 Standard ICA

- In Florida Central Offices only, subject to technical feasibility, commercial availability and safety limitations, AT&T will permit Swiftel, LLC to request DC power in five (5) amp increments from five (5) amps up to one hundred (100) amps from the AT&T BDFB. However, in accordance with industry standard fuse sizing, Swiftel, LLC may request that AT&T provision DC power of seventy (70) amps or greater directly from AT&T's main power board. The industry standard fuse size (which is a circuit breaker on the main power board) available at an AT&T main power board in all AT&T Premises is a two hundred twenty-five (225) amp circuit breaker.
- 8.9.3 AT&T will revise Swiftel, LLC's Central Office recurring power charges, in accordance with Section 8.3 above, to reflect a power upgrade when Swiftel, LLC submits a Subsequent Application requesting an increase in the number of fused amps it is currently receiving from AT&T for its Collocation Space. If Swiftel, LLC's existing fuses and power cables (for the A&B power feed) are not sufficient to support the additional number of fused amps requested, Swiftel, LLC's AT&T Certified Supplier shall perform whatever activities are necessary, which may include the installation of new/additional fuses or power cables, to comply with the appropriate NEC, AT&T TR 73503, Telcordia and ANSI Standards, as well as the requirements noted in Sections 8.7 and 8.7.1 above. Swiftel, LLC's AT&T Certified Supplier shall provide notification to AT&T when these activities have been completed.
- 8.9.4 AT&T will revise Swiftel, LLC's Central Office recurring power charges, in accordance with Section 8.3 above, to reflect a power reduction upon AT&T's receipt of the Power Reduction Form from Swiftel, LLC, certifying the completion of the power reduction work, including the removal of any associated power cabling by Swiftel, LLC's AT&T Certified Supplier. Notwithstanding the foregoing, if Swiftel, LLC's AT&T Certified Supplier has not removed or, at AT&T's discretion, cut the power cabling within thirty (30) days, the power reduction will not become effective until the cabling is removed or, at AT&T's discretion, cut by Swiftel, LLC's AT&T Certified Supplier and Swiftel, LLC shall pay for the amount of power that had been requested prior to the power reduction request for the period up to the date the power cabling is actually removed.
- 8.9.5 If Swiftel, LLC requests an increase or a reduction in the amount of power that AT&T is currently providing in a Central Office, Swiftel, LLC must submit a Subsequent Application. In all states other than Florida and Tennessee if no modification to the Collocation Space is requested other than the increase or reduction in power, the Simple Augment fee will apply. In Florida and Tennessee the Power Reconfiguration Only Application Fee as set forth in Exhibit B will apply. If modifications are requested in addition to the increase or reduction of power, the Subsequent Application Fee will apply. AT&T will bill this nonrecurring fee on the date that AT&T provides an Application Response to Swiftel, LLC's Subsequent Application.
- 8.9.5.1 In Central Offices in Alabama and Louisiana, if Swiftel, LLC has existing power configurations currently served from the AT&T main power board and requests

Version: 2Q07 Standard ICA

that its power be reconfigured to connect to an AT&T BDFB, in a specific AT&T Premises, Swiftel, LLC must submit a Subsequent Application to AT&T. AT&T will provide a response to such application within seven (7) days and no Simple Augment Application Fee will be assessed by AT&T for this one time only power reconfiguration to an AT&T BDFB. For any power reconfigurations thereafter, Swiftel, LLC will submit a Subsequent Application and the appropriate Simple Augment Application Fee will apply.

- 8.9.6 If Swiftel, LLC elects to install its own DC Power Plant, AT&T shall provide AC power to feed Swiftel, LLC's DC Power Plant. Charges for AC power will be assessed on a per breaker ampere, per month basis, pursuant to the rates specified in Exhibit B. The AC power rates include recovery for the provision of commercial and standby AC power. When obtaining power from an AT&T service panel, protection devices and power cables must be engineered (sized) and installed by Swiftel, LLC's AT&T Certified Supplier, with the exception that AT&T shall engineer and install protection devices and power cables for Adjacent Collocation. Swiftel, LLC's AT&T Certified Supplier must provide a copy of the engineering power specifications prior to the Commencement Date. AC power voltage and phase ratings shall be determined on a per location basis. At Swiftel, LLC's option, Swiftel, LLC may arrange for AC power in an adjacent collocation arrangement from a retail provider of electrical power.
- 8.9.7 Swiftel, LLC shall contract with an AT&T Certified Supplier to perform the installation and removal of dedicated power cable support structure within Swiftel, LLC's arrangement and terminations of cable within the Collocation Space.
- 8.9.8 <u>Fused Amp Power.</u> In all states, except as otherwise set forth in this Agreement, AT&T shall make available -48V DC power on a per fused amp, per month basis, pursuant to the following:

For power provisioned from a BDFB. The number of fused amps requested by Swiftel, LLC on its collocation application for power that is being provisioned from an AT&T BDFB will be multiplied by the DC power fused amp rate set forth in Exhibit B. A minimum of ten (10) fused amps is required.

For existing power configurations that are provisioned from AT&T's main power board. The number of fused amps made available at the main power board, in increments of two hundred and twenty-five (225) amps/main power board circuit, will be multiplied by the DC power fused amp rate set forth in Exhibit B.

- 8.9.9 Florida Power Usage Option
- 8.9.9.1 In Central Offices in Florida only, Swiftel, LLC may request that -48 DC power provisioned by AT&T to Swiftel, LLC's Collocation Space be assessed per amp, per month based upon amps used, pursuant to the rates set forth in Exhibit B. Monthly recurring power charges will be assessed on the Space Acceptance Date or Space Ready Date, whichever is appropriate, pursuant to Section 8.3 above. If

Version: 2007 Standard ICA

Swiftel, LLC desires to convert existing physical collocation arrangements to the Florida Power Usage Option (hereinafter "FL Option"), then the monthly recurring power charges that are applicable to the FL Option, contained in Exhibit B, will be assessed on the Space Ready Date associated with the Subsequent Application submitted by Swiftel, LLC to convert an existing collocation arrangement to the FL Option. The monthly recurring charges for DC power, under the FL Option, shall be calculated and applied based on the amount of power Swiftel, LLC requests that it be allowed to draw at a given time to a specific physical collocation arrangement in a particular AT&T Premises on Swiftel, LLC's Initial Application or Subsequent Application. AT&T shall allow Swiftel, LLC at Swiftel, LLC's option, to order a power feed that is capable of delivering a higher DC power level but to fuse this power feed so as to allow a power level less than the feed's maximum to be drawn by Swiftel, LLC. AT&T is not required to build its central office power infrastructure to meet Swiftel, LLC's forecasted DC power demand. Swiftel, LLC must specify on its Initial or Subsequent Application the power level it wishes to be able to draw from AT&T's power plant for each existing collocation arrangement Swiftel, LLC converts to the FL Option or for any new collocation arrangements Swiftel, LLC establishes under the FL Option.

- 8.9.9.2 AT&T, at any time and at its own expense, shall have the right to verify the accuracy of Swiftel, LLC's power usage under the FL Option for a specific collocation arrangement in a particular AT&T Premises, based on a meter reading(s) taken by AT&T of the amount of power being consumed by Swiftel, LLC's collocation arrangement. AT&T may perform its own meter reading(s) via any method it chooses, such as, but not limited to, a clamp-on ammeter. If the meter reading(s) varies by more than ten percent (10%) or five (5) amps from the power usage that has been requested by Swiftel, LLC for the collocation arrangement, under the FL Option, the Parties agree to work cooperatively to reconcile such discrepancy and establish the appropriate usage figure in a reasonable and expeditious manner. If the Parties substantiate AT&T's reading, then AT&T shall adjust Swiftel, LLC's billing to reflect AT&T's power reading beginning with the first day of the month immediately following the date of the last metered reading taken by AT&T.
- 8.9.9.3 AT&T shall assess Swiftel, LLC a monthly recurring charge for DC power under the FL Option, as set forth in Exhibit B. Swiftel, LLC shall notify AT&T of any change in its DC power usage by submitting a Subsequent Application, which reflects the new DC power level desired by Swiftel, LLC. The requested change in DC power usage will be reflected in Swiftel, LLC's next scheduled monthly billing cycle.
- 8.9.10 <u>Tennessee Caged Collocation Power Usage Metering Option.</u> In Central Offices in Tennessee only, Swiftel, LLC may request that DC power provisioned by AT&T to Swiftel, LLC's caged Collocation Space be assessed pursuant to the orders entered by the Tennessee Regulatory Authority in Dockets 97-01262, 99-00430, and 00-00544 for Collocation for Tennessee. By electing the TRA

Version: 2Q07 Standard ICA

- Option, Swiftel, LLC accepts the TRA rates, terms and conditions of Exhibit C in their entirety in conjunction with the other terms and conditions of Attachment 4.
- 8.9.11 Georgia Caged Collocation Power Usage Metering Option. In Georgia, Swiftel, LLC may request that DC power provisioned by AT&T to Swiftel, LLC's Collocation Space be assessed pursuant to Georgia Public Service Commission Order Docket No. 14361-U ("Order"). AT&T will assess Swiftel, LLC for -48V DC power using the actual number of load Amps measured. The power circuits may be fed from either an AT&T BDFB or Swiftel, LLC's BDFB. These recurring power charges will be assessed by AT&T on the Space Acceptance Date or Space Ready Date, whichever is appropriate, pursuant to Section 8.3.
- 8.9.11.1 Upon Swiftel, LLC's election of the power metering option Swiftel, LLC will convert existing caged collocation arrangements to the power metering rate structure. The recurring power charges that are contained Exhibit B of this Attachment will be assessed on the Space Ready Date associated with the Subsequent Application submitted by Swiftel, LLC to convert an existing caged collocation arrangement to the metered power rates.
- 8.9.11.2 Pursuant to the Order, Swiftel, LLC shall provide a Fluke Model 189 AC/DC multimeter and Fluke Model i410 clamp-on ammeter probe for each central office where they have requested metered power. One copy of the FlukeView software must also be provided for each Fluke 189 multimeter, and each copy must comply with Fluke copyrights.
- 8.9.11.3 Swiftel, LLC may, at its sole cost and expense, install its own meters on its BDFB(s) located in its own caged Collocation Space(s) and notify AT&T of the option of using such meters for the purposes of measuring Swiftel, LLC's actual power usage. In such case, AT&T, or its AT&T Certified Supplier, will have the option of reading and recording the actual power usage from either the meter installed on Swiftel, LLC's own BDFB(s) or via the aforementioned Fluke 189 multimeter equipped with a Fluke i410 clamp-on ammeter probe.
- 8.9.11.4 AT&T, at its sole option and at its own cost, may choose to purchase, install, and use its own ammeter measurement device. The usage reading for the option elected by AT&T shall be used for purposes of calculating the DC power usage billing.
- 8.9.11.5 AT&T, or its AT&T Certified Supplier, will perform all metering activities, to measure the actual power usage being drawn by Swiftel, LLC's collocation equipment on both the A and B power feeds. The charge will be the sum of both the A and B power feeds and will be based upon either an instantaneous reading or busy hour average current reading, depending on the capabilities of the ammeter measurement device.
- 8.9.11.6 If AT&T, or its AT&T Certified Supplier, requires access to Swiftel, LLC's caged Collocation Space(s) for purposes of measuring the power usage, AT&T or its AT&T Certified Supplier shall provide Swiftel, LLC with a minimum of forty-eight (48) hours (two business days) notice that access is required. Swiftel, LLC shall respond to such request for access within twenty-four (24) hours for the

Version: 2Q07 Standard ICA

purpose of establishing the date and time of access to Swiftel, LLC's caged Collocation Space(s). Once the date and time of access to Swiftel, LLC's caged Collocation Space(s) has been agreed upon, Swiftel, LLC and AT&T, or its AT&T Certified Supplier, shall adhere to the agreed upon date and time, or provide a minimum of three (3) hours notice to the other Party if the original appointment(s) will be missed or must be canceled and rescheduled. Once a mutually agreed upon date and time are established and Swiftel, LLC does not provide minimum of three (3) hours notice, AT&T's Certified Supplier will only remain at the site for thirty (30) minutes. After thirty (30) minutes the appointment will be considered missed by Swiftel, LLC.

- 8.9.11.7 If Swiftel, LLC fails to provide access to its caged Collocation Space(s) or fails to provide AT&T, or its AT&T Certified Supplier, with sufficient notification of the missed appointment(s), as noted above, then Swiftel, LLC shall pay the nonrecurring "Additional Meter Reading Trip Charge", as set forth in Exhibit B of this Attachment, for each additional meter reading trip that must be rescheduled to measure Swiftel, LLC's power usage for such caged Collocation Space(s). Swiftel, LLC and the AT&T Certified Supplier may jointly agree to less stringent notification requirements to address, for example, any service interruption or restoration of service situations, on a location-by-location basis.
- 8.9.11.8 For each new caged collocation arrangement, Swiftel, LLC shall indicate on Swiftel, LLC's Initial Application that they are electing to have metered power. For each location that Swiftel, LLC wishes to convert to metered power Swiftel, LLC will submit a Subsequent Application and agrees to include in the Comments section of the Subsequent Application the following comment:

This Subsequent Application is Swiftel, LLC's certification that Swiftel, LLC is opting to convert this caged collocation arrangement to metered power and will permit AT&T, or the AT&T Certified Supplier, to measure its actual power usage on all power feeds.

- 8.9.11.9 AT&T will bill Swiftel, LLC a Power Reconfiguration Only Application Fee, as set forth in Exhibit B of this Attachment, on the date that AT&T provides an Application Response to each Subsequent Application submitted by Swiftel, LLC converting its caged collocation arrangements to the metered power rates. AT&T shall then arrange for the measurement of Swiftel, LLC's actual power usage on each power feed (each A and B power feed) once each quarter at each of Swiftel, LLC's caged collocation arrangements for which Swiftel, LLC has submitted an Initial or Subsequent Application electing metered power.
- 8.9.11.10 Based upon the actual power usage measurement taken by AT&T or the AT&T Certified Supplier, AT&T shall assess Swiftel, LLC for power usage for the following quarter based upon Swiftel, LLC's actual metered usage for each power feed (both the A and B power feeds) or a minimum of ten (10) amps of –48V DC power usage for the sum of the A and B feeds for each power cable, whichever is greater. Such usage shall then be multiplied by the rate for Load Amps either

Version: 2007 Standard ICA

with an AT&T BDFB or with Swiftel, LLC BDFB as set forth in Exhibit B of this Attachment, to determine the appropriate monthly recurring power usage charge that will be billed to Swiftel, LLC for the following three (3) months or until the next power usage measurement is taken, whichever is later.

- 8.9.11.11 Either Party, within fifteen (15) days of notice of the usage measurement established by the scheduled meter reading, may challenge the accuracy of that reading by requesting a new reading. If Swiftel, LLC requests that an unscheduled (prior to the next scheduled quarterly power reading date) power usage reading be taken, then Swiftel, LLC will be responsible for paying the "Additional Meter Reading Trip Charge" contained in Exhibit B of this Attachment. If AT&T requests a power usage reading be taken in this instance, then Swiftel, LLC will not be charged the "Additional Meter Reading Trip Charge" for the unscheduled meter reading. If the readings vary by more than ten (10) % or five (5) Amps, whichever is greater, the Parties shall work cooperatively to reconcile such discrepancies and establish the appropriate usage figure in a reasonable and expeditious manner. If the readings do not vary outside these ranges, the initial reading will be used to calculate Swiftel, LLC's AC usage charge for the next three (3) months.
- 8.9.11.12 AT&T, at any time and at its own expense, shall have the right to verify the accuracy of Swiftel, LLC's BDFB meter by performing its own meter reading via an alternate method, such as, but not limited to, an ammeter. If the meter readings vary by more than ten (10) % or five (5) Amps, whichever is greater, the Parties agree to perform a joint investigation. If Swiftel, LLC's BDFB meter is found to be in error, then Swiftel, LLC agrees to recalibrate, repair, or replace its meter as required. The Parties recognize that the meter readings discussed in this Attachment are instantaneous readings that can experience minor fluctuations due to usage traffic, voltage fluctuations, and calibration of the meters themselves. The readings must vary by more than ten (10) % or five (5) Amps, whichever is greater, before any recalibration, repair, or replacement will be required. If the AT&T reading is substantiated, AT&T shall adjust Swiftel, LLC's billing retroactive to the beginning of the quarter for which the last meter reading was taken.
- 8.9.11.13 When Swiftel, LLC submits the appropriate Initial or Subsequent Application for a specific caged collocation arrangement in a particular AT&T Premises, AT&T will provide the associated Application Response pursuant to Section 6 above. It will then be the responsibility of Swiftel, LLC to submit a BFFO. After AT&T receives the BFFO from Swiftel, LLC, the Initial or Subsequent Application will be completed by AT&T within the provisioning intervals contained in Section 7 above and Swiftel, LLC will be notified of the Space Ready Date or when the appropriate record and database changes have been made by AT&T to reflect Swiftel, LLC's conversion to the metered power rates (which will be considered the "Space Ready Date" for purposes of a Subsequent Application submitted to convert a specific caged collocation arrangement in a particular AT&T Premises to the metered power rates).

Version: 2Q07 Standard ICA

- 8.9.11.14 AT&T will not permit Swiftel, LLC to elect an earlier Space Acceptance Date than the Space Ready Date for any request submitted via a Subsequent Application for an existing caged collocation arrangement. When a Subsequent Application is used to elect metered power and there are no other changes requested, billing for the recurring charges associated with metered power will begin upon the Space Ready Date. If Swiftel, LLC occupies the space prior to the Space Ready Date, for Initial Application requests only, the date Swiftel, LLC occupies the space will be deemed the new Space Acceptance Date and billing for metered power will begin on that date. When Swiftel, LLC moves to metered power the number of fused amps of DC Power requested by Swiftel, LLC on its Initial or Subsequent Application will be used for calculating the number of amps to be billed until such time as AT&T or its AT&T Certified Supplier can perform, under the currently existing quarterly meter reading schedule, a reading of Swiftel, LLC's power usage for the requested caged Collocation Space. As soon as this reading has been taken, AT&T will adjust Swiftel, LLC's billing accordingly to reflect the actual metered usage back to the Space Acceptance Date. AT&T will also use this reading for billing purposes until the next quarterly meter reading is performed by AT&T or its AT&T Certified Supplier.
- 8.9.11.15 Swiftel, LLC agrees to submit a Subsequent Application to notify AT&T when Swiftel, LLC has removed or installed telecommunications equipment in Swiftel, LLC's physical Collocation Space to ensure that Swiftel, LLC's existing fused DC power capacity is sufficiently engineered to accommodate the power requirements associated with the installation of additional equipment in Swiftel, LLC's Collocation Space. An associated change in power usage will be reflected in the next quarterly power measurement billing cycle.
- 8.9.11.16 AT&T will bill Swiftel, LLC a monthly recurring charge per caged Collocation Space for each arrangement that Swiftel, LLC has converted to metered power or for new caged Collocation Spaces under the election of metered power. This "Meter Reading" monthly recurring rate element will be assessed per circuit for each circuit read by AT&T or its AT&T Certified Supplier, at the rates set forth in Exhibit B.
- In Alabama and Louisiana, Swiftel, LLC has the option to purchase power directly from an electric utility company. Under such option, Swiftel, LLC is responsible for contracting with the electric utility company for its own power feed and meter and is financially responsible for purchasing all equipment necessary to accomplish the arrangement, including inverters, batteries, power boards, bus bars, BDFBs, backup power supplies and cabling. The actual work to install this arrangement must be performed by an AT&T Certified Supplier hired by Swiftel, LLC. Swiftel, LLC's AT&T Certified Supplier must comply with all applicable safety codes, including the NEC and National Electric Safety Code (NESC) standards, in the installation of this power arrangement. If Swiftel, LLC currently has power supplied by AT&T, Swiftel, LLC may request to change its Collocation Space to obtain power from an electric utility company by submitting a Subsequent Application. AT&T will waive the application fee for this

Version: 2Q07 Standard ICA

Subsequent Application if no other changes are requested therein. Any floor space, cable racking, etc., utilized by Swiftel, LLC in provisioning said power will be billed by AT&T on an ICB basis.

- 8.9.13 In South Carolina, Swiftel, LLC has the option to purchase power directly from an electric utility company where technically feasible and where space is available in a requested AT&T Premises. Under such option, Swiftel, LLC is responsible for contracting with the electric utility company for its own power feed and meter, and is financially responsible for purchasing all equipment necessary to accomplish the conversion of the commercial AC power to DC power, including inverters, batteries, power boards, bus bars, BDFBs, backup power supplies and power cabling. The actual work to install this arrangement must be performed by an AT&T Certified Supplier hired by Swiftel, LLC. Swiftel, LLC's AT&T Certified Supplier must comply with all applicable national, regional, state and local safety, electrical, fire and building codes, including the NESC standards, in the installing of this power arrangement, just as AT&T is required to comply with these codes. Swiftel, LLC must submit an application to AT&T for the appropriate amount of Collocation Space that Swiftel, LLC requires in order to install this type of power arrangement. AT&T will evaluate the request and determine if the appropriate amount of space is available within the AT&T Premises for the installation of Swiftel, LLC's power equipment and facilities. This type of power arrangement must be located in an appropriate area in the AT&T Premises that has been properly conditioned for the installation of power equipment and conforms to the applicable national, regional, state and local safety, electrical, fire and building codes. AT&T shall waive the application fee or any other nonrecurring charge that would otherwise be due from a CLEC that decides to reconfigure an existing collocation power arrangement so as to purchase power directly from an electric utility company as provided herein. Swiftel, LLC shall be responsible for the recurring charges associated with the additional space needed in the AT&T Premises for this type of power arrangement, including space required to place associated power-related equipment and facilities (i.e., batteries, generator, fuse panel, power meter, etc.). If there is no space available for this type of power arrangement in the requested AT&T Premises, AT&T may seek a waiver of these requirements from the Commission for the AT&T Premises requested. Swiftel, LLC would have the option to order its power needs directly from AT&T.
- 8.10 <u>Central Office Cable Installation.</u> Cable Installation fees will be assessed on a per entrance cable basis. This nonrecurring charge will be billed by AT&T upon receipt of Swiftel, LLC's BFFO. Charges for cable racking, cable support structure and entrance fiber structure are recurring fees and will also be assessed according to the rates set forth in Exhibit B.
- 8.11 <u>Central Office Cable Records.</u> Cable Records charges apply for work activities required to build or remove existing cable records assigned to Swiftel, LLC in AT&T's database systems. The VG/DS0 per cable record charge is for a maximum of thirty-six hundred (3,600) records per request. The fiber cable

Version: 2Q07 Standard ICA

record charge is for a maximum of ninety-nine (99) records per request. Cable Record fees will be assessed as a nonrecurring charge, upon receipt of Swiftel, LLC's BFFO, in all AT&T states, except Louisiana. In Louisiana, Cable Record fees will be assessed on a monthly recurring charge basis, upon receipt of Swiftel, LLC's BFFO. All charges will be assessed the rates set forth in Exhibit B.

- 8.12 Security Escort. After Swiftel, LLC has used its one (1) accompanied site visit, pursuant to Section 5.12.1 above, and prior to Swiftel, LLC's completion of the AT&T Security Training requirements, contained in Section 12 below, a security escort will be required when Swiftel, LLC's employees, approved agent, supplier, or Guest(s) desire access to the entrance manhole or an AT&T Premises. The rates for security escort service are assessed pursuant to the fee schedule contained in Exhibit B, beginning with the scheduled escort time agreed to by the Parties. AT&T will wait for one-half (1/2) hour after the scheduled escort time to provide such requested escort service and Swiftel, LLC shall pay for such half-hour charges in the event Swiftel, LLC's employees, approved agent, supplier or Guest(s) fails to show up for the scheduled escort appointment.
- 8.13 Other. If no collocation rate element and associated rate is identified in Exhibit B, the Parties, upon request by either Party, will negotiate the rate for the specific collocation service or function identified in this Attachment.

#### 9 Insurance

- 9.1 Swiftel, LLC shall, at its sole cost and expense, procure, maintain, and keep in force insurance as specified in this Section and underwritten by insurance companies licensed to do business in the states applicable under this Agreement and having a Best's Insurance Rating of A.
- 9.2 Swiftel, LLC shall maintain the following specific coverage:
- 9.2.1 Commercial General Liability coverage in the amount of ten million dollars (\$10,000,000) or a combination of Commercial General Liability and Excess/Umbrella coverage totaling not less than ten million dollars (\$10,000,000). AT&T shall be named as an Additional Insured on the Commercial General Liability policy as specified herein.
- 9.2.2 Statutory Workers Compensation coverage and Employers Liability coverage in the amount of one hundred thousand dollars (\$100,000) each accident, one hundred thousand dollars (\$100,000) each employee by disease, and five hundred thousand dollars (\$500,000) policy limit by disease.
- 9.2.3 All Risk Property coverage on a full replacement cost basis insuring all of Swiftel, LLC's real and personal property situated on or within an AT&T Premises.
- 9.2.4 Swiftel, LLC may elect to purchase business interruption and contingent business interruption insurance, having been advised that AT&T assumes no liability for loss of profit or revenues should an interruption of service occur.

Version: 2007 Standard ICA

- 9.3 The limits set forth in Section 9.2 above may be increased by AT&T from time to time during the term of this Agreement, upon thirty (30) days notice to Swiftel, LLC, to at least such minimum limits as shall then be customary with respect to comparable occupancy of AT&T structures.
- All policies purchased by Swiftel, LLC shall be deemed to be primary and not contributing to or in excess of any similar coverage purchased by AT&T. All insurance must be in effect on or before the date equipment is delivered to AT&T's Premises and shall remain in effect for the term of this Agreement or until all of Swiftel, LLC's property has been removed from AT&T's Premises, whichever period is longer. If Swiftel, LLC fails to maintain required coverage, AT&T may pay the premiums thereon and seek reimbursement of same from Swiftel, LLC.
- 9.5 Swiftel, LLC shall submit certificates of insurance reflecting the coverage required pursuant to this Section within a minimum of ten (10) business days prior to the commencement of any work in the Collocation Space. Failure to meet this interval may result in construction and equipment installation delays. Swiftel, LLC shall arrange for AT&T to receive thirty (30) business days' advance notice of cancellation or non-renewal from Swiftel, LLC's insurance company. Swiftel, LLC shall forward a certificate of insurance and notice of cancellation/non-renewal to AT&T at the following address:

#### AT&T

Attn: Risk Management Office – Finance 17F54 AT&T Midtown Center 675 W. Peachtree Street Atlanta, GA 30375

- 9.6 Swiftel, LLC must conform to recommendations made by AT&T's fire insurance company to the extent AT&T has agreed to, or shall hereafter agree to, such recommendations.
- 9.7 Self Insurance. If Swiftel, LLC's net worth exceeds five hundred million dollars (\$500,000,000), Swiftel, LLC may elect to request self-insurance status in lieu of obtaining any of the insurance required in Section 9.2 above. Swiftel, LLC shall provide audited financial statements to AT&T thirty (30) days prior to the commencement of any work in the Collocation Space. AT&T shall then review such audited financial statements and respond in writing to Swiftel, LLC in the event that self-insurance status is not granted to Swiftel, LLC. If AT&T approves Swiftel, LLC for self-insurance, Swiftel, LLC shall annually furnish to AT&T, and keep current, evidence of such net worth that is attested to by one of Swiftel, LLC's corporate officers. The ability to self-insure shall continue so long as Swiftel, LLC meets all of the requirements of this Section. If Swiftel, LLC subsequently no longer satisfies the requirements of this Section, Swiftel, LLC is required to purchase insurance as indicated by Section 9.2 above.
- 9.8 The net worth requirements set forth in Section 9.7 above may be increased by AT&T from time to time during the term of this Agreement upon thirty (30) days'

Version: 2Q07 Standard ICA

notice to Swiftel, LLC to at least such minimum limits as shall then be customary with respect to comparable occupancy of an AT&T Premises.

9.9 Failure to comply with the provisions of this Section will be deemed a material breach of this Attachment.

#### 10 Mechanics Lien

10.1 If any mechanics lien or other liens are filed against property of either Party (AT&T or Swiftel, LLC), or any improvement thereon by reason of or arising out of any labor or materials furnished or alleged to have been furnished or to be furnished to or for the other Party or by reason of any changes, or additions to said property made at the request or under the direction of the other Party, the other Party directing or requesting those changes shall, within thirty (30) business days after receipt of written notice from the Party against whose property said lien has been filed, either pay such lien or cause the same to be bonded off the affected property in the manner provided by law. The Party causing said lien to be placed against the property of the other shall also defend at its sole cost and expense, on behalf of the other, any action, suit or proceeding which may be brought for the enforcement of such liens and shall pay any damage and discharge any judgment entered thereon.

## 11 Inspections

AT&T may conduct an inspection of Swiftel, LLC's equipment and facilities in Swiftel, LLC's Collocation Space(s) prior to the activation of facilities and/or services between Swiftel, LLC's equipment and equipment of AT&T. AT&T may conduct an inspection if Swiftel, LLC adds equipment and may otherwise conduct routine inspections at reasonable intervals mutually agreed upon by the Parties. AT&T shall provide Swiftel, LLC with a minimum of forty-eight (48) hours or two (2) business days, whichever is greater, advance notice of all such inspections. All costs of such inspections shall be borne by AT&T.

## 12 Security and Safety Requirements

Unless otherwise specified, Swiftel, LLC will be required, at its own expense, to conduct a statewide investigation of criminal history records for each Swiftel, LLC employee hired in the past five (5) years being considered for work on an AT&T Premises, for the states/counties where the Swiftel, LLC employee has worked and lived for the past five (5) years. Where state law does not permit statewide collection or reporting, an investigation of the applicable counties is acceptable. Swiftel, LLC shall not be required to perform this investigation if an affiliated company of Swiftel, LLC has performed an investigation of the Swiftel, LLC employee seeking access, if such investigation meets the criteria set forth above. This requirement will not apply if Swiftel, LLC has performed a preemployment statewide investigation of criminal history records of the Swiftel, LLC employee for the states/counties where the Swiftel, LLC employee has worked and lived for the past five (5) years or, where state law does not permit a statewide investigation, an investigation of the applicable counties.

Version: 2Q07 Standard ICA

- Swiftel, LLC will be required to administer to its personnel assigned to the AT&T Premises security training either provided by AT&T, or meeting criteria defined by AT&T at AT&T's Interconnection Web site, www.interconnection.bellsouth.com/guides.
- Swiftel, LLC shall provide its employees and agents with picture identification, which must be worn and visible at all times while in Swiftel, LLC's Collocation Space or other areas in or around the AT&T Premises. The photo identification card shall bear, at a minimum, the employee's name and photo and Swiftel, LLC's name. AT&T reserves the right to remove from an AT&T Premises any employee of Swiftel, LLC not possessing identification issued by Swiftel, LLC or who has violated any of AT&T's policies as outlined in the CLEC Security Training documents. Swiftel, LLC shall hold AT&T harmless for any damages resulting from such removal of Swiftel, LLC's personnel from an AT&T Premises. Swiftel, LLC shall be solely responsible for ensuring that any Guest(s) of Swiftel, LLC is in compliance with all subsections of this Section.
- Swiftel, LLC shall not assign to the AT&T Premises any personnel with records of felony criminal convictions. Swiftel, LLC shall not assign to the AT&T Premises any personnel with records of misdemeanor convictions, except for misdemeanor traffic violations, without advising AT&T of the nature and gravity of the offense(s). AT&T reserves the right to refuse building access to any of Swiftel, LLC's personnel who have been identified to have misdemeanor criminal convictions. Notwithstanding the foregoing, in the event Swiftel, LLC chooses not to advise AT&T of the nature and gravity of any misdemeanor conviction, Swiftel, LLC may, in the alternative, certify to AT&T that it shall not assign to the AT&T Premises any personnel with records of misdemeanor convictions (other than misdemeanor traffic violations).
- Swiftel, LLC shall not knowingly assign to the AT&T Premises any individual who was a former employee of AT&T and whose employment with AT&T was terminated for a criminal offense, whether or not AT&T sought prosecution of the individual for the criminal offense.
- Swiftel, LLC shall not knowingly assign to the AT&T Premises any individual who was a former supplier of AT&T and whose access to an AT&T Premises was revoked due to the commission of a criminal offense, whether or not AT&T sought prosecution of the individual for the criminal offense.
- For each Swiftel, LLC employee or agent hired by Swiftel, LLC within the last five (5) years, who requires access to an AT&T Premises to perform work in Swiftel, LLC Collocation Space(s), Swiftel, LLC shall furnish AT&T certification that the aforementioned background check and security training were completed. This certification must be provided to and approved by AT&T before an employee or agent will be granted such access to an AT&T Premises. The certification will contain a statement that no felony convictions were found and certify that the employee completed the security training. If the employee's criminal history includes misdemeanor convictions, Swiftel, LLC will disclose the

Version: 2007 Standard ICA

nature of the convictions to AT&T at that time. In the alternative, Swiftel, LLC may certify to AT&T that it shall not assign to the AT&T Premises any personnel with records of misdemeanor convictions, other than misdemeanor traffic violations.

- 12.5.1 For all other Swiftel, LLC employees requiring access to an AT&T Premises pursuant to this Attachment, Swiftel, LLC shall furnish AT&T, prior to an employee gaining such access, a certification that the employee is not subject to the requirements of Section 12.5 above and that security training was completed by the employee.
- At AT&T's request, Swiftel, LLC shall promptly remove from the AT&T Premises any employee of Swiftel, LLC that AT&T does not wish to grant access to an AT&T Premises: 1) pursuant to any investigation conducted by AT&T, or 2) prior to the initiation of an investigation if an employee of Swiftel, LLC is found interfering with the property or personnel of AT&T or another collocated telecommunications carrier, provided that an investigation shall be promptly commenced by AT&T.
- 12.7 Security Violations. AT&T reserves the right to interview Swiftel, LLC's employees, agents, suppliers, or Guests in the event of wrongdoing in or around an AT&T Premises or involving AT&T's or another collocated telecommunications carrier's property or personnel, provided that AT&T shall provide reasonable notice to Swiftel, LLC's Security representative of such interview. Swiftel, LLC and its employees, agents, suppliers, or Guests shall reasonably cooperate with AT&T's investigation into allegations of wrongdoing or criminal conduct committed by, witnessed by, or involving Swiftel, LLC's employees, agents, suppliers, or Guests. Additionally, AT&T reserves the right to bill Swiftel, LLC for all reasonable costs associated with investigations involving its employees, agents, suppliers, or Guests if it is established and mutually agreed in good faith that Swiftel, LLC's employees, agents, suppliers, or Guests are responsible for the alleged act(s). AT&T shall bill Swiftel, LLC for AT&T property, which is stolen or damaged, where an investigation determines the culpability of Swiftel, LLC's employees, agents, suppliers, or Guests and where Swiftel, LLC agrees, in good faith, with the results of such investigation. Swiftel, LLC shall notify AT&T in writing immediately in the event that Swiftel, LLC discovers one of its employees, agents, suppliers, or Guests already working on the AT&T Premises is a possible security risk. Upon request of the other Party, the Party who is the employer shall discipline consistent with its employment practices, up to and including removal from AT&T's Premises, any employee found to have violated the security and safety requirements of this Section. Swiftel, LLC shall hold AT&T harmless for any damages resulting from such removal of Swiftel, LLC's personnel from an AT&T Premises.
- 12.8 <u>Use of Supplies.</u> Unauthorized use of equipment, supplies or other property by either Party, whether or not used routinely to provide telephone service will be strictly prohibited and handled appropriately. Costs associated with such

Version: 2Q07 Standard ICA

- unauthorized use may be charged to the offending Party, as may be all associated investigative costs.
- 12.9 <u>Use of Official Lines.</u> Except for non-toll calls necessary in the performance of their work, neither Party shall use the telephone(s) of the other Party on AT&T's Premises. Charges for unauthorized telephone calls may be charged to the offending Party, as may be all associated investigative costs.
- Accountability. Full compliance with the Security requirements of this Section shall in no way limit the accountability of either Party to the other for the improper actions of its employees, agents, suppliers, or Guests.

## 13 Destruction of Collocation Space

13.1 In the event a Collocation Space is wholly or partially damaged by fire, windstorm, hurricane, tornado, flood or by similar force majeure circumstances to such an extent as to be rendered wholly unsuitable for Swiftel, LLC's permitted use hereunder, then either Party may elect within ten (10) days after such damage, to terminate occupancy of the damaged Collocation Space, and if either Party shall so elect, by giving the other written notice of termination, both Parties shall stand released of and from further liability under the terms hereof. If the Collocation Space shall suffer only minor damage and shall not be rendered wholly unsuitable for Swiftel, LLC's permitted use, or is damaged and the option to terminate is not exercised by either Party, AT&T covenants and agrees to proceed promptly without expense to Swiftel, LLC, except for improvements not to the property of AT&T, to repair the damage. AT&T shall have a reasonable time within which to rebuild or make any repairs, and such rebuilding and repairing shall be subject to delays caused by storms, shortages of labor and materials, government regulations, strikes, walkouts, and causes beyond the control of AT&T, which causes shall not be construed as limiting factors, but as exemplary only. Swiftel, LLC may, at its own expense, accelerate the rebuild of its Collocation Space and equipment provided, however, that an AT&T Certified Supplier is used and the necessary space preparation has been completed. If Swiftel, LLC's acceleration of the project increases the cost of the project, then those additional charges will be incurred at Swiftel, LLC's expense. Where allowed and where practical, Swiftel, LLC may erect a temporary facility while AT&T rebuilds or makes repairs. In all cases where the Collocation Space shall be rebuilt or repaired, Swiftel, LLC shall be entitled to an equitable abatement of rent and other charges, depending upon the unsuitability of the Collocation Space for Swiftel, LLC's permitted use, until such Collocation Space is fully repaired and restored and Swiftel, LLC's equipment installed therein (but in no event later than thirty (30) days after the Collocation Space is fully repaired and restored). Where Swiftel, LLC has placed an Adjacent Arrangement pursuant to Section 3.4 above, Swiftel, LLC shall have the sole responsibility to repair or replace said Adjacent Arrangement provided herein. Pursuant to this Section, AT&T will restore the associated services to the Adjacent Arrangement.

Version: 2Q07 Standard ICA

#### 14 Eminent Domain

14.1 If the whole of a Collocation Space or Adjacent Arrangement shall be taken by any public authority under the power of eminent domain, then this Attachment shall terminate with respect to such Collocation Space or Adjacent Arrangement as of the date possession shall be taken by such public authority and rent and other charges for the Collocation Space or Adjacent Arrangement shall be paid up to that day with a proportionate refund by AT&T of such rent and charges as may have been paid in advance for a period subsequent to the date of the taking. If any part of the Collocation Space or Adjacent Arrangement shall be taken under eminent domain, AT&T and Swiftel, LLC shall each have the right to terminate this Attachment with respect to such Collocation Space or Adjacent Arrangement and declare the same null and void, by written notice of such intention to the other Party within ten (10) days after such taking.

# 15 Nonexclusivity

Swiftel, LLC understands that this Attachment is not exclusive and that AT&T may enter into similar agreements with other Parties. Assignment of Collocation Space pursuant to all such agreements shall be determined by space availability and made on a first come, first serve basis.

Version: 2Q07 Standard ICA

#### **ENVIRONMENTAL AND SAFETY PRINCIPLES**

The following principles provide basic guidance on environmental and safety issues when applying for and establishing physical collocation arrangements.

## 1. General Principles

- 1.1 Compliance with Applicable Law. AT&T and Swiftel, LLC agree to comply with applicable federal, state, and local environmental and safety laws and regulations including U.S. Environmental Protection Agency (USEPA) regulations issued under the Clean Air Act (CAA), Clean Water Act (CWA), Resource Conservation and Recovery Act (RCRA), Comprehensive Environmental Response, Compensation and Liability Act (CERCLA), Superfund Amendments and Reauthorization Act (SARA), the Toxic Substances Control Act (TSCA), and Occupational Safety and Healthy Act (OSHA) regulations issued under the OSHA of 1970, as amended and National Fire Protection Association (NFPA), NEC and NESC (Applicable Laws) requirements. Each Party shall notify the other if compliance inspections are conducted by regulatory agencies and/or citations are issued that relate to any aspect of this Attachment.
- Notice. AT&T and Swiftel, LLC shall provide notice to the other, including any Material Safety Data Sheets (MSDSs), of known and recognized physical hazards or Hazardous Chemicals existing on site or brought on site. A Hazardous Chemical inventory list is posted on an OSHA Poster and updated annually at each Central Office. This Poster is normally located near the front entrance of the building or in the lounge area. Each Party is required to provide specific notice for known potential Imminent Danger conditions. Swiftel, LLC should contact 1-800-743-6737 for any AT&T MSDS required.
- 1.3 Practices/Procedures. AT&T may make available additional environmental control procedures for Swiftel, LLC to follow when working at an AT&T Premises (See Section 2, below). These practices/procedures will represent the regular work practices required to be followed by the employees and suppliers of AT&T for environmental protection. Swiftel, LLC will require its suppliers, agents, Guests, and others accessing the AT&T Premises to comply with these practices. Section 2 below lists the Environmental categories where AT&T practices should be followed by Swiftel, LLC when operating in the AT&T Premises.
- 1.4 <u>Environmental and Safety Inspections.</u> AT&T reserves the right to inspect the Swiftel, LLC space with proper notification. AT&T reserves the right to stop any Swiftel, LLC work operation that imposes Imminent Danger to the environment, employees or other persons in or around an AT&T Premises.
- 1.5 <u>Hazardous Materials Brought On Site.</u> Any hazardous materials brought into, used, stored or abandoned at an AT&T Premises by Swiftel, LLC are owned by and considered the property of Swiftel, LLC. Swiftel, LLC will indemnify AT&T

Version: 2Q07 Standard ICA

for claims, lawsuits or damages to persons or property caused by these materials. Without prior written AT&T approval, no substantial new safety or environmental hazards can be created by Swiftel, LLC or different hazardous materials used by Swiftel, LLC at an AT&T Premises. Swiftel, LLC must demonstrate adequate emergency response capabilities for the materials used by Swiftel, LLC or remaining at an AT&T Premises.

- 1.6 <u>Spills and Releases.</u> When contamination is discovered at an AT&T Premises, either Party discovering the condition must notify the other Party. All Spills or Releases of regulated materials will immediately be reported by Swiftel, LLC to AT&T.
- 1.7 Coordinated Environmental Plans and Permits. AT&T and Swiftel, LLC will coordinate plans, permits or information required to be submitted to government agencies, such as emergency response plans, spill prevention control and countermeasures (SPCC) plans and community reporting. If fees are associated with filing, AT&T and Swiftel, LLC will develop a cost sharing procedure. If AT&T's permit or EPA identification number must be used, Swiftel, LLC must comply with all of AT&T's permit conditions and environmental processes, including environmental "best management practices (BMP)" (see Section 2, below) and the selection of AT&T disposition vendors and disposal sites.
- Environmental and Safety Indemnification. AT&T and Swiftel, LLC shall indemnify, defend and hold harmless the other Party from and against any claims (including, without limitation, third-party claims for personal injury or death or real or personal property damage), judgments, damages (including direct and indirect damages and punitive damages), penalties, fines, forfeitures, costs, liabilities, interest and losses arising in connection with the violation or alleged violation of any Applicable Law or contractual obligation or the presence or alleged presence of contamination arising out of the acts or omissions of the indemnifying Party, its employees, agents, suppliers, or Guests concerning its operations at an AT&T Premises.

# 2. Categories for Consideration of Environmental Issues

- When performing functions that fall under the following Environmental categories on AT&T's Premises, Swiftel, LLC agrees to comply with the applicable sections of the current issue of AT&T's Environmental and Safety Methods and Procedures (M&Ps), incorporated herein by this reference. Swiftel, LLC further agrees to cooperate with AT&T to ensure that Swiftel, LLC's employees, agents, suppliers and/or Guests are knowledgeable of and satisfy those provisions of AT&T's Environmental M&Ps, which apply to the specific Environmental function being performed by Swiftel, LLC, its employees, agents, suppliers, and/or Guests.
- The most current version of the reference documentation must be requested from Swiftel, LLC's AT&T Regional Contract Manager (RCM).

Version: 2Q07 Standard ICA

<b>Environmental Categories</b>	Environmental Issues	Addressed By The Following Documentation
Disposal of hazardous material or other regulated material (e.g., batteries, fluorescent tubes, solvents &	Compliance with all applicable local, state & federal laws and regulations	Std T&C 450 Fact Sheet Series 17000
cleaning materials)	Pollution liability insurance	Std T&C 660-3
	EVET approval of supplier	Approved Environmental Vendor List (Contact RCM Representative)
Emergency response	Hazmat/waste release/spill fire safety emergency	Fact Sheet Series 17000 Building Emergency Operations Plan (EOP) (specific to and located on AT&T's Premises)
Contract labor/outsourcing for services with environmental implications to be performed	Compliance with all applicable local, state and federal laws and regulations	Std T&C 450
on AT&T Premises (e.g., disposition of hazardous material/waste; maintenance of storage tanks)	Performance of services in accordance with AT&T's environmental M&Ps	Std T&C 450-B (Contact RCM Representative for copy of appropriate E/S M&Ps.)
	Insurance	Std T&C 660
Transportation of hazardous material	Compliance with all applicable local, state & federal laws and regulations	Std T&C 450 Fact Sheet Series 17000
	Pollution liability insurance EVET approval of supplier	Std T&C 660-3
		Approved Environmental Vendor List (Contact RCM Representative)
Maintenance/operations work which may produce a waste	Compliance with all applicable local, state & federal laws and regulations	Std T&C 450
Other maintenance work	Protection of AT&T employees and equipment	29 C.F.R. § 1910.147 (OSHA Standard) 29 C.F.R. § 1910 Subpart O (OSHA Standard)

Version: 2Q07 Standard ICA 04/26/07

Janitorial service	All waste removal and	Procurement Manager (CRES
Janitoriai sei vice	disposal must conform to all	Related Matters)-AT&T
	applicable federal, state and	Supply Chain Services
	local regulations	
	All Hazardous Material and	Fact Sheet Series 17000
	Waste	
	Asbestos notification and	GU-BTEN-001BT, Chapter 3
	protection of employees and	BSP 010-170-001BS
	equipment	(Hazcom)
Manhole cleaning	Compliance with all	Std T&C 450
CASH CASE	applicable local, state &	Fact Sheet 14050
	federal laws and regulations	BSP 620-145-011PR
		Issue A, August 1996
	Pollution liability insurance	Std T&C 660-3
	EVET approval of supplier	Approved Environmental
		Vendor List (Contact RCM
		Representative)
Removing or disturbing	Asbestos work practices	GU-BTEN-001BT, Chapter 3
building materials that may		for questions regarding
contain asbestos		removing or disturbing
		materials that contain
		asbestos, call the AT&T
		Building Service Center: AL,
		MS, TN, KY & LA (local area
		code) 557-6194
		FL, GA, NC & SC (local area
		code) 780-2740

#### 3. Definitions

Generator. Under RCRA, the person whose act produces a Hazardous Waste, as defined in 40 C.F.R. § 261, or whose act first causes a Hazardous Waste to become subject to regulation. The Generator is legally responsible for the proper management and disposal of Hazardous Wastes in accordance with regulations.

<u>Hazardous Chemical.</u> As defined in the U.S. OSHA hazard communications standard (29 C.F.R. § 1910.1200), any chemical which is a health hazard or physical hazard.

Hazardous Waste. As defined in Section 1004 of RCRA.

Version: 2Q07 Standard ICA

Imminent Danger. Any conditions or practices at an AT&T Premises which are such that a danger exists which could reasonably be expected to cause immediate death or serious harm to people or immediate significant damage to the environment or natural resources.

Spill or Release. As defined in Section 101 of CERCLA.

### 4. Acronyms

<u>RCM</u> – Regional Collocation Manager (f/k/a Account Team Collocation Coordinator)

BST – BellSouth Telecommunications

CRES - Corporate Real Estate and Services (formerly PS&M)

<u>DEC/LDEC</u> – Department Environmental Coordinator/Local Department Environmental Coordinator

E/S – Environmental/Safety

EVET – Environmental Vendor Evaluation Team

GU-BTEN-001BT - AT&T Environmental Methods and Procedures

NESC - National Electrical Safety Codes

<u>P&SM</u> – Property & Services Management

Std T&C – Standard Terms & Conditions

Version: 2Q07 Standard ICA 04/26/07

JLLUCA	TION - Florida												Att: 4 Exh: B			
TEGORY	RATE ELEMENTS	Interim	Zone	BCS	usoc		N	RATES(\$)			Svc Order Submitted Elec per LSR	Svc Order Submitted Manually per LSR	Incremental Charge - Manual Svc Order vs. Electronic- 1st	Charge - Manual Svc Order vs. Electronic- Add'l	Incremental Charge - Manual Svc Order vs. Electronic- Disc 1st	Incremer Charge Manual S Order v Electron Disc Ad
_						Rec	Nonrec First	urring Add'l	Nonrecurring First	Add'I	SOMEC	SOMAN	SOMAN	Rates(\$) SOMAN	SOMAN	SOMAN
							LIIPI	Auu i	LIIST	Auu i	SOWIEC	JUNIAN	JUMAN	SOMAN	JONIAN	SOMA
YSICAL C	OLLOCATION															
	cation	-			· · · · · ·	-										
7.0	Physical Collocation - Initial Application Fee			CLO	PE1BA		2,785.00		1.20							
	Physical Collocation - Subsequent Application Fee			CLO	PE1CA		2,236.00		1.20							
	Physical Collocation - Co-Carrier Cross Connects/Direct Connect,			200					-11							
	Application Fee, per application			CLO	PE1DT		564.81									
	Physical Collocation - Power Reconfiguration Only, Application															
	Fee			CLO	PE1PR		409.50									
	Physical Collocation Administrative Only - Application Fee			CLO	PE1BL		760.91		1.20							
Spac	e Preparation	_	_	loi o	DE4D1	F 00										
-	Physical Collocation - Floor Space, per sq feet Physical Collocation - Space Enclosure, welded wire, first 50	_		CLO	PE1PJ	5.28	-									$\vdash$
	Square feet			CLO	PE1BX	171.12			[							
	Physical Collocation - Space enclosure, welded wire, first 100				10/1	171.12										
	square feet			CLO	PE1BW	189.73										
	Physical Collocation - Space enclosure, welded wire, each															
	additional 50 square feet			CLO	PE1CW	18.61										
	Physical Collocation - Space Preparation - C.O. Modification per															
	square ft.			CLO	PE1SK	2.38										
	Physical Collocation - Space Preparation, Common Systems															
	Modifications-Cageless, per square foot			CLO	PE1SL	2.50										
	Physical Collocation - Space Preparation - Common Systems			CLO	PE1SM	84.93										
_	Modifications-Caged, per cage	_		CLO	PEISIVI	04.93			_		_					-
	Physical Collocation - Space Preparation - Firm Order Processing			CLO	PE1SJ		287.36									
	Physical Collocation - Space Availability Report, per Central Office			020	1 2100		207.00									
	Requested	1		CLO	PE1SR		572.66									
Powe							*******				1					
	Physical Collocation - Power, -48V DC Power - per Fused Amp			V//=		1 2										
	Requested			CLO	PE1PL	7.80										
	Physical Collocation - Power, 120V AC Power, Single Phase, per															
	Breaker Amp			CLO	PE1FB	5.26										
	Physical Collocation - Power, 240V AC Power, Single Phase, per			0.0	DEAED	40.50										
_	Breaker Amp Physical Collocation - Power, 120V AC Power, Three Phase, per			CLO	PE1FD	10.53										
	Breaker Amp			CLO	PE1FE	15.80										
-	Physical Collocation - Power, 277V AC Power, Three Phase, per			CLO	FEIFE	13.00										
	Breaker Amp			CLO	PE1FG	36,47										
	Physical Collocation - Power - DC power, per Used Amp			CLO	PE1FN	10.69										
Cross	s Connects (Cross Connects, Co-Carrier Cross Connects, and Po	rts)					•									
		T		UEANL,UEQ,UNCN												
				X, UEA, UCL, UAL,												
	Physical Collocation - 2-wire cross-connect, loop, provisioning			UHL, UDN, UNCVX	PE1P2	0.0208	7.32	5.37	4.58	2.71						
				UEA, UHL, UNCVX,												
	Physical Collocation - 4-wire cross-connect, loop, provisioning			UNCDX, UCL, UDL	PE1P4	0.0416	8.00	5.75	5.00	2.69						
				WDS1L, WDS1S,												
				UXTD1, ULDD1, USLEL, UNLD1,												
				U1TD1, UNC1X,												
				UEPSR, UEPSB,					[							
				UEPSE, UEPSP,					[							
	Physical Collocation -DS1 Cross-Connect for Physical			USL, UEPEX,												
	Collocation, provisioning			UEPDX	PE1P1	0.3786	7.88	6.25	1.35	0.9899						
				UE3, U1TD3,												
				UXTD3, UXTS1,												
				UNC3X, UNCSX,					[							
				ULDD3, U1TS1,					[							
1				ULDS1, UNLD3,					[							
			1	UEPEX, UEPDX,	1				1		1			I	1	1
				UEPSR, UEPSB,		l l	Į.		'							

OLLOCAT	ION - Florida												Att: 4 Exh: B			
ATEGORY	RATE ELEMENTS	Interim	Zone	ne BCS	usoc			RATES(\$)			Svc Order Submitted Elec per LSR	Svc Order Submitted Manually per LSR	Incremental Charge - Manual Svc Order vs. Electronic- 1st	Incremental Charge - Manual Svc Order vs. Electronic- Add'I	Incremental Charge - Manual Svc Order vs. Electronic- Disc 1st	Charge
						Rec	Nonrec		Nonrecurring					Rates(\$)		
							First	Add'l	First	Add'l	SOMEC	SOMAN	SOMAN	SOMAN	SOMAN	SOMAN
	Physical Collocation - 2-Fiber Cross-Connect			CLO, ULDO3, ULD12, ULD48, U1TO3, U1T12, U1T48, UDLO3, UDL12, UDF ULDO3, ULD12, ULD48, U1TO3,	PE1F2	1.71	28.26	25.85	13.78	11.01						
				U1T12, U1T48,												
	Discrimination A File of Course Courses			UDLO3, UDL12,	DE4E4	0.04	07.00	05.54	40.00	45.44						
	Physical Collocation - 4-Fiber Cross-Connect			UDF, UDFCX	PE1F4	3.34	37.92	35.51	18.20	15.44						+
	Physical Collocation - Co-Carrier Cross Connects/Direct Connect - Fiber Cable Support Structure, per linear foot, per cable.			CLO	PE1ES	0.0008										
	Physical Collocation - Co-Carrier Cross Connect/Direct Connect -			0.0	DE4D0	0.0040										
	Copper/Coax Cable Support Structure, per linear foot, per cable.			CLO UEPSR, UEPSP,	PE1DS	0.0012										
				UEPSE, UEPSB,												
	Physical Collocation 2-Wire Cross Connect, Port			UEPSE, UEPSB,	PE1R2	0.0208	7.32	5.37	4.58	2.71						
	Physical Collocation 4-Wire Cross Connect, Port			UEPEX, UEPDD	PE1R2 PE1R4	0.0208	8.00	5.75		2.69						
Securi				OEFEX, OEFOD	FE IIV4	0.0410	0.00	5.75	5.00	2.09						
Jecuii	Physical Collocation - Security Escort for Basic Time - normally			I	1 1	1									I	
	scheduled work, per half hour			CLO	PE1BT		33.65	22.05								
	Physical Collocation - Security Escort for Overtime - outside of															
	normally scheduled working hours on a scheduled work day, per															
	half hour			CLO	PE1OT		44.63	28.89								
	Physical Collocation - Security Escort for Premium Time - outside															
	of scheduled work day, per half hour			CLO	PE1PT		55.62	35.73								
	Physical Collocation - Security Access System - Security System per Central Office, per Sq. Ft.			CLO	PE1AY	0.0101										
	Physical Collocation -Security Access System - New Card				Santa Control											
	Activation, per Card Activation (First), per State			CLO	PE1A1		38.95									
	Physical Collocation-Security Access System-Administrative															
	Change, existing Access Card, per Request, per State, per Card			CLO	PE1AA		8.84									
	Physical Collocation - Security Access System - Replace Lost or			200												
	Stolen Card, per Card			CLO	PE1AR		28.78									
	Physical Collocation - Security Access - Initial Key, per Key			CLO	PE1AK		23.28									
	Physical Collocation - Security Access - Key, Replace Lost or															
	Stolen Key, per Key			CLO	PE1AL		23.28									
CFA	Physical Collocation - CFA Information Resend Request, per premises, per arrangement, per request			CLO	PE1C9		79.52									
Cable	Records - Note: The rates in the First & Additional columns will a	ctually b	e billed			espectively										
	Physical Collocation - Cable Records, per request			CLO	PE1CR	I	1515.00	S 973.64	256.35							+
	Physical Collocation, Cable Records, VG/DS0 Cable, per cable record (maximum 3600 records)			CLO	PE1CD		646.84		362.41							
	Physical Collocation, Cable Records, VG/DS0 Cable, per each 100 pair			CLO	PE1CO		9.11		10.80							
	Physical Collocation, Cable Records, DS1, per T1 TIE			CLO	PE1C1		4.52		5.35							
	Physical Collocation, Cable Records, DS3, per T3 TIE			CLO	PE1C3		15.81		18.73							
	Physical Collocation - Cable Records, Fiber Cable, per cable			CLO	PE1CB		400.00		149.97							
	record (maximum 99 records)  Physical Collocation, Cable Records,CAT5/RJ45			CLO	PE1C5		169.96 4.52		5.35							-
Virtual	to Physical			IOLO	J- F 109		4.52		5.35						1	1
Titual	Physical Collocation - Virtual to Physical Collocation Relocation,					T										Т
	per Voice Grade Circuit			CLO	PE1BV		33.00									1
	Physical Collocation - Virtual to Physical Collocation Relocation,															<b>T</b>
	per DSO Circuit			CLO	PE1BO		33.00									
	Physical Collocation - Virtual to Physical Collocation Relocation,			400												
+	per DS1 Circuit  Physical Collocation - Virtual to Physical Collocation Relocation,			CLO	PE1B1		52.00									
	per DS3 Circuit	1	1	CLO	PE1B3		52.00					1		1	1	1

COLLOCA	TION - Florida												Att: 4 Exh: B			
ATEGORY	RATE ELEMENTS	Interim	Zone	BCS	usoc			RATES(\$)			Svc Order Submitted Elec per LSR		Incremental Charge - Manual Svc Order vs. Electronic- 1st	Incremental Charge - Manual Svc Order vs. Electronic- Add'I	Incremental Charge - Manual Svc Order vs. Electronic- Disc 1st	Charge Manual Sy Order vs Electronic Disc Add
						Rec	Nonre		Nonrecurring					Rates(\$)		
						1100	First	Add'I	First	Add'l	SOMEC	SOMAN	SOMAN	SOMAN	SOMAN	SOMAN
	Physical Collocation - Virtual to Physical Collocation In-Place, Per Voice Grade Circuit			CLO	PE1BR		22.51									
	Physical Collocation Virtual to Physical Collocation In-Place, Per DSO Circuit			CLO	PE1BP		22.51									
	Physical Collocation - Virtual to Physical Collocation In-Place, Per DS1 Circuit			CLO	PE1BS		32.73									
	Physical Collocation - Virtual to Physical Collocation In-Place, per DS3 Circuit			CLO	PE1BE		32.73									
Entra	nce Cable															
	Physical Collocation - Fiber Cable Support Structure, per Entrance Cable			CLO	PE1PM	5.19										
	Physical Collocation - Fiber Entrance Cable per Cable (CO manhole to vault splice)			CLO	PE1EC		994.12		43.84							
				0.0	DE4ED		7.40									
DTUM CO	Physical Collocation - Fiber Entrance Cable Installation, per Fiber LLOCATION	-		CLO	PE1ED		7.43									
	cation					1										-
7.45	Virtual Collocation - Application Fee		T	AMTFS	EAF		1,241.00		1.20							
	Virtual Collocation - Co-Carrier Cross Connects/Direct Connect,				Delta To											
	Application Fee, per application  Virtual Collocation Administrative Only - Application Fee		-	AMTFS AMTFS	VE1CA VE1AF		564.81 760.91		1.20							
Space	e Preparation	1		Militio	VEIM	1	700.51		1.20							
	Virtual Collocation - Floor Space, per sq. ft.			AMTFS	ESPVX	5.28										
Powe			_	IAMTES	ESPAX	6.95				1			1			
	Virtual Collocation - Power, per fused amp Virtual Collocation - Power, DC power, per Used Amp	1		AMTFS	VE1PF	10.69										
Cross	s Connects (Cross Connects, Co-Carrier Cross Connects, and Po	rts)	1	PARTITO .	145111	10.00				1			l			
		Τ΄		UEANL, UEA, UDN,												
				UAL, UHL, UCL,												
				UEQ, UNCVX,												
	Virtual Collocation - 2-wire cross-connect, loop, provisioning			UNCDX, UNCNX	UEAC2	0.0201	7.32	5.37	4.58	2.71						
				UEA, UHL, UCL, UDL, UNCVX,												
	Virtual Collocation - 4-wire cross-connect, loop, provisioning			UNCDX	UEAC4	0.0403	8.00	5.75	5.00	2.69						
	Virtual Collection - Wile Globe Collinear, Ico P. Provincialing			ULR, UXTD1,	OL/101	0.0100	0.00	0.70	0.00	2.00						
				UNC1X, ULDD1,												
	Accordance of the security of			U1TD1, USLEL,												
	Virtual collocation - Special Access & UNE, cross-connect per DS1			UNLD1, USL, UEPEX, UEPDX	CNICAY	0.3786	7.88	6.26	1.35	0.9915						
	DST	<u> </u>	1	USL, UE3, U1TD3,	CNC1X	0.3786	7.88	6.26	1.35	0.9915						
				UXTS1, UXTD3,												
				UNC3X, UNCSX,												
				ULDD3, U1TS1,												
	Virtual collocation - Special Access & UNE, cross-connect per			ULDS1, UDLSX,	au nav		00.40	04.00		40.00						
	DS3	_	-	UNLD3, XDEST	CND3X	4.16	32.40	31.03	11.15	10.98						
				UDL12, UDLO3,												
				U1T48, U1T12,												
				U1TO3, ULDO3,					-	541.00						
	Virtual Collocation - 2-Fiber Cross Connects			ULD12, ULD48, UDF	CNC2F	1.75	28.26	25.85	13.78	11.01						
	The day of the day of the day of the day	_														
	Triad Salestan 2 - 120 Stock Common			UDI 40 UDI OC		1				1	1	1	ı	I	1	
	Virtual Computation 2 1 1501 Close Control			UDL12, UDLO3,												
	Triad Constant Line Cost Contact			U1T48, U1T12,												
	Virtual Collocation - 4-Fiber Cross Connects				CNC4F	3.50	37.92	35.51	18.20	15.44						
	Virtual Collocation - 4-Fiber Cross Connects			U1T48, U1T12, U1TO3, ULDO3,	CNC4F	3.50	37.92	35.51	18.20	15.44						
	Virtual Collocation - 4-Fiber Cross Connects  Virtual Collocation - Co-Carrier Cross Connects/Direct Connect -			U1T48, U1T12, U1TO3, ULDO3, ULD12, ULD48, UDF			37.92	35.51	18.20	15.44						
	Virtual Collocation - 4-Fiber Cross Connects			U1T48, U1T12, U1TO3, ULDO3,	CNC4F VE1CB	3.50 0.0008	37.92	35.51	18.20	15.44						
	Virtual Collocation - 4-Fiber Cross Connects  Virtual Collocation - Co-Carrier Cross Connects/Direct Connect - Fiber Cable Support Structure, per linear foot, per cable  Virtual Collocation - Co-Carrier Cross Connects/Direct Connect -			U1T48, U1T12, U1TO3, ULDO3, ULD12, ULD48, UDF	VE1CB	0.0008	37.92	35.51	18.20	15.44						
	Virtual Collocation - 4-Fiber Cross Connects  Virtual Collocation - Co-Carrier Cross Connects/Direct Connect - Fiber Cable Support Structure, per linear foot, per cable			U1T48, U1T12, U1T03, ULD03, ULD12, ULD48, UDF			37.92	35.51	18.20	15.44						
	Virtual Collocation - 4-Fiber Cross Connects  Virtual Collocation - Co-Carrier Cross Connects/Direct Connect - Fiber Cable Support Structure, per linear foot, per cable  Virtual Collocation - Co-Carrier Cross Connects/Direct Connect -			U1T48, U1T12, U1T03, ULD03, ULD12, ULD48, UDF	VE1CB	0.0008	37.92	35.51	18.20	15.44						

OLLOCA	TION - Florida												Att: 4 Exh: B			
TEGORY	RATE ELEMENTS	Interim	Zone	BCS	usoc		RATES(\$)						Incremental Charge - Manual Svc Order vs. Electronic- 1st	Incremental Charge - Manual Svc Order vs. Electronic- Add'I	Incremental Charge - Manual Svc Order vs. Electronic- Disc 1st	Increment Charge Manual St Order vs Electroni Disc Add
						Rec	Nonrec		Nonrecurring					Rates(\$)		
_	Virtual Collocation 4-Wire Cross Connect, Port			UEPDD, UEPEX	VE1R4	0.0403	First 8.00	Add'I 5.75	First 5.00	Add'I 2.69	SOMEC	SOMAN	SOMAN	SOMAN	SOMAN	SOMAN
CFA	Virtual Collocation 4-Ville Cross Connect, Port	1		JOEPDD, OEPEX	VE IR4	0.0403	6.00	5.75	5.00	2.09						
0, 7	Virtual Collocation - CFA Information Resend Request, per	T			T	1										
	Premises, per Arrangement, per request			AMTFS	VE1QR		79.52									
Cable	Records - Note: The rates in the First & Additional columns will a	actually b	e bille			spectively										
	Virtual Collocation Cable Records - per request			AMTFS	VE1BA		I 1515.00	S 973.64	256.35							
	Virtual Collocation Cable Records - VG/DS0 Cable, per cable			AMTEO	) (E4DD		040.04		000.44							
	record  Virtual Collocation Cable Records - VG/DS0 Cable, per each 100			AMTFS	VE1BB		646.84		362.41							
	pair			AMTFS	VE1BC		9.11		10.80							
	Virtual Collocation Cable Records - DS1, per T1TIE			AMTFS	VE1BD		4.52		5.35							
	Virtual Collocation Cable Records - DS3, per T3TIE			AMTF\$	VE1BE		15.81		18.73							
	Virtual Collocation Cable Records - Fiber Cable, per 99 fiber															
_	records			AMTFS	VE1BF		169.96		149.97							
Secur	Virtual Collocation Cable Records - CAT 5/RJ45			AMTFS	VE1B5		4.52		5.35							
Secui	Virtual collocation - Security escort, basic time, normally scheduled	d				1										
	work hours	1		AMTFS	SPTBX		33.65	22.05								
	Virtual collocation - Security escort, overtime, outside of normally						00.00									
	scheduled work hours on a normal working day			AMTFS	SPTOX		44.63	28.89								
	Virtual collocation - Security escort, premium time, outside of a															
	scheduled work day			AMTF\$	SPTPX		55.62	35.73								
Mainte	enance	_	_	Luzzo	I OTDI V		54.05 T	00.05								
	Virtual collocation - Maintenance in CO - Basic, per half hour	-		AMTFS	CTRLX		54.05	22.05								
	Virtual collocation - Maintenance in CO - Overtime, per half hour			AMTFS	SPTOM		72.18	28.89								
	Virtual Collocation - Walliterialice in CO - Overtime, per half hour			AWITTO	QI TOW		72.10	20.03								
	Virtual collocation - Maintenance in CO - Premium per half hour			AMTFS	SPTPM		90.31	35.73								
Entra	nce Cable						•		•	•						
	Virtual Collocation - Cable Installation Charge, per cable			AMTFS	ESPCX		1,473.00		43.84							
	Virtual Collocation - Cable Support Structure, per cable			AMTFS	ESPSX	4.54										
	IN IN THE REMOTE SITE cal Remote Site Collocation															
Pnysi	Physical Collocation in the Remote Site - Application Fee			CLORS	PE1RA	1	612.23		270.35							
	Cabinet Space in the Remote Site per Bay/ Rack			CLORS	PE1RB	154.59	012.20		210.00							
	Cabinot opace in the Hometo dite per bay, Hack			020.10		101.00										
	Physical Collocation in the Remote Site - Security Access - Key			CLORS	PE1RD		23.28									
	Physical Collocation in the Remote Site - Space Availability Report	t														
	per Premises Requested			CLORS	PE1\$R		223.91									
	Physical Collocation in the Remote Site - Remote Site CLLI Code			01.000	DEADE		70.00									
	Request, per CLLI Code Requested  Remote Site DLEC Data (BRSDD), per Compact Disk, per CO	_		CLORS CLORS	PE1RE PE1RR		73.39 208.02									
_	Physical Collocation - Security Escort for Basic Time - normally	+		OLUNG	CFINK		200.02									<b>-</b>
	scheduled work, per half hour			CLORS	PE1BT		33.65	22.05								
	Physical Collocation - Security Escort for Overtime - outside of	1				1										
	normally scheduled working hours on a scheduled work day, per															
	half hour			CLORS	PE10T		44.63	28.89								
	Physical Collocation - Security Escort for Premium Time - outside			CLODE	PE1PT		FF 00	05.70								
Adian	of scheduled work day, per half hour ent Remote Site Collocation	1		CLORS	ILEILI	1	55.62	35.73	l	1						
	Remote Site-Adjacent Collocation-Application Fee			CLORS	PE1RU	1	755.62	755.62	I	T						
Aujac						1	. 55.52									
Aujac	Tomoto one rajacon concentrarippinanon i co															
Aujac	Remote Site-Adjacent Collocation - Real Estate, per square foot			CLORS	PE1RT	0.134										
Aujac	Remote Site-Adjacent Collocation - Real Estate, per square foot			Warrier .												
	Remote Site-Adjacent Collocation - Real Estate, per square foot  Remote Site-Adjacent Collocation - AC Power, per breaker amp			CLORS	PE1RS	6.27										
NOTE	Remote Site-Adjacent Collocation - Real Estate, per square foot  Remote Site-Adjacent Collocation - AC Power, per breaker amp  If Security Escort and/or Add'l Engineering Fees become neces	sary for	adjace	CLORS	PE1RS	6.27	e appropriate ra	tes.								
NOTE	Remote Site-Adjacent Collocation - Real Estate, per square foot  Remote Site-Adjacent Collocation - AC Power, per breaker amp: if Security Escort and/or Add'l Engineering Fees become neces I Remote Site Collocation	sary for	adjace	CLORS nt remote site colloc	PE1RS ation, the Part	6.27		tes.	270.25							
NOTE	Remote Site-Adjacent Collocation - Real Estate, per square foot  Remote Site-Adjacent Collocation - AC Power, per breaker amp  If Security Escort and/or Add'l Engineering Fees become neces	sary for	adjace	CLORS	PE1RS	6.27	e appropriate ra	tes.	270.35							
NOTE	Remote Site-Adjacent Collocation - Real Estate, per square foot Remote Site-Adjacent Collocation - AC Power, per breaker amp : If Security Escort and/or Add'l Engineering Fees become neces I Remote Site Collocation Virtual Collocation in the Remote Site - Application Fee	sary for	adjace	CLORS nt remote site colloc	PE1RS ation, the Part	6.27		tes.	270.35							
NOTE	Remote Site-Adjacent Collocation - Real Estate, per square foot  Remote Site-Adjacent Collocation - AC Power, per breaker amp: if Security Escort and/or Add'l Engineering Fees become neces I Remote Site Collocation	sary for	adjace	CLORS nt remote site colloc	PE1RS ation, the Part	6.27 ies will negotiate		tes.	270.35							
NOTE	Remote Site-Adjacent Collocation - Real Estate, per square foot  Remote Site-Adjacent Collocation - AC Power, per breaker amp  if Security Escort and/or Add'I Engineering Fees become neces  Remote Site Collocation  Virtual Collocation in the Remote Site - Application Fee  Virtual Collocation in the Remote Site - Per Bay/Rack of Space	sary for	adjace	CLORS nt remote site colloc	PE1RS ation, the Part	6.27 ies will negotiate		tes.	270.35							

COLLOCA	TION - Florida												Att: 4 Exh: B			
CATEGORY	RATE ELEMENTS	Interim	Zone	BCS	usoc			RATES(\$)				Svc Order Submitted Manually per LSR		Charge -	Incremental Charge - Manual Svc Order vs. Electronic- Disc 1st	Charge -
						_	Nonrecurring		Nonrecurring Disconnect				oss	Rates(\$)		
	4177					Rec	First	Add'l	First	Add'l	SOMEC	SOMAN	SOMAN	SOMAN	SOMAN	SOMAN
ADJACENT (	COLLOCATION															
	Adjacent Collocation - Space Charge per Sq. Ft.			CLOAC	PE1JA	0.1666										
	Adjacent Collocation - Electrical Facility Charge per Linear Ft.			CLOAC	PE1JC	4.62										
	Adjacent Collocation - 2-Wire Cross-Connects			UEANL,UEQ,UEA,U CL, UAL, UHL, UDN		0.0194	7.32	5.37	4.58	2.71						
	Adjacent Collocation - 4-Wire Cross-Connects				PE1JF	0.0388	8.00	5.75	5.00	2.69						
	Adjacent Collocation - DS1 Cross-Connects			USL	PE1JG	0.3708	7.88	6.26	1.35	0.9915						
	Adjacent Collocation - DS3 Cross-Connects			UE3	PE1JH	4.14	32.40	31.03	11.15	10.98						
	Adjacent Collocation - 2-Fiber Cross-Connect			CLOAC	PE1JJ	1.70	28.26	25.85	13.78	11.01						
	Adjacent Collocation - 4-Fiber Cross-Connect			CLOAC	PE1JK	3.33	37.92	35.51	18.20	15.44						
	Adjacent Collocation - Application Fee			CLOAC	PE1JB		2,763.00		1.02							
	Adjacent Collocation - 120V, Single Phase Standby Power Rate per AC Breaker Amp			CLOAC	PE1JL	5.26	=101==0									
	Adjacent Collocation - 240V, Single Phase Standby Power Rate per AC Breaker Amp			CLOAC	PE1JM	10.53										
	Adjacent Collocation - 120V, Three Phase Standby Power Rate per AC Breaker Amp			CLOAC	PE1JN	15.80										
	Adjacent Collocation - 277V, Three Phase Standby Power Rate per AC Breaker Amp			CLOAC	PE1JO	36.47										
	Adjacent Collocation - Cable Support Structure per Entrance Cable	9		CLOAC	PE1JP	5.19										

# **Attachment 5**

Access to Numbers and Number Portability

Version: 2Q07 Standard ICA

# TABLE OF CONTENTS

1.	Non-Discriminatory Access to Telephone Numbers	3
2.	Local Number Portability	4
3.	Service Order Charges	5

Version: 2Q07 Standard ICA

#### ACCESS TO NUMBERS AND NUMBER PORTABILITY

## 1. Non-Discriminatory Access to Telephone Numbers

- During the term of this Agreement, where Swiftel, LLC is utilizing its own switch, Swiftel, LLC shall contact the North American Numbering Plan Administrator (NANPA), or, where applicable, the relevant Number Pool Administrator for the assignment of numbering resources.
- Where AT&T provides resold services to Swiftel, LLC, AT&T will provide Swiftel, LLC with online access to available telephone numbers as defined by applicable FCC rules and regulations on a first come first served basis. Swiftel, LLC acknowledges that such access to numbers shall be in accordance with the appropriate FCC rules and regulations. Swiftel, LLC may designate up to a forecasted six (6) months supply of available numbers as intermediate (an available number provided to Swiftel, LLC) telephone numbers per rate center if the following conditions are met:
- 1.2.1 Swiftel, LLC must: (1) indicate that all of the intermediate numbers currently held by Swiftel, LLC in each rate center where Swiftel, LLC will be requesting intermediate telephone numbers have six (6) or less months to exhaust; (2) supply projected monthly telephone number demand on a rate center basis for the coming twelve (12) months for each rate center where Swiftel, LLC will be requesting intermediate telephone numbers; and, (3) demonstrate that the utilization level on current intermediate numbers held by Swiftel, LLC in the rate center where Swiftel, LLC is requesting telephone numbers has reached at least seventy-five percent (75%).
- 1.2.2 The above information will be provided by Swiftel, LLC by submitting to AT&T a fully completed "CO Code Assignments Months To Exhaust Certification Worksheet TN Level" (MTE Worksheet), Appendix B to the Central Office Code (NXX) Assignments Guidelines, INC 95-0407-008 for each rate center where Swiftel, LLC will be requesting intermediate telephone numbers. The utilization level is calculated by dividing all intermediate numbers currently assigned by Swiftel, LLC to customers by the total number of intermediate numbers held by Swiftel, LLC in the rate center and multiplying the result by one hundred (100).
- 1.2.3 If fulfilling Swiftel, LLC's request for intermediate numbers results in AT&T having to submit a request for additional telephone numbers to a national numbering administrator (either NANPA CO Code Administration or NeuStar Pooling Administration or their successors), AT&T will submit the required

Version: 2Q07 Standard ICA

numbering request to the national numbering administrator to satisfy Swiftel, LLC's request for intermediate numbers. AT&T will also pursue all appropriate steps (including submitting a safety valve request (petition) to the appropriate Commission if the numbering request is denied by the national administrator) to satisfy Swiftel, LLC's request for intermediate numbers. In these cases, AT&T is not obligated to fulfill the request by Swiftel, LLC for intermediate numbers unless, and until, AT&T's request for additional numbering resources is granted.

- 1.2.4 Swiftel, LLC agrees to supply supporting information for any numbering request and/or safety valve request that AT&T files pursuant to Section 1.2.3 above.
- Swiftel, LLC acknowledges that there may be instances where there is an industry shortage of available telephone numbers in a number plan area (NPA). These instances occur where a jeopardy status has been declared by NANPA and the industry has determined that limiting the assignment of new numbers is the appropriate method to employ until the jeopardy can be alleviated. In such NPA jeopardy situations where assignment of new numbers is restricted per the jeopardy guidelines developed by the industry, AT&T may request that Swiftel, LLC cancel all or a portion of its unassigned intermediate numbers. Swiftel, LLC's consent to AT&T's request shall not be unreasonably withheld.

## 2. Local Number Portability

- 2.1 The Parties will offer LNP in accordance with rules, regulations and guidelines adopted by the Commission, the FCC and industry fora.
- 2.2 <u>Service Management System (SMS) Administration.</u> The Parties will work cooperatively with other local service providers to establish and maintain contracts for the LNP SMS.
- 2.3 <u>Network Architecture.</u> The Parties agree to adhere to applicable FCC rules and orders governing LNP network architecture.
- 2.4 <u>Signaling.</u> In connection with LNP, each Party agrees to use SS7 signaling in accordance with applicable FCC rules and orders.
- 2.5 N-1 Query. The Parties agree to adhere to applicable FCC rules and orders governing LNP N-1 queries.
- 2.6 Porting of Reserved Numbers and Suspended Lines. Customers of each Party may port numbers, via LNP, that are in a denied state or that are on suspend status. In addition, customers of each Party may port reserved numbers that the customer has paid to reserve. Portable reserved numbers are identified on the Customer Service Record (CSR). In anticipation of porting from one Party to the other Party, a Party's customer may reserve additional telephone numbers and include them with the numbers that are subsequently ported to the other Party. It is not necessary to restore a denied number before it is ported.

Version: 2Q07 Standard ICA

- 2.7 <u>Splitting of Number Groups.</u> The Parties shall permit blocks of subscriber numbers (including, but not limited to, Direct Inward Dial (DID) numbers and MultiServ groups) to be split in connection with an LNP request. AT&T and Swiftel, LLC shall permit customers who port a portion of DID numbers to retain DID service on the remaining portion of numbers. If a Party requests porting a range of DID numbers smaller than a whole block, that Party shall pay the applicable charges for doing so as set forth in Attachment 2. In the event no rate is set forth in Attachment 2, then the Parties shall negotiate a rate for such services.
- 2.8 The Parties will set Location Routing Number (LRN) unconditional or ten (10) digit triggers where applicable. Where triggers are set, the porting Party will remove the ported number at the same time the trigger is removed.
- A trigger order is a service order issued in advance of the porting of a number. A trigger order 1) initiates call queries to the AIN SS7 network in advance of the number being ported; and 2) provides for the new service provider to be in control of when a number ports.
- Where triggers are not set, the Parties shall coordinate the porting of the number between service providers so as to minimize service interruptions to the customer.
- 2.11 AT&T and Swiftel, LLC will work cooperatively to implement changes to LNP process flows ordered by the FCC or as recommended by standard industry foras addressing LNP.
- Where Swiftel, LLC utilizes AT&T's LNP Query Service, AT&T shall bill and Swiftel, LLC shall pay the query charge associated with LNP Query Service as set forth in Attachment 2. To receive the LNP Query Service charge set forth in Attachment 2, Swiftel, LLC shall fill out and submit the Interconnection data sheet for AT&T LNP Query Service. The form can be obtained on AT&T's Interconnection Web site under AT&T LNP Query Service and click on forms. Once the form has been filled out and submitted the LNP Query charge will take effect on the approved date. This charge is not subject to the resale discount set forth in Attachment 1.

### 3. Service Order Charges

3.1 The terms, conditions and rates for OSS utilized in connection with LNP are as set forth in Attachment 6 and Exhibit A of Attachment 2.

Version: 2Q07 Standard ICA

## **Attachment 6**

Pre-Ordering, Ordering, Provisioning, Maintenance and Repair

Version: 2Q07 Standard ICA

# TABLE OF CONTENTS

1.	Quality of Pre-Ordering, Ordering, Provisioning, Maintenance and Repair
2.	Access to Operations Support Systems
3.	Miscellaneous

Version: 2Q07 Standard ICA

#### PRE-ORDERING, ORDERING, PROVISIONING, MAINTENANCE AND REPAIR

#### 1. Quality of Pre-Ordering, Ordering, Provisioning, Maintenance and Repair

1.1 AT&T shall provide to Swiftel, LLC nondiscriminatory access to its OSS and the necessary information contained therein in order that Swiftel, LLC can perform the functions of pre-ordering, ordering, provisioning, maintenance and repair, and billing. AT&T shall provide Swiftel, LLC with all relevant documentation (manuals, user guides, specifications, etc.) regarding business rules and other formatting information as well as practices and procedures necessary to ensure requests are efficiently processed. All documentation will be readily accessible at AT&T's Interconnection Web site. AT&T shall ensure that its OSS are designed to accommodate requests for both current and projected demands of Swiftel, LLC and other CLECs in the aggregate.

#### 2. Access to Operations Support Systems

- AT&T shall provide to Swiftel, LLC nondiscriminatory access to its OSS and the necessary information contained therein in order that Swiftel, LLC can perform the functions of pre-ordering, ordering, provisioning, maintenance and repair, and billing. AT&T shall provide nondiscriminatory access to the OSS through manual and/or electronic interfaces as described in this Attachment. It is the sole responsibility of Swiftel, LLC to obtain the technical capability to access and utilize AT&T's OSS interfaces. Specifications for Swiftel, LLC's access and use of AT&T's electronic interfaces are set forth at AT&T's Interconnection Web site.
- 2.1.1 Swiftel, LLC agrees to comply with the provisions of the OSS Interconnection Volume Guidelines as set forth at AT&T's Interconnection Web site.

#### 2.2 Pre-Ordering

- AT&T will provide electronic access to its OSS and the information contained therein in order that Swiftel, LLC can perform the following pre-ordering functions: service address validation, telephone number selection, service and feature availability, due date information, customer record information and loop makeup information. Mechanized access is provided by electronic interfaces whose specifications for access and use are set forth at AT&T's Interconnection Web site. The process by which the Parties will manage these electronic interfaces to include the development and introduction of new interfaces will be governed by the change management process as described in Section 2.7 below.
- 2.2.2 AT&T shall provide to Swiftel, LLC electronic access to customer service record information in accordance with the applicable performance intervals referenced in

Version: 2Q07 Standard ICA

Attachment 9. If electronic access is not available, AT&T shall provide to Swiftel, LLC such information within twenty-four (24) hours. Swiftel, LLC shall provide to AT&T access to customer record information, including circuit numbers associated with each telephone number where applicable. Swiftel, LLC shall provide such information within four (4) hours after request via electronic access where available. If electronic access is not available, Swiftel, LLC shall provide to AT&T paper copies of customer record information, including circuit numbers associated with each telephone number where applicable. Swiftel, LLC shall provide to AT&T such customer service records within twenty-four (24) hours of a valid request, exclusive of Saturdays, Sundays and holidays.

2.2.3 The Parties agree not to view, copy, or otherwise obtain access to the other Party's customer record information about any of the other Party's customers without that customer's permission. Swiftel, LLC will obtain access to customer record information only in strict compliance with applicable laws, rules, or regulations of the state in which the service is provided. AT&T reserves the right to audit Swiftel, LLC's access to customer record information. If AT&T has reason to believe, through its audit or by any other means, that Swiftel, LLC is accessing customer record information without having obtained the proper customer authorization, AT&T upon reasonable notice to Swiftel, LLC may take corrective action, including but not limited to suspending or terminating Swiftel, LLC's access to AT&T's pre-ordering and ordering OSS, and the provisioning of pending and existing services.

## 2.3 Ordering

- 2.3.1 AT&T will make available to Swiftel, LLC electronic interfaces for the purpose of exchanging order information, including order status and completion notification, for non-complex and certain complex resale requests and certain network elements. Specifications for access and use of AT&T's electronic interfaces are set forth at AT&T's Interconnection Web site. The process by which the Parties will manage these electronic interfaces to include the development and introduction of new interfaces will be governed by the change management process as described in Section 2.7 below.
- 2.3.2 Swiftel, LLC shall place orders for services by submitting a LSR to AT&T. AT&T shall bill Swiftel, LLC an electronic service order charge at the rate set forth in the applicable Attachment to this Agreement for each LSR submitted by means of an electronic interface. AT&T shall bill Swiftel, LLC a manual service order charge at the rate set forth in the applicable Attachment to this Agreement for each LSR submitted by means other than the electronic Interfaces (e.g., mail, fax, courier, etc.). An individual LSR will be identified for billing purposes by its PON.

Version: 2007 Standard ICA

- 2.3.2.1 Swiftel, LLC may submit an LSR to request that a customer's service be temporarily suspended, denied, or restored. Alternatively, Swiftel, LLC may submit a list of such customers if Swiftel, LLC provides a separate PON for each location on the list. AT&T will bill an electronic or manual service order charge for each location.
- 2.3.2.2 AT&T will bill the electronic or manual service order charge, as applicable, for an LSR, regardless of whether that LSR is later supplemented, clarified or cancelled.
- 2.3.2.3 Notwithstanding the foregoing, AT&T will not bill an additional electronic or manual service order charge for supplements to any LSR submitted to clarify, correct, change or cancel a previously submitted LSR.
- AT&T shall return a Firm Order Confirmation (FOC) or LSR clarification in accordance with the applicable performance intervals referenced in Attachment 9. Swiftel, LLC shall provide to AT&T a FOC within twenty-four (24) hours of the receipt from AT&T of a complete and accurate LSR, exclusive of Saturdays, Sundays and holidays. Swiftel, LLC shall provide to AT&T an LSR clarification within twenty-four (24) hours of the receipt from AT&T of an incomplete and inaccurate LSR, exclusive of Saturdays, Sundays and holidays.

#### 2.4 <u>Provisioning</u>

- AT&T shall provision services during its regular working hours. To the extent Swiftel, LLC requests provisioning of service to be performed outside AT&T's regular working hours, or the work so requested requires AT&T's technicians or project managers to work outside of regular working hours, overtime charges set forth in AT&T's intrastate Access Services Tariff, Section E13.2, shall apply. Notwithstanding the foregoing, if such work is performed outside of regular working hours by a AT&T technician or project manager during his or her scheduled shift and AT&T does not incur any overtime charges in performing the work on behalf of Swiftel, LLC, AT&T will not assess Swiftel, LLC additional charges beyond the rates and charges specified in this Agreement.
- In the event AT&T must dispatch to the customer's location more than once due to incorrect or incomplete information provided by Swiftel, LLC (e.g., incomplete address, incorrect contact name/number, etc.), AT&T will bill Swiftel, LLC for each additional dispatch required to provision the circuit due to the incorrect/incomplete information provided. AT&T will assess the applicable Maintenance of Service rates from BellSouth's FCC No. 1 Tariff, Section 13.3.1.
- 2.4.3 <u>Cancellation Charges.</u> If Swiftel, LLC cancels an LSR for network elements or resold services subsequent to AT&T's generation of a service order, any costs incurred by AT&T in conjunction with provisioning of Services as requested on the cancelled LSR will be recovered in accordance with the cancellation methodology set forth in the Cancellation Charge Percentage Chart found on

Version: 2Q07 Standard ICA

AT&T's Interconnection Web site. In addition, AT&T reserves the right to assess cancellation charges if Swiftel, LLC fails to respond within nine (9) business days to a Missed Appointment order notification.

- 2.4.3.1 Notwithstanding the foregoing, if Swiftel, LLC places an LSR based upon AT&T's loop makeup information, and such information is inaccurate resulting in the inability of AT&T to provision the network elements requested and another spare compatible facility cannot be found with the transmission characteristics of the network elements originally requested, cancellation charges described in this Section shall not apply. Where Swiftel, LLC places a single LSR for multiple network elements or services based upon loop makeup information, and information as to some, but not all, of the network elements or services is inaccurate, if AT&T cannot provision the network elements or services that were the subject of the inaccurate loop makeup information, Swiftel, LLC may cancel its request for those network elements or services without incurring cancellation charges as described in this Section. In such instance, should Swiftel, LLC elect to cancel the entire LSR, cancellation charges as described in this Section shall apply to those elements and services that were not the subject of inaccurate loop makeup.
- 2.4.4 <u>Service Date Advancement Charges (Expedites).</u> For Service Date Advancement requests by Swiftel, LLC, Service Date Advancement charges will apply for intervals less than the standard interval as outlined in the AT&T Product and Services Interval Guide. The charges are as set forth in Exhibit A of Attachment 2.
- 2.4.5 Order Modification Charges. If Swiftel, LLC modifies an order after being sent a FOC from AT&T, the Order Modification Charge (OMC) or Order Modification Charge Additional Dispatch (OMCAD) will be paid by Swiftel, LLC in accordance with Exhibit A of Attachment 2.
- 2.5 <u>Maintenance and Repair</u>
- 2.5.1 AT&T will make available to Swiftel, LLC electronic interfaces for the purpose of reporting and monitoring service troubles. Specifications for access and use of AT&T's maintenance and repair electronic interfaces are set forth at AT&T's Interconnection Web site. The process by which the Parties will manage these electronic interfaces to include the development and introduction of new interfaces will be governed by the change management process as described in Section 2.7 below. Requests for trouble repair are billed in accordance with the provisions of this Agreement. AT&T and Swiftel, LLC agree to adhere to AT&T's Operational Understanding. The Operational Understanding may be accessed via AT&T's Interconnection Web site.

Version: 2007 Standard ICA

- 2.5.2 If Swiftel, LLC reports a trouble on a AT&T Network Element and no trouble is found in AT&T's network, AT&T will charge Swiftel, LLC a Maintenance of Service Charge for any dispatching and testing (both inside and outside the CO) required by AT&T in order to confirm the working status. AT&T will assess the Maintenance of Service rates as set forth in BellSouth's FCC No. 1 Tariff, Section 13.3.1.
- 2.5.2.1 In the event AT&T must dispatch to the customer's location more than once due to incorrect or incomplete information provided by Swiftel, LLC (e.g., incomplete address, incorrect contact name/number, etc.), AT&T will bill Swiftel, LLC for each additional dispatch required to repair the circuit due to the incorrect/incomplete information provided. AT&T will assess the Maintenance of Service rates as set forth in BellSouth's FCC No. 1 Tariff, Section 13.3.1.
- 2.5.3 If Swiftel, LLC reports a trouble on a resold service and no trouble is found in AT&T's network, AT&T will charge Swiftel, LLC a Trouble Determination Charge or a Trouble Location Charge for any dispatching and testing (both inside and outside the CO) required by AT&T in order to confirm the working status. AT&T will assess the Trouble Determination Charge or Trouble Location Charge from the applicable AT&T tariff.
- 2.5.3.1 In the event AT&T must dispatch to the customer's location more than once due to incorrect or incomplete information provided by Swiftel, LLC (e.g., incomplete address, incorrect contact name/number, etc.), AT&T will bill Swiftel, LLC for each additional dispatch required to repair the circuit due to the incorrect/incomplete information provided. AT&T will assess the Trouble Determination Charge or Trouble Location Charge from the applicable AT&T tariff.
- 2.6 <u>Billing.</u> AT&T will provide Swiftel, LLC nondiscriminatory access to billing information as specified in Attachment 7.
- 2.7 <u>Change Management.</u> The Parties agree that the collaborative change management process known as the Change Control Process (CCP) will be used to manage changes to existing interfaces, introduction of new interfaces and retirement of interfaces. The Parties agree to comply with the provisions of the documented CCP as may be amended from time to time and incorporated herein by reference. The change management process will cover changes to AT&T's electronic interfaces, AT&T's testing environment, associated manual process improvements, and relevant documentation. The process will define a procedure for resolution of change management disputes. Documentation of the CCP as well as related information and processes will be clearly organized and readily accessible to Swiftel, LLC at AT&T's Interconnection Web site.

Version: 2007 Standard ICA

- 2.8 <u>Rates.</u> Unless otherwise specified herein, charges for the use of AT&T's OSS, and other charges applicable to pre-ordering, ordering, provisioning and maintenance and repair, shall be at the rates set forth in the applicable Attachment of this Agreement.
- The Commissions in some states have ordered per element manual additive nonrecurring charges for Network Elements and Other Services ordered by means other than one of the interactive interfaces. These ordered Network Elements and Other Services manual additive nonrecurring charges will apply in these states, rather than the charge per LSR. The per element charges are listed in Exhibit A of Attachment 2.

#### 3. Miscellaneous

- Pending Orders. To the extent that Swiftel, LLC submits an LSR with incomplete, incorrect or conflicting information, AT&T will return the LSR to Swiftel, LLC for clarification. Swiftel, LLC shall respond to the request for clarification within thirty (30) days by submitting a supplemental LSR. If Swiftel, LLC does not submit a supplement LSR within thirty (30) days, AT&T will cancel the original LSR and Swiftel, LLC shall be required to submit a new LSR, with a new PON.
- 3.2 Single Point of Contact. Swiftel, LLC will be the single point of contact with AT&T for ordering activity for network elements and other services used by Swiftel, LLC to provide services to its customers, except that AT&T may accept a request directly from another CLEC, or AT&T, acting with authorization of the affected customer. Swiftel, LLC and AT&T shall each execute a blanket LOA with respect to customer requests so that prior proof of customer authorization will not be necessary with every request (except in the case of a local service freeze). The Parties shall each be entitled to adopt their own internal processes for verification of customer authorization for requests, provided, however, that such processes shall comply with applicable state and federal law and industry and regulatory guidelines. Pursuant to a request from another carrier, AT&T may disconnect any network element being used by Swiftel, LLC to provide service to that customer and may reuse such network elements or facilities to enable such other carrier to provide service to the customer. AT&T will notify Swiftel, LLC that such a request has been processed but will not be required to notify Swiftel, LLC in advance of such processing.
- 3.2.1 Neither Party shall prevent or delay a customer from migrating to another carrier because of unpaid bills, denied service, or contract terms.
- 3.2.2 <u>Use of Facilities.</u> When a customer of Swiftel, LLC elects to discontinue service and to transfer service to another local exchange carrier, including AT&T, AT&T shall have the right to reuse the facilities provided to Swiftel, LLC, regardless whether those facilities are provided as Network Elements or as part of a resold

Version: 2Q07 Standard ICA

service, and regardless of whether the end user served with such facilities has paid all charges to Swiftel, LLC or has been denied service for nonpayment or otherwise. AT&T will notify Swiftel, LLC that such a request has been processed after the disconnect order has been completed.

- 3.3 Contact Numbers. The Parties agree to provide one another with toll-free nation-wide (50 states) contact numbers for the purpose of ordering, provisioning and maintenance of services. Contact numbers for maintenance/repair of services shall be staffed twenty-four (24) hours per day, seven (7) days per week. AT&T will close trouble tickets after making a reasonable effort to contact Swiftel, LLC for authorization to close a ticket. AT&T will place trouble tickets in delayed maintenance status after making a reasonable effort to contact Swiftel, LLC to request additional information or to request authorization for additional work deemed necessary by AT&T.
- 3.4 <u>Subscription Functions.</u> In cases where AT&T performs subscription functions for an IXC (i.e., PIC and LPIC changes via Customer Account Record Exchange (CARE)), AT&T will in all possible instances provide the affected IXCs with the OCN of the local provider for the purpose of obtaining customer billing account and other customer information required under subscription requirements.
- 3.4.1 When Swiftel, LLC's customer, served by resale or loop and port combinations, changes its PIC or LPIC, and per AT&T's FCC or state tariff the interexchange carrier elects to charge the customer the PIC or LPIC change charge, AT&T will bill the PIC or LPIC change charge to Swiftel, LLC, which has the billing relationship with that customer, and Swiftel, LLC may pass such charge to the customer.

Version: 2Q07 Standard ICA

# Attachment 7

**Billing** 

Version: 2Q07 Standard ICA

# TABLE OF CONTENTS

1.	Payment and Billing Arrangements	3
2.	Billing Disputes	9
3.	Non-Intercompany Settlements	(

Version: 2Q07 Standard ICA

#### BILLING

#### 1. Payment and Billing Arrangements

The terms and conditions set forth in this Attachment shall apply to all services ordered and provisioned pursuant to this Agreement.

- 1.1 AT&T will bill through the Carrier Access Billing System (CABS), Integrated Billing System (IBS) and/or the Customer Records Information Systems (CRIS) depending on the particular service(s) provided to Swiftel, LLC under this Agreement. AT&T will use its best efforts to format bills in CABS Billing Output Specification (CBOS) standard format. AT&T's billing format may change in accordance with applicable industry standards; provided, however, that AT&T may, in some instances, not apply CBOS standard format for certain types of billing for certain products and services. Billing in a format other than CBOS shall not be the basis of any Swiftel, LLC dispute or withholding of payment.
- 1.1.1 For any service(s) AT&T receives from Swiftel, LLC, Swiftel, LLC shall bill AT&T in CBOS format.
- 1.1.2 Any switched access charges associated with interexchange carrier access to the resold local exchange lines will be billed by, and due to AT&T.
- 1.1.3 AT&T will render bills each month on established bill days for each of Swiftel, LLC's accounts. If either Party requests multiple billing media or additional copies of the bills, the billing Party will provide these at the rates set forth in BellSouth's FCC No. 1 Tariff, Section 13.3.6.3, except for resold services which shall be at the rates set forth in AT&T's Non-Regulated Services Pricing List N6.
- 1.1.4 AT&T will bill Swiftel, LLC in advance for all services to be provided during the ensuing billing period except charges associated with service usage and nonrecurring charges, which will be billed in arrears.
- 1.1.4.1 For resold services, charges for services will be calculated on an individual customer account level, including, if applicable, any charge for usage or usage allowances. AT&T will also bill Swiftel, LLC, and Swiftel, LLC will be responsible for and remit to AT&T, all charges applicable to said services including but not limited to 911 and E911 charges, EUCL charges, federal subscriber line charges, telecommunications relay charges, and franchise fees, unless otherwise ordered by a Commission.
- 1.1.5 AT&T will not perform billing and collection services for Swiftel, LLC as a result of the execution of this Agreement.
- 1.2 <u>Establishing Accounts and Subsequent State Certifications.</u> After submitting a credit profile and deposit, if required, and after receiving certification as a local exchange carrier from the appropriate Commission, Swiftel, LLC will provide the appropriate AT&T Local Contract Manager responsible for new CLEC activation,

Version: 2Q07 Standard ICA

the necessary documentation to enable AT&T to establish accounts for Local Interconnection, Network Elements and Other Services and/or resold services. Such documentation shall include the Application for Master Account, if applicable, proof of authority to provide Telecommunications Services, the appropriate OCN for each state as assigned by the NECA, CIC, if applicable, ACNA, if applicable, AT&T's blanket form LOA, Misdirected Number form, and a tax exemption certificate, if applicable. Notwithstanding anything to the contrary in this Agreement, Swiftel, LLC may not order services under a new account and/or subsequent state certification, established in accordance with this Section until thirty (30) days after all information specified in this Section is received from Swiftel, LLC.

- 1.2.1 <u>ACNAs.</u> Swiftel, LLC shall provide AT&T with documentation from Telcordia identifying the ACNA assigned to it by Telcordia (as applicable) in the same legal name as reflected in the preamble to this Agreement. Such ACNA will be used by Swiftel, LLC to order services pursuant to this Agreement and will not be shared by Swiftel, LLC with another entity.
- 1.2.2 Company Identifiers. If Swiftel, LLC needs to change, add to, eliminate or convert its OCN(s), ACNAs and other identifying codes (collectively "Company Identifiers") under which it operates when Swiftel, LLC has already been conducting business utilizing those Company Identifiers, Swiftel, LLC shall follow the Mergers and Acquisitions Process as described on AT&T's Interconnection Web site, and shall be subject to separately negotiated rates, terms and conditions.
- 1.2.3 Tax Exemption. It is the responsibility of Swiftel, LLC to provide AT&T with a properly completed tax exemption certificate in the current version of the form customarily used by AT&T and at intervals required by the appropriate taxing authorities or reasonably requested by AT&T. A tax exemption certificate must be supplied for each individual Swiftel, LLC entity purchasing Services under this Agreement. Upon AT&T's receipt of a properly completed tax exemption certificate, subsequent billings to Swiftel, LLC will not include those taxes or fees from which Swiftel, LLC is exempt. Prior to receipt of a properly completed exemption certificate, AT&T shall bill, and Swiftel, LLC shall pay all applicable taxes and fees. In the event that Swiftel, LLC believes that it is entitled to an exemption from and refund of taxes with respect to the amount billed prior to AT&T's receipt of a properly completed exemption certificate, AT&T shall assign to Swiftel, LLC its rights to claim a refund of such taxes. If applicable law prohibits the assignment of tax refund rights or requires the claim for refund of such taxes to be filed by AT&T, AT&T shall, after receiving a written request from Swiftel, LLC and at Swiftel, LLC's sole expense, pursue such refund claim on behalf of Swiftel, LLC, provided that Swiftel, LLC promptly reimburses AT&T for any costs and expenses incurred by AT&T in pursuing such refund claim; and, provided further, that AT&T shall have the right to deduct any such outstanding costs and expenses from the amount of any refund obtained prior to remitting such refund to Swiftel, LLC or to deduct any such outstanding costs and expenses from

Version: 2Q07 Standard ICA

any amounts owed by AT&T to Swiftel, LLC if no refund is obtained. Swiftel, LLC shall be solely responsible for the computation, tracking, reporting and payment of all taxes and fees associated with the services provided by Swiftel, LLC to its customers.

- 1.3 <u>Deposit Policy.</u> Prior to the inauguration of service or, thereafter, upon AT&T's request, Swiftel, LLC shall complete the AT&T Credit Profile (AT&T form) and provide information to AT&T regarding Swiftel, LLC's credit and financial condition. Based on AT&T's analysis of the AT&T Credit Profile and other relevant information regarding Swiftel, LLC's credit and financial condition, AT&T reserves the right to require Swiftel, LLC to provide AT&T with a suitable form of security deposit for Swiftel, LLC's account(s). If, in AT&T's sole discretion, circumstances so warrant and/or Swiftel, LLC's gross monthly billing has increased, AT&T reserves the right to request additional security (or to require a security deposit if none was previously requested) and/or file a Uniform Commercial Code (UCC-1) security interest in Swiftel, LLC's "accounts receivables and proceeds".
- 1.3.1 Security deposit shall take the form of cash, an irrevocable letter of credit (AT&T form), surety bond (AT&T form) or, in AT&T's sole discretion, some other form of security proposed by Swiftel, LLC and accepted by AT&T. Any such security deposit shall in no way release Swiftel, LLC from its obligation to make complete and timely payments of its bill(s). If AT&T requires Swiftel, LLC to provide a security deposit, Swiftel, LLC shall provide such security deposit prior to the inauguration of service or within fifteen (15) days of AT&T's request, as applicable. Security deposit request notices will be sent to Swiftel, LLC via certified mail or overnight delivery. Such notice period will start the day after the deposit request notice is rendered by certified mail or overnight delivery. Interest on a cash security deposit shall accrue and be applied or refunded in accordance with the terms in AT&T's GSST.
- 1.3.2 Security deposits collected under this Section shall not exceed two (2) months' estimated billing for services pursuant to this Agreement. Estimated billings are calculated based upon the monthly average of the previous six (6) months current billings, if Swiftel, LLC has received service from AT&T during such period at a level comparable to that anticipated to occur over the next six (6) months. If either Swiftel, LLC or AT&T has reason to believe that the level of service to be received during the next six (6) months will be materially higher or lower than received in the previous six (6) months, Swiftel, LLC and AT&T shall agree on a level of estimated billings based on all relevant information.
- 1.3.3 In the event Swiftel, LLC fails to provide AT&T with a suitable form of security deposit or additional security deposit as required herein, defaults on its account(s), or otherwise fails to make any payment or payments required under this Agreement in the manner and within the time required, service to Swiftel, LLC may be Suspended, Discontinued or Terminated in accordance with the terms of

Version: 2Q07 Standard ICA

Section 1.5 below. Upon Termination of services, AT&T shall apply any security deposit to Swiftel, LLC's final bill for its account(s). If no bill is rendered to Swiftel, LLC, AT&T shall, nevertheless, apply any security deposit to Swiftel, LLC's outstanding balance.

- 1.3.3.1 At least seven (7) days prior to the expiration of any letter of credit provided by Swiftel, LLC as security under this Agreement, Swiftel, LLC shall renew such letter of credit or provide AT&T with evidence that Swiftel, LLC has obtained a suitable replacement for the letter of credit. If Swiftel, LLC fails to comply with the foregoing, AT&T shall thereafter be authorized, in its sole discretion, to draw down the full amount of such letter of credit and utilize the cash proceeds as security for Swiftel, LLC accounts(s). If Swiftel, LLC provides a security deposit or additional security deposit in the form of a surety bond as required herein, Swiftel, LLC shall renew the surety bond or provide AT&T with evidence that Swiftel, LLC has obtained a suitable replacement for the surety bond at least seven (7) days prior to the cancellation date of the surety bond. If Swiftel, LLC fails to comply with the foregoing, AT&T shall thereafter be authorized, in its sole discretion, to take action on the surety bond and utilize the cash proceeds as security for Swiftel, LLC's account(s). If the credit rating of any bonding company that has provided Swiftel, LLC with a surety bond provided as security hereunder has fallen below B, AT&T will provide written notice to Swiftel, LLC that Swiftel, LLC must provide a replacement bond or other suitable security within fifteen (15) days of AT&T's written notice. If Swiftel, LLC fails to comply with the foregoing, AT&T shall thereafter be authorized, in its sole discretion, to take action on the surety bond and utilize the cash proceeds as security for Swiftel, LLC's account(s). Notwithstanding anything contained in this Agreement to the contrary, AT&T shall be authorized, in its sole discretion, to draw down the full amount of any letter of credit or take action on any surety bond provided by Swiftel, LLC as security hereunder if Swiftel, LLC defaults on its account(s) or otherwise fails to make any payment or payments required under this Agreement in the manner and within the time, as required herein and apply the cash proceeds to any outstanding balance on Swiftel, LLC's accounts and utilize any remaining cash proceeds as security for Swiftel, LLC's account(s).
- 1.4 <u>Payment Responsibility.</u> Payment of all charges will be the responsibility of Swiftel, LLC. Swiftel, LLC shall pay invoices by utilizing wire transfer services or automatic clearing house services. Swiftel, LLC shall make payment to AT&T for all services billed including disputed amounts. AT&T will not become involved in billing disputes that may arise between Swiftel, LLC and Swiftel, LLC's customer.
- 1.4.1 Payment Due. Payment for services provided by AT&T, including disputed charges, is due on or before the next bill date. Information required to apply payments must accompany the payment. The information must notify AT&T of Billing Account Numbers (BAN) paid; invoices paid and the amount to be applied to each BAN and invoice (Remittance Information). Payment is considered to have been made when the payment and Remittance Information are received by

Version: 2Q07 Standard ICA

AT&T. If the Remittance Information is not received with payment, AT&T will be unable to apply amounts paid to Swiftel, LLC's accounts. In such event, AT&T shall hold such funds until the Remittance Information is received. If AT&T does not receive the Remittance Information by the payment due date for any account(s), late payment charges shall apply.

- 1.4.1.1 <u>Due Dates.</u> If the payment due date falls on a Sunday or on a holiday that is observed on a Monday, the payment due date shall be the first non-holiday day following such Sunday or holiday. If the payment due date falls on a Saturday or on a holiday which is observed on Tuesday, Wednesday, Thursday, or Friday, the payment due date shall be the last non-holiday day preceding such Saturday or holiday. If payment is not received by the payment due date, a late payment charge, as set forth in Section 1.4.1.2, below, shall apply.
- Late Payment. If any portion of the payment is not received by AT&T on or before the payment due date as set forth above, or if any portion of the payment is received by AT&T in funds that are not immediately available to AT&T, then a late payment and/or interest charge shall be due to AT&T. The late payment and/or interest charge shall apply to the portion of the payment not received and shall be assessed as set forth in Section A2 of AT&T's GSST, Section B2 of the Private Line Service Tariff or Section E2 of the AT&T intrastate Access Services Tariff, or pursuant to the applicable state law as determined by AT&T. In addition to any applicable late payment and/or interest charges, Swiftel, LLC may be charged a fee for all returned checks at the rate set forth in Section A2 of AT&T's GSST or pursuant to the applicable state law.
- 1.5 <u>Discontinuing Service to Swiftel, LLC.</u> The procedures for discontinuing service to Swiftel, LLC are as follows:
- 1.5.1 In order of severity, Suspend/Suspension, Discontinue/Discontinuance and Terminate/Termination are defined as follows for the purposes of this Attachment:
- 1.5.1.1 Suspend/Suspension is the temporary restriction of the billed Party's access to the ordering systems and/or access to the billed Party's ability to initiate PIC-related changes. In addition, during Suspension, pending orders may not be completed and orders for new service or changes to existing services may not be accepted.
- 1.5.1.2 Discontinue/Discontinuance is the denial of service by the billing Party to the billed Party that will result in the disruption and discontinuation of service to the billed Party's customers. Additionally, at the time of Discontinuance, AT&T will remove any Local Service Freezes in place on the billed Party's customers.
- 1.5.1.3 Terminate/Termination is the disconnection of service by the billing Party to the billed Party.
- 1.5.2 AT&T reserves the right to Suspend, Discontinue or Terminate service in the event of prohibited, unlawful or improper use of AT&T facilities or service, abuse

Version: 2Q07 Standard ICA

of AT&T facilities, or any other violation or noncompliance by Swiftel, LLC of the rules and regulations of AT&T's tariffs.

- 1.5.3 Suspension. If payment of amounts due as described herein is not received by the bill date in the month after the original bill date, or fifteen (15) days from the date of a deposit request in the case of security deposits, AT&T will provide written notice to Swiftel, LLC that services will be Suspended if payment of such amounts, and all other amounts that become past due before Suspension, is not received by wire transfer, automatic clearing house or cashier's check in the manner set forth in Section 1.4.1 above, or in the case of a security deposit request, in the manner set forth in Section 1.3.1 above: (1) within seven (7) days following such notice for CABS billed services; (2) within fifteen (15) days following such notice for security deposit requests.
- 1.5.3.1 The Suspension notice shall also provide that all past due charges for CRIS and IBS billed services, and all other amounts that become past due for such services before Discontinuance, must be paid within thirty (30) days from the date of the Suspension notice to avoid Discontinuance of CRIS and IBS billed services.
- 1.5.3.2 For CABS billed services, AT&T will provide a Discontinuance notice that is separate from the Suspension notice, that all past due charges for CABS billed Services, and all other amounts that become past due for such services before Discontinuance, must be paid within thirty (30) days from the date of the Suspension notice to avoid Discontinuance of CABS billed services. This Discontinuance notice may be provided at the same time that AT&T provides the Suspension notice.
- 1.5.4 <u>Discontinuance.</u> If payment of amounts due as described herein is not received by the bill date in the month after the original bill date, AT&T will provide written notice that AT&T may discontinue the provision of existing services to Swiftel, LLC if payment of such amounts, and all other amounts that become past due before Discontinuance, including requested security deposits, is not received by wire transfer, automatic clearing house or cashier's check in the manner set forth in Section 1.4.1 above or in the case of a deposit in accordance with Section 1.3.1 above, within thirty (30) days following such written notice; provided, however, that AT&T may provide written notice that such existing services may be Discontinued within fifteen (15) days following such notice, subject to the criteria described in Section 1.5.4.1 below.
- 1.5.4.1 AT&T may take the action to Discontinue the provision of existing service upon fifteen (15) days from the day after AT&T provides written notice of such Discontinuance if (a) such notice is sent by certified mail or overnight delivery; (b) Swiftel, LLC has not paid all amounts due pursuant to a subject bill(s), or has not provided adequate security pursuant to a deposit request; and (c) either:

Version: 2Q07 Standard ICA

- (1) AT&T has sent the subject bill(s) to Swiftel, LLC within seven (7) business days of the bill date(s), verifiable by records maintained by AT&T:
  - i. in paper or CDROM form via the United States Postal Service (USPS), or
  - ii. in magnetic tape form via overnight delivery, or
  - iii. via electronic transmission; or
- (2) AT&T has sent the subject bill(s) to Swiftel, LLC, using one of the media described in (1) above, more than thirty (30) days before notice to Discontinue service has been rendered.
- 1.5.4.2 In the case of Discontinuance of services, all billed charges, as well as applicable disconnect charges, shall become due.
- 1.5.4.3 Swiftel, LLC is solely responsible for notifying the customer of the Discontinuance of service. If, within seven (7) days after Swiftel, LLC's services have been Discontinued, Swiftel, LLC pays, by wire transfer, automatic clearing house or cashier's check, all past due charges, including late payment charges, outstanding security deposit request amounts if applicable and any applicable restoral charges as set forth in Section A4 of AT&T's GSST, then AT&T will reestablish service for Swiftel, LLC.
- 1.5.5 <u>Termination.</u> If within seven (7) days after Swiftel, LLC's service has been Discontinued and Swiftel, LLC has failed to pay all past due charges as described above, then Swiftel, LLC's service will be Terminated.

#### 2. Billing Disputes

- Swiftel, LLC shall electronically submit all billing disputes to AT&T using the form specified by AT&T. In the event of a billing dispute, the Parties will endeavor to resolve the dispute within sixty (60) days of the notification date. Within five (5) business days of AT&T's denial, or partial denial, of the billing dispute, if Swiftel, LLC is not satisfied with AT&T's resolution of the billing dispute or if no response to the billing dispute has been received by Swiftel, LLC by such sixtieth (60<sup>th</sup>) day, Swiftel, LLC must pursue the escalation process as outlined in the Billing Dispute Escalation Matrix, set forth on AT&T's Interconnection Services Web site, or the billing dispute shall be considered denied and closed. If, after escalation, the Parties are unable to reach resolution, then the aggrieved Party, if it elects to pursue the dispute shall pursue dispute resolution in accordance with General Terms and Conditions.
- For purposes of this Section 2, a billing dispute means a reported dispute submitted pursuant to Section 2.1 above of a specific amount of money actually billed by AT&T within twelve (12) months of the submission of such dispute. Swiftel, LLC agrees to not submit billing disputes for amounts billed more than

Version: 2Q07 Standard ICA

twelve (12) months prior to submission of a billing dispute filed for amounts billed. The billing dispute must be clearly explained by Swiftel, LLC and supported by written documentation, which clearly shows the basis for disputing charges. The determination as to whether the billing dispute is clearly explained or clearly shows the basis for disputing charges shall be within AT&T's sole reasonable discretion. Disputes that are not clearly explained or those that do not provide complete information may be rejected by AT&T. Claims by Swiftel, LLC for damages of any kind will not be considered a billing dispute for purposes of this Section. If AT&T resolves the billing dispute, in whole or in part, in favor of Swiftel, LLC, any credits and interest due to Swiftel, LLC as a result therof shall be applied to Swiftel, LLC's account by AT&T upon resolution of the billing dispute.

#### 3. Non-InterCompany Settlements

- 3.1 Direct Participants are Telecommunications carriers that exchange data directly with other Direct Participants via the Centralized Message Distribution System (CMDS) Data Center (Direct Participant) and may act as host companies (Host) for those Telecommunications carriers that do not exchange data directly via the CMDS Data Center.
- The Non-InterCompany Settlements (NICS) is the national system administered by Telcordia that is used in the settlement of revenues for calls that are originated and billed by two (2) different local exchange carriers (LEC) within a single Direct Participant's territory to another for billing. NICS applies to calls involving another LEC where the Earning Company and the Billing Company are located within AT&T's Southeast Region 9-State.
- 3.3 In association with message distribution service, AT&T will provide Swiftel, LLC with associated intercompany settlements reports as appropriate.
- 3.4 Notwithstanding anything in this Agreement to the contrary, in no case shall either Party be liable to the other for any direct or consequential damages incurred as a result of the obligations set out in this Section 3.
- 3.5 Intercompany Settlements Messages
- 3.5.1 Intercompany Settlements Messages facilitate the settlement of revenues associated with traffic originated from or billed by Swiftel, LLC as a facilities based provider of local exchange Telecommunications Services.
- 3.5.2 AT&T will receive the monthly NICS reports from Telcordia on behalf of Swiftel, LLC and will distribute copies of these reports to Swiftel, LLC on a monthly basis.
- Through NICS, AT&T will collect the revenue earned by Swiftel, LLC within the AT&T Southeast Region 9-State from another LEC also within the AT&T Southeast Region 9-State where the messages are billed, less a per message billing and collection fee of five cents (\$0.05), on behalf of Swiftel, LLC. AT&T will

Version: 2Q07 Standard ICA

remit the revenue billed by Swiftel, LLC within the AT&T Southeast Region 9-State to the LEC also within the AT&T Southeast Region 9-State, where the messages originated, less a per message billing and collection fee of five cents (\$0.05). These two (2) amounts will be netted together by AT&T and the resulting charge or credit issued to Swiftel, LLC via a CABS miscellaneous bill on a monthly basis in arrears.

3.5.4 AT&T and Swiftel, LLC agree that monthly netted amounts of less than fifty dollars (\$50.00) will not be settled.

Version: 2Q07 Standard ICA

# **Attachment 8**

Rights-of-Way, Conduits and Pole Attachments

Version: 2Q07 Standard ICA

# Rights-of-Way, Conduits and Pole Attachments

AT&T will provide nondiscriminatory access to any pole, duct, conduit, or right-of-way owned or controlled by AT&T pursuant to 47 U.S.C. § 224, as amended by the Act, pursuant to terms and conditions of a separate license agreement negotiated with AT&T.

Version: 2Q07 Standard ICA

# **Attachment 9**

**Service Quality Measurements** 

Version: 2Q07 Standard ICA

# SERVICE QUALITY MEASUREMENTS

Upon a particular Commission's issuance of an order pertaining to Service Quality Measurements in a proceeding expressly applicable to all CLECs generally, AT&T shall implement in that state such Service Quality Measurements as of the date specified by the Commission. Service Quality Measurements that have been ordered in a particular state can currently be accessed via the internet at http://pmap.bellsouth.com.

Version: 2Q07 Standard ICA

# **Attachment 10**

# **AT&T Disaster Recovery Plan**

CON	<u>rents</u>	<u>S</u>		PAGE		
1.0	Purpo	se		2		
2.0	Single Point of Contact					
3.0	Problem	2				
	3.1	Site Co	ntrol	3		
	3.2	Environ	nmental Concerns	4		
4.0	The Emergency Control Center (ECC)					
5.0 Recovery Procedures				5		
	5.1	CLEC C	Outage	5		
	5.2	AT&T	Outage	5		
		5.2.1	Loss of Central Office	6		
		5.2.2	Loss of a Central Office with Serving Wire Center Functions	6		
		5.2.3	Loss of a Central Office with Tandem Functions	6		
		5.2.4	Loss of a Facility Hub	7		
	5.3	Combin	ed Outage (CLEC and AT&T Equipment)	7		
6.0	T1 Identification Procedures					
7.0	Acronyms					

Version: 2Q07 Standard ICA

#### 1.0 PURPOSE

In the unlikely event of a disaster occurring that affects AT&T's long-term ability to deliver traffic to a CLEC, general procedures have been developed by AT&T to hasten the recovery process in accordance with the Telecommunications Service Priority (TSP) Program established by the FCC to identify and prioritize telecommunication services that support national security or emergency preparedness (NS/EP) missions. A description of the TSP Program as it may be amended from time to time is available on AT&T's Interconnection Services Web site. Since each location is different and could be affected by an assortment of potential problems, a detailed recovery plan is impractical. However, in the process of reviewing recovery activities for specific locations, some basic procedures emerge that appear to be common in most cases.

These general procedures should apply to any disaster that affects the delivery of traffic for an extended time period. Each CLEC will be given the same consideration during an outage, and service will be restored as quickly as possible.

This document will cover the basic recovery procedures that would apply to every CLEC.

#### 2.0 SINGLE POINT OF CONTACT

When a problem is experienced, regardless of the severity, the AT&T Network Management Center (NMC) will observe traffic anomalies and begin monitoring the situation. Controls will be appropriately applied to insure the sanity of AT&T's network; and, in the event that a switch or facility node is lost, the NMC will attempt to circumvent the failure using available reroutes.

AT&T's NMC will remain in control of the restoration efforts until the problem has been identified as being a long-term outage. At that time, the NMC will contact AT&T's ECC and relinquish control of the recovery efforts. Even though the ECC may take charge of the situation, the NMC will continue to monitor the circumstances and restore traffic as soon as damaged network elements are revitalized.

The telephone number for the AT&T Network Management Center in Atlanta, as published in Telcordia's National Network Management Directory, is 404-321-2516.

#### 3.0 IDENTIFYING THE PROBLEM

During the early stages of problem detection, the NMC will be able to tell which CLECs are affected by the catastrophe. Further analysis and/or first hand observation will determine if the disaster has affected CLEC equipment only, AT&T equipment only or a combination. The initial restoration activity will be largely determined by the equipment that is affected.

Once the nature of the disaster is determined and after verifying the cause of the problem, the NMC will initiate reroutes and/or transfers that are jointly agreed upon by the affected CLECs' Network Management Center and the AT&T NMC. The type and percentage of controls used will depend upon available network capacity. Controls necessary to stabilize the situation will be invoked and the NMC will attempt to re-establish as much traffic as possible.

Version: 2Q07 Standard ICA

For long-term outages, recovery efforts will be coordinated by the ECC. Traffic controls will continue to be applied by the NMC until facilities are re-established. As equipment is made available for service, the ECC will instruct the NMC to begin removing the controls and allow traffic to resume.

#### 3.1 SITE CONTROL

In the total loss of building use scenario, what likely exists will be a smoking pile of rubble. This rubble will contain many components that could be dangerous. It could also contain any personnel on the premises at the time of the disaster. For these reasons, the local fire marshal with the assistance of the police will control the site until the building is no longer a threat to surrounding properties and the companies have secured the site from the general public.

During this time, the majority owner of the building should be arranging for a demolition contractor to mobilize to the site with the primary objective of reaching the cable entrance facility for a damage assessment. The results of this assessment would then dictate immediate plans for restoration, both short term and permanent.

In a less catastrophic event, i.e., the building is still standing and the cable entrance facility is usable, the situation is more complex. The site will initially be controlled by local authorities until the threat to adjacent property has diminished. Once the site is returned to the control of the companies, the following events should occur.

An initial assessment of the main building infrastructure systems (mechanical, electrical, fire and life safety, elevators, and others) will establish building needs. Once these needs are determined, the majority owner should lead the building restoration efforts. There may be situations where the site will not be totally restored within the confines of the building. The companies must individually determine their needs and jointly assess the cost of permanent restoration to determine the overall plan of action.

Multiple restoration trailers from each company will result in the need for designated space and installation order. This layout and control is required to maximize the amount of restoration equipment that can be placed at the site, and the priority of placements.

Care must be taken in this planning to ensure other restoration efforts have logistical access to the building. Major components of telephone and building equipment will need to be removed and replaced. A priority for this equipment must also be jointly established to facilitate overall site restoration. (Example: If the AC switchgear has sustained damage, this would be of the highest priority in order to regain power, lighting, and HVAC throughout the building.)

If the site will not accommodate the required restoration equipment, the companies would then need to quickly arrange with local authorities for street closures, rights of way or other possible options available.

Version: 2007 Standard ICA

#### 3.2 ENVIRONMENTAL CONCERNS

In the worse case scenario, many environmental concerns must be addressed. Along with the police and fire marshal, the state environmental protection department will be on site to monitor the situation.

Items to be concerned with in a large central office building could include:

- 1. Emergency engine fuel supply. Damage to the standby equipment and the fuel handling equipment could have created "spill" conditions that have to be handled within state and federal regulations.
- 2. Asbestos-containing materials that may be spread throughout the wreckage. Asbestos could be in many components of building, electrical, mechanical, outside plant distribution, and telephone systems.
- 3. Lead and acid. These materials could be present in potentially large quantities depending upon the extent of damage to the power room.
- 4. Mercury and other regulated compounds resident in telephone equipment.
- 5. Other compounds produced by the fire or heat.

Once a total loss event occurs at a large site, local authorities will control immediate clean up (water placed on the wreckage by the fire department) and site access.

At some point, the companies will become involved with local authorities in the overall planning associated with site clean up and restoration. Depending on the clean up approach taken, delays in the restoration of several hours to several days may occur.

In a less severe disaster, items listed above are more defined and can be addressed individually depending on the damage.

In each case, the majority owner should coordinate building and environmental restoration as well as maintain proper planning and site control.

#### 4.0 THE ECC

The ECC is located in the Midtown 1 Building in Atlanta, Georgia. During an emergency, the ECC staff will convene a group of pre-selected experts to inventory the damage and initiate corrective actions. These experts have regional access to AT&T's personnel and equipment and will assume control of the restoration activity anywhere in the nine-state area.

In the past, the ECC has been involved with restoration activities resulting from hurricanes, ice storms and floods. They have demonstrated their capabilities during these calamities as well as

Version: 2Q07 Standard ICA

during outages caused by human error or equipment failures. This group has an excellent record of restoring service as quickly as possible.

During a major disaster, the ECC may move emergency equipment to the affected location, direct recovery efforts of local personnel and coordinate service restoration activities with the CLECs. The ECC will attempt to restore service as quickly as possible using whatever means is available, leaving permanent solutions, such as the replacement of damaged buildings or equipment, for local personnel to administer.

Part of the ECC's responsibility, after temporary equipment is in place, is to support the NMC efforts to return service to the CLECs. Once service has been restored, the ECC will return control of the network to normal operational organizations. Any long-term changes required after service is restored will be made in an orderly fashion and will be conducted as normal activity.

#### 5.0 RECOVERY PROCEDURES

The nature and severity of any disaster will influence the recovery procedures. One crucial factor in determining how AT&T will proceed with restoration is whether or not AT&T's equipment is incapacitated. Regardless of whose equipment is out of service, AT&T will move as quickly as possible to aid with service recovery; however, the approach that will be taken may differ depending upon the location of the problem.

#### 5.1 CLEC OUTAGE

For a problem limited to one CLEC (or a building with multiple CLECs), AT&T has several options available for restoring service quickly. For those CLECs that have agreements with other CLECs, AT&T can immediately start directing traffic to a provisional CLEC for completion. This alternative is dependent upon AT&T having concurrence from the affected CLECs.

Whether or not the affected CLECs have requested a traffic transfer to another CLEC will not impact AT&T's resolve to re-establish traffic to the original destination as quickly as possible.

#### 5.2 AT&T OUTAGE

Because AT&T's equipment has varying degrees of impact on the service provided to the CLECs, restoring service from damaged AT&T equipment is different. The outage will probably impact a number of Carriers simultaneously. However, the ECC will be able to initiate immediate actions to correct the problem.

A disaster involving any of AT&T's equipment locations could impact the CLECs, some more than others. A disaster at a Central Office (CO) would only impact the delivery of traffic to and from that one location, but the incident could affect many Carriers. If the CO is a Serving Wire Center (SWC), then traffic from the entire area to those Carriers served from that switch would also be impacted. If the switch functions as an Access Tandem, or there is a tandem in the building, traffic from every CO to every CLEC could be interrupted. A disaster that destroys a facility hub could disrupt various traffic flows, even though the switching equipment may be unaffected.

Version: 2007 Standard ICA

The NMC would be the first group to observe a problem involving AT&T's equipment. Shortly after a disaster, the NMC will begin applying controls and finding re-routes for the completion of as much traffic as possible. These reroutes may involve delivering traffic to alternate Carriers upon receiving approval from the CLECs involved. In some cases, changes in translations will be required. If the outage is caused by the destruction of equipment, then the ECC will assume control of the restoration.

#### 5.2.1 Loss of a CO

When AT&T loses a CO, the ECC will

- a) Place specialists and emergency equipment on notice;
- b) Inventory the damage to determine what equipment and/or functions are lost;
- c) Move containerized emergency equipment and facility equipment to the stricken area, if necessary;
- d) Begin reconnecting service on a parity basis for Hospitals, Police and other emergency agencies or customers served by AT&T or CLEC in accordance with the TSP priority restoration coding scheme entered in the AT&T Maintenance database prior to the emergency.

#### 5.2.2 Loss of a CO with SWC Functions

The loss of a CO that also serves as a SWC will be restored as described in Section 5.2.1.

#### 5.2.3 Loss of a CO with Tandem Functions

When AT&T loses a CO building that serves as an Access Tandem and as a SWC, the ECC will

- a) Place specialists and emergency equipment on notice;
- b) Inventory the damage to determine what equipment and/or functions are lost;
- c) Move containerized emergency equipment and facility equipment to the stricken area, if necessary;
- d) Begin reconnecting service on a parity basis for Hospitals, Police and other emergency agencies or customers served by AT&T or CLEC in accordance with the TSP priority restoration coding scheme entered in the AT&T Maintenance database prior to the emergency;
- e) Re-direct as much traffic as possible to the alternate access tandem (if available) for delivery to those CLECs utilizing a different location as a SWC;
- f) Begin aggregating traffic to a location near the damaged building. From this location, begin re-establishing trunk groups to the CLECs for the delivery of traffic normally found on the direct trunk groups. (This aggregation point may be the alternate access tandem location or another CO on a primary facility route.)

Version: 2007 Standard ICA

#### 5.2.4 Loss of a Facility Hub

In the event that AT&T loses a facility hub, the recovery process is much the same as above. Once the NMC has observed the problem and administered the appropriate controls, the ECC will assume authority for the repairs. The recovery effort will include

- a) Placing specialists and emergency equipment on notice;
- b) Inventorying the damage to determine what equipment and/or functions are lost;
- c) Moving containerized emergency equipment to the stricken area, if necessary;
- d) Reconnecting service on a parity basis for Hospitals, Police and other emergency agencies or customers served by AT&T or CLEC in accordance with the TSP priority restoration coding scheme entered in the AT&T Maintenance database prior to the emergency; and
- e) If necessary, AT&T will aggregate the traffic at another location and build temporary facilities. This alternative would be viable for a location that is destroyed and building repairs are required.

#### 5.3 COMBINED OUTAGE (CLEC AND AT&T EQUIPMENT)

In some instances, a disaster may impact AT&T's equipment as well as the CLECs'. This situation will be handled in much the same way as described in Section 5.2.3. Since AT&T and the CLECs will be utilizing temporary equipment, close coordination will be required.

#### 6.0 T1 IDENTIFICATION PROCEDURES

During the restoration of service after a disaster, AT&T may be forced to aggregate traffic for delivery to a CLEC. During this process, T1 traffic may be consolidated onto DS3s and may become unidentifiable to the Carrier. Because resources will be limited, AT&T may be forced to "package" this traffic entirely differently than normally received by the CLECs. Therefore, a method for identifying the T1 traffic on the DS3s and providing the information to the Carriers is required.

Version: 2007 Standard ICA

#### 7.0 ACRONYMS

CLEC - Competitive Local Exchange Carrier

CO - Central Office (AT&T)

DS3 - Facility that carries 28 T1s (672 circuits)

ECC - Emergency Control Center (AT&T)

NMC - Network Management Center

SWC - Serving Wire Center (AT&T switch)

T1 - Facility that carries 24 circuits

TSP - Telecommunications Service Priority

Version: 2Q07 Standard ICA

#### **Hurricane Information**

During a hurricane, AT&T will make every effort to keep CLECs updated on the status of our network. Information centers will be set up throughout AT&T. These centers are not intended to be used for escalations, but rather to keep the CLEC informed of network related issues, area damages and dispatch conditions, etc.

Hurricane-related information can also be found on AT&T's Interconnection Web site by clicking on the link "Relief Information" in the special alert box located on the Web page. Additionally, information concerning Mechanized Disaster Reports can also be found by clicking on the link "Click here for information concerning Disaster Recovery Reports" on the Hurricane Relief page.

#### **AT&T Disaster Management Plan**

AT&T maintenance centers have geographical and redundant communication capabilities. In the event of a disaster removing any maintenance center from service another geographical center would assume maintenance responsibilities. The contact numbers will not change and the transfer will be transparent to the CLEC.

Version: 2007 Standard ICA

# **Attachment 11**

**Bona Fide Request and New Business Request Process** 

Version: 2Q07 Standard ICA

#### BONA FIDE REQUEST AND NEW BUSINESS REQUEST PROCESS

#### 1. Bona Fide Request

- 1.1 The Parties agree that Swiftel, LLC is entitled to order any Network Element, interconnection option or service option required to be made available by FCC or Commission requirements pursuant to the Act. A Bona Fide Request (BFR) is to be used when Swiftel, LLC makes a request of AT&T to provide a new or modified Network Element, interconnection option or other service option pursuant to the Act that was not previously provided for in this Agreement.
- A BFR shall be submitted in writing by Swiftel, LLC and shall specifically identify the requested service date, technical requirements, space requirements and/or such other specifications that clearly define the request such that AT&T has sufficient information to analyze and prepare a response. Such a request shall also include Swiftel, LLC's designation of the request as being pursuant to the Telecommunications Act of 1996 (i.e., a BFR). The request shall be sent to Swiftel, LLC's designated AT&T Sales contact or Local Contract Manager (LCM).
- 1.3 Within two (2) business days of receipt of a BFR, AT&T shall acknowledge in writing its receipt and identify a single point of contact responsible for responding to the BFR and shall request any additional information needed to process the request to the extent known at that time. Notwithstanding the foregoing, AT&T may reasonably request additional information from Swiftel, LLC at any time during the processing of the BFR.
- Within thirty (30) business days of AT&T's receipt of the BFR, if the preliminary analysis of the requested BFR is not of such complexity that it will cause AT&T to expend extraordinary resources to evaluate the BFR, AT&T shall respond to Swiftel, LLC by providing a preliminary analysis of the new or modified Network Element or interconnection option not ordered by the FCC or Commission that is the subject of the BFR. The preliminary analysis shall either confirm that AT&T will offer access to the new or modified Network Element, interconnection option or service option or confirm that AT&T will not offer the new or modified Network Element, interconnection option or service option.
- For any new or modified Network Element, interconnection option or service option not ordered by the FCC or Commission, if the preliminary analysis states that AT&T will offer the new or modified Network Element, interconnection option or service option, the preliminary analysis will include an estimate of the costs of utilizing existing resources, both personnel and systems, in the development including, but not limited to,

Version: 2Q07 Standard ICA

request parameters analysis, determination of impacted AT&T departments, determination of required resources, project management resources, etc. (Development Rate) including a general breakdown of such costs associated with the Network Element, interconnection option or service option and the date the request can be met. If the preliminary analysis states that AT&T will not offer the new or modified Network Element, interconnection option or service option, AT&T will provide an explanation of why the request is not technically feasible, does not qualify as a BFR for the new or modified Network Element, interconnection option or service option, should actually be submitted as a New Business Request (NBR) or is otherwise not required to be provided under the Act. If AT&T cannot provide the Network Element, interconnection option or service option by the requested date, AT&T shall provide an alternative proposed date together with a detailed explanation as to why AT&T is not able to meet Swiftel, LLC's requested date.

1.6 For any new or modified Network Element, interconnection option or service option not ordered by the FCC or Commission, if AT&T determines that the preliminary analysis of the requested BFR is of such complexity that it will cause AT&T to expend extraordinary resources to evaluate the BFR, AT&T shall notify Swiftel, LLC within ten (10) business days of AT&T's receipt of BFR that a fee will be required prior to the preliminary evaluation of the BFR. Such fee shall be limited to AT&T's extraordinary expenses directly related to the complex request that require the allocation and engagement of additional resources above the existing allocated resources used on BFR cost development which include, but are not limited to, expenditure of funds to develop feasibility studies, specific resources that are required to determine request requirements (such as operation support system analysts, technical managers, software developers), software impact analysis by specific software developers; software architecture development, hardware impact analysis by specific system analysts, etc. and the request for such fee shall be accompanied with a general breakdown of such costs. If Swiftel, LLC accepts the complex request evaluation fee proposed by AT&T, Swiftel, LLC shall submit such fee within thirty (30) business days of AT&T's notice that a complex request evaluation fee is required. Within thirty (30) business days of AT&T's receipt of the complex request evaluation fee, AT&T shall respond to Swiftel, LLC by providing a preliminary analysis, consistent with Section 1.4 above.

Swiftel, LLC may cancel a BFR at any time up until thirty (30) business days after receiving AT&T's preliminary analysis. If Swiftel, LLC cancels the BFR within thirty (30) business days after receipt of AT&T's preliminary analysis, AT&T shall be entitled to keep any complex request evaluation fee submitted in accordance with Section 1.6 above, minus

Version: 2Q07 Standard ICA

those costs included in the fee that have not been incurred as of the date of cancellation.

- Swiftel, LLC will have thirty (30) business days from receipt of preliminary analysis to accept the preliminary analysis or cancel the BFR. If Swiftel, LLC fails to respond within this thirty (30) business day period, the BFR will be deemed cancelled. Acceptance of the preliminary analysis must be in writing and accompanied by the estimated Development Rate for the new or modified Network Element, interconnection option or service option quoted in the preliminary analysis.
- 1.9 Notwithstanding any other provision of this Agreement, AT&T shall propose a firm price quote, including the firm Development Rate, the firm nonrecurring rate and the firm recurring rate, and a detailed implementation plan within ten (10) business days of receipt of Swiftel, LLC's accurate BFR application for a Network Element, interconnection option or service option that is operational at the time of the request; thirty (30) business days of receipt of Swiftel, LLC's accurate BFR application for a new or modified Network Element, interconnection option or service option ordered by the FCC or Commission; and within sixty (60) business days of receipt of Swiftel, LLC's accurate BFR application for a new or modified Network Element, interconnection option or service option not ordered by the FCC or Commission or not operational at the time of the request. The firm nonrecurring rate will not include any of the Development Rate or the complex request evaluation fee, if required, in the calculation of this rate. Such firm price quote shall not exceed the estimate provided with the preliminary analysis by more than twenty-five percent (25%).
- 1.10 Swiftel, LLC shall have thirty (30) business days from receipt of firm price quote to accept or deny the firm price quote and submit any additional Development or nonrecurring rates quoted in the firm price quote.
- 1.11 Unless Swiftel, LLC agrees otherwise, all prices shall be consistent with the applicable pricing principles and provisions of the Act.
- 1.12 If Swiftel, LLC believes that AT&T's firm price quote is not consistent with the requirements of the Act, either Party may seek dispute resolution in accordance with the dispute resolution provisions set forth in General Terms and Conditions.
- Upon agreement to the rates, terms and conditions of a BFR, the Parties shall negotiate in good faith an amendment to this Agreement.

Version: 2Q07 Standard ICA

## 2 New Business Request

- Swiftel, LLC also shall be permitted to request the development of new or modified facilities or service options which may not be required by the Act. Procedures applicable to requesting the addition of such elements, services and options are specified in this Attachment. A NBR is to be used by Swiftel, LLC to make a request of AT&T for a new or modified feature or capability of an existing product or service, a new product or service that is not deployed within the AT&T network or operations and business support systems, or a new or modified service option that was not previously included in this Agreement (Requested NBR Services) and is not required by the Act.
- An NBR shall be submitted in writing by Swiftel, LLC and shall specifically identify the requested service date, technical requirements, space requirements and/or such specifications that clearly define the request such that AT&T has sufficient information to analyze and prepare a response. The request shall be sent to Swiftel, LLC's designated AT&T Sales contact or LCM.
- 2.3 Within two (2) business days of receipt of an NBR, AT&T shall acknowledge in writing its receipt and identify a single point of contact responsible for responding to the NBR and shall request any additional information needed to process the request to the extent known at that time. Notwithstanding the foregoing, AT&T may reasonably request additional information from Swiftel, LLC at any time during the processing of the NBR.
- 2.4 If the preliminary analysis of the requested NBR is not of such complexity that it will cause AT&T to expend extraordinary resources to evaluate the NBR, within thirty (30) business days of its receipt of the NBR, AT&T shall respond to Swiftel, LLC by providing a preliminary analysis of such Requested NBR Services that are the subject of the NBR. The preliminary analysis shall either confirm that AT&T will offer access to the Requested NBR Services or confirm that AT&T will not offer the Requested NBR Services.
- 2.5 If the preliminary analysis states that AT&T will offer the Requested NBR Services, the preliminary analysis will include an estimate of the Development Rate including a general breakdown of costs and the date the request can be met. If AT&T cannot provide the Requested NBR Service by the requested date, it shall provide an alternative proposed date together with a detailed explanation as to why AT&T is not able to meet Swiftel, LLC's requested date.

Version: 2Q07 Standard ICA

- 2.6 If AT&T determines that the preliminary analysis of the requested NBR is of such complexity that it will cause AT&T to expend extraordinary resources to evaluate the NBR, AT&T shall notify Swiftel, LLC within ten (10) business days of AT&T's notice that a complex request evaluation fee is required prior to the evaluation of the NBR. Such fee shall be limited to AT&T's extraordinary expenses directly related to the complex request. If Swiftel, LLC accepts the complex request evaluation fee amount proposed by AT&T, Swiftel, LLC shall submit such complex request evaluation fee within thirty (30) business days of AT&T's notice that a complex request evaluation fee is required.
- 2.7 Within thirty (30) business days of AT&T's receipt of the complex request evaluation fee, AT&T shall respond to Swiftel, LLC by providing a preliminary analysis of such Requested NBR Services.
- 2.8 Swiftel, LLC may cancel an NBR at any time. If Swiftel, LLC cancels the request more than ten (10) business days after submitting it, Swiftel, LLC shall pay AT&T's reasonable and demonstrable costs of processing and/or implementing the NBR up to the date of cancellation in addition to any fee submitted in accordance with Section 1.6 above.
- 2.9 Swiftel, LLC will have thirty (30) business days from receipt of the preliminary analysis to accept the preliminary analysis or cancel the NBR. If Swiftel, LLC fails to respond within this thirty (30) business day period, the NBR will be deemed cancelled.
- 2.10 Acceptance of the preliminary analysis must be in writing and accompanied by the estimated Development Rate for the Requested NBR Services quoted in the preliminary analysis.
- AT&T shall propose a firm price quote including the firm Development Rate, the firm nonrecurring rate, and the firm recurring rate, and a detailed implementation plan within ten (10) business days of receipt of Swiftel, LLC's accurate NBR application for a Requested NBR Service that is operational at the time of the request and within sixty (60) business days of receipt of Swiftel, LLC's accurate NBR application for the Requested NBR Services not operational at the time of the request. The firm nonrecurring rate will not include any of the Development Rate or the complex request evaluation fee, if required, in the calculation of this rate. Such firm price quote shall not exceed the estimate provided with the preliminary analysis by more than twenty-five percent (25%).
- 2.12 Swiftel, LLC shall have thirty (30) business days from receipt of the firm price quote to accept or deny the firm price quote and submit any additional nonrecurring, non-refundable fees quoted in the firm price quote. If the firm price quote is less than the preliminary analysis'

Version: 2Q07 Standard ICA

estimate of the Development Rate, AT&T will credit Swiftel, LLC's account for the difference.

Upon agreement to the rates, terms and conditions of a NBR, an amendment to this Agreement, or a separate agreement, may be required and the Parties shall negotiate such agreement or amendment in good faith.

Version: 2Q07 Standard ICA

## Amendment to the Agreement Between Swiftel, LLC and

BellSouth Telecommunications, Inc. d/b/a AT&T Alabama, AT&T Florida, AT&T Georgia, AT&T Kentucky, AT&T Louisiana, AT&T Mississippi, AT&T North Carolina, AT&T South Carolina and AT&T Tennessee Dated June 28, 2007

Pursuant to this Amendment, (the "Amendment"), Swiftel, LLC (Swiftel, LLC), and BellSouth Telecommunications, Inc. d/b/a AT&T Alabama, AT&T Florida, AT&T Georgia, AT&T Kentucky, AT&T Louisiana, AT&T Mississippi, AT&T North Carolina, AT&T South Carolina and AT&T Tennessee ("AT&T"), hereinafter referred to collectively as the "Parties," hereby agree to amend that certain Interconnection Agreement between the Parties dated June 28, 2007(Agreement) to be effective thirty (30) calendar days after the date of the last signature executing the Amendment (Effective Date).

WHEREAS, AT&T and Swiftel, LLC entered into the Agreement on June 28, 2007, and;

NOW THEREFORE, in consideration of the mutual provisions contained herein and other good and valuable consideration, the receipt and sufficiency of which are hereby acknowledged, the Parties hereby covenant and agree as follows:

1. The Parties agree to delete the second Whereas clause in the General Terms and Conditions and replace with the following:

**WHEREAS**, Swiftel, LLC is or seeks to become a CLEC authorized to provide telecommunications services in the states of Florida and Alabama;

- 2. The Parties agree to add the Attachment 1, Resale Discounts & Rates, Attachment 2, Network Elements and Other Services Rates, Attachment 3, Network Interconnection Rates and Attachment 3, Collocations Rates for the state of Alabama as Exhibit 1 attached hereto and by reference incorporated into this Amendment.
- 3. All of the other provisions of the Agreement, dated June 28, 2007, shall remain in full force and effect.
- 4. Either or both of the Parties are authorized to submit this Amendment to the respective state regulatory authorities for approval subject to Section 252(e) of the Federal Telecommunications Act of 1996.
- 5. In entering into this Amendment, neither Party waives, and each Party expressly reserves, any rights, remedies or arguments it may have at law or under the intervening law or regulatory change provisions in the underlying Agreement (including intervening law rights asserted by either Party via written notice predating this Amendment) with respect to any orders, decisions, legislation or proceedings and any remands thereof,

which the Parties have not yet fully incorporated into this Agreement or which may be the subject of further review.

IN WITNESS WHEREOF, the Parties have executed this Amendment the day and year written below.

BellSouth Telecommunications, Inc. d/b/a AT&T Alabama, AT&T Florida, AT&T Georgia, AT&T Kentucky, AT&T Louisiana, AT&T Mississippi, AT&T North Carolina, AT&T South	Swiftel, LLC
Carolina and AT&T Tennessee  By: Kista G. Shry	By: angu franco
Name: Kristen E. Shore	Name: Angle Franco
Title: Director	Title: President
Date: 9/12/17	Date: 9.10.07

RESALE DISC	OUNTS & RATES - Alabama												Att: 1 Exh: D			
											Svc Order	Svc Order	Incremental	Incremental	Incremental	Increment
											Submitted	Submitted	Charge -	Charge -	Charge -	Charge -
											Elec	Manually	Manual Svc	Manual Svc	Manual Svc	Manual Sv
ATEGORY	RATE ELEMENTS	Interim	Zone	BCS	USOC			RATES(\$)			per LSR	per LSR	Order vs.	Order vs.	Order vs.	Order vs.
											per Lore	per Lore	Electronic-	Electronic-	Electronic-	Electronic
													1st	Add'I	Disc 1st	Disc Add'l
													ist	Add I	DISC 1St	DISC Add I
						Rec	Nonrec	urring	Nonrecurring	Disconnect			oss	Rates(\$)		
						Nec	First	Add'I	First	Add'l	SOMEC	SOMAN	SOMAN	SOMAN	SOMAN	SOMAN
EGALE ADDITION	BLE DISCOUNTS							- /								
	esidence %					16.30										
	siness %					16.30										
	6As %					16.30										
	PPORT SYSTEMS (OSS) - "REGIONAL RATES"					10.50										
I LIVATIONO COI	TORT OTOTEMO (OCO) - REGIONALITATES					l l			I .							
	CLEC should contact its contract negotiator if it prefers the " ific Commission ordered rates for the service ordering charge															
	ric Commission ordered rates for the service ordering charge SS - Electronic Service Order Charge, Per Local Service	es, or Ci	LEC may	elect the regiona	service orderi	ng cnarge, nowe	ever, CLEC can	not obtain a n	nixture of the tv	vo regardiess i	CLEC nas	a interconne	ction contract	established li	each of the 9	states.
					SOMEC		3.50	0.00	3.50	0.00						
	equest (LSR) - Resale Only SS - Manual Service Order Charge, Per Local Service Request				SUMEC	-	3.50	0.00	3.50	0.00						
	SR) - Resale Only				SOMAN		19.99	0.00	19.99	0.00						
DUF/EODUF SEF			-		SUMAN		19.99	0.00	19.99	0.00						
	L DAILY USAGE FILE (ODUF)		$\perp$			ll					<u> </u>					
	DUF: Recording, per message				1	0.000011			1		1					
	DUF: Message Processing, per message					0.000011										
	DUF: Message Processing, per Magnetic Tape provisioned					42.67										
	DUF: Data Transmission (CONNECT:DIRECT), per message					0.000094										
	D OPTIONAL DAILY USAGE FILE (EODUF)					0.000034										
	DDUF: Message Processing, per message				1	0.22			I							1
	ROUTING USING LINE CLASS CODES (SCR-LCC)				_	0.22										
	elective Routing Per Unique Line Class Code Per Request Per															
	vitch						84.70	84.70	14.11	14.11						
	STANCE CUSTOM BRANDING ANNOUNCEMENT via OLNS	SOFTV	VARE				04.70	04.70	14.11	14.11						
	cording of DA Custom Branded Announcement		1				3,000.00	3.000.00								
	ading of DA Custom Branded Anouncement per Switch per							-,								
oc							1,170.00	1,170.00								
IRECTORY ASSI	STANCE UNBRANDING via OLNS SOFTWARE						,	,								
Lo	ading of DA per OCN (1 OCN per Order)						420.00	420.00								
Lo	ading of DA per Switch per OCN	199					16.00	16.00								
	STANCE CUSTOM BRANDING ANNOUNCEMENT via OLNS	SOFTW	ARE													
	cording of Custom Branded OA Announcement						7,000.00	7,000.00								
Lo	ading of Custom Branded OA Announcement per shelf/NAV per															
00							500.00	500.00								
	ading of OA Custom Branded Announcement per Switch per															
00							1,170.00	1,170.00	<u> </u>							
	STANCE UNBRANDING via OLNS SOFTWARE															
l o	ading of OA per OCN (Regional)						1,200.00	1,200.00								

JNBUNDL	ED NETWORK ELEMENTS - Alabama												Att: 2 Exh: A			
CATEGORY	RATE ELEMENTS	Interim	Zone	BCS	usoc			RATES(\$)			Svc Order Submitted Elec per LSR	Svc Order Submitted Manually per LSR	Incremental Charge - Manual Svc Order vs. Electronic- 1st	Incremental Charge - Manual Svc Order vs. Electronic- Add'I	Incremental Charge - Manual Svc Order vs. Electronic- Disc 1st	Increment Charge - Manual Sv Order vs Electronic Disc Add
						Rec	Nonre		Nonrecurring		SOMEC	SOMAN		Rates(\$)	SOMAN	SOMAN
							First	Add'I	First	Add'l	SUMEC	SUMAN	SOMAN	SUMAN	SUMAN	SUMAN
	Zone" shown in the sections for stand-alone loops or loops as pa			tion refers to Geograp	hically Deav	eraged UNE Zo	nes. To view (	Geographically	Deaveraged UN	IE Zone Design	ations by Ce	entral Office,	refer to intern	et Website:		-
	/www.interconnection.bellsouth.com/become_a_clec/html/interco	nnection	n.htm													
PERATIONS	S SUPPORT SYSTEMS (OSS) - "REGIONAL RATES"					1			l							
state	: (1) CLEC should contact its contract negotiator if it prefers the 'specific Commission ordered rates for the service ordering charge	es, or Cl	EC ma	y elect the regional s	ervice order	ng charge, how	ever, CLEC car	n not obtain a r	nixture of the tv	vo regardless if	CLEC has a	interconne	ction contract	established in	each of the 9	states.
	E: (2) Any element that can be ordered electronically will be billed ed electronically at present per the LOH, the listed SOMEC rate in															
	s bill when it submits an LSR to AT&T.	ino out	gory	nooto tro oriargo tria	W Culu Do D		orido diconiorilo	ordering capa	January Comic Cri	into ror trial ord	mont. Otho	ratioo, and m	andar Gradini	g ondigo, oon	rat, marbo ap	paca to a
	OSS - Electronic Service Order Charge, Per Local Service															
	Request (LSR) - UNE Only OSS - Manual Service Order Charge, Per Local Service Request				SOMEC		3.50	0.00	3.50	0.00						<del></del>
	(LSR) - UNE Only				SOMAN		15.66	0.00	1.97	0.00						
	E DATE ADVANCEMENT CHARGE															
NOTE	: The Expedite charge will be maintained commensurate with Be	IlSouth'	s FCC I	No.1 Tariff, Section 5	as applicabl	e.										
	UNE Expedite Charge per Circuit or Line Assignable USOC, per Day			UEF, UDF, UEQ, UU, LENTW, UDN, UEA, UHL, ULC, USL, U1T12, U1T48, U1TD1, U1T03, U1T13, U1T03, U1T131, U1T03, U1T131, U1T04, UC16C, UC16L, UC16C, UC17C, UT10C,  SDASP		200.00										
RDER MOD	IFICATION CHARGE			4-1-2-3			25.42	0.00	0.00	0.00						
	Order Modification Charge (OMC)  Order Modification Additional Dispatch Charge (OMCAD)						35.13 150.00	0.00	0.00	0.00						
NBUNDLED	EXCHANGE ACCESS LOOP						150.00	0.00	0.00	0.00						
2-WIR	RE ANALOG VOICE GRADE LOOP															
	2-Wire Analog Voice Grade Loop - Service Level 1- Zone 1				UEAL2 UEAL2	12.58 21.05	37.81 37.81	17.56 17.56	23.49 23.49	5.30						-
	2-Wire Analog Voice Grade Loop - Service Level 1- Zone 2 2-Wire Analog Voice Grade Loop - Service Level 1- Zone 3		3		UEAL2 UEAL2	21.05 34.34	37.81	17.56 17.56	23.49	5.30 5.30						
	2-Wire Analog Voice Grade Loop - Service Level 1- Zone 1		1	UEANL	UEASL	12.58	37.81	17.56	23.49	5.30						
	2-Wire Analog Voice Grade Loop - Service Level 1- Zone 2		2	UEANL	UEASL	21.05	37.81	17.56	23.49	5.30						
	2-Wire Analog Voice Grade Loop - Service Level 1- Zone 3		3		UEA\$L URETL	34.34	37.81 8.93	17.56 0.88	23.49	5.30						
	Tag Loop at End User Premise  Loop Testing - Basic 1st Half Hour				URET1	1	34.16	0.00								<del></del>
	Loop Testing - Basic 1st Half Hour				URETA	1	19.85	19.85								
	Manual Order Coordination for UVL-SL1s (per loop)				UEAMC		8.15	8.15								
	Order Coordination for Specified Conversion Time for UVL-SL1															

Version: 2Q07 Std ICA 04/26/07

UNBUND	LED NETWORK ELEMENTS - Alabama												Att: 2 Exh: A			
CATEGORY	RATE ELEMENTS	Interim	Zone	BCS	usoc			RATES(\$)			Svc Order Submitted Elec per LSR	Svc Order Submitted Manually per LSR	Incremental Charge - Manual Svc Order vs. Electronic- 1st	Incremental Charge - Manual Svc Order vs. Electronic- Add'I	Incremental Charge - Manual Svc Order vs. Electronic- Disc 1st	Incremental Charge - Manual Svc Order vs. Electronic- Disc Add'l
$\vdash$		-			_	Rec	Nonrec		Nonrecurring					Rates(\$)		
$\vdash$	Hebundled New Decise Voice Land 1987 - 5-4 ATRT - 19	+	-				First	Add'l	First	Add'l	SOMEC	SOMAN	SOMAN	SOMAN	SOMAN	SOMAN
	Unbundled Non-Design Voice Loop, billing for AT&T providing make-up (Engineering Information - E.I.)			UEANL	UEANM		13.44									
	Unbundled Loop Service Rearrangement, change in loop facility, per circuit			UEANL	UREWO		15.78	8.94	23.49	5.30						
	Bulk Migration, per 2 Wire Voice Loop-SL1	1		UEANL	UREPN		37.81	17.56	23.49	5.30						
	Bulk Migration Order Coordination, per 2 Wire Voice Loop-SL1	1		UEANL	UREPM		8.15	8.15	20.43	5.50						
2-WI	RE Unbundled COPPER LOOP			OLANE	OKEI W		0.15	0.10								
2-446	2-Wire Unbundled Copper Loop - Non-Designed Zone 1	1	1	UEQ	UEQ2X	11.20	34.14	15.10	21.25	4.15						
	2 Wire Unbundled Copper Loop - Non-Designed - Zone 2		2	UEQ	UEQ2X	13.27	34.14	15.10	21.25	4.15						
	2 Wire Unbundled Copper Loop - Non-Designed - Zone 3	1		UEQ	UEQ2X	15.07	34.14	15.10	21.25	4.15						
	Tag Loop at End User Premise	_	,	UEQ	URETL	10.01	8.93	0.88	21.23	4.15						
	Loop Testing - Basic 1st Half Hour	1		UEQ	URET1		34.16	0.00								
	Loop Testing - Basic Additional Half Hour	1		UEQ	URETA		19.85	19.85								
	Manual Order Coordination 2 Wire Unbundled Copper Loop - Non-			OLQ	UKLIA		18.03	13.03								
	Designed (per loop)			UEQ	USBMC		8.15	8.15								
	Unbundled Copper Loop - Non-Designed, billing for AT&T			(EE)	112222											
	providing make-up (Engineering Information - E.I.)  Unbundled Loop Service Rearrangement, change in loop facility,			UEQ	UEQMU		13.44									
	per circuit			UEQ	UREWO		14.27	7.43	21.25	4.15						
	Bulk Migration, per 2 Wire UCL-ND			UEQ	UREPN		34.14	15.10	21.25	4.15						
	Bulk Migration Order Coordination, per 2 Wire UCL-ND			UEQ	UREPM		8.15	8.15								
	D EXCHANGE ACCESS LOOP															
2-WI	RE ANALOG VOICE GRADE LOOP															
	2-Wire Analog Voice Grade Loop - Service Level 2 w/Loop or Ground Start Signaling - Zone 1		1	UEA	UEAL2	14.38	88.00	55.00	47.24	7.44						
	2-Wire Analog Voice Grade Loop - Service Level 2 w/Loop or															
	Ground Start Signaling - Zone 2  2-Wire Analog Voice Grade Loop - Service Level 2 w/Loop or		2	UEA	UEAL2	22.85	88.00	55.00	47.24	7.44						
	Ground Start Signaling - Zone 3  2-Wire Analog Voice Grade Loop - Service Level 2 w/Reverse		3	UEA	UEAL2	36.14	88.00	55.00	47.24	7.44						
	Battery Signaling - Zone 1		1	UEA	UEAR2	14.38	88.00	55.00	47.24	7.44						
	2-Wire Analog Voice Grade Loop - Service Level 2 w/Reverse Battery Signaling - Zone 2		2	UEA	UEAR2	22.85	88.00	55.00	47.24	7.44						
	2-Wire Analog Voice Grade Loop - Service Level 2 w/Reverse Battery Signaling - Zone 3		3	UEA	UEAR2	36.14	88.00	55.00	47.24	7.44						
	Switch-As-Is Conversion rate per UNE Loop, Single LSR, (per		-		10171	00.14				1.44						
	DS0) Switch-As-Is Conversion rate per UNE Loop, Spreadsheet (per			UEA	URESL		5.59	5.59								
	DS0)			UEA	URESP		5.59	5.59								
	Unbundled Loop Service Rearrangement, change in loop facility, per circuit			UEA	UREWO		87.72	36.36								
	Loop Tagging - Service Level 2 (SL2)	+		UEA	URETL	-	11.21	1.10								<del></del>
	Bulk Migration, per 2 Wire Voice Loop-SL2	_		UEA	UREPN		88.00	55.00								
-	Bulk Migration Order Coordination, per 2 Wire Voice Loop-SL2	+		UEA	UREPM		0.00	0.00								
4.WI	RE ANALOG VOICE GRADE LOOP			OLA	ORLIN		0.00	0.00								
1	4-Wire Analog Voice Grade Loop - Zone 1	1	1	UEA	UEAL4	25.34	131.97	94.51	59.14	14.50						
	4-Wire Analog Voice Grade Loop - Zone 2			UEA	UEAL4	38.58	131.97	94.51	59.14	14.50						
	4-Wire Analog Voice Grade Loop - Zone 2		3	UEA	UEAL4	60.02	131.97	94.51	59.14	14.50						
	Switch-As-Is Conversion rate per UNE Loop, Single LSR, (per		Ť	<u> (22 -                                 </u>		00.02			UU. 17	14.50						
	DS0) Switch-As-Is Conversion rate per UNE Loop, Spreadsheet, (per	+		UEA	URESL		5.59	5.59								
	DS0) Unbundled Loop Service Rearrangement, change in loop facility,			UEA	URESP		5.59	5.59								-
	per circuit			UEA	UREWO		87.72	36.36								
2-WI	RE ISDN DIGITAL GRADE LOOP				Trees.											
	2-Wire ISDN Digital Grade Loop - Zone 1	_	1	UDN	U1L2X	21.88	117.24	79.77	52.88	10.54						
	2-Wire ISDN Digital Grade Loop - Zone 2	-	2	UDN	U1L2X	32.85	117.24	79.77	52.88	10.54						
	2-Wire ISDN Digital Grade Loop - Zone 3	-	3	UDN	U1L2X	48.55	117.24	79.77	52.88	10.54						
	Unbundled Loop Service Rearrangement, change in loop facility, per circuit			UDN	UREWO		91.63	44.16								
2-WI	RE ASYMMETRICAL DIGITAL SUBSCRIBER LINE (ADSL) COMPA	ATIBLE I	OOP													
	2 Wire Unbundled ADSL Loop including manual service inquiry &	1	1	1										1		1

UNBUNDLE	D NETWORK ELEMENTS - Alabama												Att: 2 Exh: A			
ATEGORY	RATE ELEMENTS	Interim	Zone	BCS	usoc			RATES(\$)			Svc Order Submitted Elec per LSR		Incremental Charge - Manual Svc Order vs. Electronic- 1st	Incremental Charge - Manual Svc Order vs. Electronic- Add'I	Incremental Charge - Manual Svc Order vs. Electronic- Disc 1st	Increment Charge Manual St Order vs Electronic Disc Add
						Rec	Nonrec		Nonrecurring	Disconnect				Rates(\$)		
	Laboratory Patrick Control of the Co					1100	First	Add'l	First	Add'l	SOMEC	SOMAN	SOMAN	SOMAN	SOMAN	SOMAN
	2 Wire Unbundled ADSL Loop including manual service inquiry & facility reservation - Zone 2		2	UAL	UAL2X	12.73	110.00	68.00	47.24	7.44						
	2 Wire Unbundled ADSL Loop including manual service inquiry & facility reservation - Zone 3		3	UAL	UAL2X	14.30	110.00	68.00	47.24	7.44						
	2 Wire Unbundled ADSL Loop without manual service inquiry & facility reservaton - Zone 1		1	UAL	UAL2W	11.01	90.00	57.00	47.24	7.44						
	2 Wire Unbundled ADSL Loop without manual service inquiry & facility reservaton - Zone 2		2	UAL	UAL2W	12.73	90.00	57.00	47.24	7.44						
	2 Wire Unbundled ADSL Loop without manual service inquiry & facility reservaton - Zone 3		3	UAL	UAL2W	14.30	90.00	57.00	47.24	7.44						
	Unbundled Loop Service Rearrangement, change in loop facility, per circuit			UAL	UREWO		86.20	40.40								
2-WIRE	HIGH BIT RATE DIGITAL SUBSCRIBER LINE (HDSL) COMPAT	IBLE LO	OOP	OAL	DILLANO	-	00.20	40.40								
	2 Wire Unbundled HDSL Loop including manual service inquiry &															
	facility reservation - Zone 1  2 Wire Unbundled HDSL Loop including manual service inquiry &		1	UHL	UHL2X	8.74	110.00	68.00	47.24	7.44						
	facility reservation - Zone 2		2	UHL	UHL2X	10.17	110.00	68.00	47.24	7.44						
	2 Wire Unbundled HDSL Loop including manual service inquiry & facility reservation - Zone 3		3	UHL	UHL2X	11.44	110.00	68.00	47.24	7.44						
	2 Wire Unbundled HDSL Loop without manual service inquiry and facility reservation - Zone 1		1	UHL	UHL2W	8.74	90.00	57.00	47.24	7.44						
	2 Wire Unbundled HDSL Loop without manual service inquiry and facility reservation - Zone 2		2	UHL	UHL2W	10.17	90.00	57.00	47.24	7.44						
	2 Wire Unbundled HDSL Loop without manual service inquiry and facility reservation - Zone 3		3	UHL	UHL2W	11.44	90.00	57.00	47.24	7.44						
	Unbundled Loop Service Rearrangement, change in loop facility, per circuit			UHL	UREWO		86.14	40.40								
4-WIRE	HIGH BIT RATE DIGITAL SUBSCRIBER LINE (HDSL) COMPAT		OOP													
	4 Wire Unbundled HDSL Loop including manual service inquiry and facility reservation - Zone 1		1	UHL	UHL4X	13.95	148.36	68.00	51.70	9.73						
	4-Wire Unbundled HDSL Loop including manual service inquiry and facility reservation - Zone 2		2	UHL	UHL4X	15.56	148.36	68.00	51.70	9.73						
	4-Wire Unbundled HDSL Loop including manual service inquiry and facility reservation - Zone 3		3	UHL	UHL4X	15.25	148.36	68.00	51.70	9.73						
	4-Wire Unbundled HDSL Loop without manual service inquiry and facility reservation - Zone 1			UHL	UHL4W	13.95	94.00	57.00	51.70	9.73						
	4-Wire Unbundled HDSL Loop without manual service inquiry and facility reservation - Zone 2		-	UHL	UHL4W	15.56	94.00	57.00	51.70	9.73						
	4-Wire Unbundled HDSL Loop without manual service inquiry and															
	facility reservation - Zone 3 Unbundled Loop Service Rearrangement, change in loop facility,		3	UHL	UHL4W	15.25	94.00	57.00	51.70	9.73						
4 14/105	per circuit DS1 DIGITAL LOOP			UHL	UREWO		86.14	40.40								
	4-Wire DS1 Digital Loop - Zone 1		1	USL	USLXX	82.55	252.47	157.54	44.70	11.71						
	4-Wire DS1 Digital Loop - Zone 2			USL	USLXX	154.18	252.47	157.54	44.70	11.71						
	4-Wire DS1 Digital Loop - Zone 3			USL	USLXX	314.52	252.47	157.54	44.70	11.71						
	Switch-As-Is Conversion rate per UNE Loop, single LSR, (per DS1)			USL	URESL		5.59	5.59								
	Switch-As-Is Conversion rate per UNE Loop, Spreadsheet, (per DS1)			USL	URESP		5.59	5.59								
	Unbundled Loop Service Rearrangement, change in loop facility, per circuit			USL	UREWO		101.09	43.05								
	19.2, 56 OR 64 KBPS DIGITAL GRADE LOOP															
	4 Wire Unbundled Digital Loop 2.4 Kbps - Zone 1		1		UDL2X	26.09	126.27	88.80	59.14	14.50						
	4 Wire Unbundled Digital Loop 2.4 Kbps - Zone 2	_		UDL	UDL2X	35.95	126.27	88.80	59.14	14.50						
	4 Wire Unbundled Digital Loop 2.4 Kbps - Zone 3		3	UDL UDL	UDL2X UDL4X	37.88	126.27 126.27	88.80 88.80	59.14 59.14	14.50 14.50						-
	4 Wire Unbundled Digital Loop 4.8 Kbps - Zone 1 4 Wire Unbundled Digital Loop 4.8 Kbps - Zone 2	_	2	UDL	UDL4X UDL4X	26.09 35.95	126.27 126.27	88.80	59.14 59.14	14.50						-
	4 Wire Unbundled Digital Loop 4.8 Kbps - Zone 2	<b>+</b>	3	UDL	UDL4X	37.88	126.27	88.80	59.14	14.50						
	4 Wire Unbundled Digital Loop 9.6 Kbps - Zone 1		1	UDL	UDL9X	26.09	126.27	88.80	59.14	14.50						
	4 Wire Unbundled Digital Loop 9.6 Kbps - Zone 2		2	UDL	UDL9X	35.95	126.27	88.80	59.14	14.50						<del>                                     </del>
	4 Wire Unbundled Digital Loop 9.6 Kbps - Zone 3		3	UDL	UDL9X	37.88	126.27	88.80	59.14	14.50						
	4 Wire Unbundled Digital 19.2 Kbps - Zone 1		1	UDL	UDL19	26.09	126.27	88.80	59.14	14.50						
	4 Wire Unbuildied Digital 19.2 Kbps - Zone 1															

	D NETWORK ELEMENTS - Alabama												Att: 2 Exh: A			
											Svc Order	Svc Order	Incremental	Incremental	Incremental	Increment
ļ												Submitted	Charge -	Charge -	Charge -	Charge
ACCOUNTS OF		2010									Elec	Manually	Manual Svc	Manual Svc	Manual Svc	Manual S
CATEGORY	RATE ELEMENTS	Interim	Zone	BCS	USOC			RATES(\$)			per LSR	per LSR	Order vs.	Order vs.	Order vs.	Order vs
		101111111111111111111111111111111111111											Electronic-	Electronic-	Electronic-	Electronic
J													1st	Add'I	Disc 1st	Disc Add'
									r							
						Rec	Nonrec		Nonrecurring	Disconnect				Rates(\$)		
						Nec	First	Add'l	First	Add'l	SOMEC	SOMAN	SOMAN	SOMAN	SOMAN	SOMAN
	4 Wire Unbundled Digital 19.2 Kbps - Zone 3		3	UDL	UDL19	37.88	126.27	88.80	59.14	14.50						
	4 Wire Unbundled Digital Loop 56 Kbps - Zone 1			UDL	UDL56	26.09	126.27	88.80	59.14	14.50						
		_														
	4 Wire Unbundled Digital Loop 56 Kbps - Zone 2			UDL	UDL56	35.95	126.27	88.80	59.14	14.50						
	4 Wire Unbundled Digital Loop 56 Kbps - Zone 3			UDL	UDL56	37.88	126.27	88.80		14.50						
	4 Wire Unbundled Digital Loop 64 Kbps - Zone 1		1	UDL	UDL64	26.09	126.27	88.80	59.14	14.50				1	1	
	4 Wire Unbundled Digital Loop 64 Kbps - Zone 2		2	UDL	UDL64	35.95	126.27	88.80	59.14	14.50						
				UDL	UDL64	37.88	126.27	88.80	59.14	14.50						
	4 Wire Unbundled Digital Loop 64 Kbps - Zone 3		3	UDL	UDL04	31.00	120.21	00.00	39.14	14.30					<b></b> '	
	Switch-As-Is Conversion rate per UNE Loop, single LSR, (per													1	1 '	
	DS0)			UDL	URESL		5.59	5.59						1	1	
	Switch-As-Is Conversion rate per UNE Loop, Spreadsheet, (per															
	DS0)			UDL	URESP		5.59	5.59						1	1 '	
		-	_	UDL	UINLOI		3.53	3.33						<del></del>		
	Unbundled Loop Service Rearrangement, change in loop facility,			22										1	1 '	
	per circuit			UDL	UREWO		102.13	49.75						1		
2-WIRE	Unbundled COPPER LOOP															
	2-Wire Unbundled Copper Loop-Designed including manual					1	I									
			1	UCL	LICI DD	44.04	440.40	CF 20	47.04	7.44				1	1 '	
	service inquiry & facility reservation - Zone 1		1	UCL	UCLPB	11.01	112.46	65.30	47.24	7.44						
	2-Wire Unbundled Copper Loop-Designed including manual													1	1	
	service inquiry & facility reservation - Zone 2		2	UCL	UCLPB	12.73	112.46	65.30	47.24	7.44				1 '	1 '	
	2 Wire Unbundled Copper Loop-Designed including manual service															
		1	3	UCL	UCLPB	14.30	112.46	65.30	47.24	7.44				1	1 '	
	inquiry & facility reservation - Zone 3		3	UÇL	UÇLFB	14.30	112.40	05.50	41.24	7.44					<b></b>	
	2-Wire Unbundled Copper Loop-Designed without manual service													1 '	1	
	inquiry and facility reservation - Zone 1		1	UCL	UCLPW	11.01	91.46	54.30	47.24	7.44				1	1	
	2-Wire Unbundled Copper Loop-Designed without manual service														,	
	inquiry and facility reservation - Zone 2		2	UCL	UCLPW	12.73	91.46	54.30	47.24	7.44				1	1 '	
		_		OOL	OOLI W	12.75	31.40	34.00	41.Z4	7.77				<del></del>		
	2-Wire Unbundled Copper Loop-Designed without manual service													1	1 '	
	inquiry and facility reservation - Zone 3		3	UCL	UCLPW	14.30	91.46	54.30	47.24	7.44						
	Order Coordination for Unbundled Copper Loops (per loop)			UÇL	UCLMC		8.15	8.15						1	1	
	Unbundled Loop Service Rearrangement, change in loop facility,															
	per circuit			UCL	UREWO		97.23	42.48						1	1 '	
	COPPER LOOP	l	l	OOL	DIKE		31.23	42.40								
	4-Wire Copper Loop-Designed including manual service inquiry									10000				1	1	
	and facility reservation - Zone 1		1	UCL	UCL4S	17.36	135.21	88.05	51.70	9.73				1	1	
	4-Wire Copper Loop-Designed including manual service inquiry															
	and facility reservation - Zone 2		2	UCL	UCL4S	20.76	135.21	88.05	51.70	9.73				1 '	1	
		_	-	UUL	001-10	20.70	100.21	00.00	31.70	0.70						
	4-Wire Copper Loop-Designed including manual service inquiry		_											1	1	
	and facility reservation - Zone 3		3	UCL	UCL4S	28.21	135.21	88.05	51.70	9.73						
	4-Wire Copper Loop-Designed without manual service inquiry and						10.00							1	1	
	facility reservation - Zone 1		1	UCL	UCL4W	17.36	114.21	67.05	51.70	9.73				1 '	1	
	4-Wire Copper Loop-Designed without manual service inquiry and									4				-		_
			2		1101 4141	00.70	444.04	07.05	54.70	0.70				1	1 '	
	facility reservation - Zone 2			UCL	UCL4W	20.76	114.21	67.05	51.70	9.73						
	4-Wire Copper Loop-Designed without manual service inquiry and													1	1	
	facility reservation - Zone 3		3	UCL	UCL4W	28.21	114.21	67.05	51.70	9.73				<u> </u>		<u> </u>
	Order Coordination for Unbundled Copper Loops (per loop)			UCL	UCLMC		8.15	8.15								
-	Unbundled Loop Service Rearrangement, change in loop facility,						20	2.10								<b>——</b>
				LICI	UREWO		97.23	42.48						1 '	1 '	
	per circuit	-		UCL	UKEWO		91.23	42.48						<b></b> '		
				UEA, UDN, UAL,		1								1 '	1	
	Order Coordination for Specified Conversion Time (per LSR)			UHL, UDL, USL	OCOSL		18.90							1 '	1	
	ngements															
	EEL to UNE-L Retermination, per 2 Wire Unbundled Voice Loop-					l I										
		1		UEA.	UDEE		07.70	00.00						1 '	1	
-+	SL2			UEA	UREEL		87.72	36.36								<del></del>
														1 '	1	
	EEL to UNE-L Retermination, per 4 Wire Unbundled Voice Loop			UEA	UREEL		87.72	36.36						1 '	1	
	EEL to UNE-L Retermination, per 2 Wire ISDN Loop			UDN	UREEL	1	91.63	44.16	1							
-+	and the same of th	<b>-</b>					01.00	44.10						<del></del>		
				Limi			400 :-							1 '	1 '	
	EEL to UNE-L Retermination, per 4 Wire Unbundled Digital Loop			UDL	UREEL		102.13	49.75								
	EEL to UNE-L Retermination, per 4 Wire Unbundled DS1 Loop			USL	UREEL		101.09	43.05								
UNE LOOP COM																
	ANALOG VOICE GRADE LOOP - COMMINGLING			·	1											
	2-Wire Analog Voice Grade Loop - Service Level 2 w/Loop or					4.55			1,22,23					1 '	1	
	Ground Start Signaling - Zone 1		1	NTCVG	UEAL2	14.38	88.00	55.00	47.24	7.44						
				70-11												
	2-Wire Analog Voice Grade Loop - Service Level 2 w/Loop or															
	2-Wire Analog Voice Grade Loop - Service Level 2 w/Loop or Ground Start Signaling - Zone 2		2	NTCVG	UEAL2	22.85	88 00	55.00	47 24	7 44						
	2-Wire Analog Voice Grade Loop - Service Level 2 w/Loop or Ground Start Signaling - Zone 2 2-Wire Analog Voice Grade Loop - Service Level 2 w/Loop or		2	NTCVG	UEAL2	22.85	88.00	55.00	47.24	7.44						

UNBUNDLE	D NETWORK ELEMENTS - Alabama												Att: 2 Exh: A			
CATEGORY	RATE ELEMENTS	Interim	Zone	BCS	USOC			RATES(\$)			Svc Order Submitted Elec per LSR	Svc Order Submitted Manually per LSR	Incremental Charge - Manual Svc Order vs. Electronic- 1st	Incremental Charge - Manual Svc Order vs. Electronic- Add'I	Incremental Charge - Manual Svc Order vs. Electronic- Disc 1st	Incrementa Charge - Manual Sv Order vs. Electronic Disc Add'
					_	Rec	Nonrec First	urring Add'l	Nonrecurring First	Disconnect Add'I	SOMEC	SOMAN	SOMAN	Rates(\$) SOMAN	SOMAN	SOMAN
	2-Wire Analog Voice Grade Loop - Service Level 2 w/Reverse						FIIST	Addi	FIRST	Addi	SUMEC	SUMAN	SUMAN	SUMAN	SUMAN	SUMAN
	Battery Signaling - Zone 1		1	NTCVG	UEAR2	14.38	88.00	55.00	47.24	7.44						1
	2-Wire Analog Voice Grade Loop - Service Level 2 w/Reverse Battery Signaling - Zone 2		2	NTCVG	UEAR2	22.85	88.00	55.00	47.24	7.44						
	2-Wire Analog Voice Grade Loop - Service Level 2 w/Reverse								1915-0	2000						
	Battery Signaling - Zone 3 Switch-As-Is Conversion rate per UNE Loop, Single LSR, (per		3	NTCVG	UEAR2	36.14	88.00	55.00	47.24	7.44						<u> </u>
	DS0)			NTCVG	URESL		5.59	5.59								1
	Switch-As-Is Conversion rate per UNE Loop, Spreadsheet (per DS0)			NTCVG	URESP		5.59	5.59								
	Unbundled Loop Service Rearrangement, change in loop facility,				0		0.00	0.00								
	per circuit			NTCVG	UREWO		87.72	36.36								
	Loop Tagging - Service Level 2 (SL2)			NTCVG	URETL		11.21	1.10								
4-WIRE	ANALOG VOICE GRADE LOOP - COMMINGLING			Lumanua	Instruction 1											
	4-Wire Analog Voice Grade Loop - Zone 1		1	NTCVG	UEAL4	25.34	131.97	94.51	59.14	14.50						
	4-Wire Analog Voice Grade Loop - Zone 2 4-Wire Analog Voice Grade Loop - Zone 3		3	NTCVG NTCVG	UEAL4 UEAL4	38.58 60.02	131.97 131.97	94.51 94.51	59.14 59.14	14.50 14.50						<b>—</b>
	Switch-As-Is Conversion rate per UNE Loop, Single LSR, (per		3	NICVG	UEAL4	60.02	131.97	94.51	59.14	14.50						<u> </u>
	DS0)			NTCVG	URESL		5.59	5.59								
	Switch-As-Is Conversion rate per UNE Loop, Spreadsheet, (per DS0)			NTCVG	URESP		5.59	5.59								
	Unbundled Loop Service Rearrangement, change in loop facility,															
	per circuit			NTCVG	UREWO		87.72	36.36								L
4-WIRE	DS1 DIGITAL LOOP - COMMINGLING			luzona	Luciava	00 55	050 47	457.54	44.70	44.74						
	4-Wire DS1 Digital Loop - Zone 1	-	2	NTCD1 NTCD1	UŞLXX USLXX	82.55 154.18	252.47 252.47	157.54 157.54	44.70 44.70	11.71 11.71	-					<del></del>
	4-Wire DS1 Digital Loop - Zone 2 4-Wire DS1 Digital Loop - Zone 3		3	NTCD1	USLXX	314.52	252.47	157.54	44.70	11.71	1					
	Switch-As-Is Conversion rate per UNE Loop, single LSR, (per DS1)		3	NTCD1	URESL	314.32	5.59	5.59	44.70	11.71						
	Switch-As-Is Conversion rate per UNE Loop, Spreadsheet, (per DS1)			NTCD1	URESP		5.59	5.59								
	Unbundled Loop Service Rearrangement, change in loop facility, per circuit			NTCD1	UREWO		101.09	43.05								
4.MIDE	19.2, 56 OR 64 KBPS DIGITAL GRADE LOOP - COMMINGLING			INTODI	OKEWO		101.09	43.03								
4-44114	4 Wire Unbundled Digital Loop 2.4 Kbps - Zone 1		1	NTCUD	UDL2X	26.09	126.27	88.80	59.14	14.50						
	4 Wire Unbundled Digital Loop 2.4 Kbps - Zone 2		2	NTCUD	UDL2X	35.95	126.27	88.80	59.14	14.50						
	4 Wire Unbundled Digital Loop 2.4 Kbps - Zone 3			NTCUD	UDL2X	37.88	126.27	88.80		14.50						
	4 Wire Unbundled Digital Loop 4.8 Kbps - Zone 1			NTCUD	UDL4X	26.09	126.27	88.80		14.50						
	4 Wire Unbundled Digital Loop 4.8 Kbps - Zone 2		2	NTCUD	UDL4X	35.95	126.27	88.80		14.50						
	4 Wire Unbundled Digital Loop 4.8 Kbps - Zone 3		3	NTCUD	UDL4X	37.88	126.27	88.80	59.14	14.50						-
	4 Wire Unbundled Digital Loop 9.6 Kbps - Zone 1 4 Wire Unbundled Digital Loop 9.6 Kbps - Zone 2		1 2	NTCUD NTCUD	UDL9X UDL9X	26.09 35.95	126.27 126.27	88.80 88.80	59.14 59.14	14.50 14.50						
	4 Wire Unbundled Digital Loop 9.6 Kbps - Zone 3		3	NTCUD	UDL9X	37.88	126.27	88.80	59.14	14.50						
	4 Wire Unbundled Digital 19.2 Kbps - Zone 1		1	NTCUD	UDL19	26.09	126.27	88.80	59.14	14.50						
	4 Wire Unbundled Digital 19.2 Kbps - Zone 2		2	NTCUD	UDL19	35.95	126.27	88.80	59.14	14.50						
	4 Wire Unbundled Digital 19.2 Kbps - Zone 3		3	NTCUD	UDL19	37.88	126.27	88.80	59.14	14.50						
	4 Wire Unbundled Digital Loop 56 Kbps - Zone 1		1	NTCUD	UDL56	26.09	126.27	88.80	59.14	14.50						
	4 Wire Unbundled Digital Loop 56 Kbps - Zone 2		2	NTCUD	UDL56	35.95	126.27	88.80	59.14	14.50						
	4 Wire Unbundled Digital Loop 56 Kbps - Zone 3	-	3	NTCUD	UDL56	37.88	126.27	88.80	59.14	14.50						
	4 Wire Unbundled Digital Loop 64 Kbps - Zone 1 4 Wire Unbundled Digital Loop 64 Kbps - Zone 2	-	1 2	NTCUD NTCUD	UDL64 UDL64	26.09 35.95	126.27 126.27	88.80 88.80	59.14 59.14	14.50 14.50						
	4 Wire Unbundled Digital Loop 64 Kbps - Zone 2  4 Wire Unbundled Digital Loop 64 Kbps - Zone 3	-	3	NTCUD	UDL64	35.95	126.27	88.80	59.14 59.14	14.50						<u> </u>
	Switch-As-Is Conversion rate per UNE Loop, single LSR, (per		3			31.00			35.14	14.50						
	DS0) Switch-As-Is Conversion rate per UNE Loop, Spreadsheet, (per			NTCUD	URESL		5.59	5.59								
	DS0)	-	-	NTCUD	URESP		5.59	5.59								
	Unbundled Loop Service Rearrangement, change in loop facility, per circuit			NTCUD	UREWO		102.13	49.75								
	Order Coordination for Specified Conversion Time (per LSR)			NTCVG, NTCUD, NTCD1	OCOSL		18.90									1
MANUTENIANO	OF SERVICE										1					

CATEGORY   BATE BLEMENTS   Market   Zone   BCS	UNBUNDLE	D NETWORK ELEMENTS - Alabama											Att: 2 Exh: A			
Modernation   Modernation	CATEGORY	RATE ELEMENTS	Interim	Zone	BCS	USOC					Submitted Elec	Submitted Manually	Charge - Manual Svc Order vs. Electronic- 1st	Charge - Manual Svc Order vs. Electronic- Add'l	Charge - Manual Svc Order vs. Electronic-	Incrementa Charge - Manual Svo Order vs. Electronic- Disc Add'l
DOC. LEG. USL.   DOC.						Rec				SOMEC	SOMAN			SOMAN	SOMAN	
U.G., U.F.A., U.D., U.F.A., U.D., U.F.A., U.C., N.F.G., I.F.A., U.C., N.F.G., I.F.A., U.C., N.F.G., I.F.A., U.F.A.,					UDN, USL, UAL, UHL, UCL, NTCVG, NTCUD, NTCD1, U1TD1, U1TD3, U1TDX, U1TS1, U1TVX, UDF, UDFCX, UDLSX, UE3, ULDD1, ULDD3, ULDDX, ULDVX, UNC1X, UNC3X, UNCSX, UN					,,,,,,,,,,,,,,,,,,,,,,,,,,,,,,,,,,,,,,,						
Maintenance of Service Charge, Overtime, per half hour		Maintenance of Service Charge, Basic Time, per half hour			UDC, UĒA, UDL, UDN, USL, UAL, UHL, UCL, NTCVG, NTCUD, NTCD1, U1TD1, U1TD3, U1TDX, U1TS1, U1TVX, UDF, UDFCX, UDLSX, UE3, ULDD1, ULDD3, ULDDX, ULDS1, ULDVX, UNC1X, UNC3X,	MVVBT		80.00	55.00							
Unbundled Loop Modification, Removal of Load Coils - 2 Wire pair less than or equal to 18k ft, per Unbundled Loop  Unbundled Loop Modification Removal of Load Coils - 4 Wire less than or equal to 18k ft, per Unbundled Loop  Unbundled Loop Modification Removal of Bridged Tap Removal, per unbundled Loop Modification Removal of Bridged Tap Removal, per unbundled loop  Unbundled Loop Modification Removal of Bridged Tap Removal, per unbundled loop  UAL, UHL, UCL, UEA  UAL, UHL, UCL, UEA  ULMAL  UESR, UESB  ULMBT  32.41  32.41  32.41  Sub-Loop - Per Cross Box Location - CLEC Feeder Facility Set-Up  UEANL, UEF  USBSA  244.42  UEANL, UEF  USBSB  22.64  Sub-Loop - Per Building Equipment Room - CLEC Feeder Facility Set-Up Asteronary Set-Up  UEANL USBSC  177.45		Maintenance of Service Charge, Premium, per half hour			UNCVX, ULS UDC, UEA, UDL, UDN, USL, UAL, UHL, UCL, NTCVG, NTCUD, NTCD1, U1TD1, U1TD3, U1TDX, U1TS1, U1TVX, UDF, UDFCX, UDLSX, UE3, ULDD1, ULDD3, ULDDX, ULDS1, ULDVX, UNC1X, UNC3X, UNCDX, UNCSX, UNCDX, UNCSX,											
Unbundled Loop Modification, Removal of Load Coils - 2 Wire pair less than or equal to 18k ft, per Unbundled Loop Unbundled Loop Modification Removal of Load Coils - 4 Wire less than or equal to 18k ft, per Unbundled Loop Unbundled Loop Modification Removal of Load Coils - 4 Wire less than or equal to 18k ft, per Unbundled Loop Unbundled Loop Modification Removal of Bridged Tap Removal, per unbundled loop Unbundled Loop Modification Removal of Bridged Tap Removal, UEQ, UEA, UEANL, UEQ, UEA, UEANL, UEPSR, UEPSB ULMBT 32.41						Haramar III		11111								
than or equal to 18K ft, per Unbundled Loop		pair less than or equal to 18k ft. per Unbundled Loop			UEQ, UEA, UEANL,	ULM2L		0.00	0.00							
Unbundled Loop Modification Removal of Bridged Tap Removal, per unbundled loop  SUB-LOOPS  Sub-Loop Distribution  Sub-Loop - Per Cross Box Location - CLEC Feeder Facility Set-Up  Sub-Loop - Per Building Equipment Room - CLEC Feeder Facility Set-Up  Sub-Loop - Per Building Equipment Room - CLEC Feeder Facility Set-Up  Sub-Loop - Per Building Equipment Room - CLEC Feeder Facility Set-Up  Sub-Loop - Per Building Equipment Room - CLEC Feeder Facility Set-Up  Sub-Loop - Per Building Equipment Room - CLEC Feeder Facility Set-Up  Sub-Loop - Per Building Equipment Room - CLEC Feeder Facility Set-Up  Sub-Loop - Per Building Equipment Room - CLEC Feeder Facility Set-Up  UEANL USBSC  177.45					UHL, UCL. UEA	ULM4L		0.00	0.00							
Sub-Loop Distribution  Sub-Loop - Per Cross Box Location - CLEC Feeder Facility Set- Up  Sub-Loop - Per Cross Box Location - Per 25 Pair Panel Set-Up  Sub-Loop - Per Building Equipment Room - CLEC Feeder Facility Set-Up  UEANL, UEF USBSB 22.64  Sub-Loop - Per Building Equipment Room - CLEC Feeder Facility Set-Up  UEANL USBSC 177.45		Unbundled Loop Modification Removal of Bridged Tap Removal,			UAL, UHL, UCL, UEQ, UEA, UEANL,											
Sub-Loop - Per Cross Box Location - CLEC Feeder Facility Set- Up  Sub-Loop - Per Cross Box Location - Per 25 Pair Panel Set-Up  Sub-Loop - Per Building Equipment Room - CLEC Feeder Facility Set-Up  UEANL, UEF USBSB 22.64  Sub-Loop - Per Building Equipment Room - CLEC Feeder Facility Set-Up  UEANL USBSC 177.45		op Distribution					l									
Sub-Loop - Per Building Equipment Room - CLEC Feeder Facility Set-Up UEANL USBSC 177.45		Sub-Loop - Per Cross Box Location - CLEC Feeder Facility Set-			UEANL, UEF	USBSA		244.42								
Set-Up UEANL USBSC 177.45					UEANL, UEF	17-7-1		22.64								
Sub-Loop - Per Building Equipment Room - Per 25 Pair Panel Set- Up UEANL USBSD 55.15		Set-Up Sub-Loop - Per Building Equipment Room - Per 25 Pair Panel Set-														

UNBUNDLE	D NETWORK ELEMENTS - Alabama												Att: 2 Exh: A			
CATEGORY	RATE ELEMENTS	Interim	Zone	BCS	USOC			RATES(\$)			Svc Order Submitted Elec per LSR	Svc Order Submitted Manually per LSR	Incremental Charge - Manual Svc Order vs. Electronic- 1st	Incremental Charge - Manual Svc Order vs. Electronic- Add'l	Incremental Charge - Manual Svc Order vs. Electronic- Disc 1st	Increments Charge - Manual Sv Order vs. Electronic Disc Add
		_	-		-	Rec	Nonred First	Add'I	Nonrecurring First	Add'l	SOMEC	SOMAN	SOMAN	Rates(\$) SOMAN	SOMAN	SOMAN
	Sub-Loop Distribution Per 2-Wire Analog Voice Grade Loop -	1	-				riist	Add I	FIISL	Add I	SUMEC	SUMAN	SUMAN	SUMAN	SOMAN	SUMAN
	Zone 1		1	UEANL	USBN2	11.21	65.80	30.96	45.25	6.70						
	Sub-Loop Distribution Per 2-Wire Analog Voice Grade Loop -															
	Zone 2		2	UEANL	USBN2	11.94	65.80	30.96	45.25	6.70						
	Sub-Loop Distribution Per 2-Wire Analog Voice Grade Loop -			Last State		LIA COMP										
	Zone 3		3	UEANL	USBN2	16.86	65.80	30.96	45.25	6.70						
	Order Coordination for Unbundled Sub-Loops, per sub-loop pair			UEANL	USBMC		8.15	8.15								
	Sub-Loop Distribution Per 4-Wire Analog Voice Grade Loop -			UEAINL	USBNIC		0.10	0.13								
	Zone 1		1	UEANL	USBN4	8.46	79.03	44.19	49.71	9.07						
	Sub-Loop Distribution Per 4-Wire Analog Voice Grade Loop -															
	Zone 2		2	UEANL	USBN4	16.67	79.03	44.19	49.71	9.07						
	Sub-Loop Distribution Per 4-Wire Analog Voice Grade Loop		_	LIFANI	LICONIA	20.57	70.00	44.40	40.74	0.07						
	Zone 3	-	3	UEANL	USBN4	32.57	79.03	44.19	49.71	9.07						
	Order Coordination for Unbundled Sub-Loops, per sub-loop pair			UEANL	USBMC		8.15	8.15								
	Sub-Loop 2-Wire Intrabuilding Network Cable (INC)			UEANL	USBR2	2.27	53.01	18.17	45.25	6.70						
	Order Coordination for Unbundled Sub-Loops, per sub-loop pair			UEANL	USBMC		8.15	8.15								
	Sub-Loop 4-Wire Intrabuilding Network Cable (INC)			UEANL	USBR4	5.16	59.25	24.41	49.71	9.07						
	Order Coordination for Unbundled Sub-Loops, per sub-loop pair			UEANL	USBMC		8.15	8.15								
	Loop Testing - Basic 1st Half Hour			UEANL	URET1		34.16	0.00								
	Loop Testing - Basic Additional Half Hour		1	UEANL	URETA		19.85	19.85								
	2 Wire Copper Unbundled Sub-Loop Distribution - Zone 1		1	UEF	UCS2X	6.22	65.80	30.96	45.25	6.70						
	2 Wire Copper Unbundled Sub-Loop Distribution - Zone 2			UEF	UCS2X	8.76	65.80	30.96	45.25	6.70						
	2 Wire Copper Unbundled Sub-Loop Distribution - Zone 3		3	UEF	UCS2X	11.27	65.80	30.96	45.25	6.70						
							-11									
	Order Coordination for Unbundled Sub-Loops, per sub-loop pair  4 Wire Copper Unbundled Sub-Loop Distribution - Zone 1		-	UEF UEF	USBMC UCS4X	6.11	8.15 79.03	8.15 44.19	49.71	9.07						
		-	1	UEF	UCS4X	12.61	79.03	44.19	49.71	9.07						
	4 Wire Copper Unbundled Sub-Loop Distribution - Zone 2 4 Wire Copper Unbundled Sub-Loop Distribution - Zone 3		3	UEF	UCS4X	15.36	79.03	44.19	49.71	9.07						
	4 Wile Copper Cribandica Cab-Ecop Distribution - 2016 C		Ť	OL!	00047	10.00	75.00	44.15	45.71	5.01						
	Order Coordination for Unbundled Sub-Loops, per sub-loop pair			UEF	USBMC		8.15	8.15								
	Loop Tagging Service Level 1, Unbundled Copper Loop, Non-				90319											
	Designed and Distribution Subloops			UEF, UEANL	URETL		8.93	0.88								
	Loop Testing - Basic 1st Half Hour			UEF	URET1		34.16	0.00								
Umbum	Loop Testing - Basic Additional Half Hour dled Sub-Loop Modification			UEF	URETA		19.85	19.85								
Unbun	Unbundled Sub-Loop Modification - 2-W Copper Dist Load	_	1		1											
	Coil/Equip Removal per 2-W PR			UEF	ULM2X		175.78	5.10								
	Unbundled Sub-loop Modification - 4-W Copper Dist Load	1														
	Coil/Equip Removal per 4-W PR			UEF	ULM4X		175.78	5.10								
	Unbundled Loop Modification, Removal of Bridge Tap, per															
Habre	unbundled loop dled Network Terminating Wire (UNTW)			UEF	ULMBT		278.20	6.11								
Unbun	Unbundled Network Terminating Wire (UNTW) per Pair			UENTW	UENPP	0.40	30.01									
Netwo	rk Interface Device (NID)			V=141.44	PERMIT	0.40	30.01									· · · · · · · · · · · · · · · · · · ·
	Network Interface Device (NID) - 1-2 lines			UENTW	UND12		43.23	28.38								
	Network Interface Device (NID) - 1-6 lines			UENTW	UND16		63.97	49.11								
	Network Interface Device Cross Connect - 2 W			UENTW	UNDC2		5.87	5.87								
UNE OTHER	Network Interface Device Cross Connect - 4W	-		UENTW	UNDC4		5.87	5.87								
UNE OTHER,	PROVISIONING ONLY - NO RATE	-	-	UAL, UCL, UDC,												
	Unbundled Contact Name, Provisioning Only - no rate			UDL, UDN, UEA, UHL, UEANL, UEF, UEQ, UENTW, NTCVG, NTCUD, NTCD1, USL	UNECN	0.00	0.00									
	Unbundled DS1 Loop - Superframe Format Option - no rate	<del>                                     </del>		USL, NTCD1	CCOSF	0.00	0.00									
	Unbundled DS1 Loop - Expanded Superframe Format option - no	1		JOE, 141 JUI	30001		0.00									
	rate			USL, NTCD1	CCOEF		0.00									
	NID - Dispatch and Service Order for NID installation			UENTW	UNDBX	0.00	0.00									
	UNTW Circuit Establishment, Provisioning Only - No Rate	1	1	UENTW	UENCE	0.00	0.00								1	I

UNBU	NDLE	D NETWORK ELEMENTS - Alabama												Att: 2 Exh: A			
CITEO	, NOLL	D REFFORK ELEMENTO AMBUMA										Svc Order	Svc Order	Incremental	Incremental	Incremental	Incremental
CATEG	ORY	RATE ELEMENTS	Interim	Zone	BCS	usoc			RATES(\$)			Submitted Elec per LSR	Submitted Manually per LSR	Charge - Manual Svc Order vs. Electronic-	Charge - Manual Svc Order vs. Electronic-	Charge - Manual Svc Order vs. Electronic-	Charge - Manual Svo Order vs. Electronic-
														1st	Add'I	Disc 1st	Disc Add'l
							Rec	Nonred		Nonrecurring					Rates(\$)		
LOOP N	/AKE-II	P						First	Add'l	First	Add'l	SOMEC	SOMAN	SOMAN	SOMAN	SOMAN	SOMAN
2001 19	IAIL-U	Loop Makeup - Preordering Without Reservation, per working or															
		spare facility queried (Manual).			UMK	UMKLW		20.00	20.00								
		Loop Makeup - Preordering With Reservation, per spare facility queried (Manual).			UMK	UMKLP		21.00	21.00								
		Loop MakeupWith or Without Reservation, per working or spare facility queried (Mechanized)			UMK	UMKMQ		0.59	0.59								
LINE SP	PLITTIN	G (Wechanized)			OWIK	UNIKING		0.09	0.39								
	END U	SER ORDERING-CENTRAL OFFICE BASED															
$\vdash$		Line Splitting - per line activation DLEC owned splitter		-	UEPSR UEPSB	UREOS	0.61	37.01	21.19	20.02	2.22						
		Line Splitting - per line activation AT&T owned - physical Line Splitting - per line activation AT&T owned - virtual		1	UEPSR UEPSB UEPSR UEPSB	UREBV	0.61 0.61	37.01	21.19	20.02	9.83 9.83						
	END US	SER ORDERING - REMOTE SITE LINE SPLITTING			02. 01. 02. 03	OTTED	0.01	07.01	21110	20.02	0.00	-					-
		IDLED EXCHANGE ACCESS LOOP															
$\vdash$	2-WIRE	ANALOG VOICE GRADE LOOP  2 Wire Analog Voice Grade Loop-Service Level 1-Line Splitting-	1	1	ı		1 1										
		Zone 1		1	UEPSR UEPSB	UEALS	12.58	37.81	17.56	23.49	5.30						
		2 Wire Analog Voice Grade Loop-Service Level 1-Line Splitting- Zone 1		1	UEPSR UEPSB	UEABS	12.58	37.81	17.56	23.49	5.30						
		2 Wire Analog Voice Grade Loop- Service Level 1-Line Splitting- Zone 2		2	UEPSR UEPSB	UEALS	21.05	37.81	17.56	23.49	5.30						
		2 Wire Analog Voice Grade Loop- Service Level 1-Line Splitting- Zone 2		2	UEPSR UEPSB	UEABS	21.05	37.81	17.56	23.49	5.30						
		2 Wire Analog Voice Grade Loop-Service Level 1-Line Splitting- Zone 3		3	UEPSR UEPSB	UEALS	34.34	37.81	17.56	23.49	5.30						
		2 Wire Analog Voice Grade Loop-Service Level 1-Line Splitting- Zone 3		3	UEPSR UEPSB	UEABS	34.34	37.81	17.56	23.49	5.30						
	PHYSIC	CAL COLLOCATION															
		Physical Collocation-2 Wire Cross Connects (Loop) for Line Splitting			UEPSR UEPSB	PE1LS	0.03	12.30	11.80	6.03	5.44						
	VIRTU	AL COLLOCATION															
		Virtual Collocation-2 Wire Cross Connects (Loop) for Line Splitting			UEPSR UEPSB	VE1LS	0.03	12.30	11.80	6.03	5.44						
UNBUN	IDLED C	DEDICATED TRANSPORT			OLF SK OLF SB	VEILS	0.03	12.50	11.00	0.03	3.44						
		OFFICE CHANNEL - DEDICATED TRANSPORT															
		Interoffice Channel - 2-Wire Voice Grade - per mile			U1TVX	1L5XX	0.008838	40.54	07.44	40.74	0.00						
$\vdash$		Interoffice Channel - 2-Wire Voice Grade - Facility Termination Interoffice Channel - 2-Wire Voice Grade Rev Bat per mile			U1TVX U1TVX	U1TV2 1L5XX	21.13 0.008838	40.54	27.41	16.74	6.90						
		Interoffice Channel - 2-Wire VG Rev Bat Facility Termination			U1TVX	U1TR2	21.13	40.54	27.41	16.74	6.90						
		Interoffice Channel - 4-Wire Voice Grade - per mile			U1TVX	1L5XX	0.008838	10.01	27.41	10.74	0.00						
		Interoffice Channel - 4- Wire Voice Grade - Facility Termination			U1TVX	U1TV4	18.73	40.54	27.41	16.74	6.90						
		Interoffice Channel - 56 kbps - per mile			U1TDX	1L5XX	0.008838										
$\vdash$		Interoffice Channel - 56 kbps - Facility Termination Interoffice Channel - 64 kbps - per mile		-	U1TDX U1TDX	U1TD5 1L5XX	15.12 0.008838	40.54	27.41	16.74	6.90						
$\vdash$		Interoffice Channel - 64 kbps - per mile  Interoffice Channel - 64 kbps - Facility Termination		1	U1TDX	U1TD6	0.008838	40.54	27.41	16.74	6.90						<del>                                     </del>
		Interoffice Channel - DS1 - per mile			U1TD1	1L5XX	0.18										
		Interoffice Channel - DS1 - Facility Termination			U1TD1	U1TF1	60.16	89.27	81.81	16.35	14.44						
$\vdash$		Interoffice Channel - DS3 - per mile Interoffice Channel - DS3 - Facility Termination	_	-	U1TD3 U1TD3	1L5XX U1TF3	4.09 703.52	278.75	162.76	60.20	58.46						<u> </u>
$\vdash$		Interoffice Channel - DS3 - Facility Termination  Interoffice Channel - STS-1 - per mile		1	U1TS1	1L5XX	4.09	210.75	102./0	60.20	36.46						<del>                                     </del>
		Interoffice Channel - STS-1 - Facility Termination			U1TS1	U1TFS	701.37	278.75	162.76	60.20	58.46						
	UNBUN	IDLED DARK FIBER - Stand Alone or in Combination															
		Dark Fiber - Interoffice Transport, Per Four Fiber Strands, Per Route Mile Or Fraction Thereof			UDF, UDFCX	1L5DF	22.34										
		Dark Fiber - Interoffice Transport, Per Four Fiber Strands, Per Route Mile Or Fraction Thereof			UDF, UDFCX	UDF14		639.09	137.87	317.06	197.66						
		Y UNBUNDLED LOCAL LOOP															
		TS-1 UNBUNDLED LOCAL LOOP - Stand Alone		_	luco	41.65.5	0.00					_					
$\vdash$		DS3 Unbundled Local Loop - per mile DS3 Unbundled Local Loop - Facility Termination	-	+	UE3 UE3	1L5ND UE3PX	8.38 308.08	451.52	263.94	119.49	83.58						
$\vdash$		STS-1Unbundled Local Loop - per mile		1	UDLSX	1L5ND	8.38	401.02	200.94	113.49	00.00						
		STS-1 Unbundled Local Loop - Facility Termination			UDLSX	UDLS1	319.83	451.52	263.94	119.49	83.58						

UNBUNDLI	ED NETWORK ELEMENTS - Alabama												Att: 2 Exh: A			
ATEGORY	RATE ELEMENTS	Interim	Zone	BCS	usoc			RATES(\$)			Svc Order Submitted Elec per LSR	Svc Order Submitted Manually per LSR	Incremental Charge - Manual Svc Order vs. Electronic- 1st	Incremental Charge - Manual Svc Order vs. Electronic- Add'I	Incremental Charge - Manual Svc Order vs. Electronic- Disc 1st	Charge Manual Sv Order vs Electronic Disc Add
						Rec	Nonrec First	urring Add'l	Nonrecurring First	Disconnect Add'l	SOMEC	SOMAN	OSS SOMAN	Rates(\$)	SOMAN	SOMAN
NHANCED E	XTENDED LINK (EELs)						riist	Add I	First	Add I	SUMEC	SUMAN	SUMAN	SUMAN	SUMAN	SUMAN
	ork Elements Used in Combinations				_											l .
	2-Wire VG Loop (SL2) in Combination - Zone 1		1	UNCVX	UEAL2	14.38	88.00	55.00	47.24	7.44						
	2-Wire VG Loop (SL2) in Combination - Zone 2		2	UNCVX	UEAL2	22.85	88.00	55.00	47.24	7.44						
	2-Wire VG Loop (SL2) in Combination - Zone 3		3	UNCVX	UEAL2	36.14	88.00	55.00	47.24	7.44						
	4-Wire Analog Voice Grade Loop in Combination - Zone 1		1	UNCVX	UEAL4	25.34	131.97	94.51	59.14	14.50						
	4-Wire Analog Voice Grade Loop in Combination - Zone 2		2	UNCVX	UEAL4	38.58	131.97	94.51	59.14	14.50						
	4-Wire Analog Voice Grade Loop in Combination - Zone 3		3	UNCVX	UEAL4	60.02	131.97	94.51	59.14	14.50						
	2-Wire ISDN Loop in Combination - Zone 1		1	UNCNX	U1L2X	21.88	117.24	79.77	52.88	10.54						
	2-Wire ISDN Loop in Combination - Zone 2		2	UNCNX	U1L2X	32.85	117.24	79.77	52.88	10.54						
	2-Wire ISDN Loop in Combination - Zone 3		3	UNCNX	U1L2X	48.55	117.24	79.77	52.88	10.54						
	4-Wire 56Kbps Digital Grade Loop in Combination - Zone 1		1	UNCDX	UDL56	26.09	126.27	88.80	59.14	14.50						
	4-Wire 56Kbps Digital Grade Loop in Combination - Zone 2		2	UNCDX	UDL56	35.95	126.27	88.80	59.14	14.50						
	4-Wire 56Kbps Digital Grade Loop in Combination - Zone 3		3	UNCDX	UDL56	37.88	126.27	88.80	59.14	14.50						
	4-Wire 64Kbps Digital Grade Loop in Combination - Zone 1		1	UNCDX	UDL64	26.09	126.27	88.80	59.14	14.50						
	4-Wire 64Kbps Digital Grade Loop in Combination - Zone 2		2	UNCDX	UDL64	35.95	126.27	88.80	59.14	14.50						
	4-Wire 64Kbps Digital Grade Loop in Combination - Zone 3		3	UNCDX	UDL64	37.88	126.27	88.80	59.14	14.50						
	4-Wire DS1 Digital Loop in Combination - Zone 1		1	UNC1X	USLXX	82.55	252.47	157.54	44.70	11.71						
	4-Wire DS1 Digital Loop in Combination - Zone 2		2	UNC1X	USLXX	154.18	252.47	157.54	44.70	11.71						
	4-Wire DS1 Digital Loop in Combination - Zone 3		3	UNC1X	USLXX	314.52	252.47	157.54	44.70	11.71						
	DS3 Local Loop in combination - per mile			UNC3X	1L5ND	8.38										
	DS3 Local Loop in combination - Facility Termination			UNC3X	UE3PX	308.08	451.52	263.94	119.49	83.58						
	STS-1 Local Loop in combination - per mile			UNCSX	1L5ND	8.38										
	STS-1 Local Loop in combination - Facility Termination			UNCSX	UDLS1	319.83	451.52	263.94	119.49	83.58						
	Interoffice Channel in combination - 2-wire VG - per mile			UNCVX	1L5XX	0.008838										
	Interoffice Channel in combination - 2-wire VG - Facility															
	Termination			UNCVX	U1TV2	21.13	40.54	27.41	16.74	6.90						
	Interoffice Channel in combination - 4-wire VG - per mile			UNCVX	1L5XX	0.008838										
	Interoffice Channel in combination - 4-wire VG - Facility				2000											
	Termination			UNCVX	U1TV4	18.73	40.54	27.41	16.74	6.90						
	Interoffice Channel in combination - 4-wire 56 kbps - per mile			UNCDX	1L5XX	0.008838										
	Interoffice Channel in combination - 4-wire 56 kbps - Facility															
	Termination			UNCDX	U1TD5	15.12	40.54	27.41	16.74	6.90						
	Interoffice Channel in combination - 4-wire 64 kbps - per mile			UNCDX	1L5XX	0.008838										
	Interoffice Channel in combination - 4-wire 64 kbps - Facility				0.000		1000									
	Termination			UNCDX	U1TD6	15.12	40.54	27.41	16.74	6.90						
	Interoffice Channel in combination - DS1 - per mile			UNC1X	1L5XX	0.18										
	Interoffice Channel in combination - DS1 Facility Termination			UNC1X	U1TF1	60.16	89.27	81.81	16.35	14.44						
	Interoffice Channel in combination - DS3 - per mile			UNC3X	1L5XX	4.09										
	Interoffice Channel in combination - DS3 - Facility Termination			UNC3X	U1TF3	703.52	278.75	162.76	60.20	58.46						
	Interoffice Channel in combination - STS-1 - per mile			UNCSX	1L5XX	4.09										
	Interoffice Channel in combination - STS-1 Facility Termination			UNCSX	U1TFS	701.37	278.75	162.76	60.20	58.46						
	NETWORK ELEMENTS															
Option	nal Features & Functions:			luizo.	_											
	Clear Channel Canability Fidend - 1 France Cattern 1991			U1TD1, ULDD1,UNC1X	CCOEF		0.00									
	Clear Channel Capability Extended Frame Option - per DS1	- 1	_		CCOEF		0.00									
	Clear Channel Canability Comer Franco Ontion no: 504			U1TD1,	CCOSE		0.00									
	Clear Channel Capability Super FrameOption - per DS1	1	-	ULDD1,UNC1X ULDD1, U1TD1.	CCOSF	<del>                                     </del>	0.00							-		
	Clear Channel Capability (SF/ESF) Option - Subsequent Activity -				NDOOO		404.05	00.04	4.00	0.7744						
	per DS1	<del></del>	-	UNC1X, USL	NRCCC	<del>                                     </del>	184.85	23.81	1.99	0.7741				<del>                                     </del>		
	C-bit Parity Option - Subsequent Activity - per DS3	,		U1TD3, ULDD3, UE3, UNC3X	NRCC3		219.13	7.67	0.7355	0.00						
					MQ1	107.19		62.57	10.54	9.79						
	DS1/DS0 Channel System	1		UNC1X UNC3X, UNCSX	MQ1 MQ3	176.20	91.04 178.14	93.97	33.26	31.83						
	DS3/DS1Channel System  Voice Grade COCI in combination	<u> </u>	-	UNCVX	1D1VG	0.56	6.58	4.72	33.26	31.63				-		
	voice Grade COCI III combination	_	-	UNCVA	IDIVG	0.56	0.30	4.12								
	Voice Grade COCI - for 2W-SL2 & 4W Voice Grade Local Loop			UEA	1D1VG	0.56	6.58	4.72								
	Voice Grade COCI - for 2W-SL2 & 4W Voice Grade Local Loop  Voice Grade COCI - for connection to a channelized DS1 Local	_	-	UEA	IDIVG	U.Jb	0.08	4.72						-		
	Channel in the same SWC as collocation			U1TUC	1D1VG	0.56	6.58	4.72						1		
	OCU-DP COCI (2.4-64kbs) in combination	_	-	UNCDX	1D1VG	2.41	6.58	4.72								
	OCU-DP COCI (2.4-64kbs) in combination OCU-DP COCI (2.4-64kbs) - for Unbundled Digital Loop	<del>                                     </del>	-		1D1DD	2.41	6.58	4.72						-		
	OCU-DP COCI (2.4-64kbs) - for Unbundled Digital Loop OCU-DP COCI (2.4-64kbs) - for connection to a channelized DS1	-	-	UDL	טטוטו	2.41	80.0	4.72						-		
	Local Channel in the same SWC as collocation			U1TUD	1D1DD	2.41	6.58	4.72								
	2-wire ISDN COCI (BRITE) in combination	-	1	UNCNX	UC1CA	1.19	6.58	4.72								
	15-MILE IODIA COCI (DIXITE) III COMBINGROII	1		TOMONY	JUCTUA	1.19	0.08	4.12	L		L		L	1	1	L

UNBUNDLE	ED NETWORK ELEMENTS - Alabama												Att: 2 Exh: A			
ATEGORY	RATE ELEMENTS	Interim	Zone	BCS	usoc			RATES(\$)			Svc Order Submitted Elec per LSR	Svc Order Submitted Manually per LSR	Incremental Charge - Manual Svc Order vs. Electronic- 1st	Incremental Charge - Manual Svc Order vs. Electronic- Add'I	Incremental Charge - Manual Svc Order vs. Electronic- Disc 1st	Increment Charge Manual St Order vs Electroni Disc Add
						Rec	Nonrec		Nonrecurring					Rates(\$)		
	a : Japu cool (Britt) (			UBU	110101		First	Add'I	First	Add'l	SOMEC	SOMAN	SOMAN	SOMAN	SOMAN	SOMAN
	2-wire ISDN COCI (BRITE) - for a Local Loop			UDN	UC1CA	1.19	6.58	4.72								
	2-wire ISDN COCI (BRITE) - for connection to a channelized DS1 Local Channel in the same SWC as collocation			U1TUB	UC1CA	1.19	6.58	4.72								
	DS1 COCI in combination			UNC1X	UC1D1	13.47	6.58	4.72								
	DS1 COCI in combination  DS1 COCI - for Stand Alone Local Channel			ULDD1	UC1D1	13.47	6.58	4.72								
	DS1 COCI - for Stand Alone Interoffice Channel			U1TD1	UC1D1	13.47	6.58	4.72								
	DS1 COCI - for DS1 Local Loop			USL, NTCD1	UC1D1	13.47	6.58	4.72								
	DS1 COCI - for connection to a channelized DS1 Local Channel in			, , , , , , , , , , , , , , , , , , , ,												
	the same SWC as collocation			U1TUA	UC1D1	13.47	6.58	4.72								
	Wholesale - UNE, Switch-As-Is Conversion Charge			UNCVX, UNCDX, UNC1X, UNC3X, UNCSX, UDFCX, XDH1X, HFQC6, XDD2X, XDV6X, XDDFX, XDD4X, HFRST, UNCNX	UNCCC		5.59	5.59								
	The same of the control of the same of the			U1TVX, U1TDX,	0.1.000		0.00	0.00								
	Unbundled Misc Rate Element, SNE SAI, Single Network Element -			U1TD1, U1TD3,												
	Switch As Is Non-recurring Charge, per circuit (LSR)	- 1		U1TS1, UDF, UE3	URESL		5.59	5.59								
	Unbundled Misc Rate Element, SNE SAI, Single Network Element -			U1TVX, U1TDX,												
	Switch As Is Non-recurring Charge, incremental charge per circuit			U1TD1, U1TD3,												
	on a spreadsheet	i		U1TS1, UDF, UE3	URESP		5.59	5.59								
Acces	s to DCS - Customer Reconfiguration (FlexServ)															
	Customer Reconfiguration Establishment						1.48		1.84							
	DS1 DCS Termination with DS0 Switching					29.46	25.55	19.66	16.63	13.38						
	DS1 DCS Termination with DS1 Switching					9.94	18.47 25.55	12.58	12.21	8.96 13.38						
Node (	DS3 DCS Termination with DS1 Switching (SynchroNet)					105.16	25.55	19.66	16.63	13.38						
Node (	Node per month			UNCDX	UNCNT	15.77					1					
Sanzio	e Rearrangements			DIVODA	ONCIVI	13.77										
	NRC - Change in Facility Assignment per circuit Service Rearrangement	I		U1TVX, U1TDX, U1TUC, U1TUD, U1TUB, ULDVX, ULDDX, UNCVX, UNCDX, UNC1X U1TVX, U1TDX,	URETD		101.09	43.05								
	NRC - Change in Facility Assignment per circuit Project Management (added to CFA per circuit if project managed) NRC - Order Coordination Specific Time - Dedicated Transport	I		U1TUC, U1TUD, U1TUB, ULDVX, ULDDX, UNCVX, UNCDX, UNC1X UNC1X, UNC3X	URETB OCOSR		3.16 18.93	3.16 18.93								
OMMINGLING		<del>'</del>		UNUIA, UNUSA	JUUSK		10.83	10.93								<del>                                     </del>
	Commingling Authorization ingled (UNE part of single bandwidth circuit)			UNCVX, UNCDX, UNC1X, UNC3X, UNC5X, U1TD1, U1TD3, U1TS1, UE3, UDLSX, U1TVX, U1TDX, U1TUB, ULDVX, ULDD1, ULDD3, ULDS1	CMGAU	0.00	0.00	0.00	0.00	0.00						
- Commi	Commingled VG COCI			XDV2X	1D1VG	0.56	6.58	4.72								
	Commingled VC CCCI			XDV6X	1D1DD	1.19	6.58	4.72								
	Commingled ISDN COCI			XDD4X	UC1CA	2.41	6.58	4.72								
	Commingled 2-wire VG Interoffice Channel			XDV2X	U1TV2	21.13	40.54	27.41	16.74	6.90						
	Commingled 4-wire VG Interoffice Channel			XDV6X	U1TV4	18.73	40.54	27.41	16.74	6.90						
	Commingled 56kbps Interoffice Channel			XDD4X	U1TD5	15.12	40.54	27.41	16.74	6.90						
	Commingled 64kbps Interoffice Channel			XDD4X	U1TD6	15.12	40.54	27.41	16.74	6.90						
1				XDV2X, XDV6X,												
	Commingled VG/DS0 Interoffice Channel Mileage			XDD4X	1L5XX	0.008838										
	Commingled 2-wire Local Loop Zone 1			XDV2X	UEAL2	14.38	88.00	55.00	47.24	7.44						
	Commingled 2-wire Local Loop Zone 2		2	XDV2X	UEAL2	22.85	88.00	55.00	47.24	7.44						
	Commingled 2-wire Local Loop Zone 3			XDV2X	UEAL2	36.14	88.00	55.00	47.24	7.44						

JNBUNDLE	ED NETWORK ELEMENTS - Alabama												Att: 2 Exh: A			
ATEGORY	RATE ELEMENTS	Interim	Zone	BCS	usoc			RATES(\$)				Svc Order Submitted Manually per LSR	Incremental Charge - Manual Svc Order vs. Electronic- 1st	Incremental Charge - Manual Svc Order vs. Electronic- Add'l	Incremental Charge - Manual Svc Order vs. Electronic- Disc 1st	Increment Charge Manual St Order vs Electroni Disc Add
						Rec	Nonrec		Nonrecurring D					Rates(\$)		
							First	Add'I	First	Add'l	SOMEC	SOMAN	SOMAN	SOMAN	SOMAN	SOMAN
	Commingled 4-wire Local Loop Zone 1		1	XDV6X	UEAL4	25.34	131.97	94.51	59.14	14.50						
	Commingled 4-wire Local Loop Zone 2		2	XDV6X	UEAL4	38.58	131.97	94.51	59.14	14.50						
	Commingled 4-wire Local Loop Zone 3		3	XDV6X	UEAL4	60.02	131.97	94.51	59.14	14.50						
	Commingled 56kbps Local Loop Zone 1		1	XDD4X	UDL56	26.09	126.27	88.80	59.14	14.50						
	Commingled 56kbps Local Loop Zone 2		2	XDD4X	UDL56	35.95	126.27	88.80	59.14	14.50						
	Commingled 56kbps Local Loop Zone 3		3	XDD4X	UDL56	37.88	126.27	88.80	59.14	14.50						
	Commingled 64kbps Local Loop Zone 1		1	XDD4X	UDL64	26.09	126.27	88.80	59.14	14.50						
	Commingled 64kbps Local Loop Zone 2		2	XDD4X	UDL64	35.95	126.27	88.80	59.14	14.50						
	Commingled 64kbps Local Loop Zone 3		3	XDD4X	UDL64	37.88	126.27	88.80	59.14	14.50						
	Commingled ISDN Local Loop Zone 1		1	XDD4X	U1L2X	21.88	117.24	79.77	52.88	10.54						
	Commingled ISDN Local Loop Zone 2		2	XDD4X	U1L2X	32.85	117.24	79.77	52.88	10.54						
	Commingled ISDN Local Loop Zone 3		3	XDD4X	U1L2X	48.55	117.24	79.77	52.88	10.54						
	Commingled DS1 COCI			XDH1X	UC1D1	13.47	6.58	4.72								
	Commingled DS1 Interoffice Channel			XDH1X	U1TF1	60.16	89.27	81.81	16.35	14.44						
	Commingled DS1 Interoffice Channel Mileage			XDH1X	1L5XX	0.18										
	Commingled DS1/DS0 Channel System			XDH1X	MQ1	107.19	91.04	62.57	10.54	9.79						
	Commingled DS1 Local Loop Zone 1		1	XDH1X	USLXX	82.55	252.47	157.54	44.70	11.71						
	Commingled DS1 Local Loop Zone 2		2	XDH1X	USLXX	154.18	252.47	157.54	44.70	11.71						
	Commingled DS1 Local Loop Zone 3		3	XDH1X	USLXX	314.52	252.47	157.54	44.70	11.71						
	Commingled DS3 Local Loop			HFQC6	UE3PX	308.08	451.52	263.94	119.49	83.58						
	Commingled DS3/STS-1 Local Loop Mileage			HFQC6, HFRST	1L5ND	8.38										
	Commingled STS-1 Local Loop			HFRST	UDLS1	319.83	451.52	263.94	119.49	83.58						
	Commingled DS3/DS1 Channel System			HFQC6	MQ3	176.20	178.14	93.97	33.26	31.83						
	Commingled DS3 Interoffice Channel			HFQC6	U1TF3	703.52	278.75	162.76	60.20	58.46						
	Commingled DS3 Interoffice Channel Mileage			HFQC6	1L5XX	4.09										
	Commingled STS-1Interoffice Channel			HFRST	U1TFS	701.37	278.75	162.76	60.20	58.46						
	Commingled STS-1Interoffice Channel Mileage			HFRST	1L5XX	4.09										
	Commingled Dark Fiber - Interoffice Transport, Per Four Fiber															
	Strands, Per Route Mile Or Fraction Thereof			HEQDL	1L5DF	22.34										
	Commingled Dark Fiber - Interoffice Transport, Per Four Fiber															
	Strands, Per Route Mile Or Fraction Thereof			HEQDL	UDF14		639.09	137.87	317.06	197.66						
	UNE to Commingled Conversion Tracking			XDH1X, HFQC6	CMGUN	0.00	0.00	0.00	0.00	0.00						
	SPA to Commingled Conversion Tracking			XDH1X, HFQC6	CMGSP	0.00	0.00	0.00	0.00	0.00						
NP Query Ser																
	LNP Charge Per query					0.000757										
	LNP Service Establishment Manual						12.52		11.51							
	LNP Service Provisioning with Point Code Establishment						593.49	303.20	268.93	197.74						
11 PBX LOCA																
911 PE	BX LOCATE DATABASE CAPABILITY															
	Service Establishment per CLEC per End User Account			9PBDC	9PBEU		1,813.00									
	Changes to TN Range or Customer Profile			9PBDC	9PBTN		181.44									
	Per Telephone Number (Monthly)			9PBDC	9PBMM	0.07										
	Change Company (Service Provider) ID			9PBDC	9PBPC		532.60									
	PBX Locate Service Support per CLEC (Monthit)			9PBDC	9PBMR	181.33										
	Service Order Charge			9PBDC	9PBSC		15.66		4							
911 PE	BX LOCATE TRANSPORT COMPONENT		-													
See At																
							I									
Make. I	Rates displaying an "I" in Interim column are interim as a result of			- malan							1					$\overline{}$

UNBUNDLE	ED NETWORK ELEMENTS - Alabama												Attachmen	t: 2 Exh. B		
CATEGORY	RATE ELEMENTS	Interi m	Zone	BCS	USOC			RATES (\$)				Submitted	Incremental Charge - Manual Svc Order vs. Electronic- 1st	Incremental Charge - Manual Svc Order vs. Electronic- Add'l	Charge -	Charge -
						Rec		curring		g Disconnect	001150	001111		Rates (\$)	001111	001111
					-		First	Add'l	First	Add'l	SOMEC	SOMAN	SOMAN	SOMAN	SOMAN	SOMAN
IINRIINDI ED	EXCHANGE ACCESS LOOP															
	E HIGH BIT RATE DIGITAL SUBSCRIBER LINE (HDSL) COMPA	TIRLE I	LOOP		1											
	2 Wire Unbundled HDSL Loop including manual service inquiry	T	T													
	& facility reservation - Zone 1		1	UHL	UHL2X	10.05										
	2 Wire Unbundled HDSL Loop including manual service inquiry															
	& facility reservation - Zone 2		2	UHL	UHL2X	11.70										
	2 Wire Unbundled HDSL Loop including manual service inquiry		_													
	& facility reservation - Zone 3  2 Wire Unbundled HDSL Loop without manual service inquiry		3	UHL	UHL2X	13.16										
	and facility reservation - Zone 1		1	UHL	UHL2W	10.05										
	2 Wire Unbundled HDSL Loop without manual service inquiry			OTIL	OTTLEVY	10.00										<del>                                     </del>
	and facility reservation - Zone 2		2	UHL	UHL2W	11.70										
	2 Wire Unbundled HDSL Loop without manual service inquiry															
	and facility reservation - Zone 3		3	UHL	UHL2W	13.16										
4-WIF	E HIGH BIT RATE DIGITAL SUBSCRIBER LINE (HDSL) COMPA	TIBLE I	LOOP													
	4 Wire Unbundled HDSL Loop including manual service inquiry															
	and facility reservation - Zone 1		1	UHL	UHL4X	16.04										
	4-Wire Unbundled HDSL Loop including manual service inquiry and facility reservation - Zone 2		2	UHL	UHL4X	17.89										
	4-Wire Unbundled HDSL Loop including manual service inquiry			UNL	UHL4A	17.09			+							
	and facility reservation - Zone 3		3	UHL	UHL4X	17.54										
	4-Wire Unbundled HDSL Loop without manual service inquiry		Ť	02	OTTE IX	17.01										1
	and facility reservation - Zone 1		1	UHL	UHL4W	16.04										
	4-Wire Unbundled HDSL Loop without manual service inquiry			Taxania (		100										
	and facility reservation - Zone 2		2	UHL	UHL4W	17.89										
	4-Wire Unbundled HDSL Loop without manual service inquiry					1										
4 1000	and facility reservation - Zone 3		3	UHL	UHL4W	17.54										
4-11	4-Wire DS1 Digital Loop - Zone 1		1	USL	USLXX	94.93										-
	4-Wire DS1 Digital Loop - Zone 1			USL	USLXX	177.31										
	4-Wire DS1 Digital Loop - Zone 3			USL	USLXX	361.70										<del>                                     </del>
HIGH CAPAC	ITY UNBUNDLED LOCAL LOOP		T .	002	00201	001170										
	High Capacity Unbundled Local Loop - DS3 - Per Mile per															
	month			UE3	1L5ND	9.64										
	High Capacity Unbundled Local Loop - DS3 - Facility			Promise I	25-miles-											
	Termination per month			UE3	UE3PX	308.98										
	High Capacity Unbundled Local Loop - STS-1 - Per Mile per			LIDLEY	41 END	0.01										
	month High Capacity Unbundled Local Loop - STS-1 - Facility	-	-	UDLSX	1L5ND	9.64			+	+						+
[ ]	Termination per month			UDLSX	UDLS1	367.80										
UNBUNDLED	DEDICATED TRANSPORT			ODLOX	ODLOT	507.00										
	ROFFICE CHANNEL - DEDICATED TRANSPORT															1
	Interoffice Channel - Dedicated Channel - DS1 - Per Mile per			4												
	month			U1TD1	1L5XX	0.21										
	Interoffice Channel - Dedicated Tranport - DS1 - Facility			12.												
	Termination			U1TD1	U1TF1	69.18			1							<b>_</b>
	Interoffice Channel - Dedicated Transport - DS3 - Per Mile per			U1TD3	1L5XX	4.70										
	month Interoffice Channel - Dedicated Transport - DS3 - Facility		-	01103	ILSXX	4.70										-
	Termination per month			U1TD3	U1TF3	809.05										
<del>                                     </del>	Interoffice Channel - Dedicated Transport - STS-1 - Per Mile per			01100	01113	009.03			+	1						
	month			U1TS1	1L5XX	4.70										
	Interoffice Channel - Dedicated Transport - STS-1 - Facility								1							
	Termination			U1TS1	U1TFS	806.58										
UNBU	NDLED DARK FIBER - Stand Alone or in Combination															
	Dark Fiber - Interoffice Transport, Per Four Fiber Strands, Per			LIDE LIDEOX	41.50=											
ENHANCES	Route Mile Or Fraction Thereof	-	-	UDF, UDFCX	1L5DF	25.69		-	+	1						<b>├</b>
ENHANCED	XTENDED LINK (EELs)															

Version: 2Q07 Standard ICA 04/26/07

NBUNDLED NETWORK ELEMENTS - Alabama												Attachmen	t: 2 Exh. B		
ATEGORY RATE ELEMENTS	Interi m	Zone	BCS	usoc			RATES (\$)				Submitted	Incremental Charge - Manual Svc Order vs. Electronic- 1st	Charge -	Charge -	Charge -
					12/11	Nonre	curring	Nonrecurrin	g Disconnect			oss	Rates (\$)		
					Rec	First	Add'l	First	Add'l	SOMEC	SOMAN	SOMAN	SOMAN	SOMAN	SOMAN
NOTE: The monthly recurring and non-recurring charges below will	apply a	nd the	Switch-As-Is Char	ge will not ap	oly for UNE com	binations pro	visioned as '	Ordinarily Con	bined' Networ	k Elements.					
NOTE: The monthly recurring and the Switch-As-Is Charge and not	the non	-recurr	ing charges below	will apply for	UNE combination	ons provision	ed as ' Curren	tly Combined'	Network Eleme	ents.					
EXTENDED 4-WIRE DS1 DIGITAL EXTENDED LOOP WITH DEDICAT	ED DS1	INTER	ROFFICE TRANSPO	DRT											
4-Wire DS1 Digital Loop in Combination - Zone 1		1	UNC1X	USLXX	94.93										
4-Wire DS1 Digital Loop in Combination - Zone 2		2	UNC1X	USLXX	177.31										
4-Wire DS1 Digital Loop in Combination - Zone 3		3	UNC1X	USLXX	361.70										
Interoffice Transport - Dedicated - DS1 combination - Per Mile per month			UNC1X	1L5XX	0.21										
Interoffice Transport - Dedicated - DS1 combination - Facility Termination per month			UNC1X	U1TF1	69.18										
EXTENDED DS3 DIGITAL EXTENDED LOOP WITH DEDICATED DS3	INTER	DEFICE		01111	00.10										
DS3 Local Loop in combination - per mile per month	III.		UNC3X	1L5ND	9.54										
DS3 Local Loop in combination - Facility Termination per month			UNC3X	UE3PX	355.33										
Interoffice Transport - Dedicated - DS3 - Per Mile per month			UNC3X	1L5XX	4.70										
Interoffice Transport - Dedicated - DS3 combination - Facility Termination per month			UNC3X	U1TF3	809.05										
EXTENDED STS-1 DIGITAL EXTENDED LOOP WITH DEDICATED ST	S-1 INT	EROFE	ICE TRANSPORT												İ
STS-1 Local Loop in combination - per mile per month	T	1	UNCSX	1L5ND	9.54			İ							
STS-1 Local Loop in combination - Facility Termination per month			UNCSX	UDLS1	367.80										
Interoffice Transport - Dedicated - STS-1 combination - per mile per month			UNCSX	1L5XX	4.70										
Interoffice Transport - Dedicated - STS-1 combination - Facility Termination per month			UNCSX	U1TFS	806.58										

Version: 2Q07 Standard ICA 04/26/07

Submitted Submitted Charge - C	LOCAL INT	ERCONNECTION - Alabama												Att: 3 Exh: A			
No.   Peter   Add   Peter   Add   Peter   Add   Peter   Add   Peter   Add   Peter   Add   SOMAN   SO	ATEGORY	RATE ELEMENTS	Interim	Zone	BCS	usoc			RATES(\$)			Submitted Elec	Submitted Manually	Charge - Manual Svc Order vs. Electronic-	Charge - Manual Svc Order vs. Electronic-	Charge - Manual Svc Order vs. Electronic-	Increment Charge - Manual Sv Order vs. Electronic Disc Add
Column   Transport   American							Rec					COMEO	COMAN			004444	COMAN
NOTICE 18th case a role action to the Particle have agreed to bill and believe for the relement pursuant to the forms and conditions in Allachemet 3.								First	Addi	First	Addi	SUMEC	SUMAN	SUMAN	SUMAN	SUMAN	SUMAN
Transfer Service (1997)   Transfer (1997)   Tr																	
Tracer   Southern   Particip Particip   Particip Particip   Particip Particip   Particip Particip   Particip Particip   Particip Particip Particip   Particip Parti			ınd keep	for the	at element pursuant t	to the terms a	and conditions in	Attachment 3.									
Multiple Transferm Guillang per MOD   Goodes to Initial under	TAND		_			_	0.000400061										
0.00000000000000000000000000000000000	_						U.UUU496UDK										
Transfer temenday Change, part MCUF   Collocation							0.000498										ĺ
*This charge is applicable to vijo to transit traffic and it applied in addition to applicable well-bring and/or interseconcention charges.  **TRINK CHAMPS.** Size Services per DSD**    Destination Frank Size Services per DSD**   Destination Frank Size Services per Services																	
TRIBUTE CHANGE   Control		Tandem Intermediary Charge, per MOU* (E:6/30/2010)															
Presidention Trust (Silo Service) per DSID			n to app	licable	switching and/or into	erconnection	charges.										
Institution Trace State Service - part DSD	TRUN			_	loup	ITDD01/		04.50	0.40								1
Declarate Far Office Trank Post Service per DS0**																	
Decidented End Office Trans Part Services per DSS**							0.00	21.50	0.12								
Desicated Tanden Tark Port Servicege DS9"   OHD   TOWOP   0.00																	
- This rate element is recovered on a per MOU basis and is included in the End Office Switching and Tandem Switching, per MOU under Switching and Tandem Swi																	
COMMON TRANSPORT (Sharked)		Dedicated Tandem Trunk Port Service-per DS1**			OH1 OH1MS	TDW1P	0.00										
Common Tampon - Per Mils, Per MOU   0.000002248			the End	Office	Switching and Tand	dem Switchin	g, per MOU rate	elements									
Common Transport - Facilities Termination Per MOU	COMM																1
DEAL NETROPINECTION (DEDICATED TRANSPORT)																	-
NTEROFFICE CHANNEL - DEDICATED TRANSPORT   Interoffice Charmel - Delicated Transport - 2-Wine Voice Grade - Per Mile per morth   Interoffice Charmel - Delicated Transport - 2-Wine Voice Grade - Per Mile per morth   Interoffice Charmel - Delicated Transport - 56 kbps - per mile per morth   Interoffice Charmel - Delicated Transport - 56 kbps - per mile per morth   Interoffice Charmel - Delicated Transport - 56 kbps - per mile per morth   Interoffice Charmel - Delicated Transport - 56 kbps - Per mile per morth   Interoffice Charmel - Delicated Transport - 64 kbps - Facility   OHM   ILSNK   0.08838   Mile   Interoffice Charmel - Delicated Transport - 64 kbps - Facility   OHM   ILSNK   0.08838   Mile   Interoffice Charmel - Delicated Transport - 64 kbps - Facility   OHM   ILSNK   0.08838   Mile   Interoffice Charmel - Delicated Transport - 64 kbps - Facility   OHM   ILSNK   0.08838   Mile	OCAL INTER						0.0003224bk										
Interoffice Charmel - Dedicated Transport - 2-Wire Volce Grade - OHM 1LSNF 0.08838																	<u> </u>
Per Mile per morth   OHM	INTER			Г	1	T		I									
Interoffice Charmel - Dedicated Transport - 2 Wilw Voice Grades   OHM					ОНМ	1L5NF	0.008838										ĺ
Interorfice Canner4 - Dedicated Transport - 56 kbps - per mile per morth																	
month   month   month   memorities Charmel - Dedicated Transport - 56 kbps - Facility   DHM					ОНМ	1L5NF	21.13	40.54	27.41	16.74	6.90						
Interoffice Charmel - Dedicated Transport - 56 k/ps - Facility   OHM																	
Termination per morth					ОНМ	1L5NK	0.008838										1
Interoffice Channel - Dedicated Transport - 64 kbps - per mile per					OUM	41 55112	45.40	40.54	07.44	40.74	0.00						ĺ
month	_				OHM	ILDINK	15.12	40.54	27.41	10.74	6.90						<u> </u>
Interoffice Channel - Dedicated Transport - 64 kbps - Facility   OHM					ОНМ	1L5NK	0.008838										ĺ
Interoffice Charmel - Dedicated Charmel - DS1 - Per Mile per		Interoffice Channel - Dedicated Transport - 64 kbps - Facility				120.111											
month					ОНМ	1L5NK	15.12	40.54	27.41	16.74	6.90						
Interoffice Channel - Dedicated Tranport - DS1 - Facility Termination per month		Interoffice Channel - Dedicated Channel - DS1 - Per Mile per			Contraction of the second	Local Co.											
Termination per month					OH1, OH1MS	1L5NL	0.18										
Interoffice Charnel - Dedicated Transport - DS3 - Per Mile per																	
month	_				OH1, OH1MS	1L5NL	60.16	89.27	81.81	16.35	14.44						<del>                                     </del>
Interoffice Channel - Dedicated Transport - DS3 - Facility					OH3 OH3MS	11 5NM	4.00			-							ĺ
Termination per month					Orio, Orioleio	ILOIVI	4.00										
Local Channel - Dedicated - 2-Wire Voice Grade per month					OH3, OH3MS	1L5NM	703.52	278.75	162.76	60.20	58.46						
Local Channel - Dedicated - 4-Wire Voice Grade per month	LOCA	CHANNEL - DEDICATED TRANSPORT															
Local Channel - Dedicated - DS1 per month																	
Local Channel - Dedicated - DS3 Facility Termination per month   OH3   TEFHJ   416.54   451.52   263.94   119.49   83.58																	
Local Channel - Dedicated - DS1 per month	_	Local Channel - Dedicated - DS1 per month			OH1	TEFHG	35.76	177.47	153.72	22.19	15.26						
Local Channel - Dedicated - DS1 per month		Local Channel - Dedicated - DS3 Equility Termination now month			OH3	TEEHI	446 64	AE4 E2	262.04	110.40	92 F0						1
Local Channel - Dedicated - DS1 per month	LOCAL				U113	LIELLIA	410.54	401.02	203.94	119.49	03.38						
Local Channel - Dedicated - DS3 per month	LOOM				OH1MS	TEFHG	0.00	0.00									
MULTIPLEXERS																	
DS3 to DS1 Channel System per month	MULTI	PLEXERS						•									
DS3 Interface Unit (DS1 COCI) per month																	
Notes: If no rate is identified in the contract, the rates, terms, and conditions for the specific service or function will be as set forth in applicable BellSouth tariff.    IGNALING (CCST)										33.26	31.63						<b>——</b>
IGNALING (CCS7)	A1 . 4.		Man - f	u Ala													<u> </u>
NOTE:"bk" beside a rate indicates that the parties have agreed to bill and keep for that element pursuant to the terms and conditions in Attachment 3.    CCS7 Signaling Termination, Per STP Port			ILIONS TO	r tne s	pecific service or fun	iction will be a	s set torth in ap	piicabie BeilSoi	utn tarm.								
CCS7 Signaling Termination, Per STP Port   UDB   PT8SX   130.83			nd keen	for the	t element pursuant to	o the terms a	nd conditions in	Attachment 3									
CCS7 Signaling Usage, Per TCAP Message         0.0000569           CCS7 Signaling Connection, Per DS1 level link (A link)         UDB         TPP6A         15.46         35.53         35.53         16.44         16.44	1.0.2																
CCS7 Signaling Connection, Per DS1 level link (A link) UDB TPP6A 15.46 35.53 35.53 16.44 16.44		CCS7 Signaling Usage, Per TCAP Message			144					2000	_ 20000						
CCS7 Signaling Connection, Per DS3 level link (A link)   UDB   TPP9A   15.46   35.53   35.53   16.44   16.44		CCS7 Signaling Connection, Per DS1 level link (A link)															
		CCS7 Signaling Connection, Per DS3 level link (A link)			UDB	TPP9A	15.46	35.53	35.53	16.44	16.44						

LOCAL INT	ERCONNECTION - Alabama												Att: 3 Exh: A			
CATEGORY	RATE ELEMENTS	Interim	Zone	BCS	usoc			RATES(\$)				Svc Order Submitted Manually per LSR		Charge -	Incremental Charge - Manual Svc Order vs. Electronic- Disc 1st	Incremental Charge - Manual Svc Order vs. Electronic- Disc Add'l
						D	Nonrecu	urring	Nonrecurring Di	isconnect			oss	Rates(\$)		
						Rec	First	Add'I	First	Add'l	SOMEC	SOMAN	SOMAN	SOMAN	SOMAN	SOMAN
	CCS7 Signaling Connection, Per DS1 level link (B link) (also known as D link)			UDB	TPP6B	15.46	35.53	35.53	16.44	16.44						
	CCS7 Signaling Connection, Per DS3 level link (B link) (also known as D link)			JDB	ТРР9В	15.46	35.53	35.53	16.44	16.44						
	CCS7 Signaling Usage, Per ISUP Message					0.0000142bk										
	CCS7 Signaling Usage Surrogate, per link per LATA			JDB	STU56	650.33bk										
	CCS7 Signaling Point Code, per Originating Point Code Establishment or Change, per STP affected			JDB	CCAPO		29.01	29.01	35.57	35.57						
	CCS7 Signaling Connection, Switched access service, interface groups, transmissiom paths 6 DS1 level path with bit stream signaling		1	JDB	TPP6X	15.46	35.53	35.53	16.44	16.44						
	CCS7 Signaling Connection, Switched access service, interface groups, transmissiom paths 9 DS3 level path with bit stream signaling		1	UDB	TPP9X	15.46	35.53	35.53	16.44	16.44						

OLLOCAT	ION - Alabama												Att: 4 Exh: B			
ATEGORY	RATE ELEMENTS	Interim	Zone	BCS	usoc			RATES(\$)			Svc Order Submitted Elec per LSR		Incremental Charge - Manual Svc Order vs. Electronic- 1st	Incremental Charge - Manual Svc Order vs. Electronic- Add'I	Incremental Charge - Manual Svc Order vs. Electronic- Disc 1st	Incremen Charge Manual S Order vs Electroni Disc Add
						_	Nonre	currina	Nonrecurring	Disconnect			oss	Rates(\$)		<u> </u>
						Rec	First	Add'l	First	Add'l	SOMEC	SOMAN	SOMAN	SOMAN	SOMAN	SOMAN
LIVOICAL COL	LOCATION		-													-
HYSICAL COL Applica																ı
	Physical Collocation - Initial Application Fee			CLO	PE1BA		1,879.48		0.51							
	Physical Collocation - Subsequent Application Fee			CLO	PE1CA		1,566.60		0.51							
	Physical Collocation - Co-Carrier Cross Connects/Direct Connect,			200												
	Application Fee, per application		_	CLO	PE1DT		584.22									
	Physical Collocation Administrative Only - Application Fee			CLO	PE1BL		742.15		4.04							-
	Physical Collocation - Application Cost, Simple Augment Physical Collocation - Application Cost, Minor Augment		-	CLO	PE1KS PE1KM		594.41 833.47		1.21 1.21							<del></del>
	Physical Collocation - Application Cost, Intermediate Augment			CLO	PE1K1		1,058.00		1.21							
	Physical Collocation - Application Cost - Major Augment			CLO	PE1KJ		2,410.00		1.21							
Space I	Preparation				•		,									
	Physical Collocation - Floor Space, per sq feet			CLO	PE1PJ	3.22										
	Physical Collocation - Space Enclosure, welded wire, first 50 square feet			CLO	PE1BX	140.99										
	Physical Collocation - Space enclosure, welded wire, first 100 square feet			CLO	PE1BW	156.33										
	Physical Collocation - Space enclosure, welded wire, each additional 50 square feet			CLO	PE1CW	15.34										
	Physical Collocation - Space Preparation - C.O. Modification per square ft.			CLO	PE1SK	1.96										
	Physical Collocation - Space Preparation, Common Systems Modifications-Cageless, per square foot			CLO	PE1SL	2.62										
	Physical Collocation - Space Preparation - Common Systems Modifications-Caged, per cage			CLO	PE1SM	88.86										
	Physical Collocation - Space Preparation - Firm Order Processing			CLO	PE1SJ		600.71									
	Physical Collocation - Space Availability Report, per Central Office Requested			CLO	PE1SR		1,075.17									
Power	Di		_													
	Physical Collocation - Power, -48V DC Power - per Fused Amp Requested			CLO	PE1PL	7.83										
	Physical Collocation - Power, 120V AC Power, Single Phase, per Breaker Amp			CLO	PE1FB	4.91										
	Physical Collocation - Power, 240V AC Power, Single Phase, per Breaker Amp			CLO	PE1FD	9.84										
	Physical Collocation - Power, 120V AC Power, Three Phase, per Breaker Amp			CLO	PE1FE	14.74										
	Physical Collocation - Power, 277V AC Power, Three Phase, per Breaker Amp			CLO	PE1FG	34.06										<u> </u>
Cross (	Connects (Cross Connects, Co-Carrier Cross Connects, and Pol	τs)	_	UEANL.UEQ.		· · · · · ·										
				UNCNX, UEA, UCL, UAL, UHL, UDN,												
	Physical Collocation - 2-wire cross-connect, loop, provisioning			UNCVX UEA, UHL, UNCVX,	PE1P2	0.03	12.30	11.80	6.03	5.44						
	Physical Collocation - 4-wire cross-connect, loop, provisioning			UNCDX, UCL, UDL	PE1P4	0.05	12.39	11.87	6.39	5.73						
	Physical Collocation -DS1 Cross-Connect for Physical			WDS1L, WDS1S, UXTD1, ULDD1, USLEL, UNLD1, U1TD1, UNC1X, UEPSR, UEPSB, UEPSE, UEPSP, USL, UEPEX,												
	Collocation, provisioning			UEPDX UE3, U1TD3,	PE1P1	1.11	22.03	15.93	6.40	5.79						_
	Physical Collocation - DS3 Cross-Connect, provisioning			UXTD3, UXTS1, UNC3X, UNCSX, ULDD3, U1TS1, ULDS1, UNLD3, UEPEX, UEPDX, UEPSE, UEPSB, UEPSE, UEPSP	PE1P3	14.16	20.89	15.20	7.38	5.92						

OLLOCAT	ION - Alabama												Att: 4 Exh: B			
TEGORY	RATE ELEMENTS	Interim	Zone	BCS	USOC			RATES(\$)				Svc Order Submitted Manually per LSR	Incremental Charge - Manual Svc Order vs. Electronic- 1st	Incremental Charge - Manual Svc Order vs. Electronic- Add'I	Incremental Charge - Manual Svc Order vs. Electronic- Disc 1st	Increment Charge Manual St Order vs Electroni Disc Add
						Rec	Nonrec First	urring Add'l	Nonrecurring First	Disconnect Add'I	SOMEC	SOMAN	OSS SOMAN	Rates(\$) SOMAN	SOMAN	SOMAN
_				CLO, ULDO3,	+		FIISL	Add I	rirst	Add I	SUMEC	SUMAN	SOWIAN	SUMAN	SUNIAN	SUMAN
	Physical Collocation - 2-Fiber Cross-Connect			ULD12, ULD48, U1TO3, U1T12, U1T48, UDLO3, UDL12, UDF ULD03, ULD12, ULD48, U1TO3, U1T12, U1T48,	PE1F2	2.81	20.89	15.20	7.38	5.92						
	Physical Collocation - 4-Fiber Cross-Connect			UDLO3, UDL12, UDF, UDFCX	PE1F4	4.99	25.55	19.86	9.71	8.25						
	Physical Collocation - 4-Fiber Cross-Connect			UDF, UDFCX	PE IF4	4.99	25.55	19.00	9.71	0.20						
	Physical Collocation - Co-Carrier Cross Connects/Direct Connect - Fiber Cable Support Structure, per linear foot, per Cable.			CLO	PE1ES	0.0011										
	Physical Collocation - Co-Carrier Cross Connect/Direct Connect -															
	Copper/Coax Cable Support Structure, per linear foot, per cable.			CLO	PE1DS	0.0016										
				UEPSR, UEPSP, UEPSE, UEPSB,												
	Physical Collocation 2-Wire Cross Connect, Port			UEPSX, UEP2C	PE1R2	0.03	12.30	11.80	6.03	5.44					_	
	Physical Collocation 4-Wire Cross Connect, Port			UEPEX, UEPDD	PE1R4	0.05	12.39	11.87	6.39	5.73						
Securi																
	Physical Collocation - Security Escort for Basic Time - normally scheduled work, per half hour			CLO	PE1BT		16.93	10.73								
	Physical Collocation - Security Escort for Overtime - outside of normally scheduled working hours on a scheduled work day, per half hour			CLO	PE1OT		22.05	13.86								
	Physical Collocation - Security Escort for Premium Time - outside of scheduled work day, per half hour			CLO	PE1PT		27.17	16.98								
	Physical Collocation - Security Access System - Security System per Central Office			CLO	PE1AX	45.70	21.11	10.50								
	Physical Collocation -Security Access System - New Card Activation, per Card Activation (First), per State			CLO	PE1A1	0.05	27.79									
	Physical Collocation-Security Access System-Administrative			01.0	PE1AA		7.70									
	Change, existing Access Card, per Request, per State, per Card Physical Collocation - Security Access System - Replace Lost or			CLO	PETAA		7.79									
	Stolen Card, per Card			CLO	PE1AR		22.78									
	Physical Collocation - Security Access - Initial Key, per Key			CLO	PE1AK		13.10									
	Physical Collocation - Security Access - Key, Replace Lost or															
054	Stolen Key, per Key			CLO	PE1AL		13.10									
CFA	Physical Collocation - CFA Information Resend Request, per															
	premises, per arrangement, per request	17		CLO	PE1C9		77.56									
Cable I	Records - Note: The rates in the First & Additional columns will a	ctually l	e billed			respectively										
	Physical Collocation - Cable Records, per request			CLO	PE1CR		759.29	3 488.11	133.00							
	Physical Collocation, Cable Records, VG/DS0 Cable, per cable record (maximum 3600 records)			CLO	PE1CD		326.92		189.12							
	Physical Collocation, Cable Records, VG/DS0 Cable, per each 100 pair			CLO	PE1CO		4.81		5.90							
	Physical Collocation, Cable Records, DS1, per T1 TIE			CLO	PE1C1		2.25		2.76							<del></del>
	Physical Collocation, Cable Records, DS3, per T3 TIE			CLO	PE1C3		7.88		9.66							
	Physical Collocation - Cable Records, Fiber Cable, per cable record (maximum 99 records)			CLO	PE1CB		84.49		77.13							
	Physical Collocation, Cable Records, CAT5/RJ45			CLO	PE1C5		2.25		2.76							
Virtual	to Physical			1												
	Physical Collocation - Virtual to Physical Collocation Relocation, per Voice Grade Circuit			CLO	PE1BV		33.00									
	Physical Collocation - Virtual to Physical Collocation Relocation, per DSO Circuit			CLO	PE1BO		33.00									
	Physical Collocation - Virtual to Physical Collocation Relocation, per DS1 Circuit			CLO	PE1B1		52.00									
	Physical Collocation - Virtual to Physical Collocation Relocation, per DS3 Circuit			CLO	PE1B3		52.00									

OLLOCA	ΓΙΟΝ - Alabama												Att: 4 Exh: B			
ATEGORY	RATE ELEMENTS	Interim	Zone	BCS	USOC			RATES(\$)			Svc Order Submitted Elec per LSR		Incremental Charge - Manual Svc Order vs. Electronic- 1st	Incremental Charge - Manual Svc Order vs. Electronic- Add'I	Incremental Charge - Manual Svc Order vs. Electronic- Disc 1st	Increment Charge Manual St Order vs Electroni Disc Add
						Rec	Nonre		Nonrecurring					Rates(\$)		
							First	Add'l	First	Add'l	SOMEC	SOMAN	SOMAN	SOMAN	SOMAN	SOMAN
	Physical Collocation - Virtual to Physical Collocation In-Place, Per Voice Grade Circuit			CLO	PE1BR		22.44									
	Physical Collocation Virtual to Physical Collocation In-Place, Per DSO Circuit			CLO	PE1BP		22.44									
	Physical Collocation - Virtual to Physical Collocation In-Place, Per DS1 Circuit			CLO	PE1BS		32.62									
	Physical Collocation - Virtual to Physical Collocation In-Place, per DS3 Circuit			CLO	PE1BE		32.62									
Entrai	nce Cable															
	Physical Collocation - Fiber Cable Installation, Pricing, non- recurring charge, per Entrance Cable			CLO	PE1BD		859.71		22.49							
	Physical Collocation - Fiber Cable Support Structure, per Entrance Cable			CLO	PE1PM	17.11										
	Physical Collocation - Fiber Entrance Cable Installation, per Fiber			CLO	PE1ED		3.87									
IRTUAL COL	LOCATION															
Applic	ation															•
	Virtual Collocation - Application Fee			AMTFS	EAF		1,205.26		0.51							
	Virtual Collocation - Co-Carrier Cross Connects/Direct Connect,			.50	12/2											
	Application Fee, per application  Virtual Collocation Administrative Only - Application Fee			AMTFS AMTFS	VE1CA VE1AF		584.22 742.15									
Space	Preparation				•				•							
_	Virtual Collocation - Floor Space, per sq. ft.			AMTFS	ESPVX	3.22										
Powe	Virtual Collocation - Power, per fused amp		_	AMTFS	ESPAX	7.83										1
Cross	Connects (Cross Connects, Co-Carrier Cross Connects, and Po	rte)		AMIFS	ESPAX	7.83										
	Virtual Collocation - 2-wire cross-connect, loop, provisioning			UEANL, UEA, UDN, UAL, UHL, UCL, UEQ, UNCVX, UNCDX, UNCNX UEA, UHL, UCL,	UEAC2	0.03	12.30	11.80	6.03	5.44						
	Virtual Collocation - 4-wire cross-connect, loop, provisioning			UDL, UNCVX, UNCDX	UEAC4	0.05	12.39	11.87	6.39	5.73						
	Virtual collocation - Special Access & UNE, cross-connect per DS1			ULR, UXTD1, UNC1X, ULDD1, U1TD1, USLEL, UNLD1, USL, UEPEX, UEPDX	CNC1X	1.11	22.03	15.93		5.79						
	Virtual collocation - Special Access & UNE, cross-connect per DS3			USL, UE3, U1TD3, UXTS1, UXTD3, UNC3X, UNCSX, ULDD3, U1TS1, ULDS1, UDLSX, UNLD3, XDEST	CND3X	14.16	20.89	15.20	7.38	5.92						
	Virtual Collocation - 2-Fiber Cross Connects			UDL12, UDLO3, U1T48, U1T12, U1TO3, ULDO3, ULD12, ULD48, UDI	F CNC2F	2.84	20.89	15.20	7.38	5.92						
	Virtual Collocation - 4-Fiber Cross Connects			UDL12, UDLO3, U1T48, U1T12, U1TO3, ULDO3, ULD12, ULD48, UDI	F CNC4F	5.69	25.55	19.86	9.71	8.25						
	Virtual Collocation - Co-Carrier Cross Connects/Direct Connect - Fiber Cable Support Structure, per linear foot, per cable			AMTFS	VE1CB	0.0011										
	Virtual Collocation - Co-Carrier Cross Connects/Direct Connect - Copper/Coax Cable Support Structure, per linear foot, per cable			AMTFS UEPSX, UEPSB,	VE1CD	0.0016										
				UEPSE, UEPSP, UEPSR, UEP2C	VE1R2	0.03	12.30	11.80	6.03	5.44						
	Virtual Collocation 2-Wire Cross Connect, Port															

COLLOC	CATION - Alabama												Att: 4 Exh: B			
ATEGOR'		Interim	Zone	BCS	USOC			RATES(\$)			Svc Order Submitted Elec per LSR		Incremental Charge - Manual Svc Order vs. Electronic- 1st	Charge - Manual Svc Order vs. Electronic- Add'l	Incremental Charge - Manual Svc Order vs. Electronic- Disc 1st	Charge
						Rec	Nonre		Nonrecurring					Rates(\$)		
						1100	First	Add'I	First	Add'l	SOMEC	SOMAN	SOMAN	SOMAN	SOMAN	SOMAN
CF/																
	Virtual Collocation - CFA Information Resend Request, per															
	Premises, per Arrangement, per request			AMTFS	VE1QR		77.56									
Cal	able Records - Note: The rates in the First & Additional columns will	actually	be billed			spectively		0.100.11	100.00						1	
	Virtual Collocation Cable Records - per request Virtual Collocation Cable Records - VG/DS0 Cable, per cable		-	AMTFS	VE1BA		I 759.29	S 488.11	133.00							
	record			AMTFS	VE1BB		326.92		189.12							
_	Virtual Collocaiton Cable Records - VG/DS0 Cable, per each 100	_	-	AWIFS	VEIBB		320.92		109.12							+
	pair			AMTES	VE1BC		4.81		5.90							
	Virtual Collocation Cable Records - DS1, per T1TIE	_	1	AMTFS	VE1BD		2.25		2.76							+
	Virtual Collocation Cable Records - DS3, per T3TIE			AMTFS	VE1BE		7.88		9.66							
	Virtual Collocation Cable Records - Fiber Cable, per 99 fiber															
	records			AMTFS	VE1BF		84.49		77.13							
	Virtual Collocation Cable Records - CAT 5/RJ45			AMTFS	VE1B5		2.25		2.76							
Sec	ecurity															
	Virtual collocation - Security escort, basic time, normally schedule	d														
	work hours			AMTFS	SPTBX		16.93	10.73								
	Virtual collocation - Security escort, overtime, outside of normally			estroid.												
	scheduled work hours on a normal working day			AMTFS	SPTOX		22.05	13.86								
	Virtual collocation - Security escort, premium time, outside of a															
	scheduled work day			AMTFS	SPTPX		27.17	16.98								
Mai	aintenance	_		LAUTEO	lorn. V		07.00	10 70								
_	Virtual collocation - Maintenance in CO - Basic, per half hour	_	-	AMTF\$	CTRLX		27.93	10.73								
	Notice and the state of the sta			AMTFS	SPTOM		20.47	40.00								
_	Virtual collocation - Maintenance in CO - Overtime, per half hour		-	AMIFS	SPIOM		36.47	13.86								
	Virtual collocation - Maintenance in CO - Premium per half hour			AMTFS	SPTPM		45.02	16.98								
Ent	ntrance Cable		1	AWITTO	SFIFIN		45.02	10.56								
	Virtual Collocation - Cable Installation Charge, per cable		1	AMTFS	ESPCX		859.71		22.49							T
	Virtual Collocation - Cable Support Structure, per cable		1	AMTFS	ESPSX	14.97	000.71		22.10							+
OLLOCAT	ATION IN THE REMOTE SITE															
	nysical Remote Site Collocation	'														
	Physical Collocation in the Remote Site - Application Fee			CLORS	PE1RA		307.70		168.22							
	Cabinet Space in the Remote Site per Bay/ Rack			CLORS	PE1RB	201.42										
				F110												
	Physical Collocation in the Remote Site - Security Access - Key			CLORS	PE1RD		13.10									
	Physical Collocation in the Remote Site - Space Availability Repo	ort														
	per Premises Requested			CLORS	PE1SR		115.87									
	Physical Collocation in the Remote Site - Remote Site CLLI Code	9														
	Request, per CLLI Code Requested			CLORS	PE1RE		37.56									
	Remote Site DLEC Data (BRSDD), per Compact Disk, per CO		_	CLORS	PE1RR		233.38									
_	Power, DC Power Provisioning (Alabama Only ICB Rate)		-													-
	Physical Collocation - Security Escort for Basic Time - normally			OL ODO	DEADT		40.00	40.70								
	scheduled work, per half hour		-	CLORS	PE1BT		16.93	10.73								+
	Physical Collocation - Security Escort for Overtime - outside of normally scheduled working hours on a scheduled work day, per															
	half hour			CLORS	PE1OT		22.05	13.86								
_	Physical Collocation - Security Escort for Premium Time - outside		1	CLORS	FEIOI		22.00	13.00								
	of scheduled work day, per half hour	3		CLORS	PE1PT		27.17	16.98								
Δdi	diacent Remote Site Collocation		1	CLORO	JE LIET		21.11	10.36	l							
Auj	Remote Site-Adjacent Collocation-Application Fee		1	CLORS	PE1RU		755.62	755.62								Т
		1		-20110			700.02	700.02								1
	Remote Site-Adjacent Collocation - Real Estate, per square foot			CLORS	PE1RT	0.134										
																1
	Remote Site-Adjacent Collocation - AC Power, per breaker amp			CLORS	PE1RS	6.27										
NO	OTE: If Security Escort and/or Add'l Engineering Fees become nece	ssary for	adjace				e appropriate ra	ates.								
	rtual Remote Site Collocation															
	Virtual Collocation in the Remote Site - Application Fee			VE1RS	VE1RB		307.70	307.70	168.22	168.22						
					100000											
	Virtual Collocation in the Remote Site - Per Bay/Rack of Space		1	VE1RS	VE1RC	201.42										1
	Virtual Collocation in the Remote Site - Space Availability Report						1									
	per Premises requested	1	1	VE1RS	VE1RR		115.87	115.87								
	Virtual Collocation in the Remote Site - Remote Site CLLI Code		_													

COLLOCA,	ΓΙΟΝ - Alabama												Att: 4 Exh: B			
CATEGORY	RATE ELEMENTS	Interim	Zone	BCS	USOC			RATES(\$)				Svc Order Submitted Manually per LSR	Incremental Charge - Manual Svc Order vs. Electronic- 1st	Charge -	Incremental Charge - Manual Svc Order vs. Electronic- Disc 1st	Incrementa Charge - Manual Sv Order vs. Electronic Disc Add'
						Rec	Nonreci	urring	Nonrecurring I	Disconnect			oss	Rates(\$)		
	1000-00					Rec	First	Add'I	First	Add'l	SOMEC	SOMAN	SOMAN	SOMAN	SOMAN	SOMAN
ADJACENT C	OLLOCATION						1.77									
	Adjacent Collocation - Space Charge per Sq. Ft.			CLOAC	PE1JA	0.14										
	Adjacent Collocation - Electrical Facility Charge per Linear Ft.			CLOAC	PE1JC	5.41										
	Adjacent Collocation - 2-Wire Cross-Connects			UEANL,UEQ,UEA,U CL, UAL, UHL, UDN		0.02	12.30	11.80	6.03	5.44						
	Adjacent Collocation - 4-Wire Cross-Connects		-	UEA,UHL,UDL,UCL		0.04	12.39	11.87	6.39	5.73						
	Adjacent Collocation - DS1 Cross-Connects			USL	PE1JG	1.03	22.03	15.93	6.40	5.79						
	Adjacent Collocation - DS3 Cross-Connects		_	UE3	PE1JH	13.95	20.89	15.20	7.38	5.92						
	Adjacent Collocation - 2-Fiber Cross-Connect	_	_	CLOAC	PE1JJ	2.36	20.89	15.20	7.38	5.92						
	Adjacent Collocation - 4-Fiber Cross-Connect		_	CLOAC	PE1JK	4.52	25.55	19.86	9.71	8.25						
	Adjacent Collocation - Application Fee	_		CLOAC	PE1JB		1,576.69		0.51							
	Adjacent Collocation - 120V, Single Phase Standby Power Rate per AC Breaker Amp			CLOAC	PE1JL	4.91										
	Adjacent Collocation - 240V, Single Phase Standby Power Rate per AC Breaker Amp			CLOAC	PE1JM	9.84										
	Adjacent Collocation - 120V, Three Phase Standby Power Rate per AC Breaker Amp			CLOAC	PE1JN	14.74										
	Adjacent Collocation - 277V, Three Phase Standby Power Rate per AC Breaker Amp			CLOAC	PE1JO	34.06										
	Adjacent Collocation - DC power provisioning (Alabama Only Mandate ICB)															
	Note: ICB means Individual Case Basis															

## Amendment to the Agreement Between Swiftel, LLC and

BellSouth Telecommunications, Inc. d/b/a AT&T Alabama, AT&T Florida, AT&T Georgia, AT&T Kentucky, AT&T Louisiana, AT&T Mississippi, AT&T North Carolina, AT&T South Carolina and AT&T Tennessee Dated June 28, 2007

Pursuant to this Amendment, (the "Amendment"), Swiftel, LLC (Swiftel, LLC), and BellSouth Telecommunications, Inc. d/b/a AT&T Alabama, AT&T Florida, AT&T Georgia, AT&T Kentucky, AT&T Louisiana, AT&T Mississippi, AT&T North Carolina, AT&T South Carolina and AT&T Tennessee ("AT&T"), hereinafter referred to collectively as the "Parties," hereby agree to amend that certain Interconnection Agreement between the Parties dated June 28, 2007 (Agreement) to be effective October 13, 2007 (Effective Date).

WHEREAS, AT&T and Swiftel, LLC entered into the Agreement on June 28, 2007, and;

NOW THEREFORE, in consideration of the mutual provisions contained herein and other good and valuable consideration, the receipt and sufficiency of which are hereby acknowledged, the Parties hereby covenant and agree as follows:

- 1. Add the Tandem Intermediary Charge(s) in Attachment 3, Exhibit A, of the Agreement with those reflected in Amendment Exhibit 1 for the state of Alabama, attached hereto and incorporated herein by this reference.
- 2. All of the other provisions of the Agreement, dated June 28, 2007, shall remain in full force and effect.
- 3. Either or both of the Parties are authorized to submit this Amendment to the respective state regulatory authorities for approval subject to Section 252(e) of the Federal Telecommunications Act of 1996.
- 4. In entering into this Amendment, neither Party waives, and each Party expressly reserves, any rights, remedies or arguments it may have at law or under the intervening law or regulatory change provisions in the underlying Agreement (including intervening law rights asserted by either Party via written notice predating this Amendment) with respect to any orders, decisions, legislation or proceedings and any remands thereof, which the Parties have not yet fully incorporated into this Agreement or which may be the subject of further review.

IN WITNESS WHEREOF, the Parties have executed this Amendment the day and year written below.

BellSouth Telecommunications, Inc. d/b/a AT&T Alabama, AT&T Florida, AT&T Georgia, AT&T Kentucky, AT&T Louisiana, AT&T Mississippi, AT&T North Carolina, AT&T South	Swiftel, LLC
Carolina and AT&T Tennessee	
By: Gut 9. Shr.	By: ange Watson
Name: Kristen E. Shore	Name: Angle Watson
Title: Director	Title: President
Date: 10/18/07	Date: 10-9-07

FACILITIES-BASED OCN # 596E ACNA WEL

LOCAL IN	LOCAL INTERCONNECTION - Alabama Att: 3 Exh: A															
												Svc Order	Incremental	Incremental	Incremental	Incremental
										Submitted	Submitted	Charge -	Charge -	Charge -	Charge -	
					1100011.70					Elec	Manually	Manual Svc	Manual Svc	Manual Svc	Manual Svc	
CATEGORY RATE ELEMENTS		Interim	n Zone	BCS	USOC	RATES(\$)				per LSR	per LSR	Order vs.	Order vs.	Order vs.	Order vs.	
1											Electronic-	Electronic-	Electronic-	Electronic-		
												1st	Add'I	Disc 1st	Disc Add'I	
						Rec	Nonre	ecurring Nonrecurring Disconnect				OSS Rates(\$)				
						Rec	First	Add'I	First	Add'l	SOMEC	SOMAN	SOMAN	SOMAN	SOMAN	SOMAN
LOCAL INTE	LOCAL INTERCONNECTION (CALL TRANSPORT AND TERMINATION)															
NOTE: "bk" beside a rate indicates that the Parties have agreed to bill and keep for that element pursuant to the terms and conditions in Attachment 3.																
TANDEM SWITCHING																
	Tandem Intermediary Charge, per MOU*					0.0025										

AMENDMENT/AT&T-9STATE PAGE 1 OF 2 Swiftel, LLC VERSION - 03/10/08

Amendment to the Agreement Between Swiftel, LLC and

BellSouth Telecommunications, Inc. d/b/a AT&T Alabama, AT&T Florida, AT&T Georgia, AT&T Kentucky, AT&T Louisiana, AT&T Mississippi, AT&T North Carolina, AT&T South Carolina and AT&T Tennessee Dated June 28, 2007

Pursuant to this Amendment, (the "Amendment"), Swiftel, LLC (Swiftel, LLC), and BellSouth Telecommunications, Inc. d/b/a AT&T Alabama, AT&T Florida, AT&T Georgia, AT&T Kentucky, AT&T Louisiana, AT&T Mississippi, AT&T North Carolina, AT&T South Carolina and AT&T Tennessee ("AT&T"), hereinafter referred to collectively as the "Parties," hereby agree to amend that certain Interconnection Agreement between the Parties dated June 28, 2007(Agreement) to be effective thirty (30) calendar days after the date of the last signature executing the Amendment (Effective Date).

WHEREAS, AT&T and Swiftel, LLC entered into the Agreement on June 28, 2007, and;

NOW THEREFORE, in consideration of the mutual provisions contained herein and other good and valuable consideration, the receipt and sufficiency of which are hereby acknowledged, the Parties hereby covenant and agree as follows:

The Parties agree to replace the initial Section in the General Terms and Conditions and replace with the following:

THIS AGREEMENT is made by and between BellSouth Telecommunications, Inc. d/b/a AT&T Alabama, AT&T Florida, AT&T Georgia, AT&T Kentucky, AT&T Louisiana, AT&T Mississippi, AT&T North Carolina, AT&T South Carolina and AT&T Tennessee, (AT&T), Swiftel, LLC (Swiftel), a Florida Limited Liability Company, and shall be effective on the Effective Date, as defined herein. This Agreement may refer to either AT&T or Swiftel or both as a "Party" or "Parties."

- 2. Any reference to BellSouth in the Agreement shall be deemed to mean AT&T as described in Section 1 above.
- 3. The Parties agree to delete the second Whereas clause in the General Terms and Conditions and replace with the following:
  - WHEREAS, Swiftel is or seeks to become a CLEC authorized to provide telecommunications services in the states of Florida, Alabama and Kentucky.
- 4. The Parties agree to add the Attachment 1, Resale Discounts & Rates, Attachment 2, Network Elements and Other Services Rates, and Attachment 3, Network Interconnection Rates and Attachment 4, Collocation for the state of Kentucky as Exhibit 1 attached hereto and by reference incorporated into this Amendment.

AMENDMENT/<u>AT&T-9STATE</u>
PAGE 2 OF 2
Swiftel, LLC
VERSION – 03/10/08

- 5. All of the other provisions of the Agreement, dated June 28, 2007, shall remain in full force and effect.
- Either or both of the Parties are authorized to submit this Amendment to the respective state regulatory authorities for approval subject to Section 252(e) of the Federal Telecommunications Act of 1996.
- 7. In entering into this Amendment, neither Party waives, and each Party expressly reserves, any rights, remedies or arguments it may have at law or under the intervening law or regulatory change provisions in the underlying Agreement (including intervening law rights asserted by either Party via written notice predating this Amendment) with respect to any orders, decisions, legislation or proceedings and any remands thereof, which the Parties have not yet fully incorporated into this Agreement or which may be the subject of further review.

## AMENDMENT/<u>AT&T-9STATE</u> SIGNATURE PAGE Swiftel, LLC VERSION – 03/10/08

Swiftel, LLC			BellSouth Telecommunications, Inc. d/b/a AT&T Alabama, AT&T Florida, AT&T Georgia, AT&T Kentucky, AT&T Louisiana, AT&T Mississippi, AT&T North Carolina, AT&T South Carolina and AT&T Tennessee								
Ву:	ju la	150m	Ву: 1/1/	it 9	hun						
Name:	Angre W	atson	Name: Kristen E. Shore Title: Director								
Title:	Sident										
Date:	15/08		Date: 7//	17/08							
	OCN#	ACNA		OCN#	ACNA						
ALABAMA			MISSISSIPPI	<del>OOM N</del>	ROHA						
FLORIDA			NORTH CAROLINA								
GEORGIA			SOUTH CAROLINA								
KENTUCKY			TENNESSEE								
LOUISIANA											

RESALE DISCOUNTS & RATES - Kentucky												Att: 1 Exh: D			
						Svc Order	Svc Order	Incremental	Incremental	Incremental	Increment				
										Submitted	Submitted	Charge -	Charge -	Charge -	Charge -
ACCUSATION CONTRACTOR	-0.55			usoc						Elec	Manually	Manual Svc	Manual Svc	Manual Svc	Manual Sv
CATEGORY RATE ELEMENTS	Interim	Zone	BCS				RATES(\$)			per LSR		Order vs.	Order vs.	Order vs.	Order vs.
										por zero	Po. 2011	Electronic-	Electronic-	Electronic-	Electronic
												1st	Add'I	Disc 1st	Disc Add'l
										1 1			Auu	Disc 1st	DISC Add I
					Rec	Nonrec		Nonrecurring				OSS Rates(\$)			
	$\perp$					First	Add'I	First	Add'l	SOMEC	SOMAN	SOMAN	SOMAN	SOMAN	SOMAN
RESALE APPLICABLE DISCOUNTS		-			-										
Residence %	_	+		_	16.79										
Business %	_	-		_	15.54			-							-
CSAs %	_				15.54			-							-
OPERATIONS SUPPORT SYSTEMS (OSS) - "REGIONAL RATES"	_	-		_	15.54			<b>-</b>							<del></del>
JERATIONS SUFFORT STSTEMS (OSS) - REGIONAL RATES															
NOTE: (1) CLEC should contact its contract negotiator if it prefers the	"etate er	necific" C	SS charges as on	dered by the S	tate Commission	s The OSS c	harnes current	tly contained in	this rate exhibi	are the AT.	&T "regional	" service orde	ring charges	CLEC may el	ect either the
state specific Commission ordered rates for the service ordering cha															
OSS - Electronic Service Order Charge, Per Local Service	903, 01 0		cicor tric regionar	JCI VICE GIGEII	ing charge, now	sver, occes car	not obtain a n	I I I I I I I I I I I I I I I I I I I	o regaratess i	OLLO Has	Interconne	CHOIT COILLIACI	Colubianca	Cucii oi uic s	Juico.
Request (LSR) - Resale Only				SOMEC		3.50	0.00	3.50	0.00						
OSS - Manual Service Order Charge, Per Local Service Request		1		SOIVILO		0.00	0.00	0.00	0.00						-
(LSR) - Resale Only				SOMAN		19.99	0.00	19.99	0.00						
ODUF/EODUF SERVICES	_	<del>     </del>		SOWAN		19.33	0.00	19.99	0.00						
OPTIONAL DAILY USAGE FILE (ODUF)															
ODUF: Recording, per message		П			0.0000136			1		1	1	I			
ODUF: Message Processing, per message					0.002506										
ODUF: Message Processing, per Magnetic Tape provisioned	_	-		_	35.90			<b>-</b>							-
ODUF: Data Transmission (CONNECT:DIRECT), per message	_	+		_	0.00010372			<b>-</b>							-
ENHANCED OPTIONAL DAILY USAGE FILE (EODUF)					0.00010372										
EODUF: Message Processing, per message	_	т т			0.235889			· · · · · ·		1	1			1	
SELECTIVE CALL ROUTING USING LINE CLASS CODES (SCR-LCC)	_	-			0.233009										
Selective CALL ROUTING USING LINE CLASS CODES (SCR-LCC)    Selective Routing Per Unique Line Class Code Per Request Per		+						-							+
Switch						93.53	93.53	15.58	15.58						
DIRECTORY ASSISTANCE CUSTOM BRANDING ANNOUNCEMENT via OLI	IO COETI	MADE				93.53	93.53	15.58	15.58	-					
Recording of DA Custom Branded Announcement	15 SUF 1 V	VARE				3,000.00	3.000.00	-							
Loading of DA Custom Branded Announcement per Switch per	_	-				3,000.00	3,000.00	-							
OCN  Costom Branded Anouncement per Switch per OCN						4 470 00	1,170.00								
DIRECTORY ASSISTANCE UNBRANDING via OLNS SOFTWARE	_					1,170.00	1,170.00	ļ							
						420.00	420.00								
Loading of DA per OCN (1 OCN per Order)  Loading of DA per Switch per OCN	-	+			1	16.00	16.00	-							
OPERATOR ASSISTANCE CUSTOM BRANDING ANNOUNCEMENT via OLN	e enerve	IADE				16.00	10.00								<del></del>
Recording of Custom Branded OA Announcement	3 3UF I V	MAKE		_	<del>                                     </del>	7,000.00	7,000.00	-						1	+
Loading of Custom Branded OA Announcement  Loading of Custom Branded OA Announcement per shelf/NAV p		+		_		7,000.00	7,000.00	-							+
OCN	er					500.00	500.00								
Loading of OA Custom Branded Announcement per Switch per															
OCN						1,170.00	1,170.00								
OPERATOR ASSISTANCE UNBRANDING via OLNS SOFTWARE															
Loading of OA per OCN (Regional)						1,200.00	1,200.00								

IBUNI	DLE	NETWORK ELEMENTS - Kentucky			1									Att: 2 Exh: A				₩
													Svc Order Submitted		Incremental			
												oub.mittou	oub.incroa	go	Charge -	Charge -	Charge -	
TEGOR		RATE ELEMENTS	Interim	7	BCS	usoc			RATES(\$)			Elec	Manually	Manual Svc		Manual Svc	Manual Svc	
EGUR	T.	RATE ELEMENTS	interim	Zone	BUS	USUC			KAI ES(\$)			per LSR	per LSR	Order vs.	Order vs.	Order vs.	Order vs.	
														Electronic-	Electronic-	Electronic-	Electronic-	
														1st	Add'l	Disc 1st	Disc Add'i	
								Nonrec	curring	Nonrecurring	Disconnect			oss	Rates(\$)			+
							Rec	First	Add'I	First	Add'I	SOMEC	SOMAN			SOMAN	SOMAN	+
																		$\top$
Th	e "Zo	ne" shown in the sections for stand-alone loops or loops as pa	art of a	combir	ation refers to Geogr	raphically De	averaged UNE	Zones. To view	v Geographical	ly Deaveraged	UNE Zone Desi	gnations by	Central Of	fice, refer to it	nternet Websi	te:		$\top$
		nolesale.att.com/								, ,								
ERATIC	NS S	UPPORT SYSTEMS (OSS) - "REGIONAL RATES"																+
NC	TE: (	1) CLEC should contact its contract negotiator if it prefers the	state:	specifi	c" OSS charges as or	dered by the	State Commis	sions. The OS	S charges curr	ently containe	d in this rate ex	hibit are the	AT&T "reg	ional" service	ordering char	rges. CLEC n	nay elect	+
eit	her th	e state specific Commission ordered rates for the service ord	ering ch	arges,	or CLEC may elect th	ne regional s	ervice ordering	charge, howev	er, CLEC can r	not obtain a mi	xture of the two	regardless	if CLEC ha	s a interconn	ection contrac	t established	in each of	
	e 9 sta																	
		<ol><li>Any element that can be ordered electronically will be billed</li></ol>																Т
		red electronically at present per the LOH, the listed SOMEC ra	ite in thi	s categ	jory reflects the char	ge that would	d be billed to a	CLEC once elec	ctronic ordering	g capabilities o	come on-line for	that eleme	nt. Otherwi	ise, the manua	al ordering cha	arge, SOMAN,	will be	
ар		to a CLECs bill when it submits an LSR to AT&T.																
		OSS - Electronic Service Order Charge, Per Local Service																
		Request (LSR) - UNE Only				SOMEC		3.50	0.00	3.50	0.00							4
		OSS - Manual Service Order Charge, Per Local Service Request				00111												
	<b>"0</b> 5 5	(LSR) - UNE Only		_		SOMAN		7.86	0.00	0.99	0.00			-				+
		ATE ADVANCEMENT CHARGE	alle a	- ECC	No 1 Touis Court		l l				1		L	1				+
NC	)1E:	The Expedite charge will be maintained commensurate with Be	enSouth	s FCC	No.1 I aritt, Section 5	as applicab	ie.								1		1	+
					UAL, UEANL, UCL,													1
- 1			1		UEF, UDF, UEQ,						1					1		1
			1		UDL, UENTW, UDN,						1					1		1
					UEA, UHL, ULC,											1		1
- 1			1		USL, U1T12, U1T48,											I		
					U1TD1, U1TD3,													
					U1TDX, U1TO3,													
					U1TS1, U1TVX, UC1BC, UC1BL,													
					UC1CC, UC1CL,													
					UC1DC, UC1DL, UC1EC, UC1EL.													
					UC1FC, UC1FL,													
					UC1GC, UC1GL,													
					UC1HC, UC1HL,													
					UDL12, UDL48, UDLO3, UDLSX													
					UE3, ULD12, ULD48,													
					ULDD1, ULDD3,													
					ULDDX, ULDO3,													
					ULDS1, ULDVX,													
					UNC1X, UNC3X,													
					UNCDX, UNCNX,													
					UNCSX, UNCVX, UNLD1, UNLD3.													
					UXTD1, UXTD3,													
			1		UXTS1, U1TUC,						1					1		1
		INIC Consider Change and Circuit and the Assessment (1999)	1		U1TUD, U1TUB,						1					1		1
		UNE Expedite Charge per Circuit or Line Assignable USOC, per			U1TUA,NTCVG,	SDASP		000.00										
NED 454		Day CATION CHARGE		_	NTCUD, NTCD1	SUASP		200.00			1			-				+
JEK MI		Order Modification Charge (OMC)	-					33.37	0.00	0.00	0.00			1				+
-		Order Modification Additional Dispatch Charge (OMCAD)	<b>-</b>					150.00	0.00	0.00	0.00			1				+
UNDL		CHANGE ACCESS LOOP						150.00	0.00	0.00	0.00							+
		ANALOG VOICE GRADE LOOP									•				•			+
		2-Wire Analog Voice Grade Loop - Service Level 1- Zone 1			UEANL	UEAL2	10.56	46.66	22.57	26.65	7.65							$\top$
		2-Wire Analog Voice Grade Loop - Service Level 1- Zone 2		2	UEANL	UEAL2	15.34	46.66	22.57	26.65	7.65							Т
		2-Wire Analog Voice Grade Loop - Service Level 1- Zone 3		3	UEANL	UEAL2	31.11	46.66	22.57	26.65	7.65							Т
		2-Wire Analog Voice Grade Loop - Service Level 1- Zone 1			UEANL	UEASL	10.56	46.66	22.57	26.65	7.65							Т
		2-Wire Analog Voice Grade Loop - Service Level 1- Zone 2			UEANL	UEASL	15.34	46.66	22.57	26.65	7.65							Γ
		2-Wire Analog Voice Grade Loop - Service Level 1- Zone 3			UEANL	UEASL	31.11	46.66	22.57	26.65	7.65							Γ
		Tag Loop at End User Premise			UEANL	URETL		8.93	0.88									Ι
		Loop Testing - Basic 1st Half Hour			UEANL	URET1		46.88	0.00									I
		Loop Testing - Basic Additional Half Hour			UEANL	URETA		24.16	24.16									Γ
		Manual Order Coordination for UVL-SL1s (per loop)			UEANL	UEAMC		9.00	9.00									Т
$\neg$		Order Coordination for Specified Conversion Time for UVL-SL1																T
		(per LSR)			UEANL	OCOSL		23.01	23.01									1
$\neg$		Unbundled Non-Design Voice Loop, billing for AT&T providing																$\top$
		make-up (Engineering Information - E.I.)			UEANL	UEANM		13.49	13.49		1					1		1
+		Unbundled Loop Service Rearrangement, change in loop facility,																+
		per circuit			UEANL	UREWO		15.78	8.94	26.65	7.65							
一		Bulk Migration, per 2 Wire Voice Loop-SL1			UEANL	UREPN		46.66	22.57	26.65	7.65							Т
$\neg$		Bulk Migration Order Coordination, per 2 Wire Voice Loop-SL1			UEANL	UREPM		9.00	9.00									$\top$

IDOIIDEL	D NETWORK ELEMENTS - Kentucky										Sva Cada	Sun Cade	Att: 2 Exh: A	Ingramantal	Ingramental	Ingraments!	+
regory	RATE ELEMENTS	interim	Zone	BCS	usoc			RATES(\$)			Svc Order Submitted Elec per LSR		Incremental Charge - Manual Svc Order vs. Electronic- 1st	Incremental Charge - Manual Svc Order vs. Electronic- Add'l	Incremental Charge - Manual Svc Order vs. Electronic- Disc 1st	Incremental Charge - Manual Svc Order vs. Electronic- Disc Add'i	
					+	-	Nonrec	urring	Nonrecurring	Disconnect			OSS	Rates(\$)	111-11-1	Land over the	一
						Rec	First	Add'I	First	Add'I	SOMEC	SOMAN	SOMAN		SOMAN	SOMAN	$^{\dagger}$
2-WIRE	Unbundled COPPER LOOP							1000							'		
	2-Wire Unbundled Copper Loop - Non-Designed Zone 1			UEQ	UEQ2X	10.58	44.97	20.89	25.64	6.65							_
	2 Wire Unbundled Copper Loop - Non-Designed - Zone 2			UEQ	UEQ2X	11.51	44.97	20.89	25.64	6.65							┺
	2 Wire Unbundled Copper Loop - Non-Designed - Zone 3		3	UEQ	UEQ2X	13.19	44.97	20.89	25.64	6.65							
	Tag Loop at End User Premise			UEQ	URETL		8.93	0.88									
	Loop Testing - Basic 1st Half Hour			UEQ	URET1		46.88	0.00									_
	Loop Testing - Basic Additional Half Hour			UEQ	URETA		24.16	24.16									
	Manual Order Coordination 2 Wire Unbundled Copper Loop - Non- Designed (per loop)			UEQ	USBMC		9.00	9.00									
	Unbundled Copper Loop - Non-Design, billing for AT&T providing make-up (Engineering Information - E.I.)			UEQ	UEQMU		13.49	13.49									L
	Unbundled Loop Service Rearrangement, change in loop facility,			UEO	LIDEMO		44.67	7 10	05.01	0.0=							
-	per circuit	$\vdash$		UEQ	UREWO		14.27 44.97	7.43	25.64	6.65	_						+
	Bulk Migration, per 2 Wire UCL-ND Bulk Migration Order Coordination, per 2 Wire UCL-ND	$\vdash$		UEQ	UREPM			20.89	25.64	6.65							+
STINDS ED E	XCHANGE ACCESS LOOP	$\vdash$		UEU	UKEPM		9.00	9.00									 +
ONDLED E	ANALOG VOICE GRADE LOOP									l							+
Z-WIRE	2-Wire Analog Voice Grade Loop - Service Level 2 w/Loop or																+
			1	UEA	UEAL2	12.67	134.89	81.87	73.65	14.88							
+	Ground Start Signaling - Zone 1  2-Wire Analog Voice Grade Loop - Service Level 2 w/Loop or	$\vdash$	- 1	OLA	UEALZ	12.0/	134.89	81.87	73.65	14.88							+
	Ground Start Signaling - Zone 2  2-Wire Analog Voice Grade Loop - Service Level 2 w/Loop or Service Level 2 w/Loop or		2	UEA	UEAL2	17.45	134.89	81.87	73.65	14.88							$\perp$
	2-Wire Analog Voice Grade Loop - Service Level 2 W/Loop or Ground Start Signaling - Zone 3 2-Wire Analog Voice Grade Loop - Service Level 2 w/Reverse		3	UEA	UEAL2	33.22	134.89	81.87	73.65	14.88							
	2-Wire Analog Voice Grade Loop - Service Level 2 w/Reverse Battery Signaling - Zone 1 2-Wire Analog Voice Grade Loop - Service Level 2 w/Reverse		1	UEA	UEAR2	12.67	134.89	81.87	73.65	14.88							Ļ
	Battery Signaling - Zone 2 2-Wire Analog Voice Grade Loop - Service Level 2 w/Reverse		2	UEA	UEAR2	17.45	134.89	81.87	73.65	14.88							L
	Switch-As-is Conversion rate per UNE Loop, Single LSR, (per		3	UEA	UEAR2	33.22	134.89	81.87	73.65	14.88							L
	DS0) Switch-As-is Conversion rate per UNE Loop, Spreadsheet, (per			UEA	URESL		24.96	3.52									_
	DS0) Unbundled Loop Service Rearrangement, change in loop facility,			UEA	URESP		26.44	5.01									$\perp$
	per circuit			UEA	UREWO		87.72	36.36									
	Loop Tagging - Service Level 2 (SL2)			UEA	URETL		11.21	1.10									+
	Bulk Migration, per 2 Wire Voice Loop-SL2			UEA	UREPN		134.89	81.87									$\vdash$
	Bulk Migration Order Coordination, per 2 Wire Voice Loop-SL2			UEA	UREPM		0.00	0.00									-
4-WIRE	ANALOG VOICE GRADE LOOP									•							T
	4-Wire Analog Voice Grade Loop - Zone 1		1	UEA	UEAL4	29.26	164.11	112.36	78.91	18.66							$\top$
	4-Wire Analog Voice Grade Loop - Zone 2		2	UEA	UEAL4	34.25	164.11	112.36	78.91	18.66							$\vdash$
	4-Wire Analog Voice Grade Loop - Zone 3			UEA	UEAL4	85.06	164.11	112.36	78.91	18.66							Г
	Switch-As-Is Conversion rate per UNE Loop, Single LSR, (per DS0)			UEA	URESL		24.96	3.52									Г
	Switch-As-is Conversion rate per UNE Loop, Spreadsheet, (per DS0)			UEA	URESP		26.44	5.01									
	Unbundled Loop Service Rearrangement, change in loop facility, per circuit			ŲEA	UREWO		87.72	36.36									
2-WIRE	ISDN DIGITAL GRADE LOOP																$\perp$
	2-Wire ISDN Digital Grade Loop - Zone 1			UDN	U1L2X	18.44	146.77	95.02	71.38	13.83							ľ
	2-Wire ISDN Digital Grade Loop - Zone 2		2	UDN	U1L2X	25.08	146.77	95.02	71.38	13.83							_
	2-Wire ISDN Digital Grade Loop - Zone 3 Unbundled Loop Service Rearrangement, change in loop facility,	$\vdash$	3	UDN	U1L2X	42.87	146.77	95.02	71.38	13.83							+
2-WIRE	per circuit  ASYMMETRICAL DIGITAL SUBSCRIBER LINE (ADSL) COMPAT	TIBLE LO	OP	UDN	UREWO		91.63	44.16									+
	2 Wire Unbundled ADSL Loop including manual service inquiry &																$\top$
	facility reservation - Zone 1 2 Wire Unbundled ADSL Loop including manual service inquiry &		1	UAL	UAL2X	10.82	141.98	79.73	69.02	11.47							$\vdash$
+	facility reservation - Zone 2 2 Wire Unbundled ADSL Loop including manual service inquiry &		2	UAL	UAL2X	11.79	141.98	79.73	69.02	11.47							$\vdash$
	facility reservation - Zone 3 2 Wire Unbundled ADSL Loop without manual service inquiry &		3	UAL	UAL2X	12.87	141.98	79.73	69.02	11.47							$\vdash$
-	facility reservaton - Zone 1  2 Wire Unbundled ADSL Loop without manual service inquiry &		1	UAL	UAL2W	10.82	121.18	69.00	69.09	11.54							$\vdash$
	facility reservaton - Zone 2 2 Wire Unbundled ADSL Loop without manual service inquiry &			UAL	UAL2W	11.79	121.18	69.00	69.09	11.54							$\vdash$
	facility reservaton - Zone 3 Unbundled Loop Service Rearrangement, change in loop facility,		3	UAL	UAL2W	12.87	121.18	69.00	69.09	11.54							+
	per circuit HIGH BIT RATE DIGITAL SUBSCRIBER LINE (HDSL) COMPATI			UAL	UREWO		86.20	40.40									1

INBUNDLE	D NETWORK ELEMENTS - Kentucky												Att: 2 Exh: A				$\perp$
ATEGORY	RATE ELEMENTS	Interim	Zone	BCS	usoc		22.0	RATES(\$)			Svc Order Submitted Elec per LSR		Incremental Charge - Manual Svc Order vs. Electronic- 1st	Charge - Manual Svc Order vs. Electronic- Add'l	Incremental Charge - Manual Svc Order vs. Electronic- Disc 1st	Incremental Charge - Manual Svc Order vs. Electronic- Disc Add'i	
						Rec	Nonrec		Nonrecurring		001150	0011111		Rates(\$)	0011111		₩
	2 Wire Unbundled HDSL Loop including manual service inquiry &				-		First	Add'I	First	Add'I	SOMEC	SOMAN	SOMAN	SOMAN	SOMAN	SOMAN	+
	facility reservation - Zone 1		1	UHL	UHL2X	8.75	151.54	89.29	69.09	11.54							
	2 Wire Unbundled HDSL Loop including manual service inquiry &							0	00.00								+
	facility reservation - Zone 2		2	UHL	UHL2X	9.56	151.54	89.29	69.09	11.54							$\perp$
	2 Wire Unbundled HDSL Loop including manual service inquiry &								13454								
	facility reservation - Zone 3  2 Wire Unbundled HDSL Loop without manual service inquiry and		3	UHL	UHL2X	10.61	151.54	89.29	69.09	11.54							+
	facility reservation - Zone 1		1	UHL	UHL2W	8.75	130.74	78.56	69.09	11.54							
	2 Wire Unbundled HDSL Loop without manual service inquiry and			CO. III	-51M-					0.745							$\top$
	facility reservation - Zone 2		2	UHL	UHL2W	9.56	130.74	78.56	69.09	11.54							╙
	2 Wire Unbundled HDSL Loop without manual service inquiry and		3		1 11 11 0044	40.04	100.71	70.50	00.00	44.54							
-	facility reservation - Zone 3 Unbundled Loop Service Rearrangement, change in loop facility,		3	UHL	UHL2W	10.61	130.74	78.56	69.09	11.54							╁
	per circuit			UHL	UREWO		86.14	40.40									
4-WIRE	HIGH BIT RATE DIGITAL SUBSCRIBER LINE (HDSL) COMPATI	BLE LO	OP														
	4 Wire Unbundled HDSL Loop including manual service inquiry and				LHH AS		/*	/**									
	facility reservation - Zone 1		1	UHL	UHL4X	13.95	185.75	123.50	74.95	14.69							+
	4-Wire Unbundled HDSL Loop including manual service inquiry and facility reservation - Zone 2		2	UHL	UHL4X	15.68	185.75	123.50	74.95	14.69							
	4-Wire Unbundled HDSL Loop including manual service inquiry and		_			10.50	100.10	120.00	14.55	1-1.00							+
	facility reservation - Zone 3		3	UHL	UHL4X	16.98	185.75	123.50	74.95	14.69							
	4-Wire Unbundled HDSL Loop without manual service inquiry and		1							4= 00							
-	facility reservation - Zone 1 4-Wire Unbundled HDSL Loop without manual service inquiry and		1	UHL	UHL4W	13.95	164.95	114.04	77.32	15.80							╀
	facility reservation - Zone 2		2	UHL	UHL4W	15.68	164.95	114.04	77.32	15.80							
	4-Wire Unbundled HDSL Loop without manual service inquiry and		_		O. I.E. T.	10.50	101.00	771.01	11.02	10.00							+
	facility reservation - Zone 3		3	UHL	UHL4W	16.98	164.95	114.04	77.32	15.80							$\perp$
	Unbundled Loop Service Rearrangement, change in loop facility,						20.44										
A WHOLE	per circuit E DS1 DIGITAL LOOP			UHL	UREWO		86.14	40.40									╀
4-vvirt	4-Wire DS1 Digital Loop - Zone 1		1	USL	USLXX	86.47	306.69	174.44	65.83	14.55							+
	4-Wire DS1 Digital Loop - Zone 2			USL	USLXX	114.10	306.69	174.44	65.83	14.55							T
	4-Wire DS1 Digital Loop - Zone 3		3	USL	USLXX	297.76	306.69	174.44	65.83	14.55							
	Switch-As-Is Conversion rate per UNE Loop, Single LSR, (per			USL	LIDEOL		04.00	0.50									
	DS1) Switch-As-Is Conversion rate per UNE Loop, Spreadsheet, (per			USL	URESL		24.96	3.52									+
	DS1)			USL	URESP		26.44	5.01									
	Unbundled Loop Service Rearrangement, change in loop facility,																$\top$
	per circuit			USL	UREWO		101.09	43.04						- 4			┸
4-WIRE	19.2, 56 OR 64 KBPS DIGITAL GRADE LOOP		1	UDL	UDL2X	27.59	457.04	400.00	70.04	18.66							╄
_	4 Wire Unbundled Digital Loop 2.4 Kbps - Zone 1 4 Wire Unbundled Digital Loop 2.4 Kbps - Zone 2			UDL	UDL2X UDL2X	32.48	157.81 157.81	106.06 106.06	78.91 78.91	18.66							+
	4 Wire Unbundled Digital Loop 2.4 Kbps - Zone 3			UDL	UDL2X	36.37	157.81	106.06	78.91	18.66							+
	4 Wire Unbundled Digital Loop 4.8 Kbps - Zone 1			UDL	UDL4X	27.59	157.81	106.06	78.91	18.66							+
	4 Wire Unbundled Digital Loop 4.8 Kbps - Zone 2			UDL	UDL4X	32.48	157.81	106.06	78.91	18.66							$\top$
	4 Wire Unbundled Digital Loop 4.8 Kbps - Zone 3		3	UDL	UDL4X	36.37	157.81	106.06	78.91	18.66							Ι
	4 Wire Unbundled Digital Loop 9.6 Kbps - Zone 1			UDL	UDL9X	27.59	157.81	106.06	78.91	18.66							$\Box$
	4 Wire Unbundled Digital Loop 9.6 Kbps - Zone 2			UDL	UDL9X	32.48	157.81	106.06	78.91	18.66							Ĺ
	4 Wire Unbundled Digital Loop 9.6 Kbps - Zone 3			UDL	UDL9X	36.37	157.81	106.06	78.91	18.66							$\perp$
	4 Wire Unbundled Digital 19.2 Kbps - Zone 1			UDL	UDL19	27.59	157.81	106.06	78.91	18.66							+
	4 Wire Unbundled Digital 19.2 Kbps - Zone 2			UDL UDL	UDL19	32.48	157.81 157.81	106.06	78.91	18.66							+
-	4 Wire Unbundled Digital 19.2 Kbps - Zone 3 4 Wire Unbundled Digital Loop 56 Kbps - Zone 1			UDL	UDL19 UDL56	36.37 27.59	157.81 157.81	106.06 106.06	78.91 78.91	18.66 18.66	<b>-</b>						+
	4 Wire Unbundled Digital Loop 56 Kbps - Zone 2			UDL	UDL56	32.48	157.81	106.06	78.91	18.66							+
	4 Wire Unbundled Digital Loop 56 Kbps - Zone 3			UDL	UDL56	36.37	157.81	106.06	78.91	18.66	l						+
	4 Wire Unbundled Digital Loop 64 Kbps - Zone 1			UDL	UDL64	27.59	157.81	106.06	78.91	18.66							+
	4 Wire Unbundled Digital Loop 64 Kbps - Zone 2			UDL	UDL64	32.48	157.81	106.06	78.91	18.66							$^{\dagger}$
	4 Wire Unbundled Digital Loop 64 Kbps - Zone 3			UDL	UDL64	36.37	157.81	106.06	78.91	18.66							Ι
	Switch-As-Is Conversion rate per UNE Loop, Single LSR, (per DS0)			UDL	URESL		24.96	3.52									
$\top$	Switch-As-Is Conversion rate per UNE Loop, Spreadsheet, (per DS0)			UDL	URESP		26.44	5.01									T
+	Unbundled Loop Service Rearrangement, change in loop facility,			ODL	UKESP		20.44	5.01									+
	per circuit			UDL	UREWO		102.13	49.75									$\perp$
2-WIRE	Unbundled COPPER LOOP																F
	2-Wire Unbundled Copper Loop-Designed including manual service		4	LICI	LICI DD	40.00	440.05	70.70	00.00	44 54							
-	inquiry & facility reservation - Zone 1  2-Wire Unbundled Copper Loop-Designed including manual service		7	UCL	UCLPB	10.82	140.95	78.70	69.09	11.54							+
																	1

	D NETWORK ELEMENTS - Kentucky										Svc Order	Svc Order	Att: 2 Exh: A Incremental	Incremental	incremental	Incremental		+
EGORY	RATE ELEMENTS	Interim	Zone	BCS	usoc			RATES(\$)			Submitted Elec per LSR		Charge - Manual Svc Order vs. Electronic- 1st	Charge - Manual Svc Order vs. Electronic- Add'l	Charge - Manual Svc Order vs. Electronic- Disc 1st	Charge - Manual Svc Order vs. Electronic- Disc Add'i		
						Rec	Nonrec		Nonrecurring	Disconnect	- Here			Rates(\$)	111, 11-1	11 - 22 - 2		士
	2 Wire Unbundled Copper Loop-Designed including manual service					Nec	First	Add'I	First	Add'l	SOMEC	SOMAN	SOMAN	SOMAN	SOMAN	SOMAN		+
	inquiry & facility reservation - Zone 3		3	UCL	UCLPB	12.87	140.95	78.70	69.09	11.54								
	2-Wire Unbundled Copper Loop-Designed without manual service																	$\top$
	inquiry and facility reservation - Zone 1		1	UCL	UCLPW	10.82	120.15	67.97	69.09	11.54								╄
	2-Wire Unbundled Copper Loop-Designed without manual service inquiry and facility reservation - Zone 2		2	UCL	UCLPW	11.79	120.15	67.97	69.09	11.54								
	2-Wire Unbundled Copper Loop-Designed without manual service					114144	144.14											
-	inquiry and facility reservation - Zone 3  Order Coordination for Unbundled Copper Loops (per loop)		3	UCL	UCLPW	12.87	120.15 9.00	67.97 9.00	69.09	11.54								╁
	Unbundled Loop Service Rearrangement, change in loop facility,			OCL	OCLIVIC		9.00	9.00										+
5	per circuit			UCL	UREWO		97.23	42.48										
4-WIRI	COPPER LOOP																	I
	4-Wire Copper Loop-Designed including manual service inquiry and facility reservation - Zone 1	1	1	UCL	UCL4S	16.92	170.31	108.06	74.95	14.69							1	
_	4-Wire Copper Loop-Designed including manual service inquiry and	1	-1	UCL	UCL45	16.92	170.31	105.06	74.95	14.69								+
	facility reservation - Zone 2		2	UCL	UCL4S	17.36	170.31	108.06	74.95	14.69								1
	4-Wire Copper Loop-Designed including manual service inquiry and	1																Г
	facility reservation - Zone 3		3	UCL	UCL4S	28.10	170.31	108.06	74.95	14.69								+
	4-Wire Copper Loop-Designed without manual service inquiry and facility reservation - Zone 1		1	UCL	UCL4W	16.92	149.52	97.33	74.95	14.69								
+	4-Wire Copper Loop-Designed without manual service inquiry and			e A	OOL-W	10.32	190.02	01.00	14.00	14.03								+
	facility reservation - Zone 2		2	UCL	UCL4W	17.36	149.52	97.33	74.95	14.69								1
	4-Wire Copper Loop-Designed without manual service inquiry and																	Г
-	facility reservation - Zone 3 Order Coordination for Unbundled Copper Loops (per loop)		3	UCL	UCL4W UCLMC	28.10	149.52 9.00	97.33 9.00	74.95	14.69								╀
	Unbundled Loop Service Rearrangement, change in loop facility,			OOL	OCLIVIC		5.00	8.00										+
	per circuit			UCL	UREWO		97.23	42.48										
				UEA, UDN, UAL,														Г
D	Order Coordination for Specified Conversion Time (per LSR)			UHL, UDL, USL	OCOSL		23.01											╀
Rearra	ngements EEL to UNE-L Retermination, per 2 Wire Unbundled Voice Loop-																	+
	SL2			UEA	UREEL		87.72	36.36										
					140000													Г
_	EEL to UNE-L Retermination, per 4 Wire Unbundled Voice Loop EEL to UNE-L Retermination, per 2 Wire ISDN Loop			UEA UDN	UREEL		87.72 91.63	36.36 44.16										╀
	ELE to GNE-E Netermination, per 2 Wife ISDN Coop			ODIV	UNEEL		51.03	44.10										+
	EEL to UNE-L Retermination, per 4 Wire Unbundled Digital Loop			UDL	UREEL		102.13	49.75										
	EEL to UNE-L Retermination, per 4 Wire Unbundled DS1 Loop			USL	UREEL		101.09	43.04										ፗ
	MMINGLING E ANALOG VOICE GRADE LOOP - COMMINGLING																	╀
Z-VVIRI	2-Wire Analog Voice Grade Loop - Service Level 2 w/Loop or																	+
	Ground Start Signaling - Zone 1		1	NTCVG	UEAL2	12.67	134.89	81.87	73.65	14.88								
	2-Wire Analog Voice Grade Loop - Service Level 2 w/Loop or			CIP. OF CIP.	LCOLUMN T	133700			2.00									Г
	Ground Start Signaling - Zone 2	-	2	NTCVG	UEAL2	17.45	134.89	81.87	73.65	14.88								+
	2-Wire Analog Voice Grade Loop - Service Level 2 w/Loop or Ground Start Signaling - Zone 3		3	NTCVG	UEAL2	33.22	134.89	81.87	73.65	14.88								
	2-Wire Analog Voice Grade Loop - Service Level 2 w/Reverse		-			33.ZZ	104.00	01.01	, 5.05	,4.00								T
	Battery Signaling - Zone 1		1	NTCVG	UEAR2	12.67	134.89	81.87	73.65	14.88								$\perp$
	2-Wire Analog Voice Grade Loop - Service Level 2 w/Reverse		_	NECVIC	LIEADO	47.45	404.00	04.0	70.0-	44.00								
+	Battery Signaling - Zone 2  2-Wire Analog Voice Grade Loop - Service Level 2 w/Reverse	_	2	NTCVG	UEAR2	17.45	134.89	81.87	73.65	14.88								+
	Battery Signaling - Zone 3		3	NTCVG	UEAR2	33.22	134.89	81.87	73.65	14.88								
	Switch-As-Is Conversion rate per UNE Loop, Single LSR, (per																	T
	DS0)			NTCVG	URESL		24.96	3.52										$\perp$
	Switch-As-Is Conversion rate per UNE Loop, Spreadsheet, (per DS0)			NTCVG	URESP		26.44	5.01										
+	Unbundled Loop Service Rearrangement, change in loop facility,				UNLOF	-	20.44	5.01										+
	per circuit			NTCVG	UREWO		87.72	36.36										L
	Loop Tagging - Service Level 2 (SL2)			NTCVG	URETL		11.21	1.10										F
4-WIRI	ANALOG VOICE GRADE LOOP - COMMINGLING  4-Wire Analog Voice Grade Loop - Zone 1		4	NTCVG	UEAL4	29.26	164.11	112.36	78.91	18.66								+
1	4-Wire Analog Voice Grade Loop - Zone 1  4-Wire Analog Voice Grade Loop - Zone 2			NTCVG	UEAL4	34.25	164.11	112.36	78.91	18.66								+
	4-Wire Analog Voice Grade Loop - Zone 3			NTCVG	UEAL4	85.06	164.11	112.36	78.91	18.66								İ
	Switch-As-Is Conversion rate per UNE Loop, Single LSR, (per																	Г
-	DS0)			NTCVG	URESL		24.96	3.52										+
	Switch-As-Is Conversion rate per UNE Loop, Spreadsheet, (per DS0)			NTCVG	URESP		26.44	5.01										
+	Unbundled Loop Service Rearrangement, change in loop facility,				OILLOI		20.44	0.01										+
	per circuit	1		NTCVG	UREWO		87.72	36.36			I							

ATEGORY RATE ELEMENTS Interim Zone BCS USOC RATES(\$)  Submitted Electric per LSR  Nonrecurring Disconnect	Nonrecurring	Nonrecurring Disconnect   First   Add'1   SOMEC   SOMAN		
A-Wire DS1 Digital Loop - Zone 1	First Add'I First Add'I SOMEC  47 306.69 174.44 65.83 14.55  10 306.69 174.44 65.83 14.55  76 306.69 174.44 65.83 14.55  24.96 3.52  26.44 5.01  101.09 43.04	First Add'I SOMEC SOMAN  65.83 14.55  65.83 14.55  65.83 14.55  65.83 14.55  65.83 14.55  65.83 14.55  65.83 14.55  65.83 14.55  65.83 14.55  65.83 14.55  65.83 14.55  65.83 14.55  65.83 14.55  65.83 14.55  65.83 14.55  65.83 14.55  66.83 14.66  78.91 18.66	d Charge - Charge - Charge - Manual Svc Manual Svc Manual Svc	- Charge - tvc Manual Svc s. Order vs. tic- Electronic-
### AWR DST Digital Loop - Zone 1 ### AWR DST Digital Loop - Zone 2 ### AWR DST Digital Loop - Zone 3 ### AWR DST Digital Loop - Zone 2 ### AWR DST Digital Loop - Zone 2 ### AWR DST Digital Loop - Zone 2 ### AWR DST Digital Loop - Zone 2 ### AWR DST Digital Loop - Zone 2 ### AWR DST Digital Loop - Zone 2 ### AWR DST Digital Loop - Zone 2 ### AWR DST Digital Loop - Zone 2 ### AWR DST Digital Loop - Zone 2 ### AWR DST Digital Loop - Zone 2 ### AWR DST Digital Loop - Zone 2 ### AWR DST Digital Loop - Zone 2 ### AWR DST Digital Loop - Zone 2 ### AWR DST Digital Loop - Zone 2 ### AWR DST Digital Loop - Zone 2 ### AWR DST Digital Loop - Zone 2 ### AWR DST Digital Loop - Zone 3 ### AWR DST Digital Loop - Zone 3 ### AWR DST DIGITAL - Zone 3 ### AWR DST DIGITAL - Zone 3 ### AWR DST DIGITAL - Zone 3 ### AWR DST DIGITAL - Zone 3 ### AWR DST DIGITAL - Zone 3 ### AWR DST DIGITAL - Zone 3 ### AWR DST DIGITAL - Zone 3 ### AWR DST DIGITAL - Zone 3 ### AWR DST DIGITAL - Zone 3 ### AWR DST DIGIT	.47   306.69   174.44   65.83   14.55   .76   306.69   174.44   65.83   14.55   .76   306.69   174.44   65.83   14.55   .24.96   3.52   .26.44   5.01   .101.09   43.04   .59   157.81   106.06   78.91   18.66   .37   157.81   106.06   78.91   18.66   .37   157.81   106.06   78.91   18.66   .39   157.81   106.06   78.91   18.66   .31   157.81   106.06   78.91   18.66   .32   157.81   106.06   78.91   18.66   .33   157.81   106.06   78.91   18.66   .34   157.81   106.06   78.91   18.66   .37   157.81   106.06   78.91   18.66   .38   157.81   106.06   78.91   18.66   .48   157.81   106.06   78.91   18.66   .59   157.81   106.06   78.91   18.66   .59   157.81   106.06   78.91   18.66   .59   157.81   106.06   78.91   18.66   .59   157.81   106.06   78.91   18.66   .37   157.81   106.06   78.91   18.66   .38   157.81   106.06   78.91   18.66   .39   157.81   106.06   78.91   18.66   .30   157.81   106.06   78.91   18.66   .31   157.81   106.06   78.91   18.66   .32   157.81   106.06   78.91   18.66   .33   157.81   106.06   78.91   18.66   .34   157.81   106.06   78.91   18.66   .35   157.81   106.06   78.91   18.66   .36   157.81   106.06   78.91   18.66   .37   157.81   106.06   78.91   18.66   .38   157.81   106.06   78.91   18.66   .39   157.81   106.06   78.91   18.66   .30   157.81   106.06   78.91   18.66   .31   157.81   106.06   78.91   18.66   .32   157.81   106.06   78.91   18.66   .33   157.81   106.06   78.91   18.66   .34   157.81   106.06   78.91   18.66   .35   157.81   106.06   78.91   18.66   .36   157.81   106.06   78.91   18.66   .37   157.81   106.06   78.91   18.66	78.91	OSS Rates(\$)	10 1 1 1 1 1 1 1 1 1 1 1 1 1 1 1 1 1 1
A-Wire DST Digital Loop - Zone 3	.10	65.83 14.55 65.83 14.55 65.83 14.55  78.91 18.66	SOMAN SOMAN SOMAN	SOMAN
Selective   Sele	174.44	78.91		
Switch-As-Is Conversion rate per LINE Loop, Spreadsheet, (per DS)   Switch-As-Is Conversion rate per LINE Loop, Spreadsheet, (per DS)   Switch-As-Is Conversion rate per LINE Loop, Spreadsheet, (per DS)   Switch-As-Is Conversion rate per LINE Loop, Spreadsheet, (per DS)   Switch-As-Is Conversion rate per LINE Loop, Spreadsheet, (per DS)   NTCD1   URES/D   28.44   5.01   Switch-As-Is Conversion rate per LINE Loop, Spreadsheet, (per DS)   NTCD1   URES/D   WRCD1   URES/D   WRCD1   WRCD2   WR	24.96 3.52  26.44 5.01  101.09 43.04  .59 157.81 106.06 78.91 18.66 .48 157.81 106.06 78.91 18.66 .59 157.81 106.06 78.91 18.66 .59 157.81 106.06 78.91 18.66 .59 157.81 106.06 78.91 18.66 .59 157.81 106.06 78.91 18.66 .59 157.81 106.06 78.91 18.66 .37 157.81 106.06 78.91 18.66 .37 157.81 106.06 78.91 18.66 .37 157.81 106.06 78.91 18.66 .37 157.81 106.06 78.91 18.66 .39 157.81 106.06 78.91 18.66 .39 157.81 106.06 78.91 18.66 .31 157.81 106.06 78.91 18.66 .32 157.81 106.06 78.91 18.66 .33 157.81 106.06 78.91 18.66 .34 157.81 106.06 78.91 18.66 .37 157.81 106.06 78.91 18.66 .39 157.81 106.06 78.91 18.66 .31 157.81 106.06 78.91 18.66 .33 157.81 106.06 78.91 18.66 .34 157.81 106.06 78.91 18.66 .35 157.81 106.06 78.91 18.66 .36 157.81 106.06 78.91 18.66 .37 157.81 106.06 78.91 18.66 .38 157.81 106.06 78.91 18.66 .39 157.81 106.06 78.91 18.66 .39 157.81 106.06 78.91 18.66 .40 157.81 106.06 78.91 18.66 .41 157.81 106.06 78.91 18.66 .42 157.81 106.06 78.91 18.66 .43 157.81 106.06 78.91 18.66 .44 157.81 106.06 78.91 18.66 .45 157.81 106.06 78.91 18.66 .46 157.81 106.06 78.91 18.66 .47 157.81 106.06 78.91 18.66 .48 157.81 106.06 78.91 18.66 .49 157.81 106.06 78.91 18.66 .59 157.81 106.06 78.91 18.66 .59 157.81 106.06 78.91 18.66 .59 157.81 106.06 78.91 18.66 .59 157.81 106.06 78.91 18.66 .59 157.81 106.06 78.91 18.66 .59 157.81 106.06 78.91 18.66 .59 157.81 106.06 78.91 18.66 .59 157.81 106.06 78.91 18.66 .59 157.81 106.06 78.91 18.66	78.91 18.66 78.91 18.66	+ + + + + + + + + + + + + + + + + + + +	<del>+ + +</del>
DS1)   Witch-As-Is Conversion rate per LINE Loop, Spreadsheet, (per DS1)   URESP   Z8.44   5.01	26.44 5.01  101.09 43.04  101.09 43.04  159 157.81 106.06 78.91 18.66  37 157.81 106.06 78.91 18.66  37 157.81 106.06 78.91 18.66  59 157.81 106.06 78.91 18.66  37 157.81 106.06 78.91 18.66  48 157.81 106.06 78.91 18.66  48 157.81 106.06 78.91 18.66  48 157.81 106.06 78.91 18.66  59 157.81 106.06 78.91 18.66  48 157.81 106.06 78.91 18.66  37 157.81 106.06 78.91 18.66  59 157.81 106.06 78.91 18.66  59 157.81 106.06 78.91 18.66  37 157.81 106.06 78.91 18.66  38 157.81 106.06 78.91 18.66  38 157.81 106.06 78.91 18.66  39 157.81 106.06 78.91 18.66  30 157.81 106.06 78.91 18.66  31 157.81 106.06 78.91 18.66  32 157.81 106.06 78.91 18.66  33 157.81 106.06 78.91 18.66  34 157.81 106.06 78.91 18.66  35 157.81 106.06 78.91 18.66  36 157.81 106.06 78.91 18.66  37 157.81 106.06 78.91 18.66  38 157.81 106.06 78.91 18.66  38 157.81 106.06 78.91 18.66  38 157.81 106.06 78.91 18.66  38 157.81 106.06 78.91 18.66  38 157.81 106.06 78.91 18.66  38 157.81 106.06 78.91 18.66  38 157.81 106.06 78.91 18.66  38 157.81 106.06 78.91 18.66  38 157.81 106.06 78.91 18.66  39 157.81 106.06 78.91 18.66  30 157.81 106.06 78.91 18.66  30 157.81 106.06 78.91 18.66  31 157.81 106.06 78.91 18.66	78.91 18.66 78.91 18.66	+ + + + + + + + + + + + + + + + + + + +	+ + +
Switch-As-Is Commission also per LNEL Loop, Syreadsheek, (per DS1)   Urburded Loop Service Rearrangement, charge in loop facility, per Librarded Loop Service Rearrangement, charge in loop facility, per Librarded Loop Service Rearrangement, charge in loop facility, per Librarded Loop Service Rearrangement, charge in loop facility, per Librarded Digital Loop 24 (No. 2)   NTCD1   URRWO   101.09   43.04	26.44 5.01  101.09 43.04  101.09 43.04  159 157.81 106.06 78.91 18.66  37 157.81 106.06 78.91 18.66  37 157.81 106.06 78.91 18.66  59 157.81 106.06 78.91 18.66  37 157.81 106.06 78.91 18.66  48 157.81 106.06 78.91 18.66  48 157.81 106.06 78.91 18.66  48 157.81 106.06 78.91 18.66  59 157.81 106.06 78.91 18.66  48 157.81 106.06 78.91 18.66  37 157.81 106.06 78.91 18.66  59 157.81 106.06 78.91 18.66  59 157.81 106.06 78.91 18.66  37 157.81 106.06 78.91 18.66  38 157.81 106.06 78.91 18.66  38 157.81 106.06 78.91 18.66  39 157.81 106.06 78.91 18.66  30 157.81 106.06 78.91 18.66  31 157.81 106.06 78.91 18.66  32 157.81 106.06 78.91 18.66  33 157.81 106.06 78.91 18.66  34 157.81 106.06 78.91 18.66  35 157.81 106.06 78.91 18.66  36 157.81 106.06 78.91 18.66  37 157.81 106.06 78.91 18.66  38 157.81 106.06 78.91 18.66  38 157.81 106.06 78.91 18.66  38 157.81 106.06 78.91 18.66  38 157.81 106.06 78.91 18.66  38 157.81 106.06 78.91 18.66  38 157.81 106.06 78.91 18.66  38 157.81 106.06 78.91 18.66  38 157.81 106.06 78.91 18.66  38 157.81 106.06 78.91 18.66  39 157.81 106.06 78.91 18.66  30 157.81 106.06 78.91 18.66  30 157.81 106.06 78.91 18.66  31 157.81 106.06 78.91 18.66	78.91 18.66 78.91 18.66		
Urburdied Loop Service Resurrangement, change in loop facility, per circuial	101.09	78.91 18.66 78.91 18.66		
BPT FIGURE   NEW   101.09   43.04	157.81	78.91 18.66 78.91 18.66		
4-Wire Unburdied Digital Loop 2 A Rope - Zone 2   1 NTCUD   UDL2X   27.59   157.81   106.06   78.91   18.66	157.81	78.91 18.66 78.91 18.66		
4 Wire Urbunded Digital Loop 2.4 Kipps - Zone 1	.48	78.91 18.66 78.91 18.66		
4 Wire Urburded Digital Loop 2 A Kips - Zone 2   2 NTCUD   UDL2X   32.48   157.61   106.06   78.91   18.66     4 Wire Urburded Digital Loop 4 A Kips - Zone 1   1 NTCUD   UDL4X   27.59   157.61   106.06   78.91   18.66     4 Wire Urburded Digital Loop 4 A Kips - Zone 2   2 NTCUD   UDL4X   27.59   157.61   106.06   78.91   18.66     4 Wire Urburded Digital Loop 4 A Kips - Zone 3   3 NTCUD   UDL4X   32.48   157.61   106.06   78.91   18.66     4 Wire Urburded Digital Loop 4 A Kips - Zone 3   3 NTCUD   UDL4X   36.37   157.61   106.06   78.91   18.66     4 Wire Urburded Digital Loop 8 A Kips - Zone 1   1 NTCUD   UDL9X   27.59   157.61   106.06   78.91   18.66     4 Wire Urburded Digital Loop 8 A Kips - Zone 2   2 NTCUD   UDL9X   32.46   157.61   106.06   78.91   18.66     4 Wire Urburded Digital Loop 9 A Kips - Zone 3   3 NTCUD   UDL9X   32.46   157.61   106.06   78.91   18.66     4 Wire Urburded Digital 19 A Kips - Zone 3   3 NTCUD   UDL9X   32.46   157.61   106.06   78.91   18.66     4 Wire Urburded Digital 19 A Kips - Zone 2   2 NTCUD   UDL9X   32.48   157.61   106.06   78.91   18.66     4 Wire Urburded Digital 19 A Kips - Zone 2   2 NTCUD   UDL9X   32.48   157.61   106.06   78.91   18.66     4 Wire Urburded Digital 19 A Kips - Zone 2   2 NTCUD   UDL9   27.59   157.61   106.06   78.91   18.66     4 Wire Urburded Digital 19 A Kips - Zone 2   2 NTCUD   UDL9   27.59   157.61   106.06   78.91   18.66     4 Wire Urburded Digital Loop 56 Kips - Zone 1   1 NTCUD   UDL9   36.37   157.61   106.06   78.91   18.66     4 Wire Urburded Digital Loop 56 Kips - Zone 1   1 NTCUD   UDL9   36.37   157.61   106.06   78.91   18.66     4 Wire Urburded Digital Loop 56 Kips - Zone 2   2 NTCUD   UDL9   36.37   157.61   106.06   78.91   18.66     4 Wire Urburded Digital Loop 56 Kips - Zone 2   2 NTCUD   UDL9   36.37   157.61   106.06   78.91   18.66     4 Wire Urburded Digital Loop 56 Kips - Zone 2   2 NTCUD   UDL9   36.37   157.61   106.06   78.91   18.66     4 Wire Urburded Digital Loop 56 Kips - Zone 2   2 NTCUD   UDL9   36.37   157.6	.48	78.91 18.66 78.91 18.66		
4 Wire Urbundied Digital Loop 2 K Rips - Zone 3   3 NTCUD   DULX   36.37   157.81   106.06   78.91   10.66     4 Wire Urbundied Digital Loop 4 K Rips - Zone 2   2 NTCUD   DUL4X   32.48   157.81   106.06   78.91   10.66     4 Wire Urbundied Digital Loop 4 K Rips - Zone 3   3 NTCUD   DUL4X   32.48   157.81   106.06   78.91   10.66     4 Wire Urbundied Digital Loop 4 K Rips - Zone 3   3 NTCUD   DUL4X   32.48   157.81   106.06   78.91   10.66     4 Wire Urbundied Digital Loop 9 K Rips - Zone 1   1 NTCUD   DUL9X   27.59   157.81   106.06   78.91   10.66     4 Wire Urbundied Digital Loop 9 K Rips - Zone 2   2 NTCUD   DUL9X   32.48   157.81   106.06   78.91   10.66     4 Wire Urbundied Digital Loop 9 K Rips - Zone 2   3 NTCUD   DUL9X   36.37   157.81   106.06   78.91   10.66     4 Wire Urbundied Digital 19.2 Krips - Zone 1   NTCUD   DUL9X   36.37   157.81   106.06   78.91   10.66     4 Wire Urbundied Digital 19.2 Krips - Zone 2   2 NTCUD   DUL19   32.48   157.81   106.06   78.91   10.66     4 Wire Urbundied Digital 19.2 Krips - Zone 3   3 NTCUD   DUL19   32.48   157.81   106.06   78.91   10.66     4 Wire Urbundied Digital 19.2 Krips - Zone 3   3 NTCUD   DUL19   32.48   157.81   106.06   78.91   10.66     4 Wire Urbundied Digital Loop 56 Krips - Zone 1   1 NTCUD   DUL19   32.48   157.81   106.06   78.91   10.66     4 Wire Urbundied Digital Loop 56 Krips - Zone 1   1 NTCUD   DUL66   27.99   157.81   106.06   78.91   10.66     4 Wire Urbundied Digital Loop 56 Krips - Zone 2   2 NTCUD   DUL66   32.48   157.81   106.06   78.91   10.66     4 Wire Urbundied Digital Loop 56 Krips - Zone 2   2 NTCUD   DUL66   32.48   157.81   106.06   78.91   10.66     4 Wire Urbundied Digital Loop 56 Krips - Zone 2   2 NTCUD   DUL66   32.48   157.81   106.06   78.91   10.66     4 Wire Urbundied Digital Loop 56 Krips - Zone 2   2 NTCUD   DUL66   32.48   157.81   106.06   78.91   10.66     4 Wire Urbundied Digital Loop 56 Krips - Zone 2   2 NTCUD   DUL66   32.48   157.81   106.06   78.91   10.66     4 Wire Urbundied Digital Loop 56 Krips - Zo	157.81	78.91 18.66 78.91 18.66	+ + + + + + + + + + + + + + + + + + + +	+
4 Wire Urbursdied Digital Loop 4 R Kips - Zone 1 1 NTCUD DULKX 27.59 157.81 106.06 78.91 10.66 1 4 Wire Urbursdied Digital Loop 4 R Kips - Zone 2 2 NTCUD UDLX 36.37 157.81 106.06 78.91 10.66 1 1 NTCUD UDLX 36.37 157.81 106.06 78.91 10.66 1 1 NTCUD UDLX 36.37 157.81 106.06 78.91 10.66 1 1 NTCUD UDLX 36.37 157.81 106.06 78.91 10.66 1 1 NTCUD UDLX 36.37 157.81 106.06 78.91 10.66 1 NTCUD UDLX 36 NTCUD UDLX 36.37 157.81 106.06 78.91 10.66 1 NTCUD UDLX 36.37 157.81 106.06 78.91 10.66 1 NTCUD UDLX 36.37 157.81 106.06 1 NTCUD UDLX 36.37 157.81 106.06 1 NTCUD UDLX 36.37 157.81 106.06 1 NTCUD UDLX 36.37 157.81 106.06 1 NTCUD UDLX 36.37 157.81 106.06 1 N	157.81	78.91 18.66 78.91 18.66	+ + + + + + + + + + + + + + + + + + + +	+
4 Wire Urburdied Digital Loop 4.8 Ktpps - Zone 2   2 NTCUD   UDL4X   32.48   157.81   106.06   78.91   116.66     4 Wire Urburdied Digital Loop 9.8 Ktpps - Zone 1   1 NTCUD   UDL9X   27.59   157.81   106.06   78.91   116.66     4 Wire Urburdied Digital Loop 9.8 Ktpps - Zone 2   2 NTCUD   UDL9X   32.48   157.81   106.06   78.91   116.66     4 Wire Urburdied Digital Loop 9.8 Ktpps - Zone 2   2 NTCUD   UDL9X   32.48   157.81   106.06   76.91   116.66     4 Wire Urburdied Digital Loop 9.8 Ktpps - Zone 3   3 NTCUD   UDL9X   36.37   157.81   106.06   76.91   116.66     4 Wire Urburdied Digital 19.2 Ktpps - Zone 2   1 NTCUD   UDL9X   32.48   157.81   106.06   76.91   116.66     4 Wire Urburdied Digital 19.2 Ktpps - Zone 2   2 NTCUD   UDL19   32.48   157.81   106.06   76.91   116.66     4 Wire Urburdied Digital 19.2 Ktpps - Zone 3   3 NTCUD   UDL19   32.48   157.81   106.06   76.91   116.66     4 Wire Urburdied Digital Loop 56 Ktpps - Zone 1   1 NTCUD   UDL19   32.48   157.81   106.06   76.91   116.66     4 Wire Urburdied Digital Loop 56 Ktpps - Zone 2   2 NTCUD   UDL56   32.79   157.81   106.06   76.91   116.66     4 Wire Urburdied Digital Loop 56 Ktpps - Zone 2   2 NTCUD   UDL56   32.48   157.81   106.06   76.91   116.66     4 Wire Urburdied Digital Loop 56 Ktpps - Zone 3   3 NTCUD   UDL56   32.48   157.81   106.06   76.91   116.66     4 Wire Urburdied Digital Loop 56 Ktpps - Zone 3   3 NTCUD   UDL56   32.48   157.81   106.06   76.91   116.66     4 Wire Urburdied Digital Loop 56 Ktpps - Zone 2   2 NTCUD   UDL56   32.48   157.81   106.06   76.91   116.66     4 Wire Urburdied Digital Loop 56 Ktpps - Zone 3   3 NTCUD   UDL56   32.48   157.81   106.06   76.91   116.66     4 Wire Urburdied Digital Loop 56 Ktpps - Zone 3   3 NTCUD   UDL56   32.48   157.81   106.06   76.91   116.66     5 Witch-As-Is Conversion rate per UNE Loop, Single LSR, (per LODE)   UDL56   32.48   157.81   106.06   76.91   116.66     5 Wire Loop Service Rearrangement, charge in loop facility, UDL50, UDL50, UDL50, UDL50, UDL50, UDL50, UDL50, UDL50, UD	.48	78.91 18.66 78.91 18.66	+ + + + + + + + + + + + + + + + + + + +	+ + +
4 Wire Urbundled Digital Loop 9.8 Rops - Zone 3   3 NTCUD   UDL9X   36.37   157.81   106.06   78.91   18.66     4 Wire Urbundled Digital Loop 9.8 Rops - Zone 2   2 NTCUD   UDL9X   32.48   157.81   106.06   78.91   18.66     4 Wire Urbundled Digital Loop 9.8 Rops - Zone 3   3 NTCUD   UDL9X   32.48   157.81   106.06   78.91   18.66     4 Wire Urbundled Digital 19.2 Rops - Zone 3   3 NTCUD   UDL9X   32.48   157.81   106.06   78.91   18.66     4 Wire Urbundled Digital 19.2 Rops - Zone 3   3 NTCUD   UDL9   27.59   157.81   106.06   78.91   18.66     4 Wire Urbundled Digital 19.2 Rops - Zone 2   2 NTCUD   UDL19   27.59   157.81   106.06   78.91   18.66     4 Wire Urbundled Digital 19.2 Rops - Zone 3   3 NTCUD   UDL19   36.37   157.81   106.06   78.91   18.66     4 Wire Urbundled Digital 19.2 Rops - Zone 3   3 NTCUD   UDL19   36.37   157.81   106.06   78.91   18.66     4 Wire Urbundled Digital Loop 68 Rops - Zone 1   1 NTCUD   UDL56   32.48   157.81   106.06   78.91   18.66     4 Wire Urbundled Digital Loop 68 Rops - Zone 2   2 NTCUD   UDL56   32.48   157.81   106.06   78.91   18.66     4 Wire Urbundled Digital Loop 68 Rops - Zone 3   3 NTCUD   UDL56   36.37   157.81   106.06   78.91   18.66     4 Wire Urbundled Digital Loop 68 Rops - Zone 3   3 NTCUD   UDL56   36.37   157.81   106.06   78.91   18.66     4 Wire Urbundled Digital Loop 68 Rops - Zone 2   2 NTCUD   UDL56   36.37   157.81   106.06   78.91   18.66     4 Wire Urbundled Digital Loop 68 Rops - Zone 3   3 NTCUD   UDL54   36.37   157.81   106.06   78.91   18.66     4 Wire Urbundled Digital Loop 68 Rops - Zone 3   3 NTCUD   UDL54   36.37   157.81   106.06   78.91   18.66     4 Wire Urbundled Digital Loop 68 Rops - Zone 3   3 NTCUD   UDL54   36.37   157.81   106.06   78.91   18.66     4 Wire Urbundled Digital Loop 68 Rops - Zone 3   3 NTCUD   UDL54   36.37   157.81   106.06   78.91   18.66     4 Wire Urbundled Digital Loop 68 Rops - Zone 3   3 NTCUD   UDL54   36.37   157.81   106.06   78.91   18.66     4 Wire Urbundled Digital Loop 68 Rops - Zone 2   2 NTCUD	157.81	78.91 18.66 78.91 18.66	<del>                                     </del>	+ + +
4 Wire Urbundled Digital Loop 9.6 Kbps - Zone 1	15.7   15.7   106.06   78.91   18.66	78.91 18.66 78.91 18.66 78.91 18.66 78.91 18.66 78.91 18.66 78.91 18.66 78.91 18.66 78.91 18.66 78.91 18.66 78.91 18.66 78.91 18.66 78.91 18.66 78.91 18.66 78.91 18.66 78.91 18.66 78.91 18.66 78.91 18.66 78.91 18.66 78.91 18.66 78.91 18.66	1 1	+ + +
4 Wire Urbundled Digital Loop 9.6 Kbps - Zone 2   2 NTCUD   DU.9.X   32.48   157.81   106.06   78.91   18.66   4 Wire Urbundled Digital 10.9.9 & Kbps - Zone 1   1 NTCUD   DU.1.19   27.59   157.81   106.06   78.91   18.66   4 Wire Urbundled Digital 19.2 Kbps - Zone 2   2 NTCUD   DU.1.19   27.59   157.81   106.06   78.91   18.66   4 Wire Urbundled Digital 19.2 Kbps - Zone 2   2 NTCUD   DU.1.19   32.48   157.81   106.06   78.91   18.66   4 Wire Urbundled Digital 19.2 Kbps - Zone 3   3 NTCUD   DU.1.19   36.37   157.81   106.06   78.91   18.66   4 Wire Urbundled Digital 10.0 56 Kbps - Zone 1   1 NTCUD   DU.1.19   36.37   157.81   106.06   78.91   18.66   4 Wire Urbundled Digital Loop 56 Kbps - Zone 2   2 NTCUD   DU.5.66   27.59   157.81   106.06   78.91   18.66   4 Wire Urbundled Digital Loop 56 Kbps - Zone 2   2 NTCUD   DU.5.6   32.48   157.81   106.06   78.91   18.66   4 Wire Urbundled Digital Loop 56 Kbps - Zone 3   3 NTCUD   DU.5.6   32.48   157.81   106.06   78.91   18.66   4 Wire Urbundled Digital Loop 56 Kbps - Zone 2   2 NTCUD   DU.5.6   32.48   157.81   106.06   78.91   18.66   4 Wire Urbundled Digital Loop 56 Kbps - Zone 2   2 NTCUD   DU.5.6   32.48   157.81   106.06   78.91   18.66   4 Wire Urbundled Digital Loop 56 Kbps - Zone 2   2 NTCUD   DU.5.6   36.37   157.81   106.06   78.91   18.66   4 Wire Urbundled Digital Loop 56 Kbps - Zone 3   3 NTCUD   DU.5.6   32.48   157.81   106.06   78.91   18.66   4 Wire Urbundled Digital Loop 56 Kbps - Zone 3   3 NTCUD   DU.5.6   32.48   157.81   106.06   78.91   18.66   4 Wire Urbundled Digital Loop 56 Kbps - Zone 3   3 NTCUD   DU.5.6   32.48   157.81   106.06   78.91   18.66   4 Wire Urbundled Digital Loop 56 Kbps - Zone 3   3 NTCUD   DU.5.6   32.48   157.81   106.06   78.91   18.66   4 Wire Urbundled Digital Loop 56 Kbps - Zone 2   2 NTCUD   DU.5.6   32.00   3	.48	78.91 18.66 78.91 18.66 78.91 18.66 78.91 18.66 78.91 18.66 78.91 18.66 78.91 18.66 78.91 18.66 78.91 18.66 78.91 18.66 78.91 18.66 78.91 18.66 78.91 18.66 78.91 18.66 78.91 18.66 78.91 18.66 78.91 18.66 78.91 18.66		+ + +
4 Wire Urburdied Digital Loop 9 is Rips - Zone 3   3 NTCUD   UDL9X   36.37   157.81   106.06   78.91   18.66   4 Wire Urburdied Digital 19.2 ktps - Zone 1   1 NTCUD   UDL19   27.59   157.81   106.06   78.91   18.66   4 Wire Urburdied Digital 19.2 ktps - Zone 2   2 NTCUD   UDL19   33.48   157.81   106.06   78.91   18.66   4 Wire Urburdied Digital 19.2 ktps - Zone 3   3 NTCUD   UDL19   36.37   157.81   106.06   78.91   18.66   4 Wire Urburdied Digital Loop 56 ktps - Zone 1   1 NTCUD   UDL56   27.59   157.81   106.06   78.91   18.66   4 Wire Urburdied Digital Loop 56 ktps - Zone 2   2 NTCUD   UDL56   27.59   157.81   106.06   78.91   18.66   4 Wire Urburdied Digital Loop 56 ktps - Zone 3   3 NTCUD   UDL56   32.48   157.81   106.06   78.91   18.66   4 Wire Urburdied Digital Loop 56 ktps - Zone 3   3 NTCUD   UDL56   33.7   157.81   106.06   78.91   18.66   4 Wire Urburdied Digital Loop 64 ktps - Zone 1   1 NTCUD   UDL56   36.37   157.81   106.06   78.91   18.66   4 Wire Urburdied Digital Loop 64 ktps - Zone 2   2 NTCUD   UDL56   27.59   157.81   106.06   78.91   18.66   4 Wire Urburdied Digital Loop 64 ktps - Zone 2   2 NTCUD   UDL54   27.59   157.81   106.06   78.91   18.66   4 Wire Urburdied Digital Loop 64 ktps - Zone 3   3 NTCUD   UDL54   32.48   157.81   106.06   78.91   18.66   4 Wire Urburdied Digital Loop 64 ktps - Zone 2   2 NTCUD   UDL54   32.48   157.81   106.06   78.91   18.66   4 Wire Urburdied Digital Loop 64 ktps - Zone 2   2 NTCUD   UDL54   36.37   157.81   106.06   78.91   18.66   4 Wire Urburdied Digital Loop 64 ktps - Zone 3   3 NTCUD   UDL54   36.37   157.81   106.06   78.91   18.66   4 Wire Urburdied Digital Loop 64 ktps - Zone 2   2 NTCUD   UDL54   36.37   157.81   106.06   78.91   18.66   4 Wire Urburdied Digital Loop 64 ktps - Zone 2   2 NTCUD   UDL54   36.37   157.81   106.06   78.91   18.66   4 Wire Urburdied Digital Loop 64 ktps - Zone 2   2 NTCUD   UDL54   36.37   157.81   106.06   78.91   18.66   4 Wire Urburdied Digital Loop 64 ktps - Zone 2   2 NTCUD   UDL54   24.96   3.52   2 NTCUD	157.81	78.91 18.66 78.91 18.66 78.91 18.66 78.91 18.66 78.91 18.66 78.91 18.66 78.91 18.66 78.91 18.66 78.91 18.66 78.91 18.66		+ + +
4 Wire Urburdled Digital 19.2 Kbps - Zone 2   2 NTCUD   UDL19   32.48   157.81   106.06   78.91   18.66	.48	78.91 18.66 78.91 18.66 78.91 18.66 78.91 18.66 78.91 18.66 78.91 18.66 78.91 18.66 78.91 18.66		
4 Wire Urburdied Digital 192 Khps - Zone 3   3 NTCUD   UDL19   36.37   157.81   106.06   78.91   18.66     4 Wire Urburdied Digital Loop 56 Kbps - Zone 2   2 NTCUD   UDL56   32.49   157.81   106.06   78.91   18.66     4 Wire Urburdied Digital Loop 56 Kbps - Zone 3   3 NTCUD   UDL56   32.49   157.81   106.06   78.91   18.66     4 Wire Urburdied Digital Loop 64 Kbps - Zone 3   3 NTCUD   UDL56   32.49   157.81   106.06   78.91   18.66     4 Wire Urburdied Digital Loop 64 Kbps - Zone 1   1 NTCUD   UDL54   27.59   157.81   106.06   78.91   18.66     4 Wire Urburdied Digital Loop 64 Kbps - Zone 2   2 NTCUD   UDL54   27.59   157.81   106.06   78.91   18.66     4 Wire Urburdied Digital Loop 64 Kbps - Zone 3   3 NTCUD   UDL54   27.59   157.81   106.06   78.91   18.66     5 Witch-As-Is Conversion rate per UNE Loop, Sirgle LSR, (per DSO)   UDL54   27.59   157.81   106.06   78.91   18.66     5 Witch-As-Is Conversion rate per UNE Loop, Spreadsheet, (per DSO)   Urburdied Loop Service Rearrangement, change in loop facility, per circuit   NTCUD   URESD   26.44   5.01     6 Vorder Coordination for Specified Conversion Time (per LSR)   UDC, UEA, UDL, UDL, NTCUD,	18.66   18.91   18.66   18.9	78.91 18.66 78.91 18.66 78.91 18.66 78.91 18.66 78.91 18.66 78.91 18.66		
4 Wire Urbundled Digital Loop 56 Kbps - Zone 2   2 NTCUD   UDL56   27.59   157.81   106.06   78.91   18.66     4 Wire Urbundled Digital Loop 56 Kbps - Zone 3   3 NTCUD   UDL56   36.37   157.81   106.06   78.91   18.66     4 Wire Urbundled Digital Loop 56 Kbps - Zone 3   3 NTCUD   UDL56   36.37   157.81   106.06   78.91   18.66     4 Wire Urbundled Digital Loop 64 Kbps - Zone 2   2 NTCUD   UDL54   27.59   157.81   106.06   78.91   18.66     4 Wire Urbundled Digital Loop 64 Kbps - Zone 2   2 NTCUD   UDL64   27.59   157.81   106.06   78.91   18.66     4 Wire Urbundled Digital Loop 64 Kbps - Zone 2   2 NTCUD   UDL64   32.48   157.81   106.06   78.91   18.66     4 Wire Urbundled Digital Loop 64 Kbps - Zone 3   3 NTCUD   UDL64   32.48   157.81   106.06   78.91   18.66     4 Wire Urbundled Digital Loop 64 Kbps - Zone 3   3 NTCUD   UDL64   36.37   157.81   106.06   78.91   18.66     5 Witch-As-Is Conversion rate per UNE Loop, Signel LSR, (per DSO)   NTCUD   URESL   24.96   3.52     5 Witch-As-Is Conversion rate per UNE Loop, Spreadsheet, (per DSO)   NTCUD   URESP   26.44   5.01     Witch Unbundled Loop Service Rearrangement, change in loop facility, per circuit   NTCUD   UREWO   102.13   49.75     VITCUD	.59	78.91 18.66 78.91 18.66 78.91 18.66 78.91 18.66 78.91 18.66		
4 Wire Urbundled Digital Loop 56 Kbps - Zone 2   2 NTCLID   UDL56   32.48   157.81   106.06   78.91   18.66     4 Wire Urbundled Digital Loop 56 Kbps - Zone 3   3 NTCLID   UDL56   36.37   157.81   106.06   78.91   18.66     4 Wire Urbundled Digital Loop 56 Kbps - Zone 1   1 NTCLID   UDL54   27.59   157.81   106.06   78.91   18.66     4 Wire Urbundled Digital Loop 56 Kbps - Zone 2   2 NTCLID   UDL54   32.48   157.81   106.06   78.91   18.66     4 Wire Urbundled Digital Loop 56 Kbps - Zone 2   2 NTCLID   UDL54   32.48   157.81   106.06   78.91   18.66     4 Wire Urbundled Digital Loop 56 Kbps - Zone 2   2 NTCLID   UDL54   32.48   157.81   106.06   78.91   18.66     5 NWICh-As-Is Conversion rate per UNE Loop, Single LSR, (per DS)   NTCUD   URESL   24.96   3.52   24.96   3.52     5 NWICh-As-Is Conversion rate per UNE Loop, Spreadsheel, (per DS)   NTCUD   URESL   24.96   3.52   3.5	.48 157.81 106.06 78.91 18.66 .37 157.81 106.06 78.91 18.66 .59 157.81 106.06 78.91 18.66 .48 157.81 106.06 78.91 18.66 .37 157.81 106.06 78.91 18.66 .24.96 3.52 .26.44 5.01 .102.13 49.75 .23.01	78.91 18.66 78.91 18.66 78.91 18.66 78.91 18.66		
4 Wire Unbundled Digital Loop 56 Kbps - Zone 1	157.81	78.91 18.66 78.91 18.66 78.91 18.66		
4 Wire Unbundled Digital Loop 64 Kbps - Zone 1	.59	78.91 18.66 78.91 18.66		
4 Wire Urbundled Digital Loop 64 Kbps - Zone 2   2 NTCUD   UDL64   32.48   157.81   106.06   78.91   18.66	.48 157.81 108.06 78.91 18.66 .37 157.81 106.06 78.91 18.66 .24.96 3.52 .26.44 5.01 .102.13 49.75 .23.01	78.91 18.66		
4 Wire Urbundled Digital Loop 64 Köps - Zone 3   3 NTCUD   UDL64   36.37   157.81   106.06   78.91   18.66	.37			
Switch-As-Is Conversion rate per UNE Loop, Single LSR, (per DS0)  Switch-As-Is Conversion rate per UNE Loop, Spreadsheet, (per DS0)  Switch-As-Is Conversion rate per UNE Loop, Spreadsheet, (per DS0)  Unbundled Loop Service Rearrangement, change in loop facility, per circuit  Order Coordination for Specified Conversion Time (per LSR)  NTCUD  URESD  24.44  5.01  NTCUD  UREWO  102.13  49.75  NTCUD  OCOSL  23.01  NTCUD  OCOSL  23.01  NTCUD  OCOSL  23.01  NTCUD  UREWO  102.13  49.75  UDC, UEA, UDL, UDR, USL, UAL, ULH, ULL, UTNTCVG, NTCUD, UTTD1, UTTD1, UTTD3, UTTD1, UTTD3, UTTD1, UTTD3, UTTD1, UTTD3, UTTD1, UTTD3, UTTD1, UTTD3, UTTD1, UTTD3, UTTD4, UTTD3, UTTD4, UTS1, UTTVX, UDF, UDFX, UDLSX, US, ULBS, ULDX, ULDSX, ULDSX, ULDSX, ULDSX, ULDSX, ULDSX, ULDSX, ULDXX, UNCDX, ULDXX, UNCDX, UNCSX, UNCDX, UNCSX, UNCDX, UNCSX, UNCDX, UNCSX, UNCDX, ULS MVVBT  Maintenance of Service Charge, Basic Time, per half hour  NTCUD  URESL  24.96  3.52  24.44  5.01  NTCUD  UREWO  102.13  49.75  NTCUD  OCOSL  23.01  OCOSL  23.01  OCOSL  23.01  OCOSL  UDC, UEA, UDL, ULT UTD3, UTTD3, UTTD1, UTTD3, UTTD1, UTTD3, UTTD1, UTTD3, UTTD1, UTTD3, UTTD1, UTTD3, UTTD1, UTTD3, UTTD1, UTTD3, UTTD1, UTTD3, UTTD3, UTTD1, UTTD3, UTTD1, UTTD3, UTTD1, UTTD3, UTTD1, UTTD3, UTTD1, UTTD3, UTTD1, UTTD3, UTTD3, UTTD1, UTTD1, UTTD1, UTTD3, UTTD1, U	24.96 3.52 26.44 5.01 102.13 49.75 23.01	76.91	+ + + + + + + + + + + + + + + + + + + +	+
DS0) Switch-As-Is Conversion rate per UNE Loop, Spreadsheet, (per DS0) Urbundled Loop Service Rearrangement, change in loop facility, per circuit  NTCUD URESP 26.44 5.01  NTCUD UREWO 102.13 49.75  NTCUD NTCVG, NTCUD, NTCUD, NTCUD NTCOSL UCC, UEA, UDL, UDC, UEA, UDL, ULTD3, ULTD3, ULTD3, ULTD3, ULDD3, ULDD3, ULDD3, ULDD4, ULDD3, ULDD4, ULDD4, ULDV4, ULDV4, ULDV4, ULDV4, ULDV4, ULDV4, ULDV4, ULDV4, ULDV4, ULDV4, ULDV4, ULDV4, ULDV4, ULDV4, ULDV5, UNCV5, UNCV5, UNCV5, UNCV5, UNCV5, UNCV5, UNCV5, ULS MVVBT 80.00 55.00  NTCUD URESP 26.44 5.01  NTCUD UREWO 102.13 49.75  NTCUD	26.44 5.01 102.13 49.75 23.01		+ + + + + + + + + + + + + + + + + + + +	+
DS0) Unbundled Loop Service Rearrangement, change in loop facility, per circuit  Order Coordination for Specified Conversion Time (per LSR)  NTCUD  UREWO  102.13  49.75  NTCUD, NTCUD, NTCUD, NTCUD, NTCUD, NTCUD, NTCUD, NTCUD UREWO  102.13  49.75  DOCOSL  23.01  NTENANCE OF SERVICE  UDC, UEA, UDL, UDN, USL, UAL, UHL, UCL, NTCVG, NTCUD, NTCUD, UTDN, UTDN, UTDN, UTDN, UTDN, UTDN, UTDN, UTDN, UTDN, UTDN, UTDN, UTDN, UTDN, UTDN, UTDN, UTDN, ULDN, ULDSN, ULDSN, ULDSN, ULDSN, ULDSN, ULDSN, ULDSN, ULDSN, ULDSN, ULDSN, ULDSN, ULDSN, ULDSN, ULDSN, UNCNX, UNCN	102.13 49.75			
NTCUD	23.01			
NTCVG, NTCUD, NTCDT	23.01			
Order Coordination for Specified Conversion Time (per LSR)			<del>                                     </del>	+ + +
INTENANCE OF SERVICE				
UDN, USL, UAL,	80.00 55.00			
NTCUD, NTCD1, U1TD1, U1TD3, U1TDX, U1TS1, U1TVX, UDF, UDFCX, UDLSX, UE3, ULDD1, ULDD3, ULDDX,				

OOP MODIFIC	Maintenance of Service Charge, Premium, per half hour CATION  Unbundled Loop Modification, Removal of Load Coils - 2 Wire pair less than or equal to 18k ft, per Unbundled Loop  Unbundled Loop Modification Removal of Load Coils - 4 Wire less than or equal to 18k ft, per Unbundled Loop  Unbundled Loop Modification Removal of Bridged Tap Removal,	Interim		BCS  UDC, UEA, UDL, UDN, USL, UAL, UHL, UCL, NTCVG, NTCUD, NTCD1, U1TD1, U1TD3, U1TDX, UTS1, U1TVX, UDF, UDFCX, UDLSX, UE3, ULDD1, ULD01, ULD01, ULD01, ULD0X, UNCDX, UNCOX, UNCOX, USS, UNCVX, ULS UNCUL, ULS, UNCUL, ULS, UNCUL, ULS, UNCUL, ULS, UNCUL, ULS, UNCUL, ULS, UNCUL, ULS, UNCUL, ULS, UNCUL, ULS, UNCUL, ULS, UNCUL, ULS, UNCUL, ULS, UEA, UEANL, UEFSR, UEPSR,	USOC	Rec	Nonrec First	RATES(\$) surring Add'I	Nonrecurring First	Disconnect Add'I	Svc Order Submitted Elec per LSR	Svc Order Submitde Manually per LSR	Incremental Charge - Manual Svc Order vs. Electronic- fst OSS SOMAN	Incremental Charge - Manual Svc Order vs. Electronic- Add'l Rates(\$) SOMAN	incremental Charge - Manual Svc Order vs. Electronic Disc 1st SOMAN	Incremental Charge - Manual Svc Order vs. Electronic- Disc Add'l	
	CATION  Unbundled Loop Modification, Removal of Load Coils - 2 Wire pair less than or equal to 18k ft, per Unbundled Loop  Unbundled Loop Modification Removal of Load Coils - 4 Wire less than or equal to 18k ft, per Unbundled Loop  Unbundled Loop Modification Removal of Bridged Tap Removal,			UDN, USL, UAL, UHL, UCL, NTCVG, NTCUD, NTCUD, NTCUD1, U1TD3, U1TD3, U1TD3, U1TDX, UDF, UDFCX, UDLSX, UBC3, ULDD3, ULDD3, ULDD3, ULDDX, ULDC3, UNCOX, UNCOX, UNCOX, UNCOX, UNCOX, UNCOX, ULS ULBC, ULBC, ULBC, ULBC, UBC, UBC, UBC, UBC, UBC, UBC, UBC, U	MVVPT	Rec	First	Add'I			SOMEC	SOMAN			SOMAN	SOMAN	
	CATION  Unbundled Loop Modification, Removal of Load Coils - 2 Wire pair less than or equal to 18k ft, per Unbundled Loop  Unbundled Loop Modification Removal of Load Coils - 4 Wire less than or equal to 18k ft, per Unbundled Loop  Unbundled Loop Modification Removal of Bridged Tap Removal,			UDN, USL, UAL, UHL, UCL, NTCVG, NTCUD, NTCUD, NTCUD1, U1TD3, U1TD3, U1TD3, U1TDX, UDF, UDFCX, UDLSX, UBC3, ULDD3, ULDD3, ULDD3, ULDDX, ULDC3, UNCOX, UNCOX, UNCOX, UNCOX, UNCOX, UNCOX, ULS ULBC, ULBC, ULBC, ULBC, UBC, UBC, UBC, UBC, UBC, UBC, UBC, U	MVVPT	Rec			First	Add'I	SOMEC	SOMAN	SOMAN	SOMAN	SOMAN	SOMAN	
	CATION  Unbundled Loop Modification, Removal of Load Coils - 2 Wire pair less than or equal to 18k ft, per Unbundled Loop  Unbundled Loop Modification Removal of Load Coils - 4 Wire less than or equal to 18k ft, per Unbundled Loop  Unbundled Loop Modification Removal of Bridged Tap Removal,			UDN, USL, UAL, UHL, UCL, NTCVG, NTCUD, NTCUD, NTCUD1, U1TD3, U1TD3, U1TD3, U1TDX, UDF, UDFCX, UDLSX, UBC3, ULDD3, ULDD3, ULDD3, ULDDX, ULDC3, UNCOX, UNCOX, UNCOX, UNCOX, UNCOX, UNCOX, ULS ULBC, ULBC, ULBC, ULBC, UBC, UBC, UBC, UBC, UBC, UBC, UBC, U	MVVPT		100.00	75.00									
	Unbundled Loop Modification, Removal of Load Coils - 2 Wire pair less than or equal to 18k ft, per Unbundled Loop Unbundled Loop Modification Removal of Load Coils - 4 Wire less than or equal to 18K ft, per Unbundled Loop Unbundled Loop Modification Removal of Bridged Tap Removal,			UEQ, ULS, UEA, UEANL, UEPSR,													
IB LOCOS	less than or equal to 18k ft, per Unbundled Loop Unbundled Loop Modification Removal of Load Coils - 4 Wire less than or equal to 18k ft, per Unbundled Loop Unbundled Loop Modification Removal of Bridged Tap Removal,			UEQ, ULS, UEA, UEANL, UEPSR,													—
IB LOCKS	than or equal to 18K ft, per Unbundled Loop  Unbundled Loop Modification Removal of Bridged Tap Removal,			VEFOR	ULM2L		9.24	9.24									
IB I OODS	Unbundled Loop Modification Removal of Bridged Tap Removal,			UHL, UCL, UEA	ULM4L		9.24	9.24									
ID I OCOC	per unbundled loop			UAL, UHL, UCL, UEQ, ULS, UEA, UEANL, UEPSR, UEPSB	ULMBT		10.47	10.47									
	Distantia di Santa di																₩
Sub-Lo	oop Distribution Sub-Loop - Per Cross Box Location - CLEC Feeder Facility Set- Up			UEANL, UEF	USBSA		207.91	207.91									
	Sub-Loop - Per Cross Box Location - Per 25 Pair Panel Set-Up			UEANL, UEF	USBSB		12.50	12.50									
	Sub-Loop - Per Building Equipment Room - CLEC Feeder Facility Set-Up			UEANL	USBSC		80.87	80.87									
	Sub-Loop - Per Building Equipment Room - Per 25 Pair Panel Set- Up			UEANL	USBSD		45.04	45.04									
	Sub-Loop Distribution Per 2-Wire Analog Voice Grade Loop -			No. of the last of	- 1	1 2 2		117	40.0								
_	Zone 1 Sub-Loop Distribution Per 2-Wire Analog Voice Grade Loop -		1	UEANL	USBN2	6.34	85.03	39.05	59.81	7.90							⊢
+	Zone 2 Sub-Loop Distribution Per 2-Wire Analog Voice Grade Loop -		2	UEANL	USBN2	9.06	85.03	39.05	59.81	7.90							┢
	Zone 3		3	UEANL	USBN2	14.82	85.03	39.05	59.81	7.90							╙
	Order Coordination for Unbundled Sub-Loops, per sub-loop pair			ŲEANL	USBMC		9.00	9.00									L
	Sub-Loop Distribution Per 4-Wire Analog Voice Grade Loop - Zone 1		1	UEANL	USBN4	8.14	102.31	56.32	65.24	10.88							L
	Sub-Loop Distribution Per 4-Wire Analog Voice Grade Loop - Zone 2		2	UEANL	USBN4	8.63	102.31	56.32	65.24	10.88							
	Sub-Loop Distribution Per 4-Wire Analog Voice Grade Loop - Zone 3			UEANL	USBN4												
+			3			25.60	102.31	56.32	65.24	10.88							$\vdash$
-	Order Coordination for Unbundled Sub-Loops, per sub-loop pair Sub-Loop 2-Wire Intrabuilding Network Cable (INC)			UEANL UEANL	USBMC USBR2	2.57	9.00 68.35	9.00 22.36	59.81	7.90							<del> </del>
$\overline{}$	Order Coordination for Unbundled Sub-Loops, per sub-loop pair Sub-Loop 4-Wire Intrabuilding Network Cable (INC)			UEANL UEANL	USBMC USBR4	4.98	9.00 76.49	9.00 30.51	65.24	10.88							$\vdash$
	Order Coordination for Unbundled Sub-Loops, per sub-loop pair			UEANL	USBMC		9.00	9.00									
$\rightarrow$	Loop Testing - Basic 1st Half Hour			UEANL	URET1		46.88	0.00									$\vdash$
	Loop Testing - Basic Additional Half Hour			UEANL	URETA	1.71	24.16	24.16									
-	2 Wire Copper Unbundled Sub-Loop Distribution - Zone 1 2 Wire Copper Unbundled Sub-Loop Distribution - Zone 2		1 2		UCS2X UCS2X	5.45 7.06	85.03 85.03	39.05 39.05	59.81 59.81	7.90 7.90							-
-	2 Wire Copper Unbundled Sub-Loop Distribution - Zone 2 2 Wire Copper Unbundled Sub-Loop Distribution - Zone 3		3		UCS2X	7.06 9.67	85.03 85.03	39.05 39.05	59.81 59.81	7.90							$\vdash$
	·																
-	Order Coordination for Unbundled Sub-Loops, per sub-loop pair		4	UEF	USBMC	7.00	9.00	9.00	CE 04	40.00							₩
-+	4 Wire Copper Unbundled Sub-Loop Distribution - Zone 1 4 Wire Copper Unbundled Sub-Loop Distribution - Zone 2		2		UCS4X UCS4X	7.09 8.66	102.31 102.31	56.32 56.32	65.24 65.24	10.88 10.88							+
-	4 Wire Copper Unburdled Sub-Loop Distribution - Zone 3		3		UCS4X	19.40	102.31	56.32	65.24	10.88							$\vdash$
	Order Coordination for Unbundled Sub-Loops, per sub-loop pair			UEF	USBMC		9.00	9.00									

UNBUNDLE	D NETWORK ELEMENTS - Kentucky												Att: 2 Exh: A				
CATEGORY	RATE ELEMENTS	interim	Zone	BCS	usoc		Nonrec	RATES(\$)	Nonrecurring	ı Digogrand		Svc Order Submitted Manually per LSR	Charge - Manual Svc Order vs. Electronic- 1st	Incremental Charge - Manual Svc Order vs. Electronic- Add'l	Incremental Charge - Manual Svc Order vs. Electronic- Disc 1st	Incremental Charge - Manual Svc Order vs. Electronic- Disc Add'i	
						Rec	First	Add'l	First	Add'I	SOMEC	SOMAN			SOMAN	SOMAN	<u> </u>
	Loop Tagging Service Level 1, Unbundled Copper Loop, Non-			77													
	Designed and Distribution Subloops			UEF, UEANL	URETL		8.93	0.88									
	Loop Testing - Basic 1st Half Hour Loop Testing - Basic Additional Half Hour			UEF	URET1 URETA		46.88 24.16	0.00 24.16									
Unbun	dled Sub-Loop Modification			OLI	UNETA		24.10	24.10									
	Unbundled Sub-Loop Medification - 2-W Copper Dist Load																
	Coil/Equip Removal per 2-W PR			UEF	ULM2X		5.23	5.23									
	Unbundled Sub-loop Modification - 4-W Copper Dist Load Coil/Equip Removal per 4-W PR			UEF	ULM4X		5.23	5.23									1
	Unbundled Loop Modification, Removal of Bridge Tap, per			OEF	OLIVI4A		5.23	5.23									
1.115	unbundled loop			UEF	ULMBT		7.97	7.97									
Unbun	dled Network Terminating Wire (UNTW)						** 1										
Notaro	Unbundled Network Terminating Wire (UNTW) per Pair rk Interface Device (NID)			UENTW	UENPP	0.53	23.51	23.51									-
HELWO	Network Interface Device (NID) - 1-2 lines			UENTW	UND12		73.53	49.47									
	Network Interface Device (NID) - 1-6 lines			UENTW	UND16		115.96	91.91									
	Network Interface Device Cross Connect - 2 W			UENTW	UNDC2		8.56	8.56									
LINE OTHER	Network Interface Device Cross Connect - 4W PROVISIONING ONLY - NO RATE			UENTW	UNDC4		8.56	8.56									<del></del>
ONE OTHER, I	NOTISIONING UNLET - NO TOTALE			UAL, UCL, UDC, UDL, UDN, UEA, UHL, UEANL, UEF, UEQ, UENTW, NTCVG, NTCUD,													
	Unbundled Contact Name, Provisioning Only - no rate			NTCD1, USL	UNECN	0.00	0.00										
	Unbundled DS1 Loop - Superframe Format Option - no rate			USL, NTCD1	CCOSF		0.00										-
	Unbundled DS1 Loop - Expanded Superframe Format option - no rate			USL, NTCD1	CCOEF		0.00									-	İ
	NID - Dispatch and Service Order for NID installation			UENTW	UNDBX	0.00	0.00										
	UNTW Circuit Establishment, Provisioning Only - No Rate			UENTW	UENCE	0.00	0.00										
LOOP MAKE-L	JP																
	Loop Makeup - Preordering Without Reservation, per working or spare facility queried (Manual).  Loop Makeup - Preordering With Reservation, per spare facility			UMK	UMKLW		23.40	23.40									
	queried (Manual).			UMK	UMKLP		24.85	24.85									
	Loop MakeupWith or Without Reservation, per working or spare facility queried (Mechanized)			UMK	UMKMQ		0.67	0.67									
LINE SPLITTIN																	
END U	SER ORDERING-CENTRAL OFFICE BASED  Line Splitting - per line activation DLEC owned splitter		_	UEPSR UEPSB	UREOS	0.61				1							-
	Line Splitting - per line activation DEEC owned splitter  Line Splitting - per line activation AT&T owned - physical			UEPSR UEPSB	UREBP	0.61	37.02	21.20	21.10	9.87							_
	Line Splitting - per line activation AT&T owned - virtual			UEPSR UEPSB	UREBV	0.61	37.02	21.20	21.10	9.87							
END U	SER ORDERING - REMOTE SITE LINE SPLITTING																
	Remote Site Shared Loop Line Activation for End Users - CLEC Owned Splitter			UEPSR UEPSB	URERS	0.61	56.73	22.96	7.20	7.20							
	Remote Site Shared Loop - Subsequent Activity - CLEC Owned Splitter			UEPSR UEPSB	URERA		53.73	21.31									
	NDLED EXCHANGE ACCESS LOOP																$\overline{}$
2-WIRI	E ANALOG VOICE GRADE LOOP	1	_		1		-			1		1					<u> </u>
	2 Wire Analog Voice Grade Loop-Service Level 1-Line Splitting- Zone 1		1	UEPSR UEPSB	UEALS	10.56	46.66	22.57	26.65	7.65							
	2 Wire Analog Voice Grade Loop-Service Level 1-Line Splitting-		<u> </u>														
	Zone 1		1	UEPSR UEPSB	UEABS	10.56	46.66	22.57	26.65	7.65							
	2 Wire Analog Voice Grade Loop- Service Level 1-Line Splitting-		2	UEPSR UEPSB	LIEALO	45.01	40.00	00 ==	00.05	7.0-							
	Zone 2 2 Wire Analog Voice Grade Loop- Service Level 1-Line Splitting-		2	UEPSK UEPSB	UEALS	15.34	46.66	22.57	26.65	7.65	_			-			$\vdash$
	Zone 2		2	UEPSR UEPSB	UEABS	15.34	46.66	22.57	26.65	7.65							
	2 Wire Analog Voice Grade Loop-Service Level 1-Line Splitting-					1.10											
	Zone 3 2 Wire Analog Voice Grade Loop-Service Level 1-Line Splitting-		3	UEPSR UEPSB	UEAL\$	31.11	46.66	22.57	26.65	7.65			-				<del></del>
	Zone 3		3	UEPSR UEPSB	UEABS	31.11	46.66	22.57	26.65	7.65							
	Remote Site 2 Wire Analog Voice Grade Loop -Service Level 1- Line Splitting - CLEC Owned Splitter - Zone 1		1	UEPSR UEPSB	UEARS	6.34	85.03	39.05	59.81	7.90							
	Remote Site 2 Wire Analog Voice Grade Loop -Service Level 1-			LEDOR LETOR													
	Line Splitting - CLEC Owned Splitter - Zone 2 Remote Site 2 Wire Analog Voice Grade Loop -Service Level 1-		2	UEPSR UEPSB	UEAR\$	9.06	85.03	39.05	59.81	7.90			-				<del></del>
	Line Splitting - CLEC Owned Splitter - Zone 3		3	UEPSR UEPSB	UEARS	14.82	85.03	39.05	59.81	7.90							1
PHYSI	CAL COLLOCATION					1											
	Physical Collocation-2 Wire Cross Connects (Loop) for Line			HEDOD HEDOD	DE4LO	0.00	04.00	00.00	40 ***	40.55							
	Splitting	1		UEPSR UEPSB	PE1L\$	0.0333	24.68	23.68	12.14	10.95		1	1	l		-	

NBUNDLE	D NETWORK ELEMENTS - Kentucky												Att: 2 Exh: A				$\perp$
TEGORY	RATE ELEMENTS	Interim	Zone	BCS	usoc			RATES(\$)		<b>N</b>		Svc Order Submitted Manually per LSR	Charge - Manual Svc Order vs. Electronic- 1st	Charge - Manual Svc Order vs. Electronic- Add'l	Incremental Charge - Manual Svc Order vs. Electronic- Disc 1st	Incremental Charge - Manual Svc Order vs. Electronic- Disc Add'i	
						Rec	Nonrec First	Add'I	Nonrecurring First	Add'I	SOMEC	SOMAN		Rates(\$) SOMAN	SOMAN	SOMAN	+
VIRTU	AL COLLOCATION																工
	Virtual Collocation-2 Wire Cross Connects (Loop) for Line Splitting			UEPSR UEPSB	VE1LS	0.0309	24.68	23.68	12.14	10.95							
BUNDLED D	DEDICATED TRANSPORT			OLI OIL OLI OB	VEILS	0.0303	24.00	23.00	12.14	10.83							+
INTER	OFFICE CHANNEL - DEDICATED TRANSPORT				•						•		•				
	Interoffice Channel - 2-Wire Voice Grade - per mile			U1TVX	1L5XX	0.01											工
	Interoffice Channel - 2-Wire Voice Grade - Facility Termination Interoffice Channel - 2-Wire Voice Grade Rev Bat per mile			U1TVX U1TVX	U1TV2 1L5XX	29.11 0.01	47.34	31.78	22.77	8.75							+
_	Interoffice Charmer - 2-vvire voice Grade Rev Bat per fille			UTIVA	ILDAA	0.01											+
	Interoffice Channel - 2-Wire VG Rev Bat Facility Termination			U1TVX	U1TR2	29.11	47.34	31.78	22.77	8.75							
	Interoffice Channel - 4-Wire Voice Grade - per mile			U1TVX	1L5XX	0.01			1000								$\perp$
	Interesting Channel & Mine Value Channel Facility Tampingting			LIATOR	LIATO (A	05.00	47.04	04.70	00.77	0.75							
	Interoffice Channel - 4- Wire Voice Grade - Facility Termination Interoffice Channel - 56 kbps - per mile			U1TVX U1TDX	U1TV4 1L5XX	25.86 0.0115	47.34	31.78	22.77	8.75							+
	Interoffice Channel - 56 kbps - Facility Termination			UITDX	U1TD5	20.97	47.34	31.78	22.77	8.75							+
	Interoffice Channel - 64 kbps - per mile			U1TDX	1L5XX	0.0115											I
	Interoffice Channel - 64 kbps - Facility Termination			U1TDX	U1TD6	20.97	47.34	31.78	22.77	8.75							#
	Interoffice Channel - DS1 - per mile Interoffice Channel - DS1 - Facility Termination		-	U1TD1 U1TD1	1L5XX U1TF1	0.23 96.04	105.52	98.46	23.09	20.49							+
	Interoffice Channel - DS3 - per mile			U1TD3	1L5XX	4.97	100.52	30.46	23.09	20.49							+
	Interoffice Channel - DS3 - Facility Termination			U1TD3	U1TF3	1,175.15	335.40	219.24	89.57	87.75							$\pm$
	Interoffice Channel - STS-1 - per mile			U1TS1	1L5XX	4.97											I
LIMPUN	Interoffice Channel - STS-1 - Facility Termination			U1TS1	U1TFS	1,149.51	335.40	219.24	89.57	87.75							+
UNBUN	NDLED DARK FIBER Dark Fiber - Interoffice Transport, Per Four Fiber Strands, Per	l .									ı		I				+
	Route Mile Or Fraction Thereof			UDF, UDFCX	1L5DF	30.74											
	Dark Fiber - Interoffice Transport, Per Four Fiber Strands, Per																$\top$
	Route Mile Or Fraction Thereof			UDF, UDFCX	UDF14		732.53	192.67	377.27	241.67							$\perp$
	Y UNBUNDLED LOCAL LOOP																+
DS-3/S	TS-1 UNBUNDLED LOCAL LOOP - Stand Alone DS3 Unbundled Local Loop - per mile	l		UE3	1L5ND	9.25											+
	DS3 Unbundled Local Loop - Facility Termination			UE3	UE3PX	308.31	551.38	338.08	173.00	120.42							+
	STS-1Unbundled Local Loop - per mile			UDLSX	1L5ND	9.25											士
	STS-1 Unbundled Local Loop - Facility Termination			UDLSX	UDLS1	320.51	551.38	338.08	173.00	120.42							Ţ
	CTENDED LINK (EELs) rk Elements Used in Combinations																+
Netwo	2-Wire VG Loop (SL2) in Combination - Zone 1	Ι	1	UNÇVX	UEAL2	12.67	125.22	60.48	59.69	7.84							+
	2-Wire VG Loop (SL2) in Combination - Zone 2		2	UNÇVX	UEAL2	17.45	125.22	60.48	59.69	7.84							$^{+}$
	2-Wire VG Loop (SL2) in Combination - Zone 3			UNCVX	UEAL2	33.22	125.22	60.48	59.69	7.84							工
	4-Wire Analog Voice Grade Loop in Combination - Zone 1			UNCVX	UEAL4	29.26	125.22	60.48	59.69	7.84							+
_	4-Wire Analog Voice Grade Loop in Combination - Zone 2     4-Wire Analog Voice Grade Loop in Combination - Zone 3			UNÇVX	UEAL4 UEAL4	34.25 85.06	125.22 125.22	60.48 60.48	59.69 59.69	7.84 7.84							+
$\pm$	2-Wire ISDN Loop in Combination - Zone 1			UNCNX	U1L2X	18.44	125.22	60.48	59.69	7.84							+
	2-Wire ISDN Loop in Combination - Zone 2		2	UNCNX	U1L2X	25.08	125.22	60.48	59.69	7.84							T
	2-Wire ISDN Loop in Combination - Zone 3			UNCNX	U1L2X	42.87	125.22	60.48	59.69	7.84							Ŧ
_	4-Wire 56Kbps Digital Grade Loop in Combination - Zone 1			UNCDX	UDL56	27.59	125.22	60.48	59.69	7.84							+
_	4-Wire 56Kbps Digital Grade Loop in Combination - Zone 2     4-Wire 56Kbps Digital Grade Loop in Combination - Zone 3			UNCDX UNCDX	UDL56	32.48 36.37	125.22 125.22	60.48 60.48	59.69 59.69	7.84 7.84							+
1	4-Wire 64Kbps Digital Grade Loop in Combination - Zone 1			UNCDX	UDL64	27.59	125.22	60.48	59.69	7.84							+
	4-Wire 64Kbps Digital Grade Loop in Combination - Zone 2		2	UNCDX	UDL64	32.48	125.22	60.48	59.69	7.84							T
	4-Wire 64Kbps Digital Grade Loop in Combination - Zone 3			UNCDX	UDL64	36.37	125.22	60.48	59.69	7.84							T
_	4-Wire DS1 Digital Loop in Combination - Zone 1			UNC1X UNC1X	USLXX	86.47	210.70	114.60 114.60	63.96	17.97							+
+	4-Wire DS1 Digital Loop in Combination - Zone 2 4-Wire DS1 Digital Loop in Combination - Zone 3			UNC1X UNC1X	USLXX	114.10 297.76	210.70 210.70	114.60	63.96 63.96	17.97 17.97	_						+
	DS3 Local Loop in combination - per mile			UNC3X	1L5ND	9.25	210.70	117.00	00.00	11.31							+
	DS3 Local Loop in combination - Facility Termination			UNC3X	UE3PX	308.31	237.36	147.69	83.43	32.67							T
	STS-1 Local Loop in combination - per mile			UNCSX	1L5ND	9.25		,	**								#
	STS-1 Local Loop in combination - Facility Termination  Interoffice Channel in combination - 2-wire VG - per mile			UNCSX UNCVX	UDL\$1	320.51 0.01	237.36	147.69	83.43	32.67							+
+	Interoffice Channel in combination - 2-wire VG - per mile  Interoffice Channel in combination - 2-wire VG - Facility		<b>—</b>	ONOVA	ILDAA	0.01					<del>                                     </del>						+
	Termination			UNCVX	U1TV2	23.95	98.09	53.67	56.31	22.42							
	Interoffice Channel in combination - 4-wire VG - per mile			UNCVX	1L5XX	0.01											T
	Interoffice Channel in combination - 4-wire VG - Facility			1010101													
_	Termination Interoffice Channel in combination - 4-wire 56 kbps - per mile		_	UNCVX UNCDX	U1TV4 1L5XX	21.28	98.09	53.67	56.31	22.42							+
+-	Interoffice Channel in combination - 4-wire 56 kbps - per mile  Interoffice Channel in combination - 4-wire 56 kbps - Facility			ONODA	ILDAX	0.01					<b>-</b>						+
	Termination			UNCDX	U1TD5	17.25	98.09	53.67	56.31	22.42							
	Interoffice Channel in combination - 4-wire 64 kbps - per mile			UNCDX	1L5XX	0.01											1
	Interoffice Channel in combination - 4-wire 64 kbps - Facility		1														1

UNBUNDLE	D NETWORK ELEMENTS - Kentucky												Att: 2 Exh: A				
CATEGORY	RATE ELEMENTS	Interim	Zone	BCS	usoc		Nonrec	RATES(\$)	Nonrecurring	3 Disconnect		Svc Order Submitted Manually per LSR	Incremental Charge - Manual Svc Order vs. Electronic- 1st	Incremental Charge -	Incremental Charge - Manual Svc Order vs. Electronic- Disc 1st	Incremental Charge - Manual Svc Order vs. Electronic- Disc Add'i	
						Rec	First	Add'I	First	Add'I	SOMEC	SOMAN	SOMAN		SOMAN	SOMAN	
	Interoffice Channel in combination - DS1 - per mile		UNC1X		1L5XX	0.19											
	Interoffice Channel in combination - DS1 Facility Termination		UNC1X		U1TF1	79.02	181.24	123.53	56.72	22.32							
	Interoffice Channel in combination - DS3 - per mile		UNC3X		1L5XX	4.09											
	Interoffice Channel in combination - DS3 - Facility Termination		UNC3X		U1TF3	966.89	350.56	141.58	48.00	23.39							
	Interoffice Channel in combination - STS-1 - per mile		UNCSX		1L5XX	4.09											<b>—</b>
	Interoffice Channel in combination - STS-1 Facility Termination		UNCSX		U1TFS	945.79	350.56	141.58	48.00	23.39							<u> </u>
	NETWORK ELEMENTS nal Features & Functions:																-
Option	lai reatures & runctions:		U1TD1,							1				1			
	Clear Channel Capability Extended Frame Option - per DS1	1	ULDD1,L U1TD1,	JNC1X	CCOEF		0.00	0.00	0.00	0.00							<u> </u>
	Clear Channel Capability Super FrameOption - per DS1	- 1	ULDD1,U		CCOSF		0.00	0.00	0.00	0.00							<u> </u>
	Clear Channel Capability (SF/ESF) Option - Subsequent Activity - per DS1		ULDD1, UNC1X,		NRCCC		184.91	23.82	1.99	0.78							1
			U1TD3, I	ULDD3,													
	C-bit Parity Option - Subsequent Activity - per DS3	ì	UE3, UN		NRCC3		205.70	7.20	0.6924	0.00							<b>—</b>
	DS1/DS0 Channel System DS3/DS1Channel System	-	UNC1X UNC3X,		MQ1 MQ3	113.33 158.20	57.26 115.48	14.74 56.53	1.86 15.12	1.67 5.30							<del></del>
-+	Voice Grade COCI in combination		UNCVX		MQ3 1D1VG	0.6228	115.48 6.71	4.84	15.12	5.30	<b>-</b>						_
	- 5.55 5.500 OOS III OO III III III III III		SHOVA		.5173	V.UZZ0	0.71	4.04									
	Voice Grade COCI - for 2W-SL2 & 4W Voice Grade Local Loop Voice Grade COCI - for connection to a channelized DS1 Local		UEA		1D1VG	0.6228	6.71	4.84									-
	Channel in the same SWC as collocation		U1TUC		1D1VG	0.6228	6.71	4.84									i .
	OCU-DP COCI (2.4-64kbs) in combination		UNCDX		1D1DD	1.32	6.71	4.84									
	OCU-DP COCI (2.4-64kbs) - for Unbundled Digital Loop		UDL		1D1DD	1.32	6.71	4.84									
	OCU-DP COCI (2.4-64kbs) - for connection to a channelized DS1																
	Local Channel in the same SWC as collocation		U1TUD UNCNX		1D1DD	1.32	6.71	4.84									<b>—</b>
	2-wire ISDN COCI (BRITE) in combination 2-wire ISDN COCI (BRITE) - for a Local Loop		UNCNX		UC1CA UC1CA	2.84 2.84	6.71 6.71	4.84 4.84									-
-	2-wire ISDN COCI (BRITE) - for connection to a channelized DS1		ODIN	+	UCICA	2.04	6.71	4.04									$\overline{}$
	Local Channel in the same SWC as collocation		U1TUB		UC1CA	2.84	6.71	4.84									i .
	DS1 COCI in combination		UNC1X		UC1D1	11.80	6.71	4.84									
	DS1 COCI - for Stand Alone Local Channel		ULDD1		UC1D1	11.80	6.71	4.84									
	DS1 COCI - for Stand Alone Interoffice Channel		U1TD1		UC1D1	11.80	6.71	4.84									
	DS1 COCI - for DS1 Local Loop		USL, NT	CD1	UC1D1	11.80	6.71	4.84									
	DS1 COCI - for connection to a channelized DS1 Local Channel in the same SWC as collocation		U1TUA		UC1D1	11.80	6.71	4.84									1
	Wholesale - UNE, Switch-As-Is Conversion Charge		UNC1X, UNCSX, XDH1X, XDD2X, XDDFX, HFRST, U1TVX,	UDFCX, HFQC6, XDV6X, XDD4X, UNCNX U1TDX,	UNCCC		8.98	8.98									
	Unbundled Misc Rate Element, SNE SAI, Single Network Element - Switch As Is Nen-recurring Charge, per circuit (LSR)	i	U1TD1, I	U1TD3, UDF, UE3	UREŞL		36.80	16.10									
	Unbundled Misc Rate Element, SNE SAI, Single Network Element - Switch As Is Nen-recurring Charge, incremental charge per circuit		U1TVX, U1TD1,	U1TDX,													
A	on a spreadsheet s to DCS - Customer Reconfiguration (FlexServ)	i		UDF, UE3	URESP		1.49	1.49									<u> </u>
Access	Customer Reconfiguration (FlexServ)			ſ			1.63		2.03					1			$\overline{}$
	DS1 DCS Termination with DS0 Switching					25.69	32.88	23.58	21.09	15.88							
	DS1 DCS Termination with DS1 Switching					12.41	25.07	15.76	16.23	11.02							
	DS3 DCS Termination with DS1 Switching					154.20	32.88	23.58	21.09	15.88							
Node (	(SynchroNet)		Lance														
	Node per month e Rearrangements		UNCDX		UNCNT	17.69				i .				<u> </u>			-
Camil-	e near angements		I I I I I I I	U1TDX,						1		1					_
Servic										1	I	1	1	1	1	1	1
Servic	NRC - Change in Facility Assignment per circuit Service Rearrangement	1	U1TUC, U1TUB, ULDDX, UNCDX,	U1TUD, ULDVX, UNCVX, UNC1X	URETD		101.09	43.04									
Servic	NRC - Change in Facility Assignment per circuit Service	1	U1TUC, U1TUB, ULDDX,	U1TUD, ULDVX, UNCVX, UNC1X U1TDX, U1TUD, ULDVX, UNCVX, UNC1X	URETD URETB OCOSR		3.67 18.87	3.67 18.87									

LINDUNDI E	D NETWORK ELEMENTS - Vantualis																
UNBUNDLE	D NETWORK ELEMENTS - Kentucky	1	_	1							Svc Order	Svc Order	Att: 2 Exh: A Incremental		incremental	Incremental	 
												Submitted		Charge -	Charge -	Charge -	ĺ
											Elec	Manually	Manual Svc	Manual Svc	Manual Svc	Manual Svc	ĺ
CATEGORY	RATE ELEMENTS	Interim	Zone	BCS	usoc			RATES(\$)			per LSR	per LSR	Order vs.	Order vs.	Order vs.	Order vs.	ĺ
								(*/			per Luix	per Lor	Electronic-	Electronic-	Electronic-	Electronic-	ĺ
													1st	Add'l	Disc 1st	Disc Add'i	ĺ
													151	Auu i	DISC 1St	DISC Add I	ĺ
						-	Nonrec	urring	Nonrecurring	Disconnect			oss	Rates(\$)			
						Rec	First	Add'I	First	Add'l	SOMEC	SOMAN			SOMAN	SOMAN	
				31.5 5000						-							
				UNCVX, UNCDX,													ĺ
				UNC1X, UNC3X,													ĺ
				UNCSX, U1TD1,													ĺ
				U1TD3, U1TS1, UE3,													ĺ
				UDLSX, U1TVX,													ĺ
				U1TDX, U1TUB,													ĺ
	AND AND AND AND AND AND AND AND AND AND			ULDVX, ULDD1,		0.200.00											ĺ
	Commingling Authorization			ULDD3, ULDS1	CMGAU	0.00	0.00	0.00	0.00	0.00							
Commi	ngled (UNE part of single bandwidth circuit)																
1111	Commingled VG COCI		_	XDV2X	1D1VG	0.6228	10.07	7.08									
	Commingled Digital COCI			XDV6X	1D1DD	1.32	10.07	7.08									
$\vdash$	Commingled ISDN COCI		-	XDD4X	UC1CA	2.84	10.07	7.08	00								-
	Commingled 2-wire VG Interoffice Channel	+		XDV2X	U1TV2	29.11	47.34	31.78	22.77	8.75							-
$\vdash$	Commingled 4-wire VG Interoffice Channel		-	XDV6X	U1TV4	25.86	47.34 47.35	31.78	22.77	8.75			-				-
$\vdash$	Commingled 56kbps Interoffice Channel	+	-	XDD4X XDD4X	U1TD5 U1TD6	20.97 20.97	47.35 47.35	31.78 31.78	22.77 22.77	8.75 8.75							<del></del>
	Commingled 64kbps Interoffice Channel	+	-	XDD4X XDV2X, XDV6X,	U11D6	20.97	47.35	31.78	22.77	8.75	<b> </b>		-				<del></del>
	Commingled VG/DS0 Interoffice Channel Mileage			XDV2X, XDV6X, XDD4X	1L5XX	0.0115											1
	Commingled 2-wire Local Loop Zone 1	+	1	XDV2X	UEAL2	12.67	134.89	81.87	73.65	14.88	<b>-</b>						
	Commingled 2-wire Local Loop Zone 1  Commingled 2-wire Local Loop Zone 2	+		XDV2X XDV2X	UEAL2	17.45	134.89	81.87	73.65	14.88	l -		1				
$\vdash$	Commingled 2-wire Local Loop Zone 2  Commingled 2-wire Local Loop Zone 3	+		XDV2X XDV2X	UEAL2	33.22	134.89	81.87	73.65	14.88	<b> </b>		1				<del></del>
	Commingled 4-wire Local Loop Zone 1	_		XDV6X	UEAL4	29.26	164.11	122.36	78.91	18.66							
	Commingled 4-wire Local Loop Zone 2	_		XDV6X	UEAL4	34.25	164.11	112.36	78.91	18.66							-
	Commingled 4-wire Local Loop Zone 2  Commingled 4-wire Local Loop Zone 3			XDV6X	UEAL4	85.06	164.11	112.36	78.91	18.66							
	Commingled 56kbps Local Loop Zone 1	+		XDD4X	UDL56	27.59	157.81	106.06	78.91	18.66							
	Commingled 56kbps Local Loop Zone 2	_		XDD4X	UDL56	32.48	157.81	106.06	78.91	18.66							
	Commingled 56kbps Local Loop Zone 3		3	XDD4X	UDL56	36.37	157.81	106.06	78.91	18.66							
	Commingled 64kbps Local Loop Zone 1		1	XDD4X	UDL64	27.59	157.81	106.06	78.91	18.66							
	Commingled 64kbps Local Loop Zone 2			XDD4X	UDL64	32.48	157.81	106.06	78.91	18.66							
	Commingled 64kbps Local Loop Zone 3			XDD4X	UDL64	36.37	157.81	106.06	78.91	18.66							
	Commingled ISDN Local Loop Zone 1			XDD4X	U1L2X	18.44	146.77	95.02	71.38	13.83							
	Commingled ISDN Local Loop Zone 2			XDD4X	U1L2X	25.08	146.77	95.02	71.38	13.83							
	Commingled ISDN Local Loop Zone 3		3	XDD4X	U1L2X	42.87	146.77	95.02	71.38	13.83							
	Commingled DS1 COCI			XDH1X	UC1D1	11.80	10.07	7.08									
	Commingled DS1 Interoffice Channel			XDH1X	U1TF1	96.04	105.52	98.46	23.09	20.49							
	Commingled DS1 Interoffice Channel Mileage			XDH1X	1L5XX	0.23	3.575										
	Commingled DS1/DS0 Channel System			XDH1X	MQ1	113.33	101.40	71.60	13.79	13.04							
	Commingled DS1 Local Loop Zone 1			XDH1X	USLXX	86.47	306.69	174.44	65.83	14.55							
	Commingled DS1 Local Loop Zone 2			XDH1X	USLXX	114.10	306.69	174.44	65.83	14.55							
	Commingled DS1 Local Loop Zone 3		3	XDH1X	USLXX	297.76	306.69	174.44	65.83	14.55							
	Commingled DS3 Local Loop	+	-	HFQC6	UE3PX	308.31	551.38	338.08	173.00	120.42			-				⊢—
	Commingled DS3/STS-1 Local Loop Mileage	+	-	HFQC6, HFRST HFRST	1L5ND	9.25	551.38	338.08	470.00	400.40							$\vdash$
	Commingled STS-1 Local Loop	+	-	HFRS1 HFQC6	UDLS1	320.51	551.38 199.23	338.08 118.62	173.00 50.16	120.42 48.59	<b>-</b>		-				
$\vdash$	Commingled DS3/DS1 Channel System Commingled DS3 Interoffice Channel	-	-	HFQC6	MQ3 U1TF3	158.20 1.175.15	335.40	219.24	50.16 89.57	48.59 87.75			-				<del>                                     </del>
$\vdash$	Commingled DS3 Interoffice Channel Mileage	+	<b>—</b>	HFQC6	1L5XX	4.97	333.40	213.24	03.57	67.75			<del> </del>				<b>—</b>
$\vdash$	Commingled DS3 Interoffice Channel Mileage  Commingled STS-1Interoffice Channel	+	-	HFRST	U1TFS	1,149.51	350.40	219.24	89.57	87.75	<b>-</b>	-					<del></del>
	Commingled STS-1Interoffice Channel Mileage	+		HFRST	1L5XX	4.97	330.40	215.24	65.57	61.75	<b>—</b>		1				<del></del>
$\vdash$	Commingled 313-11teroffice Charlier Mileage  Commingled Dark Fiber - Interoffice Transport, Per Four Fiber	+			0/01	4.51				<b>†</b>			1				
	Strands, Per Route Mile Or Fraction Thereof			HEQDL	1L5DF	30.74				_							1
	Commingled Dark Fiber - Interoffice Transport, Per Four Fiber	1				554				1			1				
	Strands, Per Route Mile Or Fraction Thereof			HEQDL	UDF14		732.53	192.67	377.27	241.67	1	1					1
	UNE to Commingled Conversion Tracking			XDH1X, HFQC6	CMGUN	0.00	0.00	0.00	0.00	0.00							
	SPA to Commingled Conversion Tracking			XDH1X, HFQC6	CMGSP	0.00	0.00	0.00	0.00	0.00							
LNP Query Ser	vice																
	LNP Charge Per query					0.0008695											
	LNP Service Establishment Manual						13.82	13.82	12.71	12.71							
	LNP Service Provisioning with Point Code Establishment						953.27	487.00	431.95	317.61							
911 PBX LOCA										L							<del></del>
911 PE	X LOCATE DATABASE CAPABILITY	_		lopppo	ODDELL		4 044 00			1							-
	Service Establishment per CLEC per End User Account Changes to TN Range or Customer Profile	+	-	9PBDC 9PBDC	9PBEU 9PBTN		1,814.00			-	<b> </b>						<del></del>
	Per Telephone Number (Monthly)		-	9PBDC 9PBDC	9PBTN 9PBMM	0.07	181.57										₩
$\vdash$		+	-	9PBDC	9PBPC	0.07	533.00				<b>-</b>	-					<del></del>
$\vdash$	Change Company (Service Provider) ID PBX Locate Service Support per CLEC (Monthlt)	+	-	9PBDC 9PBDC	9PBPC 9PBMR	179.88	533.00			-	<b>-</b>						<del></del>
$\vdash$	Service Order Charge	+		9PBDC	9PBSC	179.88	7.86										<b>—</b>
911 DE	X LOCATE TRANSPORT COMPONENT			5. 550	טוָט וּט		7.00						1				$\vdash$
See At																	$\vdash$
00074			Ι														
	II.																

UNBUNDLE	D NETWORK ELEMENTS - Kentucky												Att: 2 Exh: A				
CATEGORY	RATE ELEMENTS	interim	Zone	BCS	usoc			RATES(\$)			Svc Order Submitted Elec per LSR	Submitted	Charge - Manual Svc Order vs. Electronic- 1st	Charge - Manual Svc Order vs. Electronic- Add'l	Incremental Charge - Manual Svc Order vs. Electronic- Disc 1st	Charge - Manual Svc Order vs.	
						Rec	Nonrec	curring	Nonrecurring	Disconnect	and the Co	11441	OSS	Rates(\$)	1.1 (-0.1 -1.1	Liettooosii	
			500			Rec	First	Add'I	First	Add'l	SOMEC	SOMAN	SOMAN	SOMAN	SOMAN	SOMAN	
Note: R	ates displaying an "I" in Interim column are interim as a result	of a Con	missio	n order.													

CATEGORY RATE ELEMENTS Interi m Zone BCS USOC RATES (\$)  Svc Order Submitted Submitted Submitted Submitted Submitted Submitted Charge - Ch	UNBUNDLE	D NETWORK ELEMENTS - Kentucky		_										Attachmen	t: 2 Exh. B		
	CATEGORY			Zone	BCS	usoc	ı	Nag		Monreever	a Diagrams	Submitted Elec	Submitted Manually	Incremental Charge - Manual Svc Order vs. Electronic- 1st	Incremental Charge - Manual Svc Order vs. Electronic- Add'l	Charge - Manual Svc Order vs. Electronic-	Charge -
						+	Rec					SOMEC	SOMAN			SOMAN	SOMAN
2 Week Holder for ALT COURTAL SUBSECRIBER LEW HOLDS COMPARISE LOOP   1						1		rnat	Auui	riist	Auu	SOMEC	JOWAN	JOWAN	JOWAN	SOWAN	JOWAN
2 Week Holder for ALT COURTAL SUBSECRIBER LEW HOLDS COMPARISE LOOP   1	UNBUNDLED	XCHANGE ACCESS LOOP															
S. Kediny reservation - Zone 1   UNIL			TIBLE	LOOP													
2 Wine Unknowled PRSC Loop including manual service inquity   2 UHL					F1 P2												
St. Incliny reservation - Zone 2   UHE   UHE XX   10.09				1	UHL	UHL2X	10.06										
2   2   2   2   2   2   2   2   2   2				_		11111 004	40.00										
S. Cacity reservation - Zene 3   3   UHL   UHR, UHR, UMR, UMR, UMR, UMR, UMR, UMR, UMR, UM				2	UHL	UHLZX	10.99										
2 We Dubunded HDSL Loop without manual service Inquiry and facility researction - Zero 2 and service Inquiry 2 by HL DHLRW 10.99 by HL DHL				3	UHI	UHI 2X	12.20										
and facility reservation - Zene 1 2 Wire Unbrunded HSSL Loop without manual service inquiry 2 Wire Unbrunded HSSL Loop without menual service inquiry 3 UHL UHLZW 12.20  2 Wire Unbrunded HSSL Loop without menual service inquiry 3 UHL UHLZW 12.20  4 Wire HIGH BIT RATE DIGTAL SUBSECRETAINE (HOSE) COMPATIBLE LOOP 4 Wire Unbrunded HSSL Loop industring manual service inquiry 3 und facility reservation - Zene 1 4 Wire Unbrunded HSSL Loop industring manual service inquiry 3 und facility reservation - Zene 2 4 Wire Unbrunded HSSL Loop without manual service inquiry 4 und facility reservation - Zene 3 4 Wire Unbrunded HSSL Loop without manual service inquiry 5 und facility reservation - Zene 3 4 Wire Unbrunded HSSL Loop without manual service inquiry 6 und facility reservation - Zene 3 4 Wire Unbrunded HSSL Loop without manual service inquiry 6 und facility reservation - Zene 3 4 Wire Unbrunded HSSL Loop without manual service inquiry 6 und facility reservation - Zene 3 4 Wire Unbrunded HSSL Loop without manual service inquiry 6 und facility reservation - Zene 2 4 Wire Unbrunded HSSL Loop without manual service inquiry 7 und 10 UHL UNLAW 18.50 8 und facility reservation - Zene 2 4 Wire Unbrunded HSSL Loop without manual service inquiry 8 und facility reservation - Zene 2 4 Wire Unbrunded HSSL Loop without manual service inquiry 8 und facility reservation - Zene 2 4 Wire Unbrunded HSSL Loop without manual service inquiry 8 und 10 UNLAW 18.50 9 u					OTIL	OTILEX	12.20										
and facility reservation - Zone 2   2   UHL		and facility reservation - Zone 1		1	UHL	UHL2W	10.06										
2 West Dubstanded HSSL Lossy without manual service inquiry and feethy reserved in LSSL Lossy without manual service inquiry and feethy reserved in LSSL Lossy including manual service inquiry and feethy reserved in LSSL Lossy including manual service inquiry and feethy reserved in LSSL Lossy including manual service inquiry and feethy reserved in LSSL Lossy including manual service inquiry and feethy reserved in LSSL Lossy including manual service inquiry and feethy reserved in LSSL Lossy including manual service inquiry and feethy reserved in LSSL Lossy including manual service inquiry and feethy reserved in LSSL Lossy industry in LSSL Lossy industry in LSSL Lossy industry in LSSL Lossy industry in LSSL Lossy industry in LSSL Lossy industry in LSSL Lossy industry in LSSL Lossy industry in LSSL Lossy industry in LSSL Lossy industry in LSSL Lossy industry in LSSL Lossy LSSL Lossy in LSSL Lossy LSSL Lossy LSSL Lossy LSSL Lossy LSSL LSSL Lossy LSSL LSSL Lossy LSSL LSSL LSSL LSSL LSSL LSSL LSSL L					2010	7.72 - 8.77 - 1	10.00										
and facility networkinor - Zone 3				2	UHL	UHL2W	10.99										
A-With Ending Hospitals (Loop Industing manual service Inquiry   1				_			40.00										
4 Wise Unbounded HOSL Loop including manual service inquiry   1 UHL	4 WIDE		TIDLE		UHL	UHL2W	12.20										
and facility reservation - Zone 1	4-441/		TIBLE	LUUP													
A-Wire Unburded HDSL Loop including manual service inquiry and facility reservation - Zere 3   1   2   UHL				1	UHL	UHL4X	16.04										
A-Vive Unburided HDSL Loop including manual service inquiry and facility reservation. Zone 3		4-Wire Unbundled HDSL Loop including manual service inquiry															
A - A - A - A - A - A - A - A - A - A			1	2	UHL	UHL4X	18.03										
Additional content				3	UHL	UHL4X	19.53										
4-Wire Unbunded HDSL Loop without manual service inquiry and facility reservation - Zone 2																	
and facility reservation - Zone 2				1	UHL	UHL4W	16.04										
4-Wire Unblunded HDSL Loop without manual service inquiry and facility reservation. Zone 3   3 UHL				2	UHL	UHL4W	18.03										
### UNITED ST Digital Loop - Zone 1						41											
4-Wire DSI Digital Loop - Zone 1				3	UHL	UHL4W	19.53										
A-Wire DSI Digital Loop - Zone 2	4-WIRE				2.2	1, -2-2											
A-Wire DST Digital Loop - Zone 3   3 USL																	
HIGH CAPACITY UNBUNDLED LOCAL LOOP																	<del> </del>
High Capacity Unbundled Local Loop - DS3 - Per Mile per month	HIGH CARACI			3	USL	USLAA	342.42										
Month	HIGH CAFACI					+ -											
High Capacity Unbundled Local Loop - DS3 - Facility Termination per month  High Capacity Unbundled Local Loop - STS-1 - Per Mile per month High Capacity Unbundled Local Loop - STS-1 - Facility Termination per month  UDLSX  UDLSX  UDLSX  UDLSX  UDLSX  UDLSX  UDLSX  UDLSX  UDLSX  UDLSX  UDLSX  UDLSX  UDLSX  UDLSX  UDLSY  UDLSX  UDL					UE3	1L5ND	10.64										
High Capacity Unbundled Local Loop - STS-1 - Per Mile per month High Capacity Unbundled Local Loop - STS-1 - Facility High Capacity Unbundled Local Loop - STS-1 - Facility UNBUNDLED DEDICATED TRANSPORT UNBUNDLED DEDICATED TRANSPORT INTEROFFICE CHANNEL - DEDICATED TRANSPORT Interoffice Channel - Dedicated Channel - DS1 - Per Mile per month U1TD1 1L5XX 0.26 Interoffice Channel - Dedicated Transport - DS1 - Facility Termination Interoffice Channel - Dedicated Transport - DS3 - Per Mile per month U1TD1 U1TF1 110.45 Interoffice Channel - Dedicated Transport - DS3 - Per Mile per month U1TD3 1L5XX 5.72 Interoffice Channel - Dedicated Transport - DS3 - Facility Termination per month U1TD3 U1TF3 1351.42 Interoffice Channel - Dedicated Transport - STS-1 - Per Mile per month U1TD3 U1TF3 1351.42 Interoffice Channel - Dedicated Transport - STS-1 - Per Mile per month U1TS1 U1TS1 1L5XX 5.72 UNBUNDLED DARK FIBER  Dark Fiber - Interoffice Transport, Per Four Fiber Strands, Per Route Mile Or Fraction Thereof UDE, UDF, UDFCX 1L5DF 35.35		High Capacity Unbundled Local Loop - D\$3 - Facility			The Control of the Co												
month   High Capacity Unbundled Local Loop - STS-1 - Facility   UDLSX   1L5ND   10.64					UE3	UE3PX	354.56										
High Capacity Unbundled Local Loop - STS-1 - Facility Termination per month  UDLSX  UDLS1  368.59  UNBUNDLED DEDICATED TRANSPORT  INTEROFFICE CHANNEL - DEDICATED TRANSPORT  Interoffice Channel - Dedicated Channel - DS1 - Per Mile per month  Interoffice Channel - Dedicated Tranport - DS1 - Facility Termination  Interoffice Channel - Dedicated Transport - DS3 - Per Mile per month  Interoffice Channel - Dedicated Transport - DS3 - Per Mile per month  Interoffice Channel - Dedicated Transport - DS3 - Facility Termination per month  U1TD3					LID/ OV	41.515											
Termination per month			-	-	UDLSX	TL5ND	10.64			1							
UNBUNDLED DEDICATED TRANSPORT  INTEROFFICE CHANNEL - DEDICATED TRANSPORT  Interoffice Channel - Dedicated Channel - DS1 - Per Mile per month  Interoffice Channel - Dedicated Transport - DS1 - Facility Termination  Interoffice Channel - Dedicated Transport - DS1 - Facility Termination  Interoffice Channel - Dedicated Transport - DS3 - Per Mile per month Interoffice Channel - Dedicated Transport - DS3 - Facility Termination per month  Interoffice Channel - Dedicated Transport - STS-1 - Per Mile per month Interoffice Channel - Dedicated Transport - STS-1 - Per Mile per month Interoffice Channel - Dedicated Transport - STS-1 - Per Mile per month Interoffice Channel - Dedicated Transport - STS-1 - Facility Termination  U1TS1  U1TS1  U1TS1  U1TFS  1321.94  UNBUNDLED DARK Fiber - Interoffice Transport, Per Four Fiber Strands, Per Route Mile Or Fraction Thereof					LIDI SY	LIDI S1	368 50										
Interoffice Channel - Dedicated Channel - DS1 - Per Mile per month  Interoffice Channel - Dedicated Transport - DS1 - Per Mile per month  Interoffice Channel - Dedicated Transport - DS3 - Per Mile per month  Interoffice Channel - Dedicated Transport - DS3 - Per Mile per month  Interoffice Channel - Dedicated Transport - DS3 - Per Mile per month  Interoffice Channel - Dedicated Transport - DS3 - Facility  Termination per month  Interoffice Channel - Dedicated Transport - DS3 - Facility  Interoffice Channel - Dedicated Transport - STS-1 - Per Mile per month  Interoffice Channel - Dedicated Transport - STS-1 - Per Mile per month  U1TS1	UNBUNDLED I				UDLOX	UDL31	300.35										
Interoffice Channel - Dedicated Channel - DS1 - Per Mile per month  Interoffice Channel - Dedicated Tranport - DS1 - Facility Termination  Interoffice Channel - Dedicated Transport - DS3 - Per Mile per month Interoffice Channel - Dedicated Transport - DS3 - Per Mile per month Interoffice Channel - Dedicated Transport - DS3 - Facility Termination per month Interoffice Channel - Dedicated Transport - STS-1 - Per Mile per month Interoffice Channel - Dedicated Transport - STS-1 - Per Mile per month Interoffice Channel - Dedicated Transport - STS-1 - Per Mile per month Interoffice Channel - Dedicated Transport - STS-1 - Facility Termination  U1TD3  U1TD3  U1TT3  U1TT3  1351.42  U1TTS1  IL5XX  5.72  Interoffice Channel - Dedicated Transport - STS-1 - Facility Termination  U1TS1  U1																	1
Interoffice Channel - Dedicated Transport - DS1 - Facility Termination Interoffice Channel - Dedicated Transport - DS3 - Per Mile per month U1TD3 U1TD		Interoffice Channel - Dedicated Channel - DS1 - Per Mile per			LIATD4	11.577	0.26										
Termination U1TD1 U1TF1 110.45	<del>                                     </del>				UTIDI	IFSYV	U.2b			1	1	<del>                                     </del>					
month   U1TD3   1L5XX   5.72		Termination			U1TD1	U1TF1	110.45										
Interoffice Channel - Dedicated Transport - DS3 - Facility Termination per month U1TD3 U1TF3 1351.42  Interoffice Channel - Dedicated Transport - STS-1 - Per Mile per month U1TS1 1L5XX 5.72  Interoffice Channel - Dedicated Transport - STS-1 - Facility Termination UNBUNDLED DARK FIBER  Dark Fiber - Interoffice Transport, Per Four Fiber Strands, Per Route Mile Or Fraction Thereof  UDF, UDFCX 1L5DF 35.35					LIATES	11.577	5.72										
Interoffice Channel - Dedicated Transport - STS-1 - Per Mile per month  Interoffice Channel - Dedicated Transport - STS-1 - Facility Termination  U1TS1  U1T		Interoffice Channel - Dedicated Transport - DS3 - Facility				11											
month					U1TD3	U1TF3	1351.42										
Termination		month			U1TS1	1L5XX	5.72										
UNBUNDLED DARK FIBER  Dark Fiber - Interoffice Transport, Per Four Fiber Strands, Per Route Mile Or Fraction Thereof  UDF, UDFCX 1L5DF 35.35					U1TS1	UITES	1321 04										
Dark Fiber - Interoffice Transport, Per Four Fiber Strands, Per Route Mile Or Fraction Thereof  UDF, UDFCX 1L5DF 35.35	UNBU				2.101	51110	1021.04										
						1 y											
ENHANCED EXTENDED LINK (EELs)					UDF, UDFCX	1L5DF	35.35										
	ENHANCED EX	(TENDED LINK (EELs)															

BUNDLED NETWORK ELEMENTS - Kentucky												Attachmen	t: 2 Exh. B		
EGORY RATE ELEMENTS	Interi m	Zone	BCS	usoc			RATES (\$)				Submitted Manually	Charge -	Charge -	Incremental Charge - Manual Svc Order vs. Electronic- Disc 1st	Charge
				_	22	Nonn	ecurring	Nonrecurrin	g Disconnect			OSS	Rates (\$)		
					Rec	First	Add'l	First	Add'l	SOMEC	SOMAN	SOMAN	SOMAN	SOMAN	SOMAN
NOTE: The monthly recurring and non-recurring charges below will	apply a	nd the	Switch-As-Is Char	rge will not app	oly for UNE com	binations pr									
NOTE: The monthly recurring and the Switch-As-Is Charge and not															
EXTENDED 4-WIRE DS1 DIGITAL EXTENDED LOOP WITH DEDICAT								ĺ							
4-Wire DS1 Digital Loop in Combination - Zone 1		1	UNC1X	USLXX	99.44										
4-Wire DS1 Digital Loop in Combination - Zone 2		2	UNC1X	USLXX	131.22										
4-Wire DS1 Digital Loop in Combination - Zone 3		3	UNC1X	USLXX	342.42										
Interoffice Transport - Dedicated - DS1 combination - Per Mile per month			UNC1X	1L5XX	0.22										
Interoffice Transport - Dedicated - DS1 combination - Facility Termination per month			UNC1X	U1TF1	90.87										
EXTENDED DS3 DIGITAL EXTENDED LOOP WITH DEDICATED DS3	INTERC			011111	00.07										
DS3 Local Loop in combination - per mile per month	INTERE		UNC3X	1L5ND	10.64										
DS3 Local Loop in combination - Facility Termination per month			UNC3X	UE3PX	354.56										
Interoffice Transport - Dedicated - DS3 - Per Mile per month			UNC3X	1L5XX	4.70										
Interoffice Transport - Dedicated - DS3 combination - Facility Termination per month			UNC3X	U1TF3	1111.92										
EXTENDED STS-1 DIGITAL EXTENDED LOOP WITH DEDICATED ST	TS-1 INT	EROFF	ICE TRANSPORT												
STS-1 Local Loop in combination - per mile per month			UNCSX	1L5ND	10.64			1		1					
STS-1 Local Loop in combination - Facility Termination per month			UNCSX	UDLS1	368.59										
Interoffice Transport - Dedicated - STS-1 combination - per mile per month			UNCSX	1L5XX	4.70										
Interoffice Transport - Dedicated - STS-1 combination - Facility Termination per month			UNCSX	U1TFS	1087.66										

LOCAL INT	ERCONNECTION - Kentucky												Att: 3 Exh: A			
CATEGORY	RATE ELEMENTS	Interim	Zone	BCS	USOC			RATES(\$)			Svc Order Submitted Elec per LSR	Svc Order Submitted Manually per LSR	Incremental Charge - Manual Svc Order vs. Electronic- 1st	Incremental Charge - Manual Svc Order vs. Electronic- Add'l	Incremental Charge - Manual Svc Order vs. Electronic- Disc 1st	Increment Charge Manual St Order vs Electroni Disc Add
						Rec	Nonred First	curring Add'I	Nonrecurring First	Disconnect Add'l	SOMEC	SOMAN	OSS	Rates(\$) SOMAN	SOMAN	SOMAN
							riist	Addi	FIISL	Add I	SUMEC	SUMAN	SUMAN	SUMAN	SUMAN	SUMAN
LOCAL INTER	CONNECTION (CALL TRANSPORT AND TERMINATION)															
ISP-BC	OUND TRAFFIC															
	ISP-Bound, per MOU					0.0007										
END O	PFICE SWITCHING End Office Switching Function, per MOU					0.0014083										
TANDA	EM SWITCHING		1			0.0014063										
TAND.	Tandem Switching Function Per MOU					0.0006772										
	Multiple Tandem Switching, per MOU (applies to intial tandem only)					0.0006772										
	Tandem Intermediary Charge, per MOU*					0.0025										
4 = 6 -	Tandem Intermediary Charge, per MOU* (E:6/30/2010)					0.0025										
	charge is applicable only to transit traffic and is applied in addition	n to app	olicable	switching and/or int	erconnection	charges.										
IRUNI	K CHARGE Installation Trunk Side Service - per DS0	1		OHD	TPP6X	1	21.58	8.13								T
	Installation Trunk Side Service - per DS0			OHD	TPP9X		21.58	8.13								
	Dedicated End Office Trunk Port Service-per DS0**			OHD	TDEOP	0.00	21100	0.10								
	Dedicated End Office Trunk Port Service-per DS1**			OH1 OH1MS	TDE1P	0.00										
	Dedicated Tandem Trunk Port Service-per DS0**			OHD	TDWOP	0.00										
	Dedicated Tandem Trunk Port Service-per DS1**			OH1 OH1MS	TDW1P	0.00										
	rate element is recovered on a per MOU basis and is included in ON TRANSPORT (Shared)	the End	d Office	Switching and Tane	dem Switchin	g, per MOU rate	elements									
	Common Transport - Per Mile, Per MOU					0.000003										
	Common Transport - Facilities Termination Per MOU		_		-	0.0007466										
	CONNECTION (DEDICATED TRANSPORT) OFFICE CHANNEL - DEDICATED TRANSPORT		l													
INTER	Interoffice Channel - Dedicated Transport - 2-Wire Voice Grade - Per Mile per month			ОНМ	1L5NF	0.01										
	Interoffice Channel - Dedicated Transport- 2- Wire Voice Grade - Facility Termination per month			ОНМ	1L5NF	29.11	47.34	31.78	22.77	8.75						
	Interoffice Channel - Dedicated Transport - 56 kbps - per mile per month			ОНМ	1L5NK	0.0115										
	Interoffice Channel - Dedicated Transport - 56 kbps - Facility Termination per month			ОНМ	1L5NK	20.97	47.35	31.78	22.77	8.75						
	Interoffice Channel - Dedicated Transport - 64 kbps - per mile per month			ОНМ	1L5NK	0.0115										
	Interoffice Channel - Dedicated Transport - 64 kbps - Facility						1.00			0.00						
	Termination per month Interoffice Channel - Dedicated Channel - DS1 - Per Mile per			ОНМ	1L5NK	20.97	47.35	31.78	22.77	8.75						
	month Interoffice Channel - Dedicated Tranport - DS1 - Facility			OH1, OH1MS	1L5NL	0.23					4					
	Termination per month Interoffice Channel - Dedicated Transport - DS3 - Per Mile per			OH1, OH1MS	1L5NL	96.04	105.52	98.46	23.09	20.49						<b>-</b>
	month			OH3, OH3MS	1L5NM	4.97										
	Interoffice Channel - Dedicated Transport - DS3 - Facility Termination per month			OH3, OH3MS	1L5NM	1,175.15	335.40	219.24	89.57	87.75						
LOCAL	CHANNEL - DEDICATED TRANSPORT			V												
	Local Channel - Dedicated - 2-Wire Voice Grade per month		_	OHM	TEFV2	18.57	265.78	46.96	46.79	4.98						
	Local Channel - Dedicated - 4-Wire Voice Grade per month Local Channel - Dedicated - DS1 per month			OHM OH1	TEFV4 TEFHG	19.86 40.46	266.48 209.60	47.65 176.51	47.54 30.21	5.73 21.07						-
	Local Channel - Dedicated - DS3 Facility Termination per month			ОН3	TEFHJ	576.05	551.38	338.08	173.00	120.42						
LOCAL	INTERCONNECTION MID-SPAN MEET		L	Ons	IICENI	5/6.05	551.38	330.08	173.00	120.42						
LOGAL	Local Channel - Dedicated - DS1 per month			OH1MS	TEFHG	0.00	0.00									
	Local Channel - Dedicated - DS3 per month			OH3MS	TEFHJ	0.00	0.00									
MULTI	PLEXERS															
	Channelization - DS1 to DS0 Channel System			OH1, OH1MS	SATN1	113.33	101.40	71.60	13.79	13.04						
	DS3 to DS1 Channel System per month			OH3, OH3MS	SATNS	158.20	199.23	118.62	50.16	48.59						
	DS3 Interface Unit (DS1 COCI) per month	1	1	OH1, OH1MS	SATCO	11.80	10.07	7.08			1					1

COLLOCAT	TION - Kentucky												Att: 4 Exh: B			
CATEGORY	RATE ELEMENTS	Interim	Zone	BCS	usoc			RATES(\$)			Svc Order Submitted Elec per LSR		Incremental Charge - Manual Svc Order vs. Electronic- 1st	Charge - Manual Svc Order vs. Electronic- Add'I	Incremental Charge - Manual Svc Order vs. Electronic- Disc 1st	Increment Charge - Manual Sv Order vs. Electronic Disc Add
			_			Rec		curring	Nonrecurring		201150	001111		Rates(\$)		001111
			-				First	Add'l	First	Add'l	SOMEC	SOMAN	SOMAN	SOMAN	SOMAN	SOMAN
PHYSICAL CO	NI OCATION		-						1							
Applic				l .		l l		I .	1		1					l
Дрыс	Physical Collocation - Initial Application Fee		T	CLO	PE1BA		3,773.54		1.01							
	Physical Collocation - Subsequent Application Fee			CLO	PE1CA		3,145.35		1.01							
	Physical Collocation - Co-Carrier Cross Connects/Direct Connect,			97.0												
	Application Fee, per application			CLO	PE1DT		584.20									
	Physical Collocation Administrative Only - Application Fee			CLO	PE1BL		742.12									
	Physical Collocation - Application Cost, Simple Augment		_	CLO	PE1KS		594.98		1.21							
	Physical Collocation - Application Cost, Minor Augment Physical Collocation - Application Cost, Intermediate Augment		-	CLO CLO	PE1KM PE1K1		834.26 1.059.00		1.21							
	Physical Collocation - Application Cost, Intermediate Adgment  Physical Collocation - Application Cost - Major Augment		+	CLO	PE1KJ		2,412.00		1.21							
Space	Preparation		_	CLO	FEIN	ll	2,412.00	l	1.21							
Орасс	Physical Collocation - Floor Space, per sq feet			CLO	PE1PJ	7.99										
	Physical Collocation - Space Enclosure, welded wire, first 50															
	square feet			CLO	PE1BX	166.83										
	Physical Collocation - Space enclosure, welded wire, first 100			1111												
	square feet		_	CLO	PE1BW	184.97										
	Physical Collocation - Space enclosure, welded wire, each			0.0	DE 4 0114	40.44										
-	additional 50 square feet  Physical Collocation - Space Preparation - C.O. Modification per		-	CLO	PE1CW	18.14										
	square ft.			CLO	PE1SK	2.32										
	Physical Collocation - Space Preparation, Common Systems			020	LIOK	2.02										
	Modifications-Cageless, per square foot			CLO	PE1SL	3.26										
	Physical Collocation - Space Preparation - Common Systems															
	Modifications-Caged, per cage			CLO	PE1SM	110.57										
	Physical Collocation - Space Preparation - Firm Order Processing			CLO	PE1SJ		1,206.07									
	Physical Collocation - Space Availability Report, per Central Office Requested			CLO	PE1SR		2,158.67									
Power				ICLO	PEISK		2,138.67									
rowei	Physical Collocation - Power, -48V DC Power - per Fused Amp	I	Т	1						1						
	Requested			CLO	PE1PL	8.06										
	Physical Collocation - Power, 120V AC Power, Single Phase, per															
	Breaker Amp			CLO	PE1FB	5.44										
	Physical Collocation - Power, 240V AC Power, Single Phase, per			100												
	Breaker Amp			CLO	PE1FD	10.88										
	Physical Collocation - Power, 120V AC Power, Three Phase, per			CLO	PE1FE	16.32										
-+-	Breaker Amp Physical Collocation - Power, 277V AC Power, Three Phase, per		+	CLO	FEIFE	10.32		l			-					
	Breaker Amp			CLO	PE1FG	37.68										
Cross	Connects (Cross Connects, Co-Carrier Cross Connects, and Pol	rts)			, 0	07.00				·						
	, , , , , , , , , , , , , , , , , , , ,			UEANL,UEQ,												
- 1				UNCNX, UEA, UCL,												
				UAL, UHL, UDN,												
-+	Physical Collocation - 2-wire cross-connect, loop, provisioning		_	UNCVX	PE1P2	0.0333	24.68	23.68	12.14	10.95						
	Dharlad Orffreshlar Andrews and Indiana and Indiana			UEA, UHL, UNCVX,	PE1P4	0.0665	04.00	00.00	40.77	44.40						
	Physical Collocation - 4-wire cross-connect, loop, provisioning		+	UNCDX, UCL, UDL WDS1L, WDS1S,	PE IP4	0.000	24.88	23.82	12.77	11.46						
				UXTD1, ULDD1,												
				USLEL, UNLD1,												
				U1TD1, UNC1X,												
				UEPSR, UEPSB, UEPSE, UEPSP,												
	Physical Collocation -DS1 Cross-Connect for Physical			USL, UEPEX,												
	Collocation, provisioning			UEPDX	PE1P1	1.48	44.23	31.98	12.81	11.57						
				UE3, U1TD3,												
- 1				UXTD3, UXTS1,												
					1				1	1	1			1		l
				UNC3X, UNCSX,												
				ULDD3, U1TS1,												
				ULDD3, U1TS1, ULDS1, UNLD3,												
				ULDD3, U1TS1,												

Page 1 of 5

COLLOCAT	ION - Kentucky												Att: 4 Exh: B			
CATEGORY	RATE ELEMENTS	Interim	Zone	BCS	USOC		Names	RATES(\$)	Nonrecurring	Discounce	Svc Order Submitted Elec per LSR	Svc Order Submitted Manually per LSR	Incremental Charge - Manual Svc Order vs. Electronic- 1st	Incremental Charge - Manual Svc Order vs. Electronic- Add'I	Incremental Charge - Manual Svc Order vs. Electronic- Disc 1st	Charge -
						Rec	Nonrec First	Add'I	First	Add'l	SOMEC	SOMAN	SOMAN	SOMAN	SOMAN	SOMAN
	Physical Collocation - 2-Fiber Cross-Connect			CLO, ULDO3, ULD12, ULD48, U1T03, U1T12, U1T48, UDLO3, UDL12, UDF ULDO3, ULD12,	PE1F2	3.75	41.93	30.51	14.76	11.84	SOMEC	SUMAN	SOMAN	SUMAN	SOMAN	SOMAN
	Physical Collocation - 4-Fiber Cross-Connect			ULD48, U1TO3, U1T12, U1T48, UDLO3, UDL12, UDF, UDFCX	PE1F4	6.65	51.29	39.87	19.41	16.49						
	Physical Collocation - Co-Carrier Cross Connects/Direct Connect - Fiber Cable Support Structure, per linear foot, per cable.			CLO	PE1ES	0.0012										
	Physical Collocation - Co-Carrier Cross Connect/Direct Connect - Copper/Coax Cable Support Structure, per linear foot, per cable.			CLO	PE1DS	0.0018										
	Physical Collocation 2-Wire Cross Connect, Port			UEPSR, UEPSP, UEPSE, UEPSB, UEPSX, UEP2C	PE1R2	0.0333	24.68	23.68	12.14	10.95						
	Physical Collocation 4-Wire Cross Connect, Port			UEPEX, UEPDD	PE1R4	0.0665	24.88	23.82	12.77	11.46						
Securit																
	Physical Collocation - Security Escort for Basic Time - normally scheduled work, per half hour			CLO	PE1BT		33.98	21.53								
	Physical Collocation - Security Escort for Overtime - outside of normally scheduled working hours on a scheduled work day, per half hour			CLO	PE1OT		44.00	27.81								
	Physical Collocation - Security Escort for Premium Time - outside			CLO	PEIOI		44.26	21.01								
	of scheduled work day, per half hour  Physical Collocation - Security Access System, Security System,			CLO	PE1PT		54.54	34.09								
	per Central Office			CLO	PE1AX	76.10										
	Physical Collocation -Security Access System - New Card Activation, per Card Activation (First), per State			CLO	PE1A1	0.058	55.79									
	Physical Collocation-Security Access System-Administrative Change, existing Access Card, per Request, per State, per Card			CLO	PE1AA		15.64									
	Physical Collocation - Security Access System - Replace Lost or			01.0	DEALD		45.74									
	Stolen Card, per Card Physical Collocation - Security Access - Initial Key, per Key			CLO	PE1AR PE1AK		45.74 26.29									
	Physical Collocation - Security Access - Key, Replace Lost or															
	Stolen Key, per Key			CLO	PE1AL		26.29									
CFA	Physical Collocation - CFA Information Resend Request, per premises, per arrangement, per request			CLO	PE1C9		77.55									
Cable	Records - Note: The rates in the First & Additional columns will a	ctually l	e billed	as "Initial I" and "S	ubsequent S"	respectively										
	Physical Collocation - Cable Records, per request Physical Collocation, Cable Records, VG/DS0 Cable, per cable			CLO	PE1CR	I		S 980.01	267.02							
	record (maximum 3600 records)  Physical Collocation, Cable Records, VG/DS0 Cable, per each 100 pair			CLO	PE1CO		656.37 9.65		379.70 11.84							
	Physical Collocation, Cable Records, DS1, per T1 TIE			CLO	PE1C1		4.52		5.54							
	Physical Collocation, Cable Records, DS3, per T3 TIE Physical Collocation - Cable Records, Fiber Cable, per cable			CLO	PE1C3		15.81		19.39							
$\vdash$	record (maximum 99 records)			CLO	PE1CB		169.63		154.85							
10.41	Physical Collocation, Cable Records, CAT5/RJ45			CLO	PE1C5		4.52		5.54							
Virtual	to Physical  Physical Collocation - Virtual to Physical Collocation Relocation, per Voice Grade Circuit			CLO	PE1BV		33.00									
	Physical Collocation - Virtual to Physical Collocation Relocation,															
	per DSO Circuit Physical Collocation - Virtual to Physical Collocation Relocation,			CLO	PE1BO		33.00									
	per DS1 Circuit  Physical Collocation - Virtual to Physical Collocation Relocation,			CLO	PE1B1		52.00									

COLLOCA	ATION - Kentucky												Att: 4 Exh: B			
CATEGORY		Interin	Zone	BCS	USOC			RATES(\$)			Svc Order Submitted Elec per LSR		Incremental Charge - Manual Svc Order vs. Electronic- 1st	Incremental Charge - Manual Svc Order vs. Electronic- Add'l	Incremental Charge - Manual Svc Order vs. Electronic- Disc 1st	Increment Charge Manual Sy Order vs Electronic Disc Add
						Rec	Nonrec		Nonrecurring					Rates(\$)		
			1				First	Add'l	First	Add'l	SOMEC	SOMAN	SOMAN	SOMAN	SOMAN	SOMAN
	Physical Collocation - Virtual to Physical Collocation In-Place, Per Voice Grade Circuit			CLO	PE1BR		22.49									
	Physical Collocation Virtual to Physical Collocation In-Place, Per DSO Circuit			CLO	PE1BP		22.49									
	Physical Collocation - Virtual to Physical Collocation In-Place, Per DS1 Circuit			CLO	PE1BS		32.71									
	Physical Collocation - Virtual to Physical Collocation In-Place, per DS3 Circuit			CLO	PE1BE		32.71									
Entra	ance Cable		1	1020	I LIDE		UZ.71									
	Physical Collocation - Fiber Cable Installation, Pricing, non- recurring charge, per Entrance Cable			CLO	PE1BD		1,729.11		45.16							
	Physical Collocation - Fiber Cable Support Structure, per Entrance Cable			CLO	PE1PM	19.86	-									
						10.00	7.75									
VIDTUAL CO	Physical Collocation - Fiber Entrance Cable Installation, per Fiber DLLOCATION	-	-	CLO	PE1ED		7.75									
	ication				1	1									<u> </u>	ļ
Appli	Virtual Collocation - Application Fee	1	I	AMTFS	EAF		2,419.86		1.01							
	Virtual Collocation - Co-Carrier Cross Connects/Direct Connect.		1				2,410.00		1.01							
	Application Fee, per application		L	AMTFS	VE1CA		584.20									
	Virtual Collocation Administrative Only - Application Fee			AMTFS	VE1AF		742.12									
Spac	ce Preparation		_	Lureo	leon											
D	Virtual Collocation - Floor Space, per sq. ft.		1	AMTFS	ESPVX	7.99								L		
Pow	Virtual Collocation - Power, per fused amp		Т	AMTFS	ESPAX	8.06								1		1
Cros	s Connects (Cross Connects, Co-Carrier Cross Connects, and Po	rts)	-	p.mirro	1-01 ///	0.00								1	1	
	Virtual Collocation - 2-wire cross-connect, loop, provisioning  Virtual Collocation - 4-wire cross-connect, loop, provisioning			UEANL, UEA, UDN, UAL, UHL, UCL, UEQ, UNCVX, UNCDX, UNCNX UEA, UHL, UCL, UDL, UNCVX, UNCDX	UEAC2	0.0309	24.68	23.68	12.14	10.95						
	Virtual collocation - Special Access & UNE, cross-connect per DS1			ULR, UXTD1, UNC1X, ULDD1, U1TD1, USLEL, UNLD1, USL, UEPEX, UEPDX USL, UE3, U1TD3,	CNC1X	1.48	44.23	31.98	12.81	11.57						
	Virtual collocation - Special Access & UNE, cross-connect per DS3			USL, UE3, UTD3, UXTS1, UXTD3, UNC3X, UNCSX, ULDD3, U1TS1, ULDS1, UDLSX, UNLD3, XDEST	CND3X	18.89	41.93	30.51	14.75	11.83						
	Virtual Collocation - 2-Fiber Cross Connects			UDL12, UDLO3, U1T48, U1T12, U1TO3, ULDO3, ULD12, ULD48, UDI	- CNC2F	3.80	41.94	30.51	14.76	11.84						
	Virtual Collocation - 4-Fiber Cross Connects			UDL12, UDLO3, U1T48, U1T12, U1TO3, ULDO3, ULD12, ULD48, UDI	- CNC4F	7.59	51.29	39.87	19.41	16.49						
	Virtual Collocation - 4-Fiber Cross Connects				1	1								1		
	Virtual Collocation - 4-Fiber Cross Connects  Virtual Collocation - Co-Carrier Cross Connects/Direct Connect - Fiber Cable Support Structure, per linear foot, per cable			AMTFS	VE1CB	0.0012										
	Virtual Collocation - Co-Carrier Cross Connects/Direct Connect -			AMTFS	VE1CB	0.0012										
	Virtual Collocation - Co-Carrier Cross Connects/Direct Connect - Fiber Cable Support Structure, per linear foot, per cable  Virtual Collocation - Co-Carrier Cross Connects/Direct Connect -						24.68	23.68	12.14	10.95						

COLLOCATIO	ON - Kentucky												Att: 4 Exh: B			
ATEGORY	RATE ELEMENTS	Interim	Zone	BCS	USOC			RATES(\$)			Svc Order Submitted Elec per LSR		Incremental Charge - Manual Svc Order vs. Electronic- 1st	Incremental Charge - Manual Svc Order vs. Electronic- Add'I	Incremental Charge - Manual Svc Order vs. Electronic- Disc 1st	Charge Manual St Order vs Electronic Disc Add
						Rec	Nonrec		Nonrecurring		COMEO	COMMAN	OSS	Rates(\$)	COMMAN	SOMAN
CFA				l			First	Add'l	First	Add'l	SUMEC	SOMAN	SOMAN	SOMAN	SOMAN	SUMAN
	Virtual Collocation - CFA Information Resend Request, per															
	Premises, per Arrangement, per request			AMTFS	VE1QR		77.55									
	ecords - Note: The rates in the First & Additional columns will a	ctually b	e hiller			enectively	11.55									
	Virtual Collocation Cable Records - per request	ctually D	c Dilice	AMTFS	VE1BA	Specifical	I 1524.45	S 980.01	267.02							T .
	Virtual Collocation Cable Records - VG/DS0 Cable, per cable			7441110	, LIDA		1024.40	0 000.01	207.02							
	record			AMTFS	VE1BB		656.37		379.70							
	Virtual Collocation Cable Records - VG/DS0 Cable, per each 100															
p	pair			AMTFS	VE1BC		9.65		11.84							
V	Virtual Collocation Cable Records -DS1, per T1TIE			AMTFS	VE1BD		4.52		5.54							
	Virtual Collocation Cable Records - DS3, per T3TIE			AMTFS	VE1BE		15.81		19.39							
	Virtual Collocation Cable Records - Fiber Cable, per 99 fiber			799			100									
	records			AMTFS	VE1BF		169.63		154.85							
	Virtual Collocation Cable Records - CAT 5/RJ45			AMTFS	VE1B5		4.52		5.54							
Security																
	Virtual collocation - Security escort, basic time, normally scheduled				antn.			0.4.50								
	work hours			AMTFS	SPTBX		33.98	21.53								
	Virtual collocation - Security escort, overtime, outside of normally scheduled work hours on a normal working day			AMTFS	SPTOX		44.26	27.81								
	Virtual collocation - Security escort, premium time, outside of a			AWITES	SPIUX		44.20	21.01			+					
	scheduled work day			AMTFS	SPTPX		54.54	34.09								
Maintena				AWITTS	SFIFA		34.04	34.03								
	Virtual collocation - Maintenance in CO - Basic, per half hour			AMTFS	CTRLX		56.07	21.53								
	The second of th			7.1.1.1.0	011121		00.01	21.00								<b>†</b>
l lv	Virtual collocation - Maintenance in CO - Overtime, per half hour			AMTFS	SPTOM		73.23	27.81								
	The state of the s															
l v	Virtual collocation - Maintenance in CO - Premium per half hour			AMTFS	SPTPM		90.39	34.09								
Entrance	Cable				•						•					
	Virtual Collocation - Cable Installation Charge, per cable			AMTFS	ESPCX		1,729.11		45.16							
	Virtual Collocation - Cable Support Structure, per cable			AMTFS	ESPSX	17.38										
	IN THE REMOTE SITE															
	Remote Site Collocation			lo, one	lac.co.		0.47 70		202.22							
	Physical Collocation in the Remote Site - Application Fee			CLORS CLORS	PE1RA PE1RB	219.67	617.78		338.89							
	Cabinet Space in the Remote Site per Bay/ Rack			CLURS	PEIRB	219.07					_					<del> </del>
	Physical Collocation in the Remote Site - Security Access - Key			CLORS	PE1RD		26.29									
	Physical Collocation in the Remote Site - Space Availability Report			CLORG	FLIND		20.23				+					<del>                                     </del>
	per Premises Requested			CLORS	PE1\$R		232.64									
P	Physical Collocation in the Remote Site - Remote Site CLLI Code															
	Request, per CLLI Code Requested			CLORS	PE1RE		75.40									
	Remote Site DLEC Data (BRSDD), per Compact Disk, per CO			CLORS	PE1RR		233.42									
	Physical Collocation - Security Escort for Basic Time - normally			essin'e												
	scheduled work, per half hour			CLORS	PE1BT		33.98	21.53								
	Physical Collocation - Security Escort for Overtime - outside of															
	normally scheduled working hours on a scheduled work day, per															
	nalf hour			CLORS	PE10T		44.26	27.81								
	Physical Collocation - Security Escort for Premium Time - outside			11000												
0	of scheduled work day, per half hour			CLORS	PE1PT		54.54	34.09								
	t Remote Site Collocation Remote Site-Adjacent Collocation-Application Fee			CLORS	PE1RU		755.62	755.62								
	Remote Site-Adjacent Collocation-Application Fee			CLORS	PEIRO		755.02	755.62			+ -					-
	Remote Site-Adjacent Collocation - Real Estate, per square foot			CLORS	PE1RT	0.134										
- I	remote offe-regaterit conocation - real Estate, per square foot			OLONG	FEIN	0.134										-
R	Remote Site-Adjacent Collocation - AC Power, per breaker amp			CLORS	PE1RS	6.27					1					
	Security Escort and/or Add'l Engineering Fees become necess	ary for a	djace				e appropriate ra	ites.			-					
Virtual Re	emote Site Collocation															
	Virtual Collocation in the Remote Site - Application Fee			VE1RS	VE1RB		617.78		338.89							
	Virtual Collocation in the Remote Site - Per Bay/Rack of Space			VE1R\$	VE1RC	219.67										
V	Virtual Collocation in the Remote Site - Space Availability Report			- February	1.00		s manufacture									
р	per Premises requested			VE1R\$	VE1RR		232.64									
V	Virtual Collocation in the Remote Site - Remote Site CLLI Code															
	Request, per CLLI Code Requested	i		VE1R\$	VE1RL	l	75.40		ı							1
DJACENT COL	request, per OEEI Code requested			12110			10,10									

COLLOCA	TION - Kentucky												Att: 4 Exh: B			
CATEGORY	RATE ELEMENTS	Interim	Zone	BCS	usoc			RATES(\$)				Svc Order Submitted Manually per LSR	Incremental Charge - Manual Svc Order vs. Electronic- 1st	Charge -	Incremental Charge - Manual Svc Order vs. Electronic- Disc 1st	Incrementa Charge - Manual Svo Order vs. Electronic- Disc Add'l
						_	Nonrec	urrina	Nonrecurring I	Disconnect			oss	Rates(\$)		
						Rec	First	Add'I	First	Add'l	SOMEC	SOMAN	SOMAN	SOMAN	SOMAN	SOMAN
	Adjacent Collocation - Space Charge per Sq. Ft.			CLOAC	PE1JA	0.0173										
	Adjacent Collocation - Electrical Facility Charge per Linear Ft.			CLOAC	PE1JC	5.35										
	Adjacent Collocation - 2-Wire Cross-Connects			UEANL,UEQ,UEA,U CL, UAL, UHL, UDN		0.0258	24.68	23.68	12.14	10.95						
	Adjacent Collocation - 4-Wire Cross-Connects				PE1JF	0.0515	24.88	23.82	12.77	11.46						
	Adjacent Collocation - DS1 Cross-Connects			USL	PE1JG	1.37	44.23	31.98	12.81	11.57						
	Adjacent Collocation - DS3 Cross-Connects			UE3	PE1JH	18.61	41.93	30.51	14.75	11.83						
	Adjacent Collocation - 2-Fiber Cross-Connect			CLOAC	PE1JJ	3.15	41.93	30.51	14.76	11.84						
	Adjacent Collocation - 4-Fiber Cross-Connect			CLOAC	PE1JK	6.02	51.29	39.87	19.41	16.49						
	Adjacent Collocation - Application Fee			CLOAC	PE1JB		3,165.50									
	Adjacent Collocation - 120V, Single Phase Standby Power Rate per AC Breaker Amp			CLOAC	PE1JL	5.44										
	Adjacent Collocation - 240V, Single Phase Standby Power Rate per AC Breaker Amp			CLOAC	PE1JM	10.88										
	Adjacent Collocation - 120V, Three Phase Standby Power Rate per AC Breaker Amp			CLOAC	PE1JN	16.32										
	Adjacent Collocation - 277V, Three Phase Standby Power Rate per AC Breaker Amp			CLOAC	PE1JO	37.68										

## AMENDMENT - Swiftel/Add NC AMENDMENT/AT&T-22STATE

PAGE 1 OF 1 Swiftel, LLC VERSION – 08/12/08

## AMENDMENT TO THE AGREEMENT BETWEEN SWIFTEL, LLC AND BELL SOUTH TELECOMMUNICATIONS

## BELLSOUTH TELECOMMUNICATIONS, INC. d/b/a ALABAMA, AT&T FLORIDA, AT&T KENTUCKY and AT&T NORTH CAROLINA DATED JUNE 28, 2007

This Amendment (the "Amendment") amends the Interconnection Agreement by and between AT&T d/b/a AT&T North Carolina ("AT&T North Carolina") and Swiftel, LLC ("CLEC"). AT&T North Carolina and CLEC are hereinafter referred to collectively as the "Parties" and individually as a "Party".

WHEREAS, AT&T North Carolina and CLEC are Parties to an Interconnection Agreement under Sections 251 and 252 of the Communications Act of 1934, as amended (the "Act"), approved June 28, 2007 and as subsequently amended (the "Agreement"); and

**NOW**, **THEREFORE**, in consideration of the promises and mutual agreements set forth herein, the Parties agree to amend the Agreement as follows:

- 1. The Parties agree to delete the second Whereas clause in the General Terms and Conditions and replace with the following:
  - WHEREAS, Swiftel is or seeks to become a CLEC authorized to provide telecommunications services in the States of Alabama, Florida, Kentucky and North Carolina.
- The Parties agree to add the Attachment 1, Resale Discounts & Rates, Attachment 2, Network Elements and Other Services Rates, Attachment 3, Network Interconnection Rates and Attachment 4, Collocation for the state of North Carolina as Exhibit 1 attached hereto and by reference incorporated into this Amendment.
- 3. EXCEPT AS MODIFIED HEREIN, ALL OTHER TERMS AND CONDITIONS OF THE UNDERLYING AGREEMENT SHALL REMAIN UNCHANGED AND IN FULL FORCE AND EFFECT.
- 4. This Amendment shall not modify or extend the Effective Date or Term of the underlying Agreement, but rather, shall be coterminous with such Agreement.
- 5. This Amendment shall be filed with and is subject to approval by the State Commission and shall become effective ten (10) days following approval by such Commission.

## AMENDMENT - Swiftel/Add North Carolina AMENDMENT/AT&T-22STATE

SIGNATURE PAGE 1 OF 1 Swiftel, LLC VERSION – 08/12/08

By: angle Watson	BellSouth Telecommunications Inc, d/b/a AT&T North Carolina by AT&T Operations, Inc., its authorized agent  By:
Name: Angle watson	Name: Kristen Shore
Title: President	Title: Director
Date: 10/2/08	Date: 10/6/08
Resale OCN UNE OCN	Switch Based OCN
NORTH CAROLINA	

CATEGO	ORY	RATE ELEMENTS	Interim	Zone	BCS	USOC			RATES(\$)			Svc Order Submitted Elec per LSR	Svc Order Submitted Manually per LSR	Incremental Charge - Manual Svc Order vs. Electronic- 1st	Incremental Charge - Manual Svc Order vs. Electronic- Add'l	Incremental Charge - Manual Svc Order vs. Electronic- Disc 1st	Incrementa Charge - Manual Sv Order vs. Electronic Disc Add'l
							Rec		curring	Nonrecurring	Disconnect				Rates(\$)		
							1100	First	Add'l	First	Add'l	SOMEC	SOMAN	SOMAN	SOMAN	SOMAN	SOMAN
		Common de contrações de contractor de contra															
RESALE	APPL	CABLE DISCOUNTS															
		Residence %					21.50										
		Business %					17.60										L
		CSAs %					17.60										
OPERAT	IONS :	SUPPORT SYSTEMS (OSS) - "REGIONAL RATES"															
		(1) CLEC should contact its contract negotiator if it prefers the "ecelfic Commission ordered rates for the service ordering charge OSS - Electronic Service Order Charge, Per Local Service Request (LSR) - Resale Only															
		OSS - Manual Service Order Charge, Per Local Service Request				001111		40.00	0.00	40.00	0.00						ĺ
ODUE/E	ODUE :	(LSR) - Resale Only	-			SOMAN		19.99	0.00	19.99	0.00						
		SERVICES								l							<u> </u>
	PHO	AL DAILY USAGE FILE (ODUF)		1 1		1	0.0000474										
		ODUF: Recording, per message					0.0000174										<del>                                     </del>
-		ODUF: Message Processing, per message					0.001647										<del>                                     </del>
		ODUF: Message Processing, per Magnetic Tape provisioned					35.91										⊢—
		ODUF: Data Transmission (CONNECT:DIRECT), per message					0.00011029										
E	NHAN	CED OPTIONAL DAILY USAGE FILE (EODUF)															
		EODUF: Message Processing, per message					0.131005										
SELECT	IVE CA	ALL ROUTING USING LINE CLASS CODES (SCR-LCC)				-											<del></del>
		Selective Routing Per Unique Line Class Code Per Request Per Switch						188.59									
DIRECT	ORY A	SSISTANCE CUSTOM BRANDING ANNOUNCEMENT via OLNS	SOFTV	VARE													
		Recording of DA Custom Branded Announcement						3,000.00	3,000.00								
		Loading of DA Custom Branded Anouncement per Switch per															
		OCN						1,170.00	1,170.00								
DIRECTO	DRY A	SSISTANCE UNBRANDING via OLNS SOFTWARE															
		Loading of DA per OCN (1 OCN per Order)						420.00	420.00								
		Loading of DA per Switch per OCN						16.00	16.00								
OPERAT	OR AS	SISTANCE CUSTOM BRANDING ANNOUNCEMENT via OLNS	SOFTW	/ARE													
		Recording of Custom Branded OA Announcement						7,000.00	7,000.00								
		Loading of Custom Branded OA Announcement per sheff/NAV per OCN						500.00	500.00								
		Loading of OA Custom Branded Announcement per Switch per OCN							1.170.00								
ODEDAT	OD AS	SISTANCE UNBRANDING via OLNS SOFTWARE						1,170.00	1,170.00								
UPERAI	UK AS	Loading of OA per OCN (Regional)						1,200.00	1,200.00								
-		Loading of OA per OCN (Regionar)						1,200.00	1,200.00								
	The "7	one" shown in the sections for stand-alone loops or loops as pa	* * * * * *	- unhim etic	un refere to Conserve	hisally Deave	waged LINE 7em	on To view C	a a wan hi a ally D	anyonanad LINE	Zana Daniena	tions by Cor	atral Office	ofor to intern	at Mahaita, http	//wholesale	att asmil
		SUPPORT SYSTEMS (OSS) - "REGIONAL RATES"	IL OF A CC	Jiiibinauc	on reiers to deograp	mically Deave	raged UNE ZOII	es. To view G	ographically D	eaveraged UNE	Zone Designa	tions by cer	itrai Office, i	eier to interne	et website: niti	J.//W Noiesale.	att.com/
h 5	NOTE: state sp NOTE: ordered	(1) CLEC should contact its contract negotiator if it prefers the " ecific Commission ordered rates for the service ordering charge (2) Any element that can be ordered electronically will be billed . electronically at present per the LOH, the listed SOMEC rate in	es, or Cl accordir	LEC may	elect the regional se SOMEC rate listed in	ervice ordering this categor	g charge, howe y. Please refer t	ver, CLEC can to AT&T's Loca	not obtain a m al Ordering Han	ixture of the two	regardless if determine if a	CLEC has a product can	interconnec be ordered	tion contract of electronically.	established in e For those ele	each of the 9 s ments that ca	states. innot be
(	CLECs	bill when it submits an LSR to AT&T.								1875			1				
		OSS - Electronic Service Order Charge, Per Local Service															
		Request (LSR) - UNE Only OSS - Manual Service Order Charge, Per Local Service Request				SOMEC		3.50	0.00	3.50	0.00						
			1	1		1						1	1		1		1
		(LSR) - UNE Only DATE ADVANCEMENT CHARGE				SOMAN		15.20	0.00	15.20	0.00						

Exhibit 1

Pricing	Sche	dule - North Carolina															
CATEGO		RATE ELEMENTS	Interim	Zone	BCS	usoc			RATES(\$)			Svc Order Submitted Elec per LSR	Svc Order Submitted Manually per LSR	Incremental Charge - Manual Svc Order vs. Electronic- 1st	Charge - Manual Svc Order vs. Electronic- Add'l	Incremental Charge - Manual Svc Order vs. Electronic- Disc 1st	Incrementa Charge - Manual Svo Order vs. Electronic- Disc Add'l
-+							Rec		curring	Nonrecurring		SOMEC	SOMAN		Rates(\$)	SOMAN	SOMAN
					UAL, UEANL, UCL, UEF, UDF, UEQ, UDL, UENTW, UDN, UEA, UHL, ULC, USL, U1T12, U1T48, U1TD1, U1T03, U1TD1, U1T03, U1TS1, U1TVX, UC1BC, UC1DL, UC1DC, UC1DL, UC1DC, UC1DL, UC1DC, UC1DL, UC1BC, UC1BL, UC1BC, UC1BL, UC1BC, UC1BL, UC1BC, UC1BL, UC1BC, UC1BL, UC1BC, UC1BL, UC1BC, UC1BL, UC1BC, UC1BL, UC1BC, UC1BL, UC1BC, UC1BL, UC1BC, UC1BL, UC1BC, UC1BL, UC1BC, UC1BL, UDL3, UDL3, UDL3, UDL3, UDL3, UDL3, ULD3, ULD51, ULD03, ULDS1, ULD03, ULDS1, ULD03, UDS1, UNCNX, UNCSX, UNCSX, UNCSX, UNCX, UNCSX, UNCX, UNCSX, UNCX, UNCT1, UXTD3, UXTS1, UXXS1, UXXX, UXXX, UXXX, UXXX, UXXX, UXXX, UXXX, UXXX, UXXX, UXXX, UXXX, UXXX, UXXX, UXXX, UXXX, UXXX, UX		NGU .	First	Add'l	First	Add'l	SOMEC	SOMAN	SOMAN	SOMAN	SOMAN	SOMAN
		UNE Expedite Charge per Circuit or Line Assignable USOC, per Day			U1TUC, U1TUD, U1TUB, U1TUA,NTCVG, NTCUD, NTCD1	SDASP		200.00									
ORDER	MODIFI	CATION CHARGE			,												
		Order Modification Charge (OMC)						26.21	0.00	0.00	0.00						
		Order Modification Additional Dispatch Charge (OMCAD)						0.00	0.00	0.00	0.00						
		XCHANGE ACCESS LOOP ANALOG VOICE GRADE LOOP															
<del></del>		2-Wire Analog Voice Grade Loop - Service Level 1- Zone 1		1	UEANL	UEAL2	10.82	36.54	16.87	1							
		2-Wire Analog Voice Grade Loop - Service Level 1- Zone 2				UEAL2	16.21	36.54	16.87								
		2-Wire Analog Voice Grade Loop - Service Level 1- Zone 3		3	UEANL	UEAL2	24.08	36.54	16.87								
		2-Wire Analog Voice Grade Loop - Service Level 1- Zone 1				UEASL	10.82	36.54	16.87						<u> </u>		
$\rightarrow$		2-Wire Analog Voice Grade Loop - Service Level 1 - Zone 2				UEASL UEASL	16.21 24.08	36.54 36.54	16.87 16.87						<u> </u>		-
$\rightarrow$		2-Wire Analog Voice Grade Loop - Service Level 1- Zone 3  Manual Order Coordination for UVL-SL1s (per loop)		3		UEASL	24.00	7.92	7.92								
-+		Order Coordination for Specified Conversion Time for UVL-SL1				J.L. MINIO		1.32	1.32						<del>                                     </del>		
		(per LSR)				OCOSL		17.56									
		Bulk Migration, per 2 Wire Voice Loop-SL1				UREPN		36.54	16.87						<u> </u>		
<del></del>		Bulk Migration Order Coordination, per 2 Wire Voice Loop-SL1			UEANL	UREPM		7.92	7.92								
— <del>  2</del>		Unbundled COPPER LOOP  2-Wire Unbundled Copper Loop - Non-Designed Zone 1		1	UEQ	UEQ2X	10.93	35.27	15.60	1							
-+		2 Wire Unbundled Copper Loop - Non-Designed - Zone 2			UEQ	UEQ2X	12.75	35.27	15.60						<del>                                     </del>		
		2 Wire Unbundled Copper Loop - Non-Designed - Zone 3			UEQ	UEQ2X	13.92	35.27	15.60								
		Manual Order Coordination 2 Wire Unbundled Copper Loop - Non-			1614												
$\rightarrow$		Designed (per loop)			UEQ	USBMC		7.92	7.92						ļ		
$\rightarrow$		Bulk Migration, per 2 Wire UCL-ND	-			UREPN		35.27	15.60						<del> </del>		-
INBLINE		Bulk Migration Order Coordination, per 2 Wire UCL-ND			UEQ	UREPM		7.92	7.92						+		
		ANALOG VOICE GRADE LOOP			I					1					1		
		Switch-As-Is Conversion rate per UNE Loop, Single LSR, (per DS0)			UEA	URESL		25.03	3.53								
					OLA	O. KEOE		20.00									
$\dashv$		Switch-As-Is Conversion rate per UNE Loop, Spreadsheet, (per				1115											
=		Switch-As-Is Conversion rate per UNE Loop, Spreadsheet, (per DS0)			UEA	URESP		26.52	5.02								
		Switch-As-Is Conversion rate per UNE Loop, Spreadsheet, (per				1115											

CATEGORY	edule - North Carolina  RATE ELEMENTS	Interim	Zone	BCS	usoc			RATES(\$)	I Name	» Diagona	Svc Order Submitted Elec per LSR	Svc Order Submitted Manually per LSR	Incremental Charge - Manual Svc Order vs. Electronic- 1st	Incremental Charge - Manual Svc Order vs. Electronic- Add'I	Incremental Charge - Manual Svc Order vs. Electronic- Disc 1st	Incrementa Charge - Manual Svo Order vs. Electronic- Disc Add'l
						Rec	Nonrec First	urring Add'l	Nonrecurring First	Disconnect Add'l	SOMEC	SOMAN		Rates(\$) SOMAN	SOMAN	SOMAN
4-WIRI	ANALOG VOICE GRADE LOOP	-						7.00		71441					00.00.00	
	4-Wire Analog Voice Grade Loop - Zone 1		1	UEA	UEAL4	19.52	127.40	91.02								
	4-Wire Analog Voice Grade Loop - Zone 2		2	UEA	UEAL4	24.74	127.40	91.02								
	4-Wire Analog Voice Grade Loop - Zone 3		3	UEA	UEAL4	46.11	127.40	91.02								
	Switch-As-Is Conversion rate per UNE Loop, Single LSR, (per DS0)			UEA	URESL		25.03	3.53								1
	Switch-As-Is Conversion rate per UNE Loop, Spreadsheet, (per			1000	27-1											
	DS0)			UEA	URESP		26.52	5.02								
2-WIRI	ISDN DIGITAL GRADE LOOP															
	2-Wire ISDN Digital Grade Loop - Zone 1		1	UDN	U1L2X	19.78	113.34	76.96								
	2-Wire ISDN Digital Grade Loop - Zone 2		2	UDN	U1L2X	26.16	113.34	76.96								
	2-Wire ISDN Digital Grade Loop - Zone 3		3	UDN	U1L2X	35.37	113.34	76.96		1						
2-WIRI	ASYMMETRICAL DIGITAL SUBSCRIBER LINE (ADSL) COMPA	TIBLE L	OOP													
	2 Wire Unbundled ADSL Loop including manual service inquiry &					40	447.00	00.00								1
	facility reservation - Zone 1		1	UAL	UAL2X	10.14	117.08	68.36								
	2 Wire Unbundled ADSL Loop including manual service inquiry &		_	UAL	UAL2X	11.59	117.08	68.36								į.
	facility reservation - Zone 2  2 Wire Unbundled ADSL Loop including manual service inquiry &	1	2	UAL	UAL2X	11.59	117.08	68.36								
	facility reservation - Zone 3		3	UAL	UAL2X	12.28	117.08	68.36								l
	2 Wire Unbundled ADSL Loop without manual service inquiry &		-	0712	G/LEZK	12.20	111.00	00.00								
	facility reservaton - Zone 1		1	UAL	UAL2W	10.14	92.83	56.02								1
	2 Wire Unbundled ADSL Loop without manual service inquiry &			0,12	U/ LEEV	10.14	02.00	00.02								
	facility reservaton - Zone 2		2	UAL	UAL2W	11.59	92.83	56.02								1
	2 Wire Unbundled ADSL Loop without manual service inquiry &															
10000	facility reservaton - Zone 3		3	UAL	UAL2W	12.28	92.83	56.02								1
2-WIRI	HIGH BIT RATE DIGITAL SUBSCRIBER LINE (HDSL) COMPAT	TIBLE LO	OOP	•	•			1000	•	•						
	2 Wire Unbundled HDSL Loop including manual service inquiry &															
	facility reservation - Zone 1		1	UHL	UHL2X	7.95	125.50	76.77								i .
	2 Wire Unbundled HDSL Loop including manual service inquiry &			1189												1
	facility reservation - Zone 2		2	UHL	UHL2X	9.15	125.50	76.77								
	2 Wire Unbundled HDSL Loop including manual service inquiry &					200										l .
	facility reservation - Zone 3		3	UHL	UHL2X	9.53	125.50	76.77								
	2 Wire Unbundled HDSL Loop without manual service inquiry and															l .
	facility reservation - Zone 1		1	UHL	UHL2W	7.95	101.24	64.43		-						
	2 Wire Unbundled HDSL Loop without manual service inquiry and		2			0.45	101.01	04.40								į.
	facility reservation - Zone 2  2 Wire Unbundled HDSL Loop without manual service inquiry and	-	2	UHL	UHL2W	9.15	101.24	64.43		-						
	facility reservation - Zone 3		3	UHL	UHL2W	9.53	101.24	64.43								l .
A WIDI	FIGH BIT RATE DIGITAL SUBSCRIBER LINE (HDSL) COMPAT	TIDLEI	200	UNL	UNLZVV	9.55	101.24	04.43		1						
4-1111	4 Wire Unbundled HDSL Loop including manual service inquiry and	IDLEL	JOF							1						
	facility reservation - Zone 1	1	1	UHL	UHL4X	11.01	153.26	104.54								1
	4-Wire Unbundled HDSL Loop including manual service inquiry and	1	-	OFFIC	OFFERA	11.01	133.20	104.54								
	facility reservation - Zone 2	1	2	UHL	UHL4X	12.20	153.26	104.54								l .
	4-Wire Unbundled HDSL Loop including manual service inquiry and	1					100.00									
	facility reservation - Zone 3		3	UHL	UHL4X	13.49	153.26	104.54								l .
	4-Wire Unbundled HDSL Loop without manual service inquiry and															
	facility reservation - Zone 1		1	UHL	UHL4W	11.01	129.00	92.20								1
	4-Wire Unbundled HDSL Loop without manual service inquiry and			-1-												i —
	facility reservation - Zone 2		2	UHL	UHL4W	12.20	129.00	92.20					-			l .
	4-Wire Unbundled HDSL Loop without manual service inquiry and															1
	facility reservation - Zone 3		3	UHL	UHL4W	13.49	129.00	92.20								
4-WIRI	DS1 DIGITAL LOOP			T	Town or a second											
	4-Wire DS1 Digital Loop - Zone 1			USL	USLXX	63.62	245.16	152.98								
	4-Wire DS1 Digital Loop - Zone 2	-		USL	USLXX	104.40	245.16	152.98		1						
	4-Wire DS1 Digital Loop - Zone 3	_	3	USL	USLXX	210.22	245.16	152.98								
	Switch-As-Is Conversion rate per UNE Loop, Single LSR, (per			LICI	UDECL		05.00	2.50								
	DS1) Suitch As Is Comparaion rate per LINE Lean Spreadchast (per	+	<b>—</b>	USL	URESL		25.03	3.53		-						
	Switch-As-Is Conversion rate per UNE Loop, Spreadsheet, (per DS1)			USL	URESP		26.52	5.02	l							1
2.14/101	Unbundled COPPER LOOP			UOL	UKESP		20.52	5.02		1						
Z-VVIR	2-Wire Unbundled Copper Loop-Designed including manual	_	1							1						
	service inquiry & facility reservation - Zone 1		1	UCL	UCLPB	10.14	116.18	67.46	l	1						1
	2-Wire Unbundled Copper Loop-Designed including manual		<u> </u>	- VL	OOLI D	10.14	110.10	01.40		1	+ -					
1	service inquiry & facility reservation - Zone 2		2	UCL	UCLPB	11.59	116.18	67.46		1						į.
	Johnnoo miquity a racing reservation - Zone Z			JUL	OOLED	11.59	110.10	07.40	1	1					L	

											Svc Order		Incremental	Incremental	Incremental	Incrementa
CATEGORY	RATE ELEMENTS	Interim	Zone	BCS	usoc			RATES(\$)			Submitted Elec per LSR	Submitted Manually per LSR	Charge - Manual Svc Order vs. Electronic- 1st	Charge - Manual Svc Order vs. Electronic- Add'l	Charge - Manual Svc Order vs. Electronic- Disc 1st	Charge - Manual Sv Order vs. Electronic Disc Add'l
						Rec	Nonrec		Nonrecurring		201150	SOMAN		Rates(\$)	SOMAN	SOMAN
	2 Wire Unbundled Copper Loop-Designed including manual service	2					First	Add'l	First	Add'l	SOMEC	SUMAN	SOMAN	SOMAN	SUMAN	SUMAN
	inquiry & facility reservation - Zone 3		3	UCL	UCLPB	12.28	116.18	67.46								
	2-Wire Unbundled Copper Loop-Designed without manual service inquiry and facility reservation - Zone 1		1	UCL	UCLPW	10.14	91.92	55.12								
	2-Wire Unbundled Copper Loop-Designed without manual service		-	OCL	OCLFVV	10.14	31.32	33.12								
	inquiry and facility reservation - Zone 2		2	UCL	UCLPW	11.59	91.92	55.12								
	2-Wire Unbundled Copper Loop-Designed without manual service inquiry and facility reservation - Zone 3		3	UCL	UCLPW	12.28	91.92	55.12								
	Order Coordination for Unbundled Copper Loops (per loop)		Ŭ	UCL	UCLMC	12.20	7.92	7.92								
4-WIR	COPPER LOOP															
	Wire Copper Loop including manual service inquiry and facility reservation - Zone 1		1	UCL	UCL4S	13.10	139.69	90.96								
	4-Wire Copper Loop including manual service inquiry and facility		<u> </u>	002	COLTO	10.10	105.05	50.50								
	reservation - Zone 2		2	UCL	UCL4S	15.17	139.69	90.96								
	4-Wire Copper Loop including manual service inquiry and facility reservation - Zone 3		3	UCL	UCL4S	17.03	139.69	90.96								
	4-Wire Copper Loop without manual service inquiry and facility															
	reservation - Zone 1		1	UCL	UCL4W	13.10	115.43	78.63								
	4-Wire Copper Loop without manual service inquiry and facility reservation - Zone 2		2	UCL	UCL4W	15.17	115.43	78.63								
	4-Wire Copper Loop without manual service inquiry and facility															
	reservation - Zone 3		3	UCL	UCL4W	17.03	115.43	78.63								
	Order Coordination for Unbundled Copper Loops (per loop)			UCL UEA, UDN, UAL,	UCLMC		7.92	7.92								
121	Order Coordination for Specified Conversion Time (per LSR)			UHL, UDL, USL	OCOSL		17.56									
UNE LOOP CO	DMMINGLING E ANALOG VOICE GRADE LOOP - COMMINGLING															
Z-WIR	2-Wire Analog Voice Grade Loop - Service Level 2 w/Loop or								1 1							
	Ground Start Signaling - Zone 1		1	NTCVG	UEAL2	11.96	102.10	65.72								
	2-Wire Analog Voice Grade Loop - Service Level 2 w/Loop or		2	NTCVG	UEAL2	17.36	102.10	65.72								
	Ground Start Signaling - Zone 2  2-Wire Analog Voice Grade Loop - Service Level 2 w/Loop or		2	NICVG	UEALZ	17.30	102.10	03.72								
	Ground Start Signaling - Zone 3		3	NTCVG	UEAL2	25.23	102.10	65.72								
	2-Wire Analog Voice Grade Loop - Service Level 2 w/Reverse Battery Signaling - Zone 1		1	NTCVG	UEAR2	11.96	102.10	65.72								
	2-Wire Analog Voice Grade Loop - Service Level 2 w/Reverse		-	NICVO	ULAINZ	11.50	102.10	03.72								
	Battery Signaling - Zone 2		2	NTCVG	UEAR2	17.36	102.10	65.72								
	2-Wire Analog Voice Grade Loop - Service Level 2 w/Reverse Battery Signaling - Zone 3		3	NTCVG	UEAR2	25.23	102.10	65.72								
	Switch-As-Is Conversion rate per UNE Loop, Single LSR, (per		-			25.25	102.10	03.72								
	DS0)			NTCVG	URESL		25.03	3.53								
	Switch-As-Is Conversion rate per UNE Loop, Spreadsheet, (per DS0)			NTCVG	URESP		26.52	5.02								
	Loop Tagging - Service Level 2 (SL2)			NTCVG	URETL		11.20	1.10								
4-WIR	ANALOG VOICE GRADE LOOP -COMMINGLING															
	4-Wire Analog Voice Grade Loop - Zone 1		1	NTCVG	UEAL4	19.52	127.40	91.02 91.02								
	4-Wire Analog Voice Grade Loop - Zone 2 4-Wire Analog Voice Grade Loop - Zone 3	-	3	NTCVG NTCVG	UEAL4 UEAL4	24.74 46.11	127.40 127.40	91.02								
-	Switch-As-Is Conversion rate per UNE Loop, Single LSR, (per		3	NICVG	UEAL4	40.11	121.40	91.02								
	DS0)			NTCVG	URESL		25.03	3.53								
	Switch-As-Is Conversion rate per UNE Loop, Spreadsheet, (per			NTOVO	LIDEOD		00.50	F 00								
4.WIR	DS0) E DS1 DIGITAL LOOP			NTCVG	URESP		26.52	5.02								
7	4-Wire DS1 Digital Loop - Zone 1		1	NTCD1	USLXX	63.62	245.16	152.98								
	4-Wire DS1 Digital Loop - Zone 2			NTCD1	USLXX	104.40	245.16	152.98								
	4-Wire DS1 Digital Loop - Zone 3		3	NTCD1	USLXX	210.22	245.16	152.98								
	Switch-As-Is Conversion rate per UNE Loop, Single LSR, (per DS1)			NTCD1	URESL		25.03	3.53								
	Switch-As-Is Conversion rate per UNE Loop, Spreadsheet, (per															
	DS1)			NTCD1	URESP		26.52	5.02								
4-WIR	E 19.2, 56 OR 64 KBPS DIGITAL GRADE LOOP	_	1	NTCUD	UDL2X	21.98	121.86	85.48								
	4 Wire Unbundled Digital Loop 2.4 Kbps - Zone 1 4 Wire Unbundled Digital Loop 2.4 Kbps - Zone 2	+	2	NTCUD	UDL2X UDL2X	27.58	121.86	85.48 85.48			+					
	4 Wire Unbundled Digital Loop 2.4 Kbps - Zone3		3	NTCUD	UDL2X	43.08	121.86	85.48								
		•														

Pricing Sch	edule - North Carolina	_								Sun Ouden	See Onder	lu ausus sutal	lu anamantal	lu auausautal	lu auauauauta
CATEGORY	RATE ELEMENTS	Interim	Zone	BCS	usoc			RATES(\$)		Svc Order Submitted Elec per LSR	Svc Order Submitted Manually per LSR	Incremental Charge - Manual Svc Order vs. Electronic- 1st	Incremental Charge - Manual Svc Order vs. Electronic- Add'l	Incremental Charge - Manual Svc Order vs. Electronic- Disc 1st	Incrementa Charge - Manual Svo Order vs. Electronic- Disc Add'l
						Rec	Nonrec		Nonrecurring Disconnect				Rates(\$)		201111
	4 Wire Unbundled Digital Loop 4.8 Kbps -Zone 1		1	NTCUD	UDL4X	21.98	First 121.86	Add'l 85.48	First Add'l	SOMEC	SOMAN	SOMAN	SOMAN	SOMAN	SOMAN
	4 Wire Unbundled Digital Loop 4.8 Kbps - Zone 2			NTCUD	UDL4X	27.58	121.86	85.48							
	4 Wire Unbundled Digital Loop 4.8 Kbps - Zone 3			NTCUD	UDL4X	43.08	121.86	85.48							
	4 Wire Unbundled Digital Loop 9.6 Kbps - Zone 1			NTCUD	UDL9X	21.98	121.86	85.48							
	5 Wire Unbundled Digital Loop 9.6 Kbps - Zone 2			NTCUD	UDL9X	27.58	121.86	85.48							
	6 Wire Unbundled Digital Loop 9.6 Kbps - Zone 3			NTCUD	UDL9X	43.08	121.86	85.48							
	4 Wire Unbundled Digital 19.2 Kbps - Zone 1 4 Wire Unbundled Digital 19.2 Kbps - Zone 2		1 2	NTCUD NTCUD	UDL19 UDL19	21.98 27.58	121.86 121.86	85.48 85.48							
	4 Wire Unbundled Digital 19.2 Kbps - Zone 3			NTCUD	UDL19	43.08	121.86	85.48							
	4 Wire Unbundled Digital Loop 56 Kbps - Zone 1			NTCUD	UDL56	21.98	121.86	85.48							
	4 Wire Unbundled Digital Loop 56 Kbps - Zone 2			NTCUD	UDL56	27.58	121.86	85.48							
	4 Wire Unbundled Digital Loop 56 Kbps - Zone 3		3	NTCUD	UDL56	43.08	121.86	85.48							
	4 Wire Unbundled Digital Loop 64 Kbps - Zone 1		1	NTCUD	UDL64	21.98	121.86	85.48							
	4 Wire Unbundled Digital Loop 64 Kbps - Zone 2			NTCUD	UDL64	27.58	121.86	85.48							
	4 Wire Unbundled Digital Loop 64 Kbps - Zone 3		3	NTCUD	UDL64	43.08	121.86	85.48							
	Switch-As-Is Conversion rate per UNE Loop, Single LSR, (per DS0) Switch-As-Is Conversion rate per UNE Loop, Spreadsheet, (per			NTCUD	URESL		25.03	3.53							
	DS0)			NTCUD NTCVG, NTCUD,	URESP		26.52	5.02							
	Order Coordination for Specified Conversion Time (per LSR)			NTCD1	OÇOSL		17.56								l .
MAINTENANC	OF SERVICE			111001	00002		11.00								
	Maintenance of Service Charge, Basic Time, per half hour			JUDN, USL, UAL, UHL, UCL, NTCVG, NTCUD, NTCD1, U1TD1, U1TD3, U1TDX, U1TS1, U1TDX, UDSX, UE3, ULDD1, ULDD3, ULDDX, ULDD3, ULDDX, ULDS1, ULDVX, UNCX, UNCSX, UNCX, UNCSX, UNCYX, ULS UDC, UEA, UDL, UDN, USL, UAL, UHL, UCL, NTCVG, NTCUD, NTCD1, U1TD1, U1TD3, U1TD1, U1TD3, U1TDX, U1TS1, U1TVX, UDS, UDSY, ULDD1, UDDX, ULDD3, ULDDX, ULDD1, ULDDX, ULDD1, ULDDX, ULDD1, ULDDX, ULDD1, ULDDX, ULDD1, ULDDX, UNCDX, UNCSX, UNCX, UNCSX, UNCX, UNCSX, UNCX, UNCSX,	MVVBT		80.00	55.00							
	Maintenance of Service Charge, Overtime, per half hour  Maintenance of Service Charge, Premium, per half hour			UNCVX, ULS UDC, UEA, UDL, UDN, USL, UAL, UHL, UCL, NTCVG, NTCUD, NTCD1, U1TD1, U1TD3, U1TDX, U1TS1, U1TVX, UDF, UDFCX, UDLSX, UE3, ULDD1, ULDD3, ULDDX, UNCYX, UNCSX, UNCXX, UNCSX, UNCXX, UNCSX, UNCYX, ULS	MVVPT		90.00	65.00 75.00							

ricin	ig Sche	edule - North Carolina			1							10 0 1					
ATEC	GORY	RATE ELEMENTS	Interim	Zone	BCS	usoc			RATES(\$)			Svc Order Submitted Elec per LSR	Svc Order Submitted Manually per LSR	Incremental Charge - Manual Svc Order vs. Electronic- 1st	Incremental Charge - Manual Svc Order vs. Electronic- Add'I	Incremental Charge - Manual Svc Order vs. Electronic- Disc 1st	Incrementa Charge - Manual Svo Order vs. Electronic Disc Add'l
	-						Rec	Nonrec		Nonrecurring		SOMEC	SOMAN		Rates(\$)	SOMAN	SOMAN
OOD	MODIEIC	CATION						First	Add'l	First	Add'l	SUMEC	SUMAN	SOMAN	SOMAN	SUMAN	SUMAN
JOOF	WODIFIC	ATION			UAL, UHL, UCL, UEQ, ULS, UEA,												
		Unbundled Loop Modification, Removal of Load Coils - 2 Wire pair less than or equal to 18k ft, per Unbundled Loop			UEANL, UEPSR, UEPSB	ULM2L		0.00	0.00								
		Unbundled Loop Modification, Removal of Load Coils - 2 wire greater than 18k ft			UCL, ULS, UEQ	ULM2G		0.00	0.00								
		Unbundled Loop Modification Removal of Load Coils - 4 Wire less than or equal to 18K ft, per Unbundled Loop			UHL, UCL, UEA	ULM4L		0.00	0.00								
		Unbundled Loop Modification Removal of Load Coils - 4 Wire pair greater than 18k ft			UCI	ULM4G		0.00	0.00								
		pair greater than 16k ft			UAL, UHL, UCL, UEQ, ULS, UEA,	ULM4G		0.00	0.00								
		Unbundled Loop Modification Removal of Bridged Tap Removal, per unbundled loop			UEANL, UEPSR, UEPSB	ULMBT		12.15	12.15								
UB-L	OOPS	per unbundied loop			UEPSB	OLIVID I		12.15	12.15								
		pop Distribution	<b>'</b>														
		Order Coordination for Unbundled Sub-Loops, per sub-loop pair			UEANL	USBMC		7.92	7.92								
		Order Coordination for Unbundled Sub-Loops, per sub-loop pair			UEANL	USBMC		7.92	7.92								
		Order Coordination for Unbundled Sub-Loops, per sub-loop pair			UEANL	USBMC		7.92	7.92								
		Order Coordination for Unbundled Sub-Loops, per sub-loop pair			UEANL	USBMC		7.92	7.92								
	Service	e Order charges will apply only once per sub-loop															•
		Order Coordination for Unbundled Sub-Loops, per sub-loop pair			UEF	USBMC		7.92	7.92								
		Order Coordination for Unbundled Sub-Loops, per sub-loop pair			UEF	USBMC		7.92	7.92								
	Unbun	dled Sub-Loop Modification			02,	CODINO		7.02	7.02		1						
		Unbundled Sub-Loop Modification - 2-W Copper Dist Load Coil/Equip Removal per 2-W PR			UEF	ULM2X		0.00	0.00								
		Unbundled Sub-loop Modification - 4-W Copper Dist Load Coil/Equip Removal per 4-W PR			UEF	ULM4X		0.00	0.00								
		Unbundled Loop Modification, Removal of Bridge Tap, per unbundled loop			UEF	ULMBT		224.55	4.29								
		dled Network Terminating Wire (UNTW)															
	Netwo	rk Interface Device (NID)			L. sees sees se	Luinia				1					ı		
	1	Network Interface Device (NID) - 1-2 lines Network Interface Device (NID) - 1-6 lines			UENTW UENTW	UND12 UND16		86.37 127.93	56.69 98.21			-					
	1	Network Interface Device (NID) - 1-6 lines  Network Interface Device Cross Connect - 2 W			UENTW	UNDC2		5.73	5.73								
		Network Interface Device Cross Connect - 4W			UENTW	UNDC4		5.73	5.73								
INE O	THER, F	PROVISIONING ONLY - NO RATE															
					UAL, UCL, UDC, UDL, UDN, UEA, UHL, UEANL, UEF, UEQ, UENTW,												
		Unbundled Contact Name, Provisioning Only - no rate			NTCVG, NTCUD, NTCD1, USL	UNECN	0.00	0.00									
		Unbundled DS1 Loop - Superframe Format Option - no rate			USL, NTCD1	CCOSF	2.50	0.00									
		Unbundled DS1 Loop - Expanded Superframe Format option - no rate			LICI NITCO4	CCOFF		0.00									
		NID - Dispatch and Service Order for NID installation			USL, NTCD1 UENTW	CCOEF	0.00	0.00									
OOP	MAKE-U	IP			OLIT I	CHEEN	0.00	0.00									
		Loop Makeup - Preordering Without Reservation, per working or spare facility queried (Manual).			имк	UMKLW		23.29	23.29								
		Loop Makeup - Preordering With Reservation, per spare facility queried (Manual).			UMK	UMKLP		24.70	24.70								
		Loop MakeupWith or Without Reservation, per working or spare facility queried (Mechanized)			UMK	UMKMQ		0.19	0.19								
INE S	PLITTIN	IG															
	END U	SER ORDERING-CENTRAL OFFICE BASED				I											
	1	Line Splitting - per line activation DLEC owned splitter			UEPSR UEPSB	UREOS	0.61	15.53	7.79			1					

	edule - North Carolina										Svc Order	Svc Order	Incremental	Incremental	Incremental	Incrementa
CATEGORY	RATE ELEMENTS	Interim	Zone	BCS	usoc		ij	RATES(\$)				Submitted Manually per LSR	Charge - Manual Svc Order vs. Electronic- 1st	Charge - Manual Svc Order vs. Electronic- Add'I	Charge - Manual Svc Order vs. Electronic- Disc 1st	Charge - Manual Svo Order vs. Electronic Disc Add'l
						Rec	Nonrec		Nonrecurring					Rates(\$)		
	Line Splitting - per line activation AT&T owned - physical			UEPSR UEPSB	UREBP	0.6409	First	Add'I	First	Add'l	SOMEC	SOMAN	SOMAN	SOMAN	SOMAN	SOMAN
	Line Splitting - per line activation AT&T owned - physical Line Splitting - per line activation AT&T owned - virtual			UEPSR UEPSB	UREBV	0.6325	17.97 17.87	10.29								
END U	ISER ORDERING - REMOTE SITE LINE SPLITTING			OLI OK OLI OB	OKEDV	0.0020	17.07	10.23	l l							
	NDLED EXCHANGE ACCESS LOOP															
2-WIRE	E ANALOG VOICE GRADE LOOP															
	2 Wire Analog Voice Grade Loop-Service Level 1-Line Splitting-								0.00	0.00						
	Zone 1  2 Wire Analog Voice Grade Loop-Service Level 1-Line Splitting-		1	UEPSR UEPSB	UEALS	10.82	36.54	16.87	0.00	0.00						
	Zone 1		1	UEPSR UEPSB	UEABS	10.82	36.54	16.87	0.00	0.00						1
	2 Wire Analog Voice Grade Loop- Service Level 1-Line Splitting-			OLI OK OLI OD	OLNDO	10.02	00.54	10.07	0.00	0.00						
	Zone 2		2	UEPSR UEPSB	UEALS	16.21	36.54	16.87	0.00	0.00						
	2 Wire Analog Voice Grade Loop- Service Level 1-Line Splitting-								5-0-4	55.00						
	Zone 2		2	UEPSR UEPSB	UEABS	16.21	36.54	16.87	0.00	0.00						
	2 Wire Analog Voice Grade Loop-Service Level 1-Line Splitting-		_	HEDOD HEDOS	UEALO	04.00	00.54	40.07	0.00	0.00						1
	Zone 3		3	UEPSR UEPSB	UEALS	24.08	36.54	16.87	0.00	0.00						
	2 Wire Analog Voice Grade Loop-Service Level 1-Line Splitting- Zone 3		3	UEPSR UEPSB	UEABS	24.08	36.54	16.87	0.00	0.00						1
PHYSI	CAL COLLOCATION		- 0	OLI OK OLI OB	OLABO	24.00	30.54	10.07	0.00	0.00						
	Physical Collocation-2 Wire Cross Connects (Loop) for Line															
	Splitting			UEPSR UEPSB	PE1LS	0.0309	19.77	14.95	0.00	0.00						
VIRTU	AL COLLOCATION															
				UEDOD UEDOD	1/541.0	0.0007	00.00	00.00	0.00	0.00						
LINDUNDLED	Virtual Collocation-2 Wire Cross Connects (Loop) for Line Splitting DEDICATED TRANSPORT			UEPSR UEPSB	VE1LS	0.0287	33.96	32.08	0.00	0.00						
	OFFICE CHANNEL - DEDICATED TRANSPORT															
BVIEN	Interoffice Channel - DS1 - per mile			U1TD1	1L5XX	0.1938										
	Interoffice Channel - DS1 - Facility Termination			U1TD1	U1TF1	31.06	86.69	79.44								
	Interoffice Channel - DS3 - per mile			U1TD3	1L5XX	4.44										
	Interoffice Channel - DS3 - Facility Termination			U1TD3	U1TF3	329.91	270.69	158.05								
	TY UNBUNDLED LOCAL LOOP NBUNDLED LOCAL LOOP - Stand Alone															
D33/U	DS3 Unbundled Local Loop - per mile			UE3	1L5ND	12.95			I I		I I					
	DS3 Unbundled Local Loop - Facility Termination			UE3	UE3PX	229.90	438.46	256.30								
UNBU	NDLED DARK FIBER	-														-
	Dark Fiber - Interoffice Transport, Per Four Fiber Strands, Per			191	200.000											
	Route Mile Or Fraction Thereof			UDF	1L5DF	24.77										
	Dark Fiber - Interoffice Transport, Per Four Fiber Strands, Per			LIDE	UDE44		000.00	400.00								
ENHANCED E	Route Mile Or Fraction Thereof XTENDED LINK (EELs)			UDF	UDF14		620.60	133.88								
	ork Elements Used in Combinations		<u> </u>													
1101340	4-Wire Analog Voice Grade Loop in Combination - Zone 1		1	UNCVX	UEAL4	19.52	385.26	72.08								
	4-Wire Analog Voice Grade Loop in Combination - Zone 2		2	UNCVX	UEAL4	24.74	385.26	72.08								
	4-Wire Analog Voice Grade Loop in Combination - Zone 3			UNCVX	UEAL4	46.11	385.26	72.08								
	4-Wire DS1 Digital Loop in Combination - Zone 1		1	UNC1X	USLXX	63.62	412.03	139.55								
	4-Wire DS1 Digital Loop in Combination - Zone 2		2	UNC1X	USLXX	104.40	412.03	139.55								
	4-Wire DS1 Digital Loop in Combination - Zone 3 DS3 Local Loop in combination - per mile		3	UNC1X UNC3X	USLXX 1L5ND	210.22 12.95	412.03	139.55								<del></del>
	DS3 Local Loop in combination - Facility Termination			UNC3X	UE3PX	229.90	3,073.55	1,245.84								
	Interoffice Channel in combination - DS1 - per mile			UNC1X	1L5XX	0.1938	-,00	.,								
	Interoffice Channel in combination - DS1 Facility Termination			UNC1X	U1TF1	31.06	234.02	162.52								
	Interoffice Channel in combination - DS3 - per mile			UNC3X	1L5XX	4.44										
ADDETION	Interoffice Channel in combination - DS3 - Facility Termination			UNC3X	U1TF3	329.91	802.81	146.02								
	NETWORK ELEMENTS lal Features & Functions:															
Option	Clear Channel Capability Extended Frame Option - per DS1			U1TD1, UNC1X	CCOEF		0.00									
	Clear Channel Capability Extended Frame Option - per DS1  Clear Channel Capability Super FrameOption - per DS1	i i		U1TD1, UNC1X	CCOSF		0.00									<b>—</b>
	Clear Channel Capability (SF/ESF) Option - Subsequent Activity -			U1TD1, UNC1X,			2.00									
	per DS1	I		USL	NRCCC		184.76	23.80	1.99	0.78						
	and the second second second second			U1TD3, UE3,				4.54	Michigan							
	C-bit Parity Option - Subsequent Activity - per DS3	- (		UNC3X	NRCC3		218.92	7.66	0.7576	0.00						
	DS1/DS0 Channel System	1		UNC1X	MQ1	70.84	170.57		1							
	DS3/DS1Channel System			UNC3X	MQ3	84.32	0.00									1

	edule - North Carolina										Svc Order	Svc Order	Incremental	Incremental	Incremental	Incrementa
CATEGORY	RATE ELEMENTS	Interim	Zone	BCS	usoc			RATES(\$)			Submitted Elec per LSR	Submitted Manually per LSR	Charge - Manual Svc Order vs. Electronic- 1st	Charge - Manual Svc Order vs. Electronic- Add'l	Charge - Manual Svc Order vs. Electronic- Disc 1st	Charge - Manual Svo Order vs. Electronic Disc Add'l
						Rec	Nonrec First	urring Add'l	Nonrecurring First	Disconnect Add'l	SOMEC	SOMAN	OSS SOMAN	Rates(\$) SOMAN	SOMAN	SOMAN
	91-45% CC			530			1 1131	Aug I	1 1131	Addi	COME	JOINAIN	OOMPHY	COMPAN	COMPAN	COMPAN
	Voice Grade COCI - for 2W-SL2 & 4W Voice Grade Local Loop			UEA	1D1VG	0.4329	6.39	4.58								
	DS1 COCI in combination			UNC1X	UC1D1	8.43	54.14	17.51								<del></del>
	DS1 COCI - for Stand Alone Interoffice Channel			U1TD1	UC1D1	8.43	6.39	4.58								<del></del>
	DS1 COCi - for DS1 Local Loop			USL, NTCD1 UNCVX, UNC1X,	UC1D1	8.43	6.39	4.58								
				UNC3X, XDH1X, HFQC6, XDD2X,			5.40	5.40								
	Wholesale - UNE, Switch-As-Is Conversion Charge			XDV6X	UNCCC		5.43	5.43								<del></del>
	Unbundled Misc Rate Element, SNE SAI, Single Network Element Switch As Is Non-recurring Charge, per circuit (LSR)			U1TVX, U1TD3, UDF, UE3	URESL		36.90	16.15								
	Unbundled Misc Rate Element, SNE SAI, Single Network Element	1			2113 21											
	Switch As Is Non-recurring Charge, incremental charge per circuit			U1TVX, U1TD3,												l .
Comile	on a spreadsheet			UDF, UE3	URESP		1.49	1.49								
Servic	Rearrangements  NRC - Order Coordination Specific Time - Dedicated Transport	1		UNC1X, UNC3X	OCOSR	1	18.89	18.89		1						
COMMINGLING		'		UNC IX, UNCSX	UCUSK		10.09	10.09								
COMMINICALITY				UNCVX, UNC1X,												
				UNC3X, U1TD3,												1
	Commingling Authorization			UE3, U1TVX	CMGAU	0.00	0.00	0.00								1
Comm	ingled (UNE part of single bandwidth circuit)															
	Commingled VG COCI			XDV2X	1D1VG	0.4329	6.39	4.58								
	Commingled 4-wire Local Loop Zone 1		1	XDV6X XDV6X	UEAL4 UEAL4	19.52 24.74	127.4	91.02 91.02								
	Commingled 4-wire Local Loop Zone 2 Commingled 4-wire Local Loop Zone 3		3	XDV6X	UEAL4	46.11	127.4 127.4	91.02								<b>—</b>
	Commingled DS1 COCI		3	XDH1X	UC1D1	8.43	6.39	4.58								
	Commingled DS1 Interoffice Channel			XDH1X	U1TF1	31.19	86.69	79.44								
	Commingled DS1 Interoffice Channel Mileage			XDH1X	1L5XX	0.1938										
	Commingled DS1/DS0 Channel System			XDH1X	MQ1	70.84	88.41	60.76								
	Commingled DS1 Local Loop Zone 1		1	XDH1X	USLXX	63.62	245.16	152.98								
	Commingled DS1 Local Loop Zone 2		2	XDH1X	USLXX	104.40	245.16	152.98								<del></del>
	Commingled DS1 Local Loop Zone 3		3	XDH1X HFQC6	USLXX UE3PX	210.22 229.90	245.16 438.46	152.98 256.3								-
	Commingled DS3 Local Loop Commingled DS3/STS-1-Local Loop Mileage			HFQC6	1L5ND	12.95	438.46	256.3								<del></del>
	Commingled DS3/DS1 Channel System			HFQC6	MQ3	84.32	172.99	91.25								
	Commingled DS3 Interoffice Channel			HFQC6	U1TF3	329.91	270.69	158.05								
	Commingled DS3 Interoffice Channel Mileage			HFQC6	1L5XX	4.44										
	UNE to Commingled Conversion Tracking			XDH1X, HFQC6	CMGUN	0.00	0.00	0.00	0.00	0.00						
	SPA to Commingled Conversion Tracking			XDH1X, HFQC6	CMGSP	0.00	0.00	0.00	0.00	0.00						
LNP Query Ser																<b>——</b>
	LNP Charge Per query  LNP Service Establishment Manual					0.0007579	12.16									
	LNP Service Provisioning with Point Code Establishment						576.33	294.43								
911 PBX LOCA							370.33	234.43								
	X LOCATE DATABASE CAPABILITY								•							
	Service Establishment per CLEC per End User Account			9PBDC	9PBEU		1,823.00									
	Changes to TN Range or Customer Profile			9PBDC	9PBTN		182.45									
	Per Telephone Number (Monthly)			9PBDC	9PBMM	0.07										-
	Change Company (Service Provider) ID	-		9PBDC	9PBPC	405.00	535.57		-		-					
<del></del>	PBX Locate Service Support per CLEC (Monthit) Service Order Charge			9PBDC 9PBDC	9PBMR 9PBSC	165.63	15.20		-		+					<del></del>
	Service Order Charge			SERVE	9FB3C		15.20									<b>—</b>
911 PE	X LOCATE TRANSPORT COMPONENT	-	-	!	-		-		•		-				-	
See At																
Emergency Nu																
911 tru	nk rates are included in the Facility cost via the General Subscrib	ber Serv	ices Tar	iff (GSST) and the S	witched Acce	ss Service Tarif	ff.			1						
B1 - 4 -	Defen disulation on Will in Interior - I to the last of the Control of the Contro		-!!						1							
	Rates displaying an "I" in Interim column are interim as a result of CONNECTION (CALL TRANSPORT AND TERMINATION)	a Comr	nission	oraer.			ı		1	1	_					
	DUND TRAFFIC			1					1	1	1			1	I	
101 -80	ISP-Bound, per MOU					0.0007										
END O	FFICE SWITCHING			1	1	5.5567				1	1				1	

Version: 3Q08 - CLEC ICA 08/26/08 CCCS 306 of 330

ricii	ng Sche	edule - North Carolina															
ATE	GORY	RATE ELEMENTS	Interim	Zone	BCS	USOC			RATES(\$)			Svc Order Submitted Elec per LSR	Svc Order Submitted Manually per LSR	Incremental Charge - Manual Svc Order vs. Electronic- 1st	Charge - Manual Svc Order vs. Electronic- Add'l	Incremental Charge - Manual Svc Order vs. Electronic- Disc 1st	Incrementa Charge - Manual Svo Order vs. Electronic Disc Add'l
							Rec	Nonrec First	urring Add'l	Nonrecurring First	Disconnect Add'l	SOMEC	SOMAN	SOMAN	Rates(\$) SOMAN	SOMAN	SOMAN
		End Office Switching Function, per MOU					0.0007331										
		M SWITCHING			1					1	1	1			ı	1	
		Tandem Switching Function Per MOU					0.0004788										
		Multiple Tandem Switching, per MOU (applies to intial tandem only)					0.0004788										
		Tandem Intermediary Charge, per MOU*					0.0025										
		charge is applicable only to transit traffic and is applied in addition	n to app	licable s	witching and/or inte	erconnection c											
	TRUNK	CHARGE			111-27-2-2-2-2-2-2-2-2-2-2-2-2-2-2-2-2-2												
		Installation Trunk Side Service - per DS0			OHD	TPP6X		21.55	8.12								
		Installation Trunk Side Service - per DS0			OHD	TPP9X	0.00	21.55	8.12								
		Dedicated End Office Trunk Port Service-per DS0** Dedicated End Office Trunk Port Service-per DS1**			OHD OH1MS	TDEOP TDE1P	0.00					_					
		Dedicated End Office Trunk Port Service-per DS1**			OHD	TDWOP	0.00										
		Dedicated Tandem Trunk Port Service-per DS1**			OH1 OH1MS	TDW1P	0.00										
	** This	rate element is recovered on a per MOU basis and is included in	the End	Office				lements				•				•	
		ON TRANSPORT (Shared)			•												
		Common Transport - Per Mile, Per MOU					0.0000023										
		Common Transport - Facilities Termination Per MOU					0.0001676										
OCA		CONNECTION (DEDICATED TRANSPORT)															
	INTER	DFFICE CHANNEL - DEDICATED TRANSPORT			1	_					1	1					
		Interoffice Channel - Dedicated Transport - 2-Wire Voice Grade - Per Mile per month			ОНМ	1L5NF	0.0095										
	_	Interoffice Channel - Dedicated Transport- 2- Wire Voice Grade -			Only	ILDINF	0.003										
		Facility Termination per month			ОНМ	1L5NF	12.12	39.36	26.62								
		Interoffice Channel - Dedicated Transport - 56 kbps - per mile per			01	120111	12.12	00.00	20.02								
		month			ОНМ	1L5NK	0.0095										
		Interoffice Channel - Dedicated Transport - 56 kbps - Facility															
		Termination per month			ОНМ	1L5NK	7.47	39.37	26.62								
		Interoffice Channel - Dedicated Transport - 64 kbps - per mile per			ОНМ	41 ENIX	0.0095										
	1	month Interoffice Channel - Dedicated Transport - 64 kbps - Facility			Онм	1L5NK	0.0095					_					
		Termination per month			ОНМ	1L5NK	7,47	39.37	26.62								
		Interoffice Channel - Dedicated Channel - DS1 - Per Mile per					,										
		month			OH1, OH1MS	1L5NL	0.1938										
		Interoffice Channel - Dedicated Tranport - DS1 - Facility															
		Termination per month			OH1, OH1MS	1L5NL	31.19	86.69	79.44								
		Interoffice Channel - Dedicated Transport - DS3 - Per Mile per															
	-	month			OH3, OH3MS	1L5NM	4.44					-					
		Interoffice Channel - Dedicated Transport - DS3 - Facility Termination per month			OH3, OH3MS	1L5NM	329.91	270.69	158.05								
	LOCAL	CHANNEL - DEDICATED TRANSPORT		l	Orio, Oriolvio	TESINIVI	323.31	270.03	130.03	l .		1					
	LOUAL	Local Channel - Dedicated - 2-Wire Voice Grade per month			ОНМ	TEFV2	6.29	187.51	32.21		1	1					
		Local Channel - Dedicated - 4-Wire Voice Grade per month			OHM	TEFV4	7.08	187.94	32.63								
		Local Channel - Dedicated - DS1 per month			OH1	TEFHG	22.13	172.34	149.27								
		Local Channel - Dedicated - DS3 Facility Termination per month			OH3	TEFHJ	82.89	438.46	256.30								
	LOCAL	INTERCONNECTION MID-SPAN MEET			Tarrica			1			1	_					
		Local Channel - Dedicated - DS1 per month			OH1MS	TEFHG TEFHJ	0.00	0.00				+					
	BALLI TIC	Local Channel - Dedicated - DS3 per month			OH3MS	TEFHJ	0.00	0.00									
	MOLIT	Channelization - DS1 to DS0 Channel System			OH1, OH1MS	SATN1	146.69	197.78	140.06			1					
		DS3 to DS1 Channel System per month			OH3, OH3MS	SATNS	233.10	403.97	234.40	1							
		DS3 Interface Unit (DS1 COCI) per month			OH1, OH1MS	SATCO	16.07	13.09	9.38								
	Notes:	If no rate is identified in the contract, the rates, terms, and cond	itions fo	r the sp		ction will be as	set forth in app	licable AT&T ta									
PHYS	CAL CO	LLOCATION															
-111	Applica	tion			T												
		Physical Collocation - Initial Application Fee			CLO	PE1BA		2,322.00									
		Physical Collocation - Subsequent Application Fee	-		CLO	PE1CA		2,311.00									
		Physical Collocation - Co-Carrier Cross Connects/Direct Connect,			CLO	PE1DT		247.20									
	1	Application Fee, per application Physical Collocation Administrative Only - Application Fee			CLO	PE1D1		317.20 741.44		l							
		Physical Collocation Administrative Only - Application Fee  Physical Collocation - Application Cost, Simple Augment			CLO	PE1KS		269.83		1.15							
		Physical Collocation - Application Cost, Minor Augment			CLO	PE1KM		493.40		1.15							
		Physical Collocation - Application Cost, Intermediate Augment			CLO	PE1K1		1.012.00		1.15							
		A seed the s			1			.,									

Version: 3Q08 - CLEC ICA 08/26/08 CCCS 307 of 330 [CCCS Am

CATEGORY	RATE ELEMENTS	Interim	Zone	BCS	usoc			RATES(\$)			Svc Order Submitted Elec per LSR	Svc Order Submitted Manually per LSR	Incremental Charge - Manual Svc Order vs. Electronic- 1st	Incremental Charge - Manual Svc Order vs. Electronic- Add'I	Incremental Charge - Manual Svc Order vs. Electronic- Disc 1st	Incrementa Charge - Manual Sv Order vs. Electronic Disc Add'l
						Rec	Nonrec First	urring Add'l	Nonrecurring First	Disconnect Add'l	SOMEC	SOMAN	OSS SOMAN	Rates(\$) SOMAN	SOMAN	SOMAN
	Physical Collocation - Application Cost - Major Augment			CLO	PE1KJ		2,343.00	Auu	1.15	Addi	COMEC	COMPAR	OOMPAN	COMPAR	COMPART	COMPAR
Space	Preparation			0.0	PE1PJ	2.69										
	Physical Collocation - Floor Space, per sq feet Physical Collocation - Space Enclosure, welded wire, first 50			CLO	PEIPJ	2.09										
	square feet			CLO	PE1BX		534.44									
	Physical Collocation - Space enclosure, welded wire, first 100			0.0	DE 1011											
	square feet Physical Collocation - Space enclosure, welded wire, each			CLO	PE1BW		559.81									
	additional 50 square feet			CLO	PE1CW		25.37									
	Physical Collocation - Space Preparation - C.O. Modification per															
	square ft.  Physical Collocation - Space Preparation, Common Systems			CLO	PE1SK	2.42										
	Modifications-Cageless, per square foot			CLO	PE1SL	2.88										
	Physical Collocation - Space Preparation - Common Systems			0.0		2.00										
	Modifications-Caged, per cage			CLO	PE1SM	97.98										
	Physical Collocation - Space Preparation - Firm Order Processing			CLO	PE1SJ		1,196.00									
	Physical Collocation - Space Availability Report, per Central Office			CLO	PEIOJ		1,196.00									
	Requested			CLO	PE1SR		2,140.00									
Power				1	1											
	Physical Collocation - Power, -48V DC Power - per Fused Amp Requested			CLO	PE1PL	7.65										
	Physical Collocation - Power, 120V AC Power, Single Phase, per			CLO	FEIFL	7.05										
	Breaker Amp			CLO	PE1FB	5.50										
	Physical Collocation - Power, 240V AC Power, Single Phase, per			01.0	DE 4ED	44.04										
	Breaker Amp Physical Collocation - Power, 120V AC Power, Three Phase, per			CLO	PE1FD	11.01										
	Breaker Amp			CLO	PE1FE	16.51										
	Physical Collocation - Power, 277V AC Power, Three Phase, per															
C	Breaker Amp Connects (Cross Connects, Co-Carrier Cross Connects, and Por	4-1		CLO	PE1FG	38.12										
Closs	Connects (Cross Connects, Co-Carner Cross Connects, and Pol	is)		UEANL,UEQ,	1	1 1										
				UNCNX, UEA, UCL,												
				UAL, UHL, UDN,												
	Physical Collocation - 2-wire cross-connect, loop, provisioning			UNCVX UEA, UHL, UNCVX,	PE1P2	0.0309	19.77	14.95								
	Physical Collocation - 4-wire cross-connect, loop, provisioning				PE1P4	0.0618	19.95	15.05								
	Physical Collocation -DS1 Cross-Connect for Physical			WDS1L, WDS1S, UXTD1, ULDD1, USLEL, UNLD1, U1TD1, UNC1X, UEPSR, UEPSB, UEPSE, UEPSP, USL, UEPEX,												
	Collocation, provisioning			UEPDX	PE1P1	1.38	39.15	23.20								
				UE3, U1TD3, UXTD3, UXTS1, UNC3X, UNCSX, ULDD3, U1TS1, ULDS1, UNLD3, UEPEX, UEPDX, UEPSR, UEPSB,												
	Physical Collocation - DS3 Cross-Connect, provisioning		U	UEPSE, UEPSP	PE1P3	17.62	38.25	21.94								
				CLO, ULDO3, ULD12, ULD48, U1TO3, U1T12, U1T48, UDLO3,												
	Physical Collocation - 2-Fiber Cross-Connect			UDL12, UDF	PE1F2	3.50	38.25	21.94								
				ULDO3, ULD12, ULD48, U1TO3, U1T12, U1T48, UDLO3, UDL12,												
	Physical Collocation - 4-Fiber Cross-Connect			UDF, UDFCX	PE1F4	6.20	43.96	26.17								

TEGORY	edule - North Carolina  RATE ELEMENTS	Interim	Zone	BCS	usoc			RATES(\$)			Svc Order Submitted Elec per LSR	Svc Order Submitted Manually per LSR	Incremental Charge - Manual Svc Order vs. Electronic- 1st	Charge - Manual Svc Order vs. Electronic- Add'l	Incremental Charge - Manual Svc Order vs. Electronic- Disc 1st	Increment Charge - Manual Sy Order vs Electronic Disc Add
						Rec	Nonred First	curring Add'l	Nonrecurring First		SOMEC	SOMAN	OSS SOMAN	Rates(\$)	SOMAN	SOMAN
							FIRST	Addi	FIRST	Add'l	SOMEC	SUMAN	SUMAN	SUMAN	SUMAN	SUMAN
	Physical Collocation - Co-Carrier Cross Connects/Direct Connect - Fiber Cable Support Structure, per linear foot, per cable.			CLO	PE1ES	0.0028					11					
	Physical Collocation - Co-Carrier Cross Connect/Direct Connect - Copper/Coax Cable Support Structure, per linear foot, per cable.			CLO	PE1DS	0.0041										
				UEPSR, UEPSP, UEPSE, UEPSB,	25120		10.77						20.01	40.70		
	Physical Collocation 2-Wire Cross Connect, Port			UEPSX, UEP2C	PE1R2	0.0309	19.77	14.95					26.94	12.76		
Securi	Physical Collocation 4-Wire Cross Connect, Port			UEPEX, UEPDD	PE1R4	0.0618	19.95	15.05					26.94	12.76		
Securi	Physical Collocation - Security Escort for Basic Time - normally scheduled work, per half hour			CLO	PE1BT		33.68	21.34								
	Physical Collocation - Security Escort for Overtime - outside of															
	normally scheduled working hours on a scheduled work day, per half hour			CLO	PE1OT		43.87	27.57								
	Physical Collocation - Security Escort for Premium Time - outside of scheduled work day, per half hour			CLO	PE1PT		54.06	33.80								
	Physical Collocation - Security Access System - Security System per Central Office, per Sq. Ft.			CLO	PE1AY	0.0135										
	Physical Collocation -Security Access System - New Card Activation, per Card Activation (First), per State			CLO	PE1A1	0.0622	15.00									
	Physical Collocation-Security Access System-Administrative Change, existing Access Card, per Request, per State, per Card			CLO	PE1AA		15.51									
	Physical Collocation - Security Access System - Replace Lost or Stolen Card, per Card			CLO	PE1AR		15.00									
	Physical Collocation - Security Access - Initial Key, per Key Physical Collocation - Security Access - Key, Replace Lost or			CLO	PE1AK		15.00									
CFA	Stolen Key, per Key			CLO	PE1AL		15.00									
	Physical Collocation - CFA Information Resend Request, per premises, per arrangement, per request			CLO	PE1C9		77.48									
Cable	Records - Note: The rates in the First & Additional columns will a	ctually b	e billed			espectively										
	Physical Collocation - Cable Records, per request			CLO	PE1CR		I 1458.00	S 937.29	245.00	245.00						
	Physical Collocation, Cable Records, VG/DS0 Cable, per cable record (maximum 3600 records)			CLO	PE1CD		622.69	622.69	346.35	346.35						
	Physical Collocation, Cable Records, VG/DS0 Cable, per each 100 pair			CLO	PE1CO		8.77	8.77	10.32	10.32						
	Physical Collocation, Cable Records, DS1, per T1 TIE			CLO	PE1C1		4.35	4.35	5.11	5.11						
+	Physical Collocation, Cable Records, DS3, per T3 TIE Physical Collocation - Cable Records, Fiber Cable, per cable			CLO	PE1C3		15.22	15.22	17.90	17.90						
	record (maximum 99 records)  Physical Collocation, Cable Records,CAT5/RJ45			CLO	PE1CB PE1C5		163.61 2.27	163.61	143.32 2.78	143.32						
Virtual	to Physical			020	1. 2.00		2.27		2.70							
	Physical Collocation - Virtual to Physical Collocation Relocation, per Voice Grade Circuit			CLO	PE1BV		33.00									
	Physical Collocation - Virtual to Physical Collocation Relocation, per DSO Circuit			CLO	PE1BO		33.00									
	Physical Collocation - Virtual to Physical Collocation Relocation, per DS1 Circuit			CLO	PE1B1		52.00									
	Physical Collocation - Virtual to Physical Collocation Relocation, per DS3 Circuit			CLO	PE1B3		52.00									
	Physical Collocation - Virtual to Physical Collocation In-Place, Per Voice Grade Circuit			CLO	PE1BR		69.51	20.45								
	Physical Collocation Virtual to Physical Collocation In-Place, Per DSO Circuit			CLO	PE1BP		69.51	20.45								
_	Physical Collocation - Virtual to Physical Collocation In-Place, Per DS1 Circuit  Physical Collocation - Virtual to Physical Collocation In-Place, per			CLO	PE1BS		78.93	29.87								
Entrar	Physical Collocation - Virtual to Physical Collocation In-Place, per DS3 Circuit ice Cable			CLO	PE1BE		75.11	26.04								
Little	Physical Collocation - Fiber Cable Installation, Pricing, non- recurring charge, per Entrance Cable			CLO	PE1BD		1,233.00									
	precuring charge, per character cable			OLO	ILEIDN		1,233.00		<u> </u>		i			1		L

9 0011	edule - North Carolina										Svc Order	Syc Order	Incremental	Incremental	Incremental	Incrementa
CATEGORY	RATE ELEMENTS	Interim	Zone	BCS	usoc			RATES(\$)			Submitted Elec per LSR	Submitted Manually per LSR	Charge - Manual Svc Order vs. Electronic- 1st	Charge - Manual Svc Order vs. Electronic- Add'l	Charge - Manual Svc Order vs. Electronic- Disc 1st	Charge - Manual Svo Order vs. Electronic Disc Add'l
						Rec	Nonrec First	urring Add'l	Nonrecurring First	Disconnect Add'l	SOMEC	SOMAN	OSS SOMAN	Rates(\$) SOMAN	SOMAN	SOMAN
	Physical Collocation - Fiber Cable Support Structure, per Entrance						FIRST	Addi	FIRST	Addi	SUMEC	SUMAN	SUMAN	SUMAN	SUMAN	SUMAN
	Cable			CLO	PE1PM	20.57										
	Physical Collocation - Fiber Entrance Cable Installation, per Fiber			CLO	PE1ED		7.79									
VIRTUAL COL																
Applica	Virtual Collocation - Application Fee			AMTFS	EAF	1	1,195.00									
	Virtual Collocation - Co-Carrier Cross Connects/Direct Connect,						1,1100100									
	Application Fee, per application			AMTFS	VE1CA		317.20									
	Virtual Collocation Administrative Only - Application Fee			AMTFS	VE1AF		741.44									
Space	Preparation		_	AMTFS	FORMY	2.69										
Power	Virtual Collocation - Floor Space, per sq. ft.			AMIFS	ESPVX	2.69	l l									
rower	Virtual Collocation - Power, per fused amp			AMTFS	ESPAX	7.65										
Cross	Connects (Cross Connects, Co-Carrier Cross Connects, and Po				-21.70											
	,		11	UEANL, UEA, UDN,												
				UAL, UHL, UCL,												
	Vistori Collegation 2 visa super connect less user deleging			UEQ, UNCVX, UNCDX, UNCNX	UEAC2	0.0225	19.77	14.95								
	Virtual Collocation - 2-wire cross-connect, loop, provisioning			UEA, UHL, UCL,	UEACZ	0.0225	19.77	14.95								
				UDL, UNCVX,												
	Virtual Collocation - 4-wire cross-connect, loop, provisioning			UNCDX	UEAC4	0.0449	19.95	15.05								
				ULR, UXTD1,												
				UNC1X, ULDD1,												
	Midwal as lia as North Constal Assess R (IN) Service as a service as			U1TD1, USLEL,												
	Virtual collocation - Special Access & UNE, cross-connect per DS1			UNLD1, USL, UEPEX, UEPDX	CNC1X	0.4195	39.15	23.20								
	DS1			USL, UE3, U1TD3,	CNCIX	0.4195	39.15	23.20								
				UXTS1, UXTD3,												
				UNC3X, UNCSX,												
			8	ULDD3, U1TS1,												
	Virtual collocation - Special Access & UNE, cross-connect per			ULDS1, UDLSX,												
	DS3			UNLD3, XDEST	CND3X	4.41	38.25	21.94								
				UDL12, UDLO3,												
				U1T48, U1T12,												
	APPLICATION OF THE STATE OF THE			U1TO3, ULDO3,		1.6										
	Virtual Collocation - 2-Fiber Cross Connects			ULD12, ULD48, UDF	CNC2F	1.96	38.25	21.94								
				UDL12, UDLO3,												
				U1T48, U1T12, U1TO3, ULDO3,												
	Virtual Collocation - 4-Fiber Cross Connects			ULD12, ULD48, UDF	CNC4F	3.93	43.96	26.17								
	Vildar Goloddon - 1 Ibor Groop Gorinado			OLD IL, OLD IG, ODI	OITO-II	0.00	40.00	20.11								
	Virtual Collocation - Co-Carrier Cross Connects/Direct Connect -															
	Fiber Cable Support Structure, per linear foot, per cable			AMTFS	VE1CB	0.0028										
	With a College Man Co. Combas Company to Picture Co.															
	Virtual Collocation - Co-Carrier Cross Connects/Direct Connect - Copper/Coax Cable Support Structure, per linear foot, per cable			AMTFS	VE1CD	0.0041										
	Copperiodax Cable Support Structure, per linear root, per cable			UEPSX, UEPSB,	AE IOD	0.0041										
			-	UEPSE, UEPSP,												
	Virtual Collocation 2-Wire Cross Connect, Port			UEPSR, UEP2C	VE1R2	0.0225	19.77	14.95								
	Virtual Collocation 4-Wire Cross Connect, Port			UEPDD, UEPEX	VE1R4	0.0449	19.95	15.05								
CFA	Note at Oalthanking OFA Life and Base of Base		1	1												
	Virtual Collocation - CFA Information Resend Request, per			AMTFS	VE1QR		77.48									
Cable I	Premises, per Arrangement, per request Records - Note: The rates in the First & Additional columns will a	ctually k	e hilled	as "Initial I" & "Subse		nectively	//.48		I							
Cable	Virtual Collocation Cable Records - per request	Judiny L	- Milled	AMTFS	VE1BA	Podlively	I 1458.00	S 937.29	245.00	245.00						
	Virtual Collocation Cable Records - VG/DS0 Cable, per cable															
	record			AMTFS	VE1BB		622.69	622.69	346.35	346.35						
	Virtual Collocation Cable Records - VG/DS0 Cable, per each 100															
	pair			AMTES	VE1BC		8.77	8.77	10.32	10.32						
	Virtual Collocation Cable Records - DS1, per T1TIE  Virtual Collocation Cable Records - DS3, per T3TIE	-		AMTFS AMTFS	VE1BD VE1BE		4.35	4.35	5.11	5.11 17.90						
	Virtual Collocation Cable Records - DS3, per T3 TE			AIVITES	VEIBE		15.22	15.22	17.90	17.90						l

Pricing Sch	nedule - North Carolina															
ATEGORY	RATE ELEMENTS	Interim	Zone	BCS	usoc			RATES(\$)			Svc Order Submitted Elec per LSR	Svc Order Submitted Manually per LSR	Incremental Charge - Manual Svc Order vs. Electronic- 1st	Incremental Charge - Manual Svc Order vs. Electronic- Add'l	Incremental Charge - Manual Svc Order vs. Electronic- Disc 1st	Increments Charge - Manual Sv Order vs. Electronic Disc Add
						Rec	Nonrec		Nonrecurring I		201150			Rates(\$)		201111
	Virtual Collocation Cable Records - Fiber Cable, per 99 fiber						First	Add'l	First	Add'l	SOMEC	SOMAN	SOMAN	SOMAN	SOMAN	SOMAN
	records			AMTFS	VE1BF		163.61	163.61	143.32	143.32						
	Virtual Collocation Cable Records - CAT 5/RJ45				VE1B5		4.35	4.35		5.11						
Secu																
	Virtual collocation - Security escort, basic time, normally scheduled			AMTFS	SPTBX		33.68	21.34								
	work hours  Virtual collocation - Security escort, overtime, outside of normally			AMTES	SPIBX		33.68	21.34								
	scheduled work hours on a normal working day			AMTFS	SPTOX		43.87	27.57								
	Virtual collocation - Security escort, premium time, outside of a			7.111.11.0	OI TOX		10.01	21.01								
	scheduled work day			AMTFS	SPTPX		54.06	33.80								
Maint	enance															
	Virtual collocation - Maintenance in CO - Basic, per half hour			AMTFS	CTRLX		52.03	21.22								
				********	OPTOM		00.40	07.01								
	Virtual collocation - Maintenance in CO - Overtime, per half hour			AMTFS	SPTOM		69.48	27.81								-
	Virtual collocation - Maintenance in CO - Premium per half hour			AMTFS	SPTPM		86.94	34.40								
Entra	nce Cable			THE LITE	01 11 141		00.01	01.10	1					1		
	Virtual Collocation - Cable Installation Charge, per cable			AMTFS	ESPCX		1,233.00									
	Virtual Collocation - Cable Support Structure, per cable			AMTFS	ESPSX	13.28										
	ON IN THE REMOTE SITE															
Physi	cal Remote Site Collocation  Physical Collocation in the Remote Site - Application Fee			CLORS	PE1RA		589.38		258.38							
	Cabinet Space in the Remote Site - Application Fee			CLORS	PE1RB	218.07	309.30		230.30							
	Cabinet Opace in the Nemote Site per Day/ Nack			CLONG	FLIND	210.07										
	Physical Collocation in the Remote Site - Security Access - Key			CLORS	PE1RD		15.00									
	Physical Collocation in the Remote Site - Space Availability Report															
	per Premises Requested			CLORS	PE1SR		215.55									
	Physical Collocation in the Remote Site - Remote Site CLLI Code			0.000												1
	Request, per CLLI Code Requested  Remote Site DLEC Data (BRSDD), per Compact Disk, per CO			CLORS CLORS	PE1RE PE1RR		70.65 232.94									
	Physical Collocation - Security Escort for Basic Time - normally			CLORS	PEIKK		232.94									
	scheduled work, per half hour			CLORS	PE1BT		33.68	21.34								
	Physical Collocation - Security Escort for Overtime - outside of															
	normally scheduled working hours on a scheduled work day, per															
	half hour			CLORS	PE10T		43.87	27.57								
	Physical Collocation - Security Escort for Premium Time - outside			01.000	DEADT		#4.00	20.00								
Adiac	of scheduled work day, per half hour sent Remote Site Collocation			CLORS	PE1PT		54.06	33.80								
Aujac	Remote Site-Adjacent Collocation-Application Fee			CLORS	PE1RU	1 1	755.62	755.62								
	remote and rightenic constant in production to			020110			700.02	700.02								
	Remote Site-Adjacent Collocation - Real Estate, per square foot			CLORS	PE1RT	0.134										
	Remote Site-Adjacent Collocation - AC Power, per breaker amp			CLORS	PE1RS	6.27										
	E: If Security Escort and/or Add'l Engineering Fees become necess al Remote Site Collocation	sary for a	adjacen	t remote site collocati	on, the Partie	es will negotiate	appropriate rat	es.								
Virtua	Virtual Collocation in the Remote Site - Application Fee			VE1RS	VE1RB	I I	589.38		258.38							
	Virtual Constitution in the Hermote Site 7 (ppilotterin) de			721110	722		000.00		200.00							
	Virtual Collocation in the Remote Site - Per Bay/Rack of Space			VE1RS	VE1RC	218.07										
	Virtual Collocation in the Remote Site - Space Availability Report															
	per Premises requested			VE1RS	VE1RR		215.55									
	Virtual Collocation in the Remote Site - Remote Site CLLI Code			\/E4D0	VEADL		70.05									1
LIACENT C	Request, per CLLI Code Requested			VE1RS	VE1RL	<del>                                     </del>	70.65		1					<del>                                     </del>		<del></del>
MACENT	Adjacent Collocation - Space Charge per Sq. Ft.			CLOAC	PE1JA	0.1555			<del>                                     </del>							
	Adjacent Collocation - Electrical Facility Charge per Linear Ft.			CLOAC	PE1JC	5.78										
				UEANL,UEQ,UEA,U												1
	Adjacent Collocation - 2-Wire Cross-Connects			CL, UAL, UHL, UDN		0.0239	19.77	14.95								
_	Adjacent Collocation - 4-Wire Cross-Connects			UEA,UHL,UDL,UCL		0.0477	19.95	15.05								
-	Adjacent Collocation - DS1 Cross-Connects  Adjacent Collocation - DS3 Cross-Connects			USL UE3	PE1JG PE1JH	1.28 17.35	39.15 38.25	23.20 21.94	1		-			-		<del></del>
_	Adjacent Collocation - DS3 Cross-Connects  Adjacent Collocation - 2-Fiber Cross-Connect			CLOAC	PE1JH PE1JJ	2.94	38.25	21.94								<del></del>
	Adjacent Collocation - 4-Fiber Cross-Connect			CLOAC	PE1JK	5.62	43.96	26.17								
	,			CLOAC	PE1JB	U.UE	2,266,00	20.17	0.5842							

Fricing Sch	edule - North Carolina										See Cont.	Cora Conta	In annual contact	Imamar:	In a new control	la aus
CATEGORY	RATE ELEMENTS	Interim	Zone	BCS	usoc			RATES(\$)			Svc Order Submitted Elec per LSR	Svc Order Submitted Manually per LSR	Incremental Charge - Manual Svc Order vs. Electronic- 1st	Incremental Charge - Manual Svc Order vs. Electronic- Add'l	Incremental Charge - Manual Svc Order vs. Electronic- Disc 1st	Incrementa Charge - Manual Svo Order vs. Electronic- Disc Add'l
						Rec	Nonrec		Nonrecurring D		201150			Rates(\$)		201111
	Adjacent Collocation - 120V, Single Phase Standby Power Rate						First	Add'l	First	Add'l	SOMEC	SOMAN	SOMAN	SOMAN	SOMAN	SOMAN
	per AC Breaker Amp			CLOAC	PE1JL	5.50										
	Adjacent Collocation - 240V, Single Phase Standby Power Rate per AC Breaker Amp			CLOAC	PE1JM	11.01										
	Adjacent Collocation - 120V, Three Phase Standby Power Rate per AC Breaker Amp			CLOAC	PE1JN	16.51										
	Adjacent Collocation - 277V, Three Phase Standby Power Rate per AC Breaker Amp			CLOAC	PE1JO	38.12										
Note: DIRECTORY D	Rates displaying an "I" in Interim column are interim as a result o	f a Com	mission	order.												
DIRECTORTE	ELIVERI								+							
	Each subscriber will receive one (1) copy per primary End User listing of AT&T White Pages directory in the same manner and at the same time that they are delivered to AT&T's subscribers during the annual delivery of newly published directories.															
DDANDING F	DIRECTORY ASSISTANCE															
	/ Based CLEC															
T doing	Recording and Provisioning of DA Custom Branded															
	Announcement			AMT	CBADA		3,000.00	3,000.00								
	Loading of Custom Branded Announcement per Switch per OCN			AMT	CBADC		1,170.00	1,170.00								
Whole	Recording of DA Custom Branded Announcement		1	1			3,000.00	3,000.00								
	Loading of DA Custom Branded Announcement per Switch per OCN						1,170.00	1,170.00								
Unbra	nding via OLNS for Wholesale CLEC															
	Loading of DA per OCN (1 OCN per Order)						420.00	420.00								
DIRECTORY	Loading of DA per Switch per OCN SSISTANCE SERVICES						16.00	16.00								
	TORY ASSISTANCE ACCESS SERVICE	1							1							
	Directory Assistance Access Service Calls, Charge Per Call					0.31										
DIREC	TORY ASSISTANCE CALL COMPLETION ACCESS SERVICE (E	DACC)		T												
	Directory Assistance Call Completion Access Service (DACC), Per Call Attempt					0.10										
	Directory Assistance - Rate Reference Initial Load						5.000.00		<del>                                     </del>							
	Directory Assistance - Rate Reference Subsequent Load							1,500.00								
Directory Assi	stance Database Service (DADS)  Directory Assistance Database Service (DADS)-Initial Load, per															
	Directory Assistance Database Service (DADS)-Initial Load, per listing  Directory Assistance Database Service (DADS)-Update, per						0.04									
	listing Directory Assistance Database Service (DADS)-Opdate, per listing Directory Assistance Database Service (DADS)-Monthly					0.04										
PRANDING (	Recurring Fee  PERATOR CALL PROCESSING					150.00										<u> </u>
	/ based CLEC															
	Recording of Custom Branded OA Announcement			AMT	CBAOS		7,000.00	7,000.00								
	Loading of Custom Branded OA Announcement per shelf/NAV per OCN			AMT	CBAOL		500.00	500.00								
Whole	sale CLEC							=								
	Recording of Custom Branded OA Announcement  Loading of Custom Branded OA Announcement per shelf/NAV per						7,000.00	7,000.00								
	OCN Loading of OA Custom Branded Announcement per Switch per OCN						500.00 1,170.00	500.00 1,170.00								
Unbra	OCN nding via OLNS for Wholesale CLEC			1			1,170.00	1,170.00								
Gilbia	Loading of OA per OCN (Regional)						1,200.00	1,200.00								
INWARD OPE	RATOR SERVICES															
	Inward Operator Services - Verification, Per Minute					1.15										
	Inward Operator Services - Verification and Emergency Interrupt - Per Minute					1.15										1

<b>Pricing Sch</b>	edule - North Carolina															
CATEGORY	RATE ELEMENTS	Interim	Zone	BCS	usoc		i	RATES(\$)				Svc Order Submitted Manually per LSR		Charge -	Charge -	Incremental Charge - Manual Svc Order vs. Electronic- Disc Add'l
						D	Nonre	curring	Nonrecurring	Disconnect			oss	Rates(\$)		
	In all the second second					Rec	First	Add'l	First	Add'l	SOMEC	SOMAN	SOMAN	SOMAN	SOMAN	SOMAN
OPERATOR C	ALL PROCESSING															
	Oper. Call Processing - Oper. Provided, Per Min Using BST LIDB					1.20										
	Oper. Call Processing - Oper. Provided, Per Min Using Foreign LIDB					1.24										
	Oper. Call Processing - Fully Automated, per Call - Using BST LIDB					0.20										
	Oper. Call Processing - Fully Automated, per Call - Using Foreign LIDB					0.20			4							
	Operator Services - Rate Reference Initial Load						5,000.00									
	Operator Services - Rate Reference Subsequent Load							1,500.00								

PAGE 1 OF 1 Swiftel, LLC VERSION – 08/12/08

## AMENDMENT TO THE AGREEMENT BETWEEN SWIFTEL, LLC AND

## BELLSOUTH TELECOMMUNICATIONS, INC. d/b/a AT&T ALABAMA, AT&T FLORIDA, AT&T KENTUCKY, and AT&T NORTH CAROLINA DATED JUNE 28, 2007

This Amendment (the "Amendment") amends the Interconnection Agreement by and between AT&T d/b/a AT&T Alabama, AT&T Florida, AT&T Kentucky and AT&T North Carolina ("AT&T") and Swiftel, LLC ("CLEC"). AT&T and CLEC are hereinafter referred to collectively as the "Parties" and individually as a "Party".

WHEREAS, AT&T and CLEC are Parties to an Interconnection Agreement under Sections 251 and 252 of the Communications Act of 1934, as amended (the "Act"), approved June 28, 2007 and as subsequently amended (the "Agreement"); and

**NOW**, **THEREFORE**, in consideration of the promises and mutual agreements set forth herein, the Parties agree to amend the Agreement as follows:

- 1. The Parties agree to delete the second Whereas clause in the General Terms and Conditions and replace with the following:
  - **WHEREAS**, Swiftel is or seeks to become a CLEC authorized to provide telecommunications services in the States of Alabama, Florida, Kentucky, North Carolina and Tennessee.
- The Parties agree to add the Attachment 1, Resale Discounts & Rates, Attachment 2, Network Elements and Other Services Rates, Attachment 3, Network Interconnection Rates and Attachment 4, Collocation for the State of Tennessee as Exhibit 1 attached hereto and by reference incorporated into this Amendment.
- 2. EXCEPT AS MODIFIED HEREIN, ALL OTHER TERMS AND CONDITIONS OF THE UNDERLYING AGREEMENT SHALL REMAIN UNCHANGED AND IN FULL FORCE AND EFFECT.
- 3. This Amendment shall not modify or extend the Effective Date or Term of the underlying Agreement, but rather, shall be coterminous with such Agreement.
- 4. This Amendment shall be filed with and is subject to approval by the State Commission and shall become effective ten (10) days following approval by such Commission.



## General Terms and Conditions/AT&T-22STATE

Signature Page 1 of 1 Swiftel, LLC

Version: 3Q08 - CLEC ICA 10/09/08

Swiftel, LLC			BellSouth Telecommunications, Inc., d/b/a AT&T Alabama, AT&T Florida, AT&T Kentucky, AT&T North Carolina, and AT&T Tennessee by AT&T Operations, Inc., its authorized agent
By: ()	l Wet	\$\	By: Celeblaco
Name: AL	Pgic Wa	atson	Name: Eddie A. Reed, Jr.
Title: P	esident		Title: Director-Interconnection Agreements
Date: [1	20/08		Date: 12-11-08
	RESALE OCN	UNE OCN	SWITCH BASED OCN
ALABAMA FLORIDA KENTUCKY NORTH CAROLII TENNESSEE	596E 596E 596E VA 596E 596E		
ACNA	WFL		

	ng och	nedule - Tennessee															
ATE	GORY	RATE ELEMENTS	Interim	Zone	BCS	USOC			RATES(\$)			Svc Order Submitted Elec per LSR	Svc Order Submitted Manually per LSR	Incremental Charge - Manual Svc Order vs. Electronic- 1st	Incremental Charge - Manual Svc Order vs. Electronic- Add'l	Incremental Charge - Manual Svc Order vs. Electronic- Disc 1st	Charge - Manual Sv Order vs. Electronic Disc Add
																Disc 1st	Disc Add
							Rec	Nonrecurring		Nonrecurring					Rates(\$)		
								First	Add'l	First	Add'l	SOMEC	SOMAN	SOMAN	SOMAN	SOMAN	SOMAN
						_											
RESA	LE APP	LICABLE DISCOUNTS					10.00										-
	-	Residence %					16.00										<del>                                     </del>
	-	Business % CSAs %					16.00 16.00										-
ODED	ATIONS	S SUPPORT SYSTEMS (OSS) - "REGIONAL RATES"					16.00										<b>—</b>
OPER	ATIONS	S SUPPORT SYSTEMS (OSS) - "REGIONAL RATES"															
		E: (1) CLEC should contact its contract negotiator if it prefers the " specific Commission ordered rates for the service ordering charge OSS - Electronic Service Order Charge, Per Local Service Request (LSR) - Resale Only															
		OSS - Manual Service Order Charge, Per Local Service Request (LSR) - Resale Only				SOMAN		19.99	0.00	19.99	0.00						1
ODITE	/EODUE	F SERVICES				SOWAN		13.33	0.00	13.33	0.00						
ODGI		ONAL DAILY USAGE FILE (ODUF)				_	l	1	l				l	l			
	0	ODUF: Recording, per message					0.0000044										
		ODUF: Message Processing, per message					0.002446										
		ODUF: Message Processing, per Magnetic Tape provisioned					35.54										
		ODUF: Data Transmission (CONNECT:DIRECT), per message					0.0000339										
	ENHA	NCED OPTIONAL DAILY USAGE FILE (EODUF)															
		EODUF: Message Processing, per message					0.229779										
SELE	CTIVE C	CALL ROUTING USING LINE CLASS CODES (SCR-LCC)															
		Selective Routing Per Unique Line Class Code Per Request Per Switch					li .	179.60	179.60								
DIREC	TORY	ASSISTANCE CUSTOM BRANDING ANNOUNCEMENT via OLNS	SOFTV	VARE													
		Recording of DA Custom Branded Announcement						3,000.00									
		Loading of DA Custom Branded Anouncement per Switch per OCN						1,170.00									
DIREC	TORY	ASSISTANCE UNBRANDING via OLNS SOFTWARE															
		Loading of DA per OCN (1 OCN per Order)						420.00	420.00								
		Loading of DA per Switch per OCN						16.00	16.00								
OPER	ATOR A	ASSISTANCE CUSTOM BRANDING ANNOUNCEMENT via OLNS	SOFTW	/ARE													
		Recording of Custom Branded OA Announcement						7,000.00	7,000.00								1
		Loading of Custom Branded OA Announcement per shelf/NAV per OCN						500.00	500.00								
		Loading of OA Custom Branded Announcement per Switch per OCN						1,170.00	1,170.00								
OPER	ATOR A	ASSISTANCE UNBRANDING via OLNS SOFTWARE															
		Loading of OA per OCN (Regional)						1,200.00	1,200.00								
					and the second												Carrier .
0050		Zone" shown in the sections for stand-alone loops or loops as par	rt of a co	ombination	on refers to Geogra	phically Deave	eraged UNE Zoi	nes. To view G	eographically L	eaveraged UNI	E Zone Designa	itions by Cei	ntral Office,	refer to interne	et Website: htt	p://wholesale.	att.com/
OPER	ATIONS	S SUPPORT SYSTEMS (OSS) - "REGIONAL RATES"															
	NOTE	E: (1) CLEC should contact its contract negotiator if it prefers the "	'state sp	ecific" C	SS charges as orde	ered by the St	ate Commissio	ns. The OSS ch	arges currently	y contained in t	his rate exhibit	are the AT&	T "regional"	service order	ing charges. (	CLEC may elec	ct either the
		specific Commission ordered rates for the service ordering charge															
		(2) Any element that can be ordered electronically will be billed															
		ed electronically at present per the LOH, the listed SOMEC rate in	this cate	gory ref	lects the charge tha	t would be bil	led to a CLEC of	once electronic o	ordering capab	ilities come on-	line for that eler	nent. Other	wise, the ma	anual ordering	charge, SOM	AN, will be app	lied to a
		s bill when it submits an LSR to AT&T.															
	NOTE	: (3) OSS - Manual Service Order Charge, Per Element - UNE Only	y **Plea	se see a	pplicable rate eleme	ent for SOMAN	charge**										
		OSS - Electronic Service Order Charge, Per Local Service Request (LSR) - UNE Only				SOMEC		3.50	0.00	3.50	0.00						
UNE S		E DATE ADVANCEMENT CHARGE															
		: The Expedite charge will be maintained commensurate with Be	IlSouth'	- ECC N	o 1 Tariff Section 5	ac applicable											

Version: 3Q08 - CLEC ICA 10/17/08

ATEGORY	RATE ELEMENTS	Interim	Zone	BCS  UAL, UEANL, UCL, UEF, UDF, UEQ,	usoc	Rec		RATES(\$)			Svc Order Submitted Elec per LSR	Svc Order Submitted Manually per LSR	Charge - Manual Svc Order vs.	Charge - Manual Svc Order vs.	Incremental Charge - Manual Svc Order vs.	Incremental Charge - Manual Svc Order vs.
						Rec							Electronic- 1st	Electronic- Add'I	Electronic- Disc 1st	Electronic- Disc Add'l
							Nonrecurring		Nonrecurring					Rates(\$)		
							First	Add'l	First	Add'l	SOMEC	SOMAN	SOMAN	SOMAN	SOMAN	SOMAN
				UDL, UENTW, UDN, UEA, UHL, ULC, USL, UHT12, UHT03, U1T01, U1T03, U1T01, U1T03, U1T01,												
	UNE Expedite Charge per Circuit or Line Assignable USOC, per			U1TUA,NTCVG,	00.400											l
BDES MOD	Day FICATION CHARGE			NTCUD, NTCD1	SDASP		200.00									
TO LICE MICE.	Order Modification Charge (OMC)						26.21	0.00	0.00	0.00						
	Order Modification Additional Dispatch Charge (OMCAD)						150.00	0.00	0.00	0.00						
	EXCHANGE ACCESS LOOP															
2-WIR	ANALOG VOICE GRADE LOOP			1												
	2-Wire Analog Voice Grade Loop - Service Level 1- Zone 1			UEANL	UEAL2	11.74	31.99	20.02		1.41			20.35	10.54		13.32
-+-	2-Wire Analog Voice Grade Loop - Service Level 1- Zone 2 2-Wire Analog Voice Grade Loop - Service Level 1- Zone 3		3	UEANL UEANL	UEAL2 UEAL2	17.59 29.37	31.99 31.99	20.02	10.65 10.65	1.41			20.35	10.54 10.54	13.32 13.32	13.32 13.32
	2-Wire Analog Voice Grade Loop - Service Level 1- Zone 3  2-Wire Analog Voice Grade Loop - Service Level 1- Zone 1		1	UEANL	UEASL	11.74	31.99	20.02	10.65	1.41			20.35	10.54	13.32	13.32
-	2-Wire Analog Voice Grade Loop - Service Level 1- Zone 2		2	UEANL	UEASL	17.59	31.99	20.02	10.65	1.41			20.35	10.54	13.32	13.32
	2-Wire Analog Voice Grade Loop - Service Level 1- Zone 3		3	UEANL	UEASL	29.37	31.99	20.02	10.65	1.41			20.35	10.54	13.32	13.32
	Manual Order Coordination for UVL-SL1s (per loop)			UEANL	UEAMC		36.52	36.52								
	Order Coordination for Specified Conversion Time for UVL-SL1															
	(per LSR)			UEANL	OCOSL		34.29									
	Bulk Migration, per 2 Wire Voice Loop-SL1			UEANL	UREPN		31.99	20.02	10.65	1.41						
0.1400	Bulk Migration Order Coordination, per 2 Wire Voice Loop-SL1			UEANL	UREPM		36.52	36.52								
2-WIR	E Unbundled COPPER LOOP	1	1	UEQ	UEQ2X	11.74	31.99	20.02	10.65	1.41			20.35	10.54	13.32	13.32
-+-	2-Wire Unbundled Copper Loop - Non-Designed Zone 1  2 Wire Unbundled Copper Loop - Non-Designed - Zone 2			UEQ	UEQ2X	17.59	31.99	20.02	10.65	1.41			20.35	10.54	13.32	13.32
_	2 Wire Unbundled Copper Loop - Non-Designed - Zone 3			UEQ	UEQ2X	29.37	31.99	20.02	10.65	1.41			20.35	10.54	13.32	
	Manual Order Coordination 2 Wire Unbundled Copper Loop - Non-		-	OL W	OLGEN	20.01	01.00	20.02	10.00	1.41			20.00	10.0-7	10.02	10.02
	Designed (per loop)			UEQ	USBMC		36.52	36.52						į		1
	Bulk Migration, per 2 Wire UCL-ND			UEQ	UREPN		31.99	20.02	10.65	1.41						
	Bulk Migration Order Coordination, per 2 Wire UCL-ND			UEQ	UREPM		36.52	36.52								
	EXCHANGE ACCESS LOOP															
2-WIR	ANALOG VOICE GRADE LOOP			1												
	Switch-As-Is Conversion rate per UNE Loop, Single LSR, (per DS0)			UEA	URESL		23.42	3.30					20.35	10.54	13.32	13.32
	Switch-As-Is Conversion rate per UNE Loop, Spreadsheet, (per				1111			2.30								
	DS0)			UEA	URESP		24.82	4.70								<u> </u>
	Bulk Migration, per 2 Wire Voice Loop-SL2			UEA	UREPN		75.06	48.20								
	Bulk Migration Order Coordination, per 2 Wire Voice Loop-SL2			UEA	UREPM		0.00	0.00								

	dule - Tennessee										Svc Order	Syc Order	Incremental	Incremental	Incremental	Increme
EGORY	RATE ELEMENTS	Interim	Zone	BCS	usoc			RATES(\$)			Submitted Elec per LSR	Submitted Manually per LSR	Charge - Manual Svc Order vs. Electronic- 1st	Charge - Manual Svc Order vs. Electronic- Add'l	Charge - Manual Svc Order vs. Electronic- Disc 1st	Charg Manual Order Electro Disc A
						Rec	Nonrecurring	Add'l	Nonrecurring I		SOMEC	SOMAN	OSS SOMAN	Rates(\$) SOMAN	SOMAN	SOM
	4-Wire Analog Voice Grade Loop - Zone 1		1	UEA	UEAL4	21.98	First 122.76	85.57	First 76.35	Add'l 39.16	SOMEC	SUMAN	20.35	10.54	13.32	SUM/
	4-Wire Analog Voice Grade Loop - Zone 2		2	UEA	UEAL4	32.93	122.76	85.57	76.35	39.16			20.35	10.54	13.32	1
	4-Wire Analog Voice Grade Loop - Zone 3		3	UEA	UEAL4	54.99		85.57	76.35	39.16			20.35	10.54	13.32	
	Switch-As-Is Conversion rate per UNE Loop, Single LSR, (per															
	DS0)			UEA	URESL		23.42	3.30					20.35	10.54	13.32	
	Switch-As-Is Conversion rate per UNE Loop, Spreadsheet, (per				, , DEOD		0.1.00									ĺ
	DS0)			UEA	URESP		24.82	4.70								<u> </u>
	SDN DIGITAL GRADE LOOP		1	UDN	U1L2X	19.77	142.76	88.88	76.35	39.16			20.35	10.54	13.32	_
	2-Wire ISDN Digital Grade Loop - Zone 1 2-Wire ISDN Digital Grade Loop - Zone 2		2	UDN	U1L2X	29.63		88.88	76.35	39.16			20.35	10.54	13.32	
	2-Wire ISDN Digital Grade Loop - Zone 3		3	UDN	U1L2X	49.47		88.88	76.35	39.16			20.35	10.54	13.32	
	ASYMMETRICAL DIGITAL SUBSCRIBER LINE (ADSL) COMPA	TIBLE L		02.11	U I LLI			00.00	7 0.00	00.10			20.00		10.02	
	2 Wire Unbundled ADSL Loop including manual service inquiry &			-16												
f	facility reservation - Zone 1		1	UAL	UAL2X	12.30	156.95	64.54	89.64	16.93			20.35	10.54	13.32	1
2	2 Wire Unbundled ADSL Loop including manual service inquiry &															
f	facility reservation - Zone 2		2	UAL	UAL2X	18.43	156.95	64.54	89.64	16.93			20.35	10.54	13.32	
	2 Wire Unbundled ADSL Loop including manual service inquiry &			102.0	1411/01		The same		0.000							
	facility reservation - Zone 3		3	UAL	UAL2X	30.77	156.95	64.54	89.64	16.93			20.35	10.54	13.32	
	2 Wire Unbundled ADSL Loop without manual service inquiry &															
	facility reservaton - Zone 1		1	UAL	UAL2W	12.30	89.40	35.91	72.02	11.48			20.35	10.54	13.32	—
	2 Wire Unbundled ADSL Loop without manual service inquiry &		0		LIALOW	40.40	20.40	05.04	70.00	44.40			00.05	40.54	40.00	1
	facility reservator - Zone 2		2	UAL	UAL2W	18.43	89.40	35.91	72.02	11.48			20.35	10.54	13.32	$\vdash$
	2 Wire Unbundled ADSL Loop without manual service inquiry &		3	UAL	UAL2W	30.77	89.40	35.91	72.02	11.48			20.35	10.54	13.32	ĺ
	facility reservaton - Zone 3 HIGH BIT RATE DIGITAL SUBSCRIBER LINE (HDSL) COMPAT	IDIEIC		UAL	UALZVV	30.77	09.40	33.91	12.02	11.40			20.35	10.34	13.32	
	2 Wire Unbundled HDSL Loop including manual service inquiry &	IBLE LC	JOF .	I					1							
	facility reservation - Zone 1		1	UHL	UHL2X	9.64	158.94	65.20	89.64	16.93			20.35	10.54	13.32	
	2 Wire Unbundled HDSL Loop including manual service inquiry &			OTIL	OTILES	0.01	100.04	00.20	00.01	10.00			20.00	10.04	10.02	
	facility reservation - Zone 2		2	UHL	UHL2X	14.44	158.94	65.20	89.64	16.93			20.35	10.54	13.32	
	2 Wire Unbundled HDSL Loop including manual service inquiry &			W 1												
	facility reservation - Zone 3		3	UHL	UHL2X	24.12	158.94	65.20	89.64	16.93			20.35	10.54	13.32	
2	2 Wire Unbundled HDSL Loop without manual service inquiry and															
	facility reservation - Zone 1		1	UHL	UHL2W	9.64	89.40	35.91	72.02	11.48			20.35	10.54	13.32	
	2 Wire Unbundled HDSL Loop without manual service inquiry and			11.174												ĺ
	facility reservation - Zone 2		2	UHL	UHL2W	14.44	89.40	35.91	72.02	11.48			20.35	10.54	13.32	—
	2 Wire Unbundled HDSL Loop without manual service inquiry and		-													
	facility reservation - Zone 3	101 - 1 -	3	UHL	UHL2W	24.12	89.40	35.91	72.02	11.48			20.35	10.54	13.32	
	HIGH BIT RATE DIGITAL SUBSCRIBER LINE (HDSL) COMPAT	IRLE LC	JOP -	1												_
	4 Wire Unbundled HDSL Loop including manual service inquiry and facility reservation - Zone 1		4	UHL	UHL4X	12.40	169.62	75.89	39.73	19.53			20.35	10.54	13.32	
	4-Wire Unbundled HDSL Loop including manual service inquiry and		-	OFIL	UTILAX	12.40	103.02	13.05	39.13	19.55			20.33	10.54	13.32	$\vdash$
	facility reservation - Zone 2		2	UHL	UHL4X	18.58	169.62	75.89	39.73	19.53			20.35	10.54	13.32	ĺ
	4-Wire Unbundled HDSL Loop including manual service inquiry and			OLIE	OTILAX	10.00	100.02	70.00	55.75	10.00			20.00	10.01	10.02	
	facility reservation - Zone 3		3	UHL	UHL4X	31.03	169.62	75.89	39.73	19.53			20.35	10.54	13.32	
	4-Wire Unbundled HDSL Loop without manual service inquiry and															
f	facility reservation - Zone 1		1	UHL	UHL4W	12.40	100.09	46.60	75.75	13.97			20.35	10.54	13.32	
4	4-Wire Unbundled HDSL Loop without manual service inquiry and															
	facility reservation - Zone 2		2	UHL	UHL4W	18.58	100.09	46.60	75.75	13.97			20.35	10.54	13.32	
	4-Wire Unbundled HDSL Loop without manual service inquiry and															
	facility reservation - Zone 3		3	UHL	UHL4W	31.03	100.09	46.60	75.75	13.97			20.35	10.54	13.32	
	DS1 DIGITAL LOOP			Line	lumi voi	=				10.15			10.00			
	4-Wire DS1 Digital Loop - Zone 1		1	USL	USLXX	51.38		219.72	96.86	40.45			18.98	8.43	11.95	-
	4-Wire DS1 Digital Loop - Zone 2		3	USL	USLXX	76.98 128.54		219.72	96.86	40.45			18.98	8.43	11.95	-
	4-Wire DS1 Digital Loop - Zone 3 Switch-As-Is Conversion rate per UNE Loop, Single LSR, (per		3	USL	USLXX	120.04	313.08	219.72	96.86	40.45			18.98	8.43	11.95	$\vdash$
	DS1)			USL	URESL		23.42	3.30								1
	Switch-As-Is Conversion rate per UNE Loop, Spreadsheet, (per			JJL	UNLOL		20.42	5.50								$\vdash$
	DS1)			USL	URESP		24.82	4.70								1
	Unbundled COPPER LOOP						24.02	10								
	2-Wire Unbundled Copper Loop-Designed including manual															
	service inquiry & facility reservation - Zone 1		1	UCL	UCLPB	11.74	31.99	20.02	10.65	1.41			20.35	10.54	13.32	
	2-Wire Unbundled Copper Loop-Designed including manual															
	service inquiry & facility reservation - Zone 2		2	UCL	UCLPB	17.59	31.99	20.02	10.65	1.41	1		20.35	10.54	13.32	1

CATEGORY	edule - Tennessee  RATE ELEMENTS	Interim	Zone	BCS	usoc			RATES(\$)			Svc Order Submitted Elec per LSR	Svc Order Submitted Manually per LSR	Incremental Charge - Manual Svc Order vs. Electronic-	Incremental Charge - Manual Svc Order vs. Electronic-	Incremental Charge - Manual Svc Order vs. Electronic-	Incrementa Charge - Manual Svo Order vs. Electronic-
							Nonrecurring		Nonrecurring	Disconnect			1st OSS	Add'I Rates(\$)	Disc 1st	Disc Add'l
						Rec	First	Add'l	First	Add'l	SOMEC	SOMAN	SOMAN	SOMAN	SOMAN	SOMAN
	Wire Unbundled Copper Loop-Designed including manual service inquiry & facility reservation - Zone 3		3	UCL	UCLPB	29.37	31.99	20.02	10.65	1.41			20.35	10.54	13.32	13.3
	Wire Unbundled Copper Loop-Designed without manual service inquiry and facility reservation - Zone 1		1	UCL	UCLPW	11.74	31.99	20.02	10.65	1.41			20.35	10.54	13.32	13.3
	2-Wire Unbundled Copper Loop-Designed without manual service inquiry and facility reservation - Zone 2		2	UCL	UCLPW	17.59	31.99	20.02	10.65	1.41			20.35	10.54	13.32	13.3
	2-Wire Unbundled Copper Loop-Designed without manual service inquiry and facility reservation - Zone 3		3	UCL	UCLPW	29.37	31.99	20.02	10.65	1.41			20.35	10.54	13.32	13.3
	Order Coordination for Unbundled Copper Loops (per loop)			UCL	UCLMC		36.52	36.52								
4-WIR	E COPPER LOOP				_											
	4-Wire Copper Loop-Designed including manual service inquiry and facility reservation - Zone 1     4-Wire Copper Loop Designed liabilities reported to a loop in the loop		1	UCL	UCL4S	21.98	122.76	85.57	76.35	39.16			20.35	10.54	13.32	13.3
	4-Wire Copper Loop-Designed including manual service inquiry and facility reservation - Zone 2		2	UCL	UCL4S	32.93	122.76	85.57	76.35	39.16			20.35	10.54	13.32	13.3
	4-Wire Copper Loop-Designed including manual service inquiry and facility reservation - Zone 3		3	UCL	UCL4S	54.99	122.76	85.57	76.35	39.16			20.35	10.54	13.32	13.3
	4-Wire Copper Loop-Designed without manual service inquiry and facility reservation - Zone 1		1	UCL	UCL4W	21.98	122.76	85.57	76.35	39.16			20.35	10.54	13.32	13.3
	4-Wire Copper Loop-Designed without manual service inquiry and facility reservation - Zone 2     4-Wire Copper Loop-Designed without manual service inquiry and		2	UCL	UCL4W	32.93	122.76	85.57	76.35	39.16			20.35	10.54	13.32	13.3
	4-vire Copper Loop-Designed without manual service inquiry and facility reservation - Zone 3  Order Coordination for Unbundled Copper Loops (per loop)		3	UCL	UCL4W UCLMC	54.99	122.76 36.52	85.57 36.52	76.35	39.16			20.35	10.54	13.32	13.3
				UEA, UDN, UAL,				30.52								
UNE LOOP CO	Order Coordination for Specified Conversion Time (per LSR)			UHL, UDL, USL	OCOSL		34.29		-	-						
	E ANALOG VOICE GRADE LOOP - COMMINGLING	1				!			1							
	2-Wire Analog Voice Grade Loop - Service Level 2 w/Loop or Ground Start Signaling - Zone 1		1	NTCVG	UEAL2	14.74	75.06	48.20	28.70	17.64						
	2-Wire Analog Voice Grade Loop - Service Level 2 w/Loop or Ground Start Signaling - Zone 2		2	NTCVG	UEAL2	22.08	75.06	48.20	28.70	17.64						
	2-Wire Analog Voice Grade Loop - Service Level 2 w/Loop or Ground Start Signaling - Zone 3		3	NTCVG	UEAL2	36.87	75.06	48.20	28.70	17.64						
	2-Wire Analog Voice Grade Loop - Service Level 2 w/Reverse Battery Signaling - Zone 1		1	NTCVG	UEAR2	14.74	75.06	48.20	28.70	17.64						
	2-Wire Analog Voice Grade Loop - Service Level 2 w/Reverse															
	Battery Signaling - Zone 2  2-Wire Analog Voice Grade Loop - Service Level 2 w/Reverse		2	NTCVG	UEAR2	22.08	75.06	48.20	28.70	17.64						_
	Battery Signaling - Zone 3 Switch-As-Is Conversion rate per UNE Loop, Single LSR, (per		3	NTCVG	UEAR2	36.87	75.06	48.20	28.70	17.64						
	DS0) Switch-As-Is Conversion rate per UNE Loop, Spreadsheet, (per			NTCVG	URESL		23.42	3.30								
	DS0)			NTCVG NTCVG	URESP		24.82 11.23	4.70 1.10								
4-WIR	Loop Tagging - Service Level 2 (SL2)  E ANALOG VOICE GRADE LOOP			NICVG	UREIL		11.23	1.10								
	4-Wire Analog Voice Grade Loop - Zone 1		1	NTCVG	UEAL4	21.98	122.76	85.57	76.35	39.16						
	4-Wire Analog Voice Grade Loop - Zone 2		2	NTCVG	UEAL4	32.93	122.76	85.57	76.35	39.16						
	4-Wire Analog Voice Grade Loop - Zone 3 Switch-As-Is Conversion rate per UNE Loop, Single LSR, (per		3	NTCVG	UEAL4	54.99	122.76	85.57	76.35	39.16						
	DS0) Switch-As-Is Conversion rate per UNE Loop, Spreadsheet, (per			NTCVG	URESL		23.42	3.30								
4 16000	DS0) E DS1 DIGITAL LOOP - COMMINGLING			NTCVG	URESP		24.82	4.70	<u> </u>							
4-VVIR	4-Wire DS1 Digital Loop - Zone 1		1	NTCD1	USLXX	51.38	313.08	219.72	96.86	40.45					1	
	4-Wire DS1 Digital Loop - Zone 2		2	NTCD1	USLXX	76.98	313.08	219.72	96.86							
	4-Wire DS1 Digital Loop - Zone 3 Switch-As-Is Conversion rate per UNE Loop, Single LSR, (per		3	NTCD1	USLXX	128.54	313.08	219.72	96.86							
	DS1) Switch-As-Is Conversion rate per UNE Loop, Spreadsheet, (per			NTCD1	URESL		23.42	3.30								
4-WIR	DS1) E 19.2, 56 OR 64 KBPS DIGITAL GRADE LOOP			NTCD1	URESP		24.82	4.70								
	4 Wire Unbundled Digital Loop 2.4 Kbps - Zone 1		1	NTCUD	UDL2X	27.68	207.01	141.38	90.70							
	4 Wire Unbundled Digital Loop 2.4 Kbps - Zone 2		2	NTCUD	UDL2X	41.47	207.01	141.38	90.70	44.18						
	4 Wire Unbundled Digital Loop 2.4 Kbps - Zone3		3	NTCUD	UDL2X	69.24	207.01	141.38	90.70	44.18						L

Pricing Sch	edule - Tennessee															
CATEGORY	RATE ELEMENTS	Interim	Zone	BCS	USOC		ij	RATES(\$)					Incremental Charge - Manual Svc Order vs. Electronic- 1st	Incremental Charge - Manual Svc Order vs. Electronic- Add'l	Incremental Charge - Manual Svc Order vs. Electronic- Disc 1st	Incremental Charge - Manual Svc Order vs. Electronic- Disc Add'l
						Rec	Nonrecurring		Nonrecurring					Rates(\$)		
	1 1 1 1 1 1 1 1 1 1 1 1 1 1 1 1 1 1 1	_		LITOLIB	LIDI AV		First	Add'l	First	Add'l	SOMEC	SOMAN	SOMAN	SOMAN	SOMAN	SOMAN
	4 Wire Unbundled Digital Loop 4.8 Kbps -Zone 1 4 Wire Unbundled Digital Loop 4.8 Kbps - Zone 2		1 2	NTCUD NTCUD	UDL4X UDL4X	27.68 41.47	207.01	141.38 141.38	90.70 90.70	44.18 44.18						
	4 Wire Unbundled Digital Loop 4.8 Kbps - Zone 3	+	3	NTCUD	UDL4X	69.24	207.01	141.38	90.70	44.18						
	4 Wire Unbundled Digital Loop 9.6 Kbps - Zone 1		1	NTCUD	UDL9X	27.68	207.01	141.38	90.70	44.18						
	5 Wire Unbundled Digital Loop 9.6 Kbps - Zone 2		2	NTCUD	UDL9X	41.47	207.01	141.38	90.70	44.18						
	6 Wire Unbundled Digital Loop 9.6 Kbps - Zone 3		3	NTCUD	UDL9X	69.24	207.01	141.38	90.70	44.18						
	4 Wire Unbundled Digital 19.2 Kbps - Zone 1		1	NTCUD	UDL19	27.68	207.01	141.38	90.70	44.18						
	4 Wire Unbundled Digital 19.2 Kbps - Zone 2		2	NTCUD	UDL19	41.47	207.01	141.38	90.70	44.18						
	4 Wire Unbundled Digital 19.2 Kbps - Zone 3		3	NTCUD	UDL19	69.24	207.01	141.38	90.70	44.18						
	4 Wire Unbundled Digital Loop 56 Kbps - Zone 1	_	1	NTCUD	UDL56	27.68	207.01	141.38	90.70	44.18						
	4 Wire Unbundled Digital Loop 56 Kbps - Zone 2 4 Wire Unbundled Digital Loop 56 Kbps - Zone 3	+	3	NTCUD NTCUD	UDL56 UDL56	41.47 69.24	207.01 207.01	141.38 141.38	90.70 90.70	44.18 44.18						
	4 Wire Unbundled Digital Loop 56 Kbps - Zone 3	+ -	1	NTCUD	UDL64	27.68	207.01	141.38		44.18						
	4 Wire Unbundled Digital Loop 64 Kbps - Zone 2			NTCUD	UDL64	41.47	207.01	141.38		44.18						
	4 Wire Unbundled Digital Loop 64 Kbps - Zone 3	1		NTCUD	UDL64	69.24	207.01	141.38	90.70	44.18						
	Switch-As-Is Conversion rate per UNE Loop, Single LSR, (per		_													
	DS0)			NTCUD	URESL		23.42	3.30								
	Switch-As-Is Conversion rate per UNE Loop, Spreadsheet, (per				1115 - 1215											
	DS0)			NTCUD	URESP		24.82	4.70								
	Order Coordination for Specified Conversion Time (per LSR)			NTCVG, NTCUD, NTCD1	OÇOSL		34.29									
MAINTENANC	E OF SERVICE			MICDI	UÇUSL		34.29									
	Maintenance of Service Charge, Basic Time, per half hour			UDN, USL, UAL, UHL, UCL, NTCVG, NTCUD, NTCD1, U1TD1, U1TD3, U1TDX, U1TDX, UDF, UDFCX, UDLSX, UE3, ULDD1, ULDD3, ULDDX, ULDS1, ULDVX, UNC1X, UNCX, UNTD1, UTD1, ULDS, UNCX, UX, UNCX, UNCX, UNCX, UNCX, UNCX, UNCX, UNCX, UNCX, UNCX, UNCX, UX, UX, UX, UX, UX, UX, UX, UX, UX, U	MVVBT MVVOT		80.00	55.00 65.00								
	Maintenance of Service Charge, Overtime, per half hour  Maintenance of Service Charge, Premium, per half hour			UDC, UEA, UDL, UDN, USL, UAL, UHL, UCL, NTCVG, NTCUD, NTCDT, U1TD1, U1TD3, U1TDX, U1TS1, U1TVX, UDF, UDFCX, UDLSX, UE3, ULDD1, ULDD3, ULDVX, UNC1X, UNC3X, UNCDX, UNCSX, UNCX, ULS	MVVPT		100.00	75.00								

9 -31.	edule - Tennessee										Svc Order	Svc Order	Incremental	Incremental	Incremental	Incremental
CATEGORY	RATE ELEMENTS	Interim	Zone	BCS	usoc			RATES(\$)			Submitted Elec per LSR	Submitted Manually per LSR	Charge - Manual Svc Order vs. Electronic- 1st	Charge - Manual Svc Order vs. Electronic- Add'l	Charge - Manual Svc Order vs. Electronic- Disc 1st	Charge - Manual Svc Order vs. Electronic- Disc Add'l
						Rec	Nonrecurring First	Add'l	Nonrecurring First	Disconnect Add'l	SOMEC	SOMAN	OSS SOMAN	Rates(\$) SOMAN	SOMAN	SOMAN
LOOP MODIFIC	CATION						FIRST	Addi	FIRST	Addi	SUMEC	SUMAN	SUMAN	SUMAN	SUMAN	SUMAN
	e Order charges will only apply once per Loop		-				1									
				UAL, UHL, UCL,												
				UEQ, ULS, UEA,												
	Unbundled Loop Modification, Removal of Load Coils - 2 Wire			UEANL, UEPSR,	III 1117											
	pair less than or equal to 18k ft, per Unbundled Loop			UEPSB	ULM2L		65.40	65.40								
	Unbundled Loop Modification Removal of Load Coils - 4 Wire less						05.40	05.40								
	than or equal to 18K ft, per Unbundled Loop			UHL, UCL, UEA UAL, UHL, UCL,	ULM4L		65.40	65.40								
				UEQ, ULS, UEA,												
	Unbundled Loop Modification Removal of Bridged Tap Removal,			UEANL, UEPSR,												
	per unbundled loop			UEPSB	ULMBT		65.44	65.44								
SUB-LOOPS																
Sub-Lo	pop Distribution		•		•	•										
	Order Coordination for Unbundled Sub-Loops, per sub-loop pair			UEANL	USBMC		36.52	36.52								
								22.52								
	Order Coordination for Unbundled Sub-Loops, per sub-loop pair			UEANL	USBMC		36.52	36.52								
	Order Coordination for Unbundled Sub-Loops, per sub-loop pair			UEANL	USBMC		36.52	36.52								
	Order Coordination for Oribunded Sub-Loops, per sub-loop pair			VEAINL	OSBIVIC		30.32	30.02								
	Order Coordination for Unbundled Sub-Loops, per sub-loop pair		11	UEANL	USBMC		36.52	36.52								
	order occiding to include our coope, per our top pair			OL7111L	0000		00.02	00.02								
	Order Coordination for Unbundled Sub-Loops, per sub-loop pair			UEF	USBMC		36.52	36.52								
	Order Coordination for Unbundled Sub-Loops, per sub-loop pair			UEF	USBMC		36.52	36.52								
Unbun	dled Sub-Loop Modification															
	Unbundled Sub-Loop Modification - 2-W Copper Dist Load							= 00								
	Coil/Equip Removal per 2-W PR Unbundled Sub-loop Modification - 4-W Copper Dist Load			UEF	ULM2X		335.36	7.82								
	Coil/Equip Removal per 4-W PR			UEF	ULM4X		335.36	7.82								
	Unbundled Loop Modification, Removal of Bridge Tap, per			UEF	OLIVIAA		333.30	1.02								
	unbundled loop			UEF	ULMBT		528.48	9.74								
Netwo	rk Interface Device (NID)			, — ·				****			1					
	Network Interface Device (NID) - 1-2 lines			UENTW	UND12		63.46	31.06	0.6391	0.6391			20.35	10.54	13.32	13.32
	Network Interface Device (NID) - 1-6 lines			UENTW	UND16		63.46	31.06	0.6522	0.6522			20.35	10.54	13.32	13.32
	Network Interface Device Cross Connect - 2 W			UENTW	UNDC2		8.75	8.75					20.35	10.54	13.32	13.32
	Network Interface Device Cross Connect - 4W			UENTW	UNDC4		8.75	8.75					20.35	10.54	13.32	13.32
JNE OTHER,	PROVISIONING ONLY - NO RATE															
				UAL, UCL, UDC, UDL, UDN, UEA, UHL, UEANL, UEF, UEQ, UENTW, NTCVG, NTCUD,												
	Unbundled Contact Name, Provisioning Only - no rate	-		NTCD1, USL	UNECN	0.00										
	Unbundled DS1 Loop - Superframe Format Option - no rate Unbundled DS1 Loop - Expanded Superframe Format option - no	-		USL, NTCD1	CCOSF		0.00									
	unbundled DS1 Loop - Expanded Superframe Format option - no rate			USL, NTCD1	CCOEF		0.00									
	NID - Dispatch and Service Order for NID installation			UENTW	UNDBX	0.00										
LOOP MAKE-L						5.50	5.50									
	Loop Makeup - Preordering Without Reservation, per working or															
	spare facility queried (Manual).			UMK	UMKLW		0.76	0.76					20.35	10.54	13.32	13.32
	Loop Makeup - Preordering With Reservation, per spare facility			1000	arrest and								_75_			
	queried (Manual).			UMK	UMKLP		0.76	0.76					20.35	10.54	13.32	13.32
	Loop MakeupWith or Without Reservation, per working or spare			10.002	LINUOLO		0 = 0	0 =0					00.07	40 = -	40.00	40.00
INC COLUTE	facility queried (Mechanized)	-	-	UMK	UMKMQ		0.76	0.76					20.35	10.54	13.32	13.32
LINE SPLITTIN	IG ISER ORDERING-CENTRAL OFFICE BASED		L			L	1									
ENDU	Line Splitting - per line activation DLEC owned splitter			UEPSR UEPSB	UREOS	0.61	1		1							
	Line Splitting - per line activation DLEC owned splitter  Line Splitting - per line activation AT&T owned - physical			UEPSR UEPSB	UREBP	0.61	48.96	21.39	35.06	10.79			20.35	10.54	13.32	13.32
	Line Splitting - per line activation AT&T owned - physical  Line Splitting - per line activation AT&T owned - virtual			UEPSR UEPSB	UREBV	0.61		21.39	35.06	10.79			20.35	10.54	13.32	13.32
END U	SER ORDERING - REMOTE SITE LINE SPLITTING				,	5.51	.0.00	250		.0.70			20.00		2	.0.02
	Remote Site Shared Loop Line Activation for End Users - CLEC															
	Owned Splitter	<u></u>		UEPSR UEPSB	URERS	0.61	53.40	21.61	6.70	6.70			0.00	0.00	0.00	0.00

	edule - Tennessee										Svc Order	Svc Order	Incremental	Incremental	Incremental	Incrementa
CATEGORY	RATE ELEMENTS	Interim	Zone	BCS	usoc			RATES(\$)			Submitted Elec per LSR	Submitted Manually per LSR	Charge - Manual Svc Order vs. Electronic- 1st	Charge - Manual Svc Order vs. Electronic- Add'l	Charge - Manual Svc Order vs. Electronic- Disc 1st	Charge - Manual Svo Order vs. Electronic Disc Add'l
						Rec	Nonrecurring		Nonrecurring I		201150			Rates(\$)		
	Remote Site Shared Loop - Subsequent Activity - CLEC Owned						First	Add'l	First	Add'l	SOMEC	SOMAN	SOMAN	SOMAN	SOMAN	SOMAN
	Splitter			UEPSR UEPSB	URERA		50.57	20.06					0.00	0.00	0.00	0.00
	NDLED EXCHANGE ACCESS LOOP															
2-WIRE	ANALOG VOICE GRADE LOOP	_	1													
	2 Wire Analog Voice Grade Loop-Service Level 1-Line Splitting- Zone 1		1	UEPSR UEPSB	UEALS	11.74	31.99	20.02	10.65	1.41			20.35	10.54	13.32	13.33
	2 Wire Analog Voice Grade Loop-Service Level 1-Line Splitting-				202					100						
	Zone 1		1	UEPSR UEPSB	UEABS	11.74	31.99	20.02	10.65	1.41			20.35	10.54	13.32	13.3
	2 Wire Analog Voice Grade Loop- Service Level 1-Line Splitting- Zone 2		2	UEPSR UEPSB	UEALS	17.59	31.99	20.02	10.65	1.41			20.35	10.54	13.32	13.33
	2 Wire Analog Voice Grade Loop- Service Level 1-Line Splitting-			02. 0. 02. 02	OL, ILO		01.00	20.02	10.00				20.00	10.01	.0.02	10.0
	Zone 2		2	UEPSR UEPSB	UEABS	17.59	31.99	20.02	10.65	1.41			20.35	10.54	13.32	13.3
	2 Wire Analog Voice Grade Loop-Service Level 1-Line Splitting-		3	UEPSR UEPSB	UEALS	29.37	31.99	20.02	10.65	1.41			20.35	10.54	13.32	13.3
	Zone 3 2 Wire Analog Voice Grade Loop-Service Level 1-Line Splitting-		3	DEPSK DEPSB	UEALS	29.31	31.99	20.02	10.65	1.41			20.35	10.54	13.32	13.3
	Zone 3		3	UEPSR UEPSB	UEABS	29.37	31.99	20.02	10.65	1.41			20.35	10.54	13.32	13.33
PHYSIC	CAL COLLOCATION															
	Physical Collocation-2 Wire Cross Connects (Loop) for Line			HEDOD HEDOD	0541.0	0.0475	44.00	0.00	40.00	0.00			0.00	0.00	0.00	
VIRTII	Splitting AL COLLOCATION			UEPSR UEPSB	PE1LS	0.0475	11.62	9.90	10.38	8.66			0.00	0.00	0.00	0.00
VIKTO	L COLLOCATION				1											
	Virtual Collocation-2 Wire Cross Connects (Loop) for Line Splitting	ı		UEPSR UEPSB	VE1LS	0.57	11.62	9.90	10.38	8.66			2.07	2.81	0.67	1.4
UNBUNDLED F	DEDICATED TRANSPORT															
INTER	OFFICE CHANNEL - DEDICATED TRANSPORT - Stand Alone			I	To make									Г		
	Interoffice Channel - DS1 - per mile Interoffice Channel - DS1 - Facility Termination	-		U1TD1	1L5XX U1TF1	0.3562 77.86	112.40	76.27	19.55	14.99			20.35	21.09	9.80	10.5
	Interoffice Channel - DS3 - per mile			U1TD3	1L5XX	2.34	112.40	10.21	19.55	14.99			20.35	21.09	9.00	10.54
	Interoffice Channel - DS3 - Facility Termination			U1TD3	U1TF3	848.99	395.29	176.56	109.04	105.91			36.84	36.84	19.01	19.0
UNBU	NDLED DARK FIBER - Stand Alone or in Combination													•		
	Dark Fiber - Interoffice Transport, Per Four Fiber Strands, Per					1002										
	Route Mile Or Fraction Thereof  Dark Fiber - Interoffice Transport, Per Four Fiber Strands, Per			UDF	1L5DF	28.74										
	Route Mile Or Fraction Thereof			UDF	UDF14		1,121.00	153.19	580.26	357.17						
HIGH CAPACIT	Y UNBUNDLED LOCAL LOOP			05.	05		1,121.00	100.10	000.20	007.17						
	NBUNDLED LOCAL LOOP - Stand Alone		•													
	DS3 Unbundled Local Loop - per mile			UE3	1L5ND	9.19										
	DS3 Unbundled Local Loop - Facility Termination			UE3	UE3PX	374.24	595.37	304.50	234.83	170.16			36.84	36.84	19.01	19.0
	KTENDED LINK (EELs) rk Elements Used in Combinations	1														
, , , , , , , , , , , , , , , , , , ,	4-Wire Analog Voice Grade Loop in Combination - Zone 1		1	UNCVX	UEAL4	21.98	108.76	35.47	72.94	10.86			31.26	10.42		
	4-Wire Analog Voice Grade Loop in Combination - Zone 2		2	UNCVX	UEAL4	32.93	108.76	35.47	72.94	10.86			31.26	10.42		
	4-Wire Analog Voice Grade Loop in Combination - Zone 3		3	UNCVX	UEAL4	54.99	108.76	35.47	72.94	10.86			31.26	10.42	V	
$\vdash$	4-Wire DS1 Digital Loop in Combination - Zone 1	_	1	UNC1X	USLXX	51.38	228.40	161.74	79.87	24.88			18.98	8.43	11.95	
	4-Wire DS1 Digital Loop in Combination - Zone 2 4-Wire DS1 Digital Loop in Combination - Zone 3		3	UNC1X UNC1X	USLXX	76.98 128.54	228.40 228.40	161.74 161.74	79.87 79.87	24.88 24.88			18.98 18.98	8.43 8.43	11.95 11.95	
	DS3 Local Loop in combination - per mile		3	UNC3X	1L5ND	9.19	220.40	101.74	19.01	24.00			10.90	0.43	11.55	
	DS3 Local Loop in combination - Facility Termination			UNC3X	UE3PX	374.24	1,260.47	628.84	106.78	45.24			36.84	36.84	19.01	19.0
	Interoffice Channel in combination - DS1 - per mile			UNC1X	1L5XX	0.3562									11	
	Interoffice Channel in combination - DS1 Facility Termination			UNC1X	U1TF1	77.86	171.24	113.12	70.07	30.90			20.35	21.09	9.80	10.5
	Interoffice Channel in combination - DS3 - per mile Interoffice Channel in combination - DS3 - Facility Termination			UNC3X UNC3X	1L5XX U1TF3	2.34 848.99	482.01	153.81	64.43	35.43			36.84	36.84	19.01	19.0
ADDITIONAL N	IETWORK ELEMENTS			UNUOA	UTTO	040.99	402.01	100.61	04.43	33.43			30.04	30.04	19.01	19.0
	al Features & Functions:		1											l .		1
	Clear Channel Capability Extended Frame Option - per DS1	- 1		U1TD1, UNC1X	CCOEF		0.00	0.00	0.00	0.00						
	Clear Channel Capability Super FrameOption - per DS1	1		U1TD1, UNC1X	CCOSF		0.00	0.00	0.00	0.00						
	Clear Channel Capability (SF/ESF) Option - Subsequent Activity -			U1TD1, UNC1X, USL	NRCCC		405.40	20.00	2.03	0.79						
-	per DS1	-		U1TD3, UE3,	INKCCC		185.16	23.86	2.03	0.79						
	C-bit Parity Option - Subsequent Activity - per DS3	1		UNC3X	NRCC3		219.46	7.68	0.7637							
	DS1/DS0 Channel System			UNC1X	MQ1	80.77	105.76	14.48	3.04	2.74						
	DS1/DS0 Channel System DS3/DS1Channel System			UNC3X	MQ3	222.98	156.02	49.41	3.04 17.12	2.74 6.77			20.35	9.80	11.49	1.18
	DS1/DS0 Channel System												20.35	9.80	11.49	1.1

	edule - Tennessee										Svc Order	Svc Order	Incremental	Incremental	Incremental	Incrementa
CATEGORY	RATE ELEMENTS	Interim	Zone	BCS	usoc			RATES(\$)			Submitted Elec per LSR	Submitted Manually per LSR	Charge - Manual Svc Order vs. Electronic- 1st	Charge - Manual Svc Order vs. Electronic- Add'l	Charge - Manual Svc Order vs. Electronic- Disc 1st	Charge - Manual Svo Order vs. Electronic- Disc Add'l
						Rec	Nonrecurring First	Add'l	Nonrecurring First	Disconnect Add'l	SOMEC	SOMAN	OSS SOMAN	Rates(\$) SOMAN	SOMAN	SOMAN
	DS1 COCI in combination			UNC1X	UC1D1	17.58	5.70	4.42	FIRST	Addi	SOMEC	SUMAN	20.35	9.80	11.49	30MAN 1.18
	DS1 COCI - for Stand Alone Interoffice Channel			U1TD1	UC1D1	17.58	5.70	4.42					20.00	0.00	11.40	1.10
	DS1 COCI - for DS1 Local Loop			USL, NTCD1	UC1D1	17.58	5.70	4.42								
				UNCVX, UNC1X, UNC3X, XDH1X, HFQC6, XDD2X,	311											
	Wholesale - UNE, Switch-As-Is Conversion Charge			XDV6X	UNCCC		52.73	24.62	9.12	9.12						
	Unbundled Misc Rate Element, SNE SAI, Single Network Element Switch As Is Non-recurring Charge, per circuit (LSR)			U1TVX, U1TD3, UDF, UE3	URESL		34.53	15.11								
	Unbundled Misc Rate Element, SNE SAI, Single Network Element			,												
	Switch As Is Non-recurring Charge, incremental charge per circuit			U1TVX, U1TD3,	2012											
	on a spreadsheet	i		UDF, UE3	URESP		1.40	1.40								
Servic	e Rearrangements			LINOAY LINOAY	00000		10.00	10.60								
COMMINGLING	NRC - Order Coordination Specific Time - Dedicated Transport	- 1		UNC1X, UNC3X	OCOSR		18.93	18.93								
COMMINGLING				UNCVX, UNC1X, UNC3X, U1TD3,	William Co.			-		7,000						
	Commingling Authorization			UE3, U1TVX	CMGAU	0.00	0.00	0.00	0.00	0.00						
Comm	ingled (UNE part of single bandwidth circuit)  Commingled VG COCI		1	XDV2X	1D1VG	1.82	6.07	4.66	1		1 1					
	Commingled 4-wire Local Loop Zone 1		1	XDV6X	UEAL4	21.98	122.76	85.57	76.35	39.16						
	Commingled 4-wire Local Loop Zone 2		2	XDV6X	UEAL4	32.93	122.76	85.57	76.35	39.16						
	Commingled 4-wire Local Loop Zone 3		3	XDV6X	UEAL4	54.99	122.76	85.57	76.35	39.16						
	Commingled DS1 COCI			XDH1X	UC1D1	17.58	6.07	4.66		No.						
	Commingled DS1 Interoffice Channel			XDH1X	U1TF1	77.86	112.40	76.27	19.55	14.99						
	Commingled DS1 Interoffice Channel Mileage Commingled DS1/DS0 Channel System			XDH1X XDH1X	1L5XX MQ1	0.3562 80.77	141.87	77.11	14.51	13.46						
	Commingled DS1 Local Loop Zone 1		1	XDH1X	USLXX	51.38	313.08	219.72	96.86	40.45						
	Commingled DS1 Local Loop Zone 2		2	XDH1X	USLXX	76.98	313.08	219.72	96.86	40.45						
	Commingled DS1 Local Loop Zone 3		3	XDH1X	USLXX	128.54	313.08	219.72	96.86	40.45						
	Commingled DS3 Local Loop			HFQC6	UE3PX	374.24	595.37	304.50	234.83	170.16						
	Commingled DS3/STS-1-Local Loop Mileage			HFQC6	1L5ND	9.19										
	Commingled DS3/DS1 Channel System Commingled DS3 Interoffice Channel			HFQC6 HFQC6	MQ3 U1TF3	222.98 848.99	308.03 395.27	108.47 176.56	44.47 109.04	42.62 105.91						
	Commingled DS3 Interoffice Channel Mileage			HFQC6	1L5XX	2.34	395.27	176.56	109.04	105.91						
	UNE to Commingled Conversion Tracking			XDH1X, HFQC6	CMGUN	0.00	0.00	0.00	0.00	0.00						
	SPA to Commingled Conversion Tracking			XDH1X, HFQC6	CMGSP	0.00	0.00	0.00	0.00	0.00						
LNP Query Se	rvice															
	LNP Charge Per query					0.0009277										
	LNP Service Establishment Manual  LNP Service Provisioning with Point Code Establishment						23.60 1,119.00	13.83 571.71	23.60 1,119.00	12.71 571.71						
911 PBX LOCA							1,119.00	5/1./1	1,119.00	5/1./1						
	3X LOCATE DATABASE CAPABILITY			1										· · · · · · · · · · · · · · · · · · ·		
	Service Establishment per CLEC per End User Account			9PBDC	9PBEU		1,706.00				100					
	Changes to TN Range or Customer Profile			9PBDC	9PBTN		170.69									
	Per Telephone Number (Monthly)			9PBDC 9PBDC	9PBMM 9PBPC	0.07	501.06									
	Change Company (Service Provider) ID PBX Locate Service Support per CLEC (Monthit)			9PBDC 9PBDC	9PBPC 9PBMR	191.92	501.06									
	Service Order Charge			9PBDC	9PBSC	101.02	23.20									
911 PE See At	3X LOCATE TRANSPORT COMPONENT			Maria Mili		•			•							
	Imber Services			## (CDDT) 141 - 5		- Same - T			l							
911 tru	ink rates are included in the Facility cost via the General Subscrit	per Serv	ices I ar	m (GSST) and the S	witched Acce	ss Service I ari I	п.		1							
Note: I	। Rates displaying an "I" in Interim column are interim as a result of	a Com	nission	order.	1		ı									
LOCAL INTER	CONNECTION (CALL TRANSPORT AND TERMINATION)	2 00/111	ooiuli				Г									
	DUND TRAFFIC		-													
-	ISP-Bound, per MOU					0.0007										
END C	FFICE SWITCHING															
	End Office Switching Function, per MOU					0.0008041										
TAND	EM SWITCHING Tandem Switching Function Per MOU		1	I		0.0009778	, ,		1							
	Fandern Switching Function Per MOU		l	1	1	0.0009778	ll		1					l		

Version: 3008 - CLEC ICA 10/17/08

CCCS 323 of 330

[CCCS Amendment 10 of 17]

Page 8 of 15

Pricing	g Sche	dule - Tennessee															•
CATEG		RATE ELEMENTS	Interim	Zone	BCS	usoc		i)	RATES(\$)			Svc Order Submitted Elec per LSR	Svc Order Submitted Manually per LSR	Incremental Charge - Manual Svc Order vs. Electronic- 1st	Incremental Charge - Manual Svc Order vs. Electronic- Add'l	Incremental Charge - Manual Svc Order vs. Electronic- Disc 1st	Incrementa Charge - Manual Sv Order vs. Electronic Disc Add
							Rec	Nonrecurring		Nonrecurring					Rates(\$)		
		M. Minto Tondano Controllino non MONT (non line to Intel tondano						First	Add'l	First	Add'l	SOMEC	SOMAN	SOMAN	SOMAN	SOMAN	SOMAN
		Multiple Tandem Switching, per MOU (applies to intial tandem only)					0.0009778										
		Tandem Intermediary Charge per MOU*	1				0.0025000	1		1						I	
	* This c	harge is applicable only to transit traffic and is applied in addition	n to app	licable s	witching and/or in	terconnection c											-
		CHARGE															-
		Installation Trunk Side Service - per DS0			OHD	TPP6X		21.59	8.09								
		Installation Trunk Side Service - per DS0			OHD	TPP9X		21.59	8.09								
		Dedicated End Office Trunk Port Service-per DS0**			OHD	TDEOP	0.00										
		Dedicated End Office Trunk Port Service-per DS1**			OH1 OH1MS	TDE1P	0.00										
		Dedicated Tandem Trunk Port Service-per DS0**			OHD	TDWOP	0.00										
		Dedicated Tandem Trunk Port Service-per DS1**			OH1 OH1MS	TDW1P	0.00										
		rate element is recovered on a per MOU basis and is included in	the End	Office	Switching and I an	dem Switching	, per MOU rate	elements									
	COMING	ON TRANSPORT (Shared)			I		0.0000064								_	T .	
		Common Transport - Per Mile, Per MOU Common Transport - Facilities Termination Per MOU	<del>                                     </del>				0.0000064			1							<del>                                     </del>
OCAL	INTERC	CONNECTION (DEDICATED TRANSPORT)	1				0.0003071										<b>+</b>
		OFFICE CHANNEL - DEDICATED TRANSPORT		1													
		Interoffice Channel - Dedicated Transport - 2-Wire Voice Grade -															
		Per Mile per month			ОНМ	1L5NF	0.0174										
		Interoffice Channel - Dedicated Transport- 2- Wire Voice Grade -															
		Facility Termination per month			ОНМ	1L5NF	18.58	55.39	17.37	27.96	3.51						
		Interoffice Channel - Dedicated Transport - 56 kbps - per mile per															
		month			OHM	1L5NK	0.0174										
		Interoffice Channel - Dedicated Transport - 56 kbps - Facility															
		Termination per month			OHM	1L5NK	17.98	55.39	17.37	27.96	3.51						
		Interoffice Channel - Dedicated Transport - 64 kbps - per mile per															
		month			ОНМ	1L5NK	0.0174										
		Interoffice Channel - Dedicated Transport - 64 kbps - Facility					.=										
		Termination per month			ОНМ	1L5NK	17.98	55.39	17.37	27.96	3.51						
		Interoffice Channel - Dedicated Channel - DS1 - Per Mile per month			OH1, OH1MS	1L5NL	0.3562										
		Interoffice Channel - Dedicated Tranport - DS1 - Facility			OH I, OH IMS	ILDINL	0.3502										
		Termination per month			OH1, OH1MS	1L5NL	77.86	112.40	76.27	19.55	14.99						
		Interoffice Channel - Dedicated Transport - DS3 - Per Mile per			OFFI, OFFINIS	TESINE	77.00	112.40	10.21	18.55	14.55						-
		month			OH3, OH3MS	1L5NM	2.34										
		Interoffice Channel - Dedicated Transport - DS3 - Facility			0110, 01101110	12011111	2.01										
		Termination per month			OH3, OH3MS	1L5NM	848.99	395.29	176.56	109.04	105.91						
- 1	LOCAL	CHANNEL - DEDICATED TRANSPORT															
		Local Channel - Dedicated - 2-Wire Voice Grade per month			OHM	TEFV2	15.29		24.16		4.80						
		Local Channel - Dedicated - 4-Wire Voice Grade per month			OHM	TEFV4	16.18		24.83	55.52	5.51						
		Local Channel - Dedicated - DS1 per month			OH1	TEFHG	32.25	277.35	233.26	33.18	22.30						
								part (CE)									
		Local Channel - Dedicated - DS3 Facility Termination per month			OH3	TEFHJ	611.30	595.37	304.50	215.82	151.15						
	LOCAL	INTERCONNECTION MID-SPAN MEET				leee									_	1	
		Local Channel - Dedicated - DS1 per month	1		OH1MS	TEFHG	0.00			1					-		
	A0111 T15	Local Channel - Dedicated - DS3 per month	<u> </u>		OH3MS	TEFHJ	0.00	0.00									
	WULTE	PLEXERS Channelization - DS1 to DS0 Channel System			OH1, OH1MS	SATN1	80.77	141.87	77.11	14.51	13.46	1				1	
		DS3 to DS1 Channel System per month			OH3, OH3MS	SATNS	222.98		108.47	44.47	42.62						-
		DS3 Interface Unit (DS1 COCI) per month			OH1, OH1MS	SATCO	17.58		4.66		42.02						
	Notes:	If no rate is identified in the contract, the rates, terms, and cond	litione fo	r the en													
		LOCATION		. una ap	JOHN GOLVING OF THE		- эзгіонні шар	psuoio ATUTT		1					I	1	
	Applica						•	•							•	•	
		Physical Collocation - Initial Application Fee			CLO	PE1BA		1,285.98									
		Physical Collocation - Subsequent Application Fee			CLO	PE1CA		1,085.48									
		Physical Collocation - Co-Carrier Cross Connects/Direct Connect,						1									
		Application Fee, per application			CLO	PE1DT		585.09									
		Physical Collocation - Power Reconfiguration Only, Application															
		Fee			CLO	PE1PR		400.10									
		Physical Collocation Administrative Only - Application Fee			CLO	PE1BL		743.25									
- 4		Preparation			la. a												
		Physical Collocation - Floor Space, per sq feet			CLO	PE1PJ	5.94										
		Physical Collocation - Space Enclosure, welded wire, first 50			01.0	DEADY	107.55										1
		square feet	1	1	CLO	PE1BX	197.09	1		1		1	1		1	1	1

CATEGORY	edule - Tennessee  RATE ELEMENTS	Interim	Zone	BCS	usoc			RATES(\$)			Svc Order Submitted Elec per LSR	Svc Order Submitted Manually per LSR	Incremental Charge - Manual Svc Order vs. Electronic- 1st	Incremental Charge - Manual Svc Order vs. Electronic- Add'l	Incremental Charge - Manual Svc Order vs. Electronic- Disc 1st	Incrementa Charge - Manual Svo Order vs. Electronic- Disc Add'l
						Rec	Nonrecurring	A 1 W	Nonrecurring		201150			Rates(\$)	0011111	
-	Physical Collocation - Space enclosure, welded wire, first 100						First	Add'l	First	Add'l	SOMEC	SOMAN	SOMAN	SOMAN	SOMAN	SOMAN
	square feet			CLO	PE1BW	218.53										
	Physical Collocation - Space enclosure, welded wire, each															
	additional 50 square feet			CLO	PE1CW	21.44										
	Physical Collocation - Space Preparation - C.O. Modification per square ft.			CLO	PE1SK	2.74										
	Physical Collocation - Space Preparation, Common Systems			020	Lion	2.1.1										
	Modifications-Cageless, per square foot			CLO	PE1SL	2.95										
	Physical Collocation - Space Preparation - Common Systems			01.0	PE1SM	400.44										
	Modifications-Caged, per cage			CLO	PEISM	100.14										
	Physical Collocation - Space Preparation - Firm Order Processing			CLO	PE1SJ		1,204.00									
	Physical Collocation - Space Availability Report, per Central Office															
-	Requested	1		CLO	PE1SR		2,027.00									
Power	Physical Collocation - Power, -48V DC Power - per Fused Amp					1										
	Requested			CLO	PE1PL	8.87										
	Physical Collocation - Power, 120V AC Power, Single Phase, per															
	Breaker Amp			CLO	PE1FB	5.60										
	Physical Collocation - Power, 240V AC Power, Single Phase, per Breaker Amp			CLO	PE1FD	11.22										
	Physical Collocation - Power, 120V AC Power, Three Phase, per			OLO	LIID	11.22										
	Breaker Amp			CLO	PE1FE	16.82										
	Physical Collocation - Power, 277V AC Power, Three Phase, per			CLO	DE4EO	38.84										
Cross	Breaker Amp Connects (Cross Connects, Co-Carrier Cross Connects, and Poi	rte)		CLO	PE1FG	38.84										
	Physical Collocation - 2-wire cross-connect, loop, provisioning			UEANL,UEQ, UNCNX, UEA, UCL, UAL, UHL, UDN, UNCVX UEA, UHL, UNCVX,	PE1P2	0.033	33.82	31.92								
	Physical Collocation - 4-wire cross-connect, loop, provisioning  Physical Collocation -DS1 Cross-Connect for Physical Collocation, provisioning			WDS1L, WDS1S, UXTD1, ULDD1, USLEL, UNLD1, U1TD1, UNC1X, UEPSR, UEPSB, UEPSE, UEPSP, USL, UEPEX, UEPDX	PE1P1	0.066	33.94 53.27	31.95 40.16								
	Physical Collocation - DS3 Cross-Connect, provisioning				PE1P3	19.26	52.37	38.89								
	Physical Collocation - 2-Fiber Cross-Connect			CLO, ULDO3, ULD12, ULD48, U1TO3, U1T12, U1T48, UDLO3, UDL12, UDF ULDO3, ULD12, ULD48, U1TO3, U1T12, U1T48,	PE1F2	15.64	41.56	29.82	12.96	10.34			2.69	2.69	1.56	1.5
	Physical Collocation - 4-Fiber Cross-Connect			UDLO3, UDL12, UDF, UDFCX	PE1F4	28.11	50.53	38.78	16.97	14.35			2.69	2.69	1.56	1.5
	r nysical collocation - 4-ribel Closs-connect			ODF, ODFGA	FE 1F4	20.11	50.53	30./8	10.97	14.35			2.09	2.09	1.00	1.5
	Physical Collocation - Co-Carrier Cross Connects/Direct Connect - Fiber Cable Support Structure, per linear foot, per cable.			CLO	PE1ES	0.0013										
	Physical Collocation - Co-Carrier Cross Connect/Direct Connect - Copper/Coax Cable Support Structure, per linear foot, per cable.			CLO	PE1DS	0.0019										

TEGORY	edule - Tennessee  RATE ELEMENTS	Interim	Zone	BCS	USOC			RATES(\$)			Svc Order Submitted Elec per LSR	Svc Order Submitted Manually per LSR	Incremental Charge - Manual Svc Order vs. Electronic- 1st	Incremental Charge - Manual Svc Order vs. Electronic- Add'l	Incremental Charge - Manual Svc Order vs. Electronic- Disc 1st	Increment Charge Manual Sy Order vs Electronic Disc Add
						Rec	Nonrecurring		Nonrecurring					Rates(\$)		
				HEDOD HEDOD			First	Add'l	First	Add'l	SOMEC	SOMAN	SOMAN	SOMAN	SOMAN	SOMAN
	Physical Collocation 2-Wire Cross Connect, Port			UEPSR, UEPSP, UEPSE, UEPSB, UEPSX, UEP2C	PE1R2	0.033	33.82	31.92					20.35	10.54	13.32	1.4
	Physical Collocation 4-Wire Cross Connect, Port			UEPEX, UEPDD	PE1R4	0.066	33.94	31.95					20.35	10.54	13.32	
Securi						0.000	00.01	01100					20100	10101	10.02	
	Physical Collocation - Security Escort for Basic Time - normally							100 8 80								
	scheduled work, per half hour			CLO	PE1BT		33.91	21.49								
	Physical Collocation - Security Escort for Overtime - outside of															
	normally scheduled working hours on a scheduled work day, per															
	half hour			CLO	PE10T		44.17	27.76								
	Physical Collocation - Security Escort for Premium Time - outside			01.0	DE 4DE		E4.40	24.00								
_	of scheduled work day, per half hour			CLO	PE1PT		54.42	34.02								
	Physical Collocation - Security Access System - Security System			CLO	DE1AV	EE 00										
	per Central Office  Physical Collection, Security Access System, New Card			CLO	PE1AX	55.99										-
	Physical Collocation -Security Access System - New Card Activation, per Card Activation (First), per State			CLO	PE1A1	0.059	55.67									1
	Activation, per Card Activation (First), per State			CLO	FEIAI	0.039	33.07									<u> </u>
	Physical Collocation-Security Access System-Administrative															1
	Change, existing Access Card, per Request, per State, per Card			CLO	PE1AA		15.61									1
	Physical Collocation - Security Access System - Replace Lost or				1											
	Stolen Card, per Card			CLO	PE1AR		45.64									
	Physical Collocation - Security Access - Initial Key, per Key			CLO	PE1AK		26.24									
	Physical Collocation - Security Access - Key, Replace Lost or															
	Stolen Key, per Key			CLO	PE1AL		26.24									
CFA																
	Physical Collocation - CFA Information Resend Request, per															
	premises, per arrangement, per request			CLO	PE1C9		77.67									
Cable	Records															
	Physical Collocation - Cable Records, per request			CLO	PE1CR		1,711.00									
	Physical Collocation, Cable Records, VG/DS0 Cable, per cable			01.0	DE 100											
_	record (maximum 3600 records)			CLO	PE1CD		925.06									
	Physical Collocation, Cable Records, VG/DS0 Cable, per each			CLO	PE1CO		18.05									
_	100 pair Physical Collocation, Cable Records, DS1, per T1 TIE			CLO	PE1C0		8.45									<del></del>
-	Physical Collocation, Cable Records, DS1, per T1 TIE  Physical Collocation, Cable Records, DS3, per T3 TIE			CLO	PE1C3		29.57									
	Physical Collocation - Cable Records, Elber Cable, per cable			QLQ .	FEIGS		25.51									
	record (maximum 99 records)			CLO	PE1CB		279.42									1
	Physical Collocation, Cable Records,CAT5/RJ45			CLO	PE1C5		8.45									
Virtua	I to Physical								U					L		
	Physical Collocation - Virtual to Physical Collocation Relocation,															
	per Voice Grade Circuit			CLO	PE1BV		33.00									1
	Physical Collocation - Virtual to Physical Collocation Relocation,						127273									
	per DSO Circuit			CLO	PE1BO		33.00									
	Physical Collocation - Virtual to Physical Collocation Relocation,															
	per DS1 Circuit			CLO	PE1B1		52.00									
	Physical Collocation - Virtual to Physical Collocation Relocation,															1
_	per DS3 Circuit			CLO	PE1B3		52.00									
	Physical Collocation - Virtual to Physical Collocation In-Place, Per			01.0	DEADD		04.44									1
	Voice Grade Circuit			CLO	PE1BR		21.11									<del></del>
	Physical Collocation Virtual to Physical Collocation In-Place, Per DSO Circuit			CLO	PE1BP		21.11									1
_	Physical Collocation - Virtual to Physical Collocation In-Place, Per			ÇLO	FEIDE		21.11									<del> </del>
	DS1 Circuit			CLO	PE1BS		30.69									1
	Physical Collocation - Virtual to Physical Collocation In-Place, per			QL0	LIBO		00.00									
	DS3 Circuit			CLO	PE1BE		30.69									1
Entrar	nce Cable															
	Physical Collocation - Fiber Cable Support Structure, per Entrance															
	Cable			CLO	PE1PM	19.80										
	Physical Collocation - Fiber Entrance Cable per Cable (CO															
	manhole to vault splice)			CLO	PE1EC		1,071.00		43.10							
	Physical Collocation - Fiber Entrance Cable Installation, per Fiber			CLO	PE1ED		7.29									
	LOCATION	1								1	1			1		1

ORY	RATE ELEMENTS	Interim	Zone	BCS	USOC		iji	RATES(\$)			Svc Order Submitted Elec per LSR	Svc Order Submitted Manually per LSR	Incremental Charge - Manual Svc Order vs. Electronic- 1st	Incremental Charge - Manual Svc Order vs. Electronic- Add'l	Incremental Charge - Manual Svc Order vs. Electronic- Disc 1st	Charg
						Rec	Nonrecurring		Nonrecurring	Disconnect			OSS	Rates(\$)		
	and the second s					Rec	First	Add'l	First	Add'l	SOMEC	SOMAN	SOMAN	SOMAN	SOMAN	SOMA
	Virtual Collocation - Application Fee			AMTFS	EAF		2,633.00						2.07	2.81	0.67	
	Virtual Collocation - Co-Carrier Cross Connects/Direct Connect,															
	Application Fee, per application				VE1CA		585.09									
_	Virtual Collocation Administrative Only - Application Fee			AMTFS	VE1AF		743.25									
	Preparation   Virtual Collocation - Floor Space, per sq. ft.			AMTFS	ESPVX	3.91					1 1					Т
Power				AWITS	ESPVA	3.91										
. Owei	Virtual Collocation - Power, per fused amp			AMTFS	EŞPAX	6.79										
Cross (	Connects (Cross Connects, Co-Carrier Cross Connects, and Por	ts)		7.001110	201700	0.70										
0.000		I.,		UEANL, UEA, UDN,												T
				UAL, UHL, UCL,												
1				UEQ, UNCVX,												1
(	Virtual Collocation - 2-wire cross-connect, loop, provisioning			UNCDX, UNCNX	UEAC2	0.57	11.62	9.90	10.38	8.66			2.07	2.81	0.67	1
				UEA, UHL, UCL,												
				UDL, UNCVX,												
	Virtual Collocation - 4-wire cross-connect, loop, provisioning			UNCDX	UEAC4	0.57	11.81	10.04	10.44	8.67			2.07	2.81	0.67	
				ULR, UXTD1,												
				UNC1X, ULDD1,												
				U1TD1, USLEL,												
	Virtual collocation - Special Access & UNE, cross-connect per			UNLD1, USL,	ONOAY	4.00	00.00	47.70	40.40	0.75			0.07	0.04	0.07	
	DS1			UEPEX, UEPDX USL, UE3, U1TD3,	CNC1X	1.32	32.22	17.76	10.46	8.75			2.07	2.81	0.67	$\vdash$
				UXTS1, UXTD3, UNC3X, UNCSX, ULDD3, U1TS1,												
	Virtual collocation - Special Acess & UNE, cross-connect per DS3			ULDS1, UDLSX, UNLD3, XDEST	CND3X	12.32	29.97	16.30	12.03	8.99			2.07	2.81	0.67	
	Virtual Collocation - 2-Fiber Cross Connects			UDL12, UDLO3, U1T48, U1T12, U1TO3, ULDO3, ULD12, ULD48, UDF	CNC2F	3.03	41.56	29.82	12.96	10.34			2.69	2.69	1.56	
	Virtual Collocation - 4-Fiber Cross Connects			UDL12, UDLO3, U1T48, U1T12, U1TO3, ULDO3, ULD12, ULD48, UDF	CNC4F	6.06	50.53	38.78	16.97	14.35			2.69	2.69	1.56	
	Virtual Collocation - Co-Carrier Cross Connects/Direct Connect - Fiber Cable Support Structure, per linear foot, per cable			AMTFS	VE1CB	0.0013										
	Virtual Collocation - Co-Carrier Cross Connects/Direct Connect - Copper/Coax Cable Support Structure, per linear foot, per cable			AMTFS UEPSX, UEPSB,	VE1CD	0.0019										
	Virtual Collocation 2-Wire Cross Connect, Port			UEPSE, UEPSP, UEPSR, UEP2C	VE1R2	0.57	11.62	9.90	10.38	8.66			20.35	10.54	13.32	
	Virtual Collocation 4-Wire Cross Connect, Port				VE1R4	0.57		10.04	10.44	8.67			20.35	10.54	13.32	
CFA																
	Virtual Collocation - CFA Information Resend Request, per Premises, per Arrangement, per request			AMTFS	VE1QR		77.67									
Cable F	Records															
	Virtual Collocation Cable Records - per request			AMTFS	VE1BA		1,711.00									
	Virtual Collocation Cable Records - VG/DS0 Cable, per cable			AMTEC	VEADO		005.00									
	record Virtual Collocation Cable Records - VG/DS0 Cable, per each 100				VE1BB		925.06									
	pair				VE1BC		18.05									
	Virtual Collocation Cable Records - DS1, per T1TIE				VE1BD		8.45									_
	Virtual Collocation Cable Records - DS3, per T3TIE			AMTFS	VE1BE		29.57									₩
	Virtual Collocation Cable Records - Fiber Cable, per 99 fiber			AMTEO	1/5405		070 /-									
	records Virtual Collocation Cable Records - CAT 5/RJ45			AMTFS AMTFS	VE1BF VE1B5		279.42 8.45									
0	v															
Securit	Virtual collocation - Security escort, basic time, normally scheduled															

g co	edule - Tennessee	_				1					Svc Order	Sua Order	Incremental	Ingramantal	Ingramantal	Incremen
ATEGORY	RATE ELEMENTS	Interim	Zone	BCS	usoc			RATES(\$)			Submitted Elec per LSR	Submitted Manually per LSR	Incremental Charge - Manual Svc Order vs. Electronic- 1st	Incremental Charge - Manual Svc Order vs. Electronic- Add'I	Incremental Charge - Manual Svc Order vs. Electronic- Disc 1st	Charge Manual S Order vs Electroni Disc Add
						Rec	Nonrecurring		Nonrecurring I					Rates(\$)		
	Vistoria di la licazione Caracita de la constitución de la constitució					1100	First	Add'l	First	Add'l	SOMEC	SOMAN	SOMAN	SOMAN	SOMAN	SOMAN
	Virtual collocation - Security escort, overtime, outside of normally scheduled work hours on a normal working day			AMTFS	SPTOX		41.50	25.61					2.07	2.81	0.67	1.
	Virtual collocation - Security escort, premium time, outside of a			7.11.7.0	or ron		11100	20.01					2.01	2.01	0.01	
	scheduled work day			AMTFS	SPTPX		49.86	30.79					2.07	2.81	0.67	1.
Mainte	enance			********	OTDLY		00.04						0.07	0.04	0.07	
	Virtual collocation - Maintenance in CO - Basic, per half hour			AMTFS	CTRLX		30.64						2.07	2.81	0.67	1
	Virtual collocation - Maintenance in CO - Overtime, per half hour			AMTFS	SPTOM		35.77						2.07	2.81	0.67	1
	Virtual collocation - Maintenance in CO - Premium per half hour			AMTFS	SPTPM		40.90						2.07	2.81	0.67	1
Entran	nce Cable		_	ALITEO	FOROY		1 740 00						0.07	0.01	0.07	
_	Virtual Collocation - Cable Installation Charge, per cable Virtual Collocation - Cable Support Structure, per cable	-		AMTFS AMTFS	ESPCX ESPSX	17.87	1,749.00						2.07	2.81	0.67	
LLOCATIO	N IN THE REMOTE SITE			AWITTO	ESFSA	17.07			+							
	cal Remote Site Collocation			I.		1										
	Physical Collocation in the Remote Site - Application Fee			CLORS	PE1RA		580.20		312.76							
	Cabinet Space in the Remote Site per Bay/ Rack			CLORS	PE1RB	220.41										
				01.000	PE1RD		04.00		1							
	Physical Collocation in the Remote Site - Security Access - Key  Physical Collocation in the Remote Site - Space Availability Repor	+		CLORS	PETRU		24.69		_							
	per Premises Requested	1		CLORS	PE1SR		218.49									
	Physical Collocation in the Remote Site - Remote Site CLLI Code															
	Request, per CLLI Code Requested			CLORS	PE1RE		70.81									
	Remote Site DLEC Data (BRSDD), per Compact Disk, per CO			CLORS	PE1RR		234.15									
	Physical Collocation - Security Escort for Basic Time - normally			01.000	DE4DT		20.04	04.40								
_	scheduled work, per half hour  Physical Collocation - Security Escort for Overtime - outside of			CLORS	PE1BT		33.91	21.49	+							
	normally scheduled working hours on a scheduled work day, per															
	half hour			CLORS	PE1OT		44.17	27.76								
	Physical Collocation - Security Escort for Premium Time - outside						V-12									
	of scheduled work day, per half hour			CLORS	PE1PT		54.42	34.02								
Adjace	ent Remote Site Collocation  Remote Site-Adjacent Collocation-Application Fee	_		CLORS	PE1RU		755.62	755.62			1					
_	Remote Site-Adjacent Collocation-Application Fee	1		CLORS	PEIRU		755.02	/33.02								
	Remote Site-Adjacent Collocation - Real Estate, per square foot			CLORS	PE1RT	0.134										
	to the second se															
	Remote Site-Adjacent Collocation - AC Power, per breaker amp			CLORS	PE1RS	6.27										
	: If Security Escort and/or Add'l Engineering Fees become neces	sary for	adjacen	t remote site collocati	on, the Partie	es will negotiate	appropriate rat	es.								
Virtual	Remote Site Collocation   Virtual Collocation in the Remote Site - Application Fee	_		VE1RS	VE1RB	1	580,20		312.76							
_	Virtual Collocation in the Remote Site - Application Fee			VEIRS	VEIRD		300.20		312.76							
	Virtual Collocation in the Remote Site - Per Bay/Rack of Space			VE1RS	VE1RC	220.41										
	Virtual Collocation in the Remote Site - Space Availability Report															
	per Premises requested	-		VE1RS	VE1RR		218.49									
	Virtual Collocation in the Remote Site - Remote Site CLLI Code Request, per CLLI Code Requested		ı.	VE1RS	VE1RL		70.81									
JACENT C	OLLOCATION			VEING	VEIKL		70.01									
	Adjacent Collocation - Space Charge per Sq. Ft.			CLOAC	PE1JA	0.0656										
	Adjacent Collocation - Electrical Facility Charge per Linear Ft.			CLOAC	PE1JC	5.53										
				UEANL,UEQ,UEA,U	סביור	0.51		10.70	11.00	10.00				2		
				CL, UAL, UHL, UDN UEA,UHL,UDL,UCL	PE1JE	0.34 0.33	11.12 11.30	10.18 10.31	11.33 11.62	10.23 10.44			1.77	1.77	1.12 1.12	
	Adjacent Collocation - 2-Wire Cross-Connects						28.39	16.88	11.65	10.44			1.77	1.77	1.12	
	Adjacent Collocation - 4-Wire Cross-Connects				PE1JG	1.70		10.00					11		1.12	
				USL UE3	PE1JG PE1JH	1.70 19.03	26.23	15.51	13.40	10.77			1.77	1.77	1.12	
	Adjacent Collocation - 4-Wire Cross-Connects Adjacent Collocation - DS1 Cross-Connects Adjacent Collocation - DS3 Cross-Connects Adjacent Collocation - 2-Fiber Cross-Connect			USL UE3 CLOAC	PE1JH PE1JJ	19.03 3.49	26.23 26.23	15.51	13.41	10.78			1.77	1.77	1.12	
	Adjacent Collocation - 4-Wire Cross-Connects Adjacent Collocation - DS1 Cross-Connects Adjacent Collocation - DS3 Cross-Connects Adjacent Collocation - 2-Fiber Cross-Connect Adjacent Collocation - 4-Fiber Cross-Connect			USL UE3 CLOAC CLOAC	PE1JH PE1JJ PE1JK	19.03	26.23 26.23 29.75		13.41 17.60				1.77 1.77	1.77 1.77	1.12 1.12	
	Adjacent Collocation - 4-Wire Cross-Connects Adjacent Collocation - DS1 Cross-Connects Adjacent Collocation - DS3 Cross-Connect Adjacent Collocation - 2-Fiber Cross-Connect Adjacent Collocation - 4-Fiber Cross-Connect Adjacent Collocation - 4-Fiber Cross-Connect			USL UE3 CLOAC	PE1JH PE1JJ	19.03 3.49	26.23 26.23	15.51	13.41	10.78			1.77	1.77	1.12	
	Adjacent Collocation - 4-Wire Cross-Connects Adjacent Collocation - DS1 Cross-Connects Adjacent Collocation - DS3 Cross-Connects Adjacent Collocation - 2-Fiber Cross-Connect Adjacent Collocation - 4-Fiber Cross-Connect Adjacent Collocation - 120V, Single Phase Standby Power Rate			USL UE3 CLOAC CLOAC CLOAC	PE1JH PE1JJ PE1JK PE1JB	19.03 3.49 6.50	26.23 26.23 29.75	15.51	13.41 17.60	10.78			1.77 1.77	1.77 1.77	1.12 1.12	
	Adjacent Collocation - 4-Wire Cross-Connects Adjacent Collocation - DS1 Cross-Connects Adjacent Collocation - DS3 Cross-Connects Adjacent Collocation - 2-Fiber Cross-Connect Adjacent Collocation - 4-Fiber Cross-Connect Adjacent Collocation - Application Fee Adjacent Collocation - 120V, Single Phase Standby Power Rate per AC Breaker Amp			USL UE3 CLOAC CLOAC	PE1JH PE1JJ PE1JK	19.03 3.49	26.23 26.23 29.75	15.51	13.41 17.60	10.78			1.77 1.77	1.77 1.77	1.12 1.12	
	Adjacent Collocation - 4-Wire Cross-Connects Adjacent Collocation - DS1 Cross-Connects Adjacent Collocation - DS3 Cross-Connects Adjacent Collocation - 2-Fiber Cross-Connect Adjacent Collocation - 4-Fiber Cross-Connect Adjacent Collocation - 120V, Single Phase Standby Power Rate			USL UE3 CLOAC CLOAC CLOAC	PE1JH PE1JJ PE1JK PE1JB	19.03 3.49 6.50	26.23 26.23 29.75	15.51	13.41 17.60	10.78			1.77 1.77	1.77 1.77	1.12 1.12	

	hedule - Tennessee										Svc Order	Svc Order	Incremental	Incremental	Incremental	Incrementa
CATEGORY	RATE ELEMENTS	Interim	Zone	BCS	USOC	RATES(\$)						Submitted Manually per LSR	Charge - Manual Svc Order vs. Electronic- 1st	Charge - Manual Svc Order vs. Electronic- Add'l	Charge - Manual Svc Order vs. Electronic- Disc 1st	Charge - Manual Svo Order vs. Electronic- Disc Add'l
						Rec	Nonrecurring		Nonrecurring					Rates(\$)		
	A STATE OF THE STA					1100	First	Add'l	First	Add'l	SOMEC	SOMAN	SOMAN	SOMAN	SOMAN	SOMAN
	Adjacent Collocation - 277V, Three Phase Standby Power Rate per AC Breaker Amp			CLOAC	PE1JO	40.30										1
	per Ao Breaker Amp			CLOAG	1 1 1 1 0	40.50										
Note:	Rates displaying an "I" in Interim column are interim as a result o	f a Com	mission	order.		•			•							
DIRECTORY I	DELIVERY															
	Each subscriber will receive one (1) copy per primary End User listing of AT&T White Pages directory in the same manner and at the same time that they are delivered to AT&T's subscribers during the annual delivery of newly published directories.															
BRANDING - D	DIRECTORY ASSISTANCE															
	y Based CLEC				<u> </u>	•										
	Recording and Provisioning of DA Custom Branded Announcement			АМТ	CBADA		3,000.00	3,000.00	7.03	7.03			20.35	10.54	13.32	1.4
1Ath cl-	Loading of Custom Branded Announcement per Switch per OCN sale CLEC			AMT	CBADC		1,170.00	1,170.00					20.35	10.54		
vvnole	Recording of DA Custom Branded Announcement		1			I	3,000.00	3,000.00	7.03	7.03			20.35	10.54	13.32	1.40
	Loading of DA Custom Branded Announcement per Switch per						0,000.00	0,000.00	7.00	1.00			20.00	10.54	10.02	1.70
	OCN						1,170.00	1,170.00		100			20.35	10.54		
Unbra	nding via OLNS for Wholesale CLEC															
	Loading of DA per OCN (1 OCN per Order)						420.00	420.00					20.35	10.54		
DIDECTORY	Loading of DA per Switch per OCN						16.00	16.00					20.35	10.54		<del></del>
	ASSISTANCE SERVICES CTORY ASSISTANCE ACCESS SERVICE															1
DIREC	Directory Assistance Access Service Calls, Charge Per Call	1				0.31										
DIREC	CTORY ASSISTANCE CALL COMPLETION ACCESS SERVICE (D	DACC)				0.01										
	Directory Assistance Call Completion Access Service (DACC),															
	Per Call Attempt					0.10										
	Directory Assistance - Rate Reference Initial Load						5,000.00									
	Directory Assistance - Rate Reference Subsequent Load							1,500.00								
Directory Assi	stance Database Service (DADS)															
	Directory Assistance Database Service (DADS)-Initial Load, per						0.04									1
	listing Directory Assistance Database Service (DADS)-Update, per					0.04	0.04									
	listing  Directory Assistance Database Servuce (DADS)-Monthly				+	0.04										<del></del>
	Recurring Fee					150.00										1
BRANDING - 0	OPERATOR CALL PROCESSING															
Facility	y based CLEC															
	Recording of Custom Branded OA Announcement			AMT	CBAOS		7,000.00	7,000.00	7.03	7.03			19.99	19.99	19.99	19.9
	Loading of Custom Branded OA Announcement per shelf/NAV per				22.461		500.00	500.00					40.00	40.00		1
Mhala	OCN sale CLEC			AMT	CBAOL	L	500.00	500.00	1				19.99	19.99		
AAUOIG	Recording of Custom Branded OA Announcement					1	7,000.00	7,000.00	1				19.99	19.99	19.99	19.9
	Loading of Custom Branded OA Announcement per shelf/NAV per OCN						500.00	500.00					19.99	19.99	19.33	15.5
	Loading of OA Custom Branded Announcement per Switch per OCN						1,170.00	1,170.00					19.99	19.99		
Unbra	nding via OLNS for Wholesale CLEC															
	Loading of OA per OCN (Regional)						1,200.00	1,200.00					19.99	19.99		-
INWARD OPE	RATOR SERVICES					4.15			-							
	Inward Operator Services - Verification, Per Minute Inward Operator Services - Verification and Emergency Interrupt -					1.15										<del></del>
	Per Minute					1.15										1
OPERATOR C	CALL PROCESSING					1.13										
	Oper. Call Processing - Oper. Provided, Per Min Using BST LIDB					1.20										
	Oper. Call Processing - Oper. Provided, Per Min Using Foreign LIDB					1.24										

Pricing Sch	edule - Tennessee															
CATEGORY	RATE ELEMENTS	Interim 2	Zone	BCS	usoc		RATES(\$)					Submitted	Charge - Manual Svc M Order vs.	Charge -	Incremental Charge - Manual Svc Order vs. Electronic- Disc 1st	Charge -
						Rec	Nonrecurring		Nonrecurring Disconnect		OSS Rates(\$)					
						Rec	First	Add'l	First	Add'l	SOMEC	SOMAN	SOMAN	SOMAN	SOMAN	SOMAN
	Oper. Call Processing - Fully Automated, per Call - Using BST LIDB					0.20										
	Oper. Call Processing - Fully Automated, per Call - Using Foreign LIDB					0.20										
	Operator Services - Rate Reference Initial Load						5,000.00									
	Operator Services - Rate Reference Subsequent Load						-	1,500.00								

Lifeconnex Telecom, LLC 450 Old Peachtree Road NW Suite 101A Suwanee, GA 30024

Honorable Mary K Keyer General Counsel/Kentucky BellSouth Telecommunications, Inc. dba AT&T 601 W. Chestnut Street 4th Floor East Louisville, KY 40203